Kernel Knockoffs Selection for Nonparametric Additive Models

XIAOWU DAI, XIANG LYU, AND LEXIN LI

University of California, Berkeley

To appear in Journal of the American Statistical Association: Theory and Method

Abstract

Thanks to its fine balance between model flexibility and interpretability, the nonparametric additive model has been widely used, and variable selection for this type of model has been frequently studied. However, none of the existing solutions can control the false discovery rate (FDR) unless the sample size tends to infinity. The knockoff framework is a recent proposal that can address this issue, but few knockoff solutions are directly applicable to nonparametric models. In this article, we propose a novel kernel knockoffs selection procedure for the nonparametric additive model. We integrate three key components: the knockoffs, the subsampling for stability, and the random feature mapping for nonparametric function approximation. We show that the proposed method is guaranteed to control the FDR for any sample size, and achieves a power that approaches one as the sample size tends to infinity. We demonstrate the efficacy of our method through intensive simulations and comparisons with the alternative solutions. Our proposal thus makes useful contributions to the methodology of nonparametric variable selection, FDR-based inference, as well as knockoffs.

Key Words: False discovery rate; Knockoffs; Nonparametric additive models; Reproducing kernel Hilbert space; Subsampling; Variable selection.

¹Address for correspondence: Lexin Li, Department of Biostatistics and Epidemiology, University of California, Berkeley, 2121 Berkeley Way, Berkeley, CA 94720, USA. E-mail: lexinli@berkeley.edu. The first two authors contribute equally to the paper.

1 Introduction

In the past decades, the nonparametric additive model has been widely used in statistics and machine learning, thanks to its fine balance between model flexibility and model interpretability (Stone, 1985; Hastie and Tibshirani, 1990; Wood, 2017). For a univariate response variable $Y \in \mathbb{R}$ and p predictor variables $\mathbf{X} = (X_1, \dots, X_p)^{\mathsf{T}} \in \mathcal{X}^p \subseteq \mathbb{R}^p$, the model postulates that,

$$Y = \mu + \sum_{j=1}^{p} f_j(X_j) + \epsilon, \tag{1}$$

where μ is the intercept, $f_j : \mathcal{X} \to \mathbb{R}$, with $\mathbb{E}_{X_j}[f_j(X_j)] = 0$, j = 1, ..., p, are the component functions that are modeled nonparametrically, and $\epsilon \sim \mathcal{N}(0, \sigma^2)$ is the random error, with unknown σ . Furthermore, we assume throughout this article that the component functions f_j 's reside in a reproducing kernel Hilbert space (RKHS, Aronszajn, 1950; Wahba, 1990).

Variable selection for the nonparametric additive model dates back to Lin and Zhang (2006), and has seen substantial developments ever since (Meier et al., 2009; Ravikumar et al., 2009; Huang et al., 2010; Koltchinskii and Yuan, 2010; Wood, 2017, among others). In particular, Lin and Zhang (2006) proposed a component selection and smoothing operator (COSSO) penalty that extends the Lasso penalty to the nonparametric additive model, and penalized the sum of the reproducing kernel Hilbert space norms of the component functions. Meanwhile, Meier et al. (2009) and Ravikumar et al. (2009) both employed basis expansion, and penalized the sparsity and smoothness seminorms. Huang et al. (2010) employed the group Lasso penalty to obtain an initial estimator and to reduce the dimension of the problem, then employed the adaptive group Lasso to select nonzero components. This family of methods guarantee the asymptotic optimality of the function estimation and the selection consistency as the sample size tends to infinity. However, none has achieved the control of false discovery rate (FDR) unless the sample size tends to infinity. There has been another family of solutions that target simultaneous testing of multiple hypotheses and concentrate on controlling some forms of false discovery (see, e.g., Benjamini and Hochberg, 1995; Efron et al., 2001; Storey, 2007; Sun and Cai, 2007, 2009, among others); see also Cai and Sun (2017) for a review. Nevertheless, none of the existing solutions in this family directly addresses the problem of variable selection for the nonparametric additive model while controlling the false discovery at the same time.

More recently, Barber and Candès (2015) proposed a powerful framework called knockoffs that effectively controls the FDR for variable selection in the linear model under the finitesample setting, in the sense that the sample size does not have to go to infinity. The key idea is to construct a set of so-called "knockoff variables" that are not associated with the response conditioning on the original variables, while the structure of the knockoff variables mimics that of the original ones. It then computes an importance score for each variable, and selects those that have considerably higher scores than their knockoff counterparts. There have then been numerous generalizations of this work; see Barber et al. (2020) and many references therein. Related to our target of high-dimensional nonparametric additive model, Barber and Candès (2019) considered the high-dimensional fixed design, and focused on the linear model only. Dai and Barber (2016) developed an "expansion first" strategy that performs feature expansion first then constructs the knockoffs based on the expanded features, and proposed to employ a group Lasso penalty for subsequent variable selection. They actually still studied the linear regression setting; however, their proposal can, in principle, be extended to the nonparametric additive model. Candès et al. (2018) proposed a model-X knockoffs extension that works for random designs of predictors and allows the conditional distribution of the response given the predictors to be arbitrary and unknown, though they mostly focused on the step of how to generate the knockoff variables. Fan et al. (2020) further built on the model-X knockoffs framework, and developed a knockoffs-based variable selection procedure that is applicable to the nonparametric additive model. It employs data splitting, uses half of the data to estimate the predictor precision matrix and screen the predictors, and uses the other half to perform knockoffs based on some empirical norm of the estimated component functions. These pioneering works have opened the door for knockoffs-based selection for the nonparametric additive model. However, some may be difficult to extend beyond the linear model, and others suffer a limited power or expensive computation. In addition, there is generally a lack of theoretical power analysis for the existing knockoffs-based methods, except for Fan et al. (2020) and Weinstein et al. (2020), who made important first steps, but only studied the power behavior for the linear model.

In this article, we propose a novel kernel knockoffs selection procedure for the nonparametric additive model (1). We build on and integrate three key components: the knockoffs, the

subsampling for stability, and the random feature mapping for nonparametric function approximation in RKHS. Specifically, we employ the random feature mapping (Rahimi and Recht, 2007) to approximate the component function f_j , and construct a projection operator between the RKHS and the original predictor space. Such a projection allows us to define an analog of the effect size of the individual predictor in the setting of nonparametric additive model. We then construct the importance score based on the projected component function f_j , instead of the original predictor X_j or its knockoff. Moreover, we note that the random features may introduce additional stochastic errors, which can disturb the order of the variables entering the model and lead to both false positives and false negatives. We thus further employ the subsampling strategy to improve the selection stability (Meinshausen and Bühlmann, 2010). That is, we subsample the data and apply the random feature mapping multiple times, and compute the importance score as the difference of selection frequencies over subsampling replications between each predictor and its knockoff counterpart. We show that the proposed method is guaranteed to control the FDR below the nominal level under any sample size, and achieves a power that approaches one as the sample size tends to infinity.

Our proposal makes useful contributions to the methodology and theory of nonparametric variable selection, FDR-based inference, as well as knockoffs.

First, whereas the methods such as Lin and Zhang (2006); Ravikumar et al. (2009) have obtained the variable selection consistency asymptotically, there has been no existing method that controls the FDR in the setting of nonparametric additive model for the finite-sample setting. A low FDR in such a setting assures that most of the discoveries are indeed true under any given sample size. By contrast, the asymptotic control is valid only when the sample size goes to infinity, which can be problematic for the applications with limited sample sizes. In those cases, the asymptotic control may provide little guidance on quantifying the threshold of variable selection (Barber and Candès, 2015), and it is possible that the selected variables may still include many unrelated ones (Su et al., 2017). On the other hand, the classical reproducing kernel methods usually involve non-separable variables and their knockoffs, which renders the FDR control infeasible. To address this challenge, we employ the random feature mapping to ensure the exchangeability of the null variables and their knockoffs, and in turn achieve

the finite-sample FDR control. The random feature mapping nevertheless introduces an extra layer of randomness. We further resort to subsampling, construct an importance score by averaging over multiple subsampling replications, and show these techniques can handle the extra randomness; see Section A.2 of the Appendix for more technical details. In short, the finite-sample FDR control for nonparametric variable selection has been a long-standing and open question, and our proposal is among the first solutions for this type of question.

Second, we employ the subsampling strategy, but it is different from the existing subsampling based methods for FDR control. Specifically, Bach (2008) proposed a selection method based on bootstrap replications, which may suffer from a limited power when the sample size does not go to infinity. Meinshausen and Bühlmann (2010) proposed a stability-based procedure to select the variables with the selection frequencies exceeding a threshold level over the entire solution path, which guarantees the control of the expected number of false positives, but may fail to control the FDR. Li et al. (2013) proposed to use a mixture model for the distribution of selection frequencies, whereas Ahmed et al. (2011); He et al. (2016) suggested to estimate this distribution via permutations. However, such a distribution estimation requires either strict parametric assumptions, or expensive computations. By contrast, our method does not require estimation of the distribution of selection frequencies, but uses subsampling to tackle the extra randomness introduced by random feature mapping and to achieve the FDR control.

Last but not least, our method expands the scope of the currently fast growing area of knockoffs. Compared to Barber and Candès (2019) who focused on the high-dimensional linear model only, we generalize the knockoffs to the high-dimensional nonparametric additive model. Such an extension is far from incremental, as it has to deal with nonlinear dependency between the response and predictors, as well as the non-separability of variables of the usual reproducing kernel methods. Compared to Dai and Barber (2016) who did "expansion first", we adopt a "knockoffs first" strategy, which leads to an easier construction of the knockoff variables, ensures a good statistical power, and is computationally more economical. Compared to Candès et al. (2018) who developed the model-X framework, but can not handle the nonparametric additive model directly, and did not provide any formal theoretical justification for the model-X knockoffs beyond the generalized linear model setting, we propose a new and

effective importance score based on random feature mapping and resampling, and we explicitly study the power behavior in the nonparametric setting. Finally, compared to Fan et al. (2020) who extended the model-X framework, and proposed a novel importance score based on the basis functions and some empirical norm of the estimated component functions, but only studied the power for the linear model, we again develop a new importance score that is built on the selection probability of the variables and their knockoffs. As a result, we show that our solution is more powerful and also more robust to the data distribution. Moreover, we establish the power guarantee for the nonparametric additive model, which is more challenging than the linear model case as it involves nonlinear associations. Toward that end, we employ some functional data analysis techniques and concentration inequalities for functional empirical processes to study the spectral properties; see Section A.4 of the Appendix for more technical details. We also briefly comment that, our theoretical tools are applicable to the FDR control for more general nonparametric models, e.g., the functional analysis of variance type models that involve higher-order interactions (Wahba et al., 1995; Lin and Zhang, 2006). Moreover, in Section 5, we further compare with some of these key alternative knockoff solutions numerically, and demonstrate the advantages of our proposed method empirically as well.

The rest of the article is organized as follows. Section 2 formulates the problem. Section 3 develops the kernel knockoffs procedure. Section 4 establishes the theoretical guarantees on the FDR and power. Section 5 presents the simulations, and also an analysis of brain imaging data. The Supplementary Appendix collects all proofs and some additional numerical results.

2 Problem Setup

2.1 Kernel learning

Throughout this article, we consider regression functions that reside in an infinite-dimensional reproducing kernel Hilbert space. We begin with a Mercer kernel $K: \mathcal{X} \times \mathcal{X} \to \mathbb{R}$,

$$K(X, X') = \sum_{\nu=1}^{\infty} \widetilde{\lambda}_{\nu} \widetilde{\psi}_{\nu}(X) \widetilde{\psi}_{\nu}(X'),$$

where $\{\widetilde{\psi}_{\nu}\}_{\nu=1}^{\infty}$ are eigenfunctions, $\{\widetilde{\lambda}_{\nu}\}_{\nu=1}^{\infty}$ are eigenvalues of the integral operator defined by the kernel function, and $\widetilde{\lambda}_{\nu}\widetilde{\psi}_{\nu}(X)=\int_{\mathcal{X}}K(X,X')\widetilde{\psi}_{\nu}(X')dX'$ (Mercer, 1909). The domain

 $\mathcal{X} \subseteq \mathbb{R}$ can be either a compact or an unbounded space. We consider the RKHS \mathcal{H}_1 generated by this kernel, which is defined as the closure of linear combinations of the basis functions $\{\widetilde{\psi}_{\nu}\}_{\nu=1}^{\infty}$ as follows, where $\overline{\{\cdot\}}$ denotes the closure of a function space,

$$\mathcal{H}_1 = \overline{\left\{f: \mathcal{X} \to \mathbb{R} | f(X) = \widetilde{\boldsymbol{\Psi}}(X)^{\mathsf{T}} \widetilde{\boldsymbol{c}}, \text{ and } \|f\|_K < \infty \text{ with } \|f\|_K^2 = \sum_{\nu=1}^\infty \frac{\widetilde{c}_\nu^2}{\widetilde{\lambda}_\nu} \right\}}.$$

Here $\widetilde{\Psi}(X)$ is an infinite-dimensional vector with the ν th element equal to $\sqrt{\widetilde{\lambda}_{\nu}}\widetilde{\psi}_{\nu}(X)$, and \widetilde{c} is an infinite-dimensional coefficient vector with the ν th element \widetilde{c}_{ν} , $\nu=1,2,\ldots$

Next, define the kernel $K_p: \mathcal{X}^p \times \mathcal{X}^p \to \mathbb{R}$,

$$K_p\Big((X_1,\ldots,X_p)^{\mathsf{T}},(X_1',\ldots,X_p')^{\mathsf{T}}\Big)=K(X_1,X_1')+\ldots+K(X_p,X_p').$$

The RKHS \mathcal{H}_p generated by K_p is of the form (Aronszajn, 1950),

$$\mathcal{H}_p = \mathcal{H}_1 \oplus \ldots \oplus \mathcal{H}_1 = \Big\{ f : \mathcal{X}^p \to \mathbb{R} \mid f(\boldsymbol{X}) = f(X_1, \ldots, X_p) = f_1(X_1) + \ldots + f_p(X_p),$$

$$f_j \in \mathcal{H}_1, \text{ and } \mathbb{E}[f_j(X_j)] = 0, \ j = 1, \ldots, p \Big\}.$$

Suppose the observed training data $\{(\boldsymbol{x}_i, y_i)\}_{i=1}^n$ consist of n i.i.d. copies of (\boldsymbol{X}, Y) following the nonparametric additive model (1), with $\boldsymbol{x}_i \in \mathbb{R}^p, y_i \in \mathbb{R}$. The representer theorem (Wahba, 1990) shows that the solution to the kernel learning problem when restricting $f \in \mathcal{H}_p$,

$$\min_{f \in \mathcal{H}_p} \left[n^{-1} \sum_{i=1}^n \mathcal{L}(f(\boldsymbol{x}_i), y_i) + \lambda ||f||_{K_p}^2 \right],$$

for some loss function \mathcal{L} , the kernel K_p , and the penalty parameter λ , is of the form,

$$\widetilde{f}(\boldsymbol{X}) = \sum_{i=1}^{n} \alpha_i K_p(\boldsymbol{X}, \boldsymbol{x}_i),$$

where $\alpha = (\alpha_1, \dots, \alpha_n)^{\mathsf{T}} \in \mathbb{R}^n$ are the corresponding coefficients. This in effect turns an infinity-dimensional optimization problem to an optimization problem over n parameters. This minimizer can be further written as, for any $X \in \mathcal{X}^p$,

$$\widetilde{f}(\boldsymbol{X}) = \widetilde{\boldsymbol{\Psi}}_p(\boldsymbol{X})^{\mathsf{T}} \widetilde{\boldsymbol{c}}_p,$$
 (2)

where $\widetilde{\boldsymbol{\Psi}}_p(\boldsymbol{X}) = \left[\widetilde{\boldsymbol{\Psi}}(X_1)^{\mathsf{T}}, \dots, \widetilde{\boldsymbol{\Psi}}(X_p)^{\mathsf{T}}\right]^{\mathsf{T}}$ assembles $\widetilde{\boldsymbol{\Psi}}(X_j)$'s and is an infinite-dimensional vector, and $\widetilde{\boldsymbol{c}}_p = \left[\widetilde{\boldsymbol{\Psi}}_p(\boldsymbol{x}_1), \dots, \widetilde{\boldsymbol{\Psi}}_p(\boldsymbol{x}_n)\right] \boldsymbol{\alpha}$ is the infinite-dimensional coefficient vector.

2.2 Variable selection for nonparametric additive models

Next, we formally frame variable selection in the context of nonparametric additive models. We say a variable X_j is null if and only if Y is independent of X_j conditional on all other variables $\mathbf{X}_{-j} = \{X_1, \dots, X_p\} \setminus \{X_j\}$, i.e., $Y \perp X_j \mid \mathbf{X}_{-j}$, and say X_j is non-null otherwise (Li et al., 2005). Let $\mathcal{S} \subseteq \{1, \dots, p\}$ denote the indices of all the non-null variables, and $\mathcal{S}^{\perp} \subseteq \{1, \dots, p\}$ the indices of all the null variables, or equivalently, the complement set of \mathcal{S} . Let $|\cdot|$ denote the cardinality, and $\hat{\mathcal{S}}$ the indices of variables selected by some selection procedure. Our goal is to discover as many non-null variables as possible while controlling the FDR, which is defined as,

$$FDR = \mathbb{E}\left[\frac{|\hat{\mathcal{S}} \cap \mathcal{S}^{\perp}|}{|\hat{\mathcal{S}}| \vee 1}\right].$$

We next establish the identifiability of the problem under the following condition.

Assumption 1 (Irrepresentable Condition in RKHS). For any $j \in \{1, ..., p\}$, and any functions $g_k \in \mathcal{H}_1, k \neq j$, $f_j(X_j) \neq \sum_{k=1; k \neq j}^p g_k(X_k)$.

This condition simply says that the component function $f_j(X_j)$ in model (1) can not be strictly written as a linear combination of some functions of other variables $X_k, k \neq j$. This is a fairly mild condition, and its parametric counterpart that $X_j \neq \sum_{k=1; k \neq j}^p \beta_k X_k$ for any $\beta_k \in \mathbb{R}$ has been commonly imposed in the linear model scenario (Candès et al., 2018).

Under this condition, we establish the equivalence between variable selection and selection of the component functions f_j in model (1). In other words, testing the hypothesis that X_j is null is the same as testing whether $f_j = 0$.

Proposition 1. Suppose the nonparametric additive model (1) and Assumption 1 hold. Then $j \in S^{\perp}$ if and only if $f_j = 0$, for j = 1, ..., p.

Proposition 1 makes the variable selection in a nonparametric additive model comparable to that in a linear model, and is to serve as the foundation for the new kernel knockoffs procedure in Section 3, and the finite-sample FDR control in Section 4, both of which are built upon the selection of the component functions f_j 's. We next develop the selection procedure for model (1) that is capable of controlling the FDR below any given nominal level $q \in (0,1)$ under any sample size, while achieving a good power at the same time.

3 Kernel Knockoffs Procedure

3.1 Algorithm

Our kernel knockoffs selection procedure consists of six main steps. Step 1 is to generate the knockoff variables. Step 2 is to subsample without replacement half of the sample observations. Step 3 is to construct the random features for both the original and knockoff variables. Step 4 is to solve the coefficient vector through a group Lasso penalized regression based on the subsamples, which in effect leads to the selection of a set of important variables. In addition, Steps 2 to 4 are carried out repeatedly over a number of subsampling replications. Step 5 is to compute the importance score for each original variable, which is defined as the empirical selection frequency based on multiple subsampling replications. Finally, Step 6 is to apply a knockoff filter to the importance scores to produce the final set of selected variables under the given FDR level, as well as the final estimate of the component functions. We summarize our procedure in Algorithm 1 first, then discuss each step in detail.

3.2 Knockoff variable construction

A random vector $\widetilde{X} \in \mathbb{R}^p$ is said to be a knockoff copy of $X \in \mathbb{R}^p$ (Candès et al., 2018) if

$$(\boldsymbol{X}, \widetilde{\boldsymbol{X}}) \stackrel{d}{=} (\boldsymbol{X}, \widetilde{\boldsymbol{X}})_{\text{swap}(\mathcal{A})}, \text{ for any } \mathcal{A} \subseteq \{1, \dots, p\}, \text{ and } Y \perp \widetilde{\boldsymbol{X}} \mid \boldsymbol{X},$$
 (3)

where the symbol $\stackrel{d}{=}$ denotes the equality in distribution, and swap(j) is the operator swapping X_j with \widetilde{X}_j . For instance, if p=3 and $\mathcal{A}=\{1,3\}$, then $(X_1,X_2,X_3,\widetilde{X}_1,\widetilde{X}_2,\widetilde{X}_3)_{\text{swap}(\mathcal{A})}$ becomes $(\widetilde{X}_1,X_2,\widetilde{X}_3,X_1,\widetilde{X}_2,X_3)$. In the variable selection literature, there are alternative methods that add pseudo-variables to help control the false positives in selection, e.g., by generating independent features, or permuting entries of the existing features (Miller, 2002; Wu et al., 2007). Different from those methods, the knockoff framework has a unique property of exchangeability as given by (3).

There have been numerous ways proposed to construct the knockoff variables. We adopt two particular constructions, depending on the data.

The first is the second-order knockoffs construction (Candès et al., 2018), which generates the knockoffs by matching only the first two moments of the two distributions. In this case, \widetilde{X}

Algorithm 1 Kernel knockoffs selection procedure for nonparametric additive models

- 1: **Input**: Training data $\{(x_i, y_i)\}_{i=1}^n$, the number of random features r, the number of subsampling replications L, and the nominal FDR level $q \in [0, 1]$.
- 2: **Step 1**: Construct the knockoff variables $\{\tilde{x}_i\}_{i=1}^n$ to augment the original variables $\{x_i\}_{i=1}^n$ using the second-order knockoffs or the deep knockoffs machine.
- 3: **for** $\ell = 1$ to L **do**
- 4: **Step 2**: Draw without replacement to obtain a subsample $I_{\ell} \subset \{1, \dots, n\}$ of size $\lfloor n/2 \rfloor$.
- 5: **Step 3**: Sample 2p of i.i.d. r-dimensional random features $\{w_{\nu}, b_{\nu}\}_{\nu=1}^{r}$ by (5), and construct the augmented random feature vector $\Psi_{2p}(X)$ by (6).
- 6: **Step 4**: Solve the coefficient vector $\hat{c}_{2p}(I_{\ell})$ by (8), and record the selected variables.
- 7: end for
- 8: **Step 5**: Compute the importance score by (10), i.e., the empirical selection frequency, $\{\widehat{\Pi}_j\}_{j\in[2p]}$ based on the L estimates of $\{\widehat{\boldsymbol{c}}_{2p}(I_\ell)\}_{\ell\in[L]}$.
- 9: **Step 6**: Apply the knockoff filter by (11) at the nominal FDR level q.
- 10: **Output**: the set of selected variables \hat{S} , and the function estimate $\hat{f}^{RF}(X)$.

is a second-order knockoff copy of X if

$$\mathbb{E}[\boldsymbol{X}] = \mathbb{E}[\widetilde{\boldsymbol{X}}], \quad \text{ and } \quad \operatorname{cov}[(\boldsymbol{X}, \widetilde{\boldsymbol{X}})] = \begin{bmatrix} \boldsymbol{\Sigma} & \boldsymbol{\Sigma} - \operatorname{diag}(\boldsymbol{s}) \\ \boldsymbol{\Sigma} - \operatorname{diag}(\boldsymbol{s}) & \boldsymbol{\Sigma} \end{bmatrix},$$

where Σ is the covariance matrix of X, and s is a p-dimensional vector such that $cov[(X, \bar{X})]$ is positive semi-definite. To ensure a good statistical power, s should be chosen as large as possible, so that the original and knockoff variables are differentiable (Candès et al., 2018). This strategy is implemented in practice by approximating the distribution of X as the multivariate normal, and is employed in numerous knockoffs-based applications (Barber et al., 2020).

The second is the deep knockoffs machine (Romano et al., 2019), which generates the knockoff variables using deep generative models. The key idea is to iteratively refine a knockoff sampling mechanism until a criterion measuring the validity of the produced knockoffs is optimized. This strategy is shown to be able to match higher-order moments, and also achieve a better approximation of exchangeability.

In our construction of knockoff variables, we employ the second-order knockoffs when there is clear evidence that the predictor variables approximately follow a multivariate normal distribution, and employ the deep knockoffs machine otherwise. Given the training samples $\{(\boldsymbol{x}_i,y_i)\}_{i=1}^n$, we first augment with the knockoff samples $\{\widetilde{\boldsymbol{x}}_i\}_{i=1}^n$, and form the data $\{(\boldsymbol{x}_i,\widetilde{\boldsymbol{x}}_i,y_i)\}_{i=1}^n$, where $\boldsymbol{x}_i=(x_{i,1},\ldots,x_{i,p})^{\mathsf{T}}\in\mathcal{X}^p$, and $\widetilde{\boldsymbol{x}}_i=(\widetilde{x}_{i,1},\ldots,\widetilde{x}_{i,p})^{\mathsf{T}}\in\mathbb{R}^p$.

3.3 Random feature mapping

We next construct the random features for both original and knockoff variables. The key idea is to employ the random feature mapping (Rahimi and Recht, 2007; Băzăvan et al., 2012) to approximate the kernel function, which enables us to construct a projection operator between the RKHS and the original predictor space. Specifically, if the kernel functions that generate \mathcal{H}_1 are shift-invariant, i.e., K(X,X')=K(X-X'), and integrate to one, i.e., $\int_{\mathcal{X}}K(X-X')d(X-X')=1$, then the Bochner's theorem (Bochner, 1934) states that such kernel functions satisfy the Fourier expansion:

$$K(X - X') = \int_{\mathbb{R}} p(w) \exp\left\{\sqrt{-1}w(X - X')\right\} dw,$$

where p(w) is a probability density defined by

$$p(w) = \int_{\mathcal{X}} K(X)e^{-2\pi\sqrt{-1}wX}dX.$$

We note that many kernel functions are shift-invariant and integrate to one. Examples include the Laplacian kernel, $K(X,X')=c_1e^{-|X-X'|/b_1}$, the Gaussian kernel, $K(X,X')=c_2e^{-b_2^2|X-X'|^2/2}$, and the Cauchy kernel, $K(X,X')=c_3(1+b_3^2|X-X'|^2)^{-1}$, where c_1,c_2,c_3 are the normalization constants, and b_1,b_2,b_3 are the scaling parameters. It is then shown that (Rahimi and Recht, 2007; Băzăvan et al., 2012) the minimizer in (2) can be approximated by,

$$\hat{f}^{RF}(\boldsymbol{X}) = \boldsymbol{\Psi}_p(\boldsymbol{X})^{\mathsf{T}} \boldsymbol{c}_p, \tag{4}$$

where $\Psi_p(X) = [\Psi(X_1)^\mathsf{T}, \dots, \Psi(X_p)^\mathsf{T}]^\mathsf{T} \in \mathbb{R}^{pr}$, and $\Psi(X_j) = [\psi_1(X_j), \dots, \psi_r(X_j)]^\mathsf{T} \in \mathbb{R}^r$ is a vector of r Fourier bases with the frequencies drawn from the density p(w), i.e.,

$$\omega_{j,\nu} \stackrel{\text{i.i.d.}}{\sim} p(\omega), \qquad b_{j,\nu} \stackrel{\text{i.i.d.}}{\sim} \text{Uniform}[0, 2\pi],$$

$$\psi_{\nu}(X_{j}) = \sqrt{\frac{2}{r}} \cos(X_{j}\omega_{j,\nu} + b_{j,\nu}), \qquad j = 1, \dots, p, \ \nu = 1, \dots, r.$$
(5)

The use of random feature mapping achieves potentially substantially dimension reduction. More specifically, the estimator in (4) only requires to learn the pr-dimensional coefficient c_p , compared to the estimator in (2) that involves an infinite-dimensional vector \tilde{c}_p . Rudi and Rosasco (2017) showed that the random feature mapping obtains an optimal bias-variance

tradeoff if r scales at a certain rate and $r/n \to 0$ when n grows. They further proved that the estimator in (4) can achieve the minimax optimal estimation error. Beyond the estimation optimality, we note that the random feature mapping also efficiently reduces the computational complexity. That is, the computation complexity of the estimator in (4) is only $O(nr^2)$, compared to the computation complexity of the kernel estimator in (2) that is $O(n^3)$. The saving of the computation is substantial if $r/n \to 0$ as n grows.

In our setting of kernel knockoffs selection, we construct the random features for both original and knockoff variables and obtain the augmented random feature vector as,

$$\boldsymbol{\Psi}_{2p}(\boldsymbol{X}) = \left(\boldsymbol{\Psi}(X_1)^{\mathsf{T}}, \dots, \boldsymbol{\Psi}(X_p)^{\mathsf{T}}, \boldsymbol{\Psi}(\widetilde{X}_1)^{\mathsf{T}}, \dots, \boldsymbol{\Psi}(\widetilde{X}_p)^{\mathsf{T}}\right)^{\mathsf{T}} \in \mathbb{R}^{2pr}, \tag{6}$$

where $\Psi(X_j) = [\psi_1(X_j), \dots, \psi_r(X_j)]^{\mathsf{T}} \in \mathbb{R}^r$, and $\Psi(\widetilde{X}_j) = [\psi_1(\widetilde{X}_j), \dots, \psi_r(\widetilde{X}_j)]^{\mathsf{T}} \in \mathbb{R}^r$, $j = 1, \dots, p$, are two sets of r-dimensional random features that are independently sampled from (5). Then the minimizer in (2) can be approximated by,

$$\widehat{f}(\boldsymbol{X}) = \Psi_{2p}(\boldsymbol{X})^{\mathsf{T}} \boldsymbol{c}_{2p}. \tag{7}$$

Meanwhile, we note that the randomness of the features generated from (5) may alter the ranking of variable significances. As such, we couple the random feature mapping with knock-offs and subsampling to achieve the desired FDR control and power.

3.4 Resampling, importance score, and knockoff filtering

We adopt the subsampling scheme similarly as that in Meinshausen and Bühlmann (2010); Dümbgen et al. (2013). Specifically, we subsample a subset of the training samples without replacement with size n_s , and let I denote the corresponding subsample indices out of $\{1, \ldots, n\}$. We set $n_s = \lfloor n/2 \rfloor$, where $\lfloor n/2 \rfloor$ is the largest integer no greater than n/2. We then estimate the coefficient vector $\mathbf{c}_{2p} = (c_1^\mathsf{T}, \ldots, c_{2p}^\mathsf{T})^\mathsf{T} \in \mathbb{R}^{2pr}$ in (7), in which each $c_j \in \mathbb{R}^r$ for $j = 1, \ldots, 2p$, via a group Lasso penalized regression based on the subsample I of the observations,

$$\min_{\substack{c_j \in \mathbb{R}^r \\ j=1,\dots,2p}} \frac{1}{|I|} \sum_{i \in I} \left[y_i - \bar{y}(I) - \sum_{j=1}^p \mathbf{\Psi}(x_{i,j})^\mathsf{T} c_j - \sum_{j=p+1}^{2p} \mathbf{\Psi}(\widetilde{x}_{i,j-p})^\mathsf{T} c_j \right]^2 + \tau \sum_{j=1}^{2p} \|c_j\|_2, \tag{8}$$

where $\bar{y}(I) = \sum_{i \in I} y_i/|I|$ is the empirical mean, and $\tau \geqslant 0$ is the penalty parameter. Let $\hat{\boldsymbol{c}}_{2p}(I) = \left(\widehat{c}_1^{\mathsf{T}}(I), \dots, \widehat{c}_{2p}^{\mathsf{T}}(I)\right)^{\mathsf{T}}$ denote the minimizer of (8). We remark that the group Lasso penalty in (8) encourages the entire vector $c_j \in \mathbb{R}^r$ to be shrunk to zero, for $j = 1, \dots, 2p$. Consequently, estimating c_{2p} via (8) in effect leads to the selection of important variables among all 2p candidate variables $(X_1,\ldots,X_p,\widetilde{X}_1,\ldots,\widetilde{X}_p)$. We also remark that, our use of the group Lasso penalty in (8) is different from Huang et al. (2010). Specifically, Huang et al. (2010) used the B-spline basis for nonparametric function approximation, and used the group Lasso twice, first for obtaining an initial estimator and reducing the dimension of the problem, then for selecting the nonzero components. By contrast, we use the random feature mapping for nonparametric function approximation, and apply group Lasso for selection and finitesample FDR control. These differences have different theoretical implications; for instance, the B-spline basis is usually orthonormal, whereas the random feature mapping is generally not orthogonal. Our group Lasso penalty is also different from the COSSO penalty used in Lin and Zhang (2006), which takes the form $\sum_{j=1}^{p} \| \Psi(x_{i,j})^{\mathsf{T}} c_j \|_{K} + \sum_{j=p+1}^{2p} \| \Psi(\widetilde{x}_{i,j-p})^{\mathsf{T}} c_j \|_{K}$. Since the random feature mapping generally cannot form an orthogonal basis, there is no closedform representation of the RKHS norms $\|\Psi(x_{i,j})^{\mathsf{T}}c_j\|_K$ and $\|\Psi(\widetilde{x}_{i,j-p})^{\mathsf{T}}c_j\|_K$ in our setting. As a result, the COSSO penalty is difficult to implement, and instead we adopt the group Lasso penalty in (8) that also yields the desired theoretical properties.

Given the penalized estimate $\hat{c}_{2p}(I)$, we obtain an estimate of the selected variable indices $\hat{S}(I) \subseteq \{1,\ldots,2p\}$. That is, for each $j \in \{1,\ldots,p\}$, $j \in \hat{S}(I)$ if $\hat{c}_j(I) \neq \mathbf{0}$ and the original variable X_j is selected, and $(j+p) \in \hat{S}(I)$ if $\hat{c}_{j+p}(I) \neq \mathbf{0}$ and the knockoff variable \tilde{X}_j is selected. Then the probability of being in the selected set $\hat{S}(I)$ is

$$\widehat{\Pi}_j = \mathbb{P}\{j \in \widehat{\mathcal{S}}(I)\}, \quad \text{for } j = 1, \dots, 2p,$$
(9)

where \mathbb{P} is with respect to both subsampling I and the random features. We note that $\widehat{\Pi}_j$ can be estimated accurately using the empirical selection frequencies (Meinshausen and Bühlmann, 2010). Specifically, we repeat the above subsampling and coefficient estimation procedure L times, each time for a subsample I_ℓ , $\ell=1,\ldots,L$. We then obtain the selected variable indices $\widehat{\mathcal{S}}(I_\ell)$ for I_ℓ , and compute (9) using the empirical selection frequency as the percentage of times the jth variable, $j=1,\ldots,2p$, is included in $\{\widehat{\mathcal{S}}(I_\ell)\}_{\ell=1}^L$.

Next, we define the importance score for the original variable X_j , $j = 1, \ldots, p$, as,

$$\Delta_j = \widehat{\Pi}_j - \widehat{\Pi}_{j+p}. \tag{10}$$

We comment that Δ_j in (10) is calculated for only one run of the knockoffs procedure, i.e., we generate the knockoffs only once. This is different from the derandomized knockoffs method recently proposed by Ren et al. (2020), which aggregates the selection results across multiple runs of knockoffs to reduce the randomness of the knockoff generation.

Finally, given the target nominal FDR level q, we apply a knockoff filter (Barber and Candès, 2015) to the importance scores to produce the final set of selected variables,

$$T = \min \left\{ t \in \{ |\Delta_j| : |\Delta_j| > 0 \} : \frac{\#\{j : \Delta_j \leqslant -t\}}{\#\{j : \Delta_j \geqslant t\}} \leqslant q \right\} \quad \text{(knockoffs)}. \tag{11}$$

Set $T = \infty$ if the above set is empty. Another commonly used but slightly more conservative knockoff filter (Barber and Candès, 2015; Candès et al., 2018) is,

$$T_{+} = \min \left\{ t \in \{ |\Delta_{j}| : |\Delta_{j}| > 0 \} : \frac{\#\{j : \Delta_{j} \leqslant -t\} + 1}{\#\{j : \Delta_{j} \geqslant t\}} \leqslant q \right\} \quad \text{(knockoffs+)}. \tag{12}$$

In our simulations, we have experimented with both filers, which produce very similar results, so we only present the results based on T.

Given the threshold value T, the final set of selected variables is,

$$\widehat{\mathcal{S}} = \left\{ j \in \{1, \dots, p\} : \Delta_j \geqslant T \right\}. \tag{13}$$

We then reestimate c_p in (4) using all the sample observations as,

$$\widehat{\boldsymbol{c}}_p^{\text{RF}} = \left((\widehat{\boldsymbol{c}}_1^{\text{RF}})^{\mathsf{T}}, \dots, (\widehat{\boldsymbol{c}}_p^{\text{RF}})^{\mathsf{T}} \right)^{\mathsf{T}} = \operatorname*{arg\,min}_{c_j \in \mathbb{R}^r, j \in \widehat{\mathcal{S}}} \frac{1}{n} \sum_{i=1}^n \left[y_i - \frac{1}{n} \sum_{i=1}^n y_i - \sum_{j \in \widehat{\mathcal{S}}} \boldsymbol{\Psi}(\boldsymbol{x}_{i,j})^{\mathsf{T}} c_j \right]^2.$$

We obtain the final knockoffs-based kernel regression estimator as,

$$\widehat{f}^{RF}(\boldsymbol{X}) = \boldsymbol{\Psi}_p(\boldsymbol{X})^{\mathsf{T}} \widehat{\boldsymbol{c}}_p^{RF}. \tag{14}$$

3.5 Parameter tuning

We next discuss the parameter tuning. We further carry out a sensitivity analysis in Section B.2, and a parallelization experiment in Section B.5 of the Appendix.

For the number of random features r, we start with an initial set Ξ of candidate values for r. For each working rank $r \in \Xi$, we calculate the selection frequencies $\{\widehat{\Pi}_{j,r}\}_{j \in [2p], r \in \Xi}$, and the standard deviation $\widehat{\sigma}_r = \operatorname{sd}\left(\{\widehat{\Pi}_{j,r}\}_{j \in [2p]}\right)$, with a relatively small number for the subsampling replications. We then choose the value of $r \in \Xi$ that maximizes the following criterion that balances the selection standard deviation and model complexity,

$$\widehat{r} = \operatorname*{argmax}_{r \in \Xi} 2p\widehat{\sigma}_r - \ln(r).$$

We have observed through our numerical simulations that, when we start from a small value of r, the selection frequencies of both original variables and their knockoffs counterparts are close to zero. As r increases, it starts to separate the truly important variables from the null variables and knockoffs, where the selection frequencies of those truly important variables grow positively, and correspondingly, the standard deviation $\hat{\sigma}_r$ increases. Meanwhile, the log penalty term helps balance the model complexity.

For the regularization parameter τ in (8), we choose it by minimizing the BIC criterion,

$$\hat{\tau} = \underset{\tau \ge 0}{\operatorname{argmin}} \log[\operatorname{RSS}(\tau)] + r \frac{\log n}{n} |\hat{\mathcal{S}}(\tau)|,$$

where $RSS(\tau)$ is the cross-validation residual sum of squares, and $|\hat{S}(\tau)|$ is the cardinality.

For the number of subsampling replications L, our numerical experiments have found that L=100 results in a competitive performance in FDR control and power. For the subsampling sample size n_s , we have found that, when n_s is no smaller than $\lfloor n/2 \rfloor$, the method performs well. We also comment that, the computation of our method can be easily parallelized, since it requires no information sharing across different subsamples.

4 Theoretical Guarantees

4.1 FDR Control

We show that our proposed procedure controls the FDR under any given nominal level and any given sample size. Due to the intrinsic difficulty of the nonparametric additive model, we employ the random feature mapping to approximate the component function f_j , and construct a projection operator between the RKHS and the original predictor space. By construction, the

random features of the knockoff variables have a similar structure mimicking the random features of the original variables, even though the knockoffs are not associated with the response conditioning on the original ones. Since the random features may introduce additional stochastic errors, which can disturb the order of the variables entering the model, we further employ the subsampling strategy to improve the selection stability. Finally, we compute the importance score for each variable based on the projected component function f_j , and select the variables that have considerably higher scores than their knockoff counterparts. Intuitively, such a procedure enjoys the finite-sample FDR control, similarly as the existing knockoff solutions (Barber and Candès, 2015; Candès et al., 2018).

We first show that the importance score Δ_j in (10) has a symmetric distribution for a null variable $X_j \in \mathcal{S}^{\perp}$, and is equally likely to be positive or negative. The symmetric property of the null variables is crucial for the knockoffs procedure, which then chooses a data-dependent threshold while having the FDR under control (Barber and Candès, 2015).

Theorem 1. Suppose Assumption 1 holds. Let $(s_1, ..., s_p)$ be a set of independent random variables, such that $s_j = \pm 1$ with probability 1/2 if $j \in S^{\perp}$, and $s_j = 1$ if $j \in S$. Then,

$$(\Delta_1,\ldots,\Delta_p)\stackrel{d}{=}(\Delta_1\cdot s_1,\ldots,\Delta_p\cdot s_p).$$

Next, we show that our selection procedure successfully controls the false discovery under any sample size. The result holds regardless of the distribution or the number of predictors, and does not require any knowledge of the noise level. The false discovery here is measured by both the FDR, and the modified FDR, which is defined as,

$$\mathrm{mFDR} = \mathbb{E}\left[\frac{|\widehat{\mathcal{S}} \cap \mathcal{S}^{\perp}|}{|\widehat{\mathcal{S}}| + 1/q}\right].$$

The definition of mFDR follows the knockoffs literature (Barber and Candès, 2015), with 1 replaced by 1/q in the denominator compared to FDR. Meanwhile, it is close to FDR in the setting when there are a large number of variables selected, i.e., when $|\hat{S}|$ is large, and it is less conservative than FDR, in that mFDR is always under control if FDR is.

Theorem 2. For any $q \in [0,1]$ and any sample size n, the selected set \hat{S} in (13) based on the knockoff filter T in (11) satisfies that $mFDR \leq q$. Meanwhile, the selected set \hat{S} based on the knockoff filter T_+ in (12) satisfies that $FDR \leq q$.

We remark that, Theorem 2 achieves the valid FDR control with no restriction on the dimension p relative to the sample size n. As such, the proposed method works for both settings of p < n and p > n. In particular, the FDR control under p > n is achieved by building upon the model-X knockoffs (Candès et al., 2018), which treats the variables as random and utilizes the stochasticity of the random variables. This is different from the original knockoff solution (Barber and Candès, 2015), which treats the variables as fixed and relies on specific stochastic properties of the linear model, and thus excludes the setting of p > n or nonlinear models.

4.2 Power Analysis

Next, we show that our proposed kernel knockoffs selection procedure achieves a power that approaches one as the sample size tends to infinity. We first note that, the theoretical power analysis for the knockoff methods is largely missing in the current literature, with a few exceptions such as Fan et al. (2020) and Weinstein et al. (2020). Fan et al. (2020) studied the power for linear regressions under the model-X knockoff framework. Weinstein et al. (2020) studied the power of knockoffs with thresholded Lasso for linear models. By contrast, we study the power for nonparametric models. We also remark that, as is common for all knockoffs selection methods, the power of our knockoffs-based method is usually no greater than that of the group Lasso-based selection. This is because the proposed knockoffs procedure is built on top of the group Lasso selection in (8). In a sense, the knockoffs procedure further selects variables from the set of variables that are identified by group Lasso for the augmented predictors. Therefore, the key of our power analysis is to investigate how much power loss that the knockoffs procedure would induce. We introduce some regularity conditions.

Assumption 2. The number of nonzero component functions, i.e., |S|, is bounded.

Assumption 3. Suppose there exists a constant $C_{\min} > 0$, such that the minimal eigenvalue of matrix $\mathbb{E}[n^{-1}\Sigma_{\mathcal{S}}^{\mathsf{T}}\Sigma_{\mathcal{S}}]$ satisfies that,

$$\Lambda_{\min}\left(\mathbb{E}\left[\frac{1}{n}\mathbf{\Sigma}_{\mathcal{S}}^{\mathsf{T}}\mathbf{\Sigma}_{\mathcal{S}}\right]\right)\geqslant \frac{1}{2}C_{\min},$$

where the expectation is taken over the random features and $\Sigma_S \in \mathbb{R}^{n \times 2r|S|}$ is the design matrix

with the ith row equal to $[\boldsymbol{\Psi}(x_{i,j_1})^{\mathsf{T}}, \dots, \boldsymbol{\Psi}(x_{i,j_{|\mathcal{S}|}})^{\mathsf{T}}, \boldsymbol{\Psi}(\widetilde{x}_{i,j_1})^{\mathsf{T}}, \dots, \boldsymbol{\Psi}(\widetilde{x}_{i,j_{|\mathcal{S}|}})^{\mathsf{T}}], i = 1, \dots, n,$ $\mathcal{S} = \{j_1, \dots, j_{|\mathcal{S}|}\}.$

Assumption 4. Suppose $p < e^n$. Let $\eta_R \equiv c_\eta \left\{ n^{-\beta/(2\beta+1)} + \left[(\log p)/n \right]^{1/2} \right\}$ for some constant $c_\eta > 0$. Suppose $\min_{j \in \mathcal{S}} \|f_j(X_j)\|_{L_2(X_j)} \geqslant \kappa_n \eta_R$, for some slowly diverging sequence $\kappa_n \to \infty$, as $n \to \infty$, where the RKHS \mathcal{H}_1 is embedded to a β th order Sobolev space with $\beta > 1$.

Assumption 5. Suppose there exists a constant $0 \le \xi_{\Sigma} < 1$ such that,

$$\max_{j \notin \mathcal{S}} \left\| \{ \boldsymbol{\Sigma}_j(I) \}^{\mathsf{T}} \boldsymbol{\Sigma}_{\mathcal{S}}(I) [\boldsymbol{\Sigma}_{\mathcal{S}}(I)^{\mathsf{T}} \boldsymbol{\Sigma}_{\mathcal{S}}(I)]^{-1} \right\|_2 \leqslant \xi_{\boldsymbol{\Sigma}}, \quad \textit{ and } \quad \frac{\xi_{\boldsymbol{\Sigma}} \sqrt{|\mathcal{S}|} + 1}{\tau} \eta_R + \xi_{\boldsymbol{\Sigma}} \sqrt{|\mathcal{S}|} < 1.$$

All these conditions are reasonable and are commonly imposed in the literature. Specifically, Assumption 2 concerns the overall complexity in that it upper bounds the total number of nonzero component functions. Similar conditions have been commonly adopted in sparse additive models over RKHS (e.g., Koltchinskii and Yuan, 2010; Raskutti et al., 2012; Yuan and Zhou, 2016; Dai and Li, 2021). Moreover, we carry out a numerical experiment in Section B.4 of the Appendix, and show empirically that our method still works reasonably well when the number of nonzero components $|\mathcal{S}|$ increases along with the sample size. We speculate that it is possible to allow |S| to diverge, but leave the full theoretical investigation as future research. Assumption 3 ensures the identifiability among the |S| submatrices of Σ_S . The same condition has been used in Zhao and Yu (2006); Ravikumar et al. (2010). Assumption 4 imposes some regularity on the minimum regulatory effect. Similar conditions have been used in Lasso regressions (Ravikumar et al., 2010; Raskutti et al., 2012; Fan et al., 2020). In addition, similar to the treatment of high-dimensional linear and additive models (Raskutti et al., 2011; Yuan and Zhou, 2016), we assume that $p < e^n$ to ensure nontrivial probabilistic bounds. In other words, we allow the dimension p to diverge at the exponential order of the sample size n. Assumption 5 reflects the intuition that the large number of irrelevant variables cannot exert an overly strong effect on the relevant variables. Besides, the second inequality characterizes the relationship between ξ_{Σ} , the sparse tuning parameter τ , and the sparsity level $|\mathcal{S}|$. This condition is again standard for Lasso regressions (Zhao and Yu, 2006; Ravikumar et al., 2010).

Next, we characterize the statistical power of the proposed kernel knockoffs procedure. For the true set S and the selected set \hat{S} , the power is defined as

$$\operatorname{Power}(\widehat{\mathcal{S}}) = \mathbb{E}\left[\frac{|\widehat{\mathcal{S}} \cap \mathcal{S}|}{|\mathcal{S}| \vee 1}\right].$$

Theorem 3. Suppose Assumptions 1–5 hold, and the number of random features $r \ge c_r n^{2\beta/(2\beta+1)}$ for some $c_r > 0$. Then, the selected set $\hat{\mathcal{S}}$ in (13) satisfies that, $Power(\hat{\mathcal{S}}) \to 1$, as $n \to \infty$.

We again remark that, Theorem 3 holds for both settings of p < n and p > n, or more specifically, n , which is implied by Assumption 4. The power property under <math>p > n is achieved by integrating Rademacher processes and the concentration inequalities for empirical processes (van de Geer, 2002; Yuan and Zhou, 2016) with the deviation conditions for nonparametric regressions (Loh and Wainwright, 2012; Dai and Li, 2021).

Together, Theorems 2 and 3 show that our proposed selection method is able to achieve both the finite-sample FDR control and the asymptotic power that approaches one.

5 Numerical Studies

We carry out intensive simulations to examine the empirical performance of our proposed method under the varying signal strength, the predictor distribution, the nonparametric component function, the sample size and the number of predictors. We compare with several alternative solutions. We also illustrate our method with an analysis of brain imaging data for Alzheimer's disease. We report additional simulation results in Section B of the Appendix.

5.1 Alternative methods for comparison

We abbreviate our proposed kernel knockoffs selection method as KKO. We solve the group Lasso penalized problem in (8) using the R package grpreg. We employ the Laplacian kernel with $r \in \Xi = \{2, 3, 4\}$, and tune the hyperparameters following Section 3.5. We set the target FDR level at q = 0.2 following Fan et al. (2020). We also briefly comment that, in addition to the reproducing kernel approach, the spline basis expansion is another commonly used approach in the nonparametric additive modeling. But it involves a totally different set of methodological tools and theoretical analysis, and we leave it as future research.

We compare our method with three main competitors. The first competitor is the nonparametric selection method for sparse additive models (SPAM) of Ravikumar et al. (2009), which

combines B-spline basis expansion with grouped Lasso. We set the number of B-spline expansions at $\lceil n^{1/5} \rceil$, i.e., the largest integer no greater than $n^{1/5}$, and tune the sparsity penalty by generalized cross-validation. We implement the method using the R package SAM. We did not compare with the COSSO method of Lin and Zhang (2006), due to that the code is not available, and SPAM usually achieves a similar and sometimes more competitive performance than COSSO. The second competitor is the linear knockoffs (LKO) selection method, and we implement it using the R package knockoffs. The third competitor is the graphical nonlinear knockoffs (RANK) selection method of Fan et al. (2020). We follow the same parameter setup as in Fan et al. (2020), and implement their method based on the R package gamsel.

We also compare our method with that of Dai and Barber (2016). More specifically, Dai and Barber (2016) adopted an "expansion first" strategy, which first performs feature expansion $\widetilde{\Psi}(X_j)$, $j=1,\ldots,p$, then constructs the knockoffs based on the expanded features. By contrast, we adopt the "knockoffs first" approach, which constructs the knockoffs directly for the variables $\{X_j\}_{j=1}^p$, then performs the random feature expansion on both original variables and their knockoffs. There are two advantages of doing the knockoffs first. First, it ensures a better knockoffs construction and eventually a better statistical power. That is, to construct a good knockoff variable using either the second-order knockoffs or the deep knockoffs, it requires a reasonably slow eigenvalue decay of the covariance Σ , so that the original variables and their knockoffs are differentiable (Candès et al., 2018). We consider a simulation example replicated 200 times, where the predictors follow a multivariate normal distribution with the zero mean and the identity covariance matrix, n = 500, p = 5, and we employ the Laplacian kernel with r = 3. Figure 1(a) shows the eigenvalue decay of the sample covariance matrix (blue line), and the random kernel expansion (red line). It is seen that the former decays more slowly than the latter, and therefore it is better to construct the knockoffs based on the original variables. Second, the "expansion first" leads to larger correlations between the original variables and their knockoffs, compared to the "knockoffs first", as shown in Figure 1(b), which would in turn make the subsequent group Lasso selection harder. Finally, the "expansion first" is computationally more expensive. This is because the "expansion first" approach requires generating the knockoffs for pr-dimensional variables, whereas our "knockoffs first" approach

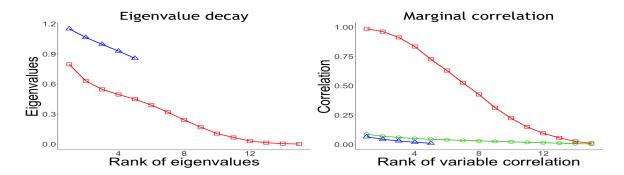


Figure 1: Comparison between the "expansion first" strategy and the "knockoffs first" strategy. Left panel: the eigenvalue decay of the sample covariance matrix (blue line) and the random kernel expansion (red line). Right panel: the marginal sample correlations between the original variables and the knockoff variables (blue line), between the random kernel expansion and the "expansion first" knockoff variables (red line), and between the random kernel expansion and the "knockoffs first" knockoff variables (green line).

only requires generating the knockoffs for p-dimensional variables.

5.2 Varying signal strength, predictor design, and component functions

We first study the performance with the varying signal strength and the predictor distribution.

We simulate the response, $Y = \sum_{j \in \mathcal{S}} \theta_j f_j(X_j) + \epsilon$, where \mathcal{S} is the set of relevant predictors with $|\mathcal{S}| = 10$, and ϵ is a standard normal error. We sample θ_j independently from a uniform distribution $(-\theta,\theta)$ for some positive constant θ . The magnitude of θ reflects the strength of the signal, and we vary $\theta = \{0.1, 1, 10, 100, 200\}$. We simulate the predictors independently from three different distributions, a multivariate normal distribution with mean zero and covariance $\Sigma_{ij} = 0.3^{|i-j|}$, a mixture normal distribution, with an equal probability from three multivariate normal distributions, all with mean zero, and different covariances where $\Sigma_{1,ij} = 0.1^{|i-j|}$, $\Sigma_{2,ij} = 0.3^{|i-j|}$, and $\Sigma_{3,ij} = 0.5^{|i-j|}$, and a uniform [-2,2] distribution. We employ the second-order knockoffs when the predictor distribution is normal, and the deep knockoffs otherwise, to generate the knockoff variables. We first consider a trigonometric polynomial component function, and fix the number of predictors at p=50, and the sample size at n=900. We later consider other forms of component functions, and different (p,n).

$$f_j(x) = u_{j,1}\sin(c_{j,1}x) + u_{j,2}\cos(c_{j,2}x) + u_{j,3}\sin^2(c_{j,3}x) + u_{j,4}\cos^2(c_{j,4}x),$$
(15)

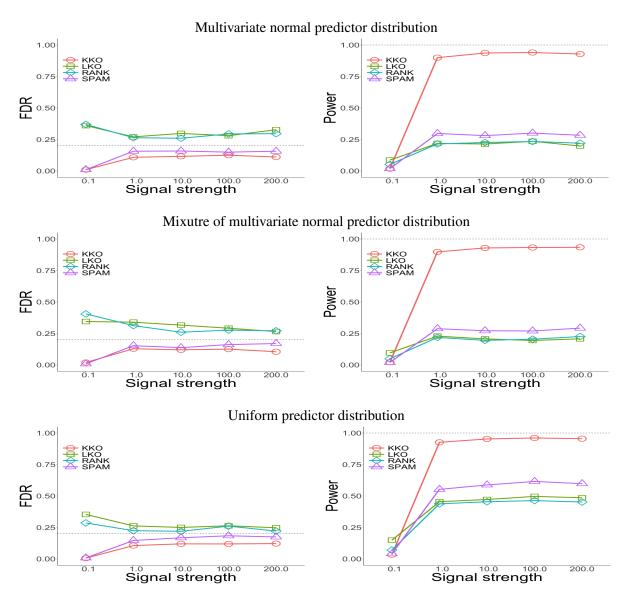


Figure 2: Empirical performance and comparison in terms of FDR and power with the varying signal strength and predictor distribution. Four methods are compared: the nonparametric selection method for sparse additive models (SPAM) of Ravikumar et al. (2009), the linear knockoffs (LKO) of Barber and Candès (2015), the graphical nonlinear knockoffs (RANK) of Fan et al. (2020), and our proposed kernel knockoffs (KKO).

where $u_{j,k}$ follows a uniform (1,2) distribution, and $c_{j,k}$ follows a uniform (1,10), for k=1,2,3,4. Figure 2 reports the FDR and power over 200 data replications for the four methods with the varying signal strength θ and three different predictor distributions. It is seen that our method successfully controls the FDR blow the expected level, and at the same time achieves

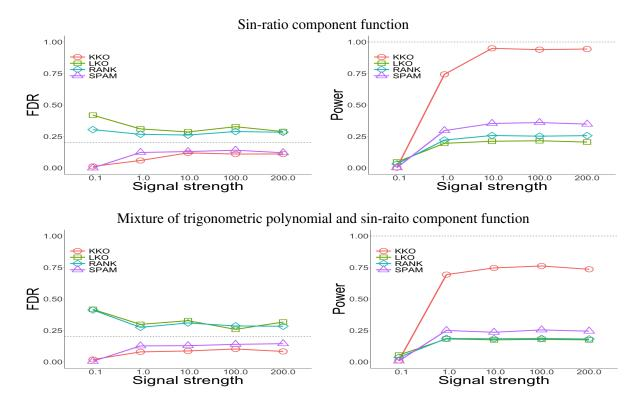


Figure 3: Empirical performance and comparison in terms of FDR and power with the varying signal strength and component function. The same four methods as in Figure 2 are compared.

the best power. Besides, the performance is robust with respect to different predictor distributions. By comparison, the alternative methods are much more sensitive in terms of the FDR control, and the powers are consistently lower. Moreover, the linear knockoffs method often fails to control the FDR.

Next, we consider more forms of component functions. The first is a sin-ratio function,

$$f_j(x) = \frac{\sin(c_{j,1}x)}{2 - \sin(c_{j,2}x)},\tag{16}$$

where $c_{j,k}$ follows a uniform (1,10) distribution for k=1,2, and $|\mathcal{S}|=10$. We note that it is generally more difficult to estimate the sin-ratio function (16) compared to the trigonometric polynomial function (15). The second is a mixed additive model, where we sample the component function with an equal probability from (15) or (16). We fix the predictor distribution as the multivariate normal, p=50 and n=900. We continue to vary the signal strength $\theta=\{0.1,1,10,100,200\}$. Figure 3 reports the FDR and power based on 200 data replications.

It is seen again that our method achieves the best power while controlling the FDR under the nominal level for the new component functions.

5.3 Varying sample size and dimension

Next, we investigate the empirical performance with the varying n and p.

For the varying n, we consider the trigonometric polynomial function (15) with p = 50, $|\mathcal{S}| = 10$, $\theta = 100$, and the multivariate normal predictor distribution with mean zero and covariance $\Sigma_{ij} = 0.3^{|i-j|}$. We vary the sample size $n = \{400, 900, 1500, 2500\}$. Figure 4 reports the FDR and power based on 200 data replications. It is seen that our method successfully control the FDR at all sample sizes, while its power quickly increases as n increases, and dominates the powers of all the competitive methods considerably. Besides, both LKO and RANK have an inflated FDR especially when the sample size is small.

For the varying p, we consider the trigonometric polynomial function (15) with n=900, $|\mathcal{S}|=10$, $\theta=100$, and the multivariate normal predictor distribution with mean zero and covariance $\Sigma_{ij}=0.3^{|i-j|}$. We vary the number of predictors $p=\{30,50,150,500,1500,2000\}$. As such, we have considered both cases that p< n and p>n. Recall that the proposed method can handle both the low-dimensional and high-dimensional regimes, and the theoretical guarantees in Section 4 are established for both p< n and p>n. Moreover, for the p>n case, we construct the knockoff variables for all the original variables; i.e., we construct the p-dimensional knockoffs \widetilde{X} for the p-dimensional X. This follows a similar strategy as in Fan

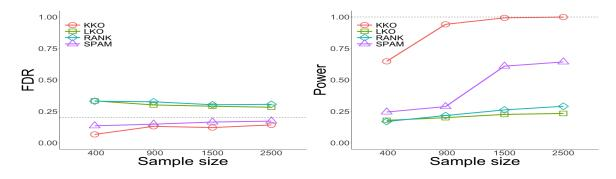


Figure 4: Empirical performance and comparison in terms of FDR and power with the varying sample size n. The same four methods as in Figure 2 are compared.

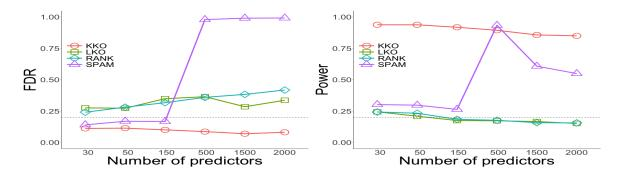


Figure 5: Empirical performance and comparison in terms of FDR and power with the varying number of predictors p in both regimes where p < n and p > n with n = 900. The same four methods as in Figure 2 are compared.

et al. (2020), but is different from Barber and Candès (2019), where a precedent step of feature screening is carried out first, and the knockoff variables are constructed only for those selected variables. Our approach avoids to require the sure screening property; see also the discussion in Fan et al. (2020). Figure 5 reports the FDR and power based on 200 data replications. It is seen that our method again achieves the best performance in terms of FDR and power in both regimes. By contrast, LKO and RANK have a low power and inflated FDR. Although SPAM sometimes obtains a power similar to ours, its FDR is much inflated and is far above the nominal level.

5.4 Brain imaging data analysis

We illustrate the proposed method with a brain imaging data analysis to study the Alzheimer's disease (AD). AD is an irreversible neurodegenerative disorder, and is characterized by progressive impairment of cognitive and memory functions, loss of bodily functions, and ultimately death. It is the leading form of dementia in elderly subjects, and is the sixth leading cause of death in the United States. Over 5.5 million Americans were affected by AD in 2018, and without any effective treatment or prevention, this number is projected to triple by 2050 (Alzheimer's Association, 2020). Brain atrophy as reflected by brain grey matter cortical thickness is a well-known biomarker for AD. We study a dataset with n = 697 subjects, each of whom received an anatomical magnetic resonance imaging (MRI) scan that measures cortical thickness. The data is publicly available at http://adni.loni.usc.edu/. The MRI

l-middletemporal	1-superiorparietal	r-fusiform	r-inferiorparietal	l-entorhinal
1-fusiform	l-inferiorparietal	1-precuneus	1-superiortemporal	r-entorhinal

Table 1: Brain regions identified by the kernel knockoffs selection procedure. "l-" stands for the left hemisphere, and "r-" stands for the right hemisphere.

image has been preprocessed by the standard pipeline, and is summarized in the form of a vector of cortical thickness measurements for a set of parcellated brain regions-of-interest. There are p=68 regions in total. Brain parcellation is particularly useful to facilitate the interpretation, and has been frequently employed in brain imaging analysis (Fornito et al., 2013; Kang et al., 2016). In addition to the MRI image, for each subject, the data also records a composite cognitive score, which combines numerous tests that assess episodic memory, timed executive function, and global cognition (Donohue et al., 2014). Our goal is to study the association between the composite cognitive score and the vector of brain cortical thickness, and identify individual brain regions with strong associations. A linear model is inadequate to capture such an association, and we turn to the nonparametric additive model instead. We apply the proposed kernel knockoffs selection procedure. As the distribution of the predictors is not necessarily normal, we employ the deep knockoffs machine to generate the knockoff variables. We continue to set the target FDR level at q=0.2.

Table 1 reports the ten brain regions selected by our method. These findings agree with and support the current literature on AD research. Particularly, the middle temporal gyrus is located on the temporal lobe, and is associated with processes of recognition of known faces and accessing word meaning while reading. Middle temporal lobe atrophy is common in AD as well as its prodromal stage, mild cognitive impairment (Visser et al., 2002). The superior parietal lobe is involved with attention, visuospatial perception, and spatial orientation. Damage to the parietal lobe is common in AD, and leads to problems with performing gestures and skilled movements (Pini et al., 2016). The fusiform is linked with various neural pathways related to recognition. The inferior parietal lobe is involved in perception of emotions. The superior temporal gyrus is involved in auditory processing, and has also been implicated as a critical structure in social cognition. Numerous studies have found involvement of these brain regions in the development of AD (Convit et al., 2000; Du et al., 2007; Pini et al., 2016).

The precuneus is associated with episodic memory, visuospatial processing, reflections upon self, and aspects of consciousness, and is found to be an AD-signature region (Bakkour et al., 2013). Finally, the entorhinal cortex functions as a hub in a widespread network for memory, navigation and the perception of time. It is found implicated in the early stages of AD, and is one of the most heavily damaged cortices in AD (van Hoesen et al., 1991).

Acknowledgments

The authors thank the Editor, the Associate Editor, and three referees for their constructive comments and insightful suggestions. Li's research was partially supported by the NSF grant CIF-2102227, and the NIH grants R01AG061303, R01AG062542, and R01AG034570.

References

- AHMED, I., HARTIKAINEN, A.-L., JÄRVELIN, M.-R. and RICHARDSON, S. (2011). False discovery rate estimation for stability selection: application to genome-wide association studies. *Statistical Applications in Genetics and Molecular Biology* **10**.
- ALZHEIMER'S ASSOCIATION (2020). 2020 Alzheimer's disease facts and figures. *Alzheimer's & Dementia* **16** 391–460.
- ARONSZAJN, N. (1950). Theory of reproducing kernels. *Transactions of the American Mathematical Society* **68** 337–404.
- BACH, F. (2017). On the equivalence between kernel quadrature rules and random feature expansions. *The Journal of Machine Learning Research* **18** 714–751.
- BACH, F. R. (2008). Bolasso: model consistent lasso estimation through the bootstrap. In *Proceedings of the 25th International Conference on Machine Learning*.
- BAKKOUR, A., MORRIS, J. C., WOLK, D. A. and DICKERSON, B. C. (2013). The effects of aging and alzheimer's disease on cerebral cortical anatomy: Specificity and differential relationships with cognition. *NeuroImage* **76** 332–344.

- BARBER, R. F. and CANDÈS, E. J. (2015). Controlling the false discovery rate via knockoffs. *The Annals of Statistics* **43** 2055–2085.
- BARBER, R. F. and CANDÈS, E. J. (2019). A knockoff filter for high-dimensional selective inference. *The Annals of Statistics* **47** 2504–2537.
- BARBER, R. F., CANDÈS, E. J. and SAMWORTH, R. J. (2020). Robust inference with knock-offs. *The Annals of Statistics* **48** 1409–1431.
- BĂZĂVAN, E. G., LI, F. and SMINCHISESCU, C. (2012). Fourier Kernel Learning. New York: Springer.
- BENJAMINI, Y. and HOCHBERG, Y. (1995). Controlling the false discovery rate: a practical and powerful approach to multiple testing. *Journal of the Royal statistical Society: Series B* (*Methodological*) **57** 289–300.
- BOCHNER, S. (1934). A theorem on fourier-stieltjes integrals. *Bulletin of the American Mathematical Society* **40** 271–276.
- CAI, T. T. and SUN, W. (2017). Large-scale global and simultaneous inference: Estimation and testing in very high dimensions. *Annual Review of Economics* **9** 411–439.
- CANDÈS, E., FAN, Y., JANSON, L. and Lv, J. (2018). Panning for gold: 'model-x' knockoffs for high dimensional controlled variable selection. *Journal of the Royal Statistical Society Series B* **80** 551–577.
- CONVIT, A., DE ASIS, J. ET AL. (2000). Atrophy of the medial occipitotemporal, inferior, and middle temporal gyri in non-demented elderly predict decline to alzheimer's disease. *Neurobiology of Aging* **21** 19–26.
- DAI, R. and BARBER, R. (2016). The knockoff filter for fdr control in group-sparse and multitask regression. In *International Conference on Machine Learning*. PMLR.
- DAI, X. and LI, L. (2021). Kernel ordinary differential equations. *Journal of the American Statistical Association* 1–35.

- DONOHUE, M. C., SPERLING, R. A. and OTHERS (2014). The Preclinical Alzheimer Cognitive Composite: Measuring Amyloid-Related Decline. *Journal of the American Medical Association: Neurology* **71** 961–970.
- Du, A.-T., Schuff, N., Kramer, J. H., Rosen, H. J., Gorno-Tempini, M. L., Rankin, K., Miller, B. L. and Weiner, M. W. (2007). Different regional patterns of cortical thinning in Alzheimer's disease and frontotemporal dementia. *Brain* **130** 1159–1166.
- DÜMBGEN, L., SAMWORTH, R. J., SCHUHMACHER, D. ET AL. (2013). Stochastic search for semiparametric linear regression models. In *From Probability to Statistics and Back: High-Dimensional Models and Processes–A Festschrift in Honor of Jon A. Wellner*. Institute of Mathematical Statistics, 78–90.
- EFRON, B., TIBSHIRANI, R., STOREY, J. D. and TUSHER, V. (2001). Empirical bayes analysis of a microarray experiment. *Journal of the American Statistical Association* **96** 1151–1160.
- FAN, Y., DEMIRKAYA, E., LI, G. and LV, J. (2020). Rank: large-scale inference with graphical nonlinear knockoffs. *Journal of the American Statistical Association* **115** 362–379.
- FORNITO, A., ZALESKY, A. and BREAKSPEAR, M. (2013). Graph analysis of the human connectome: Promise, progress, and pitfalls. *NeuroImage* **80** 426–444.
- HASTIE, T. J. and TIBSHIRANI, R. J. (1990). *Generalized Additive Models*, vol. 43. London: Chapman and Hall.
- HE, K., LI, Y., ZHU, J., LIU, H., LEE, J. E., AMOS, C. I., HYSLOP, T., JIN, J., LIN, H. and WEI, Q. (2016). Component-wise gradient boosting and false discovery control in survival analysis with high-dimensional covariates. *Bioinformatics* **32** 50–57.
- HUANG, J., HOROWITZ, J. L. and WEI, F. (2010). Variable selection in nonparametric additive models. *Annals of Statistics* **38** 2282.
- KANG, J., BOWMAN, F. D., MAYBERG, H. and LIU, H. (2016). A depression network of functionally connected regions discovered via multi-attribute canonical correlation graphs. *NeuroImage* **141** 431–441.

- KOLTCHINSKII, V. and YUAN, M. (2010). Sparsity in multiple kernel learning. *The Annals of Statistics* **38** 3660–3695.
- LI, L., COOK, R. D. and NACHTSHEIM, C. J. (2005). Model-free variable selection. *Journal of the Royal Statistical Society. Series B (Statistical Methodology)* **67** 285–299.
- LI, S., HSU, L., PENG, J. and WANG, P. (2013). Bootstrap inference for network construction with an application to a breast cancer microarray study. *The Annals of Applied Statistics* **7** 391.
- LIN, Y. and ZHANG, H. H. (2006). Component selection and smoothing in multivariate non-parametric regression. *The Annals of Statistics* **34** 2272–2297.
- LOH, P.-L. and WAINWRIGHT, M. J. (2012). High-dimensional regression with noisy and missing data: Provable guarantees with nonconvexity. *Annals of Statistics* **40** 1637–1664.
- MEIER, L., VAN DE GEER, S. and BÜHLMANN, P. (2009). High-dimensional additive modeling. *The Annals of Statistics* **37** 3779–3821.
- MEINSHAUSEN, N. and BÜHLMANN, P. (2010). Stability selection. *Journal of the Royal Statistical Society: Series B (Statistical Methodology)* **72** 417–473.
- MERCER, J. (1909). Functions of positive and negative type and their connection with the theory of integral equations. *Philosophical Transactions of the Royal Society, London A* 415–446.
- MILLER, A. (2002). Subset Selection in Regression. CRC Press.
- PINI, L., PIEVANI, M., BOCCHETTA, M., ALTOMARE, D., BOSCO, P., CAVEDO, E., GAL-LUZZI, S., MARIZZONI, M. and FRISONI, G. B. (2016). Brain atrophy in alzheimer's disease and aging. *Aging Research Reviews* **30** 25–48. Brain Imaging and Aging.
- RAHIMI, A. and RECHT, B. (2007). Random features for large-scale kernel machines. *Advances in Neural Information Processing systems* **20** 1177–1184.
- RASKUTTI, G., J WAINWRIGHT, M. and YU, B. (2012). Minimax-optimal rates for sparse additive models over kernel classes via convex programming. *Journal of Machine Learning Research* **13**.

- RASKUTTI, G., WAINWRIGHT, M. J. and YU, B. (2011). Minimax rates of estimation for high-dimensional linear regression over ℓ_q -balls. *IEEE Transactions on Information Theory* **57** 6976–6994.
- RAVIKUMAR, P., LAFFERTY, J., LIU, H. and WASSERMAN, L. (2009). Sparse additive models. *Journal of the Royal Statistical Society: Series B (Statistical Methodology)* **71** 1009–1030.
- RAVIKUMAR, P., WAINWRIGHT, M. J. and LAFFERTY, J. D. (2010). High-dimensional ising model selection using l_1 -regularized logistic regression. *The Annals of Statistics* **38** 1287–1319.
- REN, Z., WEI, Y. and CANDÈS, E. (2020). Derandomizing knockoffs. *arXiv preprint* arXiv:2012.02717.
- ROMANO, Y., SESIA, M. and CANDÈS, E. (2019). Deep knockoffs. *Journal of the American Statistical Association* 1–12.
- RUDI, A. and ROSASCO, L. (2017). Generalization properties of learning with random features. In *NIPS*.
- SCHÖLKOPF, B. and SMOLA, A. J. (2002). Learning with Kernels: Support Vector Machines, Regularization, Optimization, and Beyond. MIT press.
- STONE, C. J. (1985). Additive regression and other nonparametric models. *The Annals of Statistics* 689–705.
- STOREY, J. D. (2007). The optimal discovery procedure: a new approach to simultaneous significance testing. *Journal of the Royal Statistical Society: Series B (Statistical Methodology)* **69** 347–368.
- Su, W., Bogdan, M. and Candes, E. (2017). False discoveries occur early on the lasso path. *The Annals of statistics* 2133–2150.
- SUN, W. and CAI, T. T. (2007). Oracle and adaptive compound decision rules for false discovery rate control. *Journal of the American Statistical Association* **102** 901–912.

- SUN, W. and CAI, T. T. (2009). Large-scale multiple testing under dependence. *Journal of the Royal Statistical Society: Series B (Statistical Methodology)* **71** 393–424.
- VAN DE GEER, S. (2000). *Empirical Processes in M-Estimation*. Cambridge University Press.
- VAN DE GEER, S. A. (2002). On hoeffding's inequality for dependent random variables. In *Empirical process techniques for dependent data*. Springer, 161–169.
- VAN HOESEN, G. W., HYMAN, B. T. and DAMASIO, A. R. (1991). Entorhinal cortex pathology in alzheimer's disease. *Hippocampus* 1 1–8.
- VISSER, P. J., VERHEY, F. R. J., HOFMAN, P. A. M., SCHELTENS, P. and JOLLES, J. (2002). Medial temporal lobe atrophy predicts alzheimer's disease in patients with minor cognitive impairment. *Journal of Neurology, Neurosurgery & Psychiatry* **72** 491–497.
- WAHBA, G. (1990). Spline Models for Observational Data. SIAM.
- WAHBA, G., WANG, Y., GU, C., KLEIN, R. and KLEIN, B. (1995). Smoothing spline anova for exponential families, with application to the wisconsin epidemiological study of diabetic retinopathy. *The Annals of Statistics* **23** 1865–1895.
- WEINSTEIN, A., Su, W. J., BOGDAN, M., BARBER, R. F. and CANDÈS, E. J. (2020). A power analysis for knockoffs with the lasso coefficient-difference statistic. *arXiv* preprint *arXiv*:2007.15346.
- WOOD, S. N. (2017). Generalized Additive Models: An Introduction With R. CRC press.
- WU, Y., BOOS, D. D. and STEFANSKI, L. A. (2007). Controlling variable selection by the addition of pseudovariables. *Journal of the American Statistical Association* **102** 235–243.
- YUAN, M. and ZHOU, D.-X. (2016). Minimax optimal rates of estimation in high dimensional additive models. *Annals of Statistics* **44** 2564–2593.
- ZHAO, P. and YU, B. (2006). On model selection consistency of lasso. *Journal of Machine Learning Research* **7** 2541–2563.

A Proofs

A.1 Proof of Proposition 1

Proof. Recall that, in the nonparametric additive model (1), the conditional distribution of Y given $X \in \mathcal{X}^p$ follows a normal distribution, i.e.,

$$p_{Y|X}(y|x_1,\ldots,x_p) = \frac{1}{\sigma\sqrt{2\pi}} \exp\left\{-\frac{1}{2\sigma^2} \left[y - \sum_{j=1}^p f_j(x_j)\right]^2\right\}.$$

Let $\boldsymbol{x}_{-i} = \{x_1, \dots, x_p\} \setminus \{x_i\}$. Note that

$$p_{Y,X_j|X_{-j}}(y,x_j|x_{-j}) = p_{Y|X_j,X_{-j}}(y|x_j,x_{-j})p_{X_j|X_{-j}}(x_j|x_{-j}).$$

Now if $f_j = 0$ for $j \in \{1, ..., p\}$, then

$$p_{Y|X_i, \mathbf{X}_{-i}}(y|x_j, \mathbf{x}_{-j}) = p_{Y|\mathbf{X}_{-i}}(y|\mathbf{x}_{-j}).$$

Henceforth,

$$p_{Y,X_{j}|X_{-j}}(y,x_{j}|x_{-j}) = p_{Y|X_{-j}}(y|x_{-j})p_{X_{j}|X_{-j}}(x_{j}|x_{-j}).$$
(17)

That is, the conditional distribution $p_{Y,X_j|\mathbf{X}_{-j}}(y,x_j|\mathbf{x}_{-j})$ factorizes. Consequently, $Y \perp X_j|\mathbf{X}_{-j}$ and thus, $j \in \mathcal{S}^{\perp}$.

On the other hand, suppose that $j \in \mathcal{S}^{\perp}$. By definition, $Y \perp X_j | \mathbf{X}_{-j}$. Then the likelihood $p_{Y,X_j|\mathbf{X}_{-j}}(y,x_j|\mathbf{x}_{-j})$ need to factorize and satisfy (17). Note that $p_{Y,X_j|\mathbf{X}_{-j}}(y,x_j|\mathbf{x}_{-j})$ has an interaction term,

$$\frac{1}{\sigma\sqrt{2\pi}}\exp\left(\frac{1}{\sigma^2}f_j(x_j)\left(y-\sum_{k=1;k\neq j}^p f_k(x_k)\right)\right). \tag{18}$$

Since $p_{Y,X_j|X_{-j}}(y,x_j|x_{-j})$ satisfies (17), (18) needs to be a constant that is independent of x and y. Under Assumption 1, this is true only if $f_j = 0$. This completes the proof of Proposition 1.

A.2 Proof of Theorem 1

Proof. Recall that the selected set $\widehat{\mathcal{S}}(I)$ is obtained by (8). Then $\widehat{\mathcal{S}}(I)$ is a function of

$$\Sigma(I) \equiv \begin{bmatrix} \mathbf{\Psi}(x_{i_1,1})^{\mathsf{T}} & \cdots & \mathbf{\Psi}(x_{i_1,p})^{\mathsf{T}} & \mathbf{\Psi}(\widetilde{x}_{i_1,1})^{\mathsf{T}} & \cdots & \mathbf{\Psi}(\widetilde{x}_{i_1,p})^{\mathsf{T}} \\ \vdots & \vdots & & \vdots \\ \mathbf{\Psi}(x_{i_{|I|},1})^{\mathsf{T}} & \cdots & \mathbf{\Psi}(x_{i_{|I|},p})^{\mathsf{T}} & \mathbf{\Psi}(\widetilde{x}_{i_{|I|},1})^{\mathsf{T}} & \cdots & \mathbf{\Psi}(\widetilde{x}_{i_{|I|},p})^{\mathsf{T}} \end{bmatrix} \in \mathbb{R}^{|I| \times 2pr}, \quad (19)$$

where $I=(i_1,\ldots,i_{|I|})$, and the feature vectors $\Psi(x_{i,j})=[\psi_1(x_{i,j}),\ldots,\psi_r(x_{i,j})]^{\mathsf{T}}\in\mathbb{R}^r$, $\Psi(\widetilde{x}_{i,j})=[\psi_1(\widetilde{x}_{i,j}),\ldots,\psi_r(\widetilde{x}_{i,j})]^{\mathsf{T}}\in\mathbb{R}^r$ with $i=i_1,\ldots,i_{|I|}$, and $j=1,\ldots,p$. Moreover, $\widehat{\mathcal{S}}(I)$ is a function of the response vector $\boldsymbol{y}(I)=(y_1,\ldots,y_{|I|})^{\mathsf{T}}\in\mathbb{R}^{|I|}$. Since the importance score $\Delta_j=\widehat{\Pi}_j-\widehat{\Pi}_{j+p}$ with $\widehat{\Pi}_j=\mathbb{P}\{j\in\widehat{\mathcal{S}}(I)\}$, Δ_j is a function of $\boldsymbol{\Sigma}(I)$ and $\boldsymbol{y}(I)$. That is,

$$\Delta_j = \Delta_j \left(\mathbf{\Sigma}(I), \mathbf{y}(I) \right).$$

Next, we complete the proof of Theorem 1 in three steps.

Step 1. We show the *flip sign property* that, for any $A_1 \subseteq \{1, ..., p\}$, the importance score satisfies that,

$$\Delta_{j}\left(\{\boldsymbol{\Sigma}(I)\}_{\text{swap}(\mathcal{A}_{1})},\boldsymbol{y}(I)\right) = \begin{cases} \Delta_{j}\left(\boldsymbol{\Sigma}(I),\boldsymbol{y}(I)\right), & j \notin \mathcal{A}_{1}, \\ -\Delta_{j}\left(\boldsymbol{\Sigma}(I),\boldsymbol{y}(I)\right), & j \in \mathcal{A}_{1}, \end{cases}$$
(20)

where swap(j) is an operator that swaps the submatrix

$$\begin{bmatrix} \mathbf{\Psi}(x_{i_1,j})^{\mathsf{T}} \\ \vdots \\ \mathbf{\Psi}(x_{i_{|I|},j})^{\mathsf{T}} \end{bmatrix} \in \mathbb{R}^{|I| \times r} \quad \text{with} \quad \begin{bmatrix} \mathbf{\Psi}(\widetilde{x}_{i_1,j})^{\mathsf{T}} \\ \vdots \\ \mathbf{\Psi}(\widetilde{x}_{i_{|I|},j})^{\mathsf{T}} \end{bmatrix} \in \mathbb{R}^{|I| \times r}$$

Note that after the operation swap(A_1), the selection probability $\widehat{\Pi}_j^{\text{new}}$ obtained by (9) satisfies

$$\widehat{\Pi}_{j}^{\text{new}} = \begin{cases} \widehat{\Pi}_{j} & j \notin \mathcal{A}_{1}, \\ \widehat{\Pi}_{j+p} \text{ or } \widehat{\Pi}_{j-p} & j \in \mathcal{A}_{1}, \end{cases}$$

Since $\Delta_j = \widehat{\Pi}_j - \widehat{\Pi}_{j+p}$ is an asymmetric function, we have (20) holds.

Step 2. We show that the *exchangeability* holds, in that

$$(\{\Sigma(I)\}_{\operatorname{swap}(\mathcal{A}_2)}, \boldsymbol{y}(I)) \stackrel{d}{=} (\Sigma(I), \boldsymbol{y}(I)), \qquad (21)$$

where $\mathcal{A}_2 \subseteq \mathcal{S}^{\perp}$ is any set of null variables. Without loss of generality, assume that $\mathcal{A}_2 = \{1, 2, \dots, |\mathcal{S}^{\perp}|\}$. Since the rows of $(\Sigma(I), \boldsymbol{y}(I)) \in \mathbb{R}^{|I| \times (2pr+1)}$ are independent, it suffices to show that

$$(\{\boldsymbol{\Psi}_{2p}(\boldsymbol{X})^{\mathsf{T}}\}_{\text{swap}(\mathcal{A}_2)}, Y) \stackrel{d}{=} (\boldsymbol{\Psi}_{2p}(\boldsymbol{X})^{\mathsf{T}}, Y),$$

where $\Psi_{2p}(\boldsymbol{X})^{\mathsf{T}}$ is a row of the matrix $\Sigma(I)$, i.e.,

$$\boldsymbol{\Psi}_{2p}(\boldsymbol{X})^{\mathsf{T}} \equiv \left[\boldsymbol{\Psi}(X_1)^{\mathsf{T}}, \dots, \boldsymbol{\Psi}(X_p)^{\mathsf{T}}, \boldsymbol{\Psi}(\widetilde{X}_1)^{\mathsf{T}}, \dots, \boldsymbol{\Psi}(\widetilde{X}_p)^{\mathsf{T}}\right] \in \mathbb{R}^{1 \times 2pr}.$$

Furthermore, since $\{\Psi_{2p}^{\mathsf{T}}(\boldsymbol{X})\}_{\text{swap}(\mathcal{A}_2)} \stackrel{d}{=} \Psi_{2p}^{\mathsf{T}}(\boldsymbol{X})$, we only need to establish that

$$Y|\{\boldsymbol{\Psi}_{2p}^{\mathsf{T}}(\boldsymbol{X})\}_{\operatorname{swap}(\mathcal{A}_2)} \stackrel{d}{=} Y|\boldsymbol{\Psi}_{2p}^{\mathsf{T}}(\boldsymbol{X}). \tag{22}$$

Let $\Psi_p(\widetilde{\boldsymbol{X}}) = \left[\boldsymbol{\Psi}(\widetilde{X}_1)^{\mathsf{T}}, \dots, \boldsymbol{\Psi}(\widetilde{X}_p)^{\mathsf{T}}\right]^{\mathsf{T}} \in \mathbb{R}^{pr}$ and $\Psi_p(\boldsymbol{X}) = \left[\boldsymbol{\Psi}(X_1)^{\mathsf{T}}, \dots, \boldsymbol{\Psi}(X_p)^{\mathsf{T}}\right]^{\mathsf{T}} \in \mathbb{R}^{pr}$. Here for each $j = 1, \dots, p$, $\boldsymbol{\Psi}(X_j) = \left[\psi_1(X_j), \dots, \psi_r(X_j)\right]^{\mathsf{T}} \in \mathbb{R}^r$, where $\psi_k(X_j) \in \mathcal{H}_1$, with $k = 1, \dots, r$. Since $Y \perp \widetilde{\boldsymbol{X}} | \boldsymbol{X}$, by Proposition 1, we have that,

$$Y \perp \!\!\!\perp \Psi_p(\widetilde{X})|\Psi_p(X), \tag{23}$$

The conditional distribution of Y satisfies,

$$p_{Y|\{\boldsymbol{\Psi}_{2p}(\boldsymbol{X})\}_{\text{swap}(\mathcal{A}_2)^{\mathsf{T}}}}(y|\boldsymbol{\Psi}_{2p}(\boldsymbol{x})^{\mathsf{T}}) = p_{Y|\boldsymbol{\Psi}_{2p}(\boldsymbol{X})^{\mathsf{T}}}(y|\{\boldsymbol{\Psi}_{2p}(\boldsymbol{x})^{\mathsf{T}}\}_{\text{swap}(\mathcal{A}_2)})$$
$$= p_{Y|\boldsymbol{\Psi}_{p}(\boldsymbol{X})^{\mathsf{T}}}(y|\boldsymbol{\Psi}_{p}(\boldsymbol{x}')^{\mathsf{T}}),$$

where $x' = (x'_1, \dots, x'_p) \in \mathbb{R}^p$ is a vector defined as $x'_j = \tilde{x}_j$ if $j \in \mathcal{A}_2$ and $x'_j = x_j$ otherwise. The second equality above comes from (23), and the assumption that \mathcal{A}_2 is a set of null variables. Since $X_1 \in \mathcal{A}_2$, $Y \perp \!\!\! \perp X_1$ given the rest of variables X_2 to X_p . Then, by Proposition 1, we have,

$$Y \perp \!\!\! \perp \!\!\! \Psi(X_1) | [\Psi(X_2)^{\mathsf{T}}, \dots, \Psi(X_n)^{\mathsf{T}}].$$

Then

$$p_{Y|\mathbf{\Psi}_{p}^{\mathsf{T}}(\mathbf{X})}\left(y|[\mathbf{\Psi}(\widetilde{x}_{1})^{\mathsf{T}},\mathbf{\Psi}(x_{2}')^{\mathsf{T}},\ldots,\mathbf{\Psi}(x_{p}')^{\mathsf{T}}]\right) = p_{Y|[\mathbf{\Psi}(X_{2})^{\mathsf{T}},\ldots,\mathbf{\Psi}(X_{p})^{\mathsf{T}}]}\left(y|[\mathbf{\Psi}(x_{2}')^{\mathsf{T}},\ldots,\mathbf{\Psi}(x_{p}')^{\mathsf{T}}]\right)$$

$$= p_{Y|\mathbf{\Psi}_{p}^{\mathsf{T}}(\mathbf{X})}\left(y|[\mathbf{\Psi}(x_{1})^{\mathsf{T}},\mathbf{\Psi}(x_{2}')^{\mathsf{T}},\ldots,\mathbf{\Psi}(x_{p}')^{\mathsf{T}}]\right).$$

This shows that

$$Y|\{\boldsymbol{\Psi}_{2p}^{\mathsf{T}}(\boldsymbol{X})\}_{\operatorname{swap}(\mathcal{A}_2)} \stackrel{d}{=} Y|\{\boldsymbol{\Psi}_{2p}^{\mathsf{T}}(\boldsymbol{X})\}_{\operatorname{swap}(\mathcal{A}_2\setminus\{1\})}.$$

By repeating the argument with swap($A_2\setminus\{1,2\}$), swap($A_2\setminus\{1,2,3\}$), and so on, until A_2 is empty, completes the proof of (22).

Remark 1. For the kernel learning based on the original variables in Section 2, without using the random feature mapping, the representer theorem (Wahba, 1990) suggests that the estimator satisfies

$$\widetilde{f}(\boldsymbol{X}) = \sum_{i=1}^{n} \alpha_i K_p(\boldsymbol{X}, \boldsymbol{x}_i) + \sum_{i=1}^{n} \alpha_{i+n} K_p(\boldsymbol{X}, \widetilde{\boldsymbol{x}}_i).$$

Then the selected set $\hat{S}(I)$ by (8) is a function of

$$\check{\boldsymbol{\Sigma}}(I) \equiv \begin{bmatrix} K_p(\boldsymbol{x}_{i_1}, \boldsymbol{x}_{i_1}) & \cdots & K_p(\boldsymbol{x}_{i_1}, \boldsymbol{x}_{i_{|I|}}) & K_p(\boldsymbol{x}_{i_1}, \widetilde{\boldsymbol{x}}_{i_1}) & \cdots & K_p(\boldsymbol{x}_{i_1}, \widetilde{\boldsymbol{x}}_{i_{|I|}}) \\ \vdots & & \vdots & & \vdots \\ K_p(\boldsymbol{x}_{i_{|I|}}, \boldsymbol{x}_{i_1}) & \cdots & K_p(\boldsymbol{x}_{i_{|I|}}, \boldsymbol{x}_{i_{|I|}}) & K_p(\boldsymbol{x}_{i_{|I|}}, \widetilde{\boldsymbol{x}}_{i_1}) & \cdots & K_p(\boldsymbol{x}_{i_{|I|}}, \widetilde{\boldsymbol{x}}_{i_{|I|}}) \end{bmatrix} \in \mathbb{R}^{|I| \times 2|I|},$$

where $I = (i_1, \dots, i_{|I|})$. For a general kernel function K_p , both the response Y and the kernel function $K_p(X, \widetilde{X})$ are dependent on X. Therefore,

$$Y \perp \!\!\! \perp K_p(\boldsymbol{X}, \widetilde{\boldsymbol{X}}) | \boldsymbol{X},$$

which violates the conditional independence in (23). Consequently, the exchangeability result (21) may not hold without using the random feature mapping.

We tackle this problem explicitly by adopting the feature expansion for the kernel K_p . The feature expansion ensures the estimator to follow a finite linear combination of basis functions as in (7). As we show in the proof above, the conditional independence (23) holds.

Step 3. We next combine the results in the previous two steps to complete the proof. Let a sequence of independent random variables $s = (s_1, \ldots, s_p)$ satisfy $s_j = \pm 1$ with probability 1/2 if $j \in \mathcal{S}^{\perp}$, and $s_j = 1$ otherwise. Let $\mathcal{A}_3 = \{j : s_j = -1\}$. Then \mathcal{A}_3 only consists of some null variables. Define the swapped importance score as,

$$\Delta_{\text{swap}(A_3)} \equiv \Delta\left(\{\boldsymbol{\Sigma}(I)\}_{\text{swap}(A_3)}, \boldsymbol{y}(I)\right) \in \mathbb{R}^p.$$

By the flip sign property in Step 1,

$$\Delta_{\text{swap}(A_3)} = s \odot \Delta \left(\Sigma(I), y(I) \right),$$

where $s \odot \Delta \equiv (s_1 \Delta_1, \dots, s_p \Delta_p)$. Moreover, by the exchangeability in Step 2,

$$\Delta_{\text{swap}(A_3)} \stackrel{d}{=} \Delta \left(\Sigma(I), \boldsymbol{y}(I) \right).$$

Therefore, we have that,

$$\Delta\left(\mathbf{\Sigma}(I), \mathbf{y}(I)\right) \stackrel{d}{=} \mathbf{s} \odot \Delta\left(\mathbf{\Sigma}(I), \mathbf{y}(I)\right). \tag{24}$$

This completes the proof of Theorem 1.

A.3 Proof of Theorem 2

Proof. The proof follows that of Theorems 1 and 2 in Barber and Candès (2015). \Box

A.4 Proof of Theorem 3

We first present the main proof in Section A.4.1, then give three auxiliary lemmas that are useful for the proof of this theorem in Section A.4.2.

A.4.1 Main proof

Proof. We begin with some notation. For any given set $\mathcal{A} \subset \{1,\ldots,p\}$ and a matrix $G \in \mathbb{R}^{2p \times 2p}$, let $G_{\mathcal{A},\mathcal{A}} \in \mathbb{R}^{2|\mathcal{A}| \times 2|\mathcal{A}|}$ denote the submatrix formed by the columns and rows in the set $\{j: j \in \mathcal{A} \text{ or } j - p \in \mathcal{A}\}$, and $G_{\mathcal{A}}$ the submatrix by the columns in the set \mathcal{A} . Similarly, for a vector $\mathbf{a} \in \mathbb{R}^{2p}$, let $\mathbf{a}_{\mathcal{A}} \in \mathbb{R}^{2|\mathcal{A}|}$ denote the subvector formed by components in the set $\{j: j \in \mathcal{A} \text{ or } j - p \in \mathcal{A}\}$. Define

$$\widetilde{\boldsymbol{G}}(I) = \frac{1}{|I|} \boldsymbol{\Sigma}(I)^{\mathsf{T}} \boldsymbol{\Sigma}(I) \in \mathbb{R}^{2pr \times 2pr} \quad \text{and} \quad \widetilde{\boldsymbol{\varrho}}(I) = \frac{1}{|I|} \boldsymbol{\Sigma}(I)^{\mathsf{T}} \boldsymbol{z}_I \in \mathbb{R}^{2p}$$

where $\boldsymbol{z}_I \in \mathbb{R}^{|I|}$ has the ith element equal to $(y_i - \sum_{j \in I} y_j / |I|)$, and the matrix $\boldsymbol{\Sigma}(I) \in \mathbb{R}^{|I| \times 2pr}$ is as defined in (19). Set $\hat{\boldsymbol{c}}(I) = [\hat{c}_1(I)^\mathsf{T}, \dots, \hat{c}_{2p}(I)^\mathsf{T}]^\mathsf{T}$, where $\hat{c}_j(I) = \boldsymbol{0} \in \mathbb{R}^r$ for $j \notin \mathcal{S}$, and $\hat{\boldsymbol{c}}_{\mathcal{S}}(I)$ is the minimizer of the partial penalized likelihood,

$$\widehat{m{c}}_{\mathcal{S}}(I) = rg \min_{m{c} \in \mathbb{R}^{2r}} \left\{ m{c}^{\mathsf{T}} \widetilde{m{G}}_{\mathcal{S},\mathcal{S}}(I) m{c} - \widetilde{m{arrho}}_{\mathcal{S}}(I)^{\mathsf{T}} m{c} + au \sum_{j \in \mathcal{S}} \|c_j(I)\|_2
ight\}.$$

By Lemma 2 in Section A.4.2, $\widehat{\mathcal{S}}(I) = \{j : \widehat{c}_j(I) \neq \mathbf{0}\}$. Recall the definition of $\widehat{\Pi}_j$ in (9) that $\widehat{\Pi}_j = \mathbb{P}\{j \in \widehat{\mathcal{S}}(I)\}, j = 1, \ldots, 2p$. Let $\Pi_j^* = \mathbf{1}\{j \in \mathcal{S}\}$. Then Lemma 2 implies that,

$$\sup_{\mathcal{S}} \sum_{j=1}^{2p} |\widehat{\Pi}_j - \Pi_j^*| = o_p(1), \tag{25}$$

Let $\Delta_j^{\mathcal{S}}$ be the importance score based on the above $\widehat{\boldsymbol{c}}(I)$. Let $|\Delta_{(1)}^{\mathcal{S}}| \geqslant \cdots \geqslant |\Delta_{(p)}^{\mathcal{S}}|$ be the ordered importance scores by their magnitudes. Denote by j^* the index such that $|\Delta_{(j^*)}^{\mathcal{S}}| = T$, where T is the knockoff threshold defined in (11). By the definition of T, we have $-T < \Delta_{(j^*+1)}^{\mathcal{S}} \leqslant 0$. We consider two scenarios, $-T < \Delta_{(j^*+1)}^{\mathcal{S}} < 0$, and $\Delta_{(j^*+1)}^{\mathcal{S}} = 0$, respectively.

Step 1. For the scenario when $-T < \Delta_{(j^*+1)}^{\mathcal{S}} < 0$, we have, by the definition of T,

$$\frac{\left|\{j: \Delta_j^{\mathcal{S}} \leqslant -T\} + 2\right|}{\left|\{j: \Delta_j^{\mathcal{S}} \geqslant T\}\right|} > q,\tag{26}$$

which is true, because otherwise, $|\Delta_{(j^*+1)}^{S}|$ would be the new smaller threshold for knockoffs. We next bound T. By (26) and Lemma 2, with probability approaching one, we have,

$$|\{j: \Delta_j^{\mathcal{S}} \leqslant -T\}| > q|\{j: \Delta_j^{\mathcal{S}} \geqslant T\}| - 2 \geqslant qc_q|\mathcal{S}| - 2,$$

for some $c_q \ge 1$. Moreover, when $\Delta_j^{\mathcal{S}} \le -T$, we have $\widehat{\Pi}_j - \widehat{\Pi}_{j+p} \le -T$, and thus $\widehat{\Pi}_{j+p} \ge T$. By (25), we have that,

$$o_p(1) = \sum_{j=1}^{2p} |\widehat{\Pi}_j - \Pi_j^*| \geqslant \sum_{j \in \{j: \Delta_j^{\mathcal{S}} \leqslant -T\}} |\widehat{\Pi}_{j+p}| \geqslant T |\{j: \Delta_j^{\mathcal{S}} \leqslant -T\}|.$$
 (27)

Henceforth,

$$T \le \frac{\sum_{j=1}^{2p} |\widehat{\Pi}_j - \Pi_j^*|}{qc_q|\mathcal{S}| - 2} = o_p(1), \quad \text{as} \quad n \to \infty.$$
 (28)

We next consider the type II error. By (25), we have that,

$$o_{p}(1) = \sum_{j=1}^{2p} |\widehat{\Pi}_{j} - \Pi_{j}^{*}| = \sum_{j=1}^{p} \left[|\widehat{\Pi}_{j} - \Pi_{j}^{*}| + \widehat{\Pi}_{j+p} \right]$$

$$\geqslant \sum_{j \in \mathcal{S} \cap (\widehat{\mathcal{S}})^{c}} \left[|\widehat{\Pi}_{j} - \Pi_{j}^{*}| + \widehat{\Pi}_{j+p} \right] \geqslant \sum_{j \in \mathcal{S} \cap (\widehat{\mathcal{S}})^{c}} \left[|\widehat{\Pi}_{j} - \Pi_{j}^{*}| + \widehat{\Pi}_{j} - T \right],$$

where the last inequality is due to the fact that $\widehat{\Pi}_{j+p} \geqslant \widehat{\Pi}_j - T$ when $j \in (\widehat{\mathcal{S}})^c$. By the triangle inequality and that $\Pi_j^* = 1$ for $j \in \mathcal{S}$, we have that,

$$o_p(1) \geqslant \sum_{j \in \mathcal{S} \cap (\hat{\mathcal{S}})^c} (\Pi_j^* - T) = (1 - T) \left| \mathcal{S} \cap (\hat{\mathcal{S}})^c \right|.$$

By (28), we obtain that,

$$\frac{|\widehat{\mathcal{S}} \cap \mathcal{S}|}{|\mathcal{S}| \vee 1} = 1 - \frac{|(\widehat{\mathcal{S}})^c \cap \mathcal{S}|}{|\mathcal{S}| \vee 1} \geqslant 1 - \frac{1}{(1-T)|\mathcal{S}|} o_p(1) = 1 - o_p(1).$$

Step 2. For the scenario when $\Delta_{(j^*+1)}^{\mathcal{S}} = 0$, we have that,

$$\widehat{\mathcal{S}} = \{ j : \Delta_j^{\mathcal{S}} > 0 \},\$$

and $\{j: \Delta_j^{\mathcal{S}} < -T\} = \{j: \Delta_j^{\mathcal{S}} < 0\}$. Let $\widetilde{r}_n = \sum_{j=1}^{2p} |\widehat{\Pi}_j - \Pi_j^*|$, where both $\widehat{\Pi}_j$ and Π_j^* depend on n. By Lemma 2, $\widetilde{r}_n \to 0$ as $n \to \infty$. Define the sequence $\{\widetilde{q}_n\}$ with $\widetilde{q}_n = \sqrt{\widetilde{r}_n}$, $n \geqslant 1$. Then $\widetilde{q}_n \to 0$ as $n \to \infty$.

If $|\{j:\Delta_j^{\mathcal{S}}<0\}|>\widetilde{q}_n|\mathcal{S}|$, then similar to (27), we have that,

$$\sum_{j=1}^{2p} |\widehat{\Pi}_j - \Pi_j^*| \geqslant \sum_{j \in \{j: \Delta_j^S < -T\}} |\widehat{\Pi}_{j+p}| \geqslant T |\{j: \Delta_j^S < -T\}|.$$

Henceforth,

$$T \leqslant \frac{\sum_{j=1}^{2p} |\widehat{\Pi}_j - \Pi_j^*|}{|\{j : \Delta_j^{\mathcal{S}} < -T\}|} = \frac{\sum_{j=1}^{2p} |\widehat{\Pi}_j - \Pi_j^*|}{|\{j : \Delta_j^{\mathcal{S}} < 0\}|} < \frac{\widetilde{r}_n}{\widetilde{q}_n |\mathcal{S}|} = \frac{\sqrt{\widetilde{r}_n}}{|\mathcal{S}|} = o_p(1), \quad \text{as} \quad n \to \infty.$$

Therefore it reduces to Step 1, and the arguments therein follow.

If $|\{j: \Delta_i^{\mathcal{S}} < 0\}| \leq \widetilde{q}_n |\mathcal{S}|$, then, by noting $\widehat{\mathcal{S}} = \text{supp}(\Delta^{\mathcal{S}}) \setminus \{j: \Delta_i^{\mathcal{S}} < 0\}$, we have that,

$$\left|\widehat{\mathcal{S}} \cap \mathcal{S}\right| = \left|\operatorname{supp}(\Delta^{\mathcal{S}}) \cap \mathcal{S}\right| - \left|\left\{j : \Delta_{j}^{\mathcal{S}} < 0\right\} \cap \mathcal{S}\right| \geqslant \left|\operatorname{supp}(\Delta^{\mathcal{S}}) \cap \mathcal{S}\right| - \widetilde{q}_{n}|\mathcal{S}|. \tag{29}$$

Define $S_1 = \{1 \leq j \leq p : \widehat{c}_j(I) = \mathbf{0}\}$. Note that,

$$\{1,\ldots,p\}\setminus\mathcal{S}_1\subset\operatorname{supp}(\Delta^{\mathcal{S}}),$$
 (30)

By (25), we have that,

$$o_p(1) = \sum_{j=1}^{2p} |\widehat{\Pi}_j - \Pi_j^*| \geqslant \sum_{j \in \mathcal{S}_1 \cap \mathcal{S}} |\widehat{\Pi}_j - \Pi_j^*| = \sum_{j \in \mathcal{S}_1 \cap \mathcal{S}} |\Pi_j^* \geqslant |\mathcal{S}_1 \cap \mathcal{S}| \min_{j \in \mathcal{S}} |\Pi_j^*|.$$

Note that $\Pi_j^* = 1$ for $j \in \mathcal{S}$. Then the inequality above implies that,

$$|\mathcal{S}_1 \cap \mathcal{S}| = o_p(1).$$

Henceforth, $|(\{1,\ldots,p\}\setminus\mathcal{S}_1)\cap\mathcal{S}|=|\mathcal{S}|[1-o_p(1)]|$. Combining this result with (30) yields that,

$$|\operatorname{supp}(\Delta^{\mathcal{S}}) \cap \mathcal{S}| \geqslant |(\{1, \dots, p\} \setminus \mathcal{S}_1) \cap \mathcal{S}| = |\mathcal{S}|[1 - o_p(1)]. \tag{31}$$

By (29) and (31), it holds that

$$\frac{|\widehat{\mathcal{S}} \cap \mathcal{S}|}{|\mathcal{S}| \vee 1} \geqslant 1 - o_p(1).$$

Step 3. Combining the two scenarios, we obtain that, with probability approaching one,

$$\frac{|\widehat{\mathcal{S}} \cap \mathcal{S}|}{|\mathcal{S}| \vee 1} \geqslant 1 - o_p(1),$$

which further implies that,

$$\operatorname{Power}(\widehat{\mathcal{S}}) = \mathbb{E}\left[\frac{|\widehat{\mathcal{S}} \cap \mathcal{S}|}{|\mathcal{S}| \vee 1}\right] \geqslant 1 - o(1).$$

This completes the proof of Theorem 3.

A.4.2 Auxiliary lemmas for Theorem 3

For any $g \in \mathcal{H}$, define the norm, $\|g(x(t))\|_n = \sqrt{(1/n)\sum_{i=1}^n g^2(x(t_i))}$. The next lemma gives a useful concentration bound for functional empirical processes.

Lemma 1. Suppose that $g = \sum_{j=1}^p g_j \in \mathcal{H}_p$, and the errors $\{\epsilon_i\}_{i=1}^n$ are i.i.d. normal. Then there exists some constant C > 0, such that, for any $c_1 > 0$ and $c_2 > 1$, with probability at least $1 - 2p^{-c_1}$,

$$\frac{1}{n} \sum_{i=1}^{n} \epsilon_{i} g(x_{i}) \leq C \left\{ c_{2}^{-\frac{4\beta}{2\beta-1}} \|g\|_{L_{2}}^{2} + \left(c_{2}^{-\frac{4\beta}{2\beta-1}} + c_{2}^{\frac{4\beta}{4\beta+1}} \right) n^{-\frac{2\beta}{2\beta+1}} + \left(c_{2}^{-\frac{4\beta}{2\beta-1}} + c_{1} + 1 \right) \frac{\log p}{n} + \sqrt{(c_{1}+1) \frac{\log p}{n}} \|g\|_{L_{2}} + n^{-1/2} e^{-p} \right\}.$$

Proof. We first note that, the ν th eigenvalue of the reproducing kernel of RKHS \mathcal{H}_1 is of order $\nu^{-2\beta}$, for $\nu \geqslant 1$ (see, e.g., Bach, 2017). Since $\{\epsilon_i\}_{i=1}^n$ are i.i.d. normal, by Lemma 2.2 of Yuan and Zhou (2016) and Corollary 8.3 of van de Geer (2000), we have that, for any $c_1 > 0$, with probability at least $1 - p^{-c_1}$,

$$\frac{1}{n} \sum_{i=1}^{n} \epsilon_{i} g(x_{i}) \leq 2C_{1} n^{-1/2} \sum_{j=1}^{p} \|g_{j}(x)\|_{n}^{1 - \frac{1}{2\beta}} \|g_{j}(x)\|_{K}^{\frac{1}{2\beta}}
+ 2C_{1} n^{-1/2} \sqrt{(c_{1} + 1) \log p} \sum_{j=1}^{p} \|g_{j}(x)\|_{n} + 2C_{1} n^{-1/2} e^{-p} \sum_{j=1}^{p} \|g_{j}(x)\|_{K}
\equiv 2C_{1} (\Delta_{1} + \Delta_{2} + \Delta_{3}),$$
(32)

for some constant C_1 . Next, we bound the three terms $\Delta_1, \Delta_2, \Delta_3$ in (32), respectively.

For Δ_1 , by the Young's inequality, for any $c_2 > 1$, we have,

$$\Delta_1 \leqslant c_2^{-\frac{4\beta}{2\beta-1}} \sum_{j=1}^p \|g_j(x)\|_n^2 + c_2^{\frac{4\beta}{4\beta+1}} n^{-\frac{2\beta}{2\beta+1}} \sum_{j=1}^p \|g_j\|_K^{\frac{2}{2\beta+1}}.$$

Note that

$$\sum_{j=1}^{p} \|g_j\|_K^{\frac{2}{2\beta+1}} \leqslant C_2' \sum_{j=1}^{p} (\|g_j\|_K)^0 \leqslant C_2,$$

for some constants C_2', C_2 , where the last inequality is due to Assumption 2 that the number of nonzero functional components of $\{g_1, \ldots, g_p\}$ is bounded. Henceforth,

$$n^{-1/2} \sum_{j=1}^{p} \|g_j(x)\|_n^{1-\frac{1}{2\beta}} \|g_j\|_K^{\frac{1}{2\beta}} \leqslant c_2^{-\frac{4\beta}{2\beta-1}} \sum_{j=1}^{p} \|g_j(x(t))\|_n^2 + c_2^{\frac{4\beta}{4\beta+1}} n^{-\frac{2\beta}{2\beta2+1}} C_2.$$
 (33)

By Theorem 4 of Koltchinskii and Yuan (2010), there exists some constant $C_3 > 0$, such that, with probability at least $1 - p^{-c_1}$,

$$\sum_{j=1}^{p} \|g_j(x)\|_n^2 \leqslant 2C_3^2 \sum_{j=1}^{p} \|g_j(x)\|_{L_2}^2 + 2C_3^2 \left\{ n^{-\frac{2\beta}{2\beta+1}} + \frac{(c_1+1)\log p}{n} \right\} \sum_{j=1}^{p} \|g_j\|_K^2.$$

Note that there exists some constant $c_3 > 1$, such that $\sum_{j=1}^p \|g_j\|_{L_2}^2 \leqslant c_3 \|g\|_{L_2}^2$, and $\sum_{j=1}^p \|g_j\|_K^2 \leqslant \sum_{j=1}^p \|g_j\|_K^0 \leqslant C_2$. Then, we have

$$\sum_{j=1}^{p} \|g_j(x)\|_n^2 \leqslant 2C_3^2 c_3 \|g(x)\|_{L_2}^2 + 2C_2 C_3^2 \left\{ n^{-\frac{2\beta}{2\beta+1}} + \frac{(c_1+1)\log p}{n} \right\}.$$

Inserting into (33) yields that

$$\Delta_{1} \leq 2C_{3}^{2}c_{3}c_{2}^{-\frac{4\beta}{2\beta-1}} \|g\|_{L_{2}}^{2} + 2C_{2}C_{3}^{2}c_{2}^{-\frac{4\beta}{2\beta-1}} \left\{ n^{-\frac{2\beta}{2\beta+1}} + \frac{(c_{1}+1)\log p}{n} \right\} + C_{2}c_{2}^{\frac{4\beta}{4\beta+1}}n^{-\frac{2\beta}{2\beta+1}}. \tag{34}$$

For Δ_2 , by Theorem 4 of Koltchinskii and Yuan (2010) again, there exists a constant $C_4 > 0$, such that

$$\sum_{j=1}^{p} \|g_j(x)\|_n \leqslant C_4 \sum_{j=1}^{p} \|g_j(x)\|_{L_2} + C_4 \left\{ n^{-\frac{\beta}{2\beta+1}} + \sqrt{\frac{(c_1+1)\log p}{n}} \right\} \sum_{j=1}^{p} \|g_j\|_K
\leqslant C_4 \sum_{j=1}^{p} \|g_j(x)\|_{L_2} + C_2 C_4 \left\{ n^{-\frac{\beta}{2\beta+1}} + \sqrt{\frac{(c_1+1)\log p}{n}} \right\}.$$

Define the set $Q_1 \equiv \{j = 1, \dots, p : \|g_j(x)\|_{L_2} > \sqrt{n^{-1} \log p} \}$. By the Cauchy-Schwartz inequality, we have,

$$\sum_{j \in \mathcal{Q}_1} \|g_j(x)\|_{L_2} \leqslant |\mathcal{Q}_1|^{1/2} \left(\sum_{j \in \mathcal{Q}_1} \|g_j(x(t))\|_{L_2}^2 \right)^{1/2} \leqslant \sum_{j=1}^p \|g_j\|_{\mathcal{H}}^0 \cdot \left(\sum_{j=1}^p \|g_j\|_{L_2}^2 \right)^{1/2} \leqslant C_2 c_4 \|g(x)\|_{L_2},$$

where $c_4 > 1$ satisfies that $\sum_{j=1}^p \|g_j(x)\|_{L_2}^2 \leqslant c_4^2 \|g(x)\|_{L_2}^2$. Next, define the set $\mathcal{Q}_2 \equiv \{j = 1, \dots, p : \|g_j(x)\|_{L_2} \leqslant \sqrt{n^{-1} \log p}\}$. By definition,

$$\sum_{j \in \mathcal{Q}_2} \|g_j(x(t))\|_{L_2} \leqslant \sum_{j \in \mathcal{Q}_2} \|g_j(x)\|_{L_2}^0 \sqrt{\frac{\log p}{n}} \leqslant C_2 \sqrt{\frac{\log p}{n}}.$$

Combining Q_1 and Q_2 gives,

$$\sum_{j=1}^{p} \|g_j(x)\|_{L_2} \leqslant \sum_{j \in \mathcal{Q}_1} \|g_j(x)\|_{L_2} + \sum_{j \in \mathcal{Q}_2} \|g_j(x)\|_{L_2} \leqslant C_2 c_4 \|g(x)\|_{L_2} + C_2 \sqrt{\frac{\log p}{n}}.$$

Henceforth, we can bound Δ_2 as,

$$\Delta_2 \leqslant C_2 C_4 c_4 \sqrt{\frac{\log p}{n}} \|g(x)\|_{L_2} + C_2 C_4 n^{-\frac{\beta}{2\beta+1}} \sqrt{\frac{\log p}{n}} + 2C_2 C_4 \sqrt{(c_1+1)} \frac{\log p}{n}.$$

For Δ_3 , we have that,

$$\Delta_3 \leqslant n^{-1/2} e^{-p} \sum_{j=1}^p \|g_j\|_K^0 \leqslant C_2 n^{-1/2} e^{-p}.$$

Combining the bounds for Δ_1, Δ_2 and Δ_3 , and applying the Cauchy-Schwarz inequality completes the proof of Lemma 1.

The next lemma shows that the selection probabilities of variables by the kernel knockoffs procedure asymptotically recover the true selection probabilities.

Lemma 2. Recall the definition of $\widehat{\Pi}_j$ in (9) that $\widehat{\Pi}_j = \mathbb{P}\{j \in \widehat{\mathcal{S}}(I)\}$ for $j = 1, \ldots, 2p$. Let $\Pi_j^* = \mathbf{1}\{j \in \mathcal{S}\}$. Suppose Assumptions 1 to 5 hold. Then, for any true set \mathcal{S} ,

$$\sum_{j=1}^{2p} |\widehat{\Pi}_j - \Pi_j^*| = o_p(1), \quad as \quad n \to \infty.$$

Proof. We use the primal-dual witness method to prove this lemma. Our result extends the previous techniques in Ravikumar et al. (2010) for the random feature basis and knockoff variables.

Recall that, by the representer theorem (Wahba, 1990) and the random feature mapping, the selection problem becomes (8), i.e.,

$$\widehat{\boldsymbol{c}}_{2p}(I) = \underset{\substack{c_j \in \mathbb{R}^r \\ j=1,\dots,2p}}{\min} \left[\boldsymbol{z}_I - \boldsymbol{\Sigma}(I) \boldsymbol{c} \right]^{\mathsf{T}} \left[\boldsymbol{z}_I - \boldsymbol{\Sigma}(I) \boldsymbol{c} \right] + |I| \tau \sum_{j=1}^{2p} \|c_j\|_2, \tag{35}$$

where the "response" is $z_I \in \mathbb{R}^{|I|}$ with the ith element equal to $(y_i - \sum_{j \in I} y_j/|I|)$, and the "predictor" matrix is $\Sigma(I) \in \mathbb{R}^{|I| \times 2pr}$ as defined in (19). Rewrite the matrix $\Sigma(I)$ as

$$\Sigma(I) = \begin{bmatrix} \Sigma_1(I) & \cdots & \Sigma_p(I) & \Sigma_{p+1}(I) & \cdots & \Sigma_{2p}(I) \end{bmatrix},$$

where $\Sigma_j(I) \in \mathbb{R}^{|I| \times r}$, for $j = 1, \dots, 2p$. The vector $\boldsymbol{c}(I)$ solves (35) if it satisfies the Karush-Tucker (KKT) condition,

$$\Sigma_{j}(I)^{\mathsf{T}} \left[\Sigma(I) \boldsymbol{c}(I) - \boldsymbol{z}_{I} \right] + \frac{1}{2} |I| \tau g_{j}(I) = 0, \quad j = 1, \dots, 2p,$$
(36)

where for each j = 1, ..., 2p, $g_j(I) \in \mathbb{R}^r$ is defined by,

$$g_j(I) = c_j(I) / \|c_j(I)\|_2 \text{ if } c_j \neq 0, \text{ and } \|g_j(I)\|_2 \leqslant 1 \text{ otherwise.}$$
 (37)

In order to apply the primal-dual witness method, we next construct an oracle primal-dual pair $(\hat{c}(I), \hat{g}(I))$ satisfying the KKT conditions (36) and (37). Specifically,

- (a) We set $\widehat{c}(I) = [\widehat{c}_1(I)^{\mathsf{T}}, \dots, \widehat{c}_{2p}(I)^{\mathsf{T}}]^{\mathsf{T}}$ where $\widehat{c}_j(I) = \mathbf{0} \in \mathbb{R}^r$ for $j \notin \mathcal{S}$.
- (b) Let $\hat{c}_{\mathcal{S}}(I)$ be the minimizer of the partial penalized likelihood,

$$\left[\boldsymbol{z}_{I} - \boldsymbol{\Sigma}_{\mathcal{S}}(I)\boldsymbol{c}_{\mathcal{S}}(I)\right]^{\mathsf{T}}\left[\boldsymbol{z}_{I} - \boldsymbol{\Sigma}_{\mathcal{S}}(I)\boldsymbol{c}_{\mathcal{S}}(I)\right] + |I|\tau \sum_{j\in\mathcal{S}} \|c_{j}(I)\|_{2}. \tag{38}$$

(c) We obtain $\hat{g}_{S^{\perp}}(I)$ from (36) by substituting in the values of $\hat{c}(I)$ and $\hat{g}_{S}(I)$, where S^{\perp} is the complement of S in $\{1, \ldots, p\}$.

Next, we verify the support recovery consistency. Denote $c^*(I) = (c_1^{*\mathsf{T}}, \dots, c_{2p}^{*\mathsf{T}})^{\mathsf{T}}$, where $c_j^*(I) = \mathbf{0} \in \mathbb{R}^r$ for $j \notin \mathcal{S}$, and $c_{\mathcal{S}}^*(I)$ is defined by

$$oldsymbol{c}_{\mathcal{S}}^*(I) \equiv \operatorname*{argmin}_{oldsymbol{c}_{\mathcal{S}} \in \mathbb{R}^{|\mathcal{S}|r}} \left\| \mathbb{E}[oldsymbol{z}_I] - oldsymbol{\Sigma}_{\mathcal{S}}(I) oldsymbol{c}_{\mathcal{S}} \right\|_2^2.$$

Note that the subgradient condition for the partial penalized likelihood (38) is

$$2\{\boldsymbol{\Sigma}_{\mathcal{S}}(I)\}^{\mathsf{T}}[\boldsymbol{\Sigma}_{\mathcal{S}}(I)\hat{\boldsymbol{c}}_{\mathcal{S}}(I) - \boldsymbol{z}_{I}] + \tau |I|\hat{\boldsymbol{g}}_{\mathcal{S}}(I) = \boldsymbol{0},$$

which implies that

$$2\{\boldsymbol{\Sigma}_{\mathcal{S}}(I)\}^{\mathsf{T}}[\boldsymbol{\Sigma}_{\mathcal{S}}(I)\boldsymbol{\hat{c}}_{\mathcal{S}}(I) - \boldsymbol{\Sigma}_{\mathcal{S}}(I)\boldsymbol{c}_{\mathcal{S}}^{*}(I)] + 2\{\boldsymbol{\Sigma}_{\mathcal{S}}(I)\}^{\mathsf{T}}[\boldsymbol{\Sigma}_{\mathcal{S}}(I)\boldsymbol{c}_{\mathcal{S}}^{*}(I) - \boldsymbol{z}_{I}] + \tau|I|\boldsymbol{\hat{g}}_{\mathcal{S}}(I) = \mathbf{0}.$$

Define $\mathbf{R}_{\mathcal{S}}(I) \equiv 2|I|^{-1} \{ \mathbf{\Sigma}_{\mathcal{S}}(I) \}^{\mathsf{T}} [\mathbf{\Sigma}_{\mathcal{S}}(I) \mathbf{c}_{\mathcal{S}}^{*}(I) - \mathbf{z}_{I}]$. Then,

$$\hat{\boldsymbol{c}}_{\mathcal{S}}(I) - \boldsymbol{c}_{\mathcal{S}}^{*}(I) = -|I| \left[2\{\boldsymbol{\Sigma}_{\mathcal{S}}(I)\}^{\mathsf{T}} \boldsymbol{\Sigma}_{\mathcal{S}}(I) \right]^{-1} (\boldsymbol{R}_{\mathcal{S}}(I) + \tau \hat{\boldsymbol{g}}_{\mathcal{S}}(I)). \tag{39}$$

For each $j \in \mathcal{S}$, denote the corresponding submatrix of $\Sigma_{\mathcal{S}}(I)$ by $\Sigma_{j}(I)$. Then for $j \in \mathcal{S}$,

$$R_j(I) = 2|I|^{-1} \{ \mathbf{\Sigma}_j(I) \}^{\mathsf{T}} [\mathbf{\Sigma}_{\mathcal{S}}(I) \mathbf{c}_{\mathcal{S}}^*(I) - \mathbf{z}_I]. \tag{40}$$

By Lemma 3, we have $||R_j(I)||_2 \leq \eta_R$. Then,

$$\|\mathbf{R}_{\mathcal{S}}(I)\|_{2} \leqslant \eta_{R} \sqrt{|\mathcal{S}|}.\tag{41}$$

By Assumption 3 and Claim 1 of Rahimi and Recht (2007), we have $\Lambda_{\min}(|I|^{-1}\Sigma_{\mathcal{S}}(I)^{\mathsf{T}}\Sigma_{\mathcal{S}}(I)) \geqslant C_{\min}/2$ for a large n. Henceforth,

$$\Lambda_{\max} \left\{ |I| \left(2 \mathbf{\Sigma}_{\mathcal{S}}(I)^{\mathsf{T}} \mathbf{\Sigma}_{\mathcal{S}}(I) \right)^{-1} \right\} \leqslant \frac{1}{C_{\min}}.$$

Note that for any $j \in \mathcal{S}$, $\|\widehat{g}_j(I)\|_2 \leq 1$, which implies that,

$$\|\hat{\boldsymbol{g}}_{\mathcal{S}}(I)\|_2 \leqslant \sqrt{|\mathcal{S}|}.\tag{42}$$

Let $f_{\min}^* = \min_{j \in \mathcal{S}} \|f_j(X_j)\|_{L_2(X_j)}$. We have that,

$$\max_{j \in \mathcal{S}} \|\Sigma_j(I)\hat{c}_j(I) - \Sigma_j(I)c_j^*(I)\|_{L_2(X_j)} \leq \|\Sigma_{\mathcal{S}}(I)\hat{c}_{\mathcal{S}}(I) - \Sigma_{\mathcal{S}}(I)c_{\mathcal{S}}^*(I)\|_{L_2(X_j)}$$

$$\leq c \left(\frac{\eta_R \sqrt{|\mathcal{S}|}}{C_{\min}} + \frac{\tau \sqrt{|\mathcal{S}|}}{C_{\min}} \right) \leq \frac{2}{3} f_{\min}^*.$$

where the second inequality is due to the fact that the random feature $\|\Psi(x)\|_2$ is bounded, and the last inequality is due to Assumption 4, and $\tau = C_{\tau}\{[(\log p)/n]^{1/2} + n^{-\beta/(2\beta+1)}\} = O(\eta_R)$.

Combining this result with Proposition 1 implies that the oracle estimator $\hat{c}(I)$ recovers the support \mathcal{S} exactly.

Next, we verify the strict dual feasibility, i.e.,

$$\max_{j \notin \mathcal{S}} |\widehat{g}_j(I)| < 1,$$

which in turn implies that the oracle estimator \hat{c}_j satisfies the KKT conditions (36) and (37). For any $j \notin \mathcal{S}$, by (36), we have,

$$\{\boldsymbol{\Sigma}_{j}(I)\}^{\mathsf{T}}[\boldsymbol{\Sigma}_{\mathcal{S}}(I)\boldsymbol{\hat{c}}_{\mathcal{S}}(I)-\boldsymbol{z}_{I}]+\frac{1}{2}|I|\tau\widehat{g}_{j}(I)=0,$$

which further implies that,

$$2\{\boldsymbol{\Sigma}_{i}(I)\}^{\mathsf{T}}[\boldsymbol{\Sigma}_{\mathcal{S}}(I)\hat{\boldsymbol{c}}_{\mathcal{S}}(I) - \boldsymbol{\Sigma}_{\mathcal{S}}(I)\boldsymbol{c}_{\mathcal{S}}^{*}(I)] + 2\{\boldsymbol{\Sigma}_{i}(I)\}^{\mathsf{T}}[\boldsymbol{\Sigma}_{\mathcal{S}}(I)\boldsymbol{c}_{\mathcal{S}}^{*}(I) - \boldsymbol{z}_{I}] + |I|\tau\hat{g}_{i}(I) = 0.$$

By (39) and (40), we have,

$$\tau \hat{\boldsymbol{g}}_{i}(I) = \{\boldsymbol{\Sigma}_{i}(I)\}^{\mathsf{T}} \boldsymbol{\Sigma}_{\mathcal{S}}(I) [\boldsymbol{\Sigma}_{\mathcal{S}}(I)^{\mathsf{T}} \boldsymbol{\Sigma}_{\mathcal{S}}(I)]^{-1} [\boldsymbol{R}_{\mathcal{S}}(I) + \tau \hat{\boldsymbol{g}}_{\mathcal{S}}(I)] - R_{i}(I).$$

By Assumption 5, we have that,

$$\max_{j \notin \mathcal{S}} \left\| \{ \mathbf{\Sigma}_j(I) \}^{\mathsf{T}} \mathbf{\Sigma}_{\mathcal{S}}(I) [\mathbf{\Sigma}_{\mathcal{S}}(I)^{\mathsf{T}} \mathbf{\Sigma}_{\mathcal{S}}(I)]^{-1} \right\|_2 \leqslant \xi_{\mathbf{\Sigma}}.$$

Then by (41) and (42), we have that

$$|\widehat{g}_j(I)| \leqslant \frac{\xi_{\Sigma}\sqrt{|\mathcal{S}|} + 1}{\tau}\eta_R + \xi_{\Sigma}\sqrt{|\mathcal{S}|}, \quad j \notin \mathcal{S}.$$

By Assumption 4 that

$$\frac{\xi_{\Sigma}\sqrt{|\mathcal{S}|}+1}{\tau}\eta_R+\xi_{\Sigma}\sqrt{|\mathcal{S}|}<1,$$

we obtain that,

$$|\widehat{g}_j(I)| < 1$$
, for any $j \notin \mathcal{S}$.

Finally, combining the above results, we have that, if $j \in \mathcal{S}$, then $\widehat{\Pi}_j = 1$, and if $j \notin \mathcal{S}$, then $\widehat{\Pi}_j = 0$. This completes the proof of Lemma 2.

The next lemma gives a bound similar to the deviation condition studied in Loh and Wainwright (2012); Dai and Li (2021). The difference is that, the matrix $\Sigma(I)$ in (19) involves the random feature mapping.

Lemma 3. For $j=1,\ldots,p$, and subsampling $I\subset\{1,\ldots,n\}$ with $|I|=\lfloor n/2\rfloor$, for $R_j(I)$ as defined in (40), we have that,

$$||R_j(I)||_2 \leqslant \eta_R$$
, where $\eta_R = O_p \left(n^{-\frac{\beta}{2\beta+1}} + \left(\frac{\log p}{n} \right)^{1/2} + r^{-1/2} \right)$.

Proof. We first note that,

$$|I|^{-1} \| |\{\boldsymbol{\Sigma}_{j}(I)\}^{\mathsf{T}} \boldsymbol{z}_{I} - \{\boldsymbol{\Sigma}_{j}(I)\}^{\mathsf{T}} \boldsymbol{\Sigma}_{\mathcal{S}}(I) \boldsymbol{c}_{\mathcal{S}}^{*}(I) \|_{2}$$

$$\leq |I|^{-1} \| \{\boldsymbol{\Sigma}_{j}(I)\}^{\mathsf{T}} \mathbb{E}[\boldsymbol{z}_{I}] - \{\boldsymbol{\Sigma}_{j}(I)\}^{\mathsf{T}} \boldsymbol{\Sigma}_{\mathcal{S}}(I) \boldsymbol{c}_{\mathcal{S}}^{*}(I) \|_{2} + |I|^{-1} \| \{\boldsymbol{\Sigma}_{j}(I)\}^{\mathsf{T}} (\boldsymbol{z}_{I} - \mathbb{E}[\boldsymbol{z}_{I}]) \|_{2}$$

$$\equiv \Delta_{1} + \Delta_{2}.$$

$$(43)$$

We next bound the two terms Δ_1, Δ_2 in (43), respectively.

For Δ_1 , by the Cauchy-Schwarz inequality, we have that, for some constant C_1 ,

$$\Delta_{1}^{2} \leqslant \frac{\|\mathbf{\Sigma}_{j}(I)\|_{2}^{2}}{|I|} \cdot \frac{\|\mathbb{E}[\mathbf{z}_{I}] - \mathbf{\Sigma}_{\mathcal{S}}(I)\mathbf{c}_{\mathcal{S}}^{*}(I)\|_{2}^{2}}{|I|} \leqslant C_{1} \frac{\|\mathbb{E}[\mathbf{z}_{I}] - \mathbf{\Sigma}_{\mathcal{S}}(I)\mathbf{c}_{\mathcal{S}}^{*}(I)\|_{2}^{2}}{|I|} = O_{p}\left(r^{-1}\right),$$

due to the boundedness of the random features (5), and Theorem 5 of Rudi and Rosasco (2017). For Δ_2 , by Lemma 1, we have that,

$$\Delta_2^2 = O_p \left(n^{-\frac{2\beta}{2\beta+1}} + \frac{\log p}{n} \right).$$

Combining the bounds for Δ_1 and Δ_2 , we obtain that,

$$\left\|\left\|\left\{\boldsymbol{\Sigma}_{j}(I)\right\}^{\mathsf{T}}\boldsymbol{z}_{I}-\left\{\boldsymbol{\Sigma}_{j}(I)\right\}^{\mathsf{T}}\boldsymbol{\Sigma}_{\mathcal{S}}(I)\boldsymbol{c}_{\mathcal{S}}\right\|_{2}=O_{p}\left(n^{-\frac{\beta}{2\beta+1}}+\left(\frac{\log p}{n}\right)^{1/2}+r^{-1/2}\right),\right\|$$

which completes the proof of Lemma 3.

B Additional numerical results

We report some additional numerical results, including a sensitivity analysis to the choice of the kernel function and the tuning parameters, the performance under the varying correlation level and the sparsity level, and a parallelization experiment.

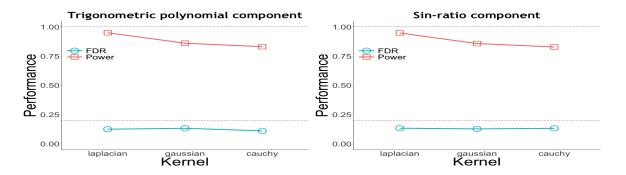


Figure 6: Sensitivity analysis to the choice of kernel.

B.1 Sensitivity analysis to the choice of kernel

We first carry out a sensitivity analysis to investigate the robustness of the kernel knockoffs to the choice of kernel function. We consider three commonly used kernel functions: the Laplacian kernel, the Gaussian kernel, and the Cauchy kernel (Schölkopf and Smola, 2002; Rahimi and Recht, 2007; Băzăvan et al., 2012),

Laplacian kernel : $K(X, X') = c_1 e^{-|X-X'|/b_1}$,

Gaussian kernel : $K(X, X') = c_2 e^{-b_2^2 |X - X'|^2/2}$,

Cauchy kernel : $K(X, X') = c_3(1 + b_3^2|X - X'|^2)^{-1}$,

where c_1, c_2, c_3 are the normalization constants, and b_1, b_2, b_3 are the scaling parameters.

We consider the simulation example in Section 5.2, with two forms of the component function, the trigonometric polynomial function (15), and the sin-ratio function (16). We set the sample size n=900, the dimension p=50, the sparsity level $|\mathcal{S}|=10$, the signal strength $\theta=100$, and simulate the predictors from a multivariate normal distribution with mean zero and covariance $\Sigma_{ij}=0.3^{|i-j|}$. We tune r and τ following the criteria in Section 3.5, and set L=300 and $n_s=\lfloor n/2 \rfloor$. We set the target FDR level at q=0.2. Figure 6 reports the FDR and power based on 200 data replications. It is seen that the performance of the kernel knockoffs method is relatively robust to different kernel choices. We choose the Laplacian kernel for all other simulations.

B.2 Sensitivity analysis to the tuning parameters

We next carry out a sensitivity analysis of the kernel knockoffs method with respect to the tuning parameters. Specifically, we tune the number of random features r and the regularization

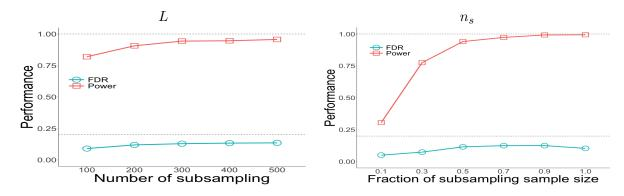


Figure 7: Sensitivity analysis to the choice of the tuning parameters.

parameter τ following the criteria in Section 3.5, and we study here the sensitivity to the choice of the number of subsampling replications L, and the subsampling sample size n_s .

For L, we adopt the same simulation setup as in Section B.1 with the trigonometric polynomial function (15). We vary $L = \{100, 200, 300, 400, 500\}$, and set $n_s = \lfloor n/2 \rfloor$. Figure 7 (left panel) reports the FDR and power with the varying L based on 200 data replications. It is seen that the method performs slightly better with a larger L, but the performance is relatively robust. Since a larger L implies a heavier computation, we set L = 300 for all other simulations.

For n_s , we adopt the same simulation setup as in Section B.1 with the trigonometric polynomial function (15). We vary the fraction $n_s/n = \{0.1, 0.3, 0.5, 0.7, 0.9, 1\}$ and set L = 300. Figure 7 (right panel) reports the FDR and power with the varying fraction based on 200 data replications. It is seen that the FDR is consistently below the nominal level, and the power becomes stable once n_s is no smaller than $\lfloor n/2 \rfloor$. We set $n_s = \lfloor n/2 \rfloor$ for all other simulations.

B.3 Predictor correlation

In the simulations so far, we have considered to simulate the predictors from a multivariate normal distribution with mean zero and covariance $\Sigma_{ij} = \rho^{|i-j|}$, where we fix $\rho = 0.3$. Next, we consider more correlation values for ρ . Specifically, we adopt the same simulation setup as in Section B.1 with the trigonometric polynomial function (15). We vary $\rho = \{0.3, 0.4, 0.5, 0.6, 0.7, 0.8\}$. Figure 8 reports the FDR and power based on 200 data replications. It is seen that our method maintains the FDR control and a good power across different values of the correlation ρ .

B.4 Sparsity level

In the power analysis in Section 4.2, we require that the number of nonzero component functions |S| to be bounded in Assumption 2. Next, we carry out a numerical experiment and show empirically that our method still works reasonably well when the number of nonzero components |S| increases along with the sample size n.

Specifically, we adopt the same simulation setup as in Section B.1 with the trigonometric polynomial function (15). We vary $(|S|, n) = \{(10, 900), (20, 1800), (30, 2700), (40, 3600)\}$. Figure 9 reports the FDR and power based on 200 data replications. It is seen that our method maintains a reasonably good performance, and still outperforms all the alternative solutions when |S| increases along with n.

B.5 Computation parallelization

We note that the computation of our method can be easily parallelized. This is because it requires no information sharing across different subsamples, and thus Steps 2 to 4 in Algorithm 1 can be parallelized. We next carry out a numerical experiment to further investigate the computational acceleration by parallelization.

Specifically, we adopt the same simulation setup as in Section B.1 with the trigonometric polynomial function (15). We parallelize the L subsamples to a total of M machines using the R package foreach. Each machine independently runs Steps 2 to 4 of Algorithm 1 on the allocated subsamples, then the results are aggregated from all machines to perform Steps 5 to 6 of Algorithm 1. We use the c4.4xlarge instance in Amazon Web Services (AWS). We vary the number of machines $M = \{1, 2, 4, 8\}$. Figure 10 reports the average computation time,

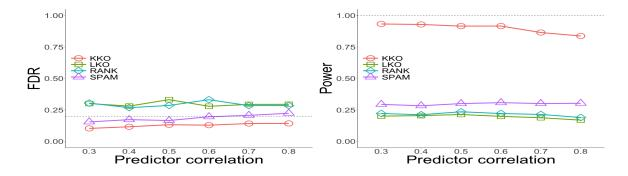


Figure 8: Empirical performance and comparison in terms of FDR and power with the varying predictor correlation ρ . The same four methods as in Figure 2 are compared.

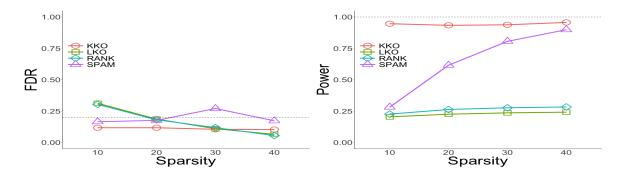


Figure 9: Empirical performance and comparison in terms of FDR and power with the varying number of nonzero component functions |S|. The same four methods as in Figure 2 are compared.

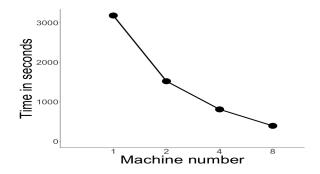


Figure 10: Average computation time, in seconds, of Algorithm 1 with the varying number of parallel machines. The x-axis is rescaled by base-2 logarithm.

in seconds, of running the entire Algorithm 1 for one data replication, while the results are averaged over 200 data replications. It is seen that the computation time reduces significantly as the number of machines increases.

B.6 Alternative importance scores

Finally, we investigate some alternative importance scores studied in Candès et al. (2018), and compare them with our importance score in the kernel knockoffs method that is built on the selection probability of the variables and their knockoffs across multiple subsamples.

Specifically, let δ_j and $\widetilde{\delta}_j$ denote some importance measure of variable X_j and the knockoff

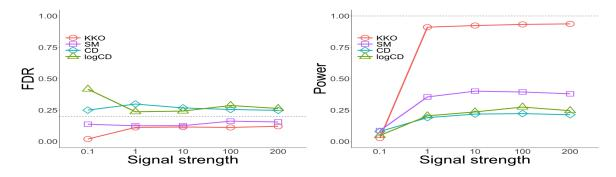


Figure 11: Empirical performance and comparison in terms of FDR and power for different importance score functions: our kernel knockoff score (KKO), the coefficient difference score (CD), the log-coefficient difference score (log-CD), and the signed max score (SM).

variable \widetilde{X}_j , respectively. Candès et al. (2018, Section 4.1) considered three importance scores:

Coefficient difference (CD): $|\delta_j| - |\widetilde{\delta}_j|$,

 $\mbox{Log-coefficient difference (log-CD)}: \qquad \log(|\delta_j|) - \log(|\widetilde{\delta}_j|),$

 $\text{Signed max (SM)}: \quad \text{sign}(|\delta_j| - |\widetilde{\delta}_j|) \max \left\{ |\delta_j|, |\widetilde{\delta}_j| \right\},$

We adopt the same simulation example as in Section 5.2 with the trigonometric polynomial function (15) and the varying signal strength θ . Following Candès et al. (2018), we choose the Euclidean norm of the estimated component function as δ_j for the coefficient difference score, whereas we choose the penalty value at which the variable enters the model as δ_j for the log-coefficient difference score and the signed max score. Moreover, since Candès et al. (2018) did not use subsampling for stability, all these scores are computed based on a single random feature expansion. Figure 11 reports the FDR and power of the selection results based on these three importance scores as well as our kernel knockoff score for 200 data replications. It is clearly seen that our importance score performs much better than those alternative scores. In particular, the coefficient difference score and the log-coefficient difference score can not control the FDR below the nominal level. The signed max score can control the FDR, but its power is much lower than the power of our kernel knockoffs method.