Contact Interactions at Future Circular Collider based Muon-Proton Colliders

Gural Aydin,^{1,*} Yusuf O. Günaydin,^{2,†} Mehmet Sahin,^{3,‡} Saleh Sultansoy,^{4,5,§} and Mehmet T. Tarakcioglu^{2,¶}

¹Department of Physics, Hatay Mustafa Kemal University, Hatay, Turkey

²Department of Physics, Kahramanmaras Sütcü Imam University, Kahramanmaras, Turkey

³Department of Computer Engineering, Usak University, Usak, Turkey

TOBB Economics and Technology University, Ankara, Turkey

⁵ANAS, Institute of Physics, Baku, Azerbajian

Recently proposed Future Circular Collider based muon-proton colliders will allow investigating lepton-hadron interactions at the highest center-of-mass energy. In this study, we investigate the potential of these colliders for a four-fermion contact interactions search. Regarding the constructive and destructive interferences of contact interactions, we estimated discovery, observation, and exclusion limits on the compositeness scale for the left-left, right-right, left-right, and right-left helicity structures. This study's findings show that the FCC-based μp colliders have great potential for investigating four-fermion contact interactions.

I. INTRODUCTION

The Standard Model (SM) is a theory that remarkably describes elementary particles and their strong, weak, and electromagnetic interactions. It also shows a good agreement with the experimental results on High Energy Physics. Thus, the Standard Model gives answers to many questions about our universe. However, there are some questions that SM cannot answer. For example, why quarks and leptons repeat in families, why the Standard Model has so many parameters, how neutrinos gain their masses, and so on. To answer these questions, new theories beyond Standard Model have emerged. Among these theories, Composite Models [1–17] can respond to the best pattern to reduce the Standard Model's parameter redundancy.

If SM fermions have a composite structure, they may consist of more fundamental particles called preons. The new physics scale on which the preons will emerge is called the compositeness scale (Λ). Suppose the particle colliders' subprocess energy is greater than the compositeness scale of fermions. In that case, research on compositeness can be done directly at particle colliders. On the other hand, research on compositeness can be performed indirectly through contact interactions if the colliders' subprocess energy is smaller than the compositeness scale. In literature, there are some studies on contact interactions [8, 18–27].

Contact interactions investigations were performed at electron-positron [28–32], electron-proton [33, 34], and hadron colliders [35–53] experiments. If SM leptons and quarks are composite structures, llqq-type four fermion contact interactions occur. Here, l and q represent electron/muon and quarks, respectively. Using 36 fb⁻¹ data-

set at $\sqrt{s} = 13$ TeV, the ATLAS Collaboration puts exclusion limits on the llqq-type contact interaction scales in the $qq \rightarrow ll$ process [54]. Contact interaction scales of the llqq-type for constructive (destructive) interference are excluded as $\Lambda = 35$ (28) TeV and below for the rightright helicity structure, $\Lambda = 40$ (25) TeV and below for the left-left helicity structure. The ATLAS Collaboration also excluded the llqq-type contact interaction scales $\Lambda =$ 36 (28) TeV and below for the left-right helicity structure with constructive (destructive) interference. Ditto, the CMS Collaboration puts exclusion limits on the compositeness scale as 20 TeV and 32 TeV for left-left destructive and right-right constructive cases, respectively [53].

In this paper, we investigated contact interactions at Future Circular Collider (FCC) based muon-proton colliders. In section II, we give the main parameters of the FCC-based muon-proton colliders. The following section presents Lagrangian of the contact interactions. Section IV includes transverse momentum and pseudo-rapidity distributions that determine applied cuts in our calculations. Discovery, observation, and exclusion limit results for the compositeness scale are presented in section V. Our conclusion is given in the last section.

II. THE FCC-BASED MUON-PROTON COLLIDERS

The Future Circular Collider, built after the Large Hadron Collider has completed its runtime, is considered an energy-frontier machine by the high energy physics community. Besides proton-proton collisions, electronproton and electron-positron collision experiments are also envisaged in the FCC [55–58]. Furthermore, new solutions to the technical problems faced by muon colliders have attracted the attention of physicists upon the muon-proton colliders again [59–69]. Some advantages of muon-proton colliders over other colliders can be mentioned as the reason for this orientation. First, the synchrotron radiation problem, which is encountered at very high beam energies in electron-proton colliders, is eliminated in muon-proton colliders because the muon has a

^{*} gaydin@mku.edu.tr

[†] yusufgunaydin@gmail.com

[‡] mehmet.sahin@usak.edu.tr

[§] ssultansoy@etu.edu.tr

[¶] turkertarakcioglu@gmail.com

heavy mass relative to the electron. Therefore, at the multi-TeV center-of-mass energy level, muon-proton colliders can be advantageous for producing new TeV-scale particles in the mass shell. Moreover, muon-proton colliders may have a lower QCD background than proton-proton colliders in the BSM studies [70]. Thus, contact interactions can be investigated more precisely at the multi-TeV scale in muon-proton colliders. Construction of the muon collider (or dedicated μ -ring) tangential to FCC, as proposed in [71], will allow handling the highest center-of-mass energy lepton-hadron collider.

Table I presents the main parameters of the FCC-based muon-proton colliders for four different muon beam energies. In the FCC, colliding proton beam energy will be 50 TeV.

TABLE I. Basic parameters of the FCC-based μp colliders [72]

Collider Name	E_{μ} (TeV)	\sqrt{s} (TeV)	\mathcal{L}_{int} (fb ⁻¹ /year)
$\mu750\otimes FCC$	0.75	12.2	5
$\mu 1500 \otimes FCC$	1.50	17.3	5
$\mu 3000 \otimes \text{FCC}$	3.00	24.5	5
$\mu 20000 \otimes \text{FCC}$	20.0	63.2	10

FCC-based μp collider has been expected to run for ten years. At the end of this 10-year run time, the $\mu 750 \otimes$ FCC, $\mu 1500 \otimes$ FCC, and $\mu 3000 \otimes$ FCC colliders will reach an integrated luminosity of 50 fb⁻¹, and the $\mu 20000 \otimes$ FC collider of 100 fb⁻¹.

Recently, the physics potential of the FCC-based μp colliders has been investigated in many papers [70, 73–78].

III. CONTACT INTERACTION LAGRANGIAN

If fermions have a substructure, they should have a new type of interaction. Investigating these interactions depends on the center-of-mass energy of the colliders and the compositeness scale. If the compositeness scale is much greater than the center-of-mass energy of the collider, the best method to investigate these phenomena would be through four fermion contact interactions. These interactions' most general flavor-diagonal chirally invariant Lagrangian [8, 18, 27] is described as

$$\mathcal{L} = \mathcal{L}_{LL} + \mathcal{L}_{RR} + \mathcal{L}_{LR} + \mathcal{L}_{RL}$$

with

$$\mathcal{L}_{LL} = \frac{g_{\text{contact}}^2}{2\Lambda^2} \sum_{i,j} \eta_{LL}^{ij} \left(\bar{\psi}_L^i \gamma_\mu \psi_L^i \right) \left(\bar{\psi}_L^j \gamma^\mu \psi_L^j \right)$$

$$\mathcal{L}_{RR} = \frac{g_{\text{contact}}^2}{2\Lambda^2} \sum_{i,j} \eta_{RR}^{ij} \left(\bar{\psi}_R^i \gamma_\mu \psi_R^i \right) \left(\bar{\psi}_R^j \gamma^\mu \psi_R^j \right)$$

$$\mathcal{L}_{LR} = \frac{g_{\text{contact}}^2}{2\Lambda^2} \sum_{i,j} \eta_{LR}^{ij} \left(\bar{\psi}_L^i \gamma_\mu \psi_L^i \right) \left(\bar{\psi}_R^j \gamma^\mu \psi_R^j \right)$$

$$\mathcal{L}_{RL} = \frac{g_{\text{contact}}^2}{2\Lambda^2} \sum_{i,j} \eta_{RL}^{ij} \left(\bar{\psi}_R^i \gamma_\mu \psi_R^i \right) \left(\bar{\psi}_L^j \gamma^\mu \psi_L^j \right)$$
(1)

where g_{contact}^2 is coupling constant ($g_{\text{contact}}^2 = 4\pi$), Λ is compositeness scale, η_{LL}^{ij} , η_{RR}^{ij} , η_{LR}^{ij} , and η_{RL}^{ij} are chirality coefficients, ψ_L^i , ψ_L^j , ψ_R^i , and ψ_R^j are fermion spinors, i, j represent the indices of fermion species, and L and R stand for left and right helicity, respectively.

In this investigation, we regard four-fermion interactions $(\mu p \rightarrow \mu + j + X)$ whose cross-section is described by $\sigma_{tot} = \sigma_{SM} - \eta_{ij} \frac{F_I}{\Lambda^2} + \frac{F_C}{\Lambda^4}$ [43]. The first term in this equation shows to the SM interactions, the second term relates to interference of the SM and four-fermion interactions, and the third term involves the contribution from pure contact interactions as a new physics (NP) only. Here, the parameters F_I and F_C are functions of the cross-section not dependent on Λ . As the compositeness scale value rises, the term standing for the interference of contact interactions with the SM comes dominant. Then, the leading term in this research is the term denoting four-fermion contact interactions with the SM.

We first implemented this Lagrangian into the CalcHEP [79] simulation software via LanHEP [80, 81]. Then, in numerical calculations, we used the following notations:

$$\Lambda = \Lambda_{LL}^{\pm} \text{ for } (\eta_{LL}^{ij}, \eta_{RR}^{ij}, \eta_{LR}^{ij}, \eta_{RL}^{ij}) = (\pm 1, 0, 0, 0)
\Lambda = \Lambda_{RR}^{\pm} \text{ for } (\eta_{LL}^{ij}, \eta_{RR}^{ij}, \eta_{LR}^{ij}, \eta_{RL}^{ij}) = (0, \pm 1, 0, 0)
\Lambda = \Lambda_{LR}^{\pm} \text{ for } (\eta_{LL}^{ij}, \eta_{RR}^{ij}, \eta_{LR}^{ij}, \eta_{RL}^{ij}) = (0, 0, \pm 1, 0)
\Lambda = \Lambda_{RL}^{\pm} \text{ for } (\eta_{LL}^{ij}, \eta_{RR}^{ij}, \eta_{LR}^{ij}, \eta_{RL}^{ij}) = (0, 0, 0, \pm 1).$$
(2)

IV. TRANSVERSE MOMENTUM AND PSEUDORAPIDTY DISTRIBUTIONS

In this study, we investigated four fermion contact interactions at muon-proton colliders with different centerof-mass energies. We used CalcHEP simulation software in our calculations. We chose $\mu + p \rightarrow \mu + j$ + X as a signal and as a background process. Difference between signal and background is that background does not have contact interaction vertices. Here, j denotes $u, \bar{u}, d, \bar{d}, c, \bar{c}, s, \bar{s}, b$, and \bar{b} . Since the detection efficiency of jets with p_T above 20 GeV is almost 100%, any uncertainty originating from the selection of jets [46] will not be affected in our calculations with the cuts we applied. Muon beam decays in the collider ring that creates addition to background, which is called beaminduced-background (BIB). According to references [82-84], BIB does not affect muon collider physics performance by some regulation of detectors. Furthermore, the LHeC Collaboration reported systematic uncertainties originated from α_s and PDF are smaller than statistical uncertainties in the latest publication [85]. So, we neglected systematic errors in our calculations because of statistical uncertainties domination over the systematics. For the quark distribution functions, we selected the CT10 [86], and for detector acceptance, we put $P_{T_{jet,\mu}} >$ 25 GeV cuts on the transverse momentum of the muon and jet. In order to show the difference of the signal from the background, we obtained the transverse momentum and pseudorapidity plots by considering the CI+SM interactions as the signal process and only the SM interactions for the background.

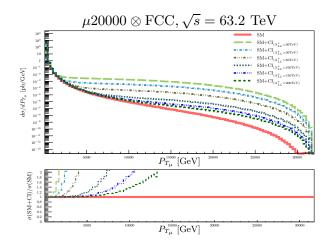
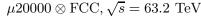


FIG. 1. Transverse momentum distribution for final state muon at $\mu 20000 \otimes$ FCC collider option with Λ^+_{LL}

Among these distribution plots, we have presented the transverse momentum and pseudorapidity distributions for the collider with 63.2 TeV center-of-mass energy, one of the four collider options, considering constructive LLand destructive LL interferences as an example. As seen in Figure 1, the point at which the $\sigma_{(CI+SM)}$ distribution begins to separate clearly from the $\sigma_{(SM)}$ distribution is 12000 GeV. Thus, we set the cut limit $P_{T_{\mu}} > 12000$ GeV in constructive interference for the transverse momentum of the final state muon. Since the transverse momentum distribution function of the final state jet also behaves exactly like the muon, we set the same cut limit for the jet. Figure 2 shows the pseudorapidity distribution in the constructive interference for the final state jet. According to this graph, we determined the cut on pseudorapidity as $-4.5 < \eta_{iet} < 2$ intervals via checking the region where the CI+SM and SM distributions differ from each other. Since the CI+SM and SM pseudorapidity distributions of the final state muon show the same pattern, we chose



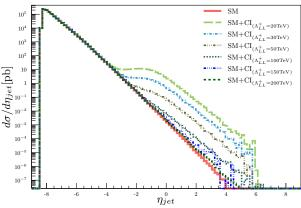


FIG. 2. Pseudorapidity distribution for jet final state at $\mu 20000 \otimes \text{FCC}$ collider option with Λ^+_{LL}

TABLE II. Applied cut-sets according to distribution plots for each collider option

	$\mu750$ (FCC	$\mu 1500 \otimes \text{FCC}$		
Λ	$(\sqrt{s}=1)$	2.2 TeV)	$(\sqrt{s} = 17.$.3 TeV)	
	$P_{T_{jet,\mu}}$ (GeV)	η_{jet}	$P_{T_{jet,\mu}}$ (GeV)	η_{jet}	
Λ^+_{LL}	>2000	$-4.5 < \eta < 1$	>3500	-4.5< η <1	
Λ_{LL}^{-}	>4000	$-4.5 < \eta < 0.5$	>5500	$-4.5 < \eta < 1$	
Λ^+_{RR}	>2000	$-4.5 < \eta < 1$	>3500	$-4.5 < \eta < 1$	
Λ^{RR}	>4000	$-4.0 < \eta < 1$	>5500	$-4.0 < \eta < 1$	
Λ^+_{LR}	>1500	$-4.5 < \eta < 1$	>2500	-5.0< η <1	
Λ_{LR}^-	>3000	$-4.0 < \eta < 1$	>4000	$-4.0 < \eta < 1$	
Λ^+_{RL}	> 1750	$-4.5 < \eta < 1$	>3000	-4.5< η <1	
Λ_{RL}^{-}	>3000	$-4.5 < \eta < 1$	>4000	$-4.5 < \eta < 1$	
	$\mu 30000$	$\otimes \mathrm{FCC}$	$\mu 20000$ (second states)	FCC	
Λ	$(\sqrt{s}=24)$	4.5 TeV)	TeV) $(\sqrt{s} = 63.2$		
	$P_{T_{jet,\mu}}$ (GeV)	η_{jet}	$P_{T_{jet,\mu}}$ (GeV)	η_{jet}	
Λ^+_{LL}	>4000	$-4.5 < \eta < 1$	> 12000	$-4.5 < \eta < 2$	
Λ_{LL}^{-}	>6000	$-4.5 < \eta < 1$	>16000	$-5.0 < \eta < 2$	
Λ^+_{RR}	>3500	$-4.5 < \eta < 1$	>11000	$-5.0 < \eta < 2$	
Λ^{RR}	>6000	$-4.0 < \eta < 1$	>16000	$-4.5 < \eta < 1$	
Λ^+_{LR}	>2500	$-5.0 < \eta < 1$	>8000	$-5.0 < \eta < 2$	
Λ_{LR}^{-}	>3500	$-4.5 < \eta < 1$	>13000	$-4.5 < \eta < 1$	
Λ^+_{RL}	>3000	$-4.5 < \eta < 1$	>10000	$-5.0 < \eta < 1$	
Λ_{RL}^{-}	>3500	$-4.5 < \eta < 1$	>12000	$-4.5 < \eta < 1$	

the range $-2.5 < \eta_{\mu} < 2.5$ for the pseudorapidity cut limit. Using Figures 3 and 4, for destructive interferences, we similarly set cut limits as $P_{T_{\mu}} > 16000$ GeV, $P_{T_{jet}} > 16000$ GeV, $-5 < \eta_{jet} < 2$, and $-2.5 < \eta_{\mu} < 2.5$. Likewise, we checked transverse momentum and pseudorapidity distributions for the rest of the chiralities with constructive and destructive interferences. Similar analyses have been performed for each collider options, and specified cut limits are listed in Table II.

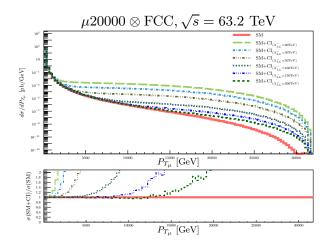


FIG. 3. Transverse momentum distribution for final state muon at $\mu 20000 \otimes$ FCC collider option with Λ_{LL}^-

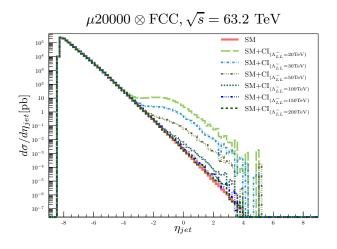


FIG. 4. Pseudorapidity distribution for jet final state at $\mu 20000 \otimes \text{FCC}$ collider option with Λ_{LL}^-

To show applied cuts' effects on the number of events on both the CI+SM (signal) and the SM (background), we included the cut-flow table for the μ 750 \otimes FCC collider option as an example. Table III illustrates the impact of cuts from Table II on the number of events for the μ 750 \otimes FCC collider option. It is apparent from Table III that after applying all cuts, the signal events become more distinguishable than the background events.

V. SIGNIFICANCE CALCULATION FOR COMPOSITENESS SCALE

In this section, the calculation results for the exclusion (2σ) , observation (3σ) , and discovery (5σ) limits on the compositeness scale in contact interactions at FCC-

based muon-proton colliders are given. For this, we used

TABLE III. Cut-flow table for \sqrt{s} =12.2 TeV option with -2.5 < η_{μ} < 2.5.

	Number of Events								
		\mathbf{SM}		CI+SM					
Cuts:	No Cut	$\eta_{jet,\mu}$	$P_{T_{jet,\mu}}$	No Cut	$\eta_{jet,\mu}$	$P_{T_{jet,\mu}}$			
LL+	$7.52{ imes}10^8$	6215	467	7.52×10^{8}	7685	1106			
LL-	$7.52{ imes}10^8$	6215	4	$7.52{ imes}10^8$	5950	27			
RR+	$7.52{ imes}10^8$	6215	467	$7.52{ imes}10^8$	7655	1062			
RR-	$7.52{ imes}10^8$	1179	4	$7.52{ imes}10^8$	1240	30			
LR+	$7.52{ imes}10^8$	6215	1594	$7.52{ imes}10^8$	7025	2075			
LR-	$7.52{ imes}10^8$	1179	48	$7.52{ imes}10^8$	1333	106			
RL+	7.52×10^8	6215	847	7.52×10^{8}	6965	1219			
RL-	$7.52{ imes}10^8$	6215	48	$7.52{\times}10^8$	6325	104			
$\Lambda = 30$	0 TeV; \mathcal{L}_{int}	= 50 f	b^{-1}						

equation 3 to obtain statistical significances calculation for both constructive and destructive interferences.

$$Significance = \frac{\sigma_{\rm (CI+SM)} - \sigma_{\rm (SM)}}{\sqrt{\sigma_{\rm (SM)}}} \sqrt{\mathcal{L}_{int}} \qquad (3)$$

Here, $\sigma_{(\text{CI+SM})}$ denotes Contact and Standard Model interactions cross section as a signal, $\sigma_{(\text{SM})}$ represents Standard Model cross section as a background, and \mathcal{L}_{int} is integrated luminosity of the μp colliders. The statistical uncertainties in our calculations were because of uncertainty in the integrated luminosity. $\delta \mathcal{L}/\mathcal{L} = 1/\sqrt{\mathcal{L}}$ equality scales the sensitivity of the integrated luminosity [87, 88]. Therefore, using this sensitivity in our significance calculations, we calculated the statistical uncertainties in the compositeness scale.

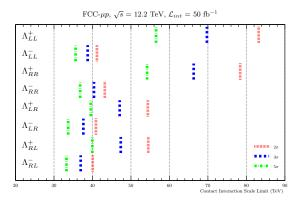


FIG. 5. Contact interactions scale limits for FCC-based muon-proton collider with $\sqrt{s} = 12.2$ TeV at $\mathcal{L}_{int} = 50$ fb⁻¹.

TABLE IV. Attainable limits on the compositeness scales with sensitivity at the FCC-based μp collider with $\sqrt{s} = 12.2$ TeV for the first, the fifth, and the tenth years' luminosities.

μ 750 \otimes	FCC				$\Lambda \pm \delta\%$	(TeV)			
\mathcal{L}_{int} (fb ⁻¹)	CL	Λ^+_{LL}	Λ^{LL}	Λ^+_{RR}	Λ^{RR}	Λ^+_{LR}	Λ^{LR}	Λ^+_{RL}	Λ^{RL}
	5σ	$37.0 \pm 4.2\%$	$28.4\pm2.8\%$	$35.5\pm4.4\%$	$29.0\pm2.7\%$	$27.7\pm3.7\%$	$25.9\pm3.0\%$	$28.2\pm3.6\%$	$25.7 \pm 2.7\%$
5	3σ	$44.3 \pm 4.5\%$	$31.6\pm2.5\%$	$42.6\pm4.5\%$	$32.4\pm2.6\%$	$32.3\pm3.8\%$	$29.2\pm2.8\%$	$32.8 \pm 3.8\%$	$28.9\pm2.8\%$
	2σ	$51.5 \pm 4.7\%$	$34.1\pm2.3\%$	$49.5\pm4.6\%$	$35.2\pm2.5\%$	$36.7\pm3.9\%$	$32.0\pm2.8\%$	$37.1 \pm 3.9\%$	$31.6\pm2.8\%$
	5σ	$49.4\pm3.1\%$	$33.5\pm1.5\%$	$47.5\pm3.0\%$	$34.4 \pm 1.7\%$	$35.4\pm2.6\%$	$31.2 \pm 1.9\%$	$35.8 \pm 2.4\%$	$30.9 \pm 1.8\%$
25	3σ	$60.4\pm3.3\%$	$36.6\pm1.4\%$	$57.8\pm3.2\%$	$37.9\pm1.5\%$	$41.8\pm2.7\%$	$34.9\pm1.8\%$	$42.1\pm2.7\%$	$34.4 \pm 1.7\%$
	2σ	$71.5 \pm 3.5\%$	$39.1\pm1.3\%$	$67.9\pm3.3\%$	$40.8\pm1.4\%$	$48.0\pm2.9\%$	$38.1\pm1.7\%$	$48.3\pm2.8\%$	$37.4 \pm 1.7\%$
	5σ	$56.5 \pm 2.7\%$	$35.6\pm1.2\%$	$54.2\pm2.6\%$	$36.8\pm1.3\%$	$39.6\pm2.2\%$	$33.7 \pm 1.5\%$	$39.9 \pm 2.2\%$	$33.2 \pm 1.5\%$
50	3σ	$69.7\pm2.9\%$	$38.7\pm1.1\%$	$66.3\pm2.8\%$	$40.4\pm1.2\%$	$47.0\pm2.4\%$	$37.6\pm1.4\%$	$47.4\pm2.3\%$	$36.9 \pm 1.4\%$
	2σ	$83.2 \pm 3.0\%$	$41.2\pm1.0\%$	$78.4\pm2.9\%$	$43.2\pm1.1\%$	$54.4\pm2.5\%$	$40.9\pm1.4\%$	$54.5 \pm 2.4\%$	$40.1\pm1.4\%$

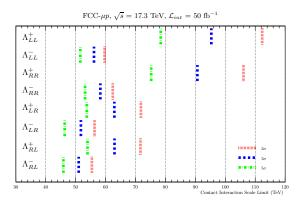


FIG. 6. Contact interactions scale limits for FCC-based muon-proton collider with $\sqrt{s} = 17.3$ TeV at $\mathcal{L}_{int} = 50$ fb⁻¹.

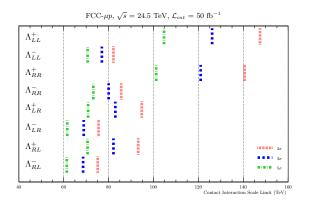


FIG. 7. Contact interactions scale limits for FCC-based muon-proton collider with $\sqrt{s} = 24.5$ TeV at $\mathcal{L}_{int} = 50$ fb⁻¹.

Using the relevant cut sets in Table II and equation 3, the exclusion, observation, and discovery limits of compositeness scale for all constructive and destructive interferences $(\Lambda_{LL}^+, \Lambda_{LL}^-, \Lambda_{RR}^+, \Lambda_{RR}^-, \Lambda_{LR}^+, \Lambda_{LR}^-, \Lambda_{RL}^+)$, and

 Λ_{RL}^{-}) for the final luminosity value of 50 fb⁻¹ at the muon-proton collider with center-of-mass energy $\sqrt{s} = 12.2$ TeV are given in figure 5. It is seen that Λ_{LL}^{+} has the highest compositeness scale limits, but Λ_{RL}^{-} has the lowest. The compositeness scale values with sensitivity lie between $33.2 \pm 1.5\%$ TeV and $56.5 \pm 2.7\%$ TeV for the discovery, $36.9 \pm 1.4\%$ TeV and $69.7 \pm 2.9\%$ TeV for observation, and $40.1 \pm 1.4\%$ TeV and $83.2 \pm 3.0\%$ TeV for exclusion. These limits are far beyond the LHC experimental results. Compositeness scale limits in terms of luminosities are given in Table IV for the rest of the helicities with constructive and destructive interferences.

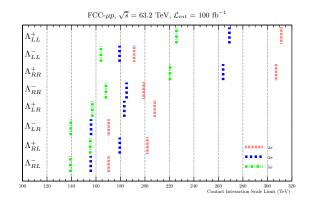


FIG. 8. Contact interactions scale limits for FCC-based muon-proton collider with $\sqrt{s} = 63.2 \text{ TeV}$ at $\mathcal{L}_{int} = 100 \text{ fb}^{-1}$.

As mentioned above, we used the relevant cut sets in Table II and equation 3 to calculate statistical significances for the other two collider options with 17.3 and 24.5 TeV center-of-mass energies. Figure 6 and 7 shows the compositeness scale limits for all constructive and destructive interferences, respectively. The highest limit is achieved for Λ_{LL}^+ , and the lowest limit is achieved for

 Λ_{RL}^{-} in both collider options. As seen in figure 6, discovery limits show variation between $45.9 \pm 1.4\%$ TeV and $78.4 \pm 2.5\%$ TeV; observation limits are between $51.0 \pm 1.4\%$ TeV and $95.3 \pm 2.7\%$ TeV; exclusion limits swing from $55.4 \pm 1.4\%$ TeV to $112.3 \pm 2.8\%$ TeV. In table VI, the highest and the lowest discovery, observation, and exclusion limits are $(104.7 \pm 2.4\%: 61.4 \pm 1.5\%)$ TeV, $(126.1 \pm 2.6\%: 68.6 \pm 1.5\%)$ TeV, and $(147.5 \pm 2.7\%)$ to TeV for the $\mu 3000 \otimes$ FCC option with 50 fb⁻¹ integrated luminosity, respectively. Tables V and VI give detailed compositeness scale limit results with their sensitivities for both μp colliders.

TeV center-of-mass energy, figure 8 depicts the same pattern as other collider options that the lowest compositeness scale limits are revealed for Λ_{RL}^- , and the highest compositeness scale limits appeared for Λ_{LL}^+ at all confidence levels. The final integrated luminosity value is 100 fb⁻¹ for the μ 20000 \otimes FCC collider at the end of the ten years. The highest discovery, observation, and exclusion limits are obtained as 225.7 ± 1.9% TeV, 269.0 ± 2.0% TeV, and 311.3 ± 2.1% TeV with constructive Λ_{LL} , and the lowest limits of confidence levels are achieved as 139.1 ± 1.3% TeV, 155.7 ± 1.3% TeV, and 170.3 ± 1.3% TeV with destructive Λ_{RL} , respectively. Table VII lists detailed compositeness scale limits with sensitivity for all confidence levels at μ 20000 \otimes FCC collider.

Regarding the last collider option in Table I with 63.2

TABLE V. Attainable limits on the compositeness scales with sensitivity at the FCC-based μp collider with $\sqrt{s} = 17.3$ TeV for the first, the fifth, and the tenth years' luminosities.

μ 1500	⊗FCC	,			$\Lambda\pm\delta\%$	(TeV)			
\mathcal{L}_{int} (fb ⁻¹)	CL	Λ^+_{LL}	Λ^{-}_{LL}	Λ^+_{RR}	Λ^{RR}	Λ^+_{LR}	Λ^{LR}	Λ^+_{RL}	Λ^{RL}
	5σ	$52.7\pm4.0\%$	$41.3\pm2.7\%$	$51.4 \pm 3.9\%$	$42.0\pm2.9\%$	$38.4 \pm 3.6\%$	$35.8 \pm 3.1\%$	$38.9 \pm 3.5\%$	$35.6 \pm 3.0\%$
5	3σ	$62.4\pm4.2\%$	$45.8\pm2.4\%$	$60.5\pm4.0\%$	$46.9\pm2.6\%$	$44.4\pm3.6\%$	$40.4\pm2.9\%$	$44.9\pm3.5\%$	$40.0\pm2.8\%$
	2σ	$72.0 \pm 4.4\%$	$49.4\pm2.3\%$	$69.3 \pm 4.2\%$	$50.8 \pm 2.4\%$	$50.1\pm3.7\%$	$44.2 \pm 2.7\%$	$50.4\pm3.6\%$	$43.7\pm2.7\%$
	5σ	$69.2 \pm 2.9\%$	$48.4\pm1.5\%$	$66.7\pm2.8\%$	$49.8\pm1.6\%$	$48.4\pm2.4\%$	$43.2\pm1.8\%$	$48.8\pm2.3\%$	$42.7\pm1.8\%$
25	3σ	$83.4 \pm 3.1\%$	$52.9\pm1.4\%$	$79.8\pm2.9\%$	$54.8 \pm 1.5\%$	$56.5\pm2.5\%$	$48.2\pm1.7\%$	$56.7 \pm 2.4\%$	$47.5\pm1.7\%$
	2σ	$97.6\pm3.2\%$	$56.5\pm1.3\%$	$92.7 \pm 3.1\%$	$58.8 \pm 1.4\%$	$64.1\pm2.6\%$	$52.3 \pm 1.7\%$	$64.1\pm2.5\%$	$51.6\pm1.7\%$
	5σ	$78.4\pm2.5\%$	$51.5\pm1.2\%$	$75.2 \pm 2.4\%$	$53.1 \pm 1.3\%$	$53.7\pm2.1\%$	$46.5\pm1.5\%$	$54.0\pm2.0\%$	$45.9\pm1.4\%$
50	3σ	$95.3 \pm 2.7\%$	$56.0\pm1.1\%$	$90.7\pm2.6\%$	$58.2 \pm 1.2\%$	$62.9\pm2.2\%$	$51.7\pm1.4\%$	$63.0\pm2.1\%$	$51.0 \pm 1.4\%$
	2σ	$112.3 \pm 2.8\%$	$59.6\pm1.0\%$	$106.1 \pm 2.7\%$	$62.4 \pm 1.1\%$	$71.8\pm2.3\%$	$56.1 \pm 1.4\%$	$71.7\pm2.2\%$	$55.4 \pm 1.4\%$

TABLE VI. Attainable limits on the compositeness scales with sensitivity at the FCC-based μp collider with $\sqrt{s} = 24.5$ TeV for the first, the fifth, and the tenth years' luminosities.

μ 3000 \otimes FCC $\Lambda \pm \delta\%$ (TeV)									
\mathcal{L}_{int} (fb ⁻¹)	CL	Λ^+_{LL}	Λ^{LL}	Λ^+_{RR}	Λ^{RR}	Λ^+_{LR}	Λ^{LR}	Λ^+_{RL}	Λ^{RL}
	5σ	$71.4\pm3.9\%$	$56.8\pm2.6\%$	$70.0 \pm 3.8\%$	$58.5 \pm 2.7\%$	$50.9\pm3.5\%$	$47.8 \pm 2.8\%$	$51.1\pm3.4\%$	$47.5 \pm 2.9\%$
5	3σ	$84.2 \pm 4.1\%$	$62.9\pm2.4\%$	$82.0 \pm 3.9\%$	$65.0\pm2.5\%$	$58.8\pm3.5\%$	$53.5 \pm 2.8\%$	$58.9 \pm 3.5\%$	$53.3 \pm 2.8\%$
	2σ	$96.5\pm4.2\%$	$67.8\pm2.3\%$	$93.5\pm4.1\%$	$70.1\pm2.3\%$	$66.1\pm3.6\%$	$58.5 \pm 2.7\%$	$66.0 \pm 3.5\%$	$58.3 \pm 2.7\%$
	5σ	$92.8\pm2.8\%$	$66.4\pm1.5\%$	$90.2\pm2.7\%$	$68.7\pm1.5\%$	$64.0\pm2.4\%$	$57.1\pm1.8\%$	$64.0\pm2.3\%$	$56.9\pm1.8\%$
25	3σ	$111.0\pm2.9\%$	$72.7\pm1.4\%$	$107.1\pm2.8\%$	$75.4 \pm 1.5\%$	$74.5 \pm 2.5\%$	$63.8\pm1.8\%$	$74.1\pm2.4\%$	$63.6\pm1.8\%$
	2σ	$129.0 \pm 3.1\%$	$77.7\pm1.3\%$	$123.6\pm3.0\%$	$80.8\pm1.4\%$	$84.6\pm2.6\%$	$69.8\pm1.8\%$	$83.7\pm2.5\%$	$69.5\pm1.8\%$
	5σ	$104.7\pm2.4\%$	$70.7\pm1.2\%$	$101.2\pm2.3\%$	$73.2 \pm 1.2\%$	$70.9 \pm 2.1\%$	$61.6\pm1.5\%$	$70.6\pm2.0\%$	$61.4 \pm 1.5\%$
50	3σ	$126.1\pm2.6\%$	$77.0\pm1.1\%$	$121.0\pm2.5\%$	$80.0\pm1.2\%$	$83.0\pm2.2\%$	$68.9\pm1.5\%$	$82.2 \pm 2.1\%$	$68.6\pm1.5\%$
	2σ	$147.5 \pm 2.7\%$	$82.2\pm1.1\%$	$140.6\pm2.6\%$	$85.6\pm1.1\%$	$94.8 \pm 2.3\%$	$75.5 \pm 1.6\%$	$93.2 \pm 2.2\%$	$75.2\pm1.5\%$

VI. CONCLUSION

We carried out a contact interaction study at FCCbased muon-proton colliders. In our calculations, we considered four center-of-mass energies μp collider options. FCC-based μp collider that the highest center-of-mass energy (63.2 TeV) option with the luminosity 100 fb⁻¹ reveals the largest attainable compositeness scales. This machine will allow discovery up to 225.7 \pm 1.9% TeV, observation 269.0 \pm 2.0% TeV, and exclusion 311.3 \pm 2.1 % TeV for Λ_{LL}^+ (constructive interference) in four-fermion contact interactions. When we consider destructive in-

µ20000⊗FCC $\Lambda \pm \delta\%$ (TeV) \mathcal{L}_{int} CL Λ_{LL}^+ Λ^+_{RR} Λ_{RR}^{-} Λ^+_{LR} Λ^{-}_{LR} Λ_{RL}^+ Λ_{LL}^{-} Λ_{RL}^{-} (fb^{-1}) $157.0 \pm 2.9\%$ $130.3 \pm 2.4\%$ $153.8 \pm 3.0\%$ $132.0 \pm 2.4\%$ $113.0 \pm 2.9\%$ $106.4 \pm 2.6\%$ $113.1 \pm 2.9\%$ $106.8 \pm 2.5\%$ 5σ 10 $183.6 \pm 3.2\% \ 144.8 \pm 2.1\% \ 179.2 \pm 3.2\% \ 147.7 \pm 2.2\% \ 130.6 \pm 2.9\% \ 120.4 \pm 2.5\% \ 130.2 \pm 2.8\% \ 120.5 \pm 2.4\% \ 120.5\%$ 3σ 2σ $208.9 \pm 3.3\% \ 156.8 \pm 2.0\% \ 203.9 \pm 3.4\% \ 160.5 \pm 2.1\% \ 146.7 \pm 3.0\% \ 132.2 \pm 2.4\% \ 145.5 \pm 2.9\% \ 132.1 \pm 2.3\% \ 132.1 \pm 2.3\% \ 132.1 \pm 2.4\% \ 145.5 \pm 2.9\% \ 145.5 \pm 145.5 \pm$ $201.5 \pm 2.2\% \ 153.5 \pm 1.3\% \ 196.6 \pm 2.2\% \ 157.0 \pm 1.4\% \ 142.1 \pm 2.0\% \ 128.9 \pm 1.6\% \ 141.1 \pm 1.9\% \ 128.8 \pm 1.6\% \ 141.1 \pm 1.9\% \ 141.$ 5σ 50 $238.5 \pm 2.3\% \ 168.9 \pm 1.2\% \ 233.3 \pm 2.4\% \ 173.4 \pm 1.3\% \ 164.9 \pm 2.0\% \ 144.6 \pm 1.5\% \ 162.6 \pm 1.9\% \ 144.3 \pm 1.5\% \ 142.6 \pm 1.5\% \ 162.6 \pm 1.9\% \ 144.3 \pm 1.5\% \ 162.6 \pm 1.9\% \ 162.$ 3σ 2σ $274.7 \pm 2.4\% \ 181.1 \pm 1.1\% \ 269.6 \pm 2.5\% \ 187.0 \pm 1.3\% \ 186.5 \pm 2.1\% \ 158.0 \pm 1.5\% \ 182.5 \pm 2.0\% \ 157.7 \pm 1.5\% \ 182.5 \pm 2.0\% \ 157.7 \pm 1.5\% \ 182.5 \pm 2.0\% \ 157.7 \pm 1.5\% \ 182.5 \pm 2.0\% \ 187.7 \pm 1.5\% \ 182.5 \pm 1.5\% \ 182.5\% \ 1$ $225.7 \pm 1.9\% \ 163.9 \pm 1.1\% \ 220.5 \pm 1.9\% \ 168.1 \pm 1.1\% \ 157.1 \pm 1.7\% \ 139.4 \pm 1.3\% \ 155.3 \pm 1.6\% \ 139.1 \pm 1.3\% \ 157.1 \pm 1.7\% \ 139.1 \pm 1.3\% \ 157.1 \pm 1.4\% \ 139.1 \pm 1.3\% \ 157.1 \pm 1.4\% \ 139.1 \pm 1.4\% \ 139.$ 5σ 100 $269.0 \pm 2.0\% \ 179.3 \pm 1.0\% \ 263.8 \pm 2.1\% \ 185.0 \pm 1.1\% \ 183.1 \pm 1.8\% \ 156.0 \pm 1.3\% \ 179.4 \pm 1.6\% \ 155.7 \pm 1.3\% \ 179.4 \pm 1.6\% \ 155.7 \pm 1.3\% \ 179.4 \pm 1.6\% \ 179.$ 3σ

 $311.3 \pm 2.1\% \ 191.3 \pm 0.9\% \ 307.2 \pm 2.2\% \ 199.0 \pm 1.0\% \ 208.0 \pm 1.8\% \ 170.4 \pm 1.3\% \ 202.0 \pm 1.7\% \ 170.3 \pm 1.3\% \ 10.4 \pm 1.3\% \ 10.4 \pm 1.3\% \ 10.4 \pm 1.3\% \ 10.4 \pm 1.4\% \ 10.4 \pm 1.4\% \ 10.4\%$

TABLE VII. Attainable limits on the compositeness scales with sensitivity at the FCC-based μp collider with $\sqrt{s} = 63.2$ TeV for the first, the fifth, and the tenth years' luminosities.

terference for left-left helicity at this collider, discovery, observation, and exclusion limits are calculated as 163.9 $\pm 1.1\%$ TeV, 179.3 $\pm 1.0\%$ TeV, and 191.3 $\pm 0.9\%$ TeV, respectively. As can be seen from Reference [89], it has been demonstrated that in future proton-proton colliders, with an integrated luminosity value of 3000 fb^{-1} , an exclusion limit of approximately 45 TeV can be imposed on the compositeness scale (LL, RR) by contact interactions in the 33 TeV center-of-mass energy option. With the same integrated luminosity value, for the option with a center-of-mass energy of 100 TeV, an exclusion limit of 125 TeV was envisaged to be put on the compositeness scale. As shown in Table VI, the limit imposed on the compositeness scale is higher in the muon-proton collider in our study with a 24.5 TeV center of mass-energy and 50 fb⁻¹ integrated luminosity. Moreover, the muonproton collider option with 100 fb⁻¹ integrated luminosity with 63.5 TeV center-of-mass energy can also introduce a higher exclusion limit to the compositeness scale than the

 2σ

100 TeV center-of-mass collider in reference [89]. In addition, the compositeness scale could be examined up to 100 TeV for contact interactions in the FCC-eh collider [57]. We indicated that FCC- μp colliders could push the limits of the compositeness scale in contact interactions higher than references [57], and [89]. Our findings show that FCC-based muon-proton colliders have a great potential regarding four-fermion contact interactions than LHC, ILC ,CLIC, FCC-eh, and future pp colliders. As a result, FCC-based μp colliders will be an exceptional alternative for researching four-fermion contact interactions.

ACKNOWLEDGMENTS

The authors are obliged to the Usak University Energy, Environment, and Sustainability Application and Research Center for support. Figures in this paper are created by using ROOT software [90].

- J. C. Pati and A. Salam, Lepton number as the fourth "color", Physical Review D 10, 275 (1974), Erratum ibid. 11, 703 (1975).
- [2] H. Terazawa, Y. Chikashige, and K. Akama, Unified model of the Nambu-Jona-Lasinio type for all elementary-particle forces, Phys. Rev. D 15, 480 (1977).
- [3] H. Harari, A schematic model of quarks and leptons, Physics Letters B 86, 83 (1979).
- [4] M. Shupe, A composite model of leptons and quarks, Physics Letters B 86, 87 (1979).
- [5] H. Terazawa, Subquark model of leptons and quarks, Physical Review D 22, 184 (1980).
- [6] H. Fritzsch and G. Mandelbaum, Weak interactions as manifestations of the substructure of leptons and quarks, Physics Letters B 102, 319 (1981).
- [7] H. Terazawa, M. Yasuè, K. Akama, and M. Hayashi, Observable effects of the possible sub-structure of leptons and quarks, Physics Letters B 112, 387 (1982).

- [8] E. J. Eichten, K. D. Lane, and M. E. Peskin, New tests for quark and lepton substructure, Physical Review Letters 50, 811 (1983).
- [9] L. Lyons, An introduction to the possible substructure of quarks and leptons, Progress in Particle and Nuclear Physics 10, 227 (1983).
- [10] H. Terazawa, A fundamental theory of composite particles and fields, Physics Letters B 133, 57 (1983).
- [11] I. A. D'Souza and C. S. Kalman, Preons: Models of leptons, quarks and gauge bosons as composite objects (1992).
- [12] A. Çelikel, M. Kantar, and S. Sultansoy, A search for sextet quarks and leptogluons at the lhc, Physics Letters B 443, 359 (1998).
- [13] M. E. De Souza, Weak decays of hadrons reveal compositeness of quarks, Scientia Plena 4 (2008).
- [14] H. Terazawa and M. Yasuè, Composite higgs boson in the unified subquark model of all fundamental particles

and forces, Journal of Modern Physics 05, 205 (2014).

- [15] H. Fritzsch, Composite Weak Bosons at the Large Hadronic Collider, Mod. Phys. Lett. A31, 1630019 (2016).
- [16] H. Terazawa and M. Yasue, Excited Gauge and Higgs Bosons in the Unified Composite Model, Nonlin. Phenom. Complex Syst. 19, 1 (2016), arXiv:1508.00172 [hep-ph].
- [17] U. Kaya, B. B. Oner, and S. Sultanoy, A Minimal Fermion-Scalar Preonic Model, Turk. J. Phys. 42, 235 (2018), arXiv:1707.08897 [hep-ph].
- [18] E. Eichten, I. Hinchliffe, K. Lane, and C. Quigg, Supercollider physics, Rev. Mod. Phys. 56, 579 (1984).
- [19] W. Buchmuller, B. Lampe, and N. Vlachos, Contact Interactions and the Callan-gross Relation, Phys. Lett. B 197, 379 (1987).
- [20] B. Schrempp, F. Schrempp, N. Wermes, and D. Zeppenfeld, Bounds on New Contact Interactions From Future e^+e^- Colliders, Nucl. Phys. B **296**, 1 (1988).
- [21] E. N. Argyres, O. Korakianitis, C. G. Papadopoulos, and S. D. P. Vlassopulos, Accompanied dileptons as a probe of an effective quark - lepton contact interaction at e⁺e⁻ colliders, Nucl. Phys. B **354**, 1 (1991).
- [22] T. G. Rizzo, Diphoton production at hadron colliders and new contact interactions, Phys. Rev. D 51, 1064 (1995), arXiv:hep-ph/9407298.
- [23] V. Barger, K. Cheung, K. Hagiwara, and D. Zeppenfeld, Global study of electron-quark contact interactions, Phys. Rev. D 57, 391 (1998).
- [24] K. Cheung, Muon-proton colliders: Leptoquarks and contact interactions, in *AIP Conference Proceedings*, Vol. 441 (American Institute of Physics, 1998) pp. 338–344.
- [25] A. Żarnecki, Global analysis of eeqq contact interactions and future prospects for high energy physics, The European Physical Journal C 11, 539 (1999).
- [26] T. Behnke, S. Bertolucci, R. D. Heuer, D. Miller, F. Richard, R. Settles, V. Telnov, and P. Zerwas, eds., *Contact interactions and polarized beams at a linear collider* (2001) arXiv:hep-ph/0101150.
- [27] P. A. Zyla *et al.* (Particle Data Group), Review of Particle Physics, Progress of Theoretical and Experimental Physics **2020** (2020).
- [28] S. Schael *et al.* (ALEPH Collaboration), Fermion pair production in e^+e^- collisions at 189-209 GeV and constraints on physics beyond the standard model, The European Physical Journal C **49**, 411 (2006).
- [29] J. Abdallah *et al.* (DELPHI Collaboration), Measurement and interpretation of fermion-pair production at LEP energies above the z resonance, The European Physical Journal C 45, 589 (2006).
- [30] J. Abdallah *et al.* (DELPHI Collaboration), A study of $b\bar{b}$ production in e^+e^- collisions at $\sqrt{s} = 130-207$ GeV, The European Physical Journal C **60**, 1 (2009).
- [31] M. Acciarri *et al.* (L3 Collaboration), Search for manifestations of new physics in fermion-pair production at LEP, Physics Letters B 489, 81 (2000).
- [32] G. Abbiendi etal.(OPAL Collaboration), Tests of the standard model and constraints on new physics from measurements of fermionpair production at 189-209 GeV at LEP, The European Physical Journal C 33, 173 (2004).
- [33] F. Aaron *et al.* (H1 Collaboration), Search for contact interactions in $e^{\pm}p$ collisions at HERA,

Physics Letters B 705, 52 (2011).

- [34] S. Chekanov *et al.* (ZEUS Collaboration), Search for contact interactions, large extra dimensions and finite quark radius in *ep* collisions at HERA, Physics Letters B **591**, 23 (2004).
- [35] F. Abe *et al.* (CDF Collaboration), Limits on Quark-Lepton Compositeness Scales from Dileptons Produced in 1.8 TeV $p\overline{p}$ Collisions, Phys. Rev. Lett. **79**, 2198 (1997).
- [36] T. Affolder *et al.* (CDF Collaboration), Search for Quark-Lepton Compositeness and a Heavy W' Boson Using the $e\nu$ Channel in $p\overline{p}$ Collisions at $\sqrt{s} = 1.8$ TeV, Phys. Rev. Lett. **87**, 231803 (2001).
- [37] A. Abulencia *et al.* (CDF Collaboration), Search for $Z' \rightarrow e^+e^-$ Using Dielectron Mass and Angular Distribution, Phys. Rev. Lett. **96**, 211801 (2006).
- [38] B. Abbott *et al.* (D0 Collaboration), Measurement of the High-Mass Drell-Yan Cross Section and Limits on Quark-Electron Compositeness Scales, Phys. Rev. Lett. **82**, 4769 (1999).
- [39] V. M. Abazov *et al.* (D0 Collaboration), Measurement of Dijet Angular Distributions at $\sqrt{s}=1.96$ TeV and Searches for Quark Compositeness and Extra Spatial Dimensions, Phys. Rev. Lett. **103**, 191803 (2009).
- [40] G. Aad *et al.* (ATLAS Collaboration), Search for quark contact interactions in dijet angular distributions in pp collisions at s=7 TeV measured with the ATLAS detector, Physics Letters B 694, 327 (2011).
- [41] G. Aad *et al.* (ATLAS Collaboration), A search for new physics in dijet mass and angular distributions inppcollisions at $\sqrt{s} = 7$ TeV measured with the ATLAS detector, New Journal of Physics **13**, 053044 (2011).
- [42] G. Aad *et al.* (ATLAS Collaboration), ATLAS search for new phenomena in dijet mass and angular distributions using *pp* collisions at $\sqrt{s} = 7$ TeV, Journal of High Energy Physics **2013**, 10.1007/jhep01(2013)029 (2013).
- [43] G. Aad *et al.* (ATLAS Collaboration), Search for contact interactions and large extra dimensions in the dilepton channel using proton–proton collisions at $\sqrt{s} = 8$ TeV with the ATLAS detector, The European Physical Journal C 74, 10.1140/epjc/s10052-014-3134-6 (2014).
- [44] G. Aad *et al.* (ATLAS Collaboration), Search for New Phenomena in Dijet Angular Distributions in Proton-Proton Collisions at $\sqrt{s} = 8$ TeV Measured with the ATLAS Detector, Phys. Rev. Lett. **114**, 221802 (2015).
- [45] G. Aad *et al.* (ATLAS Collaboration), Search for new phenomena in dijet mass and angular distributions from pp collisions at $\sqrt{s} = 13$ TeV with the ATLAS detector, Physics Letters B **754**, 302 (2016).
- [46] M. Aaboud *et al.* (ATLAS Collaboration), Search for new phenomena in dijet events using 37 fb⁻¹ of pp collision data collected at $\sqrt{s}=13$ TeV with the ATLAS detector, Phys. Rev. D **96**, 052004 (2017).
- [47] V. Khachatryan *et al.* (CMS Collaboration), Search for Quark Compositeness with the Dijet Centrality Ratio in *pp* Collisions at $\sqrt{s} = 7$ TeV, Phys. Rev. Lett. **105**, 262001 (2010).
- [48] V. Khachatryan *et al.* (CMS Collaboration), Measurement of Dijet Angular Distributions and Search for Quark Compositeness in *pp* Collisions at $\sqrt{s} = 7$ TeV, Phys. Rev. Lett. **106**, 201804 (2011).
- [49] S. Chatrchyan *et al.* (CMS Collaboration), Search for quark compositeness in dijet angular distributions from

pp collisions at $\sqrt{s} = 7$ TeV, Journal of High Energy Physics **2012**, 10.1007/jhep05(2012)055 (2012).

- [50] V. Khachatryan *et al.* (CMS Collaboration), Search for quark contact interactions and extra spatial dimensions using dijet angular distributions in proton–proton collisions at \sqrt{s} =8 TeV, Physics Letters B **746**, 79 (2015).
- [51] S. Chatrchyan *et al.* (CMS Collaboration), Search for contact interactions using the inclusive jet p_t spectrum in pp collisions at $\sqrt{s}=$ 7 TeV, Phys. Rev. D 87, 052017 (2013).
- [52] A. M. Sirunyan *et al.* (CMS Collaboration), Search for new physics with dijet angular distributions in protonproton collisions at √s = 13 TeV, Journal of High Energy Physics **2017**, 10.1007/jhep07(2017)013 (2017).
- [53] A. M. Sirunyan *et al.* (CMS Collaboration), Search for new physics in dijet angular distributions using proton-proton collisions at $\sqrt{s} = 13$ TeV and constraints on dark matter and other models, The European Physical Journal C 78, 10.1140/epjc/s10052-018-6242-x (2018).
- [54] M. Aaboud *et al.* (ATLAS Collaboration), Search for new high-mass phenomena in the dilepton final state using 36 fb⁻¹ of proton-proton collision data at $\sqrt{s} = 13$ TeV with the ATLAS detector, Journal of High Energy Physics **2017**, 10.1007/jhep10(2017)182 (2017).
- [55] A. Abada *et al.* (FCC Collaboration), FCC Physics Opportunities: Future Circular Collider Conceptual Design Report Volume 1, European Physical Journal C 79, 474 (2019).
- [56] A. Abada *et al.* (FCC Collaboration), FCC-ee: The Lepton Collider: Future Circular Collider Conceptual Design Report Volume 2, European Physical Journal: Special Topics **228**, 261 (2019).
- [57] A. Abada *et al.* (FCC Collaboration), FCC-hh: The Hadron Collider: Future Circular Collider Conceptual Design Report Volume 3, European Physical Journal: Special Topics **228**, 755 (2019).
- [58] A. Abada *et al.* (FCC Collaboration), HE-LHC: The High-Energy Large Hadron Collider: Future Circular Collider Conceptual Design Report Volume 4, European Physical Journal: Special Topics **228**, 1109 (2019).
- [59] D. Neuffer, Principles and Applications of Muon Cooling, in 3rd LAMPF II Workshop, Vol. 14 (Particle Accelerators, Los Alamos, NM, United States (C83-07-18.2), 1983) pp. 75–90.
- [60] M. Antonelli, M. Boscolo, R. Di Nardo, and P. Raimondi, Novel proposal for a low emittance muon beam using positron beam on target, Nuclear Instruments and Methods in Physics Research Section A: Accelerators, Spectrometers, Detectors and Associated Equipment 807, 101 (2016).
- [61] F. Zimmermann, LHC/FCC-based muon colliders, Journal of Physics: Conference Series 1067, 022017 (2018).
- [62] D. Neuffer and V. Shiltsev, On the feasibility of a pulsed 14 tev c.m.e. muon collider in the lhc tunnel, Journal of Instrumentation 13 (10), T10003.
- [63] M. Boscolo, J.-P. Delahaye, and M. Palmer, The future prospects of muon colliders and neutrino factories, Reviews of Accelerator Science and Technology 10, 189 (2019).
- [64] J. P. Delahaye, M. Diemoz, K. Long, B. Mansoulié, N. Pastrone, L. Rivkin, D. Schulte, A. Skrinsky, and A. Wulzer, Muon colliders, arXiv preprint arXiv:1901.06150 (2019).

- [65] N. Bartosik et al., Muon collider: the Low EMittance Muon Accelerator (LEMMA) approach, in Proceedings of XXIX International Symposium on Lepton Photon Interactions at High Energies - PoS(LeptonPhoton2019) (Sissa Medialab, Toronto, Canada, 2019) p. 047.
- [66] MICE Collaboration, Demonstration of cooling by the muon ionization cooling experiment, Nature 578, 53 (2020).
- [67] R. D. Ryne, Muon colliders come a step closer, Nature 578, 44 (2020).
- [68] N. Amapane *et al.*, LEMMA approach for the production of low-emittance muon beams, Il Nuovo Cimento C 42, 1 (2020).
- [69] K. R. Long, D. Lucchesi, M. A. Palmer, N. Pastrone, D. Schulte, and V. Shiltsev, Muon colliders to expand frontiers of particle physics, Nature Physics 17, 289 (2021).
- [70] K. Cheung and Z. S. Wang, Physics potential of a muonproton collider, Phys. Rev. D 103, 116009 (2021).
- [71] Y. C. Acar, U. Kaya, and B. B. Oner, Resonant production of color octet muons at Future Circular Collider-based muon-proton colliders, Chinese Physics C 42, 083108 (2018).
- [72] Y. Acar, A. Akay, S. Beser, A. Canbay, H. Karadeniz, U. Kaya, B. Oner, and S. Sultansoy, Future circular collider based lepton-hadron and photon-hadron colliders: Luminosity and physics, Nuclear Instruments and Methods in Physics Research Section A: Accelerators, Spectrometers, Detectors and Associated Equipment 871, 47 (2017).
- [73] A. Caliskan, S. O. Kara, and A. Ozansoy, Excited muon searches at the FCC-based muon-hadron colliders, Advances in High Energy Physics 2017, 1 (2017).
- [74] M. Takeuchi, Y. Uesaka, and M. Yamanaka, Higgs mediated CLFV processes $\mu N(eN) \rightarrow \tau X$ via gluon operators, Physics Letters B **772**, 279 (2017).
- [75] Y. C. Acar, U. Kaya, and B. B. Oner, Resonant production of color octet muons at Future Circular Collider-based muon-proton colliders, Chinese Physics C 42, 083108 (2018).
- [76] E. Alici and M. Köksal, Probing the anomalous tq γ couplings through single top production at the future lepton-hadron colliders, Modern Physics Letters A **34**, 1950298 (2019).
- [77] A. Ozansoy, Investigating doubly charged leptons at future energy frontier muon-proton colliders, Communications Faculty of Sciences University of Ankara Series A2-A3: Physical Sciences and Engineering 61, 111 (2019).
- [78] S. Spor, A. A. Billur, and M. Köksal, Model independent study for the anomalous $W^+W^-\gamma$ couplings at the future lepton-hadron colliders, The European Physical Journal Plus **135**, 10.1140/epjp/s13360-020-00633-z (2020).
- [79] A. Belyaev, N. D. Christensen, and A. Pukhov, CalcHEP 3.4 for collider physics within and beyond the Standard Model, Comput. Phys. Commun. 184, 1729 (2013), arXiv:1207.6082 [hep-ph].
- [80] A. V. Semenov, LanHEP: A Package for automatic generation of Feynman rules in field theory. Version 2.0, arXiv:hep-ph/0208011 [hep-ph] (2002).
- [81] A. Semenov, LanHEP A package for automatic generation of Feynman rules from the Lagrangian. Version 3.2, Comput. Phys. Commun. 201, 167 (2016), arXiv:1412.5016 [physics.comp-ph].

- [82] N. Bartosik et al., Detector and Physics Performance at a Muon Collider, JINST 15 (05), P05001, arXiv:2001.04431 [hep-ex].
- [83] M. Lu, A. M. Levin, C. Li, A. Agapitos, Q. Li, F. Meng, S. Qian, J. Xiao, and T. Yang, The physics case for an electron-muon collider, Adv. High Energy Phys. **2021**, 6693618 (2021), arXiv:2010.15144 [hep-ph].
- [84] F. Collamati, C. Curatolo, D. Lucchesi, A. Mereghetti, N. Mokhov, M. Palmer, and P. Sala, Advanced assessment of beam-induced background at a muon collider, JINST 16 (11), P11009, arXiv:2105.09116 [physics.acc-ph].
- [85] P. Agostini et al. (LHeC Collaboration), The large hadron-electron collider at the HL-LHC, Journal of Physics G: Nuclear and Particle Physics 48, 110501 (202tht 389, 81 (1997), New Computing Techniques in
- [86] H.-L. Lai *et al.*, New parton distributions for collider physics, Physical Review D 82, 10.1103/PhysRevD.82.074024 (2010).
- [87] H. Abramowicz, R. Ingbir, S. Kananov, A. Levy, and I. Sadeh, A Luminosity Calorimeter for CLIC, Tech.

Rep. (EUDET-Memo-2009-6, 2009).

- [88] M. Cepeda *et al.*, Report from Working Group 2: Higgs Physics at the HL-LHC and HE-LHC, CERN Yellow Rep. Monogr. 7, 221 (2019), arXiv:1902.00134 [hep-ph].
- [89] L. Apanasevich, S. Upadhyay, N. Varelas, D. Whiteson, and F. Yu, Sensitivity of Potential Future pp Colliders to Quark Compositeness, in *Community Summer Study 2013: Snowmass on the Mississippi* (2013) arXiv:1307.7149 [hep-ex].
- [90] R. Brun and F. Rademakers, ROOT An object oriented data analysis framework, Nuclear Instruments and Methods in Physics Research Section A: Accelerators, Spectrometers, Detectors and Associated Equip-
- 01 (2024b): 389, 81 (1997), New Computing Techniques in Physics Research V.