Scaling of factorial moments in cumulative variables

Subhasis Samanta,^{1,*} Tobiasz Czopowicz,^{1,2,†} and Marek Gazdzicki^{1,3,‡}

¹Jan Kochanowski University, Kielce, Poland ²Warsaw University of Technology, Poland ³Geothe-University Frankfurt am Main, Germany

Abstract

A search for power-law fluctuations within the framework of the intermittency method is ongoing to locate the critical point of the strongly interacting matter. In particular, experimental data on proton and pion production in heavy-ion collisions are analyzed in transverse-momentum, p_T , space.

In this regard, we have studied the dependence of the second scaled factorial moment F_2 of particle multiplicity distribution on the number of subdivisions of transverse momentum-interval used in the analysis. The study is performed using a simple model with a power-law two-particle correlation function in p_T . We observe that F_2 values depend on the size and position of the p_T interval. However, when we convert the non-uniform transverse-momentum distribution to uniform one using cumulative transformation, F_2 calculated in subdivisions of the cumulative p_T becomes independent of the cumulative- p_T interval. The scaling behaviour of F_2 for the cumulative variable is observed. Moreover, F_2 follows a power law with the number of subdivisions of the cumulative- p_T interval with the intermittency index close to the correlation function's exponent.

 $^{\dagger} Electronic address: tobiasz.czopowicz@cern.ch$

^{*}Electronic address: subhasis.samant@gmail.com

[‡]Electronic address: marek.gazdzicki@cern.ch

I. INTRODUCTION

One of the central issues in high-energy heavy-ion physics is to locate the critical point (CP) in the phase diagram of the strongly interacting matter. Theoretical studies suggest that there should be a smooth crossover transition between the hadronic phase and quark-gluon plasma (QGP) at high temperature T and zero baryon chemical potential μ_B [1]. A first-order phase transition is expected at small T and large μ_B [2]. The CP is when the first-order phase transition line ends and has properties of second-order phase transition. Experiments at the CERN SPS and BNL RHIC are ongoing to search for the CP [3–5]. In future, there will be similar programmes in the Nuclotron-based Ion Collider Facility (NICA) at JINR, Dubna and the Compressed Baryonic Matter (CBM) experiment at the Facility for Antiproton and Ion Research (FAIR) at GSI, Darmstadt [6]. To find the CP, a search for power-law fluctuations within the framework of an intermittency method was proposed [7–10]. Experimental data on proton and pion multiplicity fluctuations are analyzed in transverse momentum, p_T , space [11–13].

In this paper, we will show that when using the so-called cumulative transverse momentum for intermittency studies, the CP signal is independent of the size and location of the p_T interval used in the analysis. The paper is organized as follows. In Sec. ,I A we will briefly discuss the intermittency method. In Sec. ,II we present the results and finally, in Sec. ,III we summarize and conclude the paper.

A. Intermittency and scaling behaviour near CP

In the intermittency method, observable of interest is the scaled factorial moment of particle multiplicity distribution. Its dependence on the number of subdivisions of momentum space is studied. The q-th order scaled factorial moment is defined as follows:

$$F_q(M) = \frac{\langle \frac{1}{M^D} \sum_{i=1}^{M^D} n_i(n_i - 1) \dots (n_i - q + 1) \rangle}{\langle \frac{1}{M^D} \sum_{i=1}^{M^D} n_i \rangle^q},$$
(1)

where D is the dimension of the momentum space, M^D is the number of equally sized subdivisions of the D-dimensional space, n_i is the number of particles in *i*-th subdivision. Here

 $\langle ... \rangle$ denotes the average is over the events. At the critical point, the scaled factorial moment is expected to show a power-law dependence

$$F_q(M) = (M^D)^{\phi_q} \tag{2}$$

when M^D is sufficiently large. The corresponding intermittency indices ϕ_q are expected to follow the relation

$$\phi_q = \frac{(q-1)}{D} d_q,\tag{3}$$

where d_q is the anomalous fractal dimension [14].

The present work aims to study the dependence of the intermittency CP signal on the momentum interval selected for the analysis. For this purpose, a simple model is developed with a power-law two-particle correlation function. For the simplicity we will consider a one dimensional momentum space (D = 1) and, thus, a two-particle distribution function of the form:

$$\rho(X_1, X_2) = \frac{\rho(X_1)\rho(X_2)}{|X_1 - X_2|^{\phi_2} + \epsilon} , \qquad (4)$$

where $\rho(X)$ is a single particle distribution in X. Furthermore we assume that X stands for dimensionless transverse momentum $X \equiv p_T/(1 \text{ GeV}/c)$ and it is distributed as

$$\rho(X) = CXe^{-6X},\tag{5}$$

where C is a normalization constant. The ϕ_2 in Eq. 4 is the correlation function exponent. Throughout the analysis, we have taken $\phi_2 = 0.8$ as suggested by a CP model for protons [15]. At the denominator of Eq. 4 a small number ϵ (= 10⁻⁶) is added to avoid singularity for $X_1 = X_2$.

In the left panel of Fig. ,1 we show a distribution of X, which follows Eq. 5. Here, we have used 180 thousand events with one correlated pair per event. Particles are generated within the X range 0-1. Two particle distribution function following Eq. 4 is shown in the right panel of Fig. 1. Due to the strong correlation, most particles are produced near the line $X_1 = X_2$.

The second scaled factorial moment can be expressed by a mean number of particle pairs as

$$F_2(M) = \frac{2M}{\langle N \rangle^2} \langle N_{pp}(M) \rangle, \tag{6}$$

where N and N_{pp} are respectively multiplicity and the total number of particle pairs in all M subdivisions for a given event.

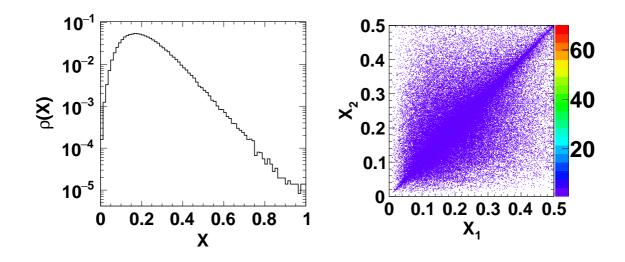


Figure 1: Distribution of X given by Eq. 5 (*left*) and two particle distribution in $X_1 - X_2$ plane generated according to Eq. 4 (*right*).

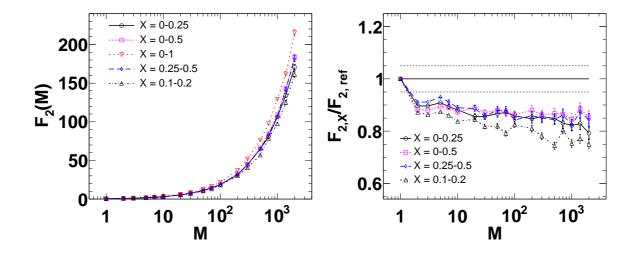


Figure 2: Left: Dependence of $F_2(M)$ on M for different intervals of transverse momentum X. Here $F_2(M)$ is calculated in subdivisions of X. Right: Ratio of $F_2(M)$ calculated for a given interval of X to a reference $F_2(M)$ calculated for the X interval (0, 1).

II. RESULTS

In the left panel of Fig. ,2 we have shown F_2 as M for different X intervals. Here F_2 is calculated in subdivisions of a given interval of X. Data is generated independently for each Xinterval. The first three data sets lower limit of X is kept fixed at zero while the upper limits are 0.25, 0.5 and 1, respectively. For other two data sets X intervals are (0.25, 0.5) and (0.1, 0.5)(0.2). F_2 at each M is calculated from 10000 independent events, where each event consists of one correlated pair. F_2 is calculated at 18 different M. For each X interval, we have used 180 thousand independent events. Statistical uncertainty of F_2 is calculated using the standard error propagation technique. At M = 1, F_2 is 0.5 for each set since the number of pairs is one in each event. Further, F_2 increases with the increase of M. For M > 1, values of F_2 's are different for different X intervals. To quantify these differences, we have also calculated the ratio of F_2 at a particular X interval to a reference F_2 obtained in the interval (0, 1). Note that different event sets are used to calculated the numerator and the denominator of this ratio to avoid correlation between results. Ratios are shown in the right panel of Fig. 2. Other than a line at 1, two more lines at 1.05 and 0.95 are drawn to indicate ± 5 % deviation from the reference $F_2(M)$. We observe that for all X intervals, the deviation is greater than 5% for M > 1. Note that the distribution of X considered in this work is highly non-uniform, shown in Fig. 1 (left).

Next we have analysed dependence of F_2 on M for subdivisions in cumulative X [16] defined as:

$$Q_X = \frac{\int_a^X \rho(X) dX}{\int_a^b \rho(X) dX} , \qquad (7)$$

where a and b are respectively the lower and upper limits of interval in X.

According to Eq. 7, Q_X varies between zero to one and its distribution is uniform. The dependence of Q_X on X is shown in Fig. 3 (*left*). As cross-check of the transformation Fig. 3 (*right*) shows the uniform distribution of Q_X .

We have calculated F_2 for subdivisions in Q_X , and the two-particle distribution is as previously given in X_1 and X_2 . The left panel of Fig. 4 shows the dependency of F_2 on M for different X intervals. We observe that F_2 's are almost the same for all tested X intervals. The

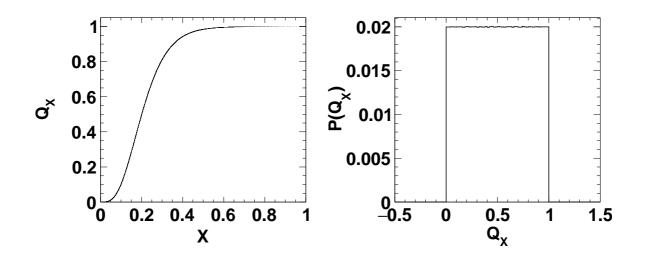


Figure 3: Left: Dependence of Q_X on X. Right: Uniform distribution of Q_X .

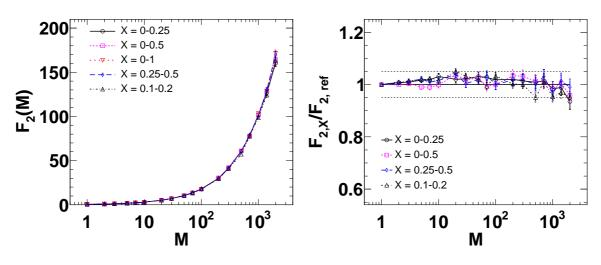


Figure 4: Same as in Fig. 2 but for subdivisions of cumulative transverse momentum Q_X .

ratio of F_2 in a particular X interval to a reference F_2 are shown in Fig. 4 (*right*). We observe that the ratios for different X intervals are consistent with each other and with the reference line within statistical uncertainties. Thus $F_2(M)$ calculated in the cumulative variable is independent of interval in X selected for the analysis - the scaling of $F_2(M)$ in M is observed. One may expect a scaling violation at larger M due to a non-zero value of the parameter ϵ in Eq. 4 needed to avoid singularity at $X_1 = X_2$.

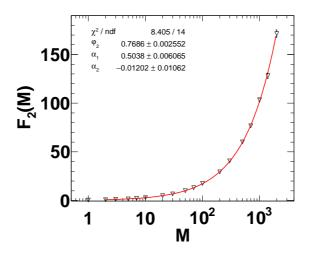


Figure 5: Dependence of $F_2(M)$ on M for subdivisions in cumulative variable for the X interval (0, 1) fitted by the power-law function, Eq. 8.

A. Extraction of two-particle distribution function exponent

Finally we have fitted the F_2 dependence on M for the X interval (0, 1) with a power-law function:

$$f(M) = \alpha_1 M^{\varphi_2} + \alpha_2 \tag{8}$$

where α_1, α_2 and φ_2 are parameters. For the fitting purpose we use 17 points within the M range 2-2000. The fitted data and function are shown in Fig. 5. The χ^2/ndf of the fitting is ≈ 0.6 . The extracted power $\varphi_2 \approx 0.77$ (intermittency index) is close to the exponent 0.8, used to generate correlated pairs.

III. SUMMARY AND CONCLUSION

This work is motivated by experimental searches for the critical point of the strongly interacting matter in heavy-ion collisions. We have introduced a model with a power-law twoparticle distribution function in dimensionless transverse momentum X. We have studied the behaviour of the second scaled factorial moment F_2 as a function of the number of subdivisions M of X. The non-uniform distribution of $X F_2(M)$ depends on the interval in X selected for the analysis. However, once we convert the non-uniform distribution to a uniform distribution using cumulative variable Q_X and calculated F_2 in subdivisions of Q_X , The scaling behaviour of $F_2(M)$ in M is observed. Further, we have fitted dependence of $F_2(M)$ on M with the power-law function $\alpha_1 M^{\varphi_2} + \alpha_2$ and observed that the resulting intermittency index φ_2 is close to the exponent ϕ_2 of the two-particle distribution function.

In a real experiment, F_2 will be affected by many biasing effects like detector efficiency, resolution etc. In Ref. [17], we have shown that F_2 is significantly modified by the effect of detector resolution. Usually, the particle detection efficiency is less than 100%, and it may depend on transverse momentum [4, 18]. In future, we plan to study the effect of detector efficiency on F_2 .

Acknowledgments

This work was supported by the Polish National Agency for Academic Exchange through Ulam Scholarship with Agreement No: PPN/ULM/2019/1/00093/U/00001, the Polish National Science Centre grant 2018/30/A/ST2/00226 and the German Research Foundation grant GA1480/8-1.

- Y. Aoki, G. Endrodi, Z. Fodor, S. Katz, and K. Szabo, "The Order of the quantum chromodynamics transition predicted by the standard model of particle physics," *Nature*, vol. 443, pp. 675–678, 2006.
- M. Asakawa and K. Yazaki, "Chiral Restoration at Finite Density and Temperature," Nucl. Phys. A, vol. 504, pp. 668–684, 1989.
- [3] N. Davis, N. Antoniou, and F. Diakonos, "Recent Results from Proton Intermittency Analysis in Nucleus–Nucleus Collisions from NA61 at CERN SPS," Acta Phys. Polon. B, vol. 50, pp. 1029– 1040, 2019.
- [4] J. Adam et al., "Nonmonotonic Energy Dependence of Net-Proton Number Fluctuations," Phys. Rev. Lett., vol. 126, no. 9, p. 092301, 2021.

- [5] X. Luo and N. Xu, "Search for the QCD Critical Point with Fluctuations of Conserved Quantities in Relativistic Heavy-Ion Collisions at RHIC : An Overview," *Nucl. Sci. Tech.*, vol. 28, no. 8, p. 112, 2017.
- [6] T. Ablyazimov et al., "Challenges in QCD matter physics The scientific programme of the Compressed Baryonic Matter experiment at FAIR," Eur. Phys. J. A, vol. 53, no. 3, p. 60, 2017.
- [7] A. Bialas and R. B. Peschanski, "Moments of Rapidity Distributions as a Measure of Short Range Fluctuations in High-Energy Collisions," *Nucl. Phys. B*, vol. 273, pp. 703–718, 1986.
- [8] A. Bialas and R. B. Peschanski, "Intermittency in Multiparticle Production at High-Energy," Nucl. Phys. B, vol. 308, pp. 857–867, 1988.
- [9] H. Satz, "Intermittency and Critical Behavior," Nucl. Phys. B, vol. 326, pp. 613–618, 1989.
- [10] S. Gupta, P. La Cock, and H. Satz, "The Search for intermittency in the finite size Ising model," *Nucl. Phys. B*, vol. 362, pp. 583–598, 1991.
- T. Anticic *et al.*, "Critical fluctuations of the proton density in A+A collisions at 158A GeV," *Eur. Phys. J. C*, vol. 75, no. 12, p. 587, 2015.
- [12] T. Anticic et al., "Search for the QCD critical point in nuclear collisions at the CERN SPS," Phys. Rev. C, vol. 81, p. 064907, 2010.
- [13] N. Davis, "Searching for the Critical Point of Strongly Interacting Matter in Nucleus–Nucleus Collisions at CERN SPS," Acta Phys. Polon. Supp., vol. 13, no. 4, pp. 637–643, 2020.
- [14] E. De Wolf, I. Dremin, and W. Kittel, "Scaling laws for density correlations and fluctuations in multiparticle dynamics," *Phys. Rept.*, vol. 270, pp. 1–141, 1996.
- [15] N. G. Antoniou, F. K. Diakonos, A. S. Kapoyannis, and K. S. Kousouris, "Critical opalescence in baryonic QCD matter," *Phys. Rev. Lett.*, vol. 97, p. 032002, 2006.
- [16] A. Bialas and M. Gazdzicki, "A New variable to study intermittency," *Phys. Lett. B*, vol. 252, pp. 483–486, 1990.
- [17] S. Samanta, T. Czopowicz, and M. Gazdzicki, "Impact of momentum resolution on factorial moments due to power-law correlations between particles," 5 2021.
- [18] N. Abgrall *et al.*, "NA61/SHINE facility at the CERN SPS: beams and detector system," JINST, vol. 9, p. P06005, 2014.