# Revisiting freeze-in dark matter from renormalizable operators

#### Simone Biondini

Department of Physics, University of Basel, Klingelbergstr. 82, CH-4056 Basel, Switzerland

### **Abstract**

In this conference paper we summarize the findings of a recent study [1], where the impact of the ultrarelativistic regime on the production of a feebly interacting dark matter particle is considered. As its population accumulates over the thermal history, we inspected thoroughly the temperature window  $T\gg M$ , which has been previously neglected in the context of dark matter models with renormalizable operators. At high temperatures, and for the model considered in our work, the production rate of the feebly interacting particle is driven by multiple soft scatterings, as well as  $2\to 2$  processes, that can give a large contribution to the dark matter energy density.

Keywords: Dark Matter, Thermal Field Theory, Freeze-in

## INTRODUCTION

It is well possible, despite not the only viable option, that dark matter (DM) comes in the form of a particle, either elementary or composite. This possibility opens up a deep and intriguing connection between particle physics and cosmology. Many theories beyond the Standard Model feature viable candidates for dark matter (see e.g. [2]). However, for any model one may want to consider, it has to reproduce a rather accurate measurement: the present-day energy density for DM,  $(\Omega_{DM}h^2)_{obs.}=0.1200\pm$ 0.0012 [3], where h is the reduced Hubble constant. The connection between the model Lagrangian in terms of fields and parameters (namely masses and couplings), and the energy density is obtained by means of a production mechanism in the early universe. In the case of the well and widely studied freeze-out mechanism, DM particles share sizeable interactions with the thermal bath, and this typically implies many viable detection strategies. A key assumption of the freeze out mechanism is the thermal equilibrium (chemical and kinetic) between DM and the plasma constituents. Weakly Interacting Massive Particles (WIMPs) belong to this class of DM candidates and the experimental searches have been cornering the parameter space of many models, which are now put under tension [4]. Perhaps this very fact has triggered a renewed interest for another class of DM candidates: feebly interacting massive partcles (FIMPs). At variance with WIMPs, their interactions with the surrounding plasma is so weak that FIMPs never reached thermal equilibrium. The population of a FIMP, if starting with a vanishing one after reheating, is entirely generated during the thermal history by  $2 \to 1$ ,  $1 \to 2$  and  $2 \to 2$  processes, where the FIMP appears *only* in the final state. The production mechanism for feebly interacting particles in the early universe is called freeze-in [5, 6] (see[7, 8] for reviews on the topic and possible detection strategies).

Let us stress that the relevant temperature range for freeze-in is complementary with respect to that for freeze-out. This very fact holds for models with renormalizable interactions, where the dark matter production is dominated by  $T \sim M$  [5, 6] (also dubbed as *infra-red* freeze-in), as well as when non-renormalizable interactions are involved. In the latter case, usually referred to as *ultra-violet* freeze-in [6, 9, 10, 11], the production mechanism is sensitive to much higher temperatures, such as the reheating temperature which is set by reheating/end of inflation dynamics.

In this conference paper, we shall briefly review the findings of a recent study [1], where it is shown how the high-temperature contribution to the FIMP production can be very important (namely  $T\gg M$ ), even in the case one deals solely with renormalizable operators. The physical situation is very similar to the production/equilibration rate of Majorana neutrinos in type-I seesaw leptogenesis [12, 13, 14, 15], and we build up on the developments carried out in that research field. In particular we shall highlight the contribution to the dark matter production rate from multiple soft scatterings, that enhance the  $1\to 2$  decay process and make effective  $1\leftrightarrow 2$  processes possible, oftentimes called the Landau–Pomeranchuk–Migdal (LPM) [16, 17, 18]. We shall consider as well the contribution to  $2\to 2$  processes in the ultra-relativistic regime, namely when the thermal scale  $\pi T$  is larger than any other mass scale in the model (in-vacuum and thermal masses). Thermal masses, which are of order gT, play a role in both sets of processes, where g here labels the parametrically more important couplings of the equilibrated degrees of freedom.

In order to illustrate these various effects, we consider a concrete model with a Majorana dark matter fermion accompanied by a heavier scalar particle, the latter sharing interactions with the Standard Model sector. More precisely, we consider a simplified model often discussed in the literature [6, 19, 20, 21, 22], and it belongs to freeze-in models with interesting signatures at colliders. More precisely, the dark matter interacts with a SM quark via a colored scalar mediator<sup>1</sup>, and the Lagrangian density reads [26]

<sup>&</sup>lt;sup>1</sup>Other realizations are of course possible, where the dark matter particle is a real scalar or a vector boson [23, 24, 25, 26, 27].

$$\mathcal{L} = \mathcal{L}_{SM} + \frac{1}{2} \bar{\chi} (i\partial - M) \chi + (D_{\mu} \eta)^{\dagger} D^{\mu} \eta - M_{\eta}^{2} \eta^{\dagger} \eta - \lambda_{2} (\eta^{\dagger} \eta)^{2}$$

$$- \lambda_{3} \eta^{\dagger} \eta \phi^{\dagger} \phi - y \eta^{\dagger} \bar{\chi} a_{R} q - y^{*} \bar{q} a_{L} \chi \eta ,$$

$$(1)$$

where  $\phi$  is the SM Higgs doublet,  $M_{\eta}$  the mass of the mediator and M the mass of the DM particle, with  $M_{\eta} > M$  so to ensure the fermion being the lightest, and stable, state of the dark sector. The mass splitting between the coloured scalar and the DM fermion is  $\Delta M = M_{\eta} - M > 0$ . The Yukawa coupling between  $\eta$  and  $\chi$  is denoted by y, whereas  $\lambda_2$  and  $\lambda_3$  are the self-coupling of the coloured scalar and its portal coupling to the Higgs respectively. The coupling  $\lambda_1$  is left for the SM Higgs self interaction and  $a_R$  ( $a_L$ ) is the right-handed (left-handed) projector. In this work, we set  $\lambda_2 = 0$  in order to reduce the number of free parameters of the simplified model. The heavier mediator is typically responsible for additional dark matter production at much later stages in the thermal history via the super-WIMP mechanism [28, 29]. Here, the relic abundance of the mediator, as determined by pair annihilations and thermal freeze-out, is key to the extraction of the dark matter energy density. Due to QCD interactions experience by the coloured scalar, we shall include bound-state effects on the late-time annihilations of the colored mediator.

The plan of the paper is as follows. In section 1 we introduce the particle production rate from a finite-temperature field theoretical point of view, and make contact with the standard Boltzmann equation. We will consider the Born rate with vanishing and non-vanishing thermal masses as a reference single out the high-temperature effects. These are briefly reviewed in section 2: effective  $1 + n \rightarrow 2 + n$  processes as well as  $2 \rightarrow 2$  processes in the ultra relativistic regime. In section 3 we show their impact on the relic energy density of dark matter, after we map out the parameters region where the freeze-in produced component is largely dominant with respect to the Super-WIMP contribution. This assessment is rather important and bound-state effects for the annihilating colored scalars are taken into account. Finally, we offer some concluding remarks in section 4.

## 1. PARTICLE PRODUCTION RATE AND BOLTZMANN EQUATION

The key ingredient in our analysis is the particle production rate, here for the DM particle  $\chi$ . We consider a quite general approach that allows to obtain the production rate of a weakly coupled particle with an equilibrated bath. The latter has internal couplings denoted with g. One can prove that, at leading order in g and at g orders in g, the rate of change of the single-particle phase space distribution g orders in g reads [30]

$$\left(\frac{\partial}{\partial t} - Hk_i \frac{\partial}{\partial k_i}\right) f_{\chi}(t, \mathbf{k}) = \Gamma(k) [n_{\mathrm{F}}(k^0) - f_{\chi}(t, \mathbf{k})],\tag{2}$$

where  $k^0 = \sqrt{k^2 + M^2}$ , K is the fermion four-momentum in Minkowski metric and  $n_F$  is the Fermi–Dirac distribution. The production rate  $\Gamma(k)$  can be expressed in terms of a two-point correlation function at finite temperature, in our case the self-energy of the Majorana fermion

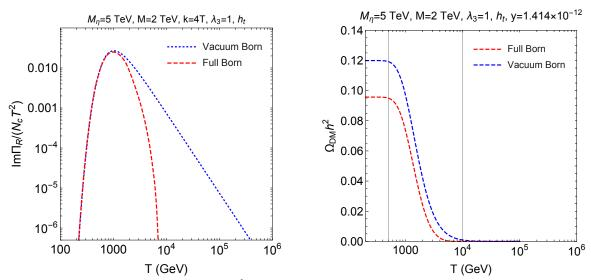
$$\Gamma(k) = \frac{|y|^2}{k^0} \text{Im} \Pi_R \,. \tag{3}$$

The retarded self-energy comprises equilibrated degrees of freedom (that enjoy a fast dynamics). At leading order in this model, one finds a colored scalar and a SM quark in the one-loop self-energy. As typical of freeze-in production, which features an abundance of the DM much smaller than the corresponding equilibrium one, one has  $f_\chi(t,k) \ll n_{\rm F}(k^0)$ . Therefore, we can neglect  $f_\chi$  on the right-hand side of the rate equation (2). The approach outlined here reproduces a standard Boltzmann equation when applying perturbation theory and working at leading order in the thermal bath coupling g. Upon defining the number density of dark matter particles as  $n_{\rm DM} = 2 \int_k f_\chi(t,k)$ , with the factor of 2 accounting for the two helicity states, we rewrite eq. (2) as follows

$$\dot{n}_{\rm DM} + 3Hn_{\rm DM} = 2|y|^2 \int_k \frac{n_{\rm F}(k^0)}{k^0} {\rm Im}\Pi_R$$
 (4)

$$= 2|y|^2 N_c (M_\eta^2 - M^2) \int_{p_\eta, p_q, k} \frac{(2\pi)^4 \delta^4 (\mathcal{P}_\eta - \mathcal{P}_q - \mathcal{K})}{8E_\eta E_q k^0} n_{\mathcal{B}}(E_\eta) \left[ 1 - n_{\mathcal{F}}(E_q) \right] , \tag{5}$$

where the production rate has been worked out at leading order and simplified according to the sole process that is kinematically allowed in this case: a decay process  $\eta \to \chi q$ . As one may see on the right-hand side of eq. (5), the distribution function of the equilibrated species  $(\eta,q)$  appear as in a gain term of a Boltzmann equation. The produced dark matter fermion appears with a unity factor, that conforms with the expectation since  $1+f_\chi\simeq 1$ , due to its negligible abundance. It is worth noticing that the approach discussed here has the full advantage of a field-theoretical formulation. Then, it offers the possibility to systematically include higher order corrections and thermal effects.



**FIGURE 1:** Left panel: the Born rate, divided by  $N_c T^2$ , computed with in-vacuum masses only (blue-dotted) and with thermal masses included (red-dashed line). Right panel: the dark matter energy density from the Boltzmann equation (5) with the Born rate with and without thermal masses. The parameters are fixed to reproduce  $(\Omega_{DM}h^2)_{obs.}$  for the in-vacuum Born case.

#### Born rate with vanishing and finite thermal masses

In order to set a reference for the high-temperature effects on the production rate and the dark-matter energy density, let us consider the Born rate, namely the leading order contribution to the dark fermion self-energy. The Born rate, with in-vacuum masses, reads

$$\operatorname{Im}\Pi_{R}\Big|_{\text{in-vacuum}} = \frac{N_{c}T(M_{\eta}^{2} - M^{2})}{16\pi k} \left[ \ln\left(\frac{\sinh(\beta(k^{0} + p_{\text{max}})/2)}{\sinh(\beta(k^{0} + p_{\text{min}})/2)}\right) - \ln\left(\frac{\cosh(\beta p_{\text{max}}/2)}{\cosh(\beta p_{\text{min}}/2)}\right) \right], \tag{6}$$

with

$$p_{\min} = \frac{M_{\eta}^2 - M^2}{2(k^0 + k)}, \quad p_{\max} = \frac{M_{\eta}^2 - M^2}{2(k^0 - k)}.$$
 (7)

and it just amounts at simplifying further the expression that appears in eq. (5).

Next, the first non-trivial thermal effects we consider are thermal masses. In a high-temperature environment, the modification to the dispersion relation has to be taken into account and repeated interactions with the plasma constituents generate the so-called asymptotic masses. We write the asymptotic thermal masses for the colored scalar and the SM quark, they read

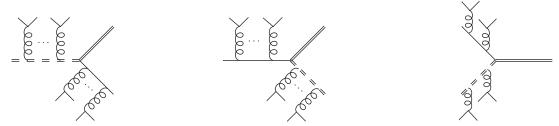
$$m_{\eta}^{2} = \left(\frac{g_{3}^{2}C_{F} + Y_{q}^{2}g_{1}^{2}}{4} + \frac{\lambda_{3}}{6}\right)T^{2}, \quad m_{q}^{2} = \frac{T^{2}}{4}(g_{3}^{2}C_{F} + Y_{q}^{2}g_{1}^{2} + |h_{q}|^{2}), \tag{8}$$

where we note that the gauge contribution is the same for both the scalar and fermion;  $C_F = (N_c^2 - 1)/(2N_c)$  is the quadratic Casimir of the fundamental representation. The thermal mass for the DM is negligible since it is proportional to  $|y|^2 \ll g_3^2, g_1^2, \lambda_3, |h_t|^2$ . It is important to stress that, for temperature larger than the SM electroweak symmetry breaking, the only source for the quark mass is indeed the thermal contribution. This will play a role in the estimation of the production rate, since the finite quark mass shrinks the available phase space in the decay process  $\eta \to \chi q$ , depending on the choice of the parameters and the temperature. Moreover, another crucial difference with the in-vacuum case is that another channel for the dark matter production can be realized, namely  $q \to \eta \chi$ , again because of the thermal masses. A more comprehensive discussion of the handling of the scalar and quark thermal masses for different temperature regimes can be found in ref. [1]. Here we only give the expression for the Born rate with finite thermal masses for the process  $\eta \to \chi + q$  (with "full" we mean thermal masses included)

$$\operatorname{Im}\Pi_{R}\Big|_{f_{\text{total}}} = \frac{N_{c}}{16\pi k} \int_{p_{\text{min}}}^{p_{\text{max}}} dp \left[\mathcal{M}_{\eta}^{2} - M^{2} - m_{q}^{2} - 2k^{0}(E_{p} - p)\right] \left[n_{B}(k^{0} + E_{p}) + n_{F}(E_{p})\right],\tag{9}$$

where the total (in-vacuum plus thermal) mass for the scalar is  $\mathcal{M}_{\eta}^2 = M_{\eta}^2 + m_{\eta}^2$ ,  $E_p = \sqrt{p^2 + m_q^2}$  and the integration boundaries are

$$p_{\min,\max} = \frac{\mathcal{M}_{\eta}^2 - M^2 - m_q^2}{2M^2} \left| k^0 \sqrt{1 - \frac{4M^2 m_q^2}{(\mathcal{M}_{\eta}^2 - M^2 - m_q^2)^2}} \mp k \right|. \tag{10}$$



**FIGURE 2**: Processes where the QCD gluons induce soft scatterings with plasma constituents (coming from the HTL resummed gluon propagator). Both coloured/charged particles, namely  $\eta$  and q, can undergo multiple scatterings. The same processes occur with the U(1) $_{\Upsilon}$  gauge boson.

In figure 1 left plot, we show the Born rate with and without thermal masses, red dashed and blue dotted respectively. One may appreciate the effect of finite thermal masses and a smaller rate at high-temperatures due to the finite and large quark thermal mass (for this choice of the parameters). On the right plot, we instead display the evolution of the energy density of the dark fermion as a solution of the Boltzmann equation with the Born rate (6) and (9). We start with a vanishing initial abundance for  $\chi$  and the production of the dark fermion is driven by the decay process  $\eta \to \chi + q$ . It is important to notice two aspects. First, the bulk of the dark matter production happens in a temperature window of the order of the decaying particle, here the coloured scalar. The gray vertical lines show the range  $M_{\eta}/10 \le T \le 2M_{\eta}$  (or  $M/4 \le T \le 5M$ ). For temperature larger than twice the decaying particle, the DM energy density is still close to zero. This shows that, when adopting leading order rates, the bulk of the DM production occurs for temperatures close to the accompanying decaying state mass (or the very same DM mass for small mass splittings). Second, the inclusion of the thermal masses decreases the energy density because the production rate is less effective.

#### 2. ULTRA-RELATIVISTIC DYNAMICS

As we have seen in the previous section, one integrates the Boltzmann equation (5) from very early times, namely high temperatures, to track the DM production. However, the Born rate, both the in-vacuum (6) and the one with thermal masses (9), peaks at temperatures of the order of the decaying particle. The production is most effective at temperatures  $T \leq M_{\eta}$ . We shall see that there are processes which are instead very effective at high temperatures, and that can change the freeze-in production quite a lot. In particular, at high-temperature, all the particles are essentially seen as massless with respect to the hard scale  $\pi T$  typical of the thermal motion, and hence the angle between the initial state momenta or between the final state momenta can be small. This defines the collinear kinematics as a distinctive feature of the high-temperature dynamics.

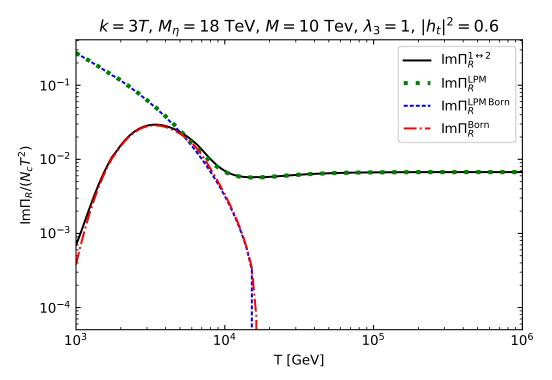
In the following we briefly discuss two classes of processes responsible for an enhancement of the production rate: effective  $1 \leftrightarrow 2$  processes, induced by multiple soft scatterings, and  $2 \leftrightarrow 2$  scatterings, whose correct derivation at leading order need both Hard Thermal Loop (HTL) and LPM resummation. The technicalities are not addressed in this conference paper, and we refer to ref. [1], and references therein, for a more detailed discussion.

#### *LPM resummation and effective* $1 + n \leftrightarrow 2 + n$ *processes*

Let us start with the definition of hard and soft scales. At high temperatures all external momenta can be taken as hard,  $p \sim \pi T$ , whereas the thermal masses of the particles define a soft scale of order gT. In the regime  $T \gg M_{\eta}$ , M, we can treat the vacuum masses M and  $M_{\eta}$  as soft scales as well. All the particles involved in the reactions are then close to the light cone because  $\mathcal{P}^2 \sim (gT)^2$ , where  $\mathcal{P}$  is a Minkowskian four-momentum.

Let us now consider multiple scatterings with plasma constituents, as shown in the three diagrams in figure 2. Despite these processes seem to be of higher order, due to the many additional vertices, this is not the case. The gauge bosons that are exchanged with the thermal constituents of the medium are soft, namely  $q^0 \sim q \sim gT$ , and this makes the intermediate virtual  $\eta$  bosons and quarks almost on shell, with a lifetime (or *formation time*) of order  $1/g^2T$ , which is long and parametrically of the same order of the soft-gauge-boson-mediated scattering rate (see e.g. [31] for a detailed disucssion). The point is that many of these scatterings occur before the actual emission of the particles in the final states, and their interference has to be taken into account in what is called LPM resummation. In so doing, we speak of *effective*  $1 \leftrightarrow 2$  processes to describe the  $1 + n \leftrightarrow 2 + n$  processes being consistently accounted for at *leading order*. The gauge bosons propagators (both QCD gluons and  $B_{\mu}$  of U(1)<sub>Y</sub>) are the HTL ones, in order to properly treat the soft momentum exchange.

We borrow the notation and computational setting from refs. [12, 13, 32, 15], where leptogenesis with Majorana neutrinos is studied. The main ingredients to derive the LPM production rate are an effective Hamiltonian  $\hat{H}$  that comprises thermal masses for the colored scalar and the quark, as well as the rate that encodes soft gauge scatterings. It is important to stress that the LPM resummation takes care of an arbitrary number of soft scatterings mediated by the QCD gluons as well as the U(1) $_Y$  gauge boson. In this model both possibilities are viable (in figure 2 we only showed soft exchange mediated by gluons), and taken into account in the numerical analysis for the dark matter energy density. Next, the effective Hamiltonian enters the inhomogeneous equations



**FIGURE 3:** In this figure, the strong coupling is fixed at  $g_3^2 = 0.85$ , and the effect of the U(1)<sub>Y</sub> gauge coupling is neglected, i.e.  $g_1 = 0$ . The values for the masses listed above the plot are the zero-temperature masses.

for the functions g(y) and f(y) that are necessary to compute the LPM effect, that can finally be expressed as

$$\operatorname{Im}\Pi_{R}^{LPM} = -\frac{N_{c}}{8\pi} \int_{-\infty}^{+\infty} dE_{q} \int_{-\infty}^{+\infty} dE_{\eta} \, \delta(k_{0} - E_{q} - E_{\eta}) [1 - n_{F}(E_{q}) + n_{B}(E_{\eta})]$$

$$\frac{k_{0}}{E_{\eta}} \lim_{y \to 0} \left\{ \frac{M^{2}}{k_{0}^{2}} \operatorname{Im}[g(y)] + \frac{1}{E_{q}^{2}} \operatorname{Im}[\nabla_{\perp} \cdot f(y)] \right\}.$$
(11)

It is worth pointing out that the integration region in eq. (11) accounts both for effective  $1 \to 2$  processes and for effective  $2 \to 1$ processes. One may see this by fixing  $E_{\eta}$  to  $k^0 - E_q$  by the  $\delta$  function, and then three distinct regions are viable<sup>2</sup>

- 1.  $k^0 > E_q > 0$ : this corresponds to the effective  $2 \to 1$  process  $\eta, q \to \chi$ , 2.  $E_q < 0$ : this corresponds to the effective  $1 \to 2$  process  $\eta \to q\chi$ . eq. refcollborn is the n = 0 limit (no scatterings) thereof,
- 3.  $E_q > k^0$ : this corresponds to the effective  $1 \to 2$  process  $q \to \eta \chi$ .

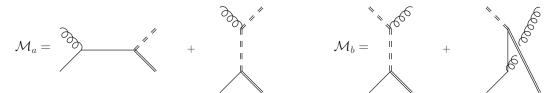
Without accounting for soft scatterings, at most one of these three scenarios is realized at a time, e.g. scenario 2 for  $\mathcal{M}_{\eta} > m_q + M$ . The inclusion of soft scatterings makes all three options kinematically allowed simultaneously.

As we show in figure 3, the effective  $1 \leftrightarrow 2$  processes give the dominant rate at high temperatures (dotted green line), that drives the dark fermion production at temperatures much larger than the colored scalar mass. The dot-dashed red curve stands for the Born rate with thermal masses included (9), whereas the blue-dotted line represents the collinear limit. The latter is computed from the LMP rate by imposing no soft scatterings. As shown in the plot, there is an enhancement at small temperatures which is however non-physical: the collinear limit fails because of the temperature becoming comparable with the in-vacuum masses. Here the sensitivity to the in-vacuum scales has to be reinstated, and our best effort curve is the black solid line that corresponds to

$$\operatorname{Im}\Pi_{R}^{1\leftrightarrow 2} = \operatorname{Im}\Pi_{R}^{\operatorname{LPM}} - \operatorname{Im}\Pi_{R}^{\operatorname{LPM}\operatorname{Born}} + \operatorname{Im}\Pi_{R}^{\operatorname{Born}}.$$
(12)

which ensures a reasonable  $1 \leftrightarrow 2$  rate at all values of M/T and could be ameliorated by the knowledge of the relativistic NLO dark fermion self-energy (at the moment not available, see refs. [33, 34] for the present state-of-art).

<sup>&</sup>lt;sup>2</sup>In this list we do not distinguish between particle and antiparticle states. Strictly speaking we should have e.g.  $\bar{\eta}$ ,  $q \to \chi$ .



**FIGURE 4:** The diagrams contributing to the 2  $\rightarrow$  2 processes  $gq \rightarrow \eta \chi$  and  $\eta^{\dagger}q \rightarrow g\chi$  are shown. The same diagrams with a U(1) $_{Y}$  gauge boson that replaces the QCD gluon (curly line) contribute as well. The complete list of diagrams is given in ref. [1].

#### $2 \rightarrow 2$ scatterings

In addition to  $1 \to 2$  effective processes, there are also  $2 \to 2$  scattering processes to be considered. In this model, there are many diagrams, an example of which is given in figure 4. In the high-temperature regime, they are expected to contribute at the same order of multiple soft scatterings. We notice that  $2 \to 2$  scatterings have been already considered in ref. [22], though for  $T \lesssim M$  and possibly with some limitations due to a proper handling of the IR divergences in some of the diagrams. Indeed there are two distinct momentum regions for the momentum transfer that contribute to the  $2 \to 2$  scatterings: a hard region  $q \sim \pi T$  and a soft region  $q \sim gT$ . As for the former, the leading order equivalence with a Boltzmann equation holds and we can use eq. (2) to obtain

$$\dot{f}_{\chi}(k) = n_{\mathrm{F}}(k)\Gamma(k)\Big|_{2\leftrightarrow 2}^{\mathrm{hard}} + \cdots 
= \frac{1}{4k} \int d\Omega_{2\leftrightarrow 2} \sum_{abc} \left| \mathcal{M}_{c\chi}^{ab}(\mathbf{p}_{1}, \mathbf{p}_{2}; \mathbf{k}_{1}, \mathbf{k}) \right|^{2} f_{a}(\mathbf{p}_{1}) f_{b}(\mathbf{p}_{2}) \left[ 1 \pm f_{c}(\mathbf{k}_{1}) \right] + \cdots ,$$
(13)

where we have again neglected  $f_{\chi}(k)$  for the dark matter appearing in the final state and the ellipses stand for other production processes, such as the 1  $\leftrightarrow$  2 channels. The summation runs over all possible 2  $\rightarrow$  2 processes. As for the soft region, one has to properly handle the sensitivity to such momentum scale for processes involving a fermionic t-channel. This can be achieved by implementing a HTL resummation for the quark propagator. This way, one obtains a finite and physical result. We implement the subtraction as detailed in ref. [15], and the final result reads

$$Im\Pi_{R}^{2\leftrightarrow2} = \frac{2}{(4\pi)^{3}k} \int_{k}^{\infty} dq_{+} \int_{0}^{k} dq_{-} \left\{ \left[ n_{F}(q_{0}) + n_{B}(q_{0} - k) \right] N_{c} \left( Y_{q}^{2} g_{1}^{2} + C_{F} g_{3}^{2} + |h_{q}|^{2} \right) \Phi_{s2} \right\}$$

$$+ \frac{2}{(4\pi)^{3}k} \int_{0}^{k} dq_{+} \int_{-\infty}^{0} dq_{-} \left\{ \left[ 1 - n_{F}(q_{0}) + n_{B}(k - q_{0}) \right] N_{c} \left( Y_{q}^{2} g_{1}^{2} + C_{F} g_{3}^{2} + |h_{q}|^{2} \right) \Phi_{f2} \right.$$

$$- \left[ n_{B}(k) + \frac{1}{2} \right] N_{c} \left( Y_{q}^{2} g_{1}^{2} + C_{F} g_{3}^{2} + |h_{q}|^{2} \right) \frac{k\pi^{2} T^{2}}{q^{2}} \right\}$$

$$+ N_{c} \frac{m_{q}^{2}}{16\pi} \left[ n_{B}(k) + \frac{1}{2} \right] \ln \left( 1 + \frac{4k^{2}}{m_{q}^{2}} \right) + \mathcal{O}\left( \frac{m_{q}^{4}}{k^{3}} \right). \tag{14}$$

where the expressions for the s- and t channel functions  $\Phi_{s2}$  and  $\Phi_{t2}$  is given in ref. [1].

## Summary of the rates and phenomenological prescription

In preparation for the next section, we need to complement the treatment of the high-temperature processes in order to follow the entire production process down to smaller temperatures. The main point is that, while the universe cools down, the dynamics of the production processes is increasingly affected by the in-vacuum masses. As we assumed  $k \sim \pi T \gg M$ ,  $M_{\eta}$ , the calculations presented in the former section cease to be valid for  $T \lesssim M$ ,  $M_{\eta}$ , where the full Born term of eq. (9) is the leading-order term and subleading corrections are unknown in the relativistic regime.

In order to switch off such rates progressively when approaching this region in our analyses, we follow the recipe inspired by ref. [15]: we shall multiply  $(\operatorname{Im}\Pi_R^{\operatorname{LPM}} - \operatorname{Im}\Pi_R^{\operatorname{Born} \operatorname{LPM}})$  and  $\operatorname{Im}\Pi_R^{2\leftrightarrow 2}$  by a factor  $\kappa(M_\eta)$ , which is obtained by taking the  $\eta$  boson susceptibility normalised by its massless limit. The susceptibility factor reads

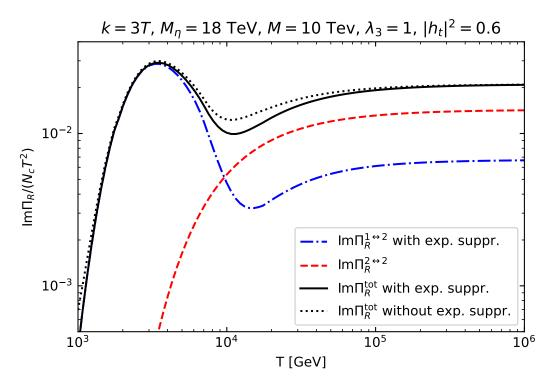
$$\kappa(M_{\eta}) = \frac{3}{\pi^2 T^3} \int_0^\infty dp \, p^2 \, n_{\rm B}(E_{\eta}) [1 + n_{\rm B}(E_{\eta})] \,. \tag{15}$$

Even though this prescription is based on a phenomenological argument rather than a rigorous implementation, it captures well the sensitivity to the largest in-vacuum mass scale, namely  $M_{\eta}$ . In figure 5, we compare and sum our final  $1 \leftrightarrow 2$  results with our  $2 \leftrightarrow 2$  taking into account the phenomenological switch-off in eq. (15), and we define the total rate as

$$Im\Pi_R^{\text{tot}} = Im\Pi_R^{1\leftrightarrow 2} + Im\Pi_R^{2\leftrightarrow 2}, \tag{16}$$

where the susceptibility factor enters the collinear LPM rates as follows

$$\operatorname{Im}\Pi_{R}^{1\leftrightarrow 2} = (\operatorname{Im}\Pi_{R}^{\operatorname{LPM}} - \operatorname{Im}\Pi_{R}^{\operatorname{LPM}\operatorname{Born}})\kappa(M_{\eta}) + \operatorname{Im}\Pi_{R}^{\operatorname{Born}}.$$
(17)



**FIGURE 5:** The 1  $\leftrightarrow$  2 rate in eq. (17) and 2  $\leftrightarrow$  2 in eq. (14), times the susceptibility factor  $\kappa(M_{\eta})$ . The solid black line is their sum as in eq. (16) (the dotted-black curve stands for the 1  $\leftrightarrow$  2 without  $\kappa(M_{\eta})$ ).

#### 3. IMPACT ON THE RELIC DENSITY

For the model at hand, there are two contributions to the energy density of dark matter [22, 35]: the freeze-in mechanism, that dominates at temperatures  $T \gtrsim M_\eta$ , and the super-WIMP mechanism [28, 29], that instead takes place much later at  $T \ll M_\eta$ . In the latter case, the freeze-out of the  $\eta$  particles occurs similarly to a WIMP (despite the leading interactions are driven by the strong coupling  $g_3$ ), and dark matter fermions are produced in the subsequent  $\eta$  decays. The decay rate will become efficient much later than the chemical freeze-out because of the very small coupling  $y \ll 1$ . The observed dark matter energy density is then given by

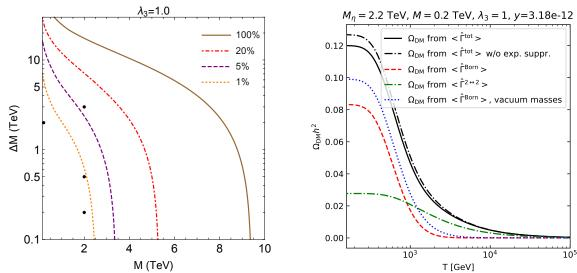
$$(\Omega_{\rm DM}h^2)_{\rm obs.} = (\Omega_{\rm DM}h^2)_{\rm freeze-in} + (\Omega_{\rm DM}h^2)_{\rm super-WIMP}, \tag{18}$$

where  $(\Omega_{\rm DM} h^2)_{\rm obs.} = 0.1200 \pm 0.0012$  [3].

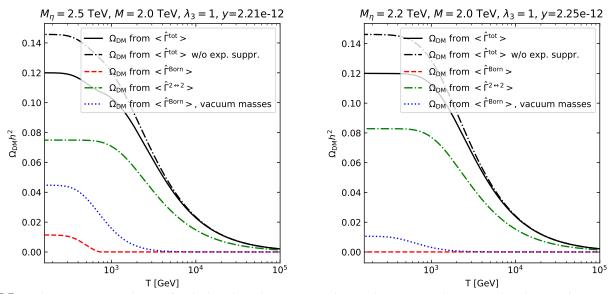
Despite our focus is on the freeze-in production, a systematic assessment of the super-WIMP contribution is necessary. Indeed, it is important to understand which of the two production process is dominant in the parameter space of the model. The dynamics of the freeze-out and later-stage annihilations of colored scalars, as part of a dark matter model, has been extensively studied, see e.g. [36, 37, 38, 39, 40, 41, 42, 43]. The main outcome is that QCD gluon exchanges induce a Sommerfeld enhancement along with bound-state formation for the non-relativistic colored pairs (in the case of attractive channels), thus substantially reducing the abundance of the  $\eta$ 's with respect to the free annihilation cross section. For our discussion, we shall adapt the treatment of the present model as presented in ref. [41] by taking the limit of very small y's. In this approach non-relativistic effective field theories are exploited. One determines a thermally modified QCD potential and solve the corresponding Schrödinger equation, that provides thermally averaged Sommerfeld factors in terms of the spectral function of the colored scalar pair. It is worth remarking that, with this approach, the annihilating pair is determined dynamically, and bound states appear naturally when decreasing the temperature of the plasma (this is pretty much the same of the sequential melting seen in hevay-ion collisions for heavy-quarkonium systems). With respect to the analyses carried out in ref. [22], we include bound-state effects in our work, that further boost the scalar annihilations in addition to the above-threshold Sommerfeld enhancement. The result is shown in figure 6 (left panel), where the curves corresponding to different fractions of the super-WIMP contribution to the overall observed energy density are displayed in the plane  $(M, \Delta M)$ . The black dots are points in the parameter space where the freeze-in contribution is largely dominant.

In the following, we show the final results on the dark matter energy density when using different production rates discussed in the former sections. We present here the results for three benchmark points (for which the super-WIMP contribution to  $(\Omega_{DM}h^2)_{obs.}$  is less than 1%)

P1 (
$$M = 0.2$$
 TeV,  $M_{\eta} = 2.2$ ), P2 ( $M = 2.0$  TeV,  $M_{\eta} = 2.5$ ) and P3 ( $M = 2.0$  TeV,  $M_{\eta} = 2.2$ ),



**FIGURE 6**: Left panel: the curves reproduce various fractions of the dark matter energy density upon using the thermally averaged cross section comprising Sommerfeld enhancement and bound state effects, for  $\lambda_3 = 1.0$ . We show four benchmark points, black dots, for which we discuss the freeze-in production. Right-panel: Dark matter energy density for the benchmark point P1 with  $\lambda_3 = 1.0$ . Different contributions corresponding to different rates are shown.



**FIGURE 7**: Dark matter energy density for the benchmark point P2 and P3 with  $\lambda_3 = 1.0$ . The up-quark Yukawa is  $h_t$ , running and non-vanishing.

in the case of a top-like quark, with running Yukawa coupling  $h_q$ . The rate equation reads, again from (2) upon defining the yield  $Y = n_{\rm DM}/s$ , as follows

$$\frac{dY}{dx} = 2\frac{\langle \hat{\Gamma} \rangle}{s},\tag{19}$$

where  $x \equiv \ln(T_{\text{max}}/T)$ , with  $T_{\text{max}}$  the temperature where we start the evolution, with Y(x=0)=0.  $\hat{O}\equiv O/(3c_s^2H)$ , with  $c_s^2$  the speed of sound squared and H is the Hubble rate. Finally,  $\langle \ldots \rangle \equiv \int_{\mathbf{k}} \ldots n_F(k^0)$ . In what follows, we will use the parametrizations of [44] for the speed of sound and entropy and energy densities, the latter entering the Hubble rate.

We do not perform a systematic scan of the parameter space. However, as a general trend, we find that the smaller the relative mass splitting  $\Delta M/M$ , the larger the impact of thermal masses, LPM and  $2\leftrightarrow 2$  processes. This can be understood in terms of the decreasing phase space in the  $\eta\to\chi q$  decay process as  $\Delta M/M$  gets smaller. The effect of neglecting the high-temperature contribution to the DM prodution is rather striking, as one can see in figure 6 (right panel) and 7. Even in the case of the largest mass splitting considered here,  $\Delta M/M=10$ , high-temperature contributions still gives a 20% (40%) correction to the in-vacuum (thermal-mass included) Born production. For the smaller mass splitting in our analysis,  $\Delta M/M=0.1$  the correction are well beyond  $\mathcal{O}(1)$ .

## 4. CONCLUSIONS

In this conference paper we summarize the finding of the work [1]. The main scope of the study is the assessment of the high-temperature contributions to the freeze-in production mechanism, as induced by renormalizable operators (see Lagrangian (1)). For this scenario, the bulk of the dark matter production is expected to happen for  $T \sim M$ , so to define what is usually dubbed in the literature as infra-red freeze-in. However, the results shown here, and discussed in more detail in ref.[1], demonstrate that this is not always the case: the dark matter population, as produced in the ultrarelativistic regime, can largely contribute to the total observed energy density. This is due to very efficient processes that take place in a high-temperature plasma, where all particles can be regarded as effectively massless and a collinear kinematic is established. We addressed multiple soft scatterings, that enhance the  $1 \rightarrow 2$  decay process and make others viable, as well as  $2 \rightarrow 2$  scatterings. For this model, the contributions to the DM energy density from such high-temperature processes induce corrections to the in-vaccum rate that range from  $\mathcal{O}(20\%)$  up to from  $\mathcal{O}(10)$ , depending on the mass splitting  $\Delta M$ . The main theoretical improvement that can be foreseen is the derivation of NLO rates for  $T \sim M_{\eta}$ , M. This calculation would indeed allows us to ameliorate and make smoother the matching of the rates from the ultrarelativistic to the low-temperature regime.

As for models that feature interactions between the accompanying state in the dark sector and the Standard Model (see e.g. refs. [25, 45, 20, 27, 23, 24, 26, 46, 47]), our findings suggest a careful reassessment of the cosmologically preferred parameter space. The observed energy density is indeed a cornerstone of dark matter phenomenology, and one needs to map out the parameter space of the model that reproduces  $(\Omega_{DM}h^2)_{obs.}$ , which is by the way precises at 1% level.

#### ACKNOWLEDGEMENTS

I am grateful to the Organizers of the BSM 2021 conference for the opportunity to present the research work, and to Jacopo Ghiglieri for the collaboration on the work presented at the conference.

#### References

- [1] S. Biondini and J. Ghiglieri. Freeze-in produced dark matter in the ultra-relativistic regime. JCAP, 03:075, 2021.
- [2] Gianfranco Bertone and Dan Hooper. History of dark matter. Rev. Mod. Phys., 90(4):045002, 2018.
- [3] N. Aghanim et al. Planck 2018 results. VI. Cosmological parameters. Astron. Astrophys., 641:A6, 2020.
- [4] Giorgio Arcadi, Maíra Dutra, Pradipta Ghosh, Manfred Lindner, Yann Mambrini, Mathias Pierre, Stefano Profumo, and Farinaldo S. Queiroz. The waning of the WIMP? A review of models, searches, and constraints. Eur. Phys. J. C, 78(3):203, 2018.
- [5] John McDonald. Thermally generated gauge singlet scalars as selfinteracting dark matter. Phys. Rev. Lett., 88:091304, 2002.
- [6] Lawrence J. Hall, Karsten Jedamzik, John March-Russell, and Stephen M. West. Freeze-In Production of FIMP Dark Matter. JHEP, 03:080, 2010.
- [7] Howard Baer, Ki-Young Choi, Jihn E. Kim, and Leszek Roszkowski. Dark matter production in the early Universe: beyond the thermal WIMP paradigm. *Phys. Rept.*, 555:1–60, 2015.
- [8] Nicolás Bernal, Matti Heikinheimo, Tommi Tenkanen, Kimmo Tuominen, and Ville Vaskonen. The Dawn of FIMP Dark Matter: A Review of Models and Constraints. Int. J. Mod. Phys., A32(27):1730023, 2017.
- [9] Carlos E. Yaguna. An intermediate framework between WIMP, FIMP, and EWIP dark matter. JCAP, 02:006, 2012.
- [10] Martin B. Krauss, Stefano Morisi, Werner Porod, and Walter Winter. Higher Dimensional Effective Operators for Direct Dark Matter Detection. *IHEP*, 02:056, 2014.
- [11] Fatemeh Elahi, Christopher Kolda, and James Unwin. UltraViolet Freeze-in. JHEP, 03:048, 2015.
- [12] Alexey Anisimov, Denis Besak, and Dietrich Bodeker. Thermal production of relativistic Majorana neutrinos: Strong enhancement by multiple soft scattering. *JCAP*, 1103:042, 2011.
- [13] Denis Besak and Dietrich Bodeker. Thermal production of ultrarelativistic right-handed neutrinos: Complete leading-order results. *JCAP*, 1203:029, 2012.
- [14] I. Ghisoiu and M. Laine. Interpolation of hard and soft dilepton rates. JHEP, 10:083, 2014.
- [15] J. Ghiglieri and M. Laine. Neutrino dynamics below the electroweak crossover. JCAP, 1607(07):015, 2016.
- [16] L.D. Landau and I. Pomeranchuk. Electron cascade process at very high-energies. Dokl. Akad. Nauk Ser. Fiz., 92:735-738, 1953.
- [17] L.D. Landau and I. Pomeranchuk. Limits of applicability of the theory of bremsstrahlung electrons and pair production at high-energies. Dokl. Akad. Nauk Ser. Fiz., 92:535–536, 1953.
- [18] Arkady B. Migdal. Bremsstrahlung and pair production in condensed media at high-energies. Phys. Rev., 103:1811-1820, 1956.
- [19] Mathias Garny, Jan Heisig, Benedikt Lülf, and Stefan Vogl. Coannihilation without chemical equilibrium. Phys. Rev., D96(10):103521, 2017.
- [20] G. Bélanger et al. LHC-friendly minimal freeze-in models. JHEP, 02:186, 2019.
- [21] Mathias Garny, Jan Heisig, Marco Hufnagel, and Benedikt Lülf. Top-philic dark matter within and beyond the WIMP paradigm. *Phys. Rev.*, D97(7):075002, 2018.
- [22] Mathias Garny and Jan Heisig. Interplay of super-WIMP and freeze-in production of dark matter. Phys. Rev., D98(9):095031, 2018.
- [23] Junji Hisano, Koji Ishiwata, Natsumi Nagata, and Tomohiro Takesako. Direct Detection of Electroweak-Interacting Dark Matter. JHEP, 07:005, 2011.
- [24] Anthony DiFranzo, Keiko I. Nagao, Arvind Rajaraman, and Tim M.P. Tait. Simplified Models for Dark Matter Interacting with Quarks. *JHEP*, 11:014, 2013. [Erratum: JHEP 01, 162 (2014)].
- [25] Haipeng An, Lian-Tao Wang, and Hao Zhang. Dark matter with *t*-channel mediator: a simple step beyond contact interaction. *Phys. Rev. D*, 89(11):115014, 2014.
- [26] Mathias Garny, Alejandro Ibarra, and Stefan Vogl. Signatures of Majorana dark matter with t-channel mediators. Int. J. Mod. Phys., D24(07):1530019, 2015.
- [27] Chiara Arina, Benjamin Fuks, and Luca Mantani. A universal framework for t-channel dark matter models. Eur. Phys. J. C, 80(5):409, 2020.
- [28] Jonathan L. Feng, Arvind Rajaraman, and Fumihiro Takayama. Superweakly interacting massive particles. Phys. Rev. Lett., 91:011302, 2003.

- [29] Jonathan L. Feng, Arvind Rajaraman, and Fumihiro Takayama. SuperWIMP dark matter signals from the early universe. Phys. Rev. D, 68:063504, 2003.
- [30] D. Bödeker, M. Sangel, and M. Wörmann. Equilibration, particle production, and self-energy. Phys. Rev. D, 93(4):045028, 2016.
- [31] Jacopo Ghiglieri, Aleksi Kurkela, Michael Strickland, and Aleksi Vuorinen. Perturbative Thermal QCD: Formalism and Applications. *Phys. Rept.*, 880:1–73, 2020.
- [32] I. Ghisoiu and M. Laine. Right-handed neutrino production rate at T > 160 GeV. JCAP, 12:032, 2014.
- [33] M. Laine. Thermal 2-loop master spectral function at finite momentum. JHEP, 05:083, 2013.
- [34] M. Laine. Thermal right-handed neutrino production rate in the relativistic regime. JHEP, 08:138, 2013.
- [35] Giorgio Arcadi and Laura Covi. Minimal Decaying Dark Matter and the LHC. JCAP, 08:005, 2013.
- [36] Joakim Edsjo and Paolo Gondolo. Neutralino relic density including coannihilations. Phys. Rev. D, 56:1879–1894, 1997.
- [37] Andrea De Simone, Gian Francesco Giudice, and Alessandro Strumia. Benchmarks for Dark Matter Searches at the LHC. JHEP, 06:081, 2014.
- [38] John Ellis, Keith A. Olive, and Jiaming Zheng. The Extent of the Stop Coannihilation Strip. Eur. Phys. J. C, 74:2947, 2014.
- [39] Seng Pei Liew and Feng Luo. Effects of QCD bound states on dark matter relic abundance. JHEP, 02:091, 2017.
- [40] Seyong Kim and M. Laine. On thermal corrections to near-threshold annihilation. JCAP, 01:013, 2017.
- [41] S. Biondini and M. Laine. Thermal dark matter co-annihilating with a strongly interacting scalar. JHEP, 04:072, 2018.
- [42] S. Biondini and Stefan Vogl. Coloured coannihilations: Dark matter phenomenology meets non-relativistic EFTs. JHEP, 02:016, 2019.
- [43] Julia Harz and Kalliopi Petraki. Radiative bound-state formation in unbroken perturbative non-Abelian theories and implications for dark matter. JHEP, 07:096, 2018.
- [44] M. Laine and M. Meyer. Standard Model thermodynamics across the electroweak crossover. JCAP, 07:035, 2015.
- [45] Simone Biondini and Stefan Vogl. Scalar dark matter coannihilating with a coloured fermion. JHEP, 11:147, 2019.
- [46] Sam Junius, Laura Lopez-Honorez, and Alberto Mariotti. A feeble window on leptophilic dark matter. JHEP, 07:136, 2019.
- [47] Geneviève Bélanger, Fawzi Boudjema, Andreas Goudelis, Alexander Pukhov, and Bryan Zaldivar. micrOMEGAs5.0: Freeze-in. Comput. Phys. Commun., 231:173–186, 2018.