# Causal Inference with Invalid Instruments: Post-selection Problems and A Solution Using Searching and Sampling

Zijian Guo

Rutgers University, Piscataway, USA

**Summary**. Instrumental variable methods are among the most commonly used causal inference approaches to deal with unmeasured confounders in observational studies. The presence of invalid instruments is the primary concern for practical applications, and a fast-growing area of research is inference for the causal effect with possibly invalid instruments. This paper illustrates that the existing confidence intervals may undercover when the valid and invalid instruments are hard to separate in a data-dependent way. To address this, we construct uniformly valid confidence intervals that are robust to the mistakes in separating valid and invalid instruments. We propose to search for a range of treatment effect values that lead to sufficiently many valid instruments. We further devise a novel sampling method, which, together with searching, leads to a more precise confidence interval. Our proposed searching and sampling confidence intervals are uniformly valid and achieve the parametric length under the finite-sample majority and plurality rules. We apply our proposal to examine the effect of education on earnings. The proposed method is implemented in the R package RobustIV available from CRAN.

**Keywords**: Unmeasured confounders; Uniform inference; Majority rule; Plurality rule; Mendelian Randomization.

### 1. Introduction

Unmeasured confounders are a major concern for causal inference with observational studies. The instrumental variable (IV) method is one of the most commonly used causal inference approaches to deal with unmeasured confounders. The IVs are required to satisfy three identification conditions: conditioning on the baseline covariates,

- (A1) the IVs are associated with the treatment;
- (A2) the IVs are independent with the unmeasured confounders;
- (A3) the IVs have no direct effect on the outcome.

The main challenge of IV-based methods is identifying instruments satisfying (A1), (A2), and (A3) simultaneously. Assumptions (A2) and (A3) are crucial for identifying the causal effect as they assume that the IVs can only affect the outcome through the treatment. However, assumptions (A2) and (A3) may be violated in applications and cannot even be tested in a data-dependent way. We define an IV as "invalid" if it violates assumptions (A2) or (A3). If an invalid IV is mistakenly taken as valid, it generally leads to a biased estimator of the causal effect. A fast-growing literature is to conduct causal inference with possibly invalid IVs (Bowden et al., 2015, 2016; Kolesár et al., 2015; Kang et al., 2016; Guo et al., 2018; Windmeijer et al., 2019; Tchetgen Tchetgen et al., 2021; Kang et al., 2020; Fan and Wu, 2020, e.g.). Many of these works are motivated by Mendelian Randomization studies using genetic variants as IVs (Burgess et al., 2017).

The adopted genetic variants can be invalid since they may affect both treatment and outcome due to the pleiotropy effect (Davey Smith and Ebrahim, 2003).

The current paper focuses on the linear outcome model with heteroscedastic errors and multiple possibly invalid IVs. Under this multiple IV framework, the effect identification requires extra conditions, such as the majority rule (Kang et al., 2016) and plurality rule (Guo et al., 2018), assuming that a sufficient proportion of IVs are valid, but the validity of any IV is unknown a priori. The existing works (Kang et al., 2016; Guo et al., 2018; Windmeijer et al., 2019, 2021, e.g.) leveraged the majority and plurality rules to select valid IVs in a data-dependent way. The selected valid IVs were used for the following-up causal inference, with the invalid IVs being included as the baseline covariates. However, there are chances that we make mistakes in separating valid and invalid IVs. Certain invalid IVs can be hard to detect in applications with the given amount of data. We refer to such invalid IVs as "locally invalid IVs" and provide a formal definition in the following Definition 1. In Section 3, we demonstrate that, when there exist locally invalid IVs, the existing inference methods TSHT (Guo et al., 2018) and CIIV (Windmeijer et al., 2021) may produce unreliable confidence intervals.

The current paper proposes uniformly valid confidence intervals (CIs) robust to IV selection error. To better accommodate finite-sample inferential properties, we introduce the finite-sample majority and plurality rule in the following Conditions 3 and 4, respectively. We start with the finite-sample majority rule and explain the *searching* idea under this setting. For every value of the treatment effect, we implement a hard thresholding step to decide which candidate IVs are valid. We propose to search for a range of treatment effect values such that the majority of candidate IVs can be taken as valid. We further propose a novel *sampling* method to improve the precision of the searching CI. For the plurality rule setting, we first construct an initial estimator  $\hat{\mathcal{V}}$  of the set of valid IVs and then apply the searching and sampling method over  $\hat{\mathcal{V}}$ . Our proposed searching CI works even if  $\hat{\mathcal{V}}$  does not correctly recover the set of valid IVs.

Our proposed searching and sampling CIs are shown to achieve the desired coverage under the finite-sample majority or plurality rule. The CIs are uniformly valid in the sense that the coverage is guaranteed even in the presence of locally invalid IVs. We also establish that the searching and sampling CIs achieve the  $1/\sqrt{n}$  length. The proposed CIs are computationally efficient as the searching method searches over one-dimension space, and we only resample the reduced-form estimators instead of the entire data.

We discuss other related works on invalid IVs in the following. Kang et al. (2020) proposed the union CI, which takes a union of intervals being constructed by a given number of valid IVs and passing the Sargan test (Sargan, 1958). The union CI requires an upper bound for the number of invalid IVs, while our proposed CI does not rely on such information. Our proposed searching and sampling CIs are typically much shorter and computationally more efficient than the union CI. Different identifiability conditions have been proposed to identify the causal effect when the IV assumptions (A2) and (A3) fail to hold. Bowden et al. (2015) and Kolesár et al. (2015) assumed that the IVs' direct effect on the outcome and the IVs' association with the treatment are nearly orthogonal. In addition, there has been progress in identifying the treatment effect when all IVs are invalid; for instance, Lewbel (2012); Tchetgen Tchetgen et al. (2021); Liu et al. (2020) leveraged heteroscedastic covariance of regression errors, while Guo and Bühlmann (2022) relied on identifying nonlinear treatment models with machine learning methods. Goh and Yu (2022) emphasized the importance of accounting for

the uncertainty of choosing valid IVs by the penalized methods (Kang et al., 2016) and proposed a Bayesian approach to construct a credible interval with possibly invalid IVs. However, no theoretical justification exists for this credible interval being a valid CI. In Mendelian Randomization studies, much progress has been made in inference with summary statistics, which is not the main focus of the current paper; see Bowden et al. (2015, 2016); Zhao et al. (2020) for examples. In the GMM setting, Liao (2013); Cheng and Liao (2015); Caner et al. (2018) leveraged a set of pre-specified valid moment conditions for the model identification and further tested the validity of another set of moment conditions. The current paper is entirely different in the sense that there is no prior knowledge of the validity of any given IV.

The construction of uniformly valid CIs after model selection is a major focus in statistics under the name of post-selection inference. Many methods (Berk et al., 2013; Lee et al., 2016; Leeb and Pötscher, 2005; Zhang and Zhang, 2014; Javanmard and Montanari, 2014; van de Geer et al., 2014; Chernozhukov et al., 2015; Cai and Guo, 2017; Xie and Wang, 2022) have been proposed, and the focus is on (but not limited to) inference for regression coefficients after some variables or sub-models are selected. This paper considers a different problem, post-selection inference for causal effect with possibly invalid instruments. To our best knowledge, this problem has not been carefully investigated in the post-selection inference literature. Furthermore, our proposed sampling method differs from other existing post-selection inference methods.

**Notations.** For a set S and a vector  $x \in \mathbb{R}^p$ ,  $S^c$  denotes the complement of S, |S| denotes the cardinality of S, and  $x_S$  is the sub-vector of x with indices in S. For sets  $B \subset A$ , we define  $A \setminus B = A \cap B^c$ . The  $\ell_q$  norm of a vector x is defined as  $||x||_q = \left(\sum_{l=1}^p |x_l|^q\right)^{\frac{1}{q}}$  for  $q \ge 0$  with  $||x||_0 = |\{1 \le l \le p : x_l \ne 0\}|$  and  $||x||_{\infty} = \max_{1 \le l \le p} |x_l|$ . We use  $\mathbf{0}_q$  and  $\mathbf{1}_q$  to denote the q-dimension vector with all entries equal to 0 and 1, respectively. For a matrix  $X, X_i, X_{ij}$  and  $X_{ij}$  are used to denote its *i*-th row, *j*-th column and (i, j) entry, respectively. For a sequence of random variables  $X_n$  indexed by n, we use  $X_n \xrightarrow{d} X$  to denote that  $X_n$  converges to X in distribution. We use c and C to denote generic positive constants that may vary from place to place. For two positive sequences  $a_n$  and  $b_n, a_n \le b_n$  means that  $\exists C > 0$  such that  $a_n \le Cb_n$  for all n;  $a_n \asymp b_n$  if  $a_n \le b_n$  and  $b_n \lesssim a_n$ , and  $a_n \ll b_n$  if  $\limsup_{n\to\infty} a_n/b_n = 0$ . For a matrix A, we use  $||A||_2$  and  $||A||_{\infty}$  to denote its spectral and element-wise maximum norm, respectively. For a symmetric matrix A, we use  $\lambda_{\max}(A)$  and  $\lambda_{\min}(A)$  to denote its maximum and minimum eigenvalues, respectively.

#### 2. Models and Reduced-form Estimators

We consider the i.i.d. data  $\{Y_i, D_i, X_i, Z_i\}_{1 \le i \le n}$ , where  $Y_i \in \mathbb{R}$ ,  $D_i \in \mathbb{R}$  and  $X_i \in \mathbb{R}^{p_x}$ and  $Z_i \in \mathbb{R}^{p_z}$  denote the outcome, the treatment, the baseline covariates, and candidate IVs, respectively. We consider the following outcome model with possibly invalid IVs (Small, 2007; Kang et al., 2016),

$$Y_i = D_i \beta^* + Z_{i\cdot}^{\mathsf{T}} \pi^* + X_{i\cdot}^{\mathsf{T}} \phi^* + e_i \quad \text{with} \quad \mathbf{E}(e_i Z_{i\cdot}) = \mathbf{0} \quad \text{and} \quad \mathbf{E}(e_i X_{i\cdot}) = \mathbf{0}, \quad (1)$$

where  $\beta^* \in \mathbb{R}$  denotes the treatment effect,  $\pi^* \in \mathbb{R}^{p_z}$ , and  $\phi^* \in \mathbb{R}^{p_x}$ . We set the first element of  $X_i$  as the constant 1. If the IVs satisfy (A2) and (A3), this leads to  $\pi^* = \mathbf{0}$ in (1). A non-zero vector  $\pi^*$  indicates that the IVs violate the classical IV assumptions (A2) and (A3); see the following Figure 1 for an illustration.

We consider the association model for the treatment  $D_i$ ,

$$D_i = Z_{i\cdot}^{\mathsf{T}} \gamma^* + X_{i\cdot}^{\mathsf{T}} \psi^* + \delta_i \quad \text{with} \quad \mathbf{E}(\delta_i Z_{i\cdot}) = \mathbf{0} \quad \text{and} \quad \mathbf{E}(\delta_i X_{i\cdot}) = \mathbf{0}.$$
(2)

The model (2) can be viewed as the best linear approximation of  $D_i$  by  $Z_i$  and  $X_i$ . instead of a casual model. In (2),  $\gamma_j^* \neq 0$  indicates that the *j*-th IV satisfies assumption (A1). Due to unmeasured confounders,  $e_i$  and  $\delta_i$  can be correlated, and the treatment  $D_i$  is endogeneous with  $\mathbf{E}(D_i e_i) \neq 0$ .

Following Kang et al. (2016), we discuss the causal interpretation of the model (1) and explain why  $\pi^* \neq 0$  represents the violation of assumptions (A2) and (A3). For two treatment values  $d, d' \in \mathbb{R}$  and two realizations of IVs  $\mathbf{z}, \mathbf{z}' \in \mathbb{R}^{p_z}$ , define the following potential outcome model:

$$Y_{i}^{(d',\mathbf{z}')} - Y_{i}^{(d,\mathbf{z})} = (d'-d)\beta^{*} + (\mathbf{z}'-\mathbf{z})^{\mathsf{T}}\kappa^{*} \text{ and } \mathbf{E}(Y_{i}^{(0,\mathbf{0})} \mid Z_{i.}, X_{i.}) = Z_{i.}^{\mathsf{T}}\eta^{*} + X_{i.}^{\mathsf{T}}\phi^{*}$$

where  $\beta^* \in \mathbb{R}$  is the treatment effect,  $\kappa^*, \eta^* \in \mathbb{R}^{p_z}$  and  $\phi^* \in \mathbb{R}^{p_x}$ . As illustrated in Figure 1,  $\kappa_j^* \neq 0$  indicates that the *j*-th candidate IV has a direct effect on the outcome, which violates the assumption (A3);  $\eta_j \neq 0$  indicates that the *j*-th candidate IV is associated with the unmeasured confounder, which violates the assumption (A2). Under the consistency condition  $Y_i = Y_i^{(D_i, Z_i)}$ , the above potential outcome model implies (1) with the invalidity vector  $\pi^* = \kappa^* + \eta^*$  and  $e_i = Y_i^{(0,0)} - \mathbf{E}(Y_i^{(0,0)} \mid Z_i, X_i)$ .

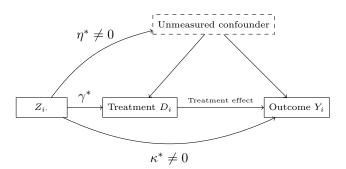


Fig. 1: Illustration of (A2) and (A3) being violated in the model (1) with  $\pi^* = \kappa^* + \eta^*$ .

We define the set  $\mathcal{S}$  of relevant instruments and the set  $\mathcal{V}$  of valid instruments as,

$$\mathcal{S} = \{ 1 \le j \le p_{\mathbf{z}} : \gamma_j^* \ne 0 \} \quad \text{and} \quad \mathcal{V} = \{ j \in \mathcal{S} : \pi_j^* = 0 \}.$$
(3)

The IVs belonging to S satisfy the IV assumption (A1). The set V is a subset of S and the IVs belonging to V satisfy the classical IV assumptions (A1)-(A3) simultaneously.

We now review the identification strategy under models (1) and (2). We plug in the treatment model (2) into the outcome model (1) and obtain the reduced-form model,

$$Y_{i} = Z_{i\cdot}^{\mathsf{T}} \Gamma^{*} + X_{i\cdot}^{\mathsf{T}} \Psi^{*} + \epsilon_{i} \quad \text{with} \quad \mathbf{E}(Z_{i} \cdot \epsilon_{i}) = \mathbf{0}, \quad \mathbf{E}(X_{i} \cdot \epsilon_{i}) = \mathbf{0},$$
  

$$D_{i} = Z_{i\cdot}^{\mathsf{T}} \gamma^{*} + X_{i\cdot}^{\mathsf{T}} \psi^{*} + \delta_{i} \quad \text{with} \quad \mathbf{E}(Z_{i} \cdot \delta_{i}) = \mathbf{0}, \quad \mathbf{E}(X_{i} \cdot \delta_{i}) = \mathbf{0},$$
(4)

where  $\Gamma^* = \beta^* \gamma^* + \pi^* \in \mathbb{R}^{p_z}$ ,  $\Psi^* = \beta^* \psi^* + \phi^* \in \mathbb{R}^{p_x}$ , and  $\epsilon_i = \beta^* \delta_i + e_i$ . We shall devise our methods under the model (4), which is induced by the models (1) and (2).

Since  $Z_i$  and  $X_i$  are uncorrelated with  $\epsilon_i$  and  $\delta_i$ , we can identify the reduced-form parameters  $\Gamma^*$  and  $\gamma^*$  in (4). However, since  $\pi^* \neq \mathbf{0}$ , the identification of  $\beta^*$  through solving the equation  $\Gamma^* = \beta^* \gamma^* + \pi^* \in \mathbb{R}^{p_z}$  requires extra assumptions. Kang et al. (2016); Bowden et al. (2016) proposed the following majority rule to identify  $\beta$  for  $\pi^* \neq \mathbf{0}$ .

CONDITION 1 (POPULATION MAJORITY RULE). More than half of the relevant IVs are valid; that is,  $|\mathcal{V}| > |\mathcal{S}|/2$ , where  $\mathcal{V}$  and  $\mathcal{S}$  are defined in (3).

Condition 1 requires that more than half of the relevant IVs are valid but does not directly require the knowledge of  $\mathcal{V}$ . For the *j*-th IV, we may identify the effect as  $\beta^{[j]} = \Gamma_j^* / \gamma_j^*$ . If the *j*-th IV is valid,  $\beta^{[j]} = \beta^*$ ; otherwise,  $\beta^{[j]} \neq \beta^*$ . Under Condition 1,  $\beta^*$  can be identified using the majority of  $\{\beta^{[j]}\}_{j\in \mathcal{S}}$ . Guo et al. (2018); Hartwig et al. (2017) proposed the following plurality rule as a weaker identification condition.

CONDITION 2 (POPULATION PLURALITY RULE). The number of valid IVs is larger than the number of invalid IVs with any given invalidity level  $\nu \neq 0$ , that is,

$$|\mathcal{V}| > \max_{
u 
eq 0} |\mathcal{I}_{
u}| \quad with \quad \mathcal{I}_{
u} = \left\{ j \in \mathcal{S} : \pi_j^* / \gamma_j^* = 
u 
ight\},$$

where the set  $\mathcal{V}$  of valid IVs is defined in (3).

The term  $\pi_j^*/\gamma_j^*$  represents the invalidity level:  $\pi_j^*/\gamma_j^* \neq 0$  indicates that the *j*-th IV violates assumptions (A2) and (A3).  $\mathcal{I}_{\nu}$  denotes the set of all IVs with the same invalidity level  $\nu$ . Note that  $\mathcal{V} = \mathcal{I}_0$ . Under the plurality rule,  $\beta^*$  can be identified using the largest cluster of  $\{\beta^{[j]}\}_{j\in\mathcal{S}}$ . We refer to Conditions 1 and 2 as *population* identification conditions since they are used to identify  $\beta^*$  with an infinite amount of data. We will propose finite-sample versions of Conditions 1 and 2 in the following Conditions 3 and 4, respectively.

We now present the data-dependent estimators of  $\gamma^*$  and  $\Gamma^*$  in the model (4). Define  $p = p_x + p_z, W = (Z, X) \in \mathbb{R}^{n \times p}$ , and  $\widehat{\Sigma} = \frac{1}{n} \sum_{i=1}^{n} W_i \cdot (W_i)^{\intercal}$ . We estimate  $\gamma^*$  and  $\Gamma^*$  by the Ordinary Least Squares (OLS) estimators, defined as

$$(\widehat{\Gamma}^{\mathsf{T}}, \widehat{\Psi}^{\mathsf{T}})^{\mathsf{T}} = (W^{\mathsf{T}}W)^{-1}W^{\mathsf{T}}Y \quad \text{and} \quad (\widehat{\gamma}^{\mathsf{T}}, \widehat{\psi}^{\mathsf{T}})^{\mathsf{T}} = (W^{\mathsf{T}}W)^{-1}W^{\mathsf{T}}D.$$
(5)

Under regularity conditions, as  $n \to \infty$ , the OLS estimators satisfy

$$\sqrt{n} \begin{pmatrix} \widehat{\Gamma} - \Gamma^* \\ \widehat{\gamma} - \gamma^* \end{pmatrix} \stackrel{d}{\to} N(\mathbf{0}, \operatorname{Cov}) \quad \text{with} \quad \operatorname{Cov} = \begin{pmatrix} \mathbf{V}^{\Gamma} & \mathbf{C} \\ \mathbf{C}^{\intercal} & \mathbf{V}^{\gamma} \end{pmatrix}, \tag{6}$$

where  $\mathbf{V}^{\Gamma} \in \mathbb{R}^{p_z \times p_z}$ ,  $\mathbf{V}^{\gamma} \in \mathbb{R}^{p_z \times p_z}$ , and  $\mathbf{C} \in \mathbb{R}^{p_z \times p_z}$  are explicitly defined in Lemma 1 in the supplement. Define the residues  $\hat{\epsilon}_i = Y_i - Z_i^{\mathsf{T}} \hat{\Gamma} - X_i^{\mathsf{T}} \hat{\Psi}$  and  $\hat{\delta}_i = D_i - Z_i^{\mathsf{T}} \hat{\gamma} - X_i^{\mathsf{T}} \hat{\psi}$ for  $1 \leq i \leq n$ . We estimate  $\mathbf{V}^{\Gamma}$ ,  $\mathbf{V}^{\gamma}$ , and  $\mathbf{C}$  in (6) by

$$\widehat{\mathbf{V}}^{\Gamma} = \left[\widehat{\Sigma}^{-1} \left(\frac{1}{n} \sum_{i=1}^{n} \widehat{\epsilon}_{i}^{2} W_{i} \cdot W_{i}^{\mathsf{T}}\right) \widehat{\Sigma}^{-1}\right]_{1:p_{z},1:p_{z}}, \quad \widehat{\mathbf{V}}^{\gamma} = \left[\widehat{\Sigma}^{-1} \left(\frac{1}{n} \sum_{i=1}^{n} \widehat{\delta}_{i}^{2} W_{i} \cdot W_{i}^{\mathsf{T}}\right) \widehat{\Sigma}^{-1}\right]_{1:p_{z},1:p_{z}}, \quad \widehat{\mathbf{C}} = \left[\widehat{\Sigma}^{-1} \left(\frac{1}{n} \sum_{i=1}^{n} \widehat{\epsilon}_{i} \widehat{\delta}_{i} W_{i} \cdot W_{i}^{\mathsf{T}}\right) \widehat{\Sigma}^{-1}\right]_{1:p_{z},1:p_{z}}, \quad (7)$$

where for a matrix  $\mathbf{A} \in \mathbb{R}^{p \times p}$ , we use  $\mathbf{A}_{1:p_z,1:p_z}$  to denote the  $p_z \times p_z$  submatrix containing the first  $p_z$  rows and columns of  $\mathbf{A}$ . The variance estimators in (7) are robust to the

heteroskedastic errors and referred to as the sandwich estimators (Eicker, 1967; Huber, 1967); see Chapter 4.2.3 of Wooldridge (2010) for details. We use the OLS estimators in (5) and the sandwich estimators in (7) as a prototype to discuss our proposed methods. Our proposed methods are effective for any reduced-form estimators satisfying (6). In Section A.3 in the supplement, we consider the high-dimensional setting with p > n and construct the debiased Lasso estimators  $\widehat{\Gamma}$  and  $\widehat{\gamma}$  satisfying (6).

# 3. IV Selection Errors and Non-uniform Inference

In this section, we demonstrate that even if the majority rule (Condition 1) or plurality rule (Condition 2) holds, the CIs by TSHT (Guo et al., 2018) and CIIV (Windmeijer et al., 2021) may be unreliable. The main idea of Guo et al. (2018) and Windmeijer et al. (2021) is to estimate  $\mathcal{V}$  by a set estimator  $\widehat{\mathcal{V}}$  and then identify  $\beta^*$  through the following expression or its weighted version,

$$\beta(\widehat{\mathcal{V}}) = \sum_{j \in \widehat{\mathcal{V}}} \Gamma_j^* \gamma_j^* / \sum_{j \in \widehat{\mathcal{V}}} (\gamma_j^*)^2.$$
(8)

When there are no selection errors (i.e.  $\hat{\mathcal{V}} = \mathcal{V}$ ), we have  $\beta(\hat{\mathcal{V}}) = \beta^*$ . The validity of the CIs by TSHT and CIIV requires  $\hat{\mathcal{V}}$  to recover  $\mathcal{V}$  correctly. However, there are chances to make mistakes in estimating  $\mathcal{V}$  in finite samples, and the CIs by TSHT and CIIV are unreliable when invalid IVs are included in  $\hat{\mathcal{V}}$ . The IV selection error leads to a bias in identifying  $\beta^*$  with  $\beta(\hat{\mathcal{V}})$ . Even if  $\hat{\mathcal{V}}$  used in (8) is selected in a data-dependent way, the target causal effect  $\beta^*$  is fixed, which is a main difference from the post-selection inference literature (Berk et al., 2013; Lee et al., 2016; Leeb and Pötscher, 2005, e.g.). We provide more detailed discussions in Section A.1 in the supplement.

In the following, we define "locally invalid IVs" as invalid IVs that are hard to be separated from valid IVs with a given amount of data. For  $j, k \in S$ , define

$$\mathbf{T}_{j,k} \coloneqq \min\{\mathbf{T}_{j,k}^{0}, \mathbf{T}_{k,j}^{0}\} \quad \text{with} \quad \mathbf{T}_{j,k}^{0} = \sqrt{\frac{1}{n} \left(\mathbf{R}_{k,k}^{[j]} / [\gamma_{k}^{*}]^{2} + \mathbf{R}_{j,j}^{[j]} / [\gamma_{j}^{*}]^{2} - 2\mathbf{R}_{j,k}^{[j]} / [\gamma_{k}^{*}\gamma_{j}^{*}]\right)},$$
(9)

where  $\mathbf{R}^{[j]} = \mathbf{V}^{\Gamma} + (\beta^{[j]})^2 \mathbf{V}^{\gamma} - 2\beta^{[j]}\mathbf{C}$  and  $\beta^{[j]} = \Gamma_j^*/\gamma_j^*$ . As shown in the following Proposition 2, if the absolute difference between  $\pi_j^*/\gamma_j^*$  and  $\pi_k^*/\gamma_k^*$  for  $j, k \in \mathcal{S}$  is above  $2\sqrt{\log n} \cdot \mathbf{T}_{j,k}$ , then we can tell that the *j*-th and *k*-th IVs have different invalidity levels. Particularly, the term  $\gamma_k^* \mathbf{T}_{j,k}^0$  represents the standard error of estimating  $\pi_k^*$  by  $\widehat{\Gamma}_k - \widehat{\gamma}_k \widehat{\beta}^{[j]}$ where  $\widehat{\beta}^{[j]} = \widehat{\Gamma}_j/\widehat{\gamma}_j$  denotes the causal effect estimator by assuming the *j*-th IV to be valid. By symmetry,  $\gamma_j^* \mathbf{T}_{k,j}^0$  denotes the standard error of estimating  $\pi_j^*$  by  $\widehat{\Gamma}_j - \widehat{\gamma}_j \widehat{\beta}^{[k]}$ . We now formally define locally invalid IVs.

DEFINITION 1 (LOCALLY INVALID IV). For  $j \in S$ , the *j*-th IV is locally invalid if

$$0 < |\pi_j^*/\gamma_j^*| < s_j(n) \quad with \quad s_j(n) \coloneqq 2\sqrt{\log n} \cdot \max_{k \in \mathcal{V}} |\mathbf{T}_{j,k}|.$$

where  $\mathbf{T}_{j,k}$  is defined in (9).

The definition of locally invalid IVs depends on the invalidity level  $\pi_j^*/\gamma_j^*$  and the separation level  $s_j(n)$ , which stands for the uncertainty level in separating the *j*-th IV

and valid IVs. We show in the following Proposition 2 that the *j*-th IV, if invalid, can be separated from valid IVs if  $|\pi_j^*/\gamma_j^*| \ge s_j(n)$ . The separation level  $s_j(n)$  is of the order  $\sqrt{\log n/n}$  if all of  $\{\gamma_j^*\}_{j\in\mathcal{S}}$  are constants. The large sample size enhances the power of detecting invalid IVs. For a sufficiently large *n*, the set of locally invalid IVs becomes empty since  $s_j(n) \to 0$ . Definition 1 is related to the local violation of IV exogeneity assumptions and valid moment conditions studied in Caner et al. (2018); Berkowitz et al. (2012); Guggenberger (2012); Hahn and Hausman (2005).

The theoretical results of TSHT (Guo et al., 2018) or CIIV (Windmeijer et al., 2021) essentially assume that there are no locally invalid IVs; see Assumption 8 in Guo et al. (2018). However, the absence of locally invalid IVs may not properly accommodate real data analysis with a finite sample. For a given sample size n, there are chances that an invalid IV with  $|\pi_j^*/\gamma_j^*| < s_j(n)$  is taken as valid by mistake. We now consider a numerical example and demonstrate that the coverage levels of CIs by TSHT and CIIV may be below the nominal level when locally invalid IVs exist.

EXAMPLE 1 (SETTING **S2** IN SECTION 7). For the models (1) and (2), set  $\gamma^* = 0.5 \cdot \mathbf{1}_{10}$  and  $\pi^* = (\mathbf{0}_4^\mathsf{T}, \tau/2, \tau/2, -1/3, -2/3, -1, -4/3)^\mathsf{T}$ . The plurality rule is satisfied with  $|\mathcal{V}| = 4 > \max_{v \neq 0} |\mathcal{I}_v| = 2$ . We vary  $\tau$  across {0.025, 0.05, 0.075, 0.1, 0.2, 0.3, 0.4, 0.5}.  $s_j(n)$  for j = 5, 6 in Definition 1 takes the value 0.96 for n = 500 and 0.53 for n = 2000.

In this example, the fifth and sixth IVs (with a small  $\tau$ ) are locally invalid IVs, which are hard to detect for n = 500, 2000. The empirical coverage is reported in Figure 2. For a small n and  $\tau$ , the estimated sets  $\hat{\mathcal{V}}$  by TSHT and CIIV often contain locally invalid IVs, and the coverage levels of TSHT and CIIV are below 95%. There are nearly no locally invalid IVs for n = 2000 and  $\tau = 0.5$ , and the CIs by TSHT and CIIV achieve the nominal level 95%. For  $\tau = 0.1$ , with n increasing from 500 to 2000, the fifth and sixth IVs may still be included in  $\hat{\mathcal{V}}$ . Consequently, the bias due to the locally invalid IVs remains unchanged, and the empirical coverage levels of TSHT and CIIV decrease since the standard errors get smaller with a larger n. In contrast, our proposed sampling CI in the following Algorithm 3 and the Union interval in Kang et al. (2020) achieve the desired coverage at the expense of wider intervals. Our proposed sampling CIs are significantly shorter than the Union intervals.

We introduce an oracle bias-aware CI as the benchmark when IV selection errors exist. The oracle bias-aware CI serves as a better benchmark than the oracle CI assuming the knowledge of  $\mathcal{V}$  since it accounts for the IV selection error. For the TSHT estimator  $\hat{\beta}$  and its standard error  $\operatorname{SE}(\hat{\beta})$ , we assume  $(\hat{\beta} - \beta^*)/\operatorname{SE}(\hat{\beta}) \xrightarrow{d} N(b, 1)$  with *b* denoting the asymptotic bias. Following (7) in Armstrong et al. (2020), we leverage the oracle knowledge of  $|\mathbf{E}\hat{\beta} - \beta^*|$  and form the oracle bias-aware CI as

$$\left(\widehat{\beta} - \chi, \widehat{\beta} + \chi\right) \quad \text{with} \quad \chi = \widehat{\operatorname{SE}}(\widehat{\beta}) \cdot \sqrt{\operatorname{cv}_{\alpha}(|\mathbf{E}\widehat{\beta} - \beta^*|^2/\widehat{\operatorname{SE}}^2(\widehat{\beta}))}, \tag{10}$$

where  $\widehat{\operatorname{SE}}(\widehat{\beta})$  is the empirical standard error computed over 500 simulations and  $\operatorname{cv}_{\alpha}(B^2)$  is the  $1 - \alpha$  quantile of the  $\chi^2$  distribution with 1 degree of freedom and non-centrality parameter  $B^2$ . In Figure 2, the oracle bias-aware CI achieves the desired coverage, and the sampling CI has a comparable length to the oracle bias-aware CI.



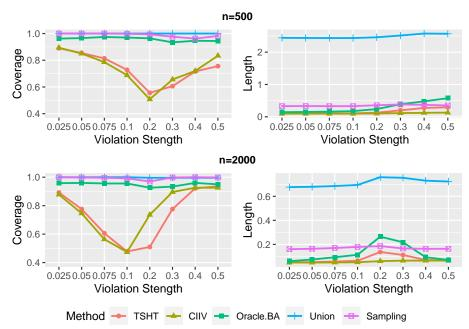


Fig. 2: Empirical coverage and average lengths for **Example 1** with  $\tau$  varying across {0.025, 0.05, 0.075, 0.1, 0.2, 0.3, 0.4, 0.5}. TSHT, CIIV, and Union stand for the CIs by Guo et al. (2018), Windmeijer et al. (2021), and Kang et al. (2020), respectively. Oracle BA stands for the oracle bias-aware CI in (10). Sampling represents our proposed sampling CI in Algorithm 3.

# 4. Searching and Sampling: Robust Inference Methods under Majority Rule

In this section, we focus on the majority rule setting and generalize the proposed methods to the plurality rule in Section 5. Our proposed procedure consists of two stages as an analogy to TSLS. We fit the treatment model in the first stage and select strong IVs; see Section 4.1. In the second stage, we propose novel searching and sampling CIs in Sections 4.2 to 4.4, which are robust to the mistakes in separating valid and invalid IVs.

#### 4.1. First-stage selection and the finite-sample majority rule

Following Guo et al. (2018), we estimate S by applying the first-stage hard thresholding (Donoho and Johnstone, 1994) to the reduced-form estimator  $\hat{\gamma}$  defined in (5),

$$\widehat{\mathcal{S}} = \left\{ 1 \le j \le p_{\mathbf{z}} : |\widehat{\gamma}_j| \ge \sqrt{\log n} \cdot \sqrt{\widehat{\mathbf{V}}_{jj}^{\gamma}/n} \right\},\tag{11}$$

with  $\widehat{\mathbf{V}}^{\gamma}$  defined in (7). The main purpose of (11) is to estimate the set of relevant IVs and screen out IVs weakly associated with the treatment. The term  $\sqrt{\log n}$  is introduced to adjust for the multiplicity of testing  $p_z$  hypothesis; see more discussions in the following Remark 1. The screening step in (11) guarantees the robustness of our proposal when some IVs are weakly associated with the treatment. With a high probability, our estimated set  $\widehat{S}$  in (11) belongs to S and contains the set  $\mathcal{S}_{str}$  of strongly relevant IVs, defined as

$$\mathcal{S}_{\rm str} = \left\{ 1 \le j \le p_{\rm z} : \left| \gamma_j^* \right| \ge 2\sqrt{\log n} \cdot \sqrt{\mathbf{V}_{jj}^{\gamma}/n} \right\} \quad \text{with } \mathbf{V}^{\gamma} \text{ defined in (6).}$$
(12)

The set  $S_{\text{str}}$  contains the *j*-th IV if its individual strength  $|\gamma_j^*|$  is well above its estimation accuracy  $\sqrt{\mathbf{V}_{jj}^{\gamma}/n}$ . The factor 2 in (12) ensures that the individual IV strength is sufficiently large such that the *j*-th IV can be included in the set  $\widehat{S}$  defined in (11); see more detailed discussion in Section A.2 in the supplement.

We now modify Condition 1 to accommodate the finite-sample uncertainty.

CONDITION 3. (Finite-sample Majority Rule) More than half of the relevant IVs are strongly relevant and valid, that is,  $|\mathcal{V} \cap \mathcal{S}_{str}| > |\mathcal{S}|/2$ , where  $\mathcal{S}$  and  $\mathcal{V}$  are defined in (3) and  $\mathcal{S}_{str}$  is defined in (12).

When the sample size n is small, Condition 3 is slightly stronger than Condition 1. When  $n \to \infty$  and the IV strengths  $\{\gamma_j^*\}_{1 \le j \le p_z}$  do not change with n, the set  $\mathcal{S}_{str}$  converges to  $\mathcal{S}$  and Condition 3 is asymptotically the same as Condition 1.

REMARK 1. There are other choices of the threshold level in (11). We can replace  $\sqrt{\log n}$  in (11) and (12) by any f(n) satisfying  $f(n) \to \infty$  with  $n \to \infty$  and  $f(n) > \sqrt{2\log p_z}$ . Guo et al. (2018) used  $f(n) = \sqrt{2.01 \log \max\{n, p_z\}}$ , which is applicable in both low and high dimensions. In Section B.1 in the supplement, we consider the settings with weak IVs and demonstrate that our proposed methods have nearly the same performance with both the thresholds in (11) and that in Guo et al. (2018).

# 4.2. The searching confidence interval

In the following, we restrict our attention to the estimated set  $\hat{S}$  of relevant IVs and leverage Condition 3 to devise the searching CI for  $\beta^*$ . The main idea is to search for  $\beta$ values that lead to the majority of the instruments being detected as valid. The searching idea is highly relevant to the Anderson-Rubin test (Anderson and Rubin, 1949) for the weak IV problem, which searches for a range of  $\beta$  values leading to a sufficiently small  $\chi^2$  test statistic; see the following Remark 2 for more discussions.

For any given  $\beta \in \mathbb{R}$ , we apply the relation  $\Gamma_j^* = \beta^* \gamma_j^* + \pi_j^*$  and construct the initial estimator of  $\pi_j^*$  as  $\widehat{\Gamma}_j - \beta \widehat{\gamma}_j$ . The estimation error of  $\widehat{\Gamma}_j - \beta \widehat{\gamma}_j$  is decomposed as,

$$(\widehat{\Gamma}_j - \beta \widehat{\gamma}_j) - \pi_j^* = \widehat{\Gamma}_j - \Gamma_j^* - \beta (\widehat{\gamma}_j - \gamma_j^*) + (\beta^* - \beta) \gamma_j^*.$$
(13)

When  $\beta = \beta^*$ , the above estimation error is further simplied as  $\widehat{\Gamma}_j - \Gamma_j^* - \beta(\widehat{\gamma}_j - \gamma_j^*)$ . We quantify the uncertainty of  $\{\widehat{\Gamma}_j - \Gamma_j^* - \beta(\widehat{\gamma}_j - \gamma_j^*)\}_{j \in \widehat{S}}$  by the following union bound,

$$\liminf_{n \to \infty} \mathbb{P}\left[\max_{j \in \widehat{\mathcal{S}}} \frac{|\widehat{\Gamma}_j - \Gamma_j^* - \beta(\widehat{\gamma}_j - \gamma_j^*)|}{\sqrt{(\widehat{\mathbf{V}}_{jj}^{\Gamma} + \beta^2 \widehat{\mathbf{V}}_{jj}^{\gamma} - 2\beta \widehat{\mathbf{C}}_{jj})/n}} \le \Phi^{-1} \left(1 - \frac{\alpha}{2|\widehat{\mathcal{S}}|}\right)\right] \ge 1 - \alpha, \quad (14)$$

where  $\alpha \in (0, 1)$  and  $\Phi^{-1}$  is the inverse CDF of the standard normal distribution. By rescaling (14), we construct the following threshold for  $\widehat{\Gamma}_j - \Gamma_j^* - \beta(\widehat{\gamma}_j - \gamma_j^*)$  with  $j \in \widehat{S}$ ,

$$\widehat{\rho}_{j}(\beta) \coloneqq \Phi^{-1}\left(1 - \frac{\alpha}{2|\widehat{\mathcal{S}}|}\right) \cdot \sqrt{(\widehat{\mathbf{V}}_{jj}^{\Gamma} + \beta^{2}\widehat{\mathbf{V}}_{jj}^{\gamma} - 2\beta\widehat{\mathbf{C}}_{jj})/n}.$$
(15)

We further apply the hard thresholding to  $\{\widehat{\Gamma}_j - \beta \widehat{\gamma}_j\}_{j \in \widehat{S}}$  and estimate  $\pi_j^*$  by

$$\widehat{\pi}_{j}(\beta) = \left(\widehat{\Gamma}_{j} - \beta\widehat{\gamma}_{j}\right) \cdot \mathbf{1}\left(\left|\widehat{\Gamma}_{j} - \beta\widehat{\gamma}_{j}\right| \ge \widehat{\rho}_{j}(\beta)\right) \quad \text{for} \quad j \in \widehat{\mathcal{S}}.$$
(16)

If  $\beta = \beta^*$ , the hard thresholding in (16) guarantees  $\widehat{\pi}_j(\beta^*) = 0$  for  $j \in \mathcal{V}$  with probability larger than  $1 - \alpha$ . For any  $\beta \in \mathbb{R}$ , we can construct the vector  $\widehat{\pi}_{\widehat{\mathcal{S}}}(\beta) = (\widehat{\pi}_j(\beta))_{j \in \widehat{\mathcal{S}}}$  and calculate the number of non-zero entries in  $\widehat{\pi}_{\widehat{\mathcal{S}}}(\beta)$ , denoted as  $\|\widehat{\pi}_{\widehat{\mathcal{S}}}(\beta)\|_0$ . Due to the hard thresholding,  $\widehat{\pi}_{\widehat{\mathcal{S}}}(\beta)$  can be a sparse vector and  $\|\widehat{\pi}_{\widehat{\mathcal{S}}}(\beta)\|_0$  stands for the number of invalid IVs corresponding to the given  $\beta$  value.

We search for a range of  $\beta$  such that the number of invalid IVs is below  $|\widehat{\mathcal{S}}|/2$ ,

$$\operatorname{CI}^{\operatorname{sear}} \coloneqq \left\{ \beta \in \mathbb{R} : \|\widehat{\pi}_{\widehat{\mathcal{S}}}(\beta)\|_{0} < |\widehat{\mathcal{S}}|/2 \right\}.$$
(17)

The above searching CI is valid since Condition 3 implies that  $\|\widehat{\pi}_{\widehat{S}}(\beta^*)\|_0 < |\widehat{S}|/2$  with probability  $1-\alpha$ ; see equation (56) in the supplement. We consider the following example and illustrate the construction of CI<sup>sear</sup> in Figure 3.

EXAMPLE 2. Generate the models (1) and (2) with no baseline covariates, set  $\beta^* = 1$ ,  $n = 2000, \ \gamma_j^* = 0.5 \cdot \mathbf{1}_{10} \ and \ \pi^* = (\mathbf{0}_6^{\mathsf{T}}, 0.05, 0.05, -0.5, -1)^{\mathsf{T}}$ . In Figure 3, we plot  $|\widehat{\mathcal{S}}| - \|\widehat{\pi}_{\widehat{\mathcal{S}}}(\beta)\|_0$  over different  $\beta$  and the red interval (0.914, 1.112) covers  $\beta^* = 1$ .

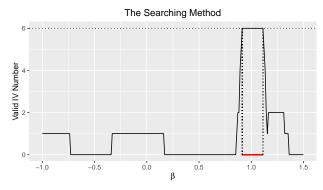


Fig. 3: The x-axis plots a range of  $\beta$  values, and the y-axis plots the number of valid IVs (i.e.,  $|\widehat{\mathcal{S}}| - \|\widehat{\pi}_{\widehat{\mathcal{S}}}(\beta)\|_0$ ) for every given  $\beta$ . The red interval (0.914, 1.112) denotes CI<sup>sear</sup> in (17).

REMARK 2. The proposed searching idea is related to but different from the Anderson-Rubin test (Anderson and Rubin, 1949) for the weak IV problem. In (17), we use the sparsity as the test statistic and invert the sparsity level to determine the confidence region for  $\beta^*$ . Our inverted test statistics  $\|\hat{\pi}_{\hat{S}}(\beta)\|_0$  is a discrete function of  $\beta$ , and its limiting distribution is not standard, which is fundamentally different from the  $\chi^2$ statistics used in AR test; see Figure 3. Due to the discreteness of the test statistics, the searching interval in (17) can be a union of disjoint intervals.

#### 4.3. Efficient implementation of the searching CI

We propose a computationally efficient implementation of  $CI^{sear}$  in (17). To implement (17), we can enumerate all values of  $\beta$  and calculate  $\|\widehat{\pi}_{\widehat{S}}(\beta)\|_0$ . However, the enumeration

method for constructing CI<sup>sear</sup> can be time-consuming if there is a huge amount of  $\beta$  values. To improve the computational efficiency, we construct an initial set [L, U] such that  $\mathbb{P}(\beta^* \in [L, U]) \to 1$  and construct a grid set with the grid size  $n^{-a}$  for a > 1/2. Then we discretize [L, U] into the following grid set,

$$\mathcal{B} = \{\beta_1, \beta_2, \cdots, \beta_K\} \quad \text{with } \beta_1 = L, \ \beta_K = U, \ |\beta_{j+1} - \beta_j| = n^{-a} \text{ for } 1 \le j \le K-2, \ (18)$$

and  $|\beta_K - \beta_{K-1}| \leq n^{-a}$ . The reason for requiring a > 1/2 is to ensure that the approximation error due to interval discretization is smaller than the parametric rate  $n^{-1/2}$ . Importantly, the constructed confidence interval is almost invariant to the choices of [L, U] and the grid size  $n^{-a}$  as long as [L, U] contains  $\beta^*$  and a > 1/2. Throughout the paper, we choose the default grid size  $n^{-0.6}$  and present the follow-

Throughout the paper, we choose the default grid size  $n^{-0.6}$  and present the following default construction of the initial range [L, U]. For  $j \in \widehat{S}$ , we estimate  $\beta^*$  by the ratio  $\widehat{\Gamma}_j/\widehat{\gamma}_j$  and estimate its variance by  $\widehat{\operatorname{Var}}\left(\widehat{\Gamma}_j/\widehat{\gamma}_j\right) = \frac{1}{n}\left(\widehat{\mathbf{V}}_{jj}^{\Gamma}/\widehat{\gamma}_j^2 + \widehat{\mathbf{V}}_{jj}^{\gamma}\widehat{\Gamma}_j^2/\widehat{\gamma}_j^4 - 2\widehat{\mathbf{C}}_{jj}\widehat{\Gamma}_j/\widehat{\gamma}_j^3\right)$ . We then construct L and U as

$$L = \min_{j \in \widehat{\mathcal{S}}} \left\{ \widehat{\Gamma}_j / \widehat{\gamma}_j - \sqrt{\log n \cdot \widehat{\operatorname{Var}}\left(\widehat{\Gamma}_j / \widehat{\gamma}_j\right)} \right\}, \ U = \max_{j \in \widehat{\mathcal{S}}} \left\{ \widehat{\Gamma}_j / \widehat{\gamma}_j + \sqrt{\log n \cdot \widehat{\operatorname{Var}}\left(\widehat{\Gamma}_j / \widehat{\gamma}_j\right)} \right\},$$
(19)

where  $\sqrt{\log n}$  is used to adjust for multiplicity. This initial range has been discussed in Section 3 of Windmeijer et al. (2021).

With the grid set defined in (18), we modify (17) and propose the following computationally efficient implementation,

$$\widehat{\mathrm{CI}}^{\mathrm{sear}} = \begin{bmatrix} \min_{\{\beta \in \mathcal{B} : \|\widehat{\pi}_{\widehat{\mathcal{S}}}(\beta)\|_{0} < |\widehat{\mathcal{S}}|/2\}} \beta, & \max_{\{\beta \in \mathcal{B} : \|\widehat{\pi}_{\widehat{\mathcal{S}}}(\beta)\|_{0} < |\widehat{\mathcal{S}}|/2\}} \beta \end{bmatrix}.$$
(20)

Instead of searching over the real line as in (17), we restrict to the grid set  $\mathcal{B}$  defined in (18) and (19) and search for the smallest and largest grid value such that more than half of the relevant IVs are valid. In contrast to  $CI^{sear}$  in (17),  $\widehat{CI}^{sear}$  is guaranteed to be an interval. In Section A.6 in the supplement, we compare  $\widehat{CI}^{sear}$  and  $CI^{sear}$  and find that both intervals guarantee the coverage properties and achieve similar lengths.

We summarize the construction of searching CI in Algorithm 1.

Algorithm 1 Searching CI (Uniform Inference under Majority Rule)

**Input:** Outcome  $Y \in \mathbb{R}^n$ ; Treatment  $D \in \mathbb{R}^n$ ; IVs  $Z \in \mathbb{R}^{n \times p_z}$ ; Covariates  $X \in \mathbb{R}^{n \times p_x}$ ; Significance level  $\alpha \in (0, 1)$ .

**Output:** Confidence interval  $\widehat{Cl}^{sear}$ ; Majority rule check  $R \in \{0, 1\}$ .

- 1: Construct  $\widehat{\Gamma} \in \mathbb{R}^{p_z}, \widehat{\gamma} \in \mathbb{R}^{p_z}$  as in (5) and  $\widehat{\mathbf{V}}^{\Gamma}, \widehat{\mathbf{V}}^{\gamma}$  and  $\widehat{\mathbf{C}}$  as in (7);
- 2: Construct  $\widehat{S}$  as in (11);

- $\triangleright$  First-stage selection
- 3: Construct L and U as in (19);
- 4: Construct the grid set  $\mathcal{B}$  as in (18) with a = 0.6;
- 5: Construct  $\{\widehat{\pi}_j(\beta)\}_{j\in\widehat{\mathcal{S}},\beta\in\mathcal{B}}$  as in (16);
- 6: Construct  $\widehat{\operatorname{CI}}^{\operatorname{sear}}$  as in (20) and set  $R = \mathbf{1}(\widehat{\operatorname{CI}}^{\operatorname{sear}} \neq \emptyset)$ .  $\triangleright$  Searching CI

When the majority rule is violated, there is no  $\beta$  such that  $\|\widehat{\pi}_{\widehat{S}}(\beta)\|_0 < |\widehat{S}|/2$  and  $\widehat{CI}^{\text{sear}}$  in (20) is empty. This indicates that the majority rule is violated, which can be

used as a partial check of the majority rule. Moreover, Algorithm 1 can be implemented with the summary statistics  $\widehat{\Gamma}$ ,  $\widehat{\gamma}$  and  $\widehat{\mathbf{V}}^{\Gamma}$ ,  $\widehat{\mathbf{V}}^{\gamma}$ ,  $\widehat{\mathbf{C}}$ , which are the inputs for steps 2 to 6 of Algorithm 1.

#### 4.4. The Sampling CI

In this subsection, we devise a novel sampling method to improve the precision of the searching CI. Conditioning on the observed data, we resample  $\{\widehat{\Gamma}^{[m]}, \widehat{\gamma}^{[m]}\}_{1 \le m \le M}$  as

$$\begin{pmatrix} \widehat{\Gamma}^{[m]} \\ \widehat{\gamma}^{[m]} \end{pmatrix} \stackrel{\text{i.i.d.}}{\sim} N\left[ \begin{pmatrix} \widehat{\Gamma} \\ \widehat{\gamma} \end{pmatrix}, \begin{pmatrix} \widehat{\mathbf{V}}^{\Gamma}/n & \widehat{\mathbf{C}}/n \\ \widehat{\mathbf{C}}^{\intercal}/n & \widehat{\mathbf{V}}^{\gamma}/n \end{pmatrix} \right] \quad \text{for} \quad 1 \le m \le M,$$
(21)

where M denotes the resampling size (with the default value 1000),  $\hat{\gamma}$  and  $\hat{\Gamma}$  are defined in (5), and  $\hat{\mathbf{V}}^{\Gamma}$ ,  $\hat{\mathbf{C}}$  and  $\hat{\mathbf{V}}^{\gamma}$  are defined in (7).

For  $1 \leq m \leq M$ , we use  $\{\widehat{\Gamma}^{[m]}, \widehat{\gamma}^{[m]}\}$  to replace  $\{\widehat{\Gamma}, \widehat{\gamma}\}$  and implement Algorithm 1 to construct a searching CI. We refer to this CI as the *m*-th sampled searching CI. In implementing Algorithm 1, we decrease the thresholding level used in the hard thresholding step of estimating  $\pi^*$ . Consequently, each sampled searching CI can be much shorter than the original searching CI; see the following Figure 4. Our proposal of decreasing the threshold relies on the following observation: there exists  $1 \leq m^* \leq M$  such that

$$\max_{j\in\widehat{\mathcal{S}}} \frac{|\widehat{\Gamma}_{j}^{[m^{*}]} - \Gamma_{j}^{*} - \beta(\widehat{\gamma}_{j}^{[m^{*}]} - \gamma_{j}^{*})|}{\sqrt{(\widehat{\mathbf{V}}_{jj}^{\Gamma} + \beta^{2}\widehat{\mathbf{V}}_{jj}^{\gamma} - 2\beta\widehat{\mathbf{C}}_{jj})/n}} \leq \lambda \cdot \Phi^{-1} \left(1 - \frac{\alpha}{2|\widehat{\mathcal{S}}|}\right) \quad \text{with} \quad \lambda \asymp \left(\frac{\log n}{M}\right)^{\frac{1}{2|\widehat{\mathcal{S}}|}}.$$
(22)

The rigorous statement is provided in the following Proposition 1. Compared with (14), the upper bound in (22) is shrunk by a factor  $\lambda$ , which is close to zero with a large M (e.g., M = 1000). If we had access to  $\{\widehat{\Gamma}^{[m^*]}, \widehat{\gamma}^{[m^*]}\}$ , we could use a much smaller threshold level in constructing the searching CI.

We now provide the complete details about constructing the sampling CI. We firstly consider that the tuning parameter  $\lambda$  in (22) is given and will present a data-dependent way of choosing  $\lambda$  in the following Remark 3. Motivated by (22), we multiply the threshold level by  $\lambda$  and implement Algorithm 1 for each of  $\{\widehat{\Gamma}^{[m]}, \widehat{\gamma}^{[m]}\}_{1 \leq m \leq M}$ . That is, for  $1 \leq m \leq M$ , we modify (16) and estimate  $\pi_{\widehat{s}}^*$  by

$$\widehat{\pi}_{j}^{[m]}(\beta,\lambda) = \left(\widehat{\Gamma}_{j}^{[m]} - \beta\widehat{\gamma}_{j}^{[m]}\right) \cdot \mathbf{1}\left(\left|\widehat{\Gamma}_{j}^{[m]} - \beta\widehat{\gamma}_{j}^{[m]}\right| \ge \lambda \cdot \widehat{\rho}_{j}(\beta)\right) \quad \text{for} \quad j \in \widehat{\mathcal{S}},$$
(23)

with  $\hat{\rho}_j(\beta)$  defined in (15). We apply (20) and construct the *m*-th sampled searching CI as  $[\beta_{\min}^{[m]}(\lambda), \beta_{\max}^{[m]}(\lambda)]$  with

$$\beta_{\min}^{[m]}(\lambda) = \min_{\left\{\beta \in \mathcal{B}: \|\widehat{\pi}_{\widehat{\mathcal{S}}}^{[m]}(\beta,\lambda)\|_{0} < |\widehat{\mathcal{S}}|/2\right\}} \beta \quad \text{and} \quad \beta_{\max}^{[m]}(\lambda) = \max_{\left\{\beta \in \mathcal{B}: \|\widehat{\pi}_{\widehat{\mathcal{S}}}^{[m]}(\beta,\lambda)\|_{0} < |\widehat{\mathcal{S}}|/2\right\}} \beta.$$
(24)

Similarly to (20), we set  $[\beta_{\min}^{[m]}(\lambda), \beta_{\max}^{[m]}(\lambda)] = \emptyset$  if there is no  $\beta$  such that  $\|\widehat{\pi}^{[m]}(\beta, \lambda)\|_0 < |\widehat{\mathcal{S}}|/2$ . We aggregate the M searching CIs and propose the following sampling CI:

$$CI^{samp} = \left[\min_{m \in \mathcal{M}} \beta_{\min}^{[m]}(\lambda), \max_{m \in \mathcal{M}} \beta_{\max}^{[m]}(\lambda)\right],$$
(25)

#### Uniform Inference with Invalid Instruments 13

where the index set  $\mathcal{M} = \{1 \leq m \leq M : [\beta_{\min}^{[m]}(\lambda), \beta_{\max}^{[m]}(\lambda)] \neq \emptyset\}$  contains all indexes m corresponding to non-empty  $[\beta_{\min}^{[m]}(\lambda), \beta_{\max}^{[m]}(\lambda)]$ . In Figure 4, we demonstrate the sampling CI in (25) using Example 2. Many of the M sampled searching CIs are empty, and the non-empty ones can be much shorter than the searching CI. Consequently, the sampling CI (in red) is much shorter than the searching CI (in blue).

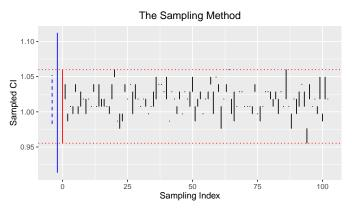


Fig. 4: The axis corresponds to sampling indexes  $\{1, 2, \dots, 102\}$  (after re-ordering), and the y-axis reports the sampled CIs. The red interval is  $CI^{samp} = (0.955, 1.060)$ , the blue interval is  $\widehat{\mathrm{CI}}^{\mathrm{sear}} = (0.914, 1.112)$ , and the blue dashed interval is the oracle CI (0.983, 1.052) with prior information on valid IVs.

An important reason for the sampling method improving the precision is that the test statistics  $\|\widehat{\pi}_{\widehat{s}}(\beta)\|_0$  used for constructing the searching CI in (20) is a discrete function of  $\beta$ , and the limiting distribution of the test statistics is not standard.

We summarize the sampling CI in Algorithm 2 and will provide two remarks about the implementation of Algorithm 2.

#### Algorithm 2 Sampling CI (Uniform Inference under Majority Rule)

**Input:** Outcome  $Y \in \mathbb{R}^n$ ; Treatment  $D \in \mathbb{R}^n$ ; IVs  $Z \in \mathbb{R}^{n \times p_z}$ ; Covariates  $X \in \mathbb{R}^{n \times p_x}$ ; Sampling number M=1000;  $\lambda = c_* (\log n/M)^{1/(2|\widehat{S}|)}$ ; Significance level  $\alpha \in (0,1)$ **Output:** Confidence interval CI<sup>samp</sup>

- 1: Implement steps 1 to 4 as in Algorithm 1;
- 2: for  $m \leftarrow 1$  to M do
- Sample  $\widehat{\Gamma}^{[m]}$  and  $\widehat{\gamma}^{[m]}$  as in (21); 3:
- 4:
- Compute  $\{\widehat{\pi}_{j}^{[m]}(\beta,\lambda)\}_{j\in\widehat{S},\beta\in\mathcal{B}}$  as in (23); Compute  $\beta_{\min}^{[m]}(\lambda)$  and  $\beta_{\max}^{[m]}(\lambda)$  in (24); 5:

```
6: end for
```

7: Construct  $CI^{samp}$  as in (25)

```
▷ Sampling CI
```

REMARK 3 (TUNING PARAMETER SELECTION FOR SAMPLING). We demonstrate in Section B.2 in the supplement that the sampling CIs in Algorithm 2 do not materially change with different choices of L, U, a and the resampling number M. The following Theorem 2 suggests the form of the tuning parameter  $\lambda$  as  $c_* (\log n/M)^{1/(2|\widehat{S}|)}$ . We

present a data-dependent way to specify the constant  $c_*$ . If the  $\lambda$  value is too small, very few of the resampled reduced-form estimators will pass the majority rule and most of the M = 1000 sampled intervals will be empty. Hence, the proportion of the nonempty intervals indicates whether  $\lambda$  is large enough. We start with a small value  $\lambda =$  $1/6 \cdot (\log n/M)^{1/(2|\hat{S}|)}$  and increase the value of  $\lambda$  by a factor of 1.25 until more than prop = 10% of the M = 1000 intervals are non-empty. We choose the smallest  $\lambda$  value achieving this and use this  $\lambda$  value to implement Algorithm 2.

REMARK 4 (ALTERNATIVE AGGREGATION). We may combine the sampled CIs as  $\operatorname{CI}_0^{\operatorname{samp}} = \bigcup_{m=1}^M [\beta_{\min}^{[m]}(\lambda), \beta_{\max}^{[m]}(\lambda)]$ . Since  $\operatorname{CI}_0^{\operatorname{samp}}$  may not be an interval due to its definition, we focus on  $\operatorname{CI}^{\operatorname{samp}}$  defined in (25). In addition, we may filter out  $\{\widehat{\gamma}^{[m]}, \widehat{\Gamma}^{[m]}\}_{1 \leq m \leq M}$  near the boundary of the sampling distribution in (21). Particularly, define

$$\mathcal{M}_{0} = \left\{ 1 \le m \le M : \max_{j \in \widehat{\mathcal{S}}} \max\left\{ \left| \widehat{\gamma}_{j}^{[m]} - \widehat{\gamma}_{j} \right| / \sqrt{\widehat{\mathbf{V}}_{jj}^{\gamma} / n}, \left| \widehat{\Gamma}_{j}^{[m]} - \widehat{\Gamma}_{j} \right| / \sqrt{\widehat{\mathbf{V}}_{jj}^{\Gamma} / n} \right\} \le 1.1 \Phi^{-1} \left( 1 - \frac{\alpha_{0}}{4|\widehat{\mathcal{S}}|} \right) \right\}$$

with  $\alpha_0 = 0.05$ . We modify (25) and construct the sampling CI as

$$\operatorname{CI}^{\operatorname{samp}}(\mathcal{M}_0) = \left[\min_{m \in \mathcal{M}'} \beta_{\min}^{[m]}(\lambda), \max_{m \in \mathcal{M}'} \beta_{\max}^{[m]}(\lambda)\right],$$
(26)

with the index set  $\mathcal{M}' = \{m \in \mathcal{M}_0 : [\beta_{\min}^{[m]}(\lambda), \beta_{\max}^{[m]}(\lambda)] \neq \emptyset\}$ . In Table B.6 in the supplement, we show that  $CI^{samp}(\mathcal{M}_0)$  is nearly the same as  $CI^{samp}$  in (25).

### 4.5. Robustness to the existence of weak IVs

The validity of our proposed CIs in Sections 4.2 to 4.4 relies on Condition 3, which requires more than half of the IVs to be strongly relevant and valid but allows the remaining IVs to be arbitrarily weak and invalid. In the following, we make two important remarks about weak IVs. Firstly, our focused setting is completely different from the classical weak IV framework (Staiger and Stock, 1997, e.g.), where all IVs as a total are weak. The F test for the treatment model and the concentration parameters can provide evidence on whether the IVs are weak (Stock et al., 2002, e.g.). Similarly, the estimated set  $\hat{S}$  in (11) can also be used to check whether the given data set falls into the classical weak IV framework. This paper focuses on the regime with non-empty  $\hat{S}$ , indicating the existence of strong IVs. Secondly, the challenge due to weak IVs is fundamentally different from locally invalid IVs. In the first-stage selection, the set of relatively weak IVs  $S \setminus S_{str}$  are not guaranteed to be selected by  $\hat{S}$  in (11). The uncertainty of selecting IVs inside  $S \setminus S_{str}$  is of a different nature from the uncertainty of detecting locally invalid IVs. In Section B.1 in the supplement, we demonstrate that both TSHT and CIIV perform well even if there exists uncertainty of selecting IVs belonging to  $S \setminus S_{str}$ .

# 5. Uniform Inference Methods under Plurality Rule

This section considers the more challenging setting with the plurality rule. We introduce the finite-sample plurality rule and then generalize the method proposed in Section 4. For a given invalidity level  $v \in \mathbb{R}$ , we define the set of IVs,

$$\mathcal{I}(v,\tau) = \left\{ j \in \mathcal{S} : \left| \pi_j^* / \gamma_j^* - v \right| \le \tau \right\} \quad \text{with} \quad \tau \in \mathbb{R}.$$
(27)

When  $\tau$  is small,  $\mathcal{I}(v, \tau)$  denotes the set of IVs with the invalidity level around v. With  $\mathbf{T}_{j,k}$  defined in (9), we define the separation level as

$$\operatorname{sep}(n) \coloneqq 2\sqrt{\log n} \max_{j,k \in \widehat{\mathcal{S}}} \mathbf{T}_{j,k}.$$
(28)

Note that  $\beta^{[j]} = \Gamma_j^* / \gamma_j^* = \beta^* + \pi_j^* / \gamma_j^*$ . If the pairwise difference  $\beta^{[j]} - \beta^{[k]}$  for  $j, k \in \widehat{S}$  is above sep(n), the *j*-th and *k*-th IVs can be separated based on their invalidity levels. Particularly, the term  $\max_{j,k\in\widehat{S}} \mathbf{T}_{j,k}$  denotes the largest error of estimating the pairwise difference  $\{\beta^{[j]} - \beta^{[k]}\}_{j,k\in\widehat{S}}$  and  $\sqrt{\log n}$  is used to adjust for the multiplicity of hypothesis testing; see more discussion after the following Proposition 2. When  $\{\gamma_j^*\}_{j\in\widehat{S}}$  are non-zero constants,  $\operatorname{sep}(n)$  is of order  $\sqrt{\log n/n}$ .

With the separation level sep(n), we introduce the finite-sample plurality rule.

CONDITION 4. (Finite-sample Plurality Rule) For  $\tau_n = 3 \operatorname{sep}(n)$ ,

$$|\mathcal{V} \cap \mathcal{S}_{\text{str}}| > \max_{v \in \mathbb{R}} |\mathcal{I}(v, \tau_n) \setminus \mathcal{V}|$$
(29)

where sep(n),  $\mathcal{V}$ ,  $\mathcal{S}_{str}$  and  $\mathcal{I}(v, \tau_n)$  are defined in (28), (3), (12) and (27), respectively.

The set  $\mathcal{V} \cap \mathcal{S}_{\text{str}}$  consists of the strongly relevant and valid IVs, which we rely on to make inferences for  $\beta^*$ . Since  $\tau_n \to 0$  as  $n \to \infty$ , the set  $\mathcal{I}(v, \tau_n) \setminus \mathcal{V}$  contains all invalid IVs with invalidity levels  $\pi_j^* / \gamma_j^* \approx v$ . Condition 4 requires that the cardinality of  $\mathcal{V} \cap \mathcal{S}_{\text{str}}$  is larger than that of invalid IVs with  $\pi_j^* / \gamma_j^* \approx v$ . When v = 0, the set  $\mathcal{I}(0, \tau_n) \setminus \mathcal{V}$  is the set of invalid IVs with invalidity levels below  $\tau_n$ . Condition 4 also requires that there are more IVs in  $\mathcal{V} \cap \mathcal{S}_{\text{str}}$  than the locally invalid IVs with invalidity levels below  $\tau_n$ .

In comparison to Condition 2, Condition 4 accommodates for the finite-sample approximation error by grouping together invalid IVs with similar invalidity levels. For a large sample size, Condition 4 is the same as Condition 2. Specifically, if  $n \to \infty$  and  $\{\pi_i^*\}_{1 \le j \le p_z}$  and  $\{\gamma_i^*\}_{1 \le j \le p_z}$  do not change with n, then

$$\lim_{n \to \infty} |\mathcal{V} \cap \mathcal{S}_{\text{str}}| = |\mathcal{V}|, \quad \lim_{n \to \infty} |\mathcal{I}(v, \tau_n) \setminus \mathcal{V}| = |\mathcal{I}_{\nu} \setminus \mathcal{V}| = \begin{cases} 0 & \text{if } \nu = 0\\ |\mathcal{I}_{\nu}| & \text{if } \nu \neq 0 \end{cases}$$

with  $\mathcal{I}_{\nu}$  defined in Condition 2. We shall emphasize that  $\operatorname{sep}(n)$  defined in (28) is not required in the following confidence interval construction.

We propose a two-step inference procedure for  $\beta^*$  under Condition 4. In the first step, we construct an initial set  $\hat{\mathcal{V}}$  satisfying

$$\mathcal{V} \cap \mathcal{S}_{\text{str}} \subset \mathcal{V} \subset \mathcal{I}(0, \tau_n) \quad \text{with} \quad \tau_n = 3\text{sep}(n).$$
 (30)

Since Condition 4 implies that  $\mathcal{V} \cap \mathcal{S}_{str}$  is the majority of the set  $\mathcal{I}(0, \tau_n)$ , we apply (30) and establish that the set  $\mathcal{V} \cap \mathcal{S}_{str}$  becomes the majority of the initial set  $\hat{\mathcal{V}}$ . In the second step, we restrict our attention to  $\hat{\mathcal{V}}$  and generalize the methods in Section 4. Importantly, the initial set  $\hat{\mathcal{V}}$  is allowed to contain locally invalid IVs.

We now construct an initial set  $\hat{\mathcal{V}}$  satisfying (30) by modifying TSHT (Guo et al., 2018). Without loss of generality, we set  $\hat{\mathcal{S}} = \{1, 2, \cdots, |\hat{\mathcal{S}}|\}$ . For any  $j \in \hat{\mathcal{S}}$ , we construct an estimator of  $\beta^*$  and  $\pi^*$  as

$$\widehat{\beta}^{[j]} = \widehat{\Gamma}_j / \widehat{\gamma}_j \quad \text{and} \quad \widehat{\pi}_k^{[j]} = \widehat{\Gamma}_k - \widehat{\beta}^{[j]} \widehat{\gamma}_k \quad \text{for} \quad k \in \widehat{\mathcal{S}},$$
(31)

where the super index j stands for the model identification by assuming the j-th IV to be valid. We define  $\widehat{\mathbf{R}}^{[j]} = \widehat{\mathbf{V}}^{\Gamma} + (\widehat{\beta}^{[j]})^2 \widehat{\mathbf{V}}^{\gamma} - 2\widehat{\beta}^{[j]} \widehat{\mathbf{C}}$ , and further estimate the standard error of  $\widehat{\pi}_k^{[j]}$  with  $k \in \widehat{\mathcal{S}}$  by

$$\widehat{\operatorname{SE}}(\widehat{\pi}_{k}^{[j]}) = \sqrt{\left(\widehat{\mathbf{R}}_{k,k}^{[j]} + (\widehat{\gamma}_{k}/\widehat{\gamma}_{j})^{2} \widehat{\mathbf{R}}_{j,j}^{[j]} - 2\widehat{\gamma}_{k}/\widehat{\gamma}_{j} \widehat{\mathbf{R}}_{k,j}^{[j]}\right)/n}.$$
(32)

For  $1 \leq k, j \leq |\widehat{\mathcal{S}}|$ , we apply the following hard thresholding and construct the (k, j) entry of the voting matrix  $\widehat{\Pi} \in \mathbb{R}^{|\widehat{\mathcal{S}}| \times |\widehat{\mathcal{S}}|}$  as

$$\widehat{\Pi}_{k,j} = \mathbf{1} \left( |\widehat{\pi}_k^{[j]}| \le \widehat{\operatorname{SE}}(\widehat{\pi}_k^{[j]}) \cdot \sqrt{\log n} \quad \text{and} \quad |\widehat{\pi}_j^{[k]}| \le \widehat{\operatorname{SE}}(\widehat{\pi}_j^{[k]}) \cdot \sqrt{\log n} \right),$$
(33)

with  $\widehat{\pi}_{k}^{[j]}$  and  $\widehat{\pi}_{j}^{[k]}$  defined in (31),  $\widehat{SE}(\widehat{\pi}_{k}^{[j]})$  and  $\widehat{SE}(\widehat{\pi}_{j}^{[k]})$  defined in (32), and  $\sqrt{\log n}$  used to adjust for multiplicity. In (33),  $\widehat{\Pi}_{k,j} = 1$  represents that the k-th and j-th IVs support each other to be valid while  $\widehat{\Pi}_{k,j} = 0$  represents that they do not. The voting matrix in (33) is a symmetric version of the voting matrix proposed in Guo et al. (2018).

We now construct the initial set by leveraging the voting matrix in (33). Define  $\widehat{\mathcal{W}} = \arg \max_{1 \leq j \leq |\widehat{\mathcal{S}}|} \|\widehat{\Pi}_{j\cdot}\|_0$  as the set of IVs receiving the largest number of votes. We construct the following initial set,

$$\widehat{\mathcal{V}}^{\text{TSHT}} \coloneqq \{1 \le l \le |\widehat{\mathcal{S}}| : \text{there exist } 1 \le k \le |\widehat{\mathcal{S}}| \text{ and } j \in \widehat{\mathcal{W}} \text{ such that } \widehat{\Pi}_{j,k} \widehat{\Pi}_{k,l} = 1\}.$$
(34)

In words, if the *l*-th IV from  $\widehat{S}$  and the *j*-th IV from  $\widehat{W}$  are claimed to be valid by any IV from  $\widehat{S}$ , then the *l*-th IV is also included in  $\widehat{\mathcal{V}}^{\mathsf{TSHT}}$ . We show in the following Proposition 2 that  $\widehat{\mathcal{V}}^{\mathsf{TSHT}}$  is guaranteed to satisfy (30). Together with Condition 4,  $\mathcal{V} \cap \mathcal{S}_{str}$  becomes the majority of the initial set  $\widehat{\mathcal{V}}^{\mathsf{TSHT}}$ . Then we restrict to the set  $\widehat{\mathcal{V}}^{\mathsf{TSHT}}$  and apply Algorithms 1 and 2 with  $\widehat{\mathcal{S}}$  replaced by  $\widehat{\mathcal{V}}^{\mathsf{TSHT}}$ .

We summarize our proposed searching and sampling CIs in Algorithm 3, with the tuning parameters selected in the same way as that in Remark 3. Algorithm 3 can be implemented without requiring the raw data, but with  $\hat{\Gamma}, \hat{\gamma}$  and  $\hat{\mathbf{V}}^{\Gamma}, \hat{\mathbf{V}}^{\gamma}, \hat{\mathbf{C}}$  as the inputs. We have demonstrated our method by constructing  $\hat{\mathcal{V}} = \hat{\mathcal{V}}^{\text{TSHT}}$  as in (34), but Algorithm 3 can be applied with any  $\hat{\mathcal{V}}$  satisfying (30).

**Comparison with the CIIV method.** The idea of searching has been developed in Windmeijer et al. (2021) to select valid IVs. We now follow Windmeijer et al. (2021) and sketch the intuitive idea of the CIIV method. For any grid value  $\delta_g \in [L, U]$ , define the set

$$\mathcal{V}(\delta_g) = \left\{ j \in \mathcal{S} : \Gamma_j^* / \gamma_j^* = \delta_g \text{ is not rejected} \right\}$$

Here,  $\widehat{\mathcal{V}}(\delta_g)$  denotes a subset of IVs such that the corresponding hypothesis  $\Gamma_j^*/\gamma_j^* = \delta_g$  is not rejected. As explained in Section 3 of Windmeijer et al. (2021), the CIIV method examines all values of  $\delta_g$  and selects the largest set  $\widehat{\mathcal{V}}(\delta_g)$  as the set of valid IVs, that is,

$$\widehat{\mathcal{V}}^{\mathtt{CIIV}} = \widehat{\mathcal{V}}(\widehat{\delta_g}) \quad \text{with} \quad \widehat{\delta_g} = \underset{\delta_g \in [L,U]}{\arg \max} |\widehat{\mathcal{V}}(\delta_g)|.$$
(35)

Our proposed searching CI differs from Windmeijer et al. (2021) since we directly construct CIs by searching for a range of suitable  $\beta$  values, while the CIIV method applies the searching idea to select the set of valid IVs.

Algorithm 3 Uniform Inference with Searching and Sampling (Plurality Rule)

**Input:** Outcome  $Y \in \mathbb{R}^n$ ; Treatment  $D \in \mathbb{R}^n$ ; IVs  $Z \in \mathbb{R}^{n \times p_z}$ ; Covariates  $X \in \mathbb{R}^{n \times p_x}$ ; Sampling number M=1000;  $\lambda = c_* (\log n/M)^{1/(2|\widehat{S}|)}$ ; Significance level  $\alpha \in (0,1)$ . **Output:** Confidence intervals  $\widehat{\operatorname{Cl}}^{\operatorname{sear}}$  and  $\operatorname{Cl}^{\operatorname{samp}}$ ; Plurality rule check R. 1: Construct  $\widehat{\Gamma} \in \mathbb{R}^{p_z}, \widehat{\gamma} \in \mathbb{R}^{p_z}$  as in (5) and  $\widehat{\mathbf{V}}^{\Gamma}, \widehat{\mathbf{V}}^{\gamma}$  and  $\widehat{\mathbf{C}}$  as in (7); 2: Construct  $\widehat{\mathcal{S}}$  as in (11); 3: Construct the voting matrix  $\widehat{\Pi} \in \mathbb{R}^{|\widehat{S}| \times |\widehat{S}|}$  as in (33); 4: Construct  $\widehat{\mathcal{V}} = \widehat{\mathcal{V}}^{\mathsf{TSHT}}$  as in (34);  $\triangleright$  Construction of  $\hat{\mathcal{V}}$ 5: Construct L and U as in (19) with  $\widehat{S} = \widehat{V}$ ; 6: Construct the grid set  $\mathcal{B} \subset [L, U]$  as in (18) with the grid size  $n^{-0.6}$ ; 7: Compute  $\{\widehat{\rho}_j(\beta)\}_{j\in\widehat{\mathcal{V}},\beta\in\mathcal{B}}$  as in (15) with  $\widehat{\mathcal{S}}=\widehat{\mathcal{V}};$ 8: Compute  $\{\widehat{\pi}_j(\beta)\}_{j\in\widehat{\mathcal{V}},\beta\in\mathcal{B}}$  as in (16) with  $\widehat{\mathcal{S}}=\widehat{\mathcal{V}};$ 9: Construct  $\widehat{\operatorname{CI}}^{\operatorname{sear}}$  as in (20) with  $\widehat{\mathcal{S}} = \widehat{\mathcal{V}}$  and set  $R = \mathbf{1}(\widehat{\operatorname{CI}}^{\operatorname{sear}} \neq \emptyset); \triangleright$  Searching CI 10: for  $m \leftarrow 1$  to M do Sample  $\widehat{\Gamma}^{[m]}$  and  $\widehat{\gamma}^{[m]}$  as in (21): 11: Compute  $\{\widehat{\pi}_{j}^{[m]}(\beta,\lambda)\}_{j\in\widehat{\mathcal{V}},\beta\in\mathcal{B}}$  as in (23) with  $\widehat{\mathcal{S}}=\widehat{\mathcal{V}}$ ; Construct  $\beta_{\min}^{[m]}(\lambda)$  and  $\beta_{\max}^{[m]}(\lambda)$  as in (24) with  $\widehat{\mathcal{S}}=\widehat{\mathcal{V}}$ ; 12:13:14: **end for** 15: Construct  $CI^{samp}$  as in (25).  $\triangleright$  Sampling CI

We provide some intuitions on why our proposal is more robust to the IV selection error. We first screen out the strongly invalid IVs and construct an initial set estimator  $\hat{\mathcal{V}} = \hat{\mathcal{V}}^{\text{TSHT}}$ ; then, we restrict to the set  $\hat{\mathcal{V}}$  and apply searching and sampling CIs developed under the majority rule. The majority rule in the second step explains the robustness: we compare the number of votes to  $|\hat{\mathcal{V}}|/2$ , which is fixed after computing  $\hat{\mathcal{V}}$ . However, the optimization in (35) chooses  $\delta_g$ , giving the largest number of votes, which can be more vulnerable to selection/testing errors. The validity of the CIIV method requires that  $\hat{\mathcal{V}}^{\text{CIIV}}$  does not contain any invalid IVs; in contrast, our method is still effective even if the initial set  $\hat{\mathcal{V}}$  contains the invalid IVs but satisfies (30).

# 6. Theoretical Justification

We focus on the low-dimensional setting with heteroscedastic errors and introduce the following regularity conditions. We always consider the asymptotic expressions in the limit with  $n \to \infty$ .

- (C1) For  $1 \leq i \leq n$ ,  $W_{i\cdot} = (X_{i\cdot}^{\mathsf{T}}, Z_{i\cdot}^{\mathsf{T}})^{\mathsf{T}} \in \mathbb{R}^p$  are i.i.d. Sub-gaussian random vectors with  $\Sigma = \mathbf{E}(W_{i\cdot}(W_{i\cdot})^{\mathsf{T}})$  satisfying  $c_0 \leq \lambda_{\min}(\Sigma) \leq \lambda_{\max}(\Sigma) \leq C_0$  for some positive constants  $C_0 \geq c_0 > 0$ .
- (C2) For  $1 \leq i \leq n$ , the errors  $(\epsilon_i, \delta_i)^{\mathsf{T}}$  in (4) are i.i.d Sub-gaussian random vectors; the conditional covariance matrix satisfying  $c_1 \leq \lambda_{\min} \left( \mathbf{E} \left[ (\epsilon_i, \delta_i)^{\mathsf{T}} (\epsilon_i, \delta_i) \mid W_{i\cdot} \right] \right) \leq \lambda_{\max} \left( \mathbf{E} \left[ (\epsilon_i, \delta_i)^{\mathsf{T}} (\epsilon_i, \delta_i) \mid W_{i\cdot} \right] \right) \leq C_1$  for some positive constants  $C_1 \geq c_1 > 0$ .

Conditions (C1) and (C2) are imposed on the reduced-form model (4), which includes the outcome model (1) and the treatment model (2) as a special case. We assume that the covariance matrix of  $W_i$  is well conditioned and also the covariance matrix of the errors is well conditioned. Condition (C2) in general holds if  $e_i$  in (1) and  $\delta_i$  in (2) are not perfectly correlated. Our setting allows for the heteroscedastic errors. If we further assume  $(\epsilon_i, \delta_i)^{\mathsf{T}}$  to be independent of  $W_i$ . Condition (C2) assumes the covariance matrix of  $(\epsilon_i, \delta_i)^{\mathsf{T}}$  to be well conditioned. As a remark, the Sub-gaussian conditions on both  $W_i$ . and the errors might be relaxed to the moment conditions in low dimensions.

We start with the majority rule setting and will move to the plurality rule. The following theorem justifies the searching CI under the majority rule.

THEOREM 1. Consider the model (4). Suppose that Condition 3, Conditions (C1) and (C2) hold, and  $\alpha \in (0, 1/4)$  is the significance level. Then CI<sup>sear</sup> defined in (17) and  $\widehat{CI}^{sear}$  defined in (20) satisfy

$$\liminf_{n \to \infty} \mathbb{P}\left(\beta^* \in \mathrm{CI}^{\mathrm{sear}}\right) \ge 1 - \alpha \quad and \quad \liminf_{n \to \infty} \mathbb{P}\left(\beta^* \in \widehat{\mathrm{CI}}^{\mathrm{sear}}\right) \ge 1 - \alpha.$$

There exists a positive constant C > 0 such that

$$\liminf_{n \to \infty} \mathbb{P}\left( \max\{\mathbf{L}(\mathrm{CI}^{\mathrm{sear}}), \mathbf{L}(\widehat{\mathrm{CI}}^{\mathrm{sear}})\} \le \frac{C}{\min_{j \in \widehat{\mathcal{S}} \cap \mathcal{V}} |\gamma_j^*| \cdot \sqrt{n}} \right) \ge 1 - \alpha$$

where  $\mathbf{L}(\cdot)$  denotes the interval length.

If  $\min_{j \in \widehat{S} \cap \mathcal{V}} |\gamma_j^*|$  is of a constant order, Theorem 1 implies that the length of the searching CI is of the parametric rate  $1/\sqrt{n}$ . The searching CI achieves the desired coverage level without relying on a perfection separation of valid and invalid IVs, which brings in a sharp contrast to the well-separation conditions required in TSHT (Guo et al., 2018) and CIIV (Windmeijer et al., 2021).

We now turn to the sampling CI. Before presenting the theory for the sampling CI, we justify in the following Proposition 1 why we are able to decrease the thresholding level in constructing the sampling CI. For  $\alpha_0 \in (0, 1/4)$ , define the positive constant

$$c^*(\alpha_0) = \frac{1}{[3\pi \cdot \lambda_{\min}(\text{Cov})]^{|\widehat{\mathcal{S}}|}} \exp\left(-\frac{|\widehat{\mathcal{S}}| \cdot 3\lambda_{\max}(\text{Cov})}{\lambda_{\min}(\text{Cov})} \cdot \left[\Phi^{-1}\left(1 - \frac{\alpha_0}{4|\widehat{\mathcal{S}}|}\right)\right]^2\right), \quad (36)$$

with Cov defined in (6) and  $\Phi^{-1}$  denoting the inverse CDF of the standard normal distribution. For a fixed  $p_z$  and  $\alpha_0 \in (0, 1)$ , we have  $c_1/C_0 \leq \lambda_{\min}(\text{Cov}) \leq \lambda_{\max}(\text{Cov}) \leq C_1/c_0$  and  $c^*(\alpha_0)$  is a positive constant independent of n. With  $c^*(\alpha_0)$  defined in (36), we introduce the following term quantifying the resampling property,

$$\operatorname{err}_{n}(M,\alpha_{0}) = \left[\frac{2\log n}{c^{*}(\alpha_{0})M}\right]^{\frac{1}{2|\overline{S}|}},$$
(37)

where  $\operatorname{err}_n(M, \alpha_0)$  converges to 0 with  $M \to \infty$  and M being much larger than  $\log n$ .

#### Uniform Inference with Invalid Instruments 19

PROPOSITION 1. Suppose Conditions (C1) and (C2) hold and  $\alpha_0 \in (0, 1/4)$ . If  $\operatorname{err}_n(M, \alpha_0) \leq c$  for a small positive constant c > 0, then there exists a positive constant C > 0 such that

$$\liminf_{n \to \infty} \mathbb{P}\left(\min_{1 \le m \le M} \left[\max_{\beta \in \mathcal{U}(a)} \max_{j \in \widehat{\mathcal{S}}} \frac{|\widehat{\Gamma}_{j}^{[m]} - \Gamma_{j}^{*} - \beta(\widehat{\gamma}_{j}^{[m]} - \gamma_{j}^{*})|}{\sqrt{(\widehat{\mathbf{V}}_{jj}^{\Gamma} + \beta^{2} \widehat{\mathbf{V}}_{jj}^{\gamma} - 2\beta \widehat{\mathbf{C}}_{jj})/n}}\right] \le C \operatorname{err}_{n}(M, \alpha_{0})\right) \ge 1 - \alpha_{0}$$
(38)

with  $\operatorname{err}_n(M, \alpha_0)$  defined in (37) and  $\mathcal{U}(a) \coloneqq \{\beta \in \mathbb{R} : |\beta - \beta^*| \le n^{-a}\}$  for any a > 1/2.

Since  $c^*(\alpha_0)$  is of a constant order, the condition  $\operatorname{err}_n(M, \alpha_0) \leq c$  holds for a sufficiently large resampling size M. The above proposition states that, with a high probability, there exists  $1 \leq m^* \leq M$  such that

$$\max_{\beta \in \mathcal{U}(a)} \max_{j \in \widehat{\mathcal{S}}} \frac{|\widehat{\Gamma}_{j}^{[m^{*}]} - \Gamma_{j}^{*} - \beta(\widehat{\gamma}_{j}^{[m^{*}]} - \gamma_{j}^{*})|}{\sqrt{(\widehat{\mathbf{V}}_{jj}^{\Gamma} + \beta^{2} \widehat{\mathbf{V}}_{jj}^{\gamma} - 2\beta \widehat{\mathbf{C}}_{jj})/n}} \leq C \operatorname{err}_{n}(M, \alpha_{0}).$$

In comparison to (14), the threshold decreases from  $\Phi^{-1}\left(1-\frac{\alpha}{2|\hat{S}|}\right)$  to  $\operatorname{Cerr}_n(M,\alpha_0)$ . A related sampling property was established in Guo (2020) to address a different nonstandard inference problem.

We now apply Proposition 1 to justify the sampling CI under the majority rule.

THEOREM 2. Suppose that the conditions of Proposition 1 hold,  $\alpha_0 \in (0, 1/4)$ , and  $\lambda$  used in (24) satisfies  $\lambda \geq 2C \operatorname{err}_n(M, \alpha_0)/\Phi^{-1}[1 - \alpha/(2|\widehat{S}|)]$  and  $\lambda \gg n^{1/2-a}$  with the constant C used in (38),  $\alpha \in (0, 1/4)$  and a > 1/2. Then  $\operatorname{CI^{samp}}$  defined in (25) and  $\operatorname{CI^{samp}}(\mathcal{M}_0)$  defined in (26) satisfy

$$\liminf_{n \to \infty} \mathbb{P}\left(\beta^* \in \mathrm{CI}^{\mathrm{samp}}\right) \ge \liminf_{n \to \infty} \mathbb{P}\left(\beta^* \in \mathrm{CI}^{\mathrm{samp}}(\mathcal{M}_0)\right) \ge 1 - \alpha_0.$$

There exists a positive constant C > 0 such that

$$\liminf_{n \to \infty} \mathbb{P}\left(\max\left\{\frac{\mathbf{L}(\mathrm{CI}^{\mathrm{samp}})}{\sqrt{\log|\mathcal{M}|}}, \mathbf{L}(\mathrm{CI}^{\mathrm{samp}}(\mathcal{M}_0))\right\} \le \frac{C}{\min_{j \in \widehat{\mathcal{S}} \cap \mathcal{V}} |\gamma_j^*| \cdot \sqrt{n}}\right) \ge 1 - \alpha_0.$$

Note that  $2\operatorname{Cerr}_n(M, \alpha_0)/\Phi^{-1}[1 - \alpha/(2|\widehat{S}|)] = c(\log n/M)^{1/(2|\widehat{S}|)}$  for some positive constant c > 0. Motivated by the condition  $\lambda \geq 2\operatorname{Cerr}_n(M, \alpha_0)/\Phi^{-1}[1 - \alpha/(2|\widehat{S}|)]$ , we choose the tuning parameter  $\lambda$  in the form  $\lambda = c_*(\log n/M)^{1/(2|\widehat{S}|)}$  in Remark 3. Similar to Theorem 1, Theorem 2 shows that our proposed searching CI does not require the wellseparation condition on the invalidity levels. If the IV strengths  $\{\gamma_j^*\}_{j\in S}$  are assumed to be of a constant order, then the length of  $\operatorname{CI}^{\operatorname{samp}}(\mathcal{M}_0)$  defined in (26) is  $1/\sqrt{n}$ . We can only establish the upper bound  $\sqrt{\log |\mathcal{M}|/n}$  for the length of  $\operatorname{CI}^{\operatorname{samp}}(\mathcal{M}_0)$  and  $\operatorname{CI}^{\operatorname{samp}}$ are nearly the same in the numerical studies; see Section B.2 in the supplement.

We now switch to the more challenging setting only assuming the finite-sample plurality rule (Condition 4). The main extra step is to show that our constructed initial set  $\hat{\mathcal{V}} = \hat{\mathcal{V}}^{\text{TSHT}}$  satisfies (30). To establish this, we provide a careful finite-sample analysis of the voting scheme described in (33) and  $\hat{\mathcal{V}}^{\text{TSHT}}$  defined in (34).

PROPOSITION 2. Suppose that Conditions (C1) and (C2) hold. Consider the indexes  $j \in \widehat{S}$  and  $k \in \widehat{S}$ . (a) If  $\pi_k^* / \gamma_k^* = \pi_j^* / \gamma_j^*$ , then  $\liminf_{n \to \infty} \mathbb{P}\left(\widehat{\Pi}_{k,j} = \widehat{\Pi}_{j,k} = 1\right) = 1$ . (b)If  $\left|\pi_k^* / \gamma_k^* - \pi_j^* / \gamma_j^*\right| \ge 2\sqrt{\log n} \cdot \mathbf{T}_{j,k}$ , then  $\liminf_{n \to \infty} \mathbb{P}\left(\widehat{\Pi}_{k,j} = \widehat{\Pi}_{j,k} = 0\right) = 1$ , where  $\mathbf{T}_{j,k}$  is defined in (9). Under the additional Condition 4, the constructed  $\widehat{\mathcal{V}} = \widehat{\mathcal{V}}^{\text{TSHT}}$  in (34) satisfies  $\liminf_{n \to \infty} \mathbb{P}\left(\mathcal{V} \cap \mathcal{S}_{\text{str}} \subset \widehat{\mathcal{V}} \subset \mathcal{I}(0, 3\text{sep}(n))\right) = 1$ , with sep(n) defined in (28).

The above proposition shows that if two IVs are of the same invalidity level, then they vote for each other with a high probability. If two IVs are well-separated (i.e.  $|\pi_k^*/\gamma_k^* - \pi_j^*/\gamma_j^*| \ge 2\sqrt{\log n} \cdot \mathbf{T}_{j,k}$ ), then they vote against each other with a high probability. If  $0 < |\pi_k^*/\gamma_k^* - \pi_j^*/\gamma_j^*| < 2\sqrt{\log n} \cdot \mathbf{T}_{j,k}$ , there is no theoretical guarantee on how the two IVs will vote. The above proposition explains why we are likely to make a mistake in detecting some locally invalid IVs defined in Definition 1.

With Proposition 2, we connect the finite-sample plurality rule to the finite-sample majority rule. We apply the voting algorithm to remove all strongly invalid IVs and the set  $\hat{\mathcal{V}}^{\text{TSHT}}$  only consists of valid IVs and the locally invalid IVs. Under Condition 4,  $\mathcal{V} \cap \mathcal{S}_{\text{str}}$  becomes the majority of  $\hat{\mathcal{V}}^{\text{TSHT}}$ . We then establish the following theorem by applying the theoretical analysis of the majority rule by replacing  $\hat{\mathcal{S}}$  with  $\hat{\mathcal{V}}^{\text{TSHT}}$ .

THEOREM 3. Consider the model (4). Suppose that Condition 4, Conditions (C1) and (C2) hold. Then with  $\widehat{S}$  replaced by  $\widehat{\mathcal{V}}^{\text{TSHT}}$ , the coverage and precision properties in Theorem 1 hold for the searching interval in Algorithm 3 and the coverage and precision properties in Theorem 2 hold for the sampling interval in Algorithm 3.

# 7. Simulation Studies

Throughout the numerical studies, we implement our proposed  $\widehat{CI}^{\text{sear}}$  and  $CI^{\text{samp}}$  detailed in Algorithm 3. We illustrate the robustness of Algorithm 3 to different initial estimators of  $\mathcal{V}$  by considering two choices of  $\widehat{\mathcal{V}}$ :  $\widehat{\mathcal{V}}^{\text{TSHT}}$  defined in (34) and the set of valid IVs  $\widehat{\mathcal{V}}^{\text{CIIV}}$ outputted by CIIV (Windmeijer et al., 2021). We focus on the low-dimensional setting in the current section and will present the high-dimensional results in Section A.3 in the supplement. The code for replicating all numerical results in the current paper is available at https://github.com/zijguo/Searching-Sampling-Replication.

We compare with three existing CIs allowing for invalid IVs: TSHT (Guo et al., 2018), CIIV (Windmeijer et al., 2021), and the Union method (Kang et al., 2020). TSHT and CIIV are implemented with the codes on the Github websites  $\dagger$  while the Union method is implemented with the code shared by the authors of Kang et al. (2020). The Union method takes a union of intervals that are constructed by a given number of candidate IVs and are not rejected by the Sargan test. An upper bound  $\bar{s}$  for the number of invalid IVs is required for the implementation. We consider two specific upper bounds:  $\bar{s} = p_z - 1$  corresponds to the existence of two valid IVs, and  $\bar{s} = \lceil p_z/2 \rceil$  corresponds to the majority rule being satisfied. We conduct 500 replications of simulations and compare different CIs in terms of empirical coverage and average lengths.

We implement two oracle methods as the benchmark. Firstly, we implement the oracle TSLS assuming the prior knowledge of  $\mathcal{V}$ . This method serves as a benchmark

<sup>†</sup>The code for TSHT is obtained from https://github.com/hyunseungkang/invalidIV and for CIIV is obtained from https://github.com/xlbristol/CIIV.

when the set  $\mathcal{V}$  of valid IVs is correctly recovered. Secondly, we implement the oracle bias-aware confidence interval in (10) assuming the oracle knowledge of the bias of TSHT estimator. We argue that the oracle bias-aware confidence interval serves as a better benchmark, especially when  $\mathcal{V}$  might not be correctly recovered in finite samples.

We generate the i.i.d. data  $\{Y_i, D_i, Z_i, X_i\}_{1 \le i \le n}$  using the outcome model (1) and the treatment model (2). We generate  $\gamma^* \in \mathbb{R}^{p_z}$  and  $\pi^* \in \mathbb{R}^{p_z}$  as follows,

- **S1** (Majority rule): set  $\gamma^* = \gamma_0 \cdot \mathbf{1}_{10}$  and  $\pi^* = (\mathbf{0}_6, \tau \cdot \gamma_0, \tau \cdot \gamma_0, -0.5, -1)^{\mathsf{T}}$ ;
- **S2** (Plurality rule): set  $\gamma^* = \gamma_0 \cdot \mathbf{1}_{10}$  and  $\pi^* = (\mathbf{0}_4, \tau \cdot \gamma_0, \tau \cdot \gamma_0, -\frac{1}{3}, -\frac{2}{3}, -1, -\frac{4}{3})^{\mathsf{T}}$ ;
- **S3** (Plurality rule): set  $\gamma^* = \gamma_0 \cdot \mathbf{1}_{10}$  and  $\pi^* = (\mathbf{0}_4, \tau \cdot \gamma_0, \tau \cdot \gamma_0, -\frac{1}{6}, -\frac{1}{3}, -\frac{1}{2}, -\frac{2}{3})^{\mathsf{T}}$ ;
- **S4** (Plurality rule): set  $\gamma^* = \gamma_0 \cdot \mathbf{1}_6$  and  $\pi^* = (\mathbf{0}_2, -0.8, -0.4, \tau \cdot \gamma_0, 0.6)^{\intercal}$ ;
- **S5** (Plurality rule): set  $\gamma^* = \gamma_0 \cdot \mathbf{1}_6$  and  $\pi^* = (\mathbf{0}_2, -0.8, -0.4, \tau \cdot \gamma_0, \tau \cdot \gamma_0 + 0.1)^{\mathsf{T}}$ .

The parameter  $\gamma_0$  denotes the IV strength and is set as 0.5. The parameter  $\tau$  denotes the invalidity level and is varied across {0.2, 0.4}. The setting **S1** satisfies the population majority rule while the settings **S2** to **S5** only satisfy the population plurality rule. Settings **S4** and **S5** represent the challenging settings where there are only two valid IVs. We introduce settings **S3** and **S5** to test the robustness of our proposed method when the finite-sample plurality rule might be violated. For example, for the setting **S5** with small n (e.g. n = 500), the invalid IVs with  $\pi_j^*$  values  $\tau \cdot \gamma_0$ ,  $\tau \cdot \gamma_0 + 0.1$  have similar invalidity levels and may violate Condition 4.

We now specify the remaining details for the generating models (1) and (2). Set  $p_x = 10, \phi^* = (0.6, 0.7, \dots, 1.5)^{\intercal} \in \mathbb{R}^{10}$  in (2) and  $\psi^* = (1.1, 1.2, \dots, 2)^{\intercal} \in \mathbb{R}^{10}$  in (1). We vary *n* across {500, 1000, 2000, 5000}. For  $1 \leq i \leq n$ , generate the covariates  $W_{i.} = (Z_{i.}^{\intercal}, X_{i.}^{\intercal})^{\intercal} \in \mathbb{R}^p$  following a multivariate normal distribution with zero mean and covariance  $\Sigma \in \mathbb{R}^{p \times p}$  where  $\Sigma_{jl} = 0.5^{|j-l|}$  for  $1 \leq j, l \leq p$ ; generate the errors  $(e_i, \delta_i)^{\intercal}$  following bivariate normal with zero mean, unit variance and  $Cov(e_i, \delta_i) = 0.8$ .

In Table 1, we report the empirical coverage and interval length for  $\tau = 0.2$ . The CIs by TSHT and CIIV undercover for n = 500, 1000 and 2000 and only achieve the 95% coverage level for a large sample size n = 5000. Our proposed searching and sampling CIs achieve the desired coverage levels in most settings. For settings **S1** to **S4**, both initial estimates of set of valid IVs  $\hat{\mathcal{V}}^{\text{TSHT}}$  and  $\hat{\mathcal{V}}^{\text{CIIV}}$  lead to CIs achieving the 95% coverage level. For the more challenging settings **S5**, the empirical coverage level of our proposed searching and sampling CIs achieve the desired coverage with sample sizes above 2000. For n = 500 and n = 1000, our proposed searching and sampling methods improve the coverage of TSHT and CIIV. The undercoverage happens mainly due to the fact that the finite-sample plurality rule might fail for setting **S5** with a relatively small sample size. The CIs by the **Union** method (Kang et al., 2020) with  $\bar{s} = p_z - 1$  (assuming there are two valid IVs) achieve the desired coverage level while those with  $\bar{s} = \lceil p_z/2 \rceil$  (assuming the majority rule) do not achieve the desired coverage level for settings **S2** to **S5**.

We now compare the CI lengths. When the CIs by TSHT and CIIV are valid, their lengths are similar to the length of the CI by oracle TSLS, which match with the theory in Guo et al. (2018); Windmeijer et al. (2021). For the CIs achieving valid coverage, our proposed sampling CI is in general shorter than the searching CI and the Union CI with  $p_z - 1$ . We shall point out that our proposed sampling CI can be even shorter than the oracle bias-aware CI (the benchmark). As an important remark, the oracle bias-aware

Empirical Coverage of Confidence Intervals for  $\tau = 0.2$ 

		Ora					ching	Sam	pling		Un	ion
Set	n	TSLS	BA	TSHT	CIIV	$\widehat{\mathcal{V}}^{\mathtt{TSHT}}$	$\widehat{\mathcal{V}}^{\mathtt{CIIV}}$	$\widehat{\mathcal{V}}^{\mathtt{TSHT}}$	$\widehat{\mathcal{V}}^{\mathtt{CIIV}}$	Check	$p_z - 1$	$\lceil p_z/2 \rceil$
	500	0.95	0.97	0.53	0.61	1.00	1.00	1.00	1.00	1.00	1.00	0.99
<b>S</b> 1	1000	0.94	0.97	0.45	0.69	1.00	1.00	1.00	1.00	1.00	1.00	0.98
51	2000	0.96	0.95	0.63	0.79	1.00	1.00	1.00	1.00	1.00	1.00	0.96
	5000	0.94	0.95	0.89	0.92	1.00	1.00	1.00	1.00	1.00	1.00	0.96
	500	0.95	0.96	0.56	0.51	1.00	1.00	1.00	0.99	1.00	1.00	0.27
S2	1000	0.94	0.95	0.45	0.58	0.99	0.99	1.00	0.97	1.00	1.00	0.03
54	2000	0.94	0.93	0.51	0.74	0.98	0.98	0.98	0.97	1.00	1.00	0.00
	5000	0.96	0.93	0.85	0.95	0.99	1.00	1.00	1.00	1.00	1.00	0.00
	500	0.95	0.95	0.63	0.63	0.99	0.99	0.99	0.99	1.00	1.00	0.62
<b>S</b> 3	1000	0.94	0.97	0.62	0.60	0.99	0.99	0.99	0.97	1.00	1.00	0.18
50	2000	0.94	0.93	0.62	0.73	0.97	0.98	0.97	0.96	1.00	1.00	0.01
	5000	0.96	0.93	0.85	0.95	0.99	1.00	0.99	1.00	1.00	1.00	0.00
	500	0.95	0.96	0.72	0.66	0.94	0.95	0.94	0.93	0.98	0.98	0.00
<b>S4</b>	1000	0.94	0.95	0.65	0.58	1.00	0.97	0.99	0.96	0.95	0.98	0.00
	2000	0.93	0.99	0.68	0.58	0.98	0.97	0.97	0.93	0.99	0.95	0.00
	5000	0.95	0.95	0.91	0.88	0.98	0.95	0.98	0.95	1.00	0.94	0.00
	500	0.95	0.97	0.49	0.51	0.81	0.89	0.88	0.86	0.98	0.97	0.14
S5	1000	0.94	0.96	0.31	0.50	0.68	0.89	0.76	0.86	0.91	0.98	0.00
	2000	0.93	0.98	0.46	0.57	0.86	0.96	0.86	0.92	0.84	0.95	0.00
	5000	0.95	0.95	0.90	0.88	0.98	0.95	0.97	0.94	0.98	0.94	0.00
			Ave	erage L	engths o	of Confi	dence Ir	ntervals	for $\tau =$	0.2		

		Ora					ching	Sampling			Union	
		Ora	icie									
Set	n	TSLS	BA	TSHT	CIIV	$\widehat{\mathcal{V}}^{\mathtt{TSHT}}$	$\widehat{\mathcal{V}}^{\texttt{CIIV}}$	$\widehat{\mathcal{V}}^{\mathtt{TSHT}}$	$\widehat{\mathcal{V}}^{\texttt{CIIV}}$	Check	$p_{z} - 1$	$\lceil p_z/2 \rceil$
	500	0.10	0.16	0.08	0.08	0.59	0.61	0.34	0.34	-	1.16	0.25
<b>S1</b>	1000	0.07	0.14	0.06	0.06	0.39	0.43	0.24	0.24	-	0.63	0.16
	2000	0.05	0.10	0.05	0.05	0.27	0.30	0.17	0.17	-	0.42	0.09
	5000	0.03	0.04	0.03	0.03	0.17	0.18	0.10	0.10	-	0.27	0.04
	500	0.13	0.24	0.13	0.10	0.58	0.59	0.37	0.36	-	2.46	0.07
<b>S2</b>	1000	0.09	0.24	0.13	0.08	0.37	0.41	0.26	0.26	-	1.45	0.02
54	2000	0.06	0.26	0.14	0.06	0.25	0.29	0.19	0.18	-	0.76	0.00
	5000	0.04	0.13	0.08	0.04	0.16	0.17	0.10	0.10	-	0.28	0.00
	500	0.13	0.22	0.10	0.10	0.62	0.62	0.45	0.38	-	1.77	0.13
<b>S</b> 3	1000	0.09	0.21	0.10	0.08	0.38	0.41	0.29	0.27	-	1.36	0.03
55	2000	0.06	0.25	0.13	0.06	0.26	0.29	0.19	0.18	-	0.86	0.00
	5000	0.04	0.13	0.08	0.04	0.16	0.17	0.10	0.10	-	0.35	0.00
	500	0.23	0.62	0.24	0.18	0.56	0.56	0.48	0.44	-	0.87	0.00
<b>S4</b>	1000	0.16	0.56	0.17	0.13	0.44	0.36	0.38	0.29	-	0.42	0.00
54	2000	0.11	0.32	0.14	0.10	0.27	0.24	0.22	0.18	-	0.20	0.00
	5000	0.07	0.13	0.08	0.07	0.14	0.13	0.11	0.10	-	0.09	0.00
	500	0.23	0.63	0.27	0.17	0.42	0.51	0.41	0.42	-	1.01	0.05
<b>S</b> 5	1000	0.16	0.61	0.18	0.13	0.32	0.36	0.30	0.29	-	0.50	0.00
30	2000	0.11	0.38	0.12	0.10	0.28	0.24	0.25	0.18	-	0.22	0.00
	5000	0.07	0.15	0.08	0.07	0.15	0.13	0.12	0.10	-	0.09	0.00

Table 1: Empirical coverage and average lengths for **S1** to **S5** with  $\tau = 0.2$ . The columns indexed with TSLS, BA, TSHT and CIIV represent the oracle TSLS CI with the knowledge of  $\mathcal{V}$ , the oracle bias-aware CI in (10), the CI by Guo et al. (2018), and the CI by Windmeijer et al. (2021), respectively. Under the columns indexed with "Searching" (or "Sampling"), the columns indexed with  $\widehat{\mathcal{V}}^{\text{TSHT}}$  and  $\widehat{\mathcal{V}}^{\text{CIIV}}$  represent our proposed searching (or sampling) CI in Algorithm 3 with  $\widehat{\mathcal{V}}^{\text{TSHT}}$  and  $\widehat{\mathcal{V}}^{\text{CIIV}}$ , respectively. The column indexed with "Check" reports the proportion of simulations passing the plurality rule check in Algorithm 3. The columns indexed with Union represent the method by Kang et al. (2020). The columns indexed with  $p_z - 1$  and  $\lceil p_z/2 \rceil$  correspond to the Union methods assuming two valid IVs and the majority rule, respectively. CI, the sampling CI, the searching CI, and the Union CI are in general longer than the CI by the oracle TSLS, which is a price to pay for constructing uniformly valid CIs. In Section E.1 in the supplement, we consider the settings with  $\tau = 0.4$  and heteroscedastic errors. In Section E.3 in the supplement, we further explore the settings considered in Windmeijer et al. (2021). The results for these settings are similar to those in Table 1.

Varying violation strength. In Figure 5, we focus on the setting **S2** and vary  $\tau$  across  $\{0.025, 0.05, 0.075, 0.1, 0.2, 0.3, 0.4, 0.5\}$ . We follow Bekker and Crudu (2015) and generate heteroscedastic errors as follows: for  $1 \leq i \leq n$ , generate  $\delta_i \sim N(0,1)$  and  $e_i = 0.3\delta_i + \sqrt{[1-0.3^2]/[0.86^4+1.38^2]}(1.38 \cdot \tau_{1,i} + 0.86^2 \cdot \tau_{2,i})$ , where conditioning on  $Z_i, \tau_{1,i} \sim N(0, [0.5 \cdot Z_{i,1}^2 + 0.25]^2), \tau_{2,i} \sim N(0, 1)$ , and  $\tau_{1,i}$  and  $\tau_{2,i}$  are independent of  $\delta_i$ .

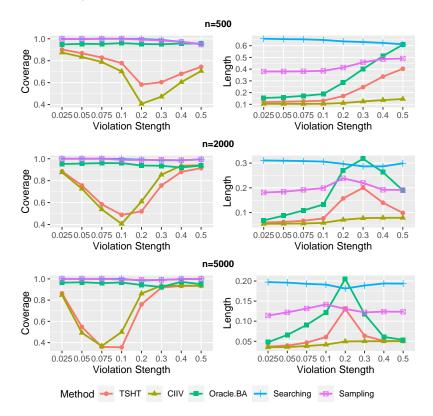


Fig. 5: Empirical coverage and average lengths for the setting **S2** with  $\tau \in \{0.025, 0.05, 0.075, 0.1, 0.2, 0.3, 0.4, 0.5\}$  and heteroscedastic errors. **Dracle-BA**, **TSHT**, and **CIIV** represent the oracle bias-aware CI in (10), the CI by Guo et al. (2018), and the CI by Windmeijer et al. (2021), respectively. The searching and sampling CIs are implemented as in Algorithm 3.

As reported in Figure 5, our proposed searching and sampling CIs achieve the desired coverage (95%) while TSHT and CIIV only achieve the desire coverage for  $\tau = 0.5$  with n = 2000 and  $\tau \ge 0.3$  with n = 5000. In terms of length, we observe that the sampling CI is shorter than the searching CI. The sampling CI can be even shorter than the oracle bias-aware CI (the benchmark). We do not plot the length of the Union CI, which is three to six times longer than our proposed sampling CI; see Figure 2 for details. An interesting observation is that the empirical coverage of TSHT and CIIV is around 90%

for  $\tau = 0.025$ . This happens since the invalidity levels of the IVs are small, and even the inclusion of such invalid IVs does not significantly worsen the empirical coverage.

We present the results for homoscedastic errors in Figure E.1 in the supplement. In Section E.2 in the supplement, we explore the performance of different methods for settings with the locally invalid IVs where the violation levels are scaled to  $\sqrt{\log n/n}$ .

**Tuning parameter selection.** We investigate the robustness of Algorithm 3 to different choices of tuning parameters. For the searching CI, we observe in Table 2 that the empirical coverage and the average lengths are almost invariant to different choices of L, U and a. For two intervals  $(a_1, b_1)$  and  $(a_2, b_2)$ , we define its difference as  $|a_1 - a_2| + |b_1 - b_2|$ . In Table 2, we report the difference between the searching CI constructed with the default choice of L, U, a in Algorithm 3 and searching CIs with other choices of L, U, a. The average interval difference is smaller than twice the default grid size  $n^{-0.6}$ .

		S1	(n=2)	(000	S2	(n=2)	000)	<b>S3</b> $(n = 2000)$			<b>S4</b> $(n = 2000)$		
[L,U]	a	Cov	Len	Diff	Cov	Len	Diff	Cov	Len	Diff	Cov	Len	Diff
	0.6	1	0.287	0.000	1	0.268	0.000	0.994	0.275	0.000	0.980	0.274	0.000
As in $(19)$	0.8	1	0.295	0.008	1	0.276	0.008	0.996	0.283	0.008	0.982	0.282	0.008
	1.0	1	0.297	0.010	1	0.278	0.010	0.996	0.284	0.010	0.984	0.284	0.010
	0.6	1	0.287	0.007	1	0.268	0.008	0.994	0.275	0.008	0.978	0.274	0.007
[-10, 10]	0.8	1	0.295	0.008	1	0.277	0.009	0.996	0.283	0.009	0.984	0.282	0.009
	1.0	1	0.297	0.010	1	0.278	0.010	0.996	0.285	0.010	0.984	0.284	0.010
	0.6	1	0.287	0.007	1	0.268	0.007	0.992	0.275	0.007	0.982	0.274	0.007
[-20, 20]	0.8	1	0.295	0.008	1	0.277	0.009	0.996	0.283	0.009	0.982	0.282	0.009
	1.0	1	0.297	0.010	1	0.278	0.010	0.996	0.285	0.010	0.984	0.284	0.010

Table 2: Searching CIs with different choices of L, U, a for settings **S1** to **S4** with  $\tau = 0.4$  and n = 2000. The columns indexed with "Cov" and "Len" denote empirical coverage and average lengths, respectively. The column indexed with "Diff" represents the average length difference between the searching CI in Algorithm 3 and the searching CIs with other choices of L, U, and  $n^{-a}$ .

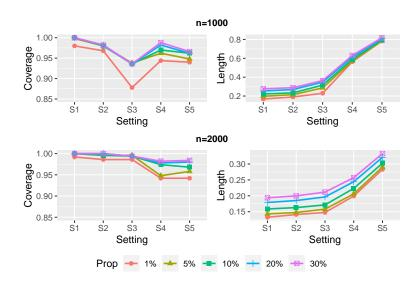


Fig. 6: Comparison of the sampling CIs with different  $\lambda$  for  $\tau = 0.4$  and M = 1000. We choose the smallest value of  $\lambda$  such that  $1000 \cdot \text{prop}$  sampled intervals are non-empty. For example, for prop = 10%, we choose the smallest  $\lambda$  leading to 100 non-empty sampled intervals.

In Section B.2 in the supplement, we demonstrate that the sampling CIs have nearly the same empirical coverage and length for different choices of L, U, a and the resampling size M. The choice of the shrinkage parameter  $\lambda > 0$  has a more obvious effect on the sampling CI. As explained in Remark 3, we choose the smallest  $\lambda$  such that more than a pre-specified proportion (denoted as prop) of the M = 1000 intervals are non-empty. In Figure 6, we compare the coverage and length properties of the sampling CIs by varying prop across  $\{1\%, 5\%, 10\%, 20\%, 30\%\}$ . If prop  $\geq 5\%$ , the empirical coverage reaches the nominal level and vary slightly with prop. In terms of length, the intervals get slightly longer with a larger value of prop. The empirical coverage and average lengths of the sampling CIs are robust to a wide range of  $\lambda$  values, as long as the corresponding  $\lambda$ guarantees a sufficient proportion of non-empty sampled searching CIs.

#### 8. Real Data Analysis

We study the effect of education on earnings by analyzing the 2018 survey of China Family Panel Studies (Xie, 2012). The outcome is the logarithm transformation of salary in the past 12 months, and the treatment is the years of education. We include three binary baseline covariates: gender, urban (whether the subject lives in the urban area), and hukou (whether the subject's hukou is agricultural or non-agricultural). Following the literature, we have induced the following nine IVs:

(a) Family background variables (Trostel et al., 2002; Blackburn and Neumark, 1993; Behrman et al., 2012, e.g.): the father's education level, the mother's education level, the spouse's education level, the family size, and the log transformation of the education expenditure in the past 12 months;

(b) The group-level years of education where the groups are formulated by age, gender, and region;

(c) Personal traits (Behrman et al., 2012): the statement on the fair competition, the statement on the talent pay-off, and whether the subject reads some books or not in the past 12 months.

The statement on fair competition measures an individual's willingness to compete through ability. The statement on the talent pay-off is about an individual's viewpoint on whether their educational endeavors will pay off. After removing the missing values, the data consists of 3758 observations. In the supplement, we report the summary statistics of all IVs and baseline covariates in Table E.8.

In Table 3, we compare our proposed searching and sampling CIs with existing methods. By applying TSHT, we identified six relevant instruments: the father's education level, the mother's education level, the spouse's education level, the group-level years of education, the family size, whether to read some books or not in the past 12 months. Out of these IVs, the family size is detected as the invalid IV. CIIV outputs the same set of valid IVs. When we include all 9 IVs, the concentration parameter is 2906.36. If we only include the 5 IVs selected by TSHT and CIIV, the concentration parameter is 2850.57. This indicates that the whole set of IVs are strongly associated with the treatment, but some IVs (e.g., the family size) are possibly invalid.

As reported in Table 3, CIs by TSHT and CIIV are relatively short, but they may undercover due to the IV selection error. We compare the lengths of Union method and our proposed searching and sampling CIs, which are all robust to the IV selection

Method	CI	Method	CI
OLS	(0.0305, 0.0503)	Searching CI	(0.0409, 0.1698)
TSLS	(0.0959, 0.1190)	Sampling CI	(0.0552, 0.1268)
TSHT	(0.0946, 0.1178)	Union $(\bar{s} = p_z - 1)$	(-0.4915, 1.6043)
CIIV	(0.0948, 0.1175)	$\mathrm{Union}(\bar{s} = \lceil p_z/2 \rceil)$	(0.0409, 0.1342)

Table 3: Confidence intervals for the effect of education on earnings.

error. The sampling CI is the shortest among these CIs. We further plot the searching and sampling CIs in Figure E.4 in the supplement. The validity of the Union CI with  $\bar{s} = \lceil p_z/2 \rceil$  requires half of the candidate IVs to be valid; if we can only assume that two of candidate IVs are valid, then the CI by Union with  $\bar{s} = \lceil p_z/2 \rceil$  may not be valid but the CI by Union with  $\bar{s} = p_z - 1$  is valid.

# 9. Conclusion and Discussion

Causal inference from observational studies is a challenging task. Typically, stringent identification conditions are required to facilitate various causal inference approaches. The valid IV assumption is one of such assumptions to handle unmeasured confounders. In the current paper, we devise uniformly valid confidence intervals for the causal effect when the candidate IVs are possibly invalid. Our proposed searching and sampling confidence intervals add to the fast-growing literature on robust inference with possibly invalid IVs. The proposed method has the advantage of being more robust to the mistakes in separating the valid and invalid IVs at the expense of a wider confidence interval. The proposed intervals are computationally efficient and less conservative than existing uniformly valid confidence intervals.

# **Data Availability Statement**

The data underlying this article is the 2018 survey of China Family Panel Studies (Xie, 2012), available at https://www.isss.pku.edu.cn/cfps/en/data/public/index.htm.

# Acknowledgement

The research of Z. Guo was partly supported by the NSF grants DMS 1811857 and 2015373 and NIH grants R01GM140463 and R01LM013614. Z. Guo is grateful to the participants at Penn Causal Reading Group and CUHK econometrics seminar for their helpful discussion, to Dr. Frank Windmeijer for pointing out the connection to the CIIV method, and to Dr. Hyunseung Kang for sharing the code for replicating the Union method. Z. Guo thanks the editors, two anonymous referees, and Drs. Hyunseung Kang, Zhonghua Liu, and Molei Liu for constructive comments on a previous draft. Z. Guo thanks Mr. Zhenyu Wang for the help with the numerical implementation and Dr. Junhui Yang and Mr. Zhenyu Wang for cleaning the CFHS data set.

# References

- Anderson, T. W. and H. Rubin (1949). Estimation of the parameters of a single equation in a complete system of stochastic equations. Ann. Math. Stat. 20(1), 46–63.
- Armstrong, T. B., M. Kolesár, and S. Kwon (2020). Bias-aware inference in regularized regression models. arXiv preprint arXiv:2012.14823.
- Behrman, J. R., O. S. Mitchell, C. K. Soo, and D. Bravo (2012). How financial literacy affects household wealth accumulation. Am. Econ. Rev. 102(3), 300–304.
- Bekker, P. A. and F. Crudu (2015). Jackknife instrumental variable estimation with heteroskedasticity. J. Econom. 185(2), 332–342.
- Belloni, A., V. Chernozhukov, and C. Hansen (2014). Inference on treatment effects after selection among high-dimensional controls. *Rev. Econ. Stud.* 81(2), 608–650.
- Berk, R., L. Brown, A. Buja, K. Zhang, and L. Zhao (2013). Valid post-selection inference. Ann. Stat. 41(2), 802–837.
- Berkowitz, D., M. Caner, and Y. Fang (2012). The validity of instruments revisited. J. Econom. 166(2), 255–266.
- Blackburn, M. L. and D. Neumark (1993). Omitted-ability bias and the increase in the return to schooling. J. Labor Econ. 11(3), 521–544.
- Bowden, J., G. Davey Smith, and S. Burgess (2015). Mendelian randomization with invalid instruments: effect estimation and bias detection through egger regression. *Int. J. Epidemiol.* 44(2), 512–525.
- Bowden, J., G. Davey Smith, P. C. Haycock, and S. Burgess (2016). Consistent estimation in mendelian randomization with some invalid instruments using a weighted median estimator. *Genet. Epidemiol.* 40(4), 304–314.
- Burgess, S., D. S. Small, and S. G. Thompson (2017). A review of instrumental variable estimators for mendelian randomization. *Stat. Methods Med. Res.* 26(5), 2333–2355.
- Cai, T. T. and Z. Guo (2017). Confidence intervals for high-dimensional linear regression: Minimax rates and adaptivity. Ann. Stat. 45(2), 615–646.
- Caner, M., X. Han, and Y. Lee (2018). Adaptive elastic net gmm estimation with many invalid moment conditions: Simultaneous model and moment selection. J. Bus. Econ. Stat. 36(1), 24–46.
- Cheng, X. and Z. Liao (2015). Select the valid and relevant moments: An informationbased lasso for gmm with many moments. J. Econom. 186(2), 443–464.
- Chernozhukov, V., C. Hansen, and M. Spindler (2015). Post-selection and postregularization inference in linear models with many controls and instruments.
- Davey Smith, G. and S. Ebrahim (2003). Mendelian randomization: can genetic epidemiology contribute to understanding environmental determinants of disease? Int. J. Epidemiol. 32(1), 1–22.

- Donoho, D. L. and J. M. Johnstone (1994). Ideal spatial adaptation by wavelet shrinkage. Biometrika 81(3), 425–455.
- Eicker, F. (1967). Limit theorems for regression with unequal and dependent errors. In Proc. Fifth Berkeley Symp. Statist. Probab., pp. 59–82.
- Fan, Q. and Y. Wu (2020). Endogenous treatment effect estimation with some invalid and irrelevant instruments. arXiv preprint arXiv:2006.14998.
- Goh, G. and J. Yu (2022). Causal inference with some invalid instrumental variables: A quasi-bayesian approach. Oxf. Bull. Econ. Stat. 84(6), 1432–1451.
- Guggenberger, P. (2012). On the asymptotic size distortion of tests when instruments locally violate the exogeneity assumption. *Econom. Theory* 28(2), 387–421.
- Guo, Z. (2020). Statistical inference for maximin effects: Identifying stable associations across multiple studies. arXiv preprint arXiv:2011.07568.
- Guo, Z. and P. Bühlmann (2022). Two stage curvature identification with machine learning: Causal inference with possibly invalid instrumental variables. *arXiv preprint* arXiv:2203.12808.
- Guo, Z., H. Kang, T. T. Cai, and D. S. Small (2018). Testing endogeneity with high dimensional covariates. J. Econom. 207(1), 175–187.
- Guo, Z., H. Kang, T. Tony Cai, and D. S. Small (2018). Confidence intervals for causal effects with invalid instruments by using two-stage hard thresholding with voting. J. R. Statist. Soc. B 80(4), 793–815.
- Hahn, J. and J. Hausman (2005). Estimation with valid and invalid instruments. Ann. Econ. Stat., 25–57.
- Hartwig, F. P., G. Davey Smith, and J. Bowden (2017). Robust inference in summary data mendelian randomization via the zero modal pleiotropy assumption. Int. J. Epidemiol. 46(6), 1985–1998.
- Huber, P. J. (1967). Under nonstandard conditions. In *Proc. Fifth Berkeley Symp. Statist. Probab.*, pp. 221.
- Javanmard, A. and A. Montanari (2014). Confidence intervals and hypothesis testing for high-dimensional regression. J. Mach. Learn. Res. 15(1), 2869–2909.
- Kang, H., Y. Lee, T. T. Cai, and D. S. Small (2020). Two robust tools for inference about causal effects with invalid instruments. *Biometrics*.
- Kang, H., A. Zhang, T. T. Cai, and D. S. Small (2016). Instrumental variables estimation with some invalid instruments and its application to mendelian randomization. J. Am. Stat. Assoc. 111 (513), 132–144.
- Kolesár, M., R. Chetty, J. Friedman, E. Glaeser, and G. W. Imbens (2015). Identification and inference with many invalid instruments. J. Bus. Econ. Stat. 33(4), 474–484.
- Lee, J. D., D. L. Sun, Y. Sun, and J. E. Taylor (2016). Exact post-selection inference, with application to the lasso. Ann. Stat. 44(3), 907–927.

- Leeb, H. and B. M. Pötscher (2005). Model selection and inference: Facts and fiction. Econom. Theory, 21–59.
- Lewbel, A. (2012). Using heteroscedasticity to identify and estimate mismeasured and endogenous regressor models. J. Bus. Econ. Stat. 30(1), 67–80.
- Liao, Z. (2013). Adaptive gmm shrinkage estimation with consistent moment selection. Econom. Theory 29(5), 857–904.
- Liu, Z., T. Ye, B. Sun, M. Schooling, and E. T. Tchetgen (2020). On mendelian randomization mixed-scale treatment effect robust identification (mr misteri) and estimation for causal inference. arXiv preprint arXiv:2009.14484.
- Sargan, J. D. (1958). The estimation of economic relationships using instrumental variables. *Econometrica*, 393–415.
- Small, D. S. (2007). Sensitivity analysis for instrumental variables regression with overidentifying restrictions. J. Am. Stat. Assoc. 102(479), 1049–1058.
- Staiger, D. and J. H. Stock (1997). Instrumental variables regression with weak instruments. *Econometrica*, 557–586.
- Stock, J. H., J. H. Wright, and M. Yogo (2002). A survey of weak instruments and weak identification in generalized method of moments. J. Bus. Econ. Stat. 20(4), 518–529.
- Tchetgen Tchetgen, E., B. Sun, and S. Walter (2021). The genius approach to robust mendelian randomization inference. *Stat. Sci.* 36(3), 443–464.
- Trostel, P., I. Walker, and P. Woolley (2002). Estimates of the economic return to schooling for 28 countries. Labour Econ. 9(1), 1–16.
- van de Geer, S., P. Bühlmann, Y. Ritov, and R. Dezeure (2014). On asymptotically optimal confidence regions and tests for high-dimensional models. *Ann. Stat.* 42(3), 1166–1202.
- Vershynin, R. (2012). Introduction to the non-asymptotic analysis of random matrices. In Y. Eldar and G. Kutyniok (Eds.), *Compressed Sensing: Theory and Applications*, pp. 210–268. Cambridge University Press.
- Windmeijer, F., H. Farbmacher, N. Davies, and G. Davey Smith (2019). On the use of the lasso for instrumental variables estimation with some invalid instruments. J. Am. Stat. Assoc. 114(527), 1339–1350.
- Windmeijer, F., X. Liang, F. P. Hartwig, and J. Bowden (2021). The confidence interval method for selecting valid instrumental variables. J. R. Statist. Soc. B 83(4), 752–776.
- Wooldridge, J. M. (2010). Econometric analysis of cross section and panel data. MIT press.
- Xie, M.-g. and P. Wang (2022). Repro samples method for finite-and large-sample inferences. arXiv preprint arXiv:2206.06421.
- Xie, Y. (2012). China family panel studies (2010) user's manual. Beijing: Institute of Social Science Survey, Peking University.

- Zhang, C.-H. and S. S. Zhang (2014). Confidence intervals for low dimensional parameters in high dimensional linear models. J. R. Statist. Soc. B 76(1), 217–242.
- Zhao, Q., J. Wang, G. Hemani, J. Bowden, and D. S. Small (2020). Statistical inference in two-sample summary-data mendelian randomization using robust adjusted profile score. Ann. Stat. 48(3), 1742–1769.

# A. Additional Discussions

## A.1. Relationship with Post-selection Inference

Throughout the paper, the causal effect  $\beta^*$  is fixed since it represents the effect after receiving the treatment and does not depend on which IVs are used. This focused regime is fundamentally different from the selective inference literature (Berk et al., 2013; Lee et al., 2016; Leeb and Pötscher, 2005, e.g.), where the targeted parameter depends on the selected model.

For our focused setting with the IV selection, the set  $\mathcal{V}$  of valid IVs are treated as the nuisance parameters, which are useful in identifying the treatment effect  $\beta^*$ . Guo et al. (2018) and Windmeijer et al. (2021) proposed to estimate  $\mathcal{V}$  by data-dependent set estimators  $\hat{\mathcal{V}}$ . Guo et al. (2018) and Windmeijer et al. (2021) identified the target parameter  $\beta^*$  through the following expression,

$$\beta(\widehat{\mathcal{V}}) = \sum_{j \in \widehat{\mathcal{V}}} \Gamma_j^* \gamma_j^* / \sum_{j \in \widehat{\mathcal{V}}} (\gamma_j^*)^2,$$

with  $\widehat{\mathcal{V}}$  estimated in a data-dependent way. The validity of Guo et al. (2018) and Windmeijer et al. (2021) required  $\widehat{\mathcal{V}} = \mathcal{V}$ , which implies  $\beta(\widehat{\mathcal{V}}) = \beta^*$ . The error in constructing the set  $\mathcal{V}$  leads to the bias of identifying the targeted causal effect and the following confidence intervals being unreliable. Our inference problem is framed as the post-selection problem because the main challenge arises from the possible IV selection error.

Even though the parameter of interest (e.g., the targeted causal effect  $\beta^*$ ) is fixed, the nuisance parameters (e.g., the set  $\mathcal{V}$  of valid IVs) are randomly selected by the data. The setting with a fixed target parameter but randomly selected nuisance parameters can be viewed as a special case of the general post-selection problem. We also would like to mention that this kind of setting has been extensively investigated in the highdimensional inference literature (Zhang and Zhang, 2014; Javanmard and Montanari, 2014; van de Geer et al., 2014; Chernozhukov et al., 2015, e.g.). Particularly, these works considered the high-dimensional linear models and made inference for a fixed onedimensional parameter (e.g., a given regression coefficient). Such an inference problem in high dimensions is also termed as "post-selection" (Belloni et al., 2014, e.g.) since the main challenge arises from the randomness in selecting high-dimensional nuisance variables/parameters.

Our proposed searching and sampling methods are similar to other post-selection inference methods: the constructed confidence intervals are uniformly valid regardless of whether selection errors exist.

# A.2. Reasoning behind the definition of $S^{\rm str}$

The definitions of  $\widehat{S}$  in (11) and  $\mathcal{S}_{\text{str}}$  in (12) are motivated from the following finite-sample upper bound: with probability larger than  $1 - \exp(-c\sqrt{\log n})$ ,

$$\max_{1 \le j \le p_z} \frac{|\widehat{\gamma}_j - \gamma_j^*|}{\sqrt{\widehat{\mathbf{V}}_{jj}^{\gamma}/n}} \le \sqrt{\log n}.$$
(39)

The above result is implied by the definition of  $\mathcal{G}_2$  in (49) and Lemma 3. If (39) holds, then  $|\widehat{\gamma}_j| \geq \sqrt{\widehat{\mathbf{V}}_{jj}^{\gamma}/n} \sqrt{\log n}$  implies  $\gamma_j^* \neq 0$ , which explains that  $\widehat{\mathcal{S}}$  excludes all indexes

corresponding to  $\gamma_j^* = 0$ . We now discuss what values of  $\gamma_j^*$  will lead to the *j*-th IV being included into  $\widehat{S}$ . If  $\left|\gamma_j^*\right| \ge 2\sqrt{\log n} \cdot \sqrt{\mathbf{V}_{jj}^{\gamma}/n}$  and  $\widehat{\mathbf{V}}_{jj}^{\gamma} \xrightarrow{p} \mathbf{V}_{jj}^{\gamma}$ , then we apply (39) and obtain that

$$|\widehat{\gamma}_j| \ge \sqrt{\widehat{\mathbf{V}}_{jj}^{\gamma}/n} \sqrt{\log n},$$

that is  $j \in \widehat{S}$ . The above derivation shows that  $S_{\text{str}} \subset \widehat{S}$ , with probability larger than  $1 - \exp(-c\sqrt{\log n})$ . The factor 2 in (12) ensures that the individual IV strength is sufficiently large such that the *j*-th IV can be included in the set  $\widehat{S}$  defined in (11).

#### A.3. High dimensional IVs and covariates

In this subsection, we extend our proposed searching and sampling method to the settings with high-dimensional IVs and covariates. We modify Algorithm 3 to accommodate for the high-dimensional setting. Particularly, for step 1 of Algorithm 3, we construct  $\widehat{\Gamma} \in \mathbb{R}^{p_z}, \widehat{\gamma} \in \mathbb{R}^{p_z}$  by applying the debiased lasso estimators (Zhang and Zhang, 2014; Javanmard and Montanari, 2014; van de Geer et al., 2014). The detailed discussions about the reduced-form estimators and its covariance estimators can be found in Section 4.1 of Guo et al. (2018). For step 2 of Algorithm 3, we modify the definition of  $\widehat{S}$  in (11) by replacing  $\sqrt{\log n}$  with  $\sqrt{2.01 \cdot \log \max\{p_z, n\}}$ ; for step 3 of Algorithm 3, we modify the construction of  $\widehat{\Pi}$  in (33) by replacing  $\sqrt{\log n}$  with  $2.01 \cdot \sqrt{\log \max\{p_z, n\}}$ ; see Remark 1 and Guo et al. (2018) for more discussions. We report the numerical performance of our proposed high-dimensional method in Section E.4.

### A.4. Homoscadastic setting

where

We assume the homoscedastic regression errors:  $\mathbf{E}(e_i^2 \mid Z_i, X_i) = \sigma_e^2$  and  $\mathbf{E}(\delta_i^2 \mid Z_i, X_i) = \sigma_\delta^2$ . We estimate the matrices  $\mathbf{V}^{\Gamma}$ ,  $\mathbf{V}^{\gamma}$  and  $\mathbf{C}$  in (6) by

$$\widehat{\mathbf{V}}^{\Gamma} = \widehat{\sigma}_{\epsilon}^{2} \widehat{\Omega}, \ \widehat{\mathbf{V}}^{\gamma} = \widehat{\sigma}_{\delta}^{2} \widehat{\Omega}, \ \widehat{\mathbf{C}} = \widehat{\sigma}_{\epsilon,\delta} \widehat{\Omega} \quad \text{with} \quad \widehat{\Omega} = [(W^{\intercal} W/n)^{-1}]_{1:p_{z},1:p_{z}}$$
$$\widehat{\sigma}_{\epsilon}^{2} = \|Y - Z\widehat{\Gamma} - X\widehat{\Psi}\|_{2}^{2}/(n-1), \ \widehat{\sigma}_{\delta}^{2} = \|D - Z\widehat{\gamma} - X\widehat{\psi}\|_{2}^{2}/(n-1), \text{ and}$$

$$\widehat{\sigma}_{\epsilon,\delta} = (Y - Z\widehat{\Gamma} - X\widehat{\Psi})^{\mathsf{T}} (D - Z\widehat{\gamma} - X\widehat{\psi})/(n-1)$$

In the homoscedastic setting, we can simplify  $\widehat{\operatorname{SE}}(\widehat{\pi}_k^{[j]})$  defined in (32) as

$$\widehat{\mathrm{SE}}(\widehat{\pi}_k^{[j]}) = \sqrt{(\widehat{\sigma}_{\epsilon}^2 + (\widehat{\beta}^{[j]})^2 \widehat{\sigma}_{\delta}^2 - 2\widehat{\beta}^{[j]} \widehat{\sigma}_{\epsilon,\delta})/n} \cdot \sqrt{\widehat{\Omega}_{kk} - 2\widehat{\gamma}_k/\widehat{\gamma}_j \cdot \widehat{\Omega}_{jk} + (\widehat{\gamma}_k/\widehat{\gamma}_j)^2 \widehat{\Omega}_{jj}}.$$

# A.5. Equivalent Definition of $\widehat{\mathcal{V}}^{\text{TSHT}}$ in (34)

Recall  $\widehat{\mathcal{W}} = \arg \max_{1 \le j \le |\widehat{\mathcal{S}}|} \|\widehat{\Pi}_{j\cdot}\|_0$ . With  $\widehat{\mathcal{W}}$ , we further define the index set  $\widetilde{\mathcal{V}}$  as

$$\widetilde{\mathcal{V}} = \bigcup_{j \in \widehat{\mathcal{W}}} \left\{ 1 \le k \le |\widehat{\mathcal{S}}| : \widehat{\Pi}_{j,k} = 1 \right\}.$$
(40)

The set  $\widetilde{\mathcal{V}}$  denotes the set of IVs who support (and are also supported by) at least one element in  $\widehat{\mathcal{W}}$ . We finally construct the index set  $\widehat{\mathcal{V}} \subset \{1, 2, \cdots, |\widehat{\mathcal{S}}|\}$  as

$$\widehat{\mathcal{V}}^{\text{TSHT}} = \bigcup_{k \in \widetilde{\mathcal{V}}} \left\{ 1 \le l \le |\widehat{\mathcal{S}}| : \widehat{\Pi}_{k,l} = 1 \right\}.$$
(41)

This set  $\widehat{\mathcal{V}}^{\mathsf{TSHT}}$  contains all candidate IVs that are claimed to be valid by at least one element from  $\widetilde{\mathcal{V}}$ . The set defined in (41) is equivalent to that in (34). We illustrate the definitions of the voting matrix,  $\widehat{\Pi}$ ,  $\widehat{\mathcal{W}}$  and  $\widehat{\mathcal{V}}^{\mathsf{TSHT}}$  using the following example.

EXAMPLE 3. We consider an example with  $p_z = 8$  IVs, where  $\{Z_1, Z_2, Z_3, Z_4\}$  are valid IVs,  $\{Z_5, Z_6, Z_7\}$  are invalid IVs sharing the same invalidity level and  $Z_8$  is invalid with a different invalidity level. The left panel of Table A.1 corresponds to a favorable scenario where the valid IVs  $\{Z_1, Z_2, Z_3, Z_4\}$  only vote for each other. On the right panel of Table A.1, the candidate IV  $Z_5$  receives the votes (by mistake) from three valid IVs  $\{Z_2, Z_3, Z_4\}$ . This might happen when the IV  $Z_5$  is a locally invalid IV.

	$Z_1$	$Z_2$	$Z_3$	$Z_4$	$Z_5$	$Z_6$	$Z_7$	$Z_8$			$Z_1$	$Z_2$	$Z_3$	$Z_4$	$Z_5$	$Z_6$	$Z_7$	$Z_8$
$Z_1$	$\checkmark$	$\checkmark$	$\checkmark$	$\checkmark$	Х	Х	Х	Х		$Z_1$	$\checkmark$	$\checkmark$	$\checkmark$	$\checkmark$	Х	Х	Х	Х
$Z_2$	$\checkmark$	$\checkmark$	$\checkmark$	$\checkmark$	Х	Х	Х	Х		$Z_2$	$\checkmark$	$\checkmark$	$\checkmark$	$\checkmark$	$\checkmark$	Х	Х	Х
$Z_3$	$\checkmark$	$\checkmark$	$\checkmark$	$\checkmark$	Х	Х	Х	Х		$Z_3$	$\checkmark$	$\checkmark$	$\checkmark$	$\checkmark$	$\checkmark$	Х	Х	Х
$Z_4$	$\checkmark$	$\checkmark$	$\checkmark$	$\checkmark$	Х	Х	Х	Х		$Z_4$	$\checkmark$	$\checkmark$	$\checkmark$	$\checkmark$	$\checkmark$	Х	Х	Х
$Z_5$	Х	Х	Х	Х	$\checkmark$	$\checkmark$	$\checkmark$	Х		$Z_5$	Х	$\checkmark$	$\checkmark$	$\checkmark$	$\checkmark$	$\checkmark$	$\checkmark$	Х
$Z_6$	Х	Х	Х	Х	$\checkmark$	$\checkmark$	$\checkmark$	Х		$Z_6$	Х	Х	Х	Х	<b>√</b>	$\checkmark$	$\checkmark$	Х
$Z_7$	Х	Х	Х	Х	$\checkmark$	$\checkmark$	$\checkmark$	Х		$Z_7$	Х	Х	Х	Х	$\checkmark$	$\checkmark$	$\checkmark$	Х
$Z_8$	Х	Х	Х	Х	Х	Х	Х	$\checkmark$		$Z_8$	Х	Х	Х	Х	Х	Х	Х	$\checkmark$
Votes	4	4	4	4	3	3	3	1	-	Votes	4	5	5	5	6	3	3	1

Table A.1: The left voting matrix  $\widehat{\Pi}$  denotes that all valid IVs  $\{Z_1, Z_2, Z_3, Z_4\}$  support each other but not any invalid IV. The right voting matrix  $\widehat{\Pi}$  denotes that the (weakly) invalid IV  $Z_5$  receives support from valid IVs  $\{Z_2, Z_3, Z_4\}$  and invalid IVs  $\{Z_6, Z_7\}$ .

On the left panel of Table A.1, we have  $\widehat{\mathcal{V}}^{\text{TSHT}} = \widehat{\mathcal{W}} = \{1, 2, 3, 4\} = \mathcal{V}$  and the property (30) is satisfied. On the right panel of Table A.1, we have  $\widehat{\mathcal{W}} = \{5\}$  and  $\widehat{\mathcal{V}}^{\text{TSHT}} = \{1, 2, 3, 4, 5, 6, 7\}$ . Only  $\widehat{\mathcal{V}}^{\text{TSHT}}$  satisfies (30) but not  $\widehat{\mathcal{W}}$ .

# A.6. Union of disjoint intervals for the searching method

We consider the setting **S1** with homoscadastic errors and  $\tau = (VF/\gamma_0) \cdot \sqrt{\log n/n}$  where Violation Factor(VF) is varied across {0.5, 0.75, 1, 1.25, 1.5, 1.75, 2, 2.25, 2.5, 2.75, 3}. We compare the two searching CIs: CI<sup>sear</sup> in (17) and  $\widehat{\text{CI}}^{\text{sear}}$  in (20). We observe that both intervals guarantee the valid coverage property in the presence of locally invalid IVs. The lengths of these two intervals are similar in the sense that the length of  $\widehat{\text{CI}}^{\text{sear}}$ is at most 1.1 times that of CI<sup>sear</sup> when CI<sup>sear</sup> is a union of disjoint intervals. When the Violation Factor(VF) falls into the range [1, 2.25], CI<sup>sear</sup> will be a union of disjoint intervals for a proportion of the 500 simulations. The proportion of disjoint intervals is at most 30% and most times below 10%. However, when VF is below 1 or above 2.25, the chances of observing disjointness in CI<sup>sear</sup> are low.

The existence of locally invalid IVs is the main reason for the disjointness in CI<sup>sear</sup>. For a relatively small Violation Factor(VF), some locally invalid IVs cannot be correctly separated from the valid IVs. Together with a subset of valid IVs, these locally invalid IVs may identify values of  $\beta$  deviating away from the true value, creating disjoint intervals. In contrast, when the value of VF is above 2.25, the invalid IVs can be correctly identified in most simulations. Hence, the chances of having disjointness in CI<sup>sear</sup> are low. On the other side, when the value of VF is very small (e.g., smaller than 1), the range of

 $\beta$  values supported by locally invalid IVs are not very separated from the true values, which explains why the proportion of having disjoint confidence intervals is low.

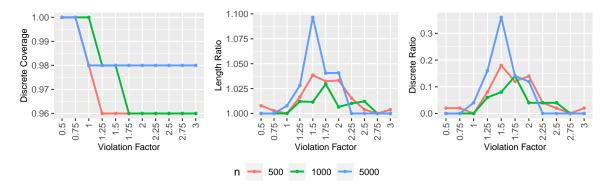


Fig. A.1: Comparison of CI<sup>sear</sup> in (17) and  $\widehat{\text{CI}}^{\text{sear}}$  in (20) for the setting **S1** with homoscadastic errors and  $\tau = (VF/\gamma_0) \cdot \sqrt{\log n/n}$  where Violation Factor(VF) is varied across {0.5, 0.75, 1, 1.25, 1.5, 1.75, 2, 2.25, 2.5, 2.75, 3}. The leftmost figure reports the empirical coverage of CI<sup>sear</sup> in (17); the middle figure reports the ratio of the length of  $\widehat{\text{CI}}^{\text{sear}}$  in (20) to that of CI<sup>sear</sup> in (17); the rightmost figure reports the proportion of CI<sup>sear</sup> being the union of disjoint intervals.

# B. Extra Discussions on Tuning Parameter Selection

We demonstrate in the following that our proposed searching and sampling methods are invariant to different choices of tuning parameters.

#### B.1. First-stage selection

In selecting the valid instruments, the first stage is to construct an initial set  $\widehat{S}$  of relevant IVs. Such a first-stage selection is required for TSHT Guo et al. (2018), CIIV Windmeijer et al. (2021), and our current proposal. We shall first show that the existing TSHT and CIIV can still achieve the desired coverage level even in the presence of individually weak IVs. Particularly, we consider the following simulation setting,

**S0** : set 
$$\gamma^* = (\gamma_1 \cdot \mathbf{1}_2, 0.5 \cdot \mathbf{1}_4, \gamma_1, 0.5, 0.5, 0.5, 0.5)$$
 and  $\pi^* = (\mathbf{0}_2, \mathbf{0}_4, \tau/2, \tau/2, -0.5, -1)^{\intercal}$ .

We first set  $\tau = 0.5$  such that the invalid IVs have a large invalidity level. The first, second, and seventh IVs are generated as individually weak IVs, where the individual IV strength is controlled by  $\gamma_1$ . We vary  $\gamma_1$  across  $\{0.05, 0.075, 0.10\}$ .

As reported in Table B.1, the three individually weak IVs are only included into  $\hat{S}$  for a proportion of the 500 simulations. However, even if there are uncertainties of including these relatively weak IVs, the existing CIs by TSHT and CIIV in general achieve the desire coverage. By comparing the results in Table B.1 and Figure 2 in the main paper, we reach the conclusion that the challenge of locally invalid IVs is fundamentally different from that of the weak IVs. Even if there are individually weak IVs, the existing CIs by TSHT and CIIV can still achieve the desired coverage level as long as there are enough strongly associated IVs. In contrast, as demonstrated in Figure 2 in the main paper, the existence of locally invalid IVs poses great challenges for inference with TSHT and CIIV.

		TS	HT	CI	IV	Prop of Belonging to $\widehat{\mathcal{S}}$				
$\gamma_1$	n	Cov	Len	Cov	Len	First IV	Second IV	Seventh IV		
	500	0.902	0.156	0.912	0.136	0.144	0.088	0.116		
0.050	1000	0.928	0.105	0.932	0.096	0.188	0.180	0.174		
	2000	0.932	0.079	0.934	0.067	0.404	0.310	0.352		
	500	0.908	0.160	0.900	0.134	0.226	0.190	0.190		
0.075	1000	0.934	0.107	0.930	0.094	0.454	0.398	0.364		
	2000	0.936	0.077	0.936	0.065	0.794	0.672	0.698		
	500	0.902	0.156	0.898	0.132	0.396	0.334	0.340		
0.100	1000	0.930	0.113	0.928	0.091	0.710	0.624	0.594		
	2000	0.936	0.081	0.940	0.062	0.944	0.902	0.916		

Uniform Inference with Invalid Instruments 5

Table B.1: Empirical coverage (Cov) and average lengths (Len) of CIs for the setting **S0**. The columns indexed with **TSHT** and **CIIV** represent the confidence intervals by Guo et al. (2018) and Windmeijer et al. (2021), respectively. The columns indexed with "first IV", "second IV", and "seventh IV" report the proportion of the first IV, the second IV, and the seventh IV being included into the set  $\hat{S}$ .

				$\sqrt{lc}$	$\overline{\log n}$		$\sqrt{2}$	2.01 log 1	$\max\{n, j\}$	$p_z$
			Sear	ching	Sam	pling		ching		pling
τ	$\gamma_1$	n	Cov	Len	Cov	Len	Cov	Len	Cov	Len
	0.050	500	0.998	0.640	0.996	0.418	0.998	0.637	0.996	0.417
		1000	1.000	0.442	0.996	0.292	1.000	0.441	0.996	0.291
		2000	1.000	0.309	0.996	0.203	1.000	0.306	0.998	0.199
		500	1.000	0.648	0.998	0.424	0.998	0.636	0.996	0.418
0.2	0.075	1000	1.000	0.446	1.000	0.295	1.000	0.441	0.996	0.291
		2000	1.000	0.320	0.998	0.216	1.000	0.307	0.998	0.201
		500	1.000	0.660	0.996	0.426	0.998	0.636	0.994	0.420
	0.100	1000	1.000	0.458	1.000	0.303	1.000	0.441	1.000	0.292
		2000	1.000	0.337	1.000	0.229	1.000	0.316	1.000	0.210
		500	0.998	0.610	0.992	0.397	0.998	0.603	0.992	0.390
	0.050	1000	1.000	0.409	0.998	0.255	1.000	0.407	1.000	0.252
		2000	1.000	0.284	1.000	0.174	1.000	0.283	1.000	0.170
		500	1.000	0.617	0.998	0.400	0.998	0.604	0.994	0.392
0.4	0.075	1000	1.000	0.417	0.998	0.259	1.000	0.408	1.000	0.251
		2000	1.000	0.295	1.000	0.185	1.000	0.283	1.000	0.174
		500	1.000	0.628	0.996	0.404	0.998	0.606	0.994	0.391
	0.100	1000	0.998	0.434	0.998	0.273	1.000	0.410	1.000	0.254
		2000	1.000	0.311	1.000	0.201	1.000	0.294	1.000	0.187
		500	0.996	0.596	0.996	0.378	0.996	0.590	0.996	0.372
	0.050	1000	1.000	0.401	0.998	0.245	1.000	0.400	1.000	0.242
		2000	1.000	0.284	1.000	0.175	1.000	0.283	1.000	0.172
		500	0.998	0.603	0.996	0.382	0.996	0.591	0.994	0.374
0.5	0.075	1000	1.000	0.407	0.996	0.252	1.000	0.402	1.000	0.246
		2000	1.000	0.295	1.000	0.188	1.000	0.284	1.000	0.175
		500	0.998	0.616	0.996	0.388	0.996	0.593	0.992	0.374
	0.100	1000	0.998	0.424	0.998	0.267	1.000	0.403	1.000	0.249
		2000	1.000	0.318	1.000	0.206	1.000	0.302	1.000	0.192

Table B.2: Empirical coverage (Cov) and average lengths (Len) of searching and sampling CIs for the setting **S0**. The columns indexed with "Searching" and "Sampling" represent our proposed searching and sampling CIs in Algorithm 3. The columns indexed with  $\sqrt{\log n}$  and  $\sqrt{2.01 \log \max\{n, p_z\}}$  stands for the construction of  $\hat{S}$  in (11) and the construction of  $\hat{S}$  in (11) with replacing  $\sqrt{\log n}$  by  $\sqrt{2.01 \log \max\{n, p_z\}}$ , respectively.

We shall construct  $\widehat{S}$  with different threshold levels and compare the performance of our proposed searching and sampling CIs with the possibly different initial sets  $\widehat{S}$ . We demonstrate the performance using the setting **S0** since the change of the thresholds in the construction of  $\widehat{S}$  does not affect the performance over the settings **S1** to **S5**. We vary the invalidity level  $\tau$  across {0.2, 0.4, 0.5} and the IV strength  $\gamma_1$  across {0.05, 0.075, 0.1}. Particularly, we consider the threshold  $\sqrt{\log n}$  in construction of  $\widehat{S}$  as in (11). In addition, we follow Guo et al. (2018) and replace  $\sqrt{\log n}$  with  $\sqrt{2.01 \log \max\{n, p_z\}}$  in constructing the  $\widehat{S}$ . As reported in Table B.2, the empirical coverage and the average lengths vary slightly with different first-stage threshold levels.

# B.2. Searching and sampling: dependence on L, U, a, M and $\lambda$

We further explore the effect of tuning parameters on the construction of the sampling CI. In Section 7 in the main paper, we have shown that the searching CI is almost invariant to the choices of the initial range [L, U] and the grid size  $n^{-a}$ . In the following Table B.3, we show that the sampling CI only changes slightly with different choices of [L, U],  $n^{-a}$  and the resampling size M, in terms of the empirical coverage and the average lengths.

			<i>M</i> =	= 500	M =	1000	M =	1500	M =	2000
set	n	LUa	Cov	Len	Cov	Len	Cov	Len	Cov	Len
		1	1.000	0.301	1.000	0.333	1.000	0.349	1.000	0.356
	500	2	1.000	0.309	1.000	0.338	1.000	0.357	1.000	0.363
		3	0.998	0.303	1.000	0.331	1.000	0.349	1.000	0.357
		1	0.998	0.204	0.998	0.221	0.998	0.233	0.998	0.240
S1	1000	2	0.998	0.209	0.998	0.227	0.998	0.237	0.998	0.244
		3	0.996	0.204	0.998	0.222	0.998	0.233	0.998	0.241
	2000	1	1.000	0.147	1.000	0.159	1.000	0.166	1.000	0.171
		2	1.000	0.151	1.000	0.162	1.000	0.169	1.000	0.174
		3	1.000	0.147	1.000	0.159	1.000	0.166	1.000	0.171
		1	0.958	0.377	0.958	0.413	0.960	0.429	0.968	0.441
	500	2	0.964	0.389	0.956	0.418	0.960	0.436	0.968	0.447
		3	0.958	0.378	0.956	0.413	0.960	0.430	0.968	0.442
		1	0.976	0.217	0.980	0.238	0.980	0.246	0.982	0.257
S2	1000	2	0.976	0.224	0.982	0.244	0.982	0.251	0.982	0.259
		3	0.976	0.216	0.982	0.237	0.982	0.246	0.982	0.255
		1	0.996	0.149	1.000	0.162	1.000	0.171	1.000	0.176
	2000	2	0.996	0.154	1.000	0.166	0.998	0.174	1.000	0.178
		3	0.996	0.149	1.000	0.162	1.000	0.170	1.000	0.176

Table B.3: Comparison of the sampling CIs with different choices of M and L, U, a for settings **S1** to **S5** with  $\tau = 0.4$ . For column indexed with "LUa", 1 stands for construction of [L, U] as in (19) with a = 0.6; 2 stands for construction of [L, U] as in (19) with a = 0.6; 3 stands for setting [L, U] = [-5, 5] and a = 0.6. The columns indexed with "Cov" and "Len" denote the empirical coverage and the average lengths, respectively. We shall increase the value of  $\lambda$  such that there are 10% M sampled intervals are non-empty. For example, for M = 1000, we increase  $\lambda$  until 100 sampled intervals are non-empty.

In the following Tables B.4 and B.5, we consider  $\tau = 0.2$  and  $\tau = 0.4$  and report the extra results for the dependence of the sampling on the choice of  $\lambda$ .

In the following Table B.6, we compare  $CI^{samp}$  defined in (25) and  $CI^{samp}(\mathcal{M}_0)$  defined in (26) for settings **S1** to **S5** with  $\tau = 0.2$  and  $\tau = 0.4$ . We observe that these two sampling CIs are nearly the same and the extra filtering step used for constructing  $CI^{samp}(\mathcal{M}_0)$  in (26) only decreases the average lengths slightly.

		prop	= 1%	prop	= 5%	prop =	= 10%	prop	= 20%	prop =	= 30%
Set	n	Cov	Len	Cov	Len	Cov	Len	Cov	Len	Cov	Len
	500	0.982	0.231	1.000	0.298	1.000	0.336	1.000	0.383	1.000	0.412
S1	1000	0.966	0.155	0.994	0.210	0.996	0.240	0.998	0.272	1.000	0.294
	2000	0.954	0.099	0.998	0.142	0.998	0.167	0.998	0.194	1.000	0.210
	500	0.952	0.257	0.984	0.321	0.996	0.370	0.998	0.426	1.000	0.460
S2	1000	0.904	0.172	0.978	0.228	0.988	0.260	0.992	0.294	0.992	0.311
	2000	0.870	0.109	0.974	0.162	0.988	0.188	0.988	0.213	0.984	0.226
	500	0.928	0.265	0.980	0.389	0.984	0.446	0.986	0.521	0.986	0.554
S3	1000	0.884	0.184	0.980	0.253	0.990	0.286	0.990	0.322	0.990	0.339
	2000	0.864	0.114	0.966	0.168	0.976	0.195	0.976	0.223	0.976	0.240
	500	0.946	0.471	0.954	0.484	0.950	0.484	0.944	0.493	0.942	0.510
S4	1000	0.988	0.375	0.986	0.375	0.978	0.380	0.988	0.398	0.994	0.416
	2000	0.954	0.217	0.952	0.222	0.970	0.226	0.976	0.245	0.974	0.259
	500	0.698	0.306	0.852	0.379	0.876	0.407	0.844	0.424	0.836	0.430
S5	1000	0.688	0.280	0.802	0.308	0.760	0.310	0.696	0.304	0.688	0.305
	2000	0.870	0.254	0.866	0.254	0.858	0.256	0.856	0.266	0.856	0.277

Table B.4: Choices of the tuning parameter  $\lambda$  of the sampling method for  $\tau = 0.2$ . The resampling size M is set as 1000. We shall increase the value of  $\lambda$  such that there are  $1000 \cdot \text{prop}$  sampled intervals are non-empty. For example, for prop = 10%, we increase  $\lambda$  until 100 sampled intervals are non-empty.

		prop	= 1%	prop	= 5%	prop =	= 10%	prop =	= 20%	prop =	= 30%
Set	n	Cov	Len	Cov	Len	Cov	Len	Cov	Len	Cov	Len
	500	0.978	0.214	1.000	0.290	1.000	0.330	1.000	0.389	1.000	0.423
S1	1000	0.980	0.168	0.998	0.198	1.000	0.222	1.000	0.254	1.000	0.277
	2000	0.992	0.133	1.000	0.143	1.000	0.159	1.000	0.179	1.000	0.194
	500	0.884	0.268	0.954	0.354	0.958	0.410	0.964	0.467	0.964	0.495
S2	1000	0.968	0.190	0.980	0.214	0.980	0.234	0.982	0.269	0.982	0.288
	2000	0.986	0.141	0.996	0.148	0.996	0.163	1.000	0.185	1.000	0.200
	500	0.864	0.345	0.916	0.478	0.906	0.518	0.902	0.560	0.904	0.583
S3	1000	0.878	0.229	0.938	0.287	0.936	0.316	0.936	0.347	0.936	0.364
	2000	0.986	0.148	0.996	0.158	0.994	0.172	0.994	0.197	0.994	0.212
	500	0.890	0.791	0.882	0.787	0.888	0.799	0.896	0.827	0.898	0.849
S4	1000	0.944	0.563	0.962	0.572	0.970	0.589	0.982	0.612	0.988	0.630
	2000	0.942	0.199	0.948	0.206	0.974	0.223	0.978	0.244	0.982	0.257
	500	0.620	0.697	0.660	0.711	0.614	0.701	0.590	0.702	0.584	0.705
S5	1000	0.940	0.784	0.948	0.786	0.962	0.795	0.962	0.808	0.966	0.819
	2000	0.942	0.283	0.958	0.291	0.968	0.303	0.980	0.321	0.984	0.333

Table B.5: Comparison of the sampling CIs with different  $\lambda$  for  $\tau = 0.4$ . The resampling size M is set as 1000. The columns indexed with "Cov" and "Len" denote the empirical coverage and the average lengths, respectively. We shall increase the value of  $\lambda$  such that there are  $1000 \cdot \text{prop}$  sampled intervals are non-empty. For example, for prop = 10%, we increase  $\lambda$  until 100 sampled intervals are non-empty.

			CI <sup>samp</sup>	$(\mathcal{M}_0)$ in (26)	CI <sup>samp</sup>	in (25)
set	$\tau$	n	Cov	Len	Cov	Len
		500	1.000	0.339	1.000	0.344
	0.2	1000	0.998	0.240	0.998	0.243
S1		2000	0.998	0.167	1.000	0.168
51		500	1.000	0.332	1.000	0.339
	0.4	1000	0.998	0.225	0.998	0.228
		2000	1.000	0.160	1.000	0.161
		500	0.998	0.374	0.998	0.377
	0.2	1000	0.996	0.263	0.996	0.266
S2		2000	0.984	0.188	0.988	0.190
52		500	0.960	0.413	0.960	0.417
	0.4	1000	0.980	0.234	0.980	0.238
		2000	1.000	0.163	1.000	0.164
		500	0.986	0.453	0.986	0.460
	0.2	1000	0.990	0.286	0.988	0.291
S3		2000	0.972	0.196	0.976	0.197
55		500	0.908	0.527	0.906	0.533
	0.4	1000	0.936	0.316	0.936	0.320
		2000	0.994	0.173	0.994	0.176
		500	0.940	0.487	0.946	0.497
	0.2	1000	0.990	0.381	0.990	0.386
S4		2000	0.968	0.227	0.962	0.233
54		500	0.892	0.799	0.888	0.807
	0.4	1000	0.968	0.587	0.976	0.593
		2000	0.974	0.224	0.966	0.226
		500	0.880	0.408	0.882	0.418
	0.2	1000	0.756	0.307	0.766	0.316
S5		2000	0.860	0.254	0.854	0.261
55		500	0.608	0.697	0.620	0.709
	0.4	1000	0.958	0.794	0.962	0.798
		2000	0.974	0.303	0.978	0.307

Table B.6: Comparison of  $CI^{samp}$  defined in (25) and  $CI^{samp}(\mathcal{M}_0)$  defined in (26) for settings **S1** to **S5** with  $\tau = 0.2$  and  $\tau = 0.4$ . The columns indexed with "Cov" and "Len" denote the empirical coverage and the average lengths, respectively.

# C. Proofs

# C.1. Proof Preparation

Throughout the proof, we focus on the low-dimensional setting with heteroscedastic errors. Define  $\Omega = \Sigma^{-1}$  and  $\widehat{\Omega} = \widehat{\Sigma}^{-1}$ . The OLS estimators  $\widehat{\gamma}$  and  $\widehat{\Gamma}$  defined in (5) satisfy the following expression,

$$\widehat{\gamma}_j - \gamma_j^* = \widehat{\Omega}_{j}^{\mathsf{T}} \frac{1}{n} W^{\mathsf{T}} \delta \quad \text{and} \quad \widehat{\Gamma}_j - \Gamma_j^* = \widehat{\Omega}_{j}^{\mathsf{T}} \frac{1}{n} W^{\mathsf{T}} \epsilon \quad \text{for} \quad 1 \le j \le p.$$
(42)

The following lemma states the asymptotic properties of the reduced-form estimators. This lemma was proved in the proof of Theorem 4.2 in Wooldridge (2010); see also Section 4.2.3 in Wooldridge (2010).

#### Uniform Inference with Invalid Instruments 9

LEMMA 1. Consider the model (4). Suppose that Conditions (C1) and (C2) hold, then, with  $n \to \infty$ , we have

$$\sqrt{n} \begin{pmatrix} \widehat{\Gamma} - \Gamma^* \\ \widehat{\gamma} - \gamma^* \end{pmatrix} \stackrel{d}{\to} N(\mathbf{0}, \operatorname{Cov}) \quad with \quad \operatorname{Cov} = \begin{pmatrix} \mathbf{V}^{\Gamma} & \mathbf{C} \\ \mathbf{C}^{\intercal} & \mathbf{V}^{\gamma} \end{pmatrix},$$

where  $\mathbf{V}^{\Gamma} = \left[ \Sigma^{-1} \left( \mathbf{E} \epsilon_i^2 W_i . W_i^{\mathsf{T}} \right) \Sigma^{-1} \right]_{1:p_z, 1:p_z}, \ \mathbf{V}^{\gamma} = \left[ \Sigma^{-1} \left( \mathbf{E} \delta_i^2 W_i . W_i^{\mathsf{T}} \right) \Sigma^{-1} \right]_{1:p_z, 1:p_z}, \ and \mathbf{C} = \left[ \Sigma^{-1} \left( \mathbf{E} \epsilon_i \delta_i W_i . W_i^{\mathsf{T}} \right) \Sigma^{-1} \right]_{1:p_z, 1:p_z}.$ 

Define the agumented covariance matrix

$$\operatorname{Cov}^{A} = \begin{pmatrix} \Sigma^{-1} \left( \mathbf{E} \epsilon_{i}^{2} W_{i}.W_{i}^{\mathsf{T}} \right) \Sigma^{-1} & \Sigma^{-1} \left( \mathbf{E} \epsilon_{i} \delta_{i} W_{i}.W_{i}^{\mathsf{T}} \right) \Sigma^{-1} \\ \Sigma^{-1} \left( \mathbf{E} \epsilon_{i} \delta_{i} W_{i}.W_{i}^{\mathsf{T}} \right) \Sigma^{-1} & \Sigma^{-1} \left( \mathbf{E} \delta_{i}^{2} W_{i}.W_{i}^{\mathsf{T}} \right) \Sigma^{-1} \end{pmatrix} \in \mathbb{R}^{2p \times 2p}.$$

For any  $u, v \in \mathbb{R}^p$ , we have

$$(u^{\mathsf{T}}, v^{\mathsf{T}}) \operatorname{Cov}^{A}(u^{\mathsf{T}}, v^{\mathsf{T}})^{\mathsf{T}} = \mathbf{E}(U_{i}, V_{i})(\epsilon_{i}, \delta_{i})^{\mathsf{T}}(\epsilon_{i}, \delta_{i})(U_{i}, V_{i})^{\mathsf{T}},$$

where  $U_i = W_i^{\mathsf{T}} \Sigma^{-1} u$  and  $V_i = W_i^{\mathsf{T}} \Sigma^{-1} v$ . Since  $\lambda_{\min} \left( \mathbf{E} \left[ (\epsilon_i, \delta_i)^{\mathsf{T}} (\epsilon_i, \delta_i) \mid W_i \right] \right) \ge c_1 > 0$ ,  $\mathbf{E} U_i^2 = u^{\mathsf{T}} \Sigma^{-1} u$ , and  $\mathbf{E} V_i^2 = v^{\mathsf{T}} \Sigma^{-1} v$ , we have

$$(u^{\mathsf{T}}, v^{\mathsf{T}}) \operatorname{Cov}^{A}(u^{\mathsf{T}}, v^{\mathsf{T}})^{\mathsf{T}} \ge c_{1} \left( u^{\mathsf{T}} \Sigma^{-1} u + v^{\mathsf{T}} \Sigma^{-1} v \right) \ge c_{1} \lambda_{\min}(\Sigma^{-1}) \left( \|u\|_{2}^{2} + \|v\|_{2}^{2} \right).$$

This further implies

$$\lambda_{\min}(\operatorname{Cov}) \ge \lambda_{\min}(\operatorname{Cov}^{A}) \ge c_1 \cdot \lambda_{\min}(\Sigma^{-1}) \ge c_1/C_0.$$
(43)

With a similar argument, we establish

$$\lambda_{\max}(\text{Cov}) \le \lambda_{\max}(\text{Cov}^A) \le C_1 \cdot \lambda_{\max}(\Sigma^{-1}) \le C_1/c_0.$$
(44)

Define the matrix

$$\mathbf{R}(\beta) = \mathbf{V}^{\Gamma} + \beta^{2} \mathbf{V}^{\gamma} - 2\beta \mathbf{C} \quad \text{and} \quad \widehat{\mathbf{R}}(\beta) = \widehat{\mathbf{V}}^{\Gamma} + \beta^{2} \widehat{\mathbf{V}}^{\gamma} - 2\beta \widehat{\mathbf{C}}.$$
 (45)

We apply (43) and establish

$$\lambda_{\min}\left(\mathbf{R}(\beta)\right) \ge \lambda_{\min}(\operatorname{Cov})(1+\beta^2) \ge c_1 \lambda_{\min}(\Sigma^{-1}).$$
(46)

Define  $\mathcal{U}(a) = \{\beta \in \mathbb{R} : |\beta - \beta^*| \le n^{-a}\}$  for some a > 0.5 and the events

$$\mathcal{E}_{0}(\alpha) = \left\{ \max_{\beta \in \mathcal{U}(a)} \max_{j \in \widehat{\mathcal{S}}} \frac{|\widehat{\Gamma}_{j} - \Gamma_{j}^{*} - \beta(\widehat{\gamma}_{j} - \gamma_{j}^{*})|}{\sqrt{(\widehat{\mathbf{V}}_{jj}^{\Gamma} + \beta^{2} \widehat{\mathbf{V}}_{jj}^{\gamma} - 2\beta \widehat{\mathbf{C}}_{jj})/n}} \leq \Phi^{-1} \left(1 - \frac{\alpha}{2|\widehat{\mathcal{S}}|}\right) \right\},$$
  
$$\widetilde{\mathcal{E}}_{0}(\alpha) = \left\{ \max_{\beta \in \mathcal{U}(a)} \max_{j \in \widehat{\mathcal{S}}} \frac{|\widehat{\Gamma}_{j} - \beta \widehat{\gamma}_{j} - \pi_{j}^{*}|}{\sqrt{(\widehat{\mathbf{V}}_{jj}^{\Gamma} + \beta^{2} \widehat{\mathbf{V}}_{jj}^{\gamma} - 2\beta \widehat{\mathbf{C}}_{jj})/n}} \leq \Phi^{-1} \left(1 - \frac{\alpha}{2|\widehat{\mathcal{S}}|}\right) \right\}.$$
 (47)

We present the following lemma to control the probability of the above events, whose proof is postponed to Section D.2.

LEMMA 2. Suppose that the conditions (C1) and (C2) hold, then the events  $\mathcal{E}_0(\alpha)$ and  $\widetilde{\mathcal{E}}_0(\alpha)$  defined in (47) satisfy

$$\liminf_{n \to \infty} \mathbb{P}(\mathcal{E}_0(\alpha)) \ge 1 - \alpha \quad and \quad \liminf_{n \to \infty} \mathbb{P}(\widetilde{\mathcal{E}}_0(\alpha)) \ge 1 - \alpha.$$

Define the following subset of relevant IVs,

$$\mathcal{S}^{0} = \left\{ 1 \le j \le p_{\mathbf{z}} : |\gamma_{j}^{*}| \ge (\sqrt{\log n} - C(\log n)^{1/4}) \cdot \sqrt{\widehat{\mathbf{V}}_{jj}^{\gamma}/n} \right\}.$$
(48)

Define the following events

$$\begin{aligned}
\mathcal{G}_{1} &= \left\{ \max\left\{ \left\| \frac{1}{n} W^{\mathsf{T}} \epsilon \right\|_{\infty}, \left\| \frac{1}{n} W^{\mathsf{T}} \delta \right\|_{\infty} \right\} \leq C \frac{(\log n)^{1/4}}{\sqrt{n}} \right\} \\
\mathcal{G}_{2} &= \left\{ \max \max\left\{ |\widehat{\gamma}_{j} - \gamma_{j}^{*}| / \sqrt{\mathbf{V}_{jj}^{\gamma}/n}, |\widehat{\Gamma}_{j} - \Gamma_{j}^{*}| / \sqrt{\mathbf{V}_{jj}^{\Gamma}/n} \right\} \leq C (\log n)^{1/4} \right\} \\
\mathcal{G}_{3} &= \left\{ \|\widehat{\Omega} - \Sigma^{-1}\|_{2} \leq C \sqrt{\log n/n} \right\} \\
\mathcal{G}_{4} &= \left\{ \max\left\{ \|\widehat{\mathbf{V}}^{\Gamma} - \mathbf{V}^{\Gamma}\|_{2}, \|\widehat{\mathbf{V}}^{\gamma} - \mathbf{V}^{\gamma}\|_{2}, \|\widehat{\mathbf{C}} - \mathbf{C}\|_{2} \right\} \leq C (\log n)^{3/2} / \sqrt{n} \right\} \\
\mathcal{G}_{5} &= \left\{ \mathcal{S}_{\text{str}} \subset \widehat{S} \subset S^{0} \subset S \right\} \\
\mathcal{G}_{6} &= \left\{ \max_{j,k\in\widehat{S}} \left| \frac{\widehat{\gamma}_{k}/\widehat{\gamma}_{j}}{\gamma_{k}^{*}/\gamma_{j}^{*}} - 1 \right| \leq C \frac{1}{(\log n)^{1/4}} \right\} \\
\mathcal{G}_{7} &= \left\{ \max_{j\in\widehat{S}} \left| \frac{\widehat{\Gamma}_{j}}{\widehat{\gamma}_{j}} - \frac{\Gamma_{j}^{*}}{\gamma_{j}^{*}} \right| \leq C \left( 1 + \left| \frac{\Gamma_{j}^{*}}{\gamma_{j}^{*}} \right| \right) \frac{1}{(\log n)^{1/4}} \right\}.
\end{aligned}$$

Define  $\mathcal{G} = \bigcap_{j=1}^{7} \mathcal{G}_j$ . The following lemmas control the probability of  $\mathcal{G}$ , whose proof is presented in Section D.1.

LEMMA 3. Suppose that the conditions (C1) and (C2) hold, then for a sufficiently large n,

$$\mathbb{P}(\mathcal{G}) \ge 1 - \exp(-c\sqrt{\log n}),$$

for some positive constant c > 0.

Note that

$$\max_{\beta \in \mathcal{U}(a)} \left\| \mathbf{R}(\beta^*) - \mathbf{R}(\beta) \right\|_2 \le C n^{-a}.$$
 (50)

On the event  $\mathcal{G}_4$ , we have

$$\max_{1 \le j \le p_z} \left| \widehat{\mathbf{R}}_{jj}(\beta) - \mathbf{R}_{jj}(\beta) \right| \le C \frac{(1+\beta^2)(\log n)^{3/2}}{\sqrt{n}},\tag{51}$$

for some positive constant C > 0. Together with (46), we have

$$\min_{1 \le j \le p_z} \mathbf{R}_{jj}(\beta) \ge \lambda_{\min}(\mathrm{Cov})/2(1+\beta^2).$$
(52)

On the event  $\mathcal{G}$ ,

$$\max_{j\in\widehat{\mathcal{S}}}\widehat{\mathbf{R}}_{jj}(\beta) = \max_{j\in\widehat{\mathcal{S}}} \left[ \widehat{\mathbf{V}}_{jj}^{\Gamma} + \beta^2 \widehat{\mathbf{V}}_{jj}^{\gamma} - 2\beta \widehat{\mathbf{C}}_{jj} \right] \le C(1+\beta^2).$$

and hence

$$\max_{j\in\widehat{\mathcal{S}}}\widehat{\rho}_j(\beta) \lesssim \sqrt{\frac{1+\beta^2}{n}}.$$
(53)

# C.2. Proof of Theorem 1

C.2.1. The coverage property of CI<sup>sear</sup> defined in (17) By the decomposition (13), if  $\beta$  is taken as  $\beta^*$ , then

$$(\widehat{\Gamma}_j - \beta^* \widehat{\gamma}_j) - \pi_j^* = \widehat{\Gamma}_j - \Gamma_j^* - \beta^* (\widehat{\gamma}_j - \gamma_j^*).$$

Hence, on the event  $\mathcal{E}_0(\alpha)$  defined in (47), for all  $j \in \mathcal{V} \cap \widehat{\mathcal{S}}$ ,

$$\left|\widehat{\Gamma}_j - \beta^* \widehat{\gamma}_j\right| \le \widehat{\rho}_j(\beta^*)$$

where  $\hat{\rho}_j(\beta^*)$  is defined in (15). This leads to

$$\left|\left\{j\in\widehat{\mathcal{S}}: \left|\widehat{\Gamma}_{j}-\beta^{*}\widehat{\gamma}_{j}\right|\leq\widehat{\rho}_{j}(\beta^{*})\right\}\right|\geq\left|\mathcal{V}\cap\widehat{\mathcal{S}}\right|.$$
(54)

On the event  $\mathcal{G}_5$  defined in (49), we have

$$|\mathcal{V} \cap \widehat{\mathcal{S}}| \ge |\mathcal{V} \cap \mathcal{S}_{\text{str}}| > \frac{|\mathcal{S}|}{2} \ge \frac{|\widehat{\mathcal{S}}|}{2}, \tag{55}$$

where the second inequality follows from the finite-sample majority rule and the last inequality follows from the definition of  $\mathcal{G}_5$  in (49).

By combining (54) and (55), we show that, on the event  $\mathcal{E}_0(\alpha) \cap \mathcal{G}_5$ ,

$$\|\widehat{\pi}_{\widehat{\mathcal{S}}}(\beta^*)\|_0 \le |\widehat{\mathcal{S}}| - |\mathcal{V} \cap \widehat{\mathcal{S}}| < \frac{|\widehat{\mathcal{S}}|}{2}.$$
(56)

Hence, on the event  $\mathcal{E}_0(\alpha) \cap \mathcal{G}_5$ ,  $\beta^* \in CI^{sear}$ , that is,

$$\mathbf{P}\left(\beta^* \in \mathrm{CI}^{\mathrm{sear}}\right) \geq \mathbf{P}\left(\mathcal{E}_0(\alpha) \cap \mathcal{G}_5\right).$$

We establish the coverage property by applying Lemmas 2 and 3.

C.2.2. The coverage property of  $\widehat{\mathrm{Cl}}^{\mathrm{sear}}$  defined in (20) If  $j \in \mathcal{V} \cap \widehat{\mathcal{S}}$ , we have

$$\mathbb{P}\left(\widehat{\Gamma}_{j}/\widehat{\gamma}_{j} - \sqrt{\log n \cdot \widehat{\operatorname{Var}}\left(\widehat{\Gamma}_{j}/\widehat{\gamma}_{j}\right)} \le \beta^{*} \le \widehat{\Gamma}_{j}/\widehat{\gamma}_{j} + \sqrt{\log n \cdot \widehat{\operatorname{Var}}\left(\widehat{\Gamma}_{j}/\widehat{\gamma}_{j}\right)}\right) \to 1,$$

where  $\widehat{\operatorname{Var}}\left(\widehat{\Gamma}_{j}/\widehat{\gamma}_{j}\right) = \frac{1}{n}\left(\widehat{\mathbf{V}}_{jj}^{\Gamma}/\widehat{\gamma}_{j}^{2} + \widehat{\mathbf{V}}_{jj}^{\gamma}\widehat{\Gamma}_{j}^{2}/\widehat{\gamma}_{j}^{4} - 2\widehat{\mathbf{C}}_{jj}\widehat{\Gamma}_{j}/\widehat{\gamma}_{j}^{3}\right)$ . Then this implies  $\mathbb{P}(\beta^{*} \in [L, U]) \to 1.$ 

We consider two cases

- (a)  $\beta^* \in \mathcal{B};$
- (b)  $\beta^* \notin \mathcal{B}$ . By the construction of  $\mathcal{B}$ , there exists  $\beta^L, \beta^U \in \mathcal{B}$  such that  $\beta^L \leq \beta^* \leq \beta^U$ and  $\beta^U - \beta^L \leq n^{-a}$  for a > 0.5.

For the case (a), we can apply the same proof as that in Section C.2.1. In the following, we shall modify the proof in Section C.2.1 and establish the coverage property of  $\widehat{CI}^{sear}$  for the case (b). It follows from (13) that

$$(\widehat{\Gamma}_j - \beta^L \widehat{\gamma}_j) - \pi_j^* = \widehat{\Gamma}_j - \Gamma_j^* - \beta^L (\widehat{\gamma}_j - \gamma_j^*) + (\beta^* - \beta^L) \gamma_j^*.$$

On the event  $\widetilde{\mathcal{E}}_0(\alpha)$  defined in (47), we have

$$\left|\widehat{\Gamma}_{j} - \beta^{L}\widehat{\gamma}_{j}\right| \leq \widehat{\rho}_{j}(\beta^{L}) \text{ for all } j \in \mathcal{V} \cap \widehat{\mathcal{S}},$$

which implies

$$\left|\left\{j\in\widehat{\mathcal{S}}:\left|\widehat{\Gamma}_{j}-\beta^{L}\widehat{\gamma}_{j}\right|\leq\widehat{\rho}_{j}(\beta^{L})\right\}\right|\geq\left|\mathcal{V}\cap\widehat{\mathcal{S}}\right|.$$
(57)

By the same argument as in (55) and (56), we establish that, on the event  $\widetilde{\mathcal{E}}_0(\alpha) \cap \mathcal{G}$ ,

$$\|\widehat{\pi}_{\widehat{\mathcal{S}}}(\beta^L)\|_0 \le |\widehat{\mathcal{S}}| - |\mathcal{V} \cap \widehat{\mathcal{S}}| < \frac{|\widehat{\mathcal{S}}|}{2}.$$

That is,  $\beta^L \in (\beta_{\min}, \beta_{\max})$ . With a similar argument, on the event  $\widetilde{\mathcal{E}}_0(\alpha) \cap \mathcal{G}$ , we have  $\beta^U \in (\beta_{\min}, \beta_{\max})$ . Then we establish

$$\mathbf{P}\left(\beta^* \in \left(\beta^L, \beta^U\right) \subset \left(\beta_{\min}, \beta_{\max}\right)\right) \ge \mathbf{P}\left(\widetilde{\mathcal{E}}_0(\alpha) \cap \mathcal{G}\right).$$

We establish the coverage property by applying Lemmas 2 and 3.

C.2.3. Length of CI<sup>sear</sup> and  $\widehat{\text{CI}}^{\text{sear}}$ For the *j*-th IV with  $\pi_i^* = 0$ , we simplify the decomposition in (13) as

$$\widehat{\Gamma}_j - \beta \widehat{\gamma}_j = \widehat{\Gamma}_j - \Gamma_j^* - \beta (\widehat{\gamma}_j - \gamma_j^*) + (\beta^* - \beta) \gamma_j^*.$$

In the remaining of the proof, we assume that the event  $\mathcal{E}_0(\alpha) \cap \mathcal{G}$  happens. For  $\beta$  satisfying  $|\gamma_j^*| \cdot |\beta - \beta^*| \ge 2\widehat{\rho}_j(\beta)$ , we have  $\widehat{\pi}_j(\beta) \ne 0$ . Consequently, if  $\beta$  satisfies

$$|\beta - \beta^*| \ge \max_{j \in \widehat{\mathcal{S}} \cap \mathcal{V}} \frac{2\widehat{\rho}_j(\beta)}{|\gamma_j^*|},\tag{58}$$

then

$$\|\widehat{\pi}_{\widehat{\mathcal{S}}}(\beta)\|_{0} \geq |\widehat{\mathcal{S}} \cap \mathcal{V}| > \frac{|\widehat{\mathcal{S}}|}{2}$$

where the second inequality follows from (55). That is, for  $\beta$  satisfying (58),  $\beta \notin CI^{\text{sear}}$ and  $\beta \notin \widehat{CI}^{\text{sear}}$ . If  $\beta \in CI^{\text{sear}}$  or  $\beta \in \widehat{CI}^{\text{sear}}$ , then we apply (58) and obtain

$$|\beta - \beta^*| \le \max_{j \in \widehat{\mathcal{S}} \cap \mathcal{V}} \frac{2\widehat{\rho}_j(\beta)}{|\gamma_j^*|} \le C \frac{\sqrt{1 + \beta^2}}{\sqrt{n} \min_{j \in \widehat{\mathcal{S}} \cap \mathcal{V}} |\gamma_j^*|},\tag{59}$$

where the last inequality follows from (53). By the definition of  $S^0$  and the event  $\mathcal{G}_5$ , we further simplify the above inequality as

$$|\beta-\beta^*| \leq C \frac{\sqrt{1+\beta^2}}{\sqrt{\log n}}.$$

If  $|\beta| \ge 2|\beta^*|$ , then the above inequality implies  $|\beta| \le 2C/\sqrt{\log n - 4C^2}$ . This implies that, if  $\beta \in CI^{\text{sear}}$  or  $\beta \in \widehat{CI}^{\text{sear}}$ , then there exists some positive constant C > 0 such that

$$|\beta| \le \max\{2|\beta^*|, \frac{2C}{\log n}\} \le C.$$
(60)

We apply (59) again and establish that, if  $\beta \in CI^{sear}$  or  $\beta \in \widehat{CI}^{sear}$ , then

$$|\beta - \beta^*| \le \max_{|\beta| \le C} \max_{j \in \widehat{S} \cap \mathcal{V}} \frac{4\widehat{\rho}_j(\beta)}{|\gamma_j^*|}$$

That is,

$$\max\left\{\mathbf{L}(\mathrm{CI}^{\mathrm{sear}}), \mathbf{L}(\widehat{\mathrm{CI}}^{\mathrm{sear}})\right\} \leq \max_{|\beta| \leq C} \max_{j \in \widehat{\mathcal{S}} \cap \mathcal{V}} \frac{4\widehat{\rho}_{j}(\beta)}{|\gamma_{j}^{*}|}$$

where C > 0 is some positive constant. We apply (53) and establish

$$\max_{|\beta| \le C} \max_{j \in \widehat{\mathcal{S}} \cap \mathcal{V}} \widehat{\rho}_j(\beta) \lesssim 1/\sqrt{n}.$$

Then we establish the upper bound for the length of  $CI^{sear}$  and  $\widehat{CI}^{sear}$ .

# C.3. Proof of Proposition 1

We shall establish the following result, which will imply Proposition 1.

$$\liminf_{n \to \infty} \mathbb{P}\left(\min_{m \in \mathcal{M}_0} \left[\max_{\beta \in \mathcal{U}(a)} \max_{j \in \widehat{\mathcal{S}}} \frac{|\widehat{\Gamma}_j^{[m]} - \Gamma_j^* - \beta(\widehat{\gamma}_j^{[m]} - \gamma_j^*)|}{\sqrt{(\widehat{\mathbf{V}}_{jj}^{\Gamma} + \beta^2 \widehat{\mathbf{V}}_{jj}^{\gamma} - 2\beta \widehat{\mathbf{C}}_{jj})/n}}\right] \le C \operatorname{err}_n(M, \alpha_0)\right) \ge 1 - \alpha_0,$$
(61)

where  $\mathcal{M}_0$  is defined as

$$\mathcal{M}_{0} = \left\{ 1 \le m \le M : \max_{j \in \widehat{\mathcal{S}}} \max\left\{ \left| \widehat{\gamma}_{j}^{[m]} - \widehat{\gamma}_{j} \right| / \sqrt{\widehat{\mathbf{V}}_{jj}^{\gamma} / n}, \left| \widehat{\Gamma}_{j}^{[m]} - \widehat{\Gamma}_{j} \right| / \sqrt{\widehat{\mathbf{V}}_{jj}^{\Gamma} / n} \right\} \le 1.1 \Phi^{-1} \left( 1 - \frac{\alpha_{0}}{4|\widehat{\mathcal{S}}|} \right) \right\}.$$

$$(62)$$

We take  $\operatorname{err}_n(M, \alpha_0) = \frac{1}{2} \left[ \frac{2 \log n}{c^*(\alpha_0) M} \right]^{\frac{1}{2|S|}}$ , and assume  $\operatorname{err}_n(M, \alpha_0)$  to be smaller than a sufficiently small positive constant c, ensuring that the following (75) holds and

$$\operatorname{err}_{n}(M,\alpha_{0}) < 0.1 \min_{j \in \widehat{\mathcal{S}}} \min\{\widehat{\mathbf{V}}_{jj}^{\Gamma}, \widehat{\mathbf{V}}_{jj}^{\gamma}\} \Phi^{-1}\left(1 - \frac{\alpha_{0}}{4|\widehat{\mathcal{S}}|}\right).$$
(63)

Note that a sufficiently large resampling size M will guarantee  $\operatorname{err}_n(M, \alpha_0)$  satisfying both (63) and (75).

Denote the observed data by  $\mathcal{O}$ , that is,  $\mathcal{O} = \{Y_i, D_i, Z_i, X_i\}_{1 \le i \le n}$ . Define

$$\widehat{U} = \sqrt{n} \left[ \begin{pmatrix} \widehat{\Gamma}_{\widehat{S}} \\ \widehat{\gamma}_{\widehat{S}} \end{pmatrix} - \begin{pmatrix} \Gamma_{\widehat{S}}^* \\ \gamma_{\widehat{S}}^* \end{pmatrix} \right] \quad \text{and} \quad U^{[m]} = \sqrt{n} \left[ \begin{pmatrix} \widehat{\Gamma}_{\widehat{S}} \\ \widehat{\gamma}_{\widehat{S}} \end{pmatrix} - \begin{pmatrix} \widehat{\Gamma}_{\widehat{S}}^{[m]} \\ \widehat{\gamma}_{\widehat{S}}^{[m]} \end{pmatrix} \right] \quad \text{for} \quad 1 \le m \le M.$$

By slightly abusing the notation, we use the following notations throughout the rest of the proof of Proposition 1,

$$\operatorname{Cov} = \begin{pmatrix} \mathbf{V}_{\widehat{\mathcal{S}},\widehat{\mathcal{S}}}^{\Gamma} & \mathbf{C}_{\widehat{\mathcal{S}},\widehat{\mathcal{S}}} \\ \mathbf{C}_{\widehat{\mathcal{S}},\widehat{\mathcal{S}}}^{\mathsf{T}} & \mathbf{V}_{\widehat{\mathcal{S}},\widehat{\mathcal{S}}}^{\gamma} \end{pmatrix} \quad \text{and} \quad \widehat{\operatorname{Cov}} = \begin{pmatrix} \widehat{\mathbf{V}}_{\widehat{\mathcal{S}},\widehat{\mathcal{S}}}^{\Gamma} & \widehat{\mathbf{C}}_{\widehat{\mathcal{S}},\widehat{\mathcal{S}}} \\ \widehat{\mathbf{C}}_{\widehat{\mathcal{S}},\widehat{\mathcal{S}}}^{\mathsf{T}} & \mathbf{V}_{\widehat{\mathcal{S}},\widehat{\mathcal{S}}}^{\gamma} \end{pmatrix}.$$

Recall that  $\widehat{U}$  and  $\widehat{S}$  are functions of the observed data  $\mathcal{O}$ , and

$$U^{[m]} | \mathcal{O} \stackrel{i.i.d.}{\sim} N\left(\mathbf{0}, \widehat{\operatorname{Cov}}\right) \quad \text{for} \quad 1 \le m \le M.$$

Let  $f(\cdot \mid \mathcal{O})$  denote the conditional density function of  $U^{[m]}$  given the data  $\mathcal{O}$ , that is,

$$f(U^m = U \mid \mathcal{O}) = \frac{1}{\sqrt{(2\pi)^{2|\widehat{S}|} \det(\widehat{\operatorname{Cov}})}} \exp\left(-\frac{1}{2}U^{\mathsf{T}}\widehat{\operatorname{Cov}}^{-1}U\right).$$

We define the following event for the data  $\mathcal{O}$ ,

$$\mathcal{E}_1 = \left\{ \|\widehat{\text{Cov}} - \text{Cov}\|_2 < c_2 \right\}$$
(64)

where  $\|\widehat{\text{Cov}} - \text{Cov}\|_2$  denotes the spectral norm of the matrix  $\widehat{\text{Cov}} - \text{Cov}$  and  $0 < c_2 < \lambda_{\min}(\text{Cov})/2$  is a small positive constant.

We define the following function to facilitate the proof,

$$g(U) = \frac{1}{\sqrt{(2\pi)^{2|\widehat{\mathcal{S}}|}\det(\operatorname{Cov} + c_2\mathbf{I})}} \exp\left(-\frac{1}{2}U^{\mathsf{T}}(\operatorname{Cov} - c_2\mathbf{I})^{-1}U\right).$$
(65)

On the event  $\mathcal{O} \in \mathcal{E}_1$ , we have  $\operatorname{Cov} + c_2 \mathbf{I} \succ \widehat{\operatorname{Cov}} \succ \operatorname{Cov} - c_2 \mathbf{I} \succ \frac{1}{2} \lambda_{\min}(\operatorname{Cov}) \cdot \mathbf{I}$ , where two matrices A and B satisfy  $A \succ B$  if A - B is a positive definite matrix. Hence

$$f(U^{[m]} = U \mid \mathcal{O}) \cdot \mathbf{1}_{\mathcal{O} \in \mathcal{E}_1} \ge g(U) \cdot \mathbf{1}_{\mathcal{O} \in \mathcal{E}_1}.$$
(66)

We define the following event for the data  $\mathcal{O}$ ,

$$\mathcal{E}_{2} = \left\{ \max_{j \in \widehat{\mathcal{S}}} \max\left\{ \left| \widehat{\gamma}_{j} - \gamma_{j}^{*} \right| / \sqrt{\widehat{\mathbf{V}}_{jj}^{\gamma}/n}, \left| \widehat{\Gamma}_{j} - \Gamma_{j}^{*} \right| / \sqrt{\widehat{\mathbf{V}}_{jj}^{\Gamma}/n} \right\} \le \Phi^{-1} \left( 1 - \frac{\alpha_{0}}{4|\widehat{\mathcal{S}}|} \right) \right\}.$$

By the definition of  $\mathcal{G}$  and Lemma 1, we apply the union bound and establish

$$\liminf_{n \to \infty} \mathbb{P}(\mathcal{E}_1 \cap \mathcal{E}_2) \ge 1 - \alpha_0.$$
(67)

#### Uniform Inference with Invalid Instruments 15

By the definition of the event  $\mathcal{E}_1 \cap \mathcal{E}_2$ , we now establish a lower bound for  $g(\widehat{U})$ . On the event  $\mathcal{E}_1 \cap \mathcal{E}_2$ , we have

$$\begin{aligned} \widehat{U}^{\intercal}(\operatorname{Cov} - c_{2}\mathbf{I})^{-1}\widehat{U} &\leq \frac{\sum_{j\in\widehat{S}}\widehat{\mathbf{V}}_{jj}^{\gamma} + \sum_{j\in\widehat{S}}\widehat{\mathbf{V}}_{jj}^{\Gamma}}{\lambda_{\min}(\operatorname{Cov})/2} \cdot \left[\Phi^{-1}\left(1 - \frac{\alpha_{0}}{4|\widehat{S}|}\right)\right]^{2} \\ &\leq \frac{|\widehat{S}| \cdot 3\lambda_{\max}(\operatorname{Cov})}{\lambda_{\min}(\operatorname{Cov})} \cdot \left[\Phi^{-1}\left(1 - \frac{\alpha_{0}}{4|\widehat{S}|}\right)\right]^{2}. \end{aligned}$$

Hence, we apply the definition of the g function in (65) and establish

$$g(\widehat{U}) \cdot \mathbf{1}_{\mathcal{E}_1 \cap \mathcal{E}_2} \ge c^*(\alpha_0) \quad \text{with } c^*(\alpha_0) \text{ defined in (36).}$$
(68)

If  $m \notin \mathcal{M}_0$ , there exists  $j \in \widehat{\mathcal{S}}$  such that

$$\frac{\left|\widehat{\gamma}_{j}^{[m]}-\widehat{\gamma}_{j}\right|}{\sqrt{\widehat{\mathbf{V}}_{jj}^{\gamma}/n}} \ge 1.1\Phi^{-1}\left(1-\frac{\alpha_{0}}{4|\widehat{\mathcal{S}}|}\right) \quad \text{or} \quad \frac{\left|\widehat{\Gamma}_{j}^{[m]}-\widehat{\Gamma}_{j}\right|}{\sqrt{\widehat{\mathbf{V}}_{jj}^{\Gamma}/n}} \ge 1.1\Phi^{-1}\left(1-\frac{\alpha_{0}}{4|\widehat{\mathcal{S}}|}\right).$$

On the event  $\mathcal{E}_2$ , we further establish that, there exists  $j \in \widehat{\mathcal{S}}$  such that

$$\frac{\left|\widehat{\gamma}_{j}^{[m]}-\gamma_{j}^{*}\right|}{\sqrt{\widehat{\mathbf{V}}_{jj}^{\gamma}/n}} \ge 0.1\Phi^{-1}\left(1-\frac{\alpha_{0}}{4|\widehat{\mathcal{S}}|}\right) \quad \text{or} \quad \frac{\left|\widehat{\Gamma}_{j}^{[m]}-\Gamma_{j}^{*}\right|}{\sqrt{\widehat{\mathbf{V}}_{jj}^{\Gamma}/n}} \ge 0.1\Phi^{-1}\left(1-\frac{\alpha_{0}}{4|\widehat{\mathcal{S}}|}\right).$$

This further implies that, on the event  $\mathcal{E}_1 \cap \mathcal{E}_2$ ,

$$\min_{m \notin \mathcal{M}_0} \| U^{[m]} - \widehat{U} \|_{\infty} \ge 0.1 \min_{j \in \widehat{\mathcal{S}}} \min\{\widehat{\mathbf{V}}_{jj}^{\Gamma}, \widehat{\mathbf{V}}_{jj}^{\gamma}\} \Phi^{-1} \left(1 - \frac{\alpha_0}{4|\widehat{\mathcal{S}}|}\right) > \operatorname{err}_n(M, \alpha_0),$$

where the last inequality follows from (63). That is, on the event  $\mathcal{E}_1 \cap \mathcal{E}_2$ ,

$$\left\{\min_{m \notin \mathcal{M}_0} \|U^{[m]} - \widehat{U}\|_{\infty}\right\} = \left\{\min_{1 \le m \le M} \|U^{[m]} - \widehat{U}\|_{\infty}\right\}.$$
(69)

We use  $\mathbb{P}(\cdot \mid \mathcal{O})$  to denote the conditional probability with respect to the observed data  $\mathcal{O}$ . Note that

$$\mathbb{P}\left(\min_{1\leq m\leq M} \|U^{[m]} - \widehat{U}\|_{\infty} \leq \operatorname{err}_{n}(M, \alpha_{0}) \mid \mathcal{O}\right)$$
  
=  $1 - \mathbb{P}\left(\min_{1\leq m\leq M} \|U^{[m]} - \widehat{U}\|_{\infty} \geq \operatorname{err}_{n}(M, \alpha_{0}) \mid \mathcal{O}\right)$   
=  $1 - \prod_{m=1}^{M} \left[1 - \mathbb{P}\left(\|U^{[m]} - \widehat{U}\|_{\infty} \leq \operatorname{err}_{n}(M, \alpha_{0}) \mid \mathcal{O}\right)\right]$   
 $\geq 1 - \exp\left[-\sum_{m=1}^{M} \mathbb{P}\left(\|U^{[m]} - \widehat{U}\|_{\infty} \leq \operatorname{err}_{n}(M, \alpha_{0}) \mid \mathcal{O}\right)\right],$ 

where the second equality follows from the conditional independence of  $\{U^{[m]}\}_{1 \le m \le M}$  given the data  $\mathcal{O}$  and the last inequality follows from  $1 - x \le e^{-x}$ . By applying the above inequality and (69), we establish

$$\mathbb{P}\left(\min_{m\in\mathcal{M}_{0}}\|U^{[m]}-\widehat{U}\|_{\infty} \leq \operatorname{err}_{n}(M,\alpha_{0})\mid\mathcal{O}\right)\cdot\mathbf{1}_{\mathcal{O}\in\mathcal{E}_{1}\cap\mathcal{E}_{2}} 
= \mathbb{P}\left(\min_{1\leq m\leq M}\|U^{[m]}-\widehat{U}\|_{\infty}\leq \operatorname{err}_{n}(M,\alpha_{0})\mid\mathcal{O}\right)\cdot\mathbf{1}_{\mathcal{O}\in\mathcal{E}_{1}\cap\mathcal{E}_{2}} 
\geq \left(1-\exp\left[-\sum_{m=1}^{M}\mathbb{P}\left(\|U^{[m]}-\widehat{U}\|_{\infty}\leq \operatorname{err}_{n}(M,\alpha_{0})\mid\mathcal{O}\right)\right]\right)\cdot\mathbf{1}_{\mathcal{O}\in\mathcal{E}_{1}\cap\mathcal{E}_{2}} 
= 1-\exp\left[-\sum_{m=1}^{M}\mathbb{P}\left(\|U^{[m]}-\widehat{U}\|_{\infty}\leq \operatorname{err}_{n}(M,\alpha_{0})\mid\mathcal{O}\right)\cdot\mathbf{1}_{\mathcal{O}\in\mathcal{E}_{1}\cap\mathcal{E}_{2}}\right].$$
(70)

For the remaining of the proof, we establish a lower bound for

$$\mathbb{P}\left(\|U^{[m]} - \widehat{U}\|_{\infty} \le \operatorname{err}_{n}(M, \alpha_{0}) \mid \mathcal{O}\right) \cdot \mathbf{1}_{\mathcal{O} \in \mathcal{E}_{1} \cap \mathcal{E}_{2}},\tag{71}$$

and then apply (70) to establish a lower bound for

$$\mathbb{P}\left(\min_{m\in\mathcal{M}_0}\|U^{[m]}-\widehat{U}\|_{\infty}\leq\operatorname{err}_n(M,\alpha_0)\mid\mathcal{O}\right).$$

We apply (66) and further lower bound the targeted probability in (71) as

$$\mathbb{P}\left(\|U^{[m]} - \widehat{U}\|_{\infty} \leq \operatorname{err}_{n}(M, \alpha_{0}) \mid \mathcal{O}\right) \cdot \mathbf{1}_{\mathcal{O}\in\mathcal{E}_{1}\cap\mathcal{E}_{2}} \\
= \int f(U^{[m]} = U \mid \mathcal{O}) \cdot \mathbf{1}_{\left\{\|U - \widehat{U}\|_{\infty} \leq \operatorname{err}_{n}(M, \alpha_{0})\right\}} dU \cdot \mathbf{1}_{\mathcal{O}\in\mathcal{E}_{1}\cap\mathcal{E}_{2}} \\
\geq \int g(U) \cdot \mathbf{1}_{\left\{\|U - \widehat{U}\|_{\infty} \leq \operatorname{err}_{n}(M, \alpha_{0})\right\}} dU \cdot \mathbf{1}_{\mathcal{O}\in\mathcal{E}_{1}\cap\mathcal{E}_{2}} \\
= \int g(\widehat{U}) \cdot \mathbf{1}_{\left\{\|U - \widehat{U}\|_{\infty} \leq \operatorname{err}_{n}(M, \alpha_{0})\right\}} dU \cdot \mathbf{1}_{\mathcal{O}\in\mathcal{E}_{1}\cap\mathcal{E}_{2}} \\
+ \int [g(U) - g(\widehat{U})] \cdot \mathbf{1}_{\left\{\|U - \widehat{U}\|_{\infty} \leq \operatorname{err}_{n}(M, \alpha_{0})\right\}} dU \cdot \mathbf{1}_{\mathcal{O}\in\mathcal{E}_{1}\cap\mathcal{E}_{2}}.$$
(72)

By (68), we establish

$$\int g(\widehat{U}) \cdot \mathbf{1}_{\left\{ \|U - \widehat{U}\|_{\infty} \leq \operatorname{err}_{n}(M, \alpha_{0}) \right\}} dU \cdot \mathbf{1}_{\mathcal{O} \in \mathcal{E}_{1} \cap \mathcal{E}_{2}} 
\geq c^{*}(\alpha_{0}) \cdot \int \mathbf{1}_{\left\{ \|U - \widehat{U}\|_{\infty} \leq \operatorname{err}_{n}(M, \alpha_{0}) \right\}} dU \cdot \mathbf{1}_{\mathcal{O} \in \mathcal{E}_{1} \cap \mathcal{E}_{2}} 
\geq c^{*}(\alpha_{0}) \cdot [\operatorname{2err}_{n}(M, \alpha_{0})]^{2|\widehat{S}|} \cdot \mathbf{1}_{\mathcal{O} \in \mathcal{E}_{1} \cap \mathcal{E}_{2}}.$$
(73)

There exists  $t \in (0, 1)$  such that

$$g(U) - g(\widehat{U}) = [\nabla g(\widehat{U} + t(U - \widehat{U}))]^{\mathsf{T}}(U - \widehat{U}),$$

with

$$\nabla g(u) = \frac{1}{\sqrt{(2\pi)^{2|\widehat{\mathcal{S}}|}\det(\operatorname{Cov} + c_{2}\mathbf{I})}} \exp\left(-\frac{1}{2}u^{\mathsf{T}}(\operatorname{Cov} - c_{2}\mathbf{I})^{-1}u\right)^{-1}(\operatorname{Cov} - c_{2}\mathbf{I})^{-1}u.$$

Since  $\lambda_{\min}(\text{Cov} - c_2 \mathbf{I}) \geq \lambda_{\min}(\text{Cov})/2$ , then  $\forall g$  is bounded and there exists a positive constant C > 0 such that

$$\left|g(U) - g(\widehat{U})\right| \le C\sqrt{2|\widehat{\mathcal{S}}|} ||U - \widehat{U}||_{\infty}$$

Then we establish

$$\left| \int [g(U) - g(\widehat{U})] \cdot \mathbf{1}_{\left\{ \|U - \widehat{U}\|_{\infty} \leq \operatorname{err}_{n}(M, \alpha_{0}) \right\}} dU \cdot \mathbf{1}_{\mathcal{O} \in \mathcal{E}_{1} \cap \mathcal{E}_{2}} \right| 
\leq C \sqrt{2|\widehat{S}|} \cdot \operatorname{err}_{n}(M, \alpha_{0}) \cdot \int \mathbf{1}_{\left\{ \|U - \widehat{U}\|_{\infty} \leq \operatorname{err}_{n}(M, \alpha_{0}) \right\}} dU \cdot \mathbf{1}_{\mathcal{O} \in \mathcal{E}_{1} \cap \mathcal{E}_{2}}$$

$$= C \sqrt{2|\widehat{S}|} \cdot \operatorname{err}_{n}(M, \alpha_{0}) \cdot [\operatorname{2err}_{n}(M, \alpha_{0})]^{2|\widehat{S}|} \cdot \mathbf{1}_{\mathcal{O} \in \mathcal{E}_{1} \cap \mathcal{E}_{2}}.$$

$$(74)$$

Note that we assume  $\operatorname{err}_n(M, \alpha_0)$  to be sufficiently small such that

$$C\sqrt{2|\widehat{\mathcal{S}}|} \cdot \operatorname{err}_n(M, \alpha_0) \le \frac{1}{2}c^*(\alpha_0),$$
(75)

where  $c^*(\alpha_0)$  is a positive constant. We combine the above inequality, (72), (73) and (74) and obtain

$$\mathbb{P}\left(\|U-\widehat{U}\|_{\infty} \leq \operatorname{err}_{n}(M,\alpha_{0}) \mid \mathcal{O}\right) \cdot \mathbf{1}_{\mathcal{O}\in\mathcal{E}_{1}\cap\mathcal{E}_{2}} \geq \frac{1}{2}c^{*}(\alpha_{0}) \cdot \left[\operatorname{2err}_{n}(M,\alpha_{0})\right]^{2|\widehat{\mathcal{S}}|} \cdot \mathbf{1}_{\mathcal{O}\in\mathcal{E}_{1}\cap\mathcal{E}_{2}}.$$

Together with (70), we establish

$$\mathbb{P}\left(\min_{m\in\mathcal{M}_{0}}\|U^{[m]}-\widehat{U}\|_{\infty} \leq \operatorname{err}_{n}(M,\alpha_{0})\mid\mathcal{O}\right)\cdot\mathbf{1}_{\mathcal{O}\in\mathcal{E}_{1}\cap\mathcal{E}_{2}} \\
\geq 1-\exp\left[-M\cdot\frac{1}{2}c^{*}(\alpha_{0})\cdot\left[\operatorname{2err}_{n}(M,\alpha_{0})\right]^{2|\widehat{\mathcal{S}}|}\cdot\mathbf{1}_{\mathcal{O}\in\mathcal{E}_{1}\cap\mathcal{E}_{2}}\right] \\
=\left(1-\exp\left[-M\cdot\frac{1}{2}c^{*}(\alpha_{0})\cdot\left[\operatorname{2err}_{n}(M,\alpha_{0})\right]^{2|\widehat{\mathcal{S}}|}\right]\right)\cdot\mathbf{1}_{\mathcal{O}\in\mathcal{E}_{1}\cap\mathcal{E}_{2}}.$$
(76)

With  $\mathbf{E}_{\mathcal{O}}$  denoting the expectation taken with respect to the observed data  $\mathcal{O}$ , we further integrate with respect to  $\mathcal{O}$  and establish

$$\mathbb{P}\left(\min_{m\in\mathcal{M}_{0}}\|U^{[m]}-\widehat{U}\|_{\infty} \leq \operatorname{err}_{n}(M,\alpha_{0})\right) \\
= \mathbf{E}_{\mathcal{O}}\left[\mathbb{P}\left(\min_{m\in\mathcal{M}_{0}}\|U^{[m]}-\widehat{U}\|_{\infty} \leq \operatorname{err}_{n}(M,\alpha_{0})\mid\mathcal{O}\right)\right] \\
\geq \mathbf{E}_{\mathcal{O}}\left[\mathbb{P}\left(\min_{m\in\mathcal{M}_{0}}\|U^{[m]}-\widehat{U}\|_{\infty} \leq \operatorname{err}_{n}(M,\alpha_{0})\mid\mathcal{O}\right)\cdot\mathbf{1}_{\mathcal{O}\in\mathcal{E}_{1}\cap\mathcal{E}_{2}}\right] \\
\geq \mathbf{E}_{\mathcal{O}}\left[\left(1-\exp\left[-M\cdot\frac{1}{2}c^{*}(\alpha_{0})\cdot[\operatorname{2err}_{n}(M,\alpha_{0})]^{2|\widehat{S}|}\right]\right)\cdot\mathbf{1}_{\mathcal{O}\in\mathcal{E}_{1}\cap\mathcal{E}_{2}}\right].$$

By plugging in the expression

$$\mathrm{err}_n(M,\alpha_0) = \frac{1}{2} \left[ \frac{2\log n}{c^*(\alpha_0)M} \right]^{\frac{1}{2|\tilde{\mathcal{S}}|}},$$

we establish

$$\mathbb{P}\left(\min_{m\in\mathcal{M}_0}\|U^{[m]}-\widehat{U}\|_{\infty}\leq\operatorname{err}_n(M,\alpha_0)\right)\geq(1-n^{-1})\cdot\mathbb{P}\left(\mathcal{E}_1\cap\mathcal{E}_2\right).$$

We further apply (67) and establish

$$\liminf_{n \to \infty} \mathbb{P}\left(\min_{m \in \mathcal{M}_0} \|U^{[m]} - \widehat{U}\|_{\infty} \le \operatorname{err}_n(M, \alpha_0)\right) \ge \mathbb{P}\left(\mathcal{E}_1 \cap \mathcal{E}_2\right) \ge 1 - \alpha_0.$$

We use  $m^*$  to denote the index such that

$$||U^{[m^*]} - \widehat{U}||_{\infty} = \min_{m \in \mathcal{M}_0} ||U^{[m]} - \widehat{U}||_{\infty}.$$

Then we have

$$\max_{j\in\widehat{\mathcal{S}}} \left| \widehat{\gamma}_j^{[m^*]} - \gamma_j^* \right| \le \frac{\operatorname{err}_n(M,\alpha_0)}{\sqrt{n}}, \quad \max_{j\in\widehat{\mathcal{S}}} \left| \widehat{\Gamma}_j^{[m^*]} - \Gamma_j^* - \beta(\widehat{\gamma}_j^{[m^*]} - \gamma_j^*) \right| \le (1+|\beta|) \frac{\operatorname{err}_n(M,\alpha_0)}{\sqrt{n}}.$$
(77)

By combining the above inequality and (52), we establish that there exists some positive constant C>0 such that

$$\max_{j\in\widehat{\mathcal{S}}} \frac{|\widehat{\Gamma}_{j}^{[m^{*}]} - \Gamma_{j}^{*} - \beta(\widehat{\gamma}_{j}^{[m^{*}]} - \gamma_{j}^{*})|}{\sqrt{(\widehat{\mathbf{V}}_{jj}^{\Gamma} + \beta^{2}\widehat{\mathbf{V}}_{jj}^{\gamma} - 2\beta\widehat{\mathbf{C}}_{jj})/n}} \leq 0.9C\mathrm{err}_{n}(M, \alpha_{0}).$$
(78)

Note that

$$\begin{aligned} &\left| \max_{j \in \widehat{\mathcal{S}}} \frac{|\widehat{\Gamma}_{j}^{[m^{*}]} - \Gamma_{j}^{*} - \beta(\widehat{\gamma}_{j}^{[m^{*}]} - \gamma_{j}^{*})|}{\sqrt{(\widehat{\mathbf{V}}_{jj}^{\Gamma} + \beta^{2}\widehat{\mathbf{V}}_{jj}^{\gamma} - 2\beta\widehat{\mathbf{C}}_{jj})/n}} - \max_{j \in \widehat{\mathcal{S}}} \frac{|\widehat{\Gamma}_{j}^{[m^{*}]} - \Gamma_{j}^{*} - \beta^{*}(\widehat{\gamma}_{j}^{[m^{*}]} - \gamma_{j}^{*})|}{\sqrt{(\widehat{\mathbf{V}}_{jj}^{\Gamma} + \beta^{2}\widehat{\mathbf{V}}_{jj}^{\gamma} - 2\beta\widehat{\mathbf{C}}_{jj})/n}} \right| \\ &\leq \max_{j \in \widehat{\mathcal{S}}} \left| \frac{|\widehat{\Gamma}_{j}^{[m^{*}]} - \Gamma_{j}^{*} - \beta(\widehat{\gamma}_{j}^{[m^{*}]} - \gamma_{j}^{*})|}{\sqrt{(\widehat{\mathbf{V}}_{jj}^{\Gamma} + \beta^{2}\widehat{\mathbf{V}}_{jj}^{\gamma} - 2\beta\widehat{\mathbf{C}}_{jj})/n}} - \frac{|\widehat{\Gamma}_{j}^{[m^{*}]} - \Gamma_{j}^{*} - \beta^{*}(\widehat{\gamma}_{j}^{[m^{*}]} - \gamma_{j}^{*})|}{\sqrt{(\widehat{\mathbf{V}}_{jj}^{\Gamma} + \beta^{2}\widehat{\mathbf{V}}_{jj}^{\gamma} - 2\beta\widehat{\mathbf{C}}_{jj})/n}} \right| \\ &\leq \max_{j \in \widehat{\mathcal{S}}} \left| \frac{(\beta - \beta^{*})(\widehat{\gamma}_{j}^{[m^{*}]} - \gamma_{j}^{*})}{\sqrt{\widehat{\mathbf{R}}_{jj}(\beta)/n}} \right| + \max_{j \in \widehat{\mathcal{S}}} \left| \frac{|\widehat{\Gamma}_{j}^{[m^{*}]} - \Gamma_{j}^{*} - \beta^{*}(\widehat{\gamma}_{j}^{[m^{*}]} - \gamma_{j}^{*})|}{\sqrt{\widehat{\mathbf{R}}_{jj}(\beta)}} - 1 \right| \right| \\ &\leq \operatorname{Cerr}_{n}(M, \alpha_{0}) \left( |\beta - \beta^{*}| + \left| \frac{\widehat{\mathbf{R}}_{jj}(\beta)}{\widehat{\mathbf{R}}_{jj}(\beta^{*})} - 1 \right| \right) \leq 0.1 \cdot \operatorname{Cerr}_{n}(M, \alpha_{0}), \end{aligned}$$

where the third inequality follows from (77) and the last inequality follows from the fact  $|\beta - \beta^*| \le n^{-a}$  and (50), (46), and (51). Together with (78), we have

$$\max_{\beta \in \mathcal{U}(a)} \max_{j \in \widehat{\mathcal{S}}} \frac{|\widehat{\Gamma}_{j}^{[m^{*}]} - \Gamma_{j}^{*} - \beta(\widehat{\gamma}_{j}^{[m^{*}]} - \gamma_{j}^{*})|}{\sqrt{(\widehat{\mathbf{V}}_{jj}^{\Gamma} + \beta^{2} \widehat{\mathbf{V}}_{jj}^{\gamma} - 2\beta \widehat{\mathbf{C}}_{jj})/n}} \leq C \operatorname{err}_{n}(M, \alpha_{0}).$$

Hence, we have established (61).

#### C.4. Proof of Theorem 2

We apply the definitions of  $CI^{samp}$  in (25) and  $CI^{samp}(\mathcal{M}_0)$  in (26) and establish

$$\liminf_{n \to \infty} \mathbb{P}\left(\beta^* \in \mathrm{CI}^{\mathrm{samp}}\right) \geq \liminf_{n \to \infty} \mathbb{P}\left(\beta^* \in \mathrm{CI}^{\mathrm{samp}}(\mathcal{M}_0)\right).$$

Hence, it is sufficient to control the probability  $\mathbb{P}\left(\beta^* \in \mathrm{CI}^{\mathrm{samp}}(\mathcal{M}_0)\right)$ .

C.4.1. The coverage property of  $\operatorname{CI}^{\operatorname{samp}}(\mathcal{M}_0)$  in (26) Recall the definition of  $\operatorname{CI}^{\operatorname{samp}}(\mathcal{M}_0)$  in (26),

$$\mathrm{CI}^{\mathrm{samp}}(\mathcal{M}_0) = \left(\min_{m \in \mathcal{M}'} \beta_{\min}^{[m]}(\lambda), \max_{m \in \mathcal{M}'} \beta_{\max}^{[m]}(\lambda)\right),$$

where  $\mathcal{M}' = \{m \in \mathcal{M}_0 : [\beta_{\min}^{[m]}(\lambda), \beta_{\max}^{[m]}(\lambda)] \neq \emptyset\}$ , with  $\mathcal{M}_0$  defined in (62). We define the event

$$\mathcal{E}_{3} = \left\{ \text{there exists } m^{*} \in \mathcal{M}_{0} \text{ such that } \max_{\beta \in \mathcal{U}(a)} \max_{j \in \widehat{\mathcal{S}}} \frac{|\widehat{\Gamma}_{j}^{[m^{*}]} - \Gamma_{j}^{*} - \beta(\widehat{\gamma}_{j}^{[m^{*}]} - \gamma_{j}^{*})|}{\sqrt{(\widehat{\mathbf{V}}_{jj}^{\Gamma} + \beta^{2}\widehat{\mathbf{V}}_{jj}^{\gamma} - 2\beta\widehat{\mathbf{C}}_{jj})/n}} \leq \frac{\lambda}{2} \cdot \Phi^{-1} \left(1 - \frac{\alpha}{2|\widehat{\mathcal{S}}|}\right) \right\}.$$

By assuming

$$\frac{1}{2}\lambda \cdot \Phi^{-1}\left(1 - \frac{\alpha}{2|\widehat{\mathcal{S}}|}\right) \ge C \operatorname{err}_n(M, \alpha_0),$$

we apply Proposition 1 and establish that

$$\liminf_{n \to \infty} \mathbb{P}(\mathcal{E}_3) \ge 1 - \alpha_0.$$
(79)

Using a similar decomposition as (13), we have

$$\left(\widehat{\Gamma}_{j}^{[m]} - \beta\widehat{\gamma}_{j}^{[m]}\right) - \pi_{j}^{*} = \widehat{\Gamma}_{j}^{[m]} - \Gamma_{j}^{*} - \beta(\widehat{\gamma}_{j}^{[m]} - \gamma_{j}^{*}) + (\beta^{*} - \beta)\gamma_{j}^{*} \quad \text{for} \quad 1 \le m \le M.$$
(80)

We consider two cases

- (a)  $\beta^* \in \mathcal{B};$
- (b)  $\beta^* \notin \mathcal{B}$ . By the construction of  $\mathcal{B}$ , there exists  $\beta^L, \beta^U \in \mathcal{B}$  such that  $\beta^L \leq \beta^* \leq \beta^U$ and  $\beta^U - \beta^L \leq n^{-a}$  for a > 0.5.

Case (a). If  $\beta$  is taken as  $\beta^*$ , then

$$(\widehat{\Gamma}_j^{[m]} - \beta^* \widehat{\gamma}_j^{[m]}) - \pi_j^* = \widehat{\Gamma}_j^{[m]} - \Gamma_j^* - \beta^* (\widehat{\gamma}_j^{[m]} - \gamma_j^*).$$
(81)

On the event  $\mathcal{E}_3$ , we show that there exists  $1 \leq m^* \leq M$  such that

$$\left|\widehat{\Gamma}_{j}^{[m^{*}]} - \beta^{*} \widehat{\gamma}_{j}^{[m^{*}]}\right| \leq \lambda \widehat{\rho}_{j}(\beta^{*}) \quad \text{for any } j \in \mathcal{V} \cap \widehat{\mathcal{S}}.$$
(82)

The above inequality implies

$$\left|\left\{j\in\widehat{\mathcal{S}}:\left|\widehat{\Gamma}_{j}^{[m^{*}]}-\beta^{*}\widehat{\gamma}_{j}^{[m^{*}]}\right|\leq\lambda\widehat{\rho}_{j}(\beta)\right\}\right|\geq\left|\mathcal{V}\cap\widehat{\mathcal{S}}\right|.$$
(83)

Together with the definition in (23) and (55), we show that, on the event  $\mathcal{G}_5 \cap \mathcal{E}_3$ ,

$$\|\widehat{\pi}_{\widehat{\mathcal{S}}}^{[m^*]}(eta^*,\lambda)\|_0 \leq |\widehat{\mathcal{S}}| - |\mathcal{V} \cap \widehat{\mathcal{S}}| < rac{|\widehat{\mathcal{S}}|}{2}.$$

Then on the event  $\mathcal{G}_5 \cap \mathcal{E}_3$ ,

$$\beta^* \in \left(\beta_{\min}^{[m^*]}, \beta_{\max}^{[m^*]}\right) \subset CI^{samp}(\mathcal{M}_0).$$
(84)

Hence the definition of  $CI^{samp}(\mathcal{M}_0)$  in (26) implies

$$\mathbf{P}\left(\beta^* \in \mathrm{CI}^{\mathrm{samp}}(\mathcal{M}_0)\right) \geq \mathbf{P}\left(\mathcal{G}_5 \cap \mathcal{E}_3\right).$$

Together with Lemma 3 and (79), we establish  $\mathbb{P}(\beta^* \in CI^{samp}(\mathcal{M}_0)) \geq 1 - \alpha_0$ . **Case (b).** It follows from (80) that

$$\widehat{\Gamma}_{j}^{[m]} - \beta^{L} \widehat{\gamma}_{j}^{[m]} - \pi_{j}^{*} = \widehat{\Gamma}_{j}^{[m]} - \Gamma_{j}^{*} - \beta^{L} (\widehat{\gamma}_{j}^{[m]} - \gamma_{j}^{*}) + (\beta^{*} - \beta^{L}) \gamma_{j}^{*} \quad \text{for} \quad 1 \le m \le M.$$

$$\tag{85}$$

On the event  $\mathcal{E}_3$ , there exists  $1 \leq m^* \leq M$  such that, for any  $j \in \mathcal{V} \cap \widehat{\mathcal{S}}$ ,

$$\left|\widehat{\Gamma}_{j}^{[m^{*}]} - \Gamma_{j}^{*} - \beta^{L}(\widehat{\gamma}_{j}^{[m^{*}]} - \gamma_{j}^{*})\right| \leq \frac{1}{2}\lambda\widehat{\rho}_{j}(\beta^{L}).$$
(86)

Note that  $\lambda \gg n^{1/2-a}$  implies

$$|(\beta^* - \beta^L)\gamma_j^*| \le n^{-a}|\gamma_j^*| \le \frac{1}{2}\lambda\widehat{\rho}_j(\beta^L).$$

Combined with (85) and (86), we establish

$$\left|\widehat{\Gamma}_{j}^{[m^{*}]} - \beta^{L} \widehat{\gamma}_{j}^{[m^{*}]}\right| \leq \lambda \widehat{\rho}_{j}(\beta^{L}) \quad \text{for any } j \in \mathcal{V} \cap \widehat{\mathcal{S}}.$$

This is similar to the result in (82) with replacing  $\beta^*$  by  $\beta^L$ . Then we apply a similar argument as that of (84) and establish that, on the event  $\mathcal{G} \cap \mathcal{E}_3$ ,

$$\beta^{L} \in \left(\beta_{\min}^{[m^{*}]}, \beta_{\max}^{[m^{*}]}\right) \subset \mathrm{CI}^{\mathrm{samp}}(\mathcal{M}_{0}).$$

Similarly, we can show that, on the event  $\mathcal{G} \cap \mathcal{E}_3$ ,  $\beta^U \in \mathrm{CI}^{\mathrm{samp}}(\mathcal{M}_0)$ . It follows from the definition of  $\mathrm{CI}^{\mathrm{samp}}(\mathcal{M}_0)$  in (26) that on the event  $\mathcal{G} \cap \mathcal{E}_3$ ,  $\beta^* \in \mathrm{CI}^{\mathrm{samp}}(\mathcal{M}_0)$ . Hence

$$\mathbf{P}\left(\beta^* \in \mathrm{CI}^{\mathrm{samp}}(\mathcal{M}_0)\right) \geq \mathbf{P}\left(\mathcal{G} \cap \mathcal{E}_3\right).$$

Together with Lemma 3 and (79), we establish  $\mathbb{P}(\beta^* \in \mathrm{CI}^{\mathrm{samp}}(\mathcal{M}_0)) \geq 1 - \alpha_0$ .

C.4.2. Length of  $CI^{samp}$  in (25) and  $CI^{samp}(\mathcal{M}_0)$  in (26) Recall the definition of the index sets

$$\mathcal{M}' = \{ m \in \mathcal{M}_0 : [\beta_{\min}^{[m]}(\lambda), \beta_{\max}^{[m]}(\lambda)] \neq \emptyset \}, \quad \mathcal{M} = \{ 1 \le m \le M : [\beta_{\min}^{[m]}(\lambda), \beta_{\max}^{[m]}(\lambda)] \neq \emptyset \},$$

with  $\mathcal{M}_0$  defined in (62). We define the following events

$$\mathcal{E}_{4} = \left\{ \max_{m \in \mathcal{M}'} \max_{j \in \widehat{\mathcal{S}}} \left( \left| \widehat{\Gamma}_{j}^{[m]} - \Gamma_{j}^{*} \right| + \left| \widehat{\gamma}_{j}^{[m]} - \gamma_{j}^{*} \right| \right) \leq C \frac{1}{\sqrt{n}} \right\},\$$
$$\mathcal{E}_{5} = \left\{ \max_{m \in \mathcal{M}} \max_{j \in \widehat{\mathcal{S}}} \left( \left| \widehat{\Gamma}_{j}^{[m]} - \Gamma_{j}^{*} \right| + \left| \widehat{\gamma}_{j}^{[m]} - \gamma_{j}^{*} \right| \right) \leq C \frac{\sqrt{\log |\mathcal{M}|}}{\sqrt{n}} \right\},\$$

where for some positive constant C > 0 independent of n. For any  $1 \le m \le M$ , we have

$$\max_{j\in\widehat{\mathcal{S}}} \left| \widehat{\Gamma}_{j}^{[m]} - \Gamma_{j}^{*} \right| \leq \max_{j\in\widehat{\mathcal{S}}} \left| \widehat{\Gamma}_{j}^{[m]} - \widehat{\Gamma}_{j} \right| + \max_{j\in\widehat{\mathcal{S}}} \left| \widehat{\Gamma}_{j} - \Gamma_{j}^{*} \right|.$$
(87)

On the event  $\mathcal{E}_2$  and the definition of  $\mathcal{M}_0$ , we apply (87) and establish

$$\max_{m \in \mathcal{M}'} \max_{j \in \widehat{\mathcal{S}}} \left| \widehat{\Gamma}_{j}^{[m]} - \Gamma_{j}^{*} \right| \lesssim \max_{j \in \widehat{\mathcal{S}}} \sqrt{\widehat{\mathbf{V}}_{jj}^{\Gamma}/n} \cdot \Phi^{-1} \left( 1 - \frac{\alpha_{0}}{4|\widehat{\mathcal{S}}|} \right).$$

By a similar argument, we can establish that, on the event  $\mathcal{E}_2 \cap \mathcal{G}$ ,

$$\max_{m \in \mathcal{M}'} \max_{j \in \widehat{\mathcal{S}}} \left| \widehat{\gamma}_j^{[m]} - \gamma_j^* \right| \lesssim \max_{j \in \widehat{\mathcal{S}}} \sqrt{\widehat{\mathbf{V}}_{jj}^{\gamma} / n} \cdot \Phi^{-1} \left( 1 - \frac{\alpha_0}{4|\widehat{\mathcal{S}}|} \right).$$

The above two inequalities imply

$$\liminf_{n \to \infty} \mathbb{P}(\mathcal{E}_4) \ge \liminf_{n \to \infty} \mathbb{P}(\mathcal{E}_2 \cap \mathcal{G}) \ge 1 - \alpha_0.$$
(88)

We now consider the event  $\mathcal{E}_5$  and the only difference is that

$$\mathbb{P}\left(\max_{m\in\mathcal{M}}\max_{j\in\widehat{\mathcal{S}}}\left|\widehat{\Gamma}_{j}^{[m]}-\widehat{\Gamma}_{j}\right|\geq C\max_{j\in\widehat{\mathcal{S}}}\sqrt{\widehat{\mathbf{V}}_{jj}^{\Gamma}/n}\sqrt{\log|\mathcal{M}|}\right)\leq|\mathcal{M}|^{-c}$$

for some positive constants c > 0 and C > 0. Hence we establish

$$\liminf_{n \to \infty} \mathbb{P}(\mathcal{E}_5) \ge 1 - \alpha_0.$$
(89)

We now control the length of the sampling interval. For  $1 \le m \le M$  and  $j \in \mathcal{V} \cap \widehat{\mathcal{S}}$ , we have

$$\widehat{\Gamma}_{j}^{[m]} - \beta \widehat{\gamma}_{j}^{[m]} = \widehat{\Gamma}_{j}^{[m]} - \Gamma_{j}^{*} - \beta (\widehat{\gamma}_{j}^{[m]} - \gamma_{j}^{*}) + (\beta^{*} - \beta)\gamma_{j}^{*}.$$

For  $\beta$  satisfying

$$|\gamma_j^*| \cdot |\beta - \beta^*| \ge \left|\widehat{\Gamma}_j^{[m]} - \Gamma_j^* - \beta(\widehat{\gamma}_j^{[m]} - \gamma_j^*)\right| + \lambda \widehat{\rho}_j(\beta),$$

we have  $\widehat{\pi}_{j}^{[m]}(\beta,\lambda) \neq 0$  for  $j \in \mathcal{V} \cap \widehat{\mathcal{S}}$ . Consequently, if  $\beta$  satisfies

$$|\beta - \beta^*| \ge \max_{j \in \widehat{S} \cap \mathcal{V}} \frac{\left|\widehat{\Gamma}_j^{[m]} - \Gamma_j^* - \beta(\widehat{\gamma}_j^{[m]} - \gamma_j^*)\right| + \lambda \widehat{\rho}_j(\beta)}{|\gamma_j^*|},\tag{90}$$

then we have

$$\|\widehat{\pi}_{\widehat{\mathcal{S}}}^{[m]}(\beta,\lambda)\|_{0} \ge |\widehat{\mathcal{S}} \cap \mathcal{V}| > |\widehat{\mathcal{S}}|/2,$$

where the second inequality follows from (55). The above inequality implies that if  $\beta$  satisfies (90), then  $\beta \notin \left[\beta_{\min}^{[m]}, \beta_{\max}^{[m]}\right]$ . That is,

$$\left|\beta_{\min}^{[m]} - \beta^*\right| \le \max_{j \in \widehat{\mathcal{S}} \cap \mathcal{V}} \frac{\left|\widehat{\Gamma}_j^{[m]} - \Gamma_j^* - \beta_{\min}^{[m]}(\widehat{\gamma}_j^{[m]} - \gamma_j^*)\right| + \lambda \widehat{\rho}_j(\beta_{\min}^{[m]})}{|\gamma_j^*|}$$

and

$$\left|\beta_{\max}^{[m]} - \beta^*\right| \le \max_{j \in \widehat{\mathcal{S}} \cap \mathcal{V}} \frac{\left|\widehat{\Gamma}_j^{[m]} - \Gamma_j^* - \beta_{\max}^{[m]}(\widehat{\gamma}_j^{[m]} - \gamma_j^*)\right| + \lambda \widehat{\rho}_j(\beta_{\max}^{[m]})}{|\gamma_j^*|}$$

On the event  $\mathcal{G} \cap \mathcal{E}_4$ , we apply (53) and establish

$$\left|\beta_{\min}^{[m]} - \beta^*\right| \le C \max_{j\in\widehat{\mathcal{S}}\cap\mathcal{V}} \frac{(1+\lambda)\sqrt{1 + (\beta_{\min}^{[m]})^2}}{\sqrt{n}|\gamma_j^*|}, \quad \left|\beta_{\max}^{[m]} - \beta^*\right| \le C \max_{j\in\widehat{\mathcal{S}}\cap\mathcal{V}} \frac{(1+\lambda)\sqrt{1 + (\beta_{\max}^{[m]})^2}}{\sqrt{n}|\gamma_j^*|}$$
(91)

The above inequalities are similar to (59) for the searching CI. By a similar argument as that of (60), we establish that  $|\beta_{\max}^{[m]}| \leq C$  and  $|\beta_{\min}^{[m]}| \leq C$ . On the event  $\mathcal{E}_4 \cap \mathcal{G}$ , we apply (91) and establish

$$\max_{m \in \mathcal{M}'} \max\left\{ \left| \beta_{\max}^{[m]} - \beta^* \right|, \left| \beta_{\min}^{[m]} - \beta^* \right| \right\} \le \max_{j \in \widehat{\mathcal{S}} \cap \mathcal{V}} \frac{C}{\sqrt{n} |\gamma_j^*|}.$$

Similarly, on the event  $\mathcal{E}_5 \cap \mathcal{G}$ , we have

$$\max_{m \in \mathcal{M}} \max\left\{ \left| \beta_{\max}^{[m]} - \beta^* \right|, \left| \beta_{\min}^{[m]} - \beta^* \right| \right\} \le \max_{j \in \widehat{S} \cap \mathcal{V}} \frac{C\sqrt{\log |\mathcal{M}|}}{\sqrt{n}|\gamma_j^*|}$$

#### C.5. Proof of Proposition 2

C.5.1. Finite-sample analysis of the voting method  $\widehat{\phantom{a}}$ 

For  $j, k \in \widehat{\mathcal{S}}$ , we have the following error decomposition of  $\widehat{\beta}^{[j]} = \widehat{\Gamma}_j / \widehat{\gamma}_j$  and  $\widehat{\pi}_k^{[j]}$  defined in (31),

$$\widehat{\beta}^{[j]} - \frac{\Gamma_j^*}{\gamma_j^*} = \frac{1}{\gamma_j^*} \widehat{\Omega}_j \cdot \frac{1}{n} W^{\mathsf{T}} \left( \epsilon - \frac{\Gamma_j^*}{\gamma_j^*} \cdot \delta \right) + \frac{1}{\gamma_j^*} \left( \frac{\widehat{\Gamma}_j}{\widehat{\gamma}_j} - \frac{\Gamma_j^*}{\gamma_j^*} \right) (\gamma_j^* - \widehat{\gamma}_j), \tag{92}$$

and

$$\begin{aligned} \widehat{\pi}_{k}^{[j]} - \left(\Gamma_{k}^{*} - \frac{\Gamma_{j}^{*}}{\gamma_{j}^{*}}\gamma_{k}^{*}\right) &= \left(\widehat{\Gamma}_{k} - \widehat{\beta}^{[j]}\widehat{\gamma}_{k}\right) - \left(\Gamma_{k}^{*} - \frac{\Gamma_{j}^{*}}{\gamma_{j}^{*}}\gamma_{k}^{*}\right) \\ &= \left(\widehat{\Gamma}_{k} - \Gamma_{k}^{*}\right) - \frac{\Gamma_{j}^{*}}{\gamma_{j}^{*}}\left(\widehat{\gamma}_{k} - \gamma_{k}^{*}\right) - \gamma_{k}^{*}\left(\widehat{\beta}^{[j]} - \frac{\Gamma_{j}^{*}}{\gamma_{j}^{*}}\right) - \left(\widehat{\beta}^{[j]} - \frac{\Gamma_{j}^{*}}{\gamma_{j}^{*}}\right)\left(\widehat{\gamma}_{k} - \gamma_{k}^{*}\right). \end{aligned}$$
(93)

Note that

$$\Gamma_k^* - \frac{\Gamma_j^*}{\gamma_j^*} \gamma_k^* = \pi_k^* - \frac{\pi_j^*}{\gamma_j^*} \gamma_k^*.$$
(94)

By plugging (94) and (92) into (93), we have the following decomposition of  $\hat{\pi}_k^{[j]} - \pi_k^*$ 

$$\widehat{\pi}_{k}^{[j]} - \left(\pi_{k}^{*} - \frac{\pi_{j}^{*}}{\gamma_{j}^{*}}\gamma_{k}^{*}\right) = \mathcal{M}_{k}^{[j]} + \mathcal{A}_{k}^{[j]}, \qquad (95)$$

where

$$\mathcal{M}_{k}^{[j]} = \left(\widehat{\Omega}_{k\cdot} - \frac{\gamma_{k}^{*}}{\gamma_{j}^{*}}\widehat{\Omega}_{j\cdot}\right)^{\mathsf{T}} \frac{1}{n} W^{\mathsf{T}} \left(\epsilon - \frac{\Gamma_{j}^{*}}{\gamma_{j}^{*}}\delta\right),$$

and

$$\mathcal{A}_{k}^{[j]} = -\frac{\gamma_{k}^{*}}{\gamma_{j}^{*}} \left(\widehat{\beta}^{[j]} - \frac{\Gamma_{j}^{*}}{\gamma_{j}^{*}}\right) (\gamma_{j}^{*} - \widehat{\gamma}_{j}) - \left(\widehat{\beta}^{[j]} - \frac{\Gamma_{j}^{*}}{\gamma_{j}^{*}}\right) (\widehat{\gamma}_{k} - \gamma_{k}^{*}).$$
(96)

The remaining proof requires the following lemma, whose proof can be found in Section D.3.

LEMMA 4. Suppose that Conditions (C1) and (C2) hold, then for any  $j, k \in S^0$ , we have

$$\frac{1}{\operatorname{SE}(\widehat{\pi}_{k}^{[j]})} \left( \widehat{\Omega}_{k\cdot} - \frac{\gamma_{k}^{*}}{\gamma_{j}^{*}} \widehat{\Omega}_{j\cdot} \right)^{\mathsf{T}} \frac{1}{n} W^{\mathsf{T}} \left( \epsilon - \frac{\Gamma_{j}^{*}}{\gamma_{j}^{*}} \delta \right) \xrightarrow{d} N(0, 1)$$
(97)

where  $S^0$  is defined in (48) and

$$\operatorname{SE}(\widehat{\pi}_{k}^{[j]}) = |\gamma_{k}^{*}| \cdot \mathbf{T}_{j,k}^{0} = \sqrt{\frac{1}{n} \left( \mathbf{R}_{k,k}^{[j]} + \frac{[\gamma_{k}^{*}]^{2}}{[\gamma_{j}^{*}]^{2}} \mathbf{R}_{j,j}^{[j]} - \frac{2\gamma_{k}^{*}}{\gamma_{j}^{*}} \mathbf{R}_{j,k}^{[j]} \right)}$$

with  $\mathbf{T}_{j,k}^0$  defined in (9). In addition, we have

$$\operatorname{SE}(\widehat{\pi}_{k}^{[j]}) \geq \sqrt{\frac{c_{1} \cdot \lambda_{\min}(\Sigma^{-1})}{n}} \sqrt{1 + \left(\frac{\Gamma_{j}^{*}}{\gamma_{j}^{*}}\right)^{2}} \cdot \sqrt{1 + \left(\frac{\gamma_{k}^{*}}{\gamma_{j}^{*}}\right)^{2}}.$$
(98)

On the event  $\mathcal{G}, \, \widehat{\operatorname{SE}}(\widehat{\pi}_k^{[j]})$  defined in (32) satsifies

$$\left| \left( \frac{\widehat{\operatorname{SE}}(\widehat{\pi}_k^{[j]})}{\operatorname{SE}(\widehat{\pi}_k^{[j]})} \right)^2 - 1 \right| \lesssim \frac{1}{(\log n)^{1/4}}.$$
(99)

Define the event

$$\mathcal{F} = \bigcap_{j,k\in\widehat{\mathcal{S}}} \mathcal{F}_k^{[j]} \quad \text{with} \quad \mathcal{F}_k^{[j]} = \left\{ \left| \mathcal{M}_k^{[j]} \right| \le 0.9\sqrt{\log n} \cdot \widehat{\operatorname{SE}}(\widehat{\pi}_k^{[j]}) \right\}.$$
(100)

By (97) and (99), we apply the union bound and establish

$$\liminf_{n \to \infty} \mathbb{P}\left(\mathcal{F}\right) = 1.$$

On the event  $\mathcal{G}$ , we apply the expression (96) and establish

$$\left|\mathcal{A}_{k}^{[j]}\right| \lesssim \left(1 + \left|\frac{\gamma_{k}^{*}}{\gamma_{j}^{*}}\right|\right) \left(1 + \left|\frac{\Gamma_{j}^{*}}{\gamma_{j}^{*}}\right|\right) \frac{1}{(\log n)^{1/4}} \cdot \frac{(\log n)^{1/4}}{\sqrt{n}}.$$

On the event  $\mathcal{G}$ , we further apply (98) and (99) and establish that

$$\max_{j,k\in\widehat{\mathcal{S}}} \left| \mathcal{A}_k^{[j]} \right| \le 0.05\sqrt{\log n}\widehat{\operatorname{SE}}(\widehat{\pi}_k^{[j]}),\tag{101}$$

for a sufficiently large n.

We shall consider two cases in the following.  $C_{2,2,2,2}(a) = W_{1,2,2}(a)$ 

Case (a). When

$$\left|\frac{\pi_k^*}{\gamma_k^*} - \frac{\pi_j^*}{\gamma_j^*}\right| = 0$$

we simplify (95) as

$$\widehat{\pi}_k^{[j]} = \mathcal{M}_k^{[j]} + \mathcal{A}_k^{[j]}.$$
(102)

By (101), on the event  $\mathcal{G} \cap \mathcal{F}$ ,

$$\max_{j,k\in\widehat{\mathcal{S}}} \left| \mathcal{M}_k^{[j]} + \mathcal{A}_k^{[j]} \right| \le 0.95\sqrt{\log n} \cdot \widehat{\operatorname{SE}}(\widehat{\pi}_k^{[j]}).$$
(103)

Similarly, we establish on the event  $\mathcal{G} \cap \mathcal{F}$ ,

$$\max_{j,k\in\widehat{\mathcal{S}}} \left| \mathcal{M}_j^{[k]} + \mathcal{A}_j^{[k]} \right| \le 0.95\sqrt{\log n} \cdot \widehat{\operatorname{SE}}(\widehat{\pi}_j^{[k]}).$$
(104)

By the definition in (33), we have

$$\liminf_{n \to \infty} \mathbb{P}\left(\widehat{\Pi}_{k,j} = \widehat{\Pi}_{j,k} = 1\right) \ge \liminf_{n \to \infty} \mathbb{P}\left(\mathcal{F} \cap \mathcal{G}\right) = 1.$$

**Case (b).** By (95), the event  $\{\widehat{\Pi}_{k,j} = \widehat{\Pi}_{j,k} = 0\}$  is equivalent to that at least one of the following two events happens

$$\left|\pi_k^* - \frac{\pi_j^*}{\gamma_j^*} \gamma_k^* + \mathcal{M}_k^{[j]} + \mathcal{A}_k^{[j]}\right| > \sqrt{\log n} \cdot \widehat{\operatorname{SE}}(\widehat{\pi}_k^{[j]});$$
(105)

$$\left|\pi_j^* - \frac{\pi_k^*}{\gamma_k^*} \gamma_j^* + \mathcal{M}_j^{[k]} + \mathcal{A}_j^{[k]}\right| > \sqrt{\log n} \cdot \widehat{\operatorname{SE}}(\widehat{\pi}_j^{[k]}).$$
(106)

By the upper bound in (103), on the event  $\mathcal{G} \cap \mathcal{F}$ , the event in (105) happens if

$$\left|\frac{\pi_k^*}{\gamma_k^*} - \frac{\pi_j^*}{\gamma_j^*}\right| \ge 1.95\sqrt{\log n} \cdot \frac{\widehat{\operatorname{SE}}(\widehat{\pi}_k^{[j]})}{\gamma_k^*};$$

the event (106) happens if

$$\left|\frac{\pi_j^*}{\gamma_j^*} - \frac{\pi_k^*}{\gamma_k^*}\right| \ge 1.95\sqrt{\log n} \cdot \frac{\widehat{\operatorname{SE}}(\widehat{\pi}_j^{[k]})}{\gamma_j^*}.$$

That is, the event  $\{\widehat{\Pi}_{k,j} = \widehat{\Pi}_{j,k} = 0\}$  happens if

$$\left|\frac{\pi_k^*}{\gamma_k^*} - \frac{\pi_j^*}{\gamma_j^*}\right| \ge 1.95\sqrt{\log n} \cdot \min\left\{\frac{\widehat{\operatorname{SE}}(\widehat{\pi}_j^{[k]})}{\gamma_j^*}, \frac{\widehat{\operatorname{SE}}(\widehat{\pi}_k^{[j]})}{\gamma_k^*}\right\}$$

Together with (99), we obtain that, on the event  $\mathcal{G} \cap \mathcal{F}$ , the event  $\{\widehat{\Pi}_{k,j} = \widehat{\Pi}_{j,k} = 0\}$  happens if

$$\left|\frac{\pi_k^*}{\gamma_k^*} - \frac{\pi_j^*}{\gamma_j^*}\right| \ge 2\sqrt{\log n} \cdot \min\left\{\frac{\operatorname{SE}(\widehat{\pi}_j^{[k]})}{\gamma_j^*}, \frac{\operatorname{SE}(\widehat{\pi}_k^{[j]})}{\gamma_k^*}\right\}.$$

Hence, we establish

$$\liminf_{n \to \infty} \mathbb{P}\left(\widehat{\Pi}_{k,j} = \widehat{\Pi}_{j,k} = 0\right) \ge \liminf_{n \to \infty} \mathbb{P}\left(\mathcal{G} \cap \mathcal{F}\right) = 1.$$

# C.5.2. Analysis of $\widehat{\mathcal{V}}^{\text{TSHT}}$ in (34)

We apply the definition of  $\widehat{\mathcal{V}}^{\text{TSHT}}$  in (34) and write  $\widehat{\mathcal{V}}^{\text{TSHT}}$  as  $\widehat{\mathcal{V}}$  in the following proof. By the construction, we have  $\widehat{\mathcal{W}} \subset \widehat{\mathcal{V}}$ . Throughout the proof, we condition on the event  $\mathcal{G} \cap \mathcal{F}$ , which has asymptotic probability 1. Then we can directly apply case (a) and case (b) of Proposition 2. In particular, we use the following results: for any  $l \in \widehat{\mathcal{V}}$ , there exists  $j \in \widehat{\mathcal{W}}$  such that

$$\left|\frac{\pi_l^*}{\gamma_l^*} - \frac{\pi_j^*}{\gamma_j^*}\right| \le 2\operatorname{sep}(n).$$
(107)

Similarly, for any  $j \in \widehat{\mathcal{W}}$ , there exists  $l \in \widehat{\mathcal{V}}$  such that (107) holds. In the following, we apply (107) and consider two cases.

**Case 1.** We first consider the case where  $\widehat{\mathcal{W}} \subset \mathcal{V}$ . It follows from (107) that

$$\mathcal{V} \subset \mathcal{I}(0, 2\mathrm{sep}(n)). \tag{108}$$

For  $k \in \mathcal{V} \cap \widehat{\mathcal{S}}$  and  $j \in \widehat{\mathcal{W}} \subset \mathcal{V}$ , we have  $\frac{\pi_k^*}{\gamma_k^*} = \frac{\pi_j^*}{\gamma_j^*} = 0$ . Case (a) of Proposition 2 implies

$$\widehat{\Pi}_{k,j} = \widehat{\Pi}_{j,k} = 1.$$

Then we apply the definition of  $\hat{\mathcal{V}} = \hat{\mathcal{V}}^{\text{TSHT}}$  in (34) and establish that  $k \in \hat{\mathcal{V}}$ , which implies

$$\mathcal{V} \cap \widehat{\mathcal{S}} \subset \widehat{\mathcal{V}}.\tag{109}$$

Since  $\mathcal{V} \cap \mathcal{S}_{Str} \subset \mathcal{V} \cap \widehat{\mathcal{S}}$ , we combine (109) and (108) and establish

$$\mathcal{V} \cap \mathcal{S}_{\mathrm{Str}} \subset \widehat{\mathcal{V}} \subset \mathcal{I}(0, 2\mathrm{sep}(n)).$$
(110)

**Case 2.** We then consider the case where  $\widehat{\mathcal{W}} \not\subset \mathcal{V}$ . Then there exists j such that  $j \in \widehat{\mathcal{W}}$  but  $j \notin \mathcal{V}$ . Let  $\operatorname{supp}(\widehat{\Pi}_{j})$  denote the support of  $\widehat{\Pi}_{j}$ .

We define  $l \in \mathcal{V} \cap \widehat{\mathcal{S}}$ . Case (a) of Proposition 2 implies

$$\mathcal{V} \cap \widehat{\mathcal{S}} \subset \operatorname{supp}(\widehat{\Pi}_{l}).$$
(111)

Case (b) of Proposition 2 implies

$$\operatorname{supp}(\widehat{\Pi}_{j\cdot}) \subset \mathcal{I}\left(\frac{\pi_j^*}{\gamma_j^*}, 2\operatorname{sep}(n)\right) \cap \widehat{\mathcal{S}}.$$
(112)

In the following, we show by contradiction that  $\operatorname{supp}(\widehat{\Pi}_{j}) \cap \mathcal{V} \neq \emptyset$ . Assume that

$$\operatorname{supp}(\widehat{\Pi}_{j.}) \cap \mathcal{V} = \emptyset.$$
(113)

The definition of  $\widehat{\mathcal{W}}$  implies  $\left| \operatorname{supp}(\widehat{\Pi}_{l}) \right| \leq \left| \operatorname{supp}(\widehat{\Pi}_{j}) \right|$ . We apply (111) and establish

$$|\mathcal{V} \cap \widehat{\mathcal{S}}| \leq \left| \operatorname{supp}(\widehat{\Pi}_{j}) \right| = \left| \operatorname{supp}(\widehat{\Pi}_{j}) \setminus \mathcal{V} \right| \leq \left| \mathcal{I} \left( \frac{\pi_j^*}{\gamma_j^*}, 2\operatorname{sep}(n) \right) \setminus \mathcal{V} \right|,$$

where the first equality follows from the assumption (113) and the last inequality follows from (112). The above inequality implies that

$$|\mathcal{V} \cap \mathcal{S}_{\mathrm{str}}| \le |\mathcal{V} \cap \widehat{\mathcal{S}}| \le \left| \mathcal{I} \left( \frac{\pi_j^*}{\gamma_j^*}, 2\mathrm{sep}(n) \right) \setminus \mathcal{V} \right|,$$

which contradicts the finite-sample plurality rule and hence the conjecture (113) does not hold. That is, for any  $j \in \widehat{\mathcal{W}}$ ,

there exists 
$$k \in \operatorname{supp}(\widehat{\Pi}_{i}) \cap \mathcal{V}.$$
 (114)

Together with case (b) of Proposition 2, we establish

$$\left|\pi_{j}^{*}/\gamma_{j}^{*}\right| \leq \operatorname{sep}(n) \quad \text{for} \quad j \in \widehat{\mathcal{W}}.$$

Combined with (107), we establish that

$$\widehat{\mathcal{V}} \subset \mathcal{I}(0, \operatorname{3sep}(n)). \tag{115}$$

For any  $k \in \mathcal{V} \cap \widehat{\mathcal{S}}$ , we have  $\mathcal{V} \cap \widehat{\mathcal{S}} \subset \operatorname{supp}(\widehat{\Pi}_{k})$ . By combining this with (114) and the definition of  $\widehat{\mathcal{V}} = \widehat{\mathcal{V}}^{\text{TSHT}}$  in (34), we establish

$$\mathcal{V} \cap \widehat{\mathcal{S}} \subset \widehat{\mathcal{V}}.\tag{116}$$

Since  $\mathcal{V} \cap \mathcal{S}_{Str} \subset \mathcal{V} \cap \widehat{\mathcal{S}}$ , we combine (116) and (115) and establish

$$\mathcal{V} \cap \mathcal{S}_{\mathrm{Str}} \subset \widehat{\mathcal{V}} \subset \mathcal{I}(0, \operatorname{3sep}(n)).$$
 (117)

We combine (110) and (117) and establish that  $\widehat{\mathcal{V}} = \widehat{\mathcal{V}}^{\text{TSHT}}$  defined in (34) satisfies (30).

# C.6. Proofs of Theorem 3

The proof of the searching interval follows from that of Theorem 1, and Proposition 2. Note that, on the event  $\mathcal{G}$ , we have  $\mathcal{V} \cap \mathcal{S}_{Str} \subset \widehat{\mathcal{V}} \subset \mathcal{I}(0, 3\text{sep}(n))$ . By the finite sample plurality rule (Condition 4),  $\mathcal{V} \cap \mathcal{S}_{Str}$  is the majority of the set  $\mathcal{I}(0, 3\text{sep}(n))$  and also the majority of  $\widehat{\mathcal{V}}$ . We then apply the same argument for Theorem 1 by replacing  $\widehat{\mathcal{S}}$  with  $\widehat{\mathcal{V}}$ and  $\mathcal{S}$  with  $\mathcal{I}(0, 3\text{sep}(n))$ .

The proof of the sampling interval follows from that of Theorem 2 and Proposition 2. Note that, on the event  $\mathcal{G}$ , we have  $\mathcal{V} \cap \mathcal{S}_{Str} \subset \widehat{\mathcal{V}} \subset \mathcal{I}(0, 3sep(n))$ . By the finite sample plurality rule (Condition 4),  $\mathcal{V} \cap \mathcal{S}_{Str}$  is the majority of the set  $\mathcal{I}(0, 3sep(n))$  and also the majority of  $\widehat{\mathcal{V}}$ . We then apply the same argument for Theorem 2 by replacing  $\widehat{\mathcal{S}}$  with  $\widehat{\mathcal{V}}$ and  $\mathcal{S}$  with  $\mathcal{I}(0, 3sep(n))$ .

#### D. Proofs of Lemmas

#### D.1. Proof of Lemma 3

<u>Control of  $\mathcal{G}_1$ .</u> We present the proof of controlling  $\left\|\frac{1}{n}W^{\mathsf{T}}\epsilon\right\|_{\infty}$  in the following. The proof of  $\left\|\frac{1}{n}W^{\mathsf{T}}\delta\right\|_{\infty}$  is similar to that of  $\left\|\frac{1}{n}W^{\mathsf{T}}\epsilon\right\|_{\infty}$ . Note that  $\mathbf{E}W_{ij}\delta_i = 0$  for any  $1 \le i \le n$  and  $1 \le j \le p$  and  $W_{ij}\delta_i$  is Sub-exponential random variable. Since  $(W^{\mathsf{T}}\delta)_j = \sum_{i=1}^n W_{ij}\delta_i$ , we apply Proposition 5.16 of Vershynin (2012) with the corresponding  $t = C\sqrt{n}\sqrt{\log n}$  and establish

$$\mathbb{P}\left(\left|\sum_{i=1}^{n} W_{ij}\delta_i\right| \le C\sqrt{n\sqrt{\log n}}\right) \ge 1 - \exp(-c'\sqrt{\log n}),$$

where C and c' are positive constants independent of n. For the fixed p setting, we apply the union bound and establish that

$$\mathbb{P}\left(\|W^{\mathsf{T}}\delta\|_{\infty} = \max_{1 \le j \le p_{z}} \left|\sum_{i=1}^{n} W_{ij}\delta_{i}\right| \le C\sqrt{n\sqrt{\log n}}\right) \ge 1 - p_{z}\exp(-c'\sqrt{\log n}) \\ \ge 1 - \exp(-c\sqrt{\log n}), \tag{118}$$

for some positive constant c > 0.

<u>Control of  $\mathcal{G}_3$ .</u> Since  $\{W_i\}_{1 \le i \le n}$  are i.i.d Sub-gaussian random vectors and the dimension p is fixed, then we apply equation (5.25) in Vershynin (2012) and establish the following concentration results for  $\hat{\Sigma} - \Sigma$ : with probability larger than  $1 - n^{-c}$ ,

$$\|\widehat{\Sigma} - \Sigma\|_2 \le C\sqrt{\log n/n},\tag{119}$$

where c and C are positive constants independent of n. As a consequence, we have

$$|\lambda_{\min}(\widehat{\Sigma}) - \lambda_{\min}(\Sigma)| \le \|\widehat{\Sigma} - \Sigma\|_2 \le C\sqrt{\log n/n}.$$
(120)

Since  $\widehat{\Sigma}^{-1} - \Sigma^{-1} = \widehat{\Sigma}^{-1} (\Sigma - \widehat{\Sigma}) \Sigma^{-1}$ , we have

$$\|\widehat{\Sigma}^{-1} - \Sigma^{-1}\|_2 \le \frac{1}{\lambda_{\min}(\widehat{\Sigma}) \cdot \lambda_{\min}(\Sigma)} \|\Sigma - \widehat{\Sigma}\|_2 \le \frac{C\sqrt{\log n/n}}{\left(\lambda_{\min}(\Sigma) - C\sqrt{\log n/n}\right) \cdot \lambda_{\min}(\Sigma)}.$$

Then we have

$$\mathbb{P}(\mathcal{G}_3) \ge 1 - n^{-c}. \tag{121}$$

<u>Control of  $\mathcal{G}_2$ </u>. We shall focus on the analysis of  $\widehat{\gamma}_j - \gamma_j^*$  and the analysis of  $\widehat{\Gamma}_j - \Gamma_j^*$  is similar. We apply the expression (42) and establish

$$\frac{\widehat{\gamma}_{j} - \gamma_{j}^{*}}{\sqrt{\mathbf{V}_{jj}^{\gamma}/n}} = \frac{\widehat{\Omega}_{j \cdot n}^{\mathsf{T}} \frac{1}{n} W^{\mathsf{T}} \delta}{\sqrt{\mathbf{V}_{jj}^{\gamma}/n}} = \frac{\Omega_{j \cdot n}^{\mathsf{T}} \frac{1}{n} W^{\mathsf{T}} \delta}{\sqrt{\mathbf{V}_{jj}^{\gamma}/n}} + \frac{(\widehat{\Omega}_{j \cdot} - \Omega_{j \cdot})^{\mathsf{T}} \frac{1}{n} W^{\mathsf{T}} \delta}{\sqrt{\mathbf{V}_{jj}^{\gamma}/n}}.$$
(122)

By Lemma 1, we have

$$\Omega_{j\cdot}^{\mathsf{T}} \frac{1}{n} W^{\mathsf{T}} \delta / \sqrt{\mathbf{V}_{jj}^{\gamma}/n} \stackrel{d}{\to} N(0,1).$$

On the event  $\mathcal{G}_1 \cap \mathcal{G}_3$ , we apply the decomposition (120) together with (43), (118) and (122) and establish

$$\mathbb{P}\left(\max_{1\leq j\leq p_z} |\widehat{\gamma}_j - \gamma_j^*| / \sqrt{\mathbf{V}_{jj}^{\gamma}/n} \leq C(\log n)^{1/4}\right) \geq 1 - \exp(-c\sqrt{\log n}).$$

We can apply a similar argument to control  $\widehat{\Gamma}_j - \Gamma_j^*$  and then establish

$$\mathbb{P}(\mathcal{G}_2) \ge 1 - \exp(-c\sqrt{\log n}).$$
(123)

By a similar argument, for the fixed p setting, we can establish

$$\mathbb{P}\left(\|\Psi^* - \widehat{\Psi}\|_1 + \|\psi^* - \widehat{\psi}\|_1 \le C \frac{(\log n)^{1/4}}{\sqrt{n}}\right) \ge 1 - \exp(-c\sqrt{\log n}).$$
(124)

Control of  $\mathcal{G}_4$ . We shall control the difference  $\|\widehat{\mathbf{C}} - \mathbf{C}\|_2$  and the upper bounds for  $\|\widehat{\mathbf{V}}^{\Gamma} - \mathbf{V}^{\Gamma}\|_2$  and  $\|\widehat{\mathbf{V}}^{\gamma} - \mathbf{V}^{\gamma}\|_2$  can be established in a similar way. Define  $A = \mathbf{E}\epsilon_i \delta_i W_i \cdot W_i^{\mathsf{T}}$  and  $\widehat{A} = \frac{1}{n} \sum_{i=1}^n \widehat{\epsilon}_i \widehat{\delta}_i W_i \cdot W_i^{\mathsf{T}}$ . We first control  $\|\widehat{A} - A\|_2$ . Note that  $\widehat{\epsilon}_i = \epsilon_i + Z_{i\cdot}^{\mathsf{T}}(\Gamma^* - \widehat{\Gamma}) + X_{i\cdot}^{\mathsf{T}}(\Psi^* - \widehat{\Psi})$  and  $\widehat{\delta}_i = \delta_i + Z_{i\cdot}^{\mathsf{T}}(\gamma^* - \widehat{\gamma}) + X_{i\cdot}^{\mathsf{T}}(\psi^* - \widehat{\Psi})$ .

For  $u \in \mathbb{R}^p$ , we define  $U_i = u^{\mathsf{T}} W_i$  and decompose the error  $u^{\mathsf{T}} (\widehat{A} - A) u$  as

$$\begin{split} &\frac{1}{n}\sum_{i=1}^{n}\epsilon_{i}\delta_{i}U_{i}^{2}-\mathbf{E}\epsilon_{i}\delta_{i}U_{i}^{2}+\frac{1}{n}\sum_{i=1}^{n}\epsilon_{i}\left(Z_{i}^{\mathsf{T}}(\gamma^{*}-\widehat{\gamma})+X_{i}^{\mathsf{T}}(\psi^{*}-\widehat{\psi})\right)U_{i}^{2}\\ &+\frac{1}{n}\sum_{i=1}^{n}\delta_{i}\left(Z_{i}^{\mathsf{T}}(\Gamma^{*}-\widehat{\Gamma})+X_{i}^{\mathsf{T}}(\Psi^{*}-\widehat{\Psi})\right)U_{i}^{2}\\ &+\frac{1}{n}\sum_{i=1}^{n}\left(Z_{i}^{\mathsf{T}}(\gamma^{*}-\widehat{\gamma})+X_{i}^{\mathsf{T}}(\psi^{*}-\widehat{\psi})\right)\left(Z_{i}^{\mathsf{T}}(\Gamma^{*}-\widehat{\Gamma})+X_{i}^{\mathsf{T}}(\Psi^{*}-\widehat{\Psi})\right)U_{i}^{2}.\end{split}$$

Since  $\epsilon, \delta_i$  and  $Z_i$ . and  $X_i$ . are Sub-gaussian random variables, then with probability larger than  $1 - n^{-c}$ ,  $\max_{1 \le i \le n} \max\{|\epsilon_i|, |\delta_i|, \|Z_{i\cdot}\|_{\infty}, \|X_{i\cdot}\|_{\infty}\} \le C\sqrt{\log n}$  where C > 0and c > 0 are positive constants independent of n. Together with (124), we establish that, with probability larger than  $1 - \exp(-c\sqrt{\log n})$ , we have

$$\left| u^{\mathsf{T}}(\widehat{A} - A)u - \left(\frac{1}{n}\sum_{i=1}^{n}\epsilon_{i}\delta_{i}U_{i}^{2} - \mathbf{E}\epsilon_{i}\delta_{i}U_{i}^{2}\right) \right| \leq C\frac{(\log n)^{3/2}}{\sqrt{n}} \cdot \frac{1}{n}\sum_{i=1}^{n}U_{i}^{2} \leq C\frac{(\log n)^{3/2}}{\sqrt{n}},\tag{125}$$

where the last inequality follows from (119).

We define  $\mathcal{H}_i = \{\max\{|\epsilon_i|, |\delta_i|\} \le 2\sqrt{\log n}\}$  and we have  $\mathbb{P}(\bigcap_{i=1}^n \mathcal{H}_i) \ge 1 - Cn^{-1}$  for some positive constant C > 0. We decompose  $\frac{1}{n} \sum_{i=1}^n \epsilon_i \delta_i U_i^2 - \mathbf{E} \epsilon_i \delta_i U_i^2$  as

$$\frac{1}{n}\sum_{i=1}^{n}\epsilon_{i}\delta_{i}U_{i}^{2}\cdot\mathcal{H}_{i}-\mathbf{E}\epsilon_{i}\delta_{i}U_{i}^{2}\cdot\mathcal{H}_{i}+\frac{1}{n}\sum_{i=1}^{n}\epsilon_{i}\delta_{i}U_{i}^{2}\cdot\mathcal{H}_{i}^{c}-\mathbf{E}\epsilon_{i}\delta_{i}U_{i}^{2}\cdot\mathcal{H}_{i}^{c}$$

Since  $\epsilon_i$  and  $\delta_i$  are sub-gaussian,  $\mathbb{P}\left(\frac{1}{n}\sum_{i=1}^{n}\epsilon_i\delta_iU_i^2\cdot\mathcal{H}_i^c\neq 0\right)\leq Cn^{-1}$ , for some positive constant C>0. Note that  $\mathbf{E}\epsilon_i\delta_iU_i^2\cdot\mathcal{H}_i^c\leq\sqrt{\mathbf{E}\epsilon_i^2\delta_i^2U_i^4}\sqrt{\mathbb{P}(\mathcal{H}_i^c)}\leq Cn^{-1}$  for some positive constant C>0. Since  $\frac{1}{4\log n}|\epsilon_i\delta_i|\cdot\mathcal{H}_i\leq 1$ , we generalize (5.25) in Vershynin (2012) and establish

$$\mathbb{P}\left(\max_{u\in\mathbb{R}^{p},\|u\|_{2}=1}\frac{1}{4\log n}\left(\frac{1}{n}\sum_{i=1}^{n}\epsilon_{i}\delta_{i}U_{i}^{2}\cdot\mathcal{H}_{i}-\mathbf{E}\epsilon_{i}\delta_{i}U_{i}^{2}\cdot\mathcal{H}_{i}\right)\leq C\sqrt{\frac{p+\log n}{n}}\right)\geq1-n^{-c},$$

for some positive constant c > 0. Combined with (125), we have

$$\mathbb{P}\left(\|\widehat{\mathbf{C}} - \mathbf{C}\|_{2} \le C \frac{(\log n)^{3/2}}{\sqrt{n}}\right) \ge 1 - \exp(-c\sqrt{\log n}),\tag{126}$$

for some positive constants C > 0 and c > 0. Note that

$$\begin{aligned} \|\widehat{\mathbf{C}} - \mathbf{C}\|_{2} &\leq \left\|\widehat{\Sigma}^{-1}\widehat{A}\widehat{\Sigma}^{-1} - \Sigma^{-1}A\Sigma^{-1}\right\|_{2} \\ &\leq \|\widehat{\Sigma}^{-1} - \Sigma^{-1}\|_{2}\|\widehat{A}\|_{2}\|\widehat{\Sigma}^{-1}\|_{2} + \|\Sigma^{-1}\|_{2}\|\widehat{A} - A\|_{2}\|\widehat{\Sigma}^{-1}\|_{2} + \|\Sigma^{-1}\|_{2}\|A\|_{2}\|\widehat{\Sigma}^{-1} - \Sigma^{-1}\|_{2}. \end{aligned}$$

On the event  $\mathcal{G}_3$ , we apply (126) and (44) and establish

$$\mathbb{P}(\mathcal{G}_3) \ge 1 - \exp(-c\sqrt{\log n}). \tag{127}$$

Control of  $\mathcal{G}_5$ . Recall that  $\widehat{\mathcal{S}}$  is defined in (11) and  $\mathcal{S}_{\text{str}}$  is defined in (12). Then for  $j \in \mathcal{S}_{\text{str}}$ , on the event  $\mathcal{G}_2 \cap \mathcal{G}_4$ , if  $\sqrt{\log n} > C(\log n)^{1/4}$ , we have

$$|\widehat{\gamma}_j| \ge \sqrt{\log n} \cdot \sqrt{\widehat{\mathbf{V}}_{jj}^{\gamma}/n},$$

that is  $\mathcal{S}_{str} \subset \widehat{\mathcal{S}}$ . Furthermore, for  $j \in \widehat{\mathcal{S}}$ , on the event  $\mathcal{G}_2 \cap \mathcal{G}_4$ , we have

$$|\gamma_j^*| \ge (\sqrt{\log n} - C(\log n)^{1/4}) \cdot \sqrt{\widehat{\mathbf{V}}_{jj}^{\gamma}/n}$$

that is  $\widehat{\mathcal{S}} \subset \mathcal{S}^0$ . Hence, we have

$$\mathbb{P}(\mathcal{G}_4 \cap \mathcal{G}_5) \ge \mathbb{P}\left(\mathcal{G}_2 \cap \mathcal{G}_4 \cap \mathcal{G}_3\right).$$
(128)

Control of events  $\mathcal{G}_6$  and  $\mathcal{G}_7$ . On the event  $\mathcal{G}_2 \cap \mathcal{G}_4 \cap \mathcal{G}_5$ , for  $j \in \mathcal{S}^0$ 

$$\left|\frac{\widehat{\gamma}_j}{\gamma_j^*} - 1\right| \le \frac{C(\log n)^{1/4} \sqrt{\mathbf{V}_{jj}^{\gamma}/n}}{(\sqrt{\log n} - C(\log n)^{1/4}) \sqrt{\widehat{\mathbf{V}}_{jj}^{\gamma}/n}} \lesssim \frac{1}{(\log n)^{1/4}},$$

and hence

$$\max_{j \in \mathcal{S}^0} \left| \frac{\gamma_j^*}{\widehat{\gamma}_j} - 1 \right| \lesssim \frac{1}{(\log n)^{1/4}}.$$
(129)

By the decomposition

$$\begin{aligned} (\widehat{\gamma}_k/\widehat{\gamma}_j - \gamma_k^*/\gamma_j^*)\gamma_j^* = &(\widehat{\gamma}_k - \gamma_k^*)\frac{\gamma_j^*}{\widehat{\gamma}_j} + \gamma_k^* \left(\frac{\gamma_j^*}{\widehat{\gamma}_j} - 1\right) \\ = &\left(\frac{\widehat{\gamma}_k}{\gamma_k^*} - 1\right) \cdot \gamma_k^* \cdot \frac{\gamma_j^*}{\widehat{\gamma}_j} + \gamma_k^* \left(\frac{\gamma_j^*}{\widehat{\gamma}_j} - 1\right), \end{aligned}$$

we apply (129) and establish

$$\left| (\widehat{\gamma}_k / \widehat{\gamma}_j - \gamma_k^* / \gamma_j^*) \gamma_j^* \right| \lesssim \frac{|\gamma_k^*|}{(\log n)^{1/4}} \quad \text{and} \quad \left| \frac{\widehat{\gamma}_k}{\widehat{\gamma}_j} - \frac{\gamma_k^*}{\gamma_j^*} \right| \lesssim \left| \frac{\gamma_k^*}{\gamma_j^*} \right| \cdot \frac{1}{(\log n)^{1/4}}.$$

That is, the event  $\mathcal{G}_6$  holds and

$$\mathbb{P}(\mathcal{G}_6) \ge \mathbb{P}(\mathcal{G}_2 \cap \mathcal{G}_4 \cap \mathcal{G}_5).$$
(130)

By the decomposition

$$(\widehat{\Gamma}_j/\widehat{\gamma}_j - \Gamma_j^*/\gamma_j^*)\gamma_j^* = (\widehat{\Gamma}_j - \Gamma_j^*)\frac{\gamma_j^*}{\widehat{\gamma}_j} + \Gamma_j^*\left(\frac{\gamma_j^*}{\widehat{\gamma}_j} - 1\right),$$

we apply (129) and establish on the event  $\mathcal{G}_2$  that

$$\left| (\widehat{\Gamma}_j / \widehat{\gamma}_j - \Gamma_j^* / \gamma_j^*) \gamma_j^* \right| \le C \sqrt{\mathbf{V}_{jj}^{\Gamma} / n} (\log n)^{1/4} + \left| \Gamma_j^* \right| \frac{1}{(\log n)^{1/4}}.$$

Hence, for  $j \in \mathcal{S}^0$ , we have  $\left|\widehat{\Gamma}_j/\widehat{\gamma}_j - \Gamma_j^*/\gamma_j^*\right| \leq C\left(1 + \left|\Gamma_j^*/\gamma_j^*\right|\right) \frac{1}{(\log n)^{1/4}}$ . That is, the event  $\mathcal{G}_7$  holds and  $\mathbb{P}(\mathcal{G}_7) \geq \mathbb{P}(\mathcal{G}_2 \cap \mathcal{G}_4 \cap \mathcal{G}_5).$  (131)

We establish the lemma by combining 
$$(121)$$
,  $(123)$ ,  $(127)$ ,  $(128)$  and  $(131)$ .

# D.2. Proof of Lemma 2

Recall the definitions of  $\widehat{\mathbf{R}}(\beta)$  and  $\mathbf{R}(\beta)$  in (45). Note that  $\frac{\widehat{\Gamma}_j - \Gamma_j^* - \beta^*(\widehat{\gamma}_j - \gamma_j^*)}{\sqrt{\mathbf{R}_{jj}(\beta^*)/n}} \stackrel{d}{\to} N(0, 1)$ . Together with (46) and (51), we establish

$$\frac{\widehat{\Gamma}_j - \Gamma_j^* - \beta^* (\widehat{\gamma}_j - \gamma_j^*)}{\sqrt{\widehat{\mathbf{R}}_{jj}(\beta^*)/n}} \xrightarrow{d} N(0, 1).$$
(132)

For any  $\beta \in \mathcal{U}(a)$ , we have

$$\frac{\widehat{\Gamma}_{j} - \Gamma_{j}^{*} - \beta(\widehat{\gamma}_{j} - \gamma_{j}^{*})}{\sqrt{\widehat{\mathbf{R}}_{jj}(\beta)/n}} - \frac{\widehat{\Gamma}_{j} - \Gamma_{j}^{*} - \beta^{*}(\widehat{\gamma}_{j} - \gamma_{j}^{*})}{\sqrt{\mathbf{R}_{jj}(\beta^{*})/n}} = \frac{\widehat{\Gamma}_{j} - \Gamma_{j}^{*} - \beta^{*}(\widehat{\gamma}_{j} - \gamma_{j}^{*})}{\sqrt{\widehat{\mathbf{R}}_{jj}(\beta^{*})/n}} \cdot \left(1 - \frac{\sqrt{\widehat{\mathbf{R}}_{jj}(\beta)/n}}{\sqrt{\overline{\mathbf{R}}_{jj}(\beta^{*})/n}}\right) - \frac{(\beta - \beta^{*})(\widehat{\gamma}_{j} - \gamma_{j}^{*})}{\sqrt{\widehat{\mathbf{R}}_{jj}(\beta)/n}}.$$
(133)

By the triangle inequality, we further establish

$$\left| \max_{\beta \in \mathcal{U}_{a}} \frac{\left| \widehat{\Gamma}_{j} - \Gamma_{j}^{*} - \beta(\widehat{\gamma}_{j} - \gamma_{j}^{*}) \right|}{\sqrt{\widehat{\mathbf{R}}_{jj}(\beta)/n}} - \frac{\left| \widehat{\Gamma}_{j} - \Gamma_{j}^{*} - \beta^{*}(\widehat{\gamma}_{j} - \gamma_{j}^{*}) \right|}{\sqrt{\mathbf{R}_{jj}(\beta^{*})/n}} \right|$$
$$\leq \max_{\beta \in \mathcal{U}_{a}} \left| \frac{\widehat{\Gamma}_{j} - \Gamma_{j}^{*} - \beta^{*}(\widehat{\gamma}_{j} - \gamma_{j}^{*})}{\sqrt{\widehat{\mathbf{R}}_{jj}(\beta^{*})/n}} \cdot \left( 1 - \frac{\sqrt{\widehat{\mathbf{R}}_{jj}(\beta)/n}}{\sqrt{\mathbf{R}_{jj}(\beta^{*})/n}} \right) - \frac{(\beta - \beta^{*})(\widehat{\gamma}_{j} - \gamma_{j}^{*})}{\sqrt{\widehat{\mathbf{R}}_{jj}(\beta)/n}} \right|.$$

By applying (50), (46), (51), and (132), we obtain

$$\left|\max_{\beta \in \mathcal{U}_a} \frac{\left|\widehat{\Gamma}_j - \Gamma_j^* - \beta(\widehat{\gamma}_j - \gamma_j^*)\right|}{\sqrt{\widehat{\mathbf{R}}_{jj}(\beta)/n}} - \frac{\left|\widehat{\Gamma}_j - \Gamma_j^* - \beta^*(\widehat{\gamma}_j - \gamma_j^*)\right|}{\sqrt{\mathbf{R}_{jj}(\beta^*)/n}}\right| \xrightarrow{p} 0$$
(134)

Together with (132), we establish

$$\mathbb{P}\left[\max_{\beta \in \mathcal{U}(a)} \frac{|\widehat{\Gamma}_j - \Gamma_j^* - \beta(\widehat{\gamma}_j - \gamma_j^*)|}{\sqrt{(\widehat{\mathbf{V}}_{jj}^{\Gamma} + \beta^2 \widehat{\mathbf{V}}_{jj}^{\gamma} - 2\beta \widehat{\mathbf{C}}_{jj})/n}} \ge \Phi^{-1}\left(1 - \frac{\alpha}{2|\widehat{\mathcal{S}}|}\right)\right] \le \alpha/|\widehat{\mathcal{S}}|.$$

We further apply the union bound and establish

$$\mathbb{P}\left[\max_{\beta\in\mathcal{U}(a)}\max_{j\in\widehat{\mathcal{S}}}\frac{|\widehat{\Gamma}_{j}-\Gamma_{j}^{*}-\beta(\widehat{\gamma}_{j}-\gamma_{j}^{*})|}{\sqrt{(\widehat{\mathbf{V}}_{jj}^{\Gamma}+\beta^{2}\widehat{\mathbf{V}}_{jj}^{\gamma}-2\beta\widehat{\mathbf{C}}_{jj})/n}} \ge \Phi^{-1}\left(1-\frac{\alpha}{2|\widehat{\mathcal{S}}|}\right)\right] \\
\le \sum_{j\in\widehat{\mathcal{S}}}\mathbb{P}\left[\max_{\beta\in\mathcal{U}(a)}\frac{|\widehat{\Gamma}_{j}-\Gamma_{j}^{*}-\beta(\widehat{\gamma}_{j}-\gamma_{j}^{*})|}{\sqrt{(\widehat{\mathbf{V}}_{jj}^{\Gamma}+\beta^{2}\widehat{\mathbf{V}}_{jj}^{\gamma}-2\beta\widehat{\mathbf{C}}_{jj})/n}} \ge \Phi^{-1}\left(1-\frac{\alpha}{2|\widehat{\mathcal{S}}|}\right)\right] \le \alpha.$$
(135)

This implies  $\liminf_{n\to\infty} \mathbb{P}(\mathcal{E}_0(\alpha)) \ge 1 - \alpha$ . Note that  $\widehat{\Gamma}_j - \beta \widehat{\gamma}_j - \pi_j^* = \widehat{\Gamma}_j - \Gamma_j^* - \beta (\widehat{\gamma}_j - \gamma_j^*) - (\beta^* - \beta) \gamma_j^*$ . Similarly to (133), we have

$$\frac{\widehat{\Gamma}_{j} - \beta\widehat{\gamma}_{j} - \pi_{j}^{*}}{\sqrt{\widehat{\mathbf{R}}_{jj}(\beta)/n}} - \frac{\widehat{\Gamma}_{j} - \Gamma_{j}^{*} - \beta^{*}(\widehat{\gamma}_{j} - \gamma_{j}^{*})}{\sqrt{\mathbf{R}_{jj}(\beta^{*})/n}} \\
= \frac{\widehat{\Gamma}_{j} - \Gamma_{j}^{*} - \beta^{*}(\widehat{\gamma}_{j} - \gamma_{j}^{*})}{\sqrt{\widehat{\mathbf{R}}_{jj}(\beta^{*})/n}} \cdot \left(1 - \frac{\sqrt{\widehat{\mathbf{R}}_{jj}(\beta)/n}}{\sqrt{\mathbf{R}_{jj}(\beta^{*})/n}}\right) - \frac{(\beta - \beta^{*})(\widehat{\gamma}_{j} - \gamma_{j}^{*})}{\sqrt{\widehat{\mathbf{R}}_{jj}(\beta)/n}} + \frac{(\beta - \beta^{*})\gamma_{j}^{*}}{\sqrt{\widehat{\mathbf{R}}_{jj}(\beta)/n}}.$$

Applying the similar argument as (134) and (135), we establish  $\liminf_{n\to\infty} \mathbb{P}(\widetilde{\mathcal{E}}_0(\alpha)) \geq$  $1 - \alpha$  since  $n^{1/2-a} \ll \Phi^{-1} \left( 1 - \frac{\alpha}{2|\widehat{\mathcal{S}}|} \right)$ .

**D.3.** Proof of Lemma 4 We shall establish the lower bound for  $SE(\widehat{\pi}_k^{[j]})$  in (98).

$$\mathbf{R}_{k,k}^{[j]} + \frac{[\gamma_k^*]^2}{[\gamma_j^*]^2} \mathbf{R}_{j,j}^{[j]} - \frac{2\gamma_k^*}{\gamma_j^*} \mathbf{R}_{j,k}^{[j]} \ge \lambda_{\min} \left( \mathbf{R}_{\mathcal{J},\mathcal{J}}^{[j]} \right) \left( 1 + \frac{[\gamma_k^*]^2}{[\gamma_j^*]^2} \right), \tag{136}$$

where  $\mathcal{J} = \{j, k\}$ . For any  $||u||_2 = 1$  and  $u \in \mathbb{R}^2$ , we have

$$u^{\mathsf{T}}\mathbf{R}_{\mathcal{J},\mathcal{J}}^{[j]}u = u^{\mathsf{T}}\mathbf{V}_{\mathcal{J},\mathcal{J}}^{\Gamma}u + \left(\frac{\Gamma_{j}^{*}}{\gamma_{j}^{*}}\right)^{2}u^{\mathsf{T}}\mathbf{V}_{\mathcal{J},\mathcal{J}}^{\gamma}u - 2\frac{\Gamma_{j}^{*}}{\gamma_{j}^{*}}u^{\mathsf{T}}\mathbf{C}_{\mathcal{J},\mathcal{J}}u \geq \left[1 + \left(\frac{\Gamma_{j}^{*}}{\gamma_{j}^{*}}\right)^{2}\right]\lambda_{\min}(\operatorname{Cov}).$$

Combined with (136) and (43), we establish (98).

We now establish the asymptotic normality of  $\mathcal{M}_k^{[j]}$ . Note that

$$\left(\widehat{\Omega}_{k\cdot} - \frac{\gamma_k^*}{\gamma_j^*}\widehat{\Omega}_{j\cdot}\right)^{\mathsf{T}} \frac{1}{n} W^{\mathsf{T}} \left(\epsilon - \frac{\Gamma_j^*}{\gamma_j^*}\delta\right) = \left(\Omega_{k,\cdot} - \frac{\gamma_k^*}{\gamma_j^*}\Omega_{j,\cdot}\right)^{\mathsf{T}} \frac{1}{n} W^{\mathsf{T}} \left(\epsilon - \frac{\Gamma_j^*}{\gamma_j^*}\delta\right) + \left(\widehat{\Omega}_{k\cdot} - \Omega_{k,\cdot}\right)^{\mathsf{T}} \frac{1}{n} W^{\mathsf{T}} \left(\epsilon - \frac{\Gamma_j^*}{\gamma_j^*}\delta\right) - \left(\widehat{\Omega}_{j\cdot} - \Omega_{j,\cdot}\right)^{\mathsf{T}} \frac{1}{n} W^{\mathsf{T}} \left(\epsilon - \frac{\Gamma_j^*}{\gamma_j^*}\delta\right) \cdot \frac{\gamma_k^*}{\gamma_j^*}.$$
(137)

On the event  $\mathcal{G}$ , we have

$$\left| \left( \widehat{\Omega}_{k\cdot} - \Omega_{k,\cdot} \right)^{\mathsf{T}} \frac{1}{n} W^{\mathsf{T}} \left( \epsilon - \frac{\Gamma_j^*}{\gamma_j^*} \delta \right) + \frac{\gamma_k^*}{\gamma_j^*} \left( \widehat{\Omega}_{j\cdot} - \Omega_{j,\cdot} \right)^{\mathsf{T}} \frac{1}{n} W^{\mathsf{T}} \left( \epsilon - \frac{\Gamma_j^*}{\gamma_j^*} \delta \right) \right|$$

$$\lesssim \frac{\log n}{n} \left( 1 + \left| \frac{\gamma_k^*}{\gamma_j^*} \right| \right) \left( 1 + \left| \frac{\Gamma_j^*}{\gamma_j^*} \right| \right).$$

Combined with (98), we have

$$\frac{1}{\operatorname{SE}(\widehat{\pi}_{k}^{[j]})} \left| \left( \widehat{\Omega}_{k\cdot} - \Omega_{k,\cdot} \right)^{\mathsf{T}} \frac{1}{n} W^{\mathsf{T}} \left( \epsilon - \frac{\Gamma_{j}^{*}}{\gamma_{j}^{*}} \delta \right) + \frac{\gamma_{k}^{*}}{\gamma_{j}^{*}} \left( \widehat{\Omega}_{j\cdot} - \Omega_{j,\cdot} \right)^{\mathsf{T}} \frac{1}{n} W^{\mathsf{T}} \left( \epsilon - \frac{\Gamma_{j}^{*}}{\gamma_{j}^{*}} \delta \right) \right| \lesssim \frac{\log n}{\sqrt{n}}.$$

Together with  $\frac{1}{\operatorname{SE}(\widehat{\pi}_k^{[j]})} \left(\Omega_{k,\cdot} - \frac{\gamma_k^*}{\gamma_j^*}\Omega_{j,\cdot}\right)^{\mathsf{T}} \frac{1}{n}W^{\mathsf{T}} \left(\epsilon - \frac{\Gamma_j^*}{\gamma_j^*}\delta\right) \xrightarrow{d} N(0,1)$ , we apply the decomposition (137) and establish (97).

We now establish the consistency of  $\widehat{SE}(\widehat{\pi}_{k}^{[j]})$ . We control the difference between  $\widehat{\mathbf{R}}^{[j]}$ and  $\mathbf{R}^{[j]} = \mathbf{V}^{\Gamma} + (\beta^{[j]})^{2} \mathbf{V}^{\gamma} - 2\beta^{[j]} \mathbf{C}$ . On the event  $\mathcal{G}_{4}$ , we have

$$\max_{j,k\in\widehat{\mathcal{S}}} \left| \widehat{\mathbf{R}}_{j,k}^{[j]} - \mathbf{R}_{j,k}^{[j]} \right| \lesssim \frac{(\log n)^{3/2}}{\sqrt{n}} \left( (\beta^{[j]})^2 + 1 \right) + \left| \widehat{\beta}^{[j]} - \beta^{[j]} \right| \cdot \left( 1 + \left| \beta^{[j]} \right| \right) + (\widehat{\beta}^{[j]} - \beta^{[j]})^2.$$
(138)

Then we have the following upper bound for  $n \cdot \left| \widehat{\operatorname{SE}}^2(\widehat{\pi}_k^{[j]}) - \operatorname{SE}^2(\widehat{\pi}_k^{[j]}) \right|$ 

$$C \max_{j,k\in\widehat{\mathcal{S}}} \left| \widehat{\mathbf{R}}_{j,k}^{[j]} - \mathbf{R}_{j,k}^{[j]} \right| \cdot \left( 1 + \left( \frac{\widehat{\gamma}_k}{\widehat{\gamma}_j} \right)^2 \right) + C \max_{j,k\in\widehat{\mathcal{S}}} \left| \mathbf{R}_{j,k}^{[j]} \right| \cdot \left( \left| \left( \frac{\widehat{\gamma}_k}{\widehat{\gamma}_j} \right)^2 - \left( \frac{\gamma_k^*}{\gamma_j^*} \right)^2 \right| + \left| \frac{\widehat{\gamma}_k}{\widehat{\gamma}_j} - \frac{\gamma_k^*}{\gamma_j^*} \right| \right).$$
(139)

On the event  $\mathcal{G}_6 \cap \mathcal{G}_7$ , we apply (138) and establish

$$\max_{j,k\in\widehat{\mathcal{S}}} \left| \widehat{\mathbf{R}}_{j,k}^{[j]} - \mathbf{R}_{j,k}^{[j]} \right| \cdot \left( 1 + \left( \frac{\widehat{\gamma}_k}{\widehat{\gamma}_j} \right)^2 \right) \lesssim \left( 1 + \left( \frac{\Gamma_j^*}{\gamma_j^*} \right)^2 \right) \cdot \left( 1 + \left( \frac{\gamma_k^*}{\gamma_j^*} \right)^2 \right) \frac{1}{(\log n)^{1/4}}.$$
(140)

Note that

$$\mathbf{R}_{j,k}^{[j]} = u^{\mathsf{T}} \mathbf{V}_{j,k}^{\Gamma} + \left(\frac{\Gamma_j^*}{\gamma_j^*}\right)^2 \mathbf{V}_{j,k}^{\gamma} - 2\frac{\Gamma_j^*}{\gamma_j^*} \mathbf{C}_{j,k} \le \left[1 + \left(\frac{\Gamma_j^*}{\gamma_j^*}\right)^2\right] \lambda_{\max}(\operatorname{Cov})$$
$$\le \left[1 + \left(\frac{\Gamma_j^*}{\gamma_j^*}\right)^2\right] C_1 \cdot \lambda_{\max}(\Sigma^{-1}).$$

where the least inequality follows from (44). On the event  $\mathcal{G}_6$ , we have

$$\max_{j,k\in\widehat{\mathcal{S}}} \left| \mathbf{R}_{j,k}^{[j]} \right| \cdot \left( \left| \left( \frac{\widehat{\gamma}_k}{\widehat{\gamma}_j} \right)^2 - \left( \frac{\gamma_k^*}{\gamma_j^*} \right)^2 \right| + \left| \frac{\widehat{\gamma}_k}{\widehat{\gamma}_j} - \frac{\gamma_k^*}{\gamma_j^*} \right| \right) \lesssim \left[ 1 + \left( \frac{\Gamma_j^*}{\gamma_j^*} \right)^2 \right] \left( 1 + \left( \frac{\gamma_k^*}{\gamma_j^*} \right)^2 \right) \frac{1}{(\log n)^{1/4}}$$

Together with the error decomposition (139) and the inequalities (140) and (98), we establish (99).

#### E. Additional Numerical Results

# E.1. Additional Simulation Results for Settings S1 to S5

We present the extra simulation results for settings **S1** to **S5**. In Table E.1, we report the coverage and length properties of different CIs for Settings **S1** to **S5** with  $\tau = 0.4$ .

We also consider the heteroscedastic errors demonstrate the robustness of our method. For  $1 \le i \le n$ , generate  $\delta_i \sim N(0, 1)$  and

$$e_i = 0.3\delta_i + \sqrt{[1 - 0.3^2]/[0.86^4 + 1.38072^2]} (1.38072 \cdot \tau_{1,i} + 0.86^2 \cdot \tau_{2,i}),$$
(141)

where conditioning on  $Z_i$ ,  $\tau_{1,i} \sim N(0, [0.5 \cdot Z_{i,1}^2 + 0.25]^2)$ ,  $\tau_{2,i} \sim N(0, 1)$ , and  $\tau_{1,i}$  and  $\tau_{2,i}$  are independent of  $\delta_i$ . In Table E.2, we report the coverage and length properties of different CIs for Settings **S1** to **S5** with heteroscedastic errors and  $\tau = 0.2$ . In Table E.3, we report the coverage and length properties of different CIs for Settings **S1** to **S5** with heteroscedastic errors and  $\tau = 0.2$ . In Table E.3, we report the coverage and length properties of different CIs for Settings **S1** to **S5** with heteroscedastic errors and  $\tau = 0.4$ .

The main observation is similar to those in Section 7 in the main paper, which is summarized in the following.

- (a) The CIs by TSHT (Guo et al., 2018) and CIIV (Windmeijer et al., 2021) achieve the 95% coverage level for a large sample size and a relatively large violation level, such as n = 5000 and  $\tau = 0.4$ . For many settings with  $\tau = 0.2$ , the CIs by TSHT and CIIV do not even have coverage when n = 5000. The CI by CIIV is more robust in the sense that its validity may require a smaller sample size than TSHT.
- (b) The CIs by the Union method (Kang et al., 2020) with  $\bar{s} = p_z 1$  (assuming there are two valid IVs) achieve the desired coverage levels for all settings. The CIs by the Union method with  $\bar{s} = \lceil p_z/2 \rceil$  (assuming the majority rule) do not achieve the desired coverage level, except for the setting **S1** where the majority rule holds.
- (c) Among all CIs achieving the desired coverage level, the sampling CIs are typically the shortest CIs achieving the desired coverage levels. Both searching and sampling CIs are in general shorter than the CIs by the Union method. The sampling CI can have a comparable length to the oracle bias-aware confidence interval.

Empirical Coverage of Confidence Intervals for  $\tau = 0.4$ 

				inicar c	overage		nuence .			- 0.1		
		Ora	ıcle				ching		pling		Un	ion
Set	n	TSLS	BA	TSHT	CIIV	$\widehat{\mathcal{V}}^{\text{TSHT}}$	$\widehat{\mathcal{V}}^{\texttt{CIIV}}$	$\widehat{\mathcal{V}}^{\mathtt{TSHT}}$	$\widehat{\mathcal{V}}^{\texttt{CIIV}}$	Check	$p_z - 1$	$\lceil p_z/2 \rceil$
	500	0.95	0.95	0.79	0.82	1.00	1.00	1.00	1.00	1.00	1.00	0.97
S1	1000	0.94	0.95	0.89	0.89	1.00	1.00	1.00	1.00	1.00	1.00	0.95
51	2000	0.96	0.96	0.96	0.95	1.00	1.00	1.00	1.00	1.00	1.00	0.95
	5000	0.94	0.95	0.94	0.94	1.00	1.00	1.00	1.00	1.00	1.00	0.96
	500	0.95	0.95	0.72	0.72	0.97	0.98	0.96	0.96	0.98	1.00	0.00
S2	1000	0.94	0.93	0.79	0.87	0.98	1.00	0.98	0.99	0.99	1.00	0.00
54	2000	0.94	0.96	0.92	0.93	1.00	1.00	1.00	1.00	1.00	1.00	0.00
	5000	0.96	0.95	0.96	0.95	1.00	1.00	1.00	1.00	1.00	1.00	0.00
	500	0.95	0.93	0.67	0.71	0.90	0.96	0.91	0.94	0.97	1.00	0.26
S3	1000	0.94	0.93	0.71	0.83	0.94	0.99	0.94	0.98	0.94	1.00	0.01
55	2000	0.94	0.93	0.88	0.91	0.99	1.00	0.99	1.00	1.00	1.00	0.00
	5000	0.96	0.98	0.96	0.95	1.00	1.00	1.00	1.00	1.00	1.00	0.00
	500	0.95	0.96	0.53	0.53	0.90	0.83	0.89	0.81	0.75	0.95	0.00
<b>S4</b>	1000	0.94	0.91	0.64	0.84	0.98	0.93	0.97	0.92	0.75	0.94	0.00
54	2000	0.93	0.95	0.88	0.92	0.98	0.98	0.97	0.96	0.94	0.94	0.00
	5000	0.95	0.99	0.94	0.94	0.98	0.98	0.98	0.98	0.99	0.94	0.00
	500	0.95	0.96	0.19	0.45	0.59	0.74	0.61	0.73	0.61	0.95	0.00
S5	1000	0.94	0.89	0.30	0.77	0.96	0.85	0.96	0.84	0.44	0.94	0.00
50	2000	0.93	0.94	0.74	0.91	0.99	0.98	0.97	0.97	0.78	0.94	0.00
	5000	0.95	0.99	0.94	0.94	0.98	0.98	0.98	0.98	0.99	0.94	0.00

			Ave	erage L	engths o	of Confi	dence Ir	tervals	for $\tau =$	0.4		
		Ora	ıcle			Sear	ching		pling		Un	ion
Set	n	TSLS	BA	TSHT	CIIV	$\widehat{\mathcal{V}}^{\text{TSHT}}$	$\widehat{\mathcal{V}}^{\texttt{CIIV}}$	$\widehat{\mathcal{V}}^{\text{TSHT}}$	$\widehat{\mathcal{V}}^{\texttt{CIIV}}$	Check	$p_{z} - 1$	$\lceil p_z/2 \rceil$
	500	0.10	0.16	0.09	0.09	0.57	0.62	0.33	0.35	-	1.28	0.17
S1	1000	0.07	0.10	0.07	0.07	0.40	0.41	0.22	0.23	-	0.70	0.08
51	2000	0.05	0.05	0.05	0.05	0.29	0.29	0.16	0.16	-	0.41	0.05
	5000	0.03	0.03	0.03	0.03	0.18	0.18	0.10	0.10	-	0.25	0.03
	500	0.13	0.48	0.27	0.12	0.56	0.59	0.41	0.37	-	2.58	0.00
S2	1000	0.09	0.33	0.16	0.09	0.37	0.39	0.23	0.24	-	1.49	0.00
132	2000	0.06	0.09	0.07	0.07	0.27	0.27	0.16	0.16	-	0.73	0.00
	5000	0.04	0.04	0.04	0.04	0.17	0.17	0.10	0.10	-	0.26	0.00
	500	0.13	0.53	0.21	0.13	0.61	0.64	0.53	0.41	-	1.90	0.04
S3	1000	0.09	0.44	0.21	0.09	0.42	0.41	0.31	0.26	-	1.40	0.00
33	2000	0.06	0.24	0.14	0.07	0.27	0.27	0.17	0.16	-	0.83	0.00
	5000	0.04	0.05	0.04	0.04	0.17	0.17	0.10	0.10	-	0.33	0.00
	500	0.23	1.35	0.31	0.24	0.86	0.54	0.79	0.40	-	0.80	0.00
<b>S</b> 4	1000	0.16	1.14	0.18	0.16	0.64	0.32	0.58	0.23	-	0.34	0.00
134	2000	0.11	0.46	0.11	0.11	0.27	0.21	0.22	0.16	-	0.14	0.00
	5000	0.07	0.12	0.07	0.07	0.14	0.14	0.11	0.11	-	0.08	0.00
	500	0.23	1.05	0.24	0.23	0.70	0.52	0.69	0.39	-	0.98	0.00
S5	1000	0.16	1.01	0.14	0.16	0.83	0.31	0.79	0.23	-	0.40	0.00
100	2000	0.11	0.52	0.11	0.11	0.34	0.21	0.30	0.16	-	0.15	0.00
	5000	0.07	0.14	0.07	0.07	0.14	0.14	0.11	0.10	-	0.08	0.00

Table E.1: Settings **S1** to **S5** with  $\tau = 0.4$  and homoscadastic errors. The columns indexed with TSLS, BA TSHT and CIIV represent the oracle TSLS CI with the knowledge of  $\mathcal{V}$ , the oracle bias-aware confidence interval, the CI by TSHT, and the CI by CIIV, respectively. Under the columns indexed with "Searching" (or "Sampling"), the columns indexed with  $\hat{\mathcal{V}}^{\text{TSHT}}$  and  $\hat{\mathcal{V}}^{\text{CIIV}}$  represent our proposed searching (or sampling) CI in Algorithm 3 with  $\hat{\mathcal{V}}^{\text{TSHT}}$  and  $\hat{\mathcal{V}}^{\text{CIIV}}$ , respectively. The column indexed with "Check" reports the proportion of simulations passing the Plurality rule check in Algorithm 3. The columns indexed with Union represent the union of TSLS estimators, which pass the Sargan test. The columns indexed with  $p_z - 1$  and  $\lceil p_z/2 \rceil$  correspond to the Union methods assuming two valid IVs and the majority rule, respectively.

		Empiri	cal Co	verage o	of Confi		ntervals			
		Ora	ncle				ching		pling	
Set	n	TSLS	BA	TSHT	CIIV	$\widehat{\mathcal{V}}^{\mathtt{TSHT}}$	$\widehat{\mathcal{V}}^{\texttt{CIIV}}$	$\widehat{\mathcal{V}}^{\mathtt{TSHT}}$	$\widehat{\mathcal{V}}^{\texttt{CIIV}}$	Check
	500	0.92	0.96	0.49	0.51	1.00	1.00	1.00	1.00	1.00
<b>S</b> 1	1000	0.94	0.98	0.38	0.61	1.00	1.00	1.00	0.99	1.00
51	2000	0.95	0.95	0.52	0.75	1.00	1.00	1.00	1.00	1.00
	5000	0.94	0.94	0.83	0.90	1.00	1.00	1.00	1.00	1.00
	500	0.95	0.95	0.58	0.41	1.00	1.00	0.99	1.00	1.00
<b>S2</b>	1000	0.92	0.95	0.47	0.45	1.00	1.00	0.98	0.98	1.00
54	2000	0.94	0.94	0.52	0.61	0.99	0.97	0.99	0.94	1.00
	5000	0.94	0.94	0.76	0.86	0.98	0.99	0.99	0.99	1.00
	500	0.95	0.96	0.65	0.52	0.99	0.99	0.98	0.98	1.00
<b>S</b> 3	1000	0.92	0.96	0.57	0.46	0.98	1.00	0.97	0.97	1.00
50	2000	0.94	0.95	0.60	0.61	0.98	0.97	0.97	0.94	1.00
	5000	0.94	0.95	0.76	0.86	0.98	0.99	0.99	0.99	1.00
	500	0.94	0.96	0.68	0.63	0.97	0.97	0.97	0.95	0.99
<b>S</b> 4	1000	0.96	0.99	0.54	0.45	0.98	0.94	0.98	0.94	0.99
54	2000	0.94	0.98	0.48	0.42	0.99	0.93	0.97	0.92	1.00
	5000	0.94	0.97	0.72	0.75	0.97	0.93	0.96	0.92	1.00
	500	0.94	0.97	0.47	0.37	0.83	0.86	0.84	0.81	0.98
S5	1000	0.96	0.97	0.33	0.33	0.55	0.75	0.67	0.73	0.98
50	2000	0.94	0.97	0.19	0.36	0.51	0.85	0.61	0.84	0.89
	5000	0.94	0.95	0.57	0.75	0.97	0.92	0.96	0.92	0.84

Uniform Inference with Invalid Instruments 35

Empirical Coverage of Confidence Intervals for  $\tau = 0.2$ 

Average Lengths of Confidence Intervals for  $\tau = 0.2$ 

		Ora	icle			Sear	ching	Sam	pling	
Set	n	TSLS	BA	TSHT	CIIV	$\widehat{\mathcal{V}}^{\mathtt{TSHT}}$	$\widehat{\mathcal{V}}^{\texttt{CIIV}}$	$\widehat{\mathcal{V}}^{\mathtt{TSHT}}$	$\widehat{\mathcal{V}}^{\texttt{CIIV}}$	Check
	500	0.10	0.18	0.09	0.09	0.63	0.65	0.37	0.37	-
S1	1000	0.08	0.16	0.06	0.07	0.44	0.47	0.27	0.28	-
51	2000	0.05	0.13	0.05	0.05	0.31	0.33	0.20	0.20	-
	5000	0.03	0.05	0.03	0.03	0.19	0.20	0.11	0.11	-
	500	0.15	0.28	0.17	0.11	0.64	0.65	0.41	0.41	-
<b>S2</b>	1000	0.11	0.27	0.15	0.09	0.43	0.47	0.30	0.31	-
54	2000	0.08	0.27	0.16	0.07	0.30	0.33	0.24	0.23	-
	5000	0.05	0.21	0.13	0.05	0.18	0.20	0.13	0.13	-
	500	0.15	0.27	0.13	0.11	0.63	0.68	0.45	0.42	-
S3	1000	0.11	0.25	0.13	0.09	0.43	0.46	0.32	0.31	-
55	2000	0.08	0.26	0.15	0.07	0.31	0.33	0.24	0.23	-
	5000	0.05	0.21	0.13	0.05	0.18	0.20	0.13	0.13	-
	500	0.32	0.60	0.31	0.21	0.69	0.70	0.61	0.59	-
<b>S</b> 4	1000	0.23	0.40	0.20	0.16	0.51	0.49	0.45	0.42	-
54	2000	0.16	0.30	0.17	0.13	0.36	0.32	0.32	0.28	-
	5000	0.10	0.22	0.13	0.10	0.21	0.18	0.19	0.15	-
	500	0.32	0.58	0.32	0.20	0.54	0.61	0.50	0.51	-
S5	1000	0.23	0.57	0.27	0.16	0.34	0.46	0.36	0.40	-
50	2000	0.16	0.49	0.18	0.13	0.27	0.32	0.28	0.28	-
	5000	0.10	0.31	0.12	0.10	0.25	0.18	0.24	0.15	-

Table E.2: Settings **S1** to **S5** with  $\tau = 0.2$  and heteroscedastic errors. The columns indexed with TSLS, BA TSHT and CIIV represent the oracle TSLS CI with the knowledge of  $\mathcal{V}$ , the oracle bias-aware confidence interval, the CI by TSHT, and the CI by CIIV, respectively. Under the columns indexed with "Searching" (or "Sampling"), the columns indexed with  $\widehat{\mathcal{V}}^{\text{TSHT}}$  and  $\widehat{\mathcal{V}}^{\text{CIIV}}$  represent our proposed searching (or sampling) CI in Algorithm 3 with  $\widehat{\mathcal{V}}^{\text{TSHT}}$  and  $\widehat{\mathcal{V}}^{\text{CIIV}}$ , respectively. The column indexed with "Check" reports the proportion of simulations passing the Plurality rule check in Algorithm 3. The columns indexed with Union represent the union of TSLS estimators, which pass the Sargan test. The columns indexed with  $p_z - 1$  and  $\lceil p_z/2 \rceil$  correspond to the Union methods assuming two valid IVs and the majority rule, respectively.

Empirical Coverage of Confidence Intervals for  $\tau = 0.4$ 

		<u> </u>		. 0				for $\tau =$		
		Ora	lcle				ching		pling	
Set	n	TSLS	BA	TSHT	CIIV	$\widehat{\mathcal{V}}^{\mathtt{TSHT}}$	$\widehat{\mathcal{V}}^{\texttt{CIIV}}$	$\widehat{\mathcal{V}}^{\mathtt{TSHT}}$	$\widehat{\mathcal{V}}^{\texttt{CIIV}}$	Check
	500	0.92	0.94	0.63	0.72	1.00	1.00	1.00	1.00	1.00
<b>S</b> 1	1000	0.94	0.94	0.80	0.86	1.00	1.00	1.00	1.00	1.00
51	2000	0.95	0.95	0.94	0.95	1.00	1.00	1.00	1.00	1.00
	5000	0.94	0.94	0.94	0.93	1.00	1.00	1.00	1.00	1.00
	500	0.95	0.96	0.68	0.60	0.97	0.98	0.97	0.96	1.00
<b>S2</b>	1000	0.92	0.95	0.77	0.78	0.98	0.98	0.98	0.97	1.00
54	2000	0.94	0.92	0.88	0.94	0.99	1.00	0.99	1.00	1.00
	5000	0.94	0.97	0.93	0.94	1.00	1.00	1.00	1.00	1.00
	500	0.95	0.94	0.72	0.60	0.92	0.97	0.92	0.95	0.97
<b>S</b> 3	1000	0.92	0.94	0.82	0.72	0.89	0.98	0.89	0.97	0.99
55	2000	0.94	0.93	0.86	0.93	0.98	1.00	0.98	1.00	0.99
	5000	0.94	0.97	0.92	0.94	1.00	1.00	1.00	1.00	1.00
	500	0.94	0.93	0.52	0.38	0.91	0.86	0.91	0.84	0.92
<b>S</b> 4	1000	0.96	0.92	0.69	0.70	0.98	0.93	0.97	0.91	0.92
54	2000	0.94	0.98	0.89	0.91	0.98	0.96	0.97	0.96	0.98
	5000	0.94	0.97	0.93	0.93	0.97	0.97	0.98	0.97	1.00
	500	0.94	0.99	0.28	0.21	0.38	0.60	0.49	0.58	0.91
S5	1000	0.96	1.00	0.17	0.52	0.55	0.73	0.57	0.72	0.64
50	2000	0.94	0.98	0.33	0.84	0.97	0.89	0.96	0.89	0.40
	5000	0.94	0.83	0.77	0.93	0.98	0.97	0.98	0.97	0.82
				igths of	Confid		ervals for			
		Ora					ching		pling	
Set		mara	D۸	TOUT	OTTU					
	n	TSLS	BA	TSHT	CIIV	$\widehat{\mathcal{V}}^{\mathtt{TSHT}}$	$\widehat{\mathcal{V}}^{\texttt{CIIV}}$	$\widehat{\mathcal{V}}^{\mathtt{TSHT}}$	$\widehat{\mathcal{V}}^{\texttt{CIIV}}$	Check
	500	0.10	0.23	0.10	0.10	0.62	0.68	0.39	0.39	Check -
	500 1000	0.10 0.08	0.23 0.13	0.10 0.08	0.10 0.07	0.62 0.42	0.68 0.45	$0.39 \\ 0.25$	0.39 0.26	
S1	$500 \\ 1000 \\ 2000$	$0.10 \\ 0.08 \\ 0.05$	$0.23 \\ 0.13 \\ 0.06$	$0.10 \\ 0.08 \\ 0.06$	$0.10 \\ 0.07 \\ 0.05$	$\begin{array}{c} 0.62 \\ 0.42 \\ 0.30 \end{array}$	$0.68 \\ 0.45 \\ 0.31$	$\begin{array}{c} 0.39 \\ 0.25 \\ 0.17 \end{array}$	0.39 0.26 0.18	-
	500 1000 2000 5000	$\begin{array}{c} 0.10 \\ 0.08 \\ 0.05 \\ 0.03 \end{array}$	$\begin{array}{c} 0.23 \\ 0.13 \\ 0.06 \\ 0.04 \end{array}$	$\begin{array}{c} 0.10 \\ 0.08 \\ 0.06 \\ 0.04 \end{array}$	$\begin{array}{c} 0.10 \\ 0.07 \\ 0.05 \\ 0.03 \end{array}$	$\begin{array}{c} 0.62 \\ 0.42 \\ 0.30 \\ 0.20 \end{array}$	$\begin{array}{c} 0.68 \\ 0.45 \\ 0.31 \\ 0.20 \end{array}$	$\begin{array}{c} 0.39 \\ 0.25 \\ 0.17 \\ 0.11 \end{array}$	0.39 0.26 0.18 0.11	-
	500 1000 2000 5000 500	$\begin{array}{c} 0.10 \\ 0.08 \\ 0.05 \\ 0.03 \\ 0.15 \end{array}$	$\begin{array}{c} 0.23 \\ 0.13 \\ 0.06 \\ 0.04 \\ 0.51 \end{array}$	$\begin{array}{c} 0.10 \\ 0.08 \\ 0.06 \\ 0.04 \\ 0.34 \end{array}$	$\begin{array}{c} 0.10 \\ 0.07 \\ 0.05 \\ 0.03 \\ 0.14 \end{array}$	$\begin{array}{c} 0.62 \\ 0.42 \\ 0.30 \\ 0.20 \\ 0.62 \end{array}$	$\begin{array}{c} 0.68 \\ 0.45 \\ 0.31 \\ 0.20 \\ 0.68 \end{array}$	$\begin{array}{c} 0.39 \\ 0.25 \\ 0.17 \\ 0.11 \\ 0.49 \end{array}$	$\begin{array}{c} 0.39\\ 0.26\\ 0.18\\ 0.11\\ 0.45 \end{array}$	- - - -
S1	500 1000 2000 5000 500 1000	$\begin{array}{c} 0.10 \\ 0.08 \\ 0.05 \\ 0.03 \\ 0.15 \\ 0.11 \end{array}$	$\begin{array}{c} 0.23 \\ 0.13 \\ 0.06 \\ 0.04 \\ 0.51 \\ 0.44 \end{array}$	$\begin{array}{c} 0.10 \\ 0.08 \\ 0.06 \\ 0.04 \\ 0.34 \\ 0.29 \end{array}$	$\begin{array}{c} 0.10 \\ 0.07 \\ 0.05 \\ 0.03 \\ 0.14 \\ 0.11 \end{array}$	$\begin{array}{c} 0.62 \\ 0.42 \\ 0.30 \\ 0.20 \\ 0.62 \\ 0.41 \end{array}$	$\begin{array}{r} 0.68\\ 0.45\\ 0.31\\ 0.20\\ \hline 0.68\\ 0.45\\ \end{array}$	$\begin{array}{c} 0.39 \\ 0.25 \\ 0.17 \\ 0.11 \\ 0.49 \\ 0.31 \end{array}$	$\begin{array}{r} 0.39\\ 0.26\\ 0.18\\ 0.11\\ 0.45\\ 0.29\\ \end{array}$	- - - -
	$     500 \\     1000 \\     2000 \\     5000 \\     500 \\     1000 \\     2000 $	$\begin{array}{c} 0.10\\ 0.08\\ 0.05\\ 0.03\\ 0.15\\ 0.11\\ 0.08\\ \end{array}$	$\begin{array}{c} 0.23 \\ 0.13 \\ 0.06 \\ 0.04 \\ 0.51 \\ 0.44 \\ 0.26 \end{array}$	$\begin{array}{c} 0.10 \\ 0.08 \\ 0.06 \\ 0.04 \\ 0.34 \\ 0.29 \\ 0.14 \end{array}$	$\begin{array}{c} 0.10 \\ 0.07 \\ 0.05 \\ 0.03 \\ 0.14 \\ 0.11 \\ 0.08 \end{array}$	$\begin{array}{c} 0.62\\ 0.42\\ 0.30\\ 0.20\\ \hline 0.62\\ 0.41\\ 0.29\\ \end{array}$	$\begin{array}{c} 0.68\\ 0.45\\ 0.31\\ 0.20\\ \hline 0.68\\ 0.45\\ 0.31\\ \end{array}$	$\begin{array}{c} 0.39\\ 0.25\\ 0.17\\ 0.11\\ 0.49\\ 0.31\\ 0.19\\ \end{array}$	$\begin{array}{c} 0.39\\ 0.26\\ 0.18\\ 0.11\\ 0.45\\ 0.29\\ 0.20\\ \end{array}$	- - - -
S1	$     500 \\     1000 \\     2000 \\     5000 \\     500 \\     1000 \\     2000 \\     5000 $	$\begin{array}{c} 0.10\\ 0.08\\ 0.05\\ 0.03\\ 0.15\\ 0.11\\ 0.08\\ 0.05\\ \end{array}$	$\begin{array}{c} 0.23 \\ 0.13 \\ 0.06 \\ 0.04 \\ 0.51 \\ 0.44 \\ 0.26 \\ 0.06 \end{array}$	$\begin{array}{c} 0.10\\ 0.08\\ 0.06\\ 0.04\\ 0.34\\ 0.29\\ 0.14\\ 0.05\\ \end{array}$	$\begin{array}{c} 0.10\\ 0.07\\ 0.05\\ 0.03\\ 0.14\\ 0.11\\ 0.08\\ 0.05\\ \end{array}$	$\begin{array}{c} 0.62\\ 0.42\\ 0.30\\ 0.20\\ \hline 0.62\\ 0.41\\ 0.29\\ 0.19\\ \end{array}$	$\begin{array}{c} 0.68\\ 0.45\\ 0.31\\ 0.20\\ \hline 0.68\\ 0.45\\ 0.31\\ 0.19\\ \end{array}$	$\begin{array}{c} 0.39\\ 0.25\\ 0.17\\ 0.11\\ 0.49\\ 0.31\\ 0.19\\ 0.12\\ \end{array}$	$\begin{array}{c} 0.39\\ 0.26\\ 0.18\\ 0.11\\ 0.45\\ 0.29\\ 0.20\\ 0.12\\ \end{array}$	- - - - - - - - -
S1	$\begin{array}{c} 500\\ 1000\\ 2000\\ 5000\\ 5000\\ 1000\\ 2000\\ 5000\\ 5000\\ 5000\\ \end{array}$	$\begin{array}{c} 0.10\\ 0.08\\ 0.05\\ 0.03\\ 0.15\\ 0.11\\ 0.08\\ 0.05\\ 0.15\\ \end{array}$	$\begin{array}{c} 0.23 \\ 0.13 \\ 0.06 \\ 0.04 \\ 0.51 \\ 0.44 \\ 0.26 \\ 0.06 \\ 0.47 \end{array}$	$\begin{array}{c} 0.10\\ 0.08\\ 0.06\\ 0.04\\ 0.34\\ 0.29\\ 0.14\\ 0.05\\ 0.26\\ \end{array}$	$\begin{array}{c} 0.10\\ 0.07\\ 0.05\\ 0.03\\ 0.14\\ 0.11\\ 0.08\\ 0.05\\ 0.13\\ \end{array}$	$\begin{array}{c} 0.62\\ 0.42\\ 0.30\\ 0.20\\ \hline 0.62\\ 0.41\\ 0.29\\ 0.19\\ \hline 0.61\\ \end{array}$	$\begin{array}{c} 0.68\\ 0.45\\ 0.31\\ 0.20\\ \hline 0.68\\ 0.45\\ 0.31\\ 0.19\\ \hline 0.68\\ \end{array}$	$\begin{array}{c} 0.39\\ 0.25\\ 0.17\\ 0.11\\ 0.49\\ 0.31\\ 0.19\\ 0.12\\ 0.54\\ \end{array}$	$\begin{array}{c} 0.39\\ 0.26\\ 0.18\\ 0.11\\ 0.45\\ 0.29\\ 0.20\\ 0.12\\ 0.46\\ \end{array}$	- - - - - - - - - - -
S1 S2	$\begin{array}{c} 500\\ 1000\\ 2000\\ 5000\\ \hline 500\\ 1000\\ 2000\\ \hline 5000\\ \hline 500\\ 1000\\ \end{array}$	$\begin{array}{c} 0.10\\ 0.08\\ 0.05\\ 0.03\\ 0.15\\ 0.11\\ 0.08\\ 0.05\\ 0.15\\ 0.11\\ 0.11\\ \end{array}$	$\begin{array}{c} 0.23 \\ 0.13 \\ 0.06 \\ 0.04 \\ 0.51 \\ 0.44 \\ 0.26 \\ 0.06 \\ 0.47 \\ 0.43 \end{array}$	$\begin{array}{c} 0.10\\ 0.08\\ 0.06\\ 0.04\\ 0.34\\ 0.29\\ 0.14\\ 0.05\\ 0.26\\ 0.30\\ \end{array}$	$\begin{array}{c} 0.10\\ 0.07\\ 0.05\\ 0.03\\ 0.14\\ 0.11\\ 0.08\\ 0.05\\ 0.13\\ 0.11\\ \end{array}$	$\begin{array}{c} 0.62\\ 0.42\\ 0.30\\ 0.20\\ \hline 0.62\\ 0.41\\ 0.29\\ 0.19\\ \hline 0.61\\ 0.41\\ \end{array}$	$\begin{array}{c} 0.68\\ 0.45\\ 0.31\\ 0.20\\ \hline 0.68\\ 0.45\\ 0.31\\ 0.19\\ \hline 0.68\\ 0.46\\ \end{array}$	$\begin{array}{c} 0.39\\ 0.25\\ 0.17\\ 0.11\\ 0.49\\ 0.31\\ 0.19\\ 0.12\\ 0.54\\ 0.34\\ \end{array}$	$\begin{array}{c} 0.39\\ 0.26\\ 0.18\\ 0.11\\ 0.45\\ 0.29\\ 0.20\\ 0.12\\ 0.46\\ 0.31\\ \end{array}$	- - - - - - - - - - - - -
S1	500 1000 2000 5000 500 1000 2000 5000 50	$\begin{array}{c} 0.10\\ 0.08\\ 0.05\\ 0.03\\ 0.15\\ 0.11\\ 0.08\\ 0.05\\ 0.15\\ 0.11\\ 0.08\\ \end{array}$	$\begin{array}{c} 0.23 \\ 0.13 \\ 0.06 \\ 0.04 \\ 0.51 \\ 0.44 \\ 0.26 \\ 0.06 \\ 0.47 \\ 0.43 \\ 0.33 \end{array}$	$\begin{array}{c} 0.10\\ 0.08\\ 0.06\\ 0.04\\ 0.34\\ 0.29\\ 0.14\\ 0.05\\ 0.26\\ 0.30\\ 0.20\\ \end{array}$	$\begin{array}{c} 0.10\\ 0.07\\ 0.05\\ 0.03\\ 0.14\\ 0.11\\ 0.08\\ 0.05\\ 0.13\\ 0.11\\ 0.08\\ \end{array}$	$\begin{array}{c} 0.62\\ 0.42\\ 0.30\\ 0.20\\ \hline 0.62\\ 0.41\\ 0.29\\ 0.19\\ \hline 0.61\\ 0.41\\ 0.30\\ \end{array}$	$\begin{array}{c} 0.68\\ 0.45\\ 0.31\\ 0.20\\ \hline 0.68\\ 0.45\\ 0.31\\ \hline 0.19\\ \hline 0.68\\ 0.46\\ 0.31\\ \end{array}$	$\begin{array}{c} 0.39\\ 0.25\\ 0.17\\ 0.11\\ 0.49\\ 0.31\\ 0.19\\ 0.12\\ 0.54\\ 0.34\\ 0.20\\ \end{array}$	$\begin{array}{c} 0.39\\ 0.26\\ 0.18\\ 0.11\\ 0.45\\ 0.29\\ 0.20\\ 0.12\\ 0.46\\ 0.31\\ 0.20\\ \end{array}$	- - - - - - - - - - - - - -
S1 S2	500 1000 2000 5000 500 1000 2000 500 1000 2000 5000	$\begin{array}{c} 0.10\\ 0.08\\ 0.05\\ 0.03\\ 0.15\\ 0.11\\ 0.08\\ 0.05\\ 0.15\\ 0.11\\ 0.08\\ 0.05\\ \end{array}$	$\begin{array}{c} 0.23\\ 0.13\\ 0.06\\ 0.04\\ 0.51\\ 0.44\\ 0.26\\ 0.06\\ 0.47\\ 0.43\\ 0.33\\ 0.09\\ \end{array}$	$\begin{array}{c} 0.10\\ 0.08\\ 0.06\\ 0.04\\ 0.34\\ 0.29\\ 0.14\\ 0.05\\ 0.26\\ 0.30\\ 0.20\\ 0.06\\ \end{array}$	$\begin{array}{c} 0.10\\ 0.07\\ 0.05\\ 0.03\\ 0.14\\ 0.11\\ 0.08\\ 0.05\\ 0.13\\ 0.11\\ 0.08\\ 0.05\\ \end{array}$	$\begin{array}{c} 0.62\\ 0.42\\ 0.30\\ 0.20\\ \hline 0.62\\ 0.41\\ 0.29\\ 0.19\\ \hline 0.61\\ 0.41\\ 0.30\\ 0.19\\ \end{array}$	$\begin{array}{c} 0.68\\ 0.45\\ 0.31\\ 0.20\\ \hline 0.68\\ 0.45\\ 0.31\\ 0.19\\ \hline 0.68\\ 0.46\\ 0.31\\ 0.19\\ \end{array}$	$\begin{array}{c} 0.39\\ 0.25\\ 0.17\\ 0.11\\ 0.49\\ 0.31\\ 0.19\\ 0.12\\ 0.54\\ 0.34\\ 0.20\\ 0.12\\ \end{array}$	$\begin{array}{c} 0.39\\ 0.26\\ 0.18\\ 0.11\\ 0.45\\ 0.29\\ 0.20\\ 0.12\\ 0.46\\ 0.31\\ 0.20\\ 0.12\\ \end{array}$	- - - - - - - - - - - - -
S1 S2	500           1000           2000           5000           5000           5000           5000           5000           5000           5000           5000           5000           5000           5000           5000           5000           5000           5000           5000           5000           5000	$\begin{array}{c} 0.10\\ 0.08\\ 0.05\\ 0.03\\ 0.15\\ 0.11\\ 0.08\\ 0.05\\ 0.15\\ 0.11\\ 0.08\\ 0.05\\ 0.32\\ \end{array}$	$\begin{array}{c} 0.23\\ 0.13\\ 0.06\\ 0.04\\ 0.51\\ 0.44\\ 0.26\\ 0.06\\ 0.47\\ 0.43\\ 0.33\\ 0.09\\ 0.99\\ \end{array}$	$\begin{array}{c} 0.10\\ 0.08\\ 0.06\\ 0.04\\ 0.34\\ 0.29\\ 0.14\\ 0.05\\ 0.26\\ 0.30\\ 0.20\\ 0.06\\ 0.37\\ \end{array}$	$\begin{array}{c} 0.10\\ 0.07\\ 0.05\\ 0.03\\ 0.14\\ 0.11\\ 0.08\\ 0.05\\ 0.13\\ 0.11\\ 0.08\\ 0.05\\ 0.26\\ \end{array}$	$\begin{array}{c} 0.62\\ 0.42\\ 0.30\\ 0.20\\ \hline 0.62\\ 0.41\\ 0.29\\ 0.19\\ \hline 0.61\\ 0.41\\ 0.30\\ 0.19\\ \hline 0.79\\ \end{array}$	$\begin{array}{c} 0.68\\ 0.45\\ 0.31\\ 0.20\\ \hline 0.68\\ 0.45\\ 0.31\\ 0.19\\ \hline 0.68\\ 0.46\\ 0.31\\ 0.19\\ \hline 0.68\\ \hline 0.46\\ 0.31\\ 0.19\\ \hline 0.68\\ \hline \end{array}$	$\begin{array}{c} 0.39\\ 0.25\\ 0.17\\ 0.11\\ 0.49\\ 0.31\\ 0.19\\ 0.12\\ 0.54\\ 0.34\\ 0.20\\ 0.12\\ 0.72\\ \end{array}$	$\begin{array}{c} 0.39\\ 0.26\\ 0.18\\ 0.11\\ 0.45\\ 0.29\\ 0.20\\ 0.12\\ 0.46\\ 0.31\\ 0.20\\ 0.12\\ 0.57\\ \end{array}$	- - - - - - - - - - - - - - - - - - -
S1 S2	500           1000           2000           5000	$\begin{array}{c} 0.10\\ 0.08\\ 0.05\\ 0.03\\ 0.15\\ 0.11\\ 0.08\\ 0.05\\ 0.15\\ 0.11\\ 0.08\\ 0.05\\ 0.32\\ 0.23\\ \end{array}$	$\begin{array}{c} 0.23\\ 0.13\\ 0.06\\ 0.04\\ 0.51\\ 0.44\\ 0.26\\ 0.06\\ 0.47\\ 0.43\\ 0.33\\ 0.09\\ 0.99\\ 0.92\\ \end{array}$	$\begin{array}{c} 0.10\\ 0.08\\ 0.06\\ 0.04\\ 0.34\\ 0.29\\ 0.14\\ 0.05\\ 0.26\\ 0.30\\ 0.20\\ 0.06\\ 0.37\\ 0.29\\ \end{array}$	$\begin{array}{c} 0.10\\ 0.07\\ 0.05\\ 0.03\\ 0.14\\ 0.11\\ 0.08\\ 0.05\\ 0.13\\ 0.11\\ 0.08\\ 0.05\\ 0.26\\ 0.21\\ \end{array}$	$\begin{array}{c} 0.62\\ 0.42\\ 0.30\\ 0.20\\ \hline 0.62\\ 0.41\\ 0.29\\ 0.19\\ \hline 0.61\\ 0.41\\ 0.30\\ 0.19\\ \hline 0.79\\ 0.59\\ \end{array}$	$\begin{array}{c} 0.68\\ 0.45\\ 0.31\\ 0.20\\ \hline 0.68\\ 0.45\\ 0.31\\ 0.19\\ \hline 0.68\\ 0.46\\ 0.31\\ 0.19\\ \hline 0.68\\ 0.41\\ \hline 0.19\\ \hline 0.68\\ 0.41\\ \hline \end{array}$	$\begin{array}{c} 0.39\\ 0.25\\ 0.17\\ 0.11\\ 0.49\\ 0.31\\ 0.19\\ 0.12\\ 0.54\\ 0.34\\ 0.20\\ 0.12\\ 0.72\\ 0.53\\ \end{array}$	$\begin{array}{c} 0.39\\ 0.26\\ 0.18\\ 0.11\\ 0.45\\ 0.29\\ 0.20\\ 0.12\\ 0.46\\ 0.31\\ 0.20\\ 0.12\\ 0.57\\ 0.35\\ \end{array}$	- - - - - - - - - - - - - - - - - - -
S1 S2 S3	500           1000           2000           5000           2000	$\begin{array}{c} 0.10\\ 0.08\\ 0.05\\ 0.03\\ 0.15\\ 0.11\\ 0.08\\ 0.05\\ 0.15\\ 0.11\\ 0.08\\ 0.05\\ 0.32\\ 0.23\\ 0.16\\ \end{array}$	$\begin{array}{c} 0.23\\ 0.13\\ 0.06\\ 0.04\\ 0.51\\ 0.44\\ 0.26\\ 0.06\\ 0.47\\ 0.43\\ 0.33\\ 0.09\\ 0.99\\ 0.92\\ 0.40\\ \end{array}$	$\begin{array}{c} 0.10\\ 0.08\\ 0.06\\ 0.04\\ 0.34\\ 0.29\\ 0.14\\ 0.05\\ 0.26\\ 0.30\\ 0.20\\ 0.06\\ 0.37\\ 0.29\\ 0.18\\ \end{array}$	$\begin{array}{c} 0.10\\ 0.07\\ 0.05\\ 0.03\\ 0.14\\ 0.11\\ 0.08\\ 0.05\\ 0.13\\ 0.11\\ 0.08\\ 0.05\\ 0.26\\ 0.21\\ 0.16\\ \end{array}$	$\begin{array}{c} 0.62\\ 0.42\\ 0.30\\ 0.20\\ 0.62\\ 0.41\\ 0.29\\ 0.19\\ 0.61\\ 0.41\\ 0.30\\ 0.19\\ 0.79\\ 0.59\\ 0.30\\ \end{array}$	$\begin{array}{c} 0.68\\ 0.45\\ 0.31\\ 0.20\\ \hline 0.68\\ 0.45\\ 0.31\\ 0.19\\ \hline 0.68\\ 0.46\\ 0.31\\ 0.19\\ \hline 0.68\\ 0.41\\ 0.27\\ \end{array}$	$\begin{array}{c} 0.39\\ 0.25\\ 0.17\\ 0.11\\ 0.49\\ 0.31\\ 0.19\\ 0.12\\ 0.54\\ 0.34\\ 0.20\\ 0.12\\ 0.72\\ 0.53\\ 0.26\\ \end{array}$	$\begin{array}{c} 0.39\\ 0.26\\ 0.18\\ 0.11\\ 0.45\\ 0.29\\ 0.20\\ 0.12\\ 0.46\\ 0.31\\ 0.20\\ 0.12\\ 0.57\\ 0.35\\ 0.22\\ \end{array}$	- - - - - - - - - - - - - - - - - - -
S1 S2 S3	500           1000           2000           5000	$\begin{array}{c} 0.10\\ 0.08\\ 0.05\\ 0.03\\ 0.15\\ 0.11\\ 0.08\\ 0.05\\ 0.15\\ 0.11\\ 0.08\\ 0.05\\ 0.32\\ 0.23\\ 0.16\\ 0.10\\ \end{array}$	$\begin{array}{c} 0.23\\ 0.13\\ 0.06\\ 0.04\\ 0.51\\ 0.44\\ 0.26\\ 0.06\\ 0.47\\ 0.43\\ 0.33\\ 0.09\\ 0.99\\ 0.92\\ 0.40\\ 0.13\\ \end{array}$	$\begin{array}{c} 0.10\\ 0.08\\ 0.06\\ 0.04\\ 0.34\\ 0.29\\ 0.14\\ 0.05\\ 0.26\\ 0.30\\ 0.20\\ 0.06\\ 0.37\\ 0.29\\ 0.18\\ 0.10\\ \end{array}$	$\begin{array}{c} 0.10\\ 0.07\\ 0.05\\ 0.03\\ 0.14\\ 0.11\\ 0.08\\ 0.05\\ 0.13\\ 0.11\\ 0.08\\ 0.05\\ 0.26\\ 0.21\\ 0.16\\ 0.10\\ \end{array}$	$\begin{array}{c} 0.62\\ 0.42\\ 0.30\\ 0.20\\ 0.62\\ 0.41\\ 0.29\\ 0.19\\ 0.61\\ 0.41\\ 0.30\\ 0.19\\ 0.79\\ 0.59\\ 0.30\\ 0.17\\ \end{array}$	$\begin{array}{c} 0.68\\ 0.45\\ 0.31\\ 0.20\\ \hline 0.68\\ 0.45\\ 0.31\\ 0.19\\ \hline 0.68\\ 0.46\\ 0.31\\ 0.19\\ \hline 0.68\\ 0.41\\ 0.27\\ 0.17\\ \end{array}$	$\begin{array}{c} 0.39\\ 0.25\\ 0.17\\ 0.11\\ 0.49\\ 0.31\\ 0.19\\ 0.12\\ 0.54\\ 0.34\\ 0.20\\ 0.12\\ 0.72\\ 0.53\\ 0.26\\ 0.14\\ \end{array}$	$\begin{array}{c} 0.39\\ 0.26\\ 0.18\\ 0.11\\ 0.45\\ 0.29\\ 0.20\\ 0.12\\ 0.46\\ 0.31\\ 0.20\\ 0.12\\ 0.57\\ 0.35\\ 0.22\\ 0.14\\ \end{array}$	- - - - - - - - - - - - - - - - - - -
S1           S2           S3           S4	500           1000           2000           5000           500           1000           2000           500           1000           2000           500           1000           2000           500           1000           2000           500           1000           2000           500           1000           2000           5000           5000	$\begin{array}{c} 0.10\\ 0.08\\ 0.05\\ 0.03\\ 0.15\\ 0.11\\ 0.08\\ 0.05\\ 0.15\\ 0.11\\ 0.08\\ 0.05\\ 0.32\\ 0.23\\ 0.16\\ 0.10\\ 0.32\\ \end{array}$	$\begin{array}{c} 0.23\\ 0.13\\ 0.06\\ 0.04\\ 0.51\\ 0.44\\ 0.26\\ 0.06\\ 0.47\\ 0.43\\ 0.33\\ 0.09\\ 0.99\\ 0.92\\ 0.40\\ 0.13\\ 1.04\\ \end{array}$	$\begin{array}{c} 0.10\\ 0.08\\ 0.06\\ 0.04\\ 0.34\\ 0.29\\ 0.14\\ 0.05\\ 0.26\\ 0.30\\ 0.20\\ 0.06\\ 0.37\\ 0.29\\ 0.18\\ 0.10\\ 0.37\\ \end{array}$	$\begin{array}{c} 0.10\\ 0.07\\ 0.05\\ 0.03\\ 0.14\\ 0.11\\ 0.08\\ 0.05\\ 0.13\\ 0.11\\ 0.08\\ 0.05\\ 0.26\\ 0.21\\ 0.16\\ 0.10\\ 0.25\\ \end{array}$	$\begin{array}{c} 0.62\\ 0.42\\ 0.30\\ 0.20\\ 0.62\\ 0.41\\ 0.29\\ 0.19\\ 0.61\\ 0.41\\ 0.30\\ 0.19\\ 0.79\\ 0.59\\ 0.30\\ 0.17\\ 0.52\\ \end{array}$	$\begin{array}{c} 0.68\\ 0.45\\ 0.31\\ 0.20\\ \hline 0.68\\ 0.45\\ 0.31\\ 0.19\\ \hline 0.68\\ 0.46\\ 0.31\\ 0.19\\ \hline 0.68\\ 0.41\\ 0.27\\ 0.17\\ \hline 0.64\\ \end{array}$	$\begin{array}{c} 0.39\\ 0.25\\ 0.17\\ 0.11\\ 0.49\\ 0.31\\ 0.19\\ 0.12\\ 0.54\\ 0.34\\ 0.20\\ 0.12\\ 0.72\\ 0.53\\ 0.26\\ 0.14\\ 0.58\\ \end{array}$	$\begin{array}{c} 0.39\\ 0.26\\ 0.18\\ 0.11\\ 0.45\\ 0.29\\ 0.20\\ 0.12\\ 0.46\\ 0.31\\ 0.20\\ 0.12\\ 0.57\\ 0.35\\ 0.22\\ 0.14\\ 0.56\\ \end{array}$	- - - - - - - - - - - - - - - - - - -
S1 S2 S3	500           1000           2000           5000	$\begin{array}{c} 0.10\\ 0.08\\ 0.05\\ 0.03\\ 0.15\\ 0.11\\ 0.08\\ 0.05\\ 0.15\\ 0.11\\ 0.08\\ 0.05\\ 0.32\\ 0.23\\ 0.16\\ 0.10\\ 0.32\\ 0.23\\ 0.23\\ \end{array}$	$\begin{array}{c} 0.23\\ 0.13\\ 0.06\\ 0.04\\ 0.51\\ 0.44\\ 0.26\\ 0.06\\ 0.47\\ 0.43\\ 0.33\\ 0.09\\ 0.99\\ 0.92\\ 0.40\\ 0.13\\ 1.04\\ 0.97\\ \end{array}$	$\begin{array}{c} 0.10\\ 0.08\\ 0.06\\ 0.04\\ 0.34\\ 0.29\\ 0.14\\ 0.05\\ 0.26\\ 0.30\\ 0.20\\ 0.06\\ 0.37\\ 0.29\\ 0.18\\ 0.10\\ 0.37\\ 0.23\\ \end{array}$	$\begin{array}{c} 0.10\\ 0.07\\ 0.05\\ 0.03\\ \hline 0.14\\ 0.11\\ 0.08\\ 0.05\\ \hline 0.13\\ 0.11\\ 0.08\\ 0.05\\ \hline 0.26\\ 0.21\\ 0.16\\ 0.10\\ \hline 0.25\\ 0.21\\ \hline \end{array}$	$\begin{array}{c} 0.62\\ 0.42\\ 0.30\\ 0.20\\ 0.62\\ 0.41\\ 0.29\\ 0.19\\ 0.61\\ 0.41\\ 0.30\\ 0.19\\ 0.79\\ 0.59\\ 0.30\\ 0.17\\ 0.52\\ 0.55\\ \end{array}$	$\begin{array}{c} 0.68\\ 0.45\\ 0.31\\ 0.20\\ \hline 0.68\\ 0.45\\ 0.31\\ 0.19\\ \hline 0.68\\ 0.46\\ 0.31\\ 0.19\\ \hline 0.68\\ 0.41\\ 0.27\\ \hline 0.68\\ 0.41\\ 0.27\\ \hline 0.17\\ \hline 0.64\\ 0.42\\ \end{array}$	$\begin{array}{c} 0.39\\ 0.25\\ 0.17\\ 0.11\\ 0.49\\ 0.31\\ 0.19\\ 0.12\\ 0.54\\ 0.34\\ 0.20\\ 0.12\\ 0.72\\ 0.53\\ 0.26\\ 0.14\\ 0.58\\ 0.57\\ \end{array}$	$\begin{array}{c} 0.39\\ 0.26\\ 0.18\\ 0.11\\ 0.45\\ 0.29\\ 0.20\\ 0.12\\ 0.46\\ 0.31\\ 0.20\\ 0.12\\ 0.57\\ 0.35\\ 0.22\\ 0.14\\ 0.56\\ 0.35\\ \end{array}$	- - - - - - - - - - - - - - - - - - -
S1 S2 S3 S4	500           1000           2000           5000           500           1000           2000           500           1000           2000           500           1000           2000           500           1000           2000           500           1000           2000           500           1000           2000           5000           5000	$\begin{array}{c} 0.10\\ 0.08\\ 0.05\\ 0.03\\ 0.15\\ 0.11\\ 0.08\\ 0.05\\ 0.15\\ 0.11\\ 0.08\\ 0.05\\ 0.32\\ 0.23\\ 0.16\\ 0.10\\ 0.32\\ \end{array}$	$\begin{array}{c} 0.23\\ 0.13\\ 0.06\\ 0.04\\ 0.51\\ 0.44\\ 0.26\\ 0.06\\ 0.47\\ 0.43\\ 0.33\\ 0.09\\ 0.99\\ 0.92\\ 0.40\\ 0.13\\ 1.04\\ \end{array}$	$\begin{array}{c} 0.10\\ 0.08\\ 0.06\\ 0.04\\ 0.34\\ 0.29\\ 0.14\\ 0.05\\ 0.26\\ 0.30\\ 0.20\\ 0.06\\ 0.37\\ 0.29\\ 0.18\\ 0.10\\ 0.37\\ \end{array}$	$\begin{array}{c} 0.10\\ 0.07\\ 0.05\\ 0.03\\ 0.14\\ 0.11\\ 0.08\\ 0.05\\ 0.13\\ 0.11\\ 0.08\\ 0.05\\ 0.26\\ 0.21\\ 0.16\\ 0.10\\ 0.25\\ \end{array}$	$\begin{array}{c} 0.62\\ 0.42\\ 0.30\\ 0.20\\ 0.62\\ 0.41\\ 0.29\\ 0.19\\ 0.61\\ 0.41\\ 0.30\\ 0.19\\ 0.79\\ 0.59\\ 0.30\\ 0.17\\ 0.52\\ \end{array}$	$\begin{array}{c} 0.68\\ 0.45\\ 0.31\\ 0.20\\ \hline 0.68\\ 0.45\\ 0.31\\ 0.19\\ \hline 0.68\\ 0.46\\ 0.31\\ 0.19\\ \hline 0.68\\ 0.41\\ 0.27\\ 0.17\\ \hline 0.64\\ \end{array}$	$\begin{array}{c} 0.39\\ 0.25\\ 0.17\\ 0.11\\ 0.49\\ 0.31\\ 0.19\\ 0.12\\ 0.54\\ 0.34\\ 0.20\\ 0.12\\ 0.72\\ 0.53\\ 0.26\\ 0.14\\ 0.58\\ \end{array}$	$\begin{array}{c} 0.39\\ 0.26\\ 0.18\\ 0.11\\ 0.45\\ 0.29\\ 0.20\\ 0.12\\ 0.46\\ 0.31\\ 0.20\\ 0.12\\ 0.57\\ 0.35\\ 0.22\\ 0.14\\ 0.56\\ \end{array}$	- - - - - - - - - - - - - - - - - - -

Table E.3: Settings S1 to S5 with  $\tau = 0.4$  and heteroscedastic errors. The columns indexed with TSLS, BA TSHT and CIIV represent the oracle TSLS CI with the knowledge of  $\mathcal{V}$ , the oracle bias-aware confidence interval, the CI by TSHT, and the CI by CIIV, respectively. Under the columns indexed with "Searching" (or "Sampling"), the columns indexed with  $\hat{\mathcal{V}}^{\text{TSHT}}$  and  $\hat{\mathcal{V}}^{\text{CIIV}}$  represent our proposed searching (or sampling) CI in Algorithm 3 with  $\hat{\mathcal{V}}^{\text{TSHT}}$  and  $\hat{\mathcal{V}}^{\text{CIIV}}$ , respectively. The column indexed with "Check" reports the proportion of simulations passing the Plurality rule check in Algorithm 3. The columns indexed with Union represent the union of TSLS estimators, which pass the Sargan test. The columns indexed with  $p_z - 1$  and  $\lceil p_z/2 \rceil$  correspond to the Union methods assuming two valid IVs and the majority rule, respectively.

#### Uniform Inference with Invalid Instruments 37

In Figure E.1, we investigate the performance of our proposed methods by varying the violation strength. We present the results for homoscadastic regression errors with different  $\tau$ , which is the counterpart of the results reported in Figure 5 in the main paper. We generate the errors  $(e_i, \delta_i)^{\intercal}$  following bivariate normal with zero mean, unit variance and  $\text{Cov}(\epsilon_i, \delta_i) = 0.8$ .

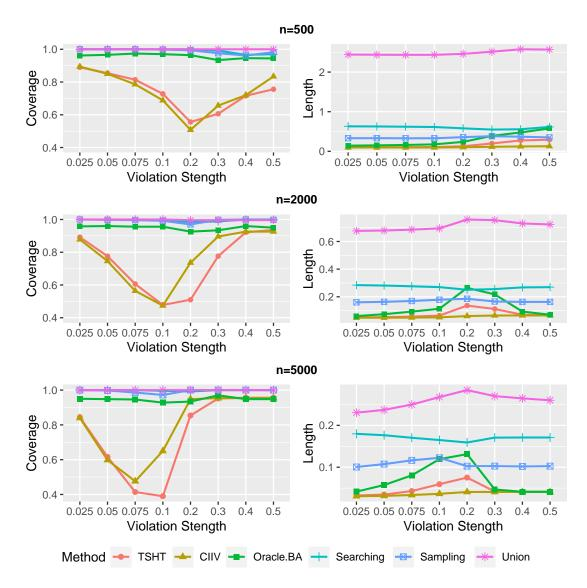


Fig. E.1: Empirical coverage and average lengths for the setting S2 with  $\tau \in \{0.025, 0.05, 0.075, 0.1, 0.2, 0.3, 0.4, 0.5\}$  and homoscadastic errors. TSHT, CIIV, and Union stand for the CIs by Guo et al. (2018), Windmeijer et al. (2021), and Kang et al. (2020), respectively. Oracle BA stands for the oracle bias-aware CI in (10), which is the benchmark. Searching and Sampling correspond to our proposed searching and sampling CIs in Algorithm 3 in the main paper.

# E.2. Simulations with violation levels scaled to $\sqrt{\log n/n}$

We consider the setting **S2** with homoscadastic errors and set  $\tau = (VF/\gamma_0) \cdot \sqrt{\log n/n}$ with Violation Factor(VF) varying across {0.05, 0.1, 0.2, 0.3, 0.4, 0.5, 0.8, 1, 2, 3, 4, 5}. For n = 500, 2000, 5000, we observe that TSHT and CIIV does not have coverage for  $0.1 \leq$ VF  $\leq 2$ . For VF = 0.05, even though the IV selection error exists, the bias due to including the locally invalid IVs is relatively small, which does not affect the coverage. When VF  $\geq 3$ , both TSHT and CIIV can correctly separate valid and invalid IVs.

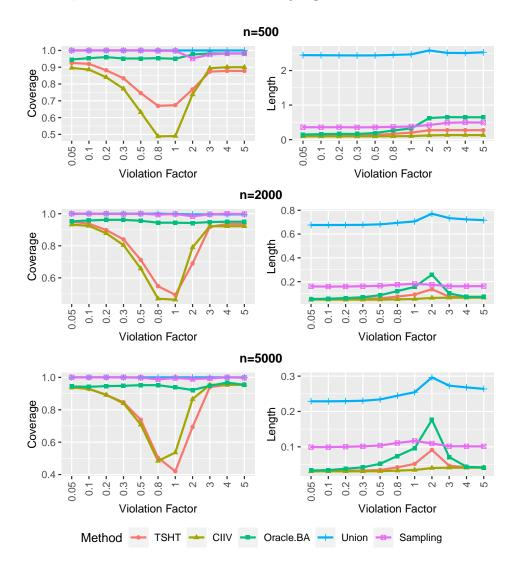


Fig. E.2: Empirical coverage and average lengths for the setting **S2** with homoscadastic errors and  $\tau = (VF/\gamma_0) \cdot \sqrt{\log n/n}$  where Violation Factor(VF) is varied across  $\{0.05, 0.1, 0.2, 0.3, 0.4, 0.5, 0.8, 1, 2, 3, 4, 5\}$ . TSHT, CIIV, and Union stand for the CIs by Guo et al. (2018), Windmeijer et al. (2021), and Kang et al. (2020), respectively. Oracle BA stands for the oracle bias-aware CI in (10), which is the benchmark. Searching and Sampling correspond to our proposed searching and sampling CIs in Algorithm 3 in the main paper.

#### E.3. CIIV setting

Similar to the setting in CIIV paper (Windmeijer et al., 2021), we further consider the following settings.

**CIIV-1** (Plurality rule): set  $\gamma^* = 0.4 \cdot \mathbf{1}_{21}$  and  $\pi^* = (\mathbf{0}_9, \tau \cdot \mathbf{1}_6, \frac{\tau}{2} \cdot \mathbf{1}_6)^{\mathsf{T}}$ .

**CIIV-2** (Plurality rule): set  $\gamma^* = 0.4 \cdot \mathbf{1}_{21}$  and  $\pi^* = (\mathbf{0}_9, \tau \cdot \mathbf{1}_3, -\tau \cdot \mathbf{1}_3, \frac{\tau}{2} \cdot \mathbf{1}_3, -\frac{\tau}{2} \cdot \mathbf{1}_3)^{\mathsf{T}}$ .

We vary  $\tau$  across {0.2, 0.4} where  $\tau$  represents the invalidity level. The setting **CIIV-1** with  $\tau = 0.4$  corresponds to the exact setting considered in Windmeijer et al. (2021). For a small  $\tau$  and sample size n, the setting **CIIV-1** does not necessarily satisfy the finite-sample plurality rule (Condition 4) since  $\tau$  and  $\tau/2$  are close to each other for a small  $\tau > 0$ . For the setting **CIIV-2**, the invalidity levels are more spread out and the finite-sample plurality rule may hold more plausibly.

Empirical Coverage of Confidence Intervals For CIIV-1

			<b>r</b>		0		oo meer				
		Ora	cle			Searc	ching	Sam	pling		Union
$\tau$	n	TSLS	BA	TSHT	CIIV	$\widehat{\mathcal{V}}^{\mathtt{TSHT}}$	$\widehat{\mathcal{V}}^{\texttt{CIIV}}$	$\widehat{\mathcal{V}}^{\text{TSHT}}$	$\widehat{\mathcal{V}}^{\texttt{CIIV}}$	Check	$p_z - 1$
	500	0.94	0.96	0.00	0.16	1.00	0.99	0.92	0.62	1.00	1.00
0.2	1000	0.93	0.98	0.00	0.42	1.00	0.91	0.94	0.69	1.00	1.00
0.2	2000	0.95	0.93	0.00	0.72	0.58	0.94	0.58	0.93	1.00	1.00
	5000	0.95	0.94	0.01	0.91	0.66	1.00	0.66	1.00	0.80	1.00
	500	0.94	0.95	0.00	0.69	0.60	0.90	0.60	0.87	1.00	1.00
0.4	1000	0.93	0.95	0.00	0.89	0.36	0.98	0.36	0.98	0.98	1.00
0.4	2000	0.95	0.90	0.40	0.94	0.98	1.00	0.98	1.00	0.90	1.00
	5000	0.95	0.95	0.95	0.95	1.00	1.00	1.00	1.00	1.00	1.00

Average Lengths of Confidence Intervals for CIIV-1

		Ora	ıcle			Searc	ching	Sam	pling		Union
$\tau$	n	TSLS	BA	TSHT	CIIV	$\widehat{\mathcal{V}}^{\mathtt{TSHT}}$	$\widehat{\mathcal{V}}^{\texttt{CIIV}}$	$\widehat{\mathcal{V}}^{\mathtt{TSHT}}$	$\widehat{\mathcal{V}}^{\texttt{CIIV}}$	Check	$p_z - 1$
	500	0.09	0.50	0.06	0.09	0.90	0.88	0.52	0.40	-	1.44
0.2	1000	0.07	0.51	0.04	0.07	0.60	0.60	0.47	0.29	-	1.10
0.2	2000	0.05	0.49	0.03	0.05	0.39	0.42	0.39	0.21	-	0.90
	5000	0.03	0.51	0.05	0.03	0.18	0.27	0.12	0.13	-	0.73
	500	0.09	0.96	0.06	0.10	0.88	0.90	0.88	0.42	-	2.08
0.4	1000	0.07	1.02	0.06	0.07	0.39	0.61	0.34	0.28	-	1.68
0.4	2000	0.05	1.08	0.20	0.05	0.40	0.43	0.20	0.21	-	1.25
	5000	0.03	0.03	0.03	0.03	0.27	0.27	0.13	0.13	-	0.80

Table E.4: The setting **CIIV-1**. The columns indexed with TSLS, BA TSHT and CIIV represent the oracle TSLS CI with the knowledge of  $\mathcal{V}$ , the oracle bias-aware confidence interval, the CI by TSHT, and the CI by CIIV, respectively. Under the columns indexed with "Searching" (or "Sampling"), the columns indexed with  $\hat{\mathcal{V}}^{\text{TSHT}}$  and  $\hat{\mathcal{V}}^{\text{CIIV}}$  represent our proposed searching (or sampling) CI in Algorithm 3 with  $\hat{\mathcal{V}}^{\text{TSHT}}$  and  $\hat{\mathcal{V}}^{\text{CIIV}}$ , respectively. The column indexed with "Check" reports the proportion of simulations passing the Plurality rule check in Algorithm 3. The column indexed with  $p_z - 1$  corresponds to the Union methods assuming two valid IVs.

In Table E.4, we consider the setting **CIIV-1** and compare different CIs in terms of empirical coverage and average lengths. In terms of coverage, our proposed searching and sampling CIs attain the desired coverage level (95%); CIs by the Union method achieve the desired coverage level; CIIV achieves the desired 95% coverage level for  $\tau = 0.2$  with n = 5000 and  $\tau = 0.4$  with n = 2000, 5000; and TSHT achieves the desired 95% coverage

level only for  $\tau = 0.4$  with n = 5000. We shall point out that the searching and sampling CIs with inaccurate initial estimators  $\hat{\mathcal{V}}^{\text{TSHT}}$  tend to perform badly in terms of coverage, see the settings with  $\tau = 0.2$  and n = 5000 or  $\tau = 0.4$  and n = 2000. The corresponding searching and sampling CIs with the initial estimators  $\widehat{\mathcal{V}}^{CIIV}$  are more reliable in these settings.

In terms of interval lengths, the sampling and searching CIs are much shorter than the CIs by the Union method. The sampling CI can have a comparable length with the oracle bias-aware confidence interval.

The results for the setting **CIIV-2** is reported in Table E.5.

		111	philoui	001010	190 OI 0	omiaom	oo mitoor (	and 1 of	· · · ·		
		Ora	ncle			Sear	ching	Sam	pling		Union
$\tau$	n	TSLS	BA	TSHT	CIIV	$\widehat{\mathcal{V}}^{\mathtt{TSHT}}$	$\widehat{\mathcal{V}}^{\texttt{CIIV}}$	$\widehat{\mathcal{V}}^{\text{TSHT}}$	$\widehat{\mathcal{V}}^{\texttt{CIIV}}$	Check	$p_z - 1$
	500	0.94	0.94	0.60	0.55	1.00	1.00	1.00	0.97	1.00	1.00
0.2	1000	0.93	0.94	0.55	0.80	1.00	1.00	1.00	0.98	1.00	1.00
0.2	2000	0.95	0.95	0.60	0.84	0.95	1.00	0.95	1.00	1.00	1.00
	5000	0.95	0.93	0.88	0.91	1.00	1.00	1.00	1.00	0.98	1.00
	500	0.94	0.95	0.59	0.83	0.96	1.00	0.96	1.00	1.00	1.00
0.4	1000	0.93	0.94	0.70	0.90	0.96	1.00	0.96	1.00	0.98	1.00
0.4	2000	0.95	0.98	0.71	0.94	1.00	1.00	1.00	1.00	1.00	1.00
	5000	0.95	0.96	0.95	0.95	1.00	1.00	1.00	1.00	1.00	1.00

Empirical Coverage of Confidence Intervals For CIIV-2

Average Lengths of Confidence Intervals for CIIV-2
--

		A	verage	Lengtr	is of Co	onfidence	e Interva	als for $C$	JIIV-2		
		Oracle				Searching		Sampling			Union
$\tau$	n	TSLS	BA	TSHT	CIIV	$\widehat{\mathcal{V}}^{\mathtt{TSHT}}$	$\widehat{\mathcal{V}}^{\texttt{CIIV}}$	$\widehat{\mathcal{V}}^{\mathtt{TSHT}}$	$\widehat{\mathcal{V}}^{\texttt{CIIV}}$	Check	$p_z - 1$
	500	0.09	0.14	0.06	0.09	0.94	0.92	0.55	0.43	-	1.78
0.2	1000	0.07	0.14	0.05	0.07	0.60	0.61	0.50	0.30	-	1.46
0.2	2000	0.05	0.10	0.04	0.05	0.30	0.42	0.30	0.21	-	1.30
	5000	0.03	0.09	0.06	0.03	0.23	0.27	0.13	0.13	-	1.04
	500	0.09	0.18	0.08	0.09	0.72	0.91	0.70	0.42	-	2.91
0.4	1000	0.07	0.15	0.07	0.07	0.52	0.61	0.34	0.29	-	2.48
0.4	2000	0.05	0.41	0.21	0.05	0.40	0.43	0.19	0.21	-	1.81
	5000	0.03	0.03	0.03	0.03	0.27	0.27	0.13	0.13	-	1.11

Table E.5: The setting CIIV-2. The columns indexed with TSLS, BA TSHT and CIIV represent the oracle TSLS CI with the knowledge of  $\mathcal{V}$ , the oracle bias-aware confidence interval, the CI by TSHT, and the CI by CIIV, respectively. Under the columns indexed with "Searching" (or "Sampling"), the columns indexed with  $\hat{\mathcal{V}}^{\text{TSHT}}$  and  $\hat{\mathcal{V}}^{\text{CIIV}}$  represent our proposed searching (or sampling) CI in Algorithm 3 with  $\hat{\mathcal{V}}^{\text{TSHT}}$  and  $\hat{\mathcal{V}}^{\text{CIIV}}$ , respectively. The column indexed with "Check" reports the proportion of simulations passing the Plurality rule check in Algorithm 3. The column indexed with  $p_z - 1$  corresponds to the Union methods assuming two valid IVs.

#### E.4. High dimensional IVs and covariates

We implement the high-dimensional version of Algorithm 3, as detailed in (A.3). We follow the same high-dimensional setting as in Section 5.3 of Guo et al. (2018). Particularly, we set  $p_x = 150$ ,  $p_z = 200$  and generate the sparse vector  $\gamma^* = 0.5 \cdot (\mathbf{1}_7^{\mathsf{T}}, \mathbf{0}_{p_z-7}^{\mathsf{T}})^{\mathsf{T}}$ ,  $\pi^* = (\mathbf{0}_5^{\mathsf{T}}, \tau/2, \tau/2, \mathbf{0}_{p_z-7}^{\mathsf{T}})^{\mathsf{T}}$ . That is,  $\mathcal{S} = \{1, 2, \cdots, 7\}$ ,  $\mathcal{V} = \{1, 2, \cdots, 5\}$ , and the 6-th and 7-th IVs are invalid. As reported in Figure E.3, the CIs by TSHT can only achieve the desired coverage for a sufficiently large sample size n and invalidity level  $\tau$ . In contrast, our proposed searching and sampling CIs achieve the desired coverage across all settings. The sampling CIs are helpful in reducing the length of the searching CIs. The sampling CIs are in general longer than the oracle bias-aware CIs (the benchmark), but the sampling CIs have a comparable length to the oracle bias-aware CIs.

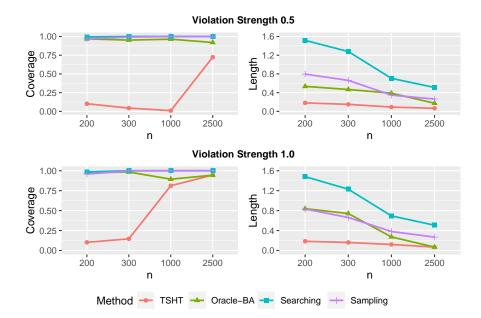


Fig. E.3: Empirical coverage and average lengths for high-dimensional setting with  $p_z = 200$  and  $p_x = 150$ . We vary the violation strength  $\tau$  across {0.5, 1}. Oracle-BA and TSHT represent the oracle bias-aware CI in (10) and the CI by Guo et al. (2018), respectively. The searching and sampling CIs are implemented as in Algorithm 3.

As reported in Table E.6, the CIs by TSHT can only achieve the desired coverage for a sufficiently large sample size n and invalidity level  $\tau$ . In contrast, our proposed searching and sampling CIs achieve the desired coverage across all settings. The sampling CI is helpful in reducing the length of the searching CI. The sampling CI is in general longer than the oracle bias-aware CI (the benchmark), but the sampling CI can have a comparable length to the oracle bias-aware CI in certain scenarios. In Table E.7, we report the high-dimensional simulation results with  $p_z = 100$  and the results are similar to those in Table E.6.

#### E.5. Extra real data results

We present the summary statistics of the candidate IVs and baseline covariates in Table E.8. We shall provide some explanations on "Statement about fairness" and "Statement about Talent". The CFPS survey has a few questions about subjects' view on the fair competition and talent pay-off, which are measures of subjects' personality traits. The statement on fair competition measures an individual's willingness to compete through ability or education. A strong sense of competing for opportunities through fair competition signals a willingness to improve personal skills and knowledge through education. The statement on the talent indicates if an individual thinks their educational endeavors

		Oracl	e TSLS	Orac	Le BA		TSHT		Sear	ching	Sam	pling
au	n	Cov	Len	Cov	Len	Bias	Cov	Len	Cov	Len	Cov	Len
	200	0.96	0.26	0.97	0.53	0.17	0.10	0.18	0.99	1.52	0.97	0.80
0.5	300	0.94	0.21	0.95	0.47	0.16	0.04	0.15	1.00	1.28	0.99	0.66
0.5	1000	0.95	0.11	0.96	0.39	0.15	0.01	0.09	1.00	0.71	1.00	0.35
	2500	0.95	0.07	0.92	0.17	0.02	0.72	0.07	1.00	0.51	1.00	0.26
	200	0.96	0.26	0.98	0.84	0.25	0.10	0.18	0.99	1.48	0.96	0.83
1.0	300	0.94	0.21	0.98	0.74	0.20	0.15	0.16	1.00	1.23	1.00	0.66
1.0	1000	0.95	0.11	0.89	0.27	0.03	0.81	0.12	1.00	0.69	1.00	0.38
	2500	0.95	0.07	0.94	0.07	0.00	0.95	0.07	1.00	0.51	1.00	0.27
	200	0.96	0.26	0.96	0.37	0.05	0.80	0.23	1.00	1.44	0.99	0.81
2.0	300	0.94	0.21	0.95	0.24	0.03	0.88	0.19	1.00	1.21	1.00	0.67
2.0	1000	0.95	0.11	0.96	0.13	0.01	0.93	0.12	1.00	0.70	1.00	0.38
	2500	0.95	0.07	0.94	0.07	0.00	0.95	0.07	1.00	0.51	1.00	0.27

Table E.6: High-dimensional setting with  $p_z = 200$  and  $p_x = 150$ . The columns indexed with "Cov", "Len", and "Bias" denote the empirical coverage, the average lengths, and the absolute bias, respectively. The columns indexed with **Oracle TSLS**, **Oracle BA**, and **TSHT** represent the oracle TSLS CI with the knowledge of  $\mathcal{V}$  and relevant IV and covariates, the oracle bias-aware CI in (10), the CI by Guo et al. (2018), respectively.

		Oracl	e TSLS	Orac	le BA		TSHT		Sear	ching	Sam	pling
$\tau$	n	Cov	Len	Cov	Len	Bias	Cov	Len	Cov	Len	Cov	Len
	200	0.94	0.26	0.96	0.52	0.16	0.11	0.19	1.00	1.46	0.97	0.78
0.5	300	0.95	0.21	0.97	0.48	0.15	0.05	0.15	1.00	1.30	0.99	0.69
0.5	1000	0.94	0.11	0.99	0.40	0.13	0.08	0.09	1.00	0.68	1.00	0.36
	2500	0.94	0.07	0.92	0.12	0.01	0.85	0.07	1.00	0.48	1.00	0.26
	200	0.94	0.26	0.98	0.82	0.23	0.14	0.19	1.00	1.42	0.97	0.83
1.0	300	0.95	0.21	0.99	0.75	0.19	0.18	0.17	1.00	1.27	1.00	0.69
1.0	1000	0.94	0.11	0.97	0.15	0.01	0.91	0.11	1.00	0.67	1.00	0.37
	2500	0.94	0.07	0.99	0.09	0.00	0.94	0.07	1.00	0.47	1.00	0.26
	200	0.94	0.26	0.96	0.38	0.04	0.81	0.24	1.00	1.40	0.99	0.78
2.0	300	0.95	0.21	0.97	0.27	0.02	0.87	0.20	1.00	1.27	1.00	0.70
2.0	1000	0.94	0.11	0.96	0.12	0.01	0.93	0.11	1.00	0.68	1.00	0.37
	2500	0.94	0.07	0.96	0.07	0.00	0.94	0.07	1.00	0.48	1.00	0.26

Table E.7: High-dimensional setting with  $p_z = 100$  and  $p_x = 150$ . The columns indexed with Oracle TSLS, Oracle BA, and TSHT represent the oracle TSLS CI with the knowledge of  $\mathcal{V}$  and relevant IV and covariates, the oracle bias-aware CI in (10), the CI by Guo et al. (2018), respectively.

will pay off. A high score on the pay-off manifests that one would like to strive for higher education because they believe that their education will reward with their income.

We plot the searching CI (in blue) and the sampling CI (in red) in Figure E.4. Out of the 1000 sampled intervals, 103 of them are non-empty and the union of these 103 intervals is shorter than the searching CI.



Fig. E.4: The axis corresponds to sampling indexes  $\{1, 2, \dots, 103\}$  (after re-ordering) and the y-axis reports the sampled CIs. Along the y-axis, the red interval is  $CI^{samp} = (0.0552, 0.1268)$  and the blue interval is  $\widehat{CI}^{sear} = (0.0409, 0.1698)$ .

44	Guo

Variables	Statistics
Father's Education Level	
Illiteracy	$1051 \ (27.97\%)$
Primary School	1098 (29.22%)
Middle School	996~(26.50%)
High School	487 (12.96%)
College and Above	126(3.53%)
Mother's Education Level	
Illiteracy	1863 (49.57%)
Primary School	948~(25.23%)
Middle School	653(17.38%)
High School	258(6.87%)
College and Above	36(0.96%)
Spouse's Education Level	× ,
Illiteracy	347 (9.23%)
Primary School	573(15.25%)
MiddleSchool	1306 (34.75%)
Higher School	687 (18.28%)
College and Above	845 (22.49%)
Group-level Education Years	Mean (9.45) SD (2.47
The Family Size	Mean (4.30) SD (1.96
Statement about Fairness	
Strongly Disagree	49 (1.30%)
Disagree	475 (12.64%)
Neutral	2658~(70.73%)
Agree	489~(13.01%)
Strongly Agree	87~(2.32%)
Statement about Talent	
Strongly Disagree	23~(0.61%)
Disagree	494~(13.15%)
Neutral	2683~(71.39%)
Agree	432~(11.50%)
Strongly Agree	126~(3.35%)
Reading books in the past 12 months	
No	2396~(63.76%)
Yes	1362~(36.24%)
Log Education Expenditure in the past 12 months	Mean $(6.20)$ SD $(4.03)$
Urban	, <u>.</u>
Rural	1400 (37.25%)
Urban	2358~(62.75%)
Hukou	
Agricultural	2445~(65.06%)
Non-agricultural	1313~(34.94%)
Gender	
Female	1425 (37.92%)
Male	2333~(62.08%)

Table E.8: The summary statistics of instrumental variables and baseline covariates.