

An Adversarial Imitation Click Model for Information Retrieval

Xinyi Dai¹, Jianghao Lin¹, Weinan Zhang¹, Shuai Li¹, Weiwen Liu²

Ruiming Tang², Xiuqiang He², Jianye Hao², Jun Wang³, Yong Yu¹

¹Shanghai Jiao Tong University, ²Huawei Noah's Ark Lab, ³University College London

{daixinyi,chiangel,wnzhang,shuaili8,yyu}@sjtu.edu.cn,{liuweiwen8,tangruiming,hexiuqiang1,haojianye}@huawei.com
jun.wang@cs.ucl.ac.uk

ABSTRACT

Modern information retrieval systems, including web search, ads placement, and recommender systems, typically rely on learning from user feedback. Click models, which study how users interact with a ranked list of items, provide a useful understanding of user feedback for learning ranking models. Constructing "right" dependencies is the key of any successful click model. However, probabilistic graphical models (PGMs) have to rely on manually assigned dependencies, and oversimplify user behaviors. Existing neural network based methods promote PGMs by enhancing the expressive ability and allowing flexible dependencies, but still suffer from exposure bias and inferior estimation. In this paper, we propose a novel framework, Adversarial Imitation Click Model (AICM), based on imitation learning. Firstly, we explicitly learn the reward function that recovers users' intrinsic utility and underlying intentions. Secondly, we model user interactions with a ranked list as a dynamic system instead of one-step click prediction, alleviating the exposure bias problem. Finally, we minimize the JS divergence through adversarial training and learn a stable distribution of click sequences, which makes AICM generalize well across different distributions of ranked lists. A theoretical analysis has indicated that AICM reduces the exposure bias from $O(T^2)$ to $O(T)$. Our studies on a public web search dataset show that AICM not only outperforms state-of-the-art models in traditional click metrics but also achieves superior performance in addressing the exposure bias and recovering the underlying patterns of click sequences.

CCS CONCEPTS

• **Information systems** → *Users and interactive retrieval; Query log analysis.*

KEYWORDS

Click Model, Imitation Learning, Document Ranking

1 INTRODUCTION

Learning ranking functions from user behaviors (such as click logs) is a critical task in web search [32], ads placement [24], and recommender systems [37]. To better understand user behaviors and derive a ranking function that best fulfills users' information needs,

various click models have been developed [6, 10, 15, 31]. Click models characterize how users interact with a list of items. Given click logs (including a set of queries, a ranked list of items, and the click data for each query), click models are trained to predict a sequence of user clicks, and return a set of model parameters that reflect users' underlying behaviors [13]. Click models provide useful evidence for ranking functions in both training and testing processes. In training, click models generate users' feedback on items with specific positions and contexts that have not been seen in the click logs, which help alleviate the inherent biases in users' behaviors (e.g., position bias, presentation bias) [23, 35]. In testing, click models can be applied to evaluating the performance of ranking functions in cases where real users are not available or negative impacts on user experience have to be avoided.

Earlier click models are based on the probabilistic graphic models (PGMs). They represent user behaviors as a sequence of observable and hidden states, e.g., clicks, skips, attractiveness, and examinations [6]. Each state is defined as a binary event, e.g., whether a user examines a document, or whether a user is attracted by a document. Yet PGM framework requires manually setting the dependencies between the events, and thereby may be over-simplified and overlook some key aspects in user behaviors. Moreover, the expressive ability of PGM framework is usually limited [6, 10].

To improve the expressive ability and allow flexible dependencies, Borisov et al. [6] proposed the neural click model (NCM). Rather than using binary random variables, NCM represents user behaviors as vector sequences with the *distributed vector representation approach*. The click sequence model (CSM) [7] and the context-aware click model (CACM) [10] utilize complex model structures to incorporate more information (e.g., session context information) and thus further enhance the expressive ability. However, such methods still suffer from several limitations.

First, the ultimate goal of click models is to understand user behaviors, and most importantly, the intrinsic utility behind the behaviors, e.g., maximizing the information needs or minimizing the effort of information seeking. This is the underlying intention that the user performs certain actions like clicks and skips. If this utility is modeled explicitly, then it will not only help click modeling, but also provide us with insights and quantitative guidance for the optimization and evaluation of a ranking function. Simply treating click model as a click prediction task with a black-box neural network might ignore this important aspect of click model.

Second, existing neural network (NN)-based models generally overlook the problem of *exposure bias* [4], which refers to the model input discrepancy between training and testing. Specifically, the neural network based methods mentioned above predict the next

This paper is published under the Creative Commons Attribution 4.0 International (CC-BY 4.0) license. Authors reserve their rights to disseminate the work on their personal and corporate Web sites with the appropriate attribution.

WWW '21, April 19–23, 2021, Ljubljana, Slovenia

© 2021 IW3C2 (International World Wide Web Conference Committee), published under Creative Commons CC-BY 4.0 License.

ACM ISBN 978-1-4503-8312-7/21/04.

<https://doi.org/10.1145/3442381.3449913>

click based on previous clicks of the ground truth sequences in the training procedure. During testing, however, these models have to predict successive clicks based on previous predictions made by itself, which have not been seen during training. This discrepancy comes from the conflicts between the dynamic nature of user behaviors and the static modeling of these models. User behaviors naturally depend on the previously happened ones. However, previous works are supervised to predict one click at each time step by assuming all previous clicks are correct. Such a greedy method may yield sub-optimal results since small errors accumulated at each time step leads to a great deviation from the optimal sequence [28].

Moreover, existing NN-based models may not generalize well when the test data deviates from the training data, especially when the data is rather sparse w.r.t. to the whole space of click sequences. User behaviors are complex in nature and may contain multiple patterns. If the data is sparse, using maximum likelihood estimation (MLE) as in prior works [6, 10] tends to average on all the patterns and thus fails to fit the complex user behaviors, resulting in *inferior estimation*. The MLE objective function only minimizes the KL divergence between target distribution and learned distribution, i.e., the forward KL divergence. However, the KL divergence between learned distribution and target distribution, i.e., the reverse KL divergence, which concentrates on the major pattern [5], has the potential to be beneficial for the click model to achieve better performance under its own generated distribution.

To tackle the aforementioned limitations, in this work, we propose a novel learning paradigm for click models based on imitation learning framework, namely, Adversarial Imitation Click Model (AICM). Imitation learning is a learning paradigm that aims at reconstructing sequential decision-making policies from sampled experts' trajectories [20]. *Firstly*, we regard user behaviors as expert demonstrations and thus assume that users' intrinsic utility is maximized. With this assumption, we build a reward function explicitly from users' click logs. Then we use this reward function to guide the learning of a click policy that reproduces user behaviors. This reward function provides important insights and quantitative guidance for the optimization and evaluation of a ranking function. *Secondly*, we formulate the click model as a dynamic system. To be specific, we base users' current state on previous predictions and optimize the click model for a long-term objective rather than a short sighted loss over individual clicks, which alleviates the exposure bias problem. *Finally*, we solve the dynamic system via an imitation learning algorithm, more specifically the generative adversarial imitation learning (GAIL) algorithm, to minimize the Jensen-Shannon (JS) divergence between the distributions of target sequences and generated sequences. Instead of solely considering the forward KL divergence as in MLE, minimizing JS divergence helps to learn a more stable distribution of click sequences, which makes the click model generalize better on different distributions of ranked lists.

Our theoretical analysis shows that AICM reduces the exposure bias from $O(T^2)$ to $O(T)$. Extensive empirical studies are conducted to show the state-of-the-art performance of AICM in traditional click prediction and relevance estimation tasks, and superior performance in addressing the exposure bias and recovering the underlying patterns of click sequences. The results also demonstrate that AICM generalizes well on different distributions of ranked lists

and achieves stable performance even in bad cases, which allows safe exploration of the ranking functions.

2 PRELIMINARY: IMITATION LEARNING

The goal of imitation learning is to learn a behavior policy $\pi_\theta(a|s)$ that reproduces expert behaviors, given a set of expert demonstrations, where each of such demonstrations is a sequence of states and actions, i.e., $\tau_{\pi_E} = [s_0, a_0, s_1, a_1, \dots]$ [26]. Models of imitation learning are generally divided into three classes: behavior cloning (BC), inverse reinforcement learning (IRL) and generative adversarial imitation learning (GAIL).

2.1 Behavior Cloning

Behavior cloning (BC) [3] learns a policy that directly maps states to actions without recovering the reward function. BC maximizes the likelihood of experts' trajectories,

$$\max_{\theta} \mathbb{E}_{(s,a) \sim \tau_{\pi_E}} [\log \pi_\theta(a|s)]. \quad (1)$$

which equals to the minimization of KL divergence $D_{KL}(\pi_E, \pi_\theta)$ for each state visited by the expert policy.

If we regard the learning of click models as an imitation learning problem, the traditional supervised click models can be categorized into BC. However, BC suffers from compounding error since it only fits a single-step decision instead of focusing on a long-horizon planning [28].

2.2 Inverse Reinforcement Learning

Inverse Reinforcement Learning (IRL) recovers the reward function from expert demonstrations under the assumption that such demonstrations are optimal. Then a policy can be trained according to the learned reward function. The IRL problem is ill-posed because a policy can be optimal for multiple reward functions. To obtain the unique solution, various additional objectives such as maximum margin [1, 25] and maximum entropy [38, 39] have been proposed. Taking the maximum causal entropy IRL [38, 39] as an example, it looks for a cost function $c \in C$ (where the cost is equivalent to negative reward) that assigns low cost to the expert policy π_E and high cost to the other policies,

$$\max_{c \in C} \left\{ \left(\min_{\theta} \mathbb{E}_{\pi_\theta} [c(s, a)] - H(\pi_\theta) \right) - \mathbb{E}_{\pi_E} [c(s, a)] \right\}, \quad (2)$$

where $H(\pi_\theta) = \mathbb{E}_{\pi_\theta} [-\log \pi_\theta(a|s)]$ is the causal entropy of the learned policy π_θ . We use an expectation w.r.t. policy π to denote an expectation w.r.t. the trajectory it generates, e.g., $\mathbb{E}_\pi [c(s, a)] = \mathbb{E}_{s_0 \sim p_0, a_t \sim \pi(\cdot|s_t), s_{t+1} \sim P(\cdot|s_t, a_t)} [(\sum_{t=0}^T \gamma^t c(s_t, a_t))]$, where γ is the discount factor. IRL methods often require a costly iterative learning process, which has to solve an RL-type problem in every update step of the reward function.

2.3 Generative Adversarial Imitation Learning

Inspired by the connection between GANs [16] and IRL, Ho and Ermon [20] proposed generative adversarial imitation learning (GAIL). GAIL trains a policy $\pi_\theta(a|s)$ with the reward provided by a discriminator $D_w(s, a) : S \times \mathcal{A} \rightarrow (0, 1)$, which distinguishes between

state-action pairs of π_θ and π_E . The objective function of GAIL is:

$$\min_{\theta} \max_w \mathbb{E}_{\pi_\theta} [\log(D_w(s, a))] + \mathbb{E}_{\pi_E} [\log(1 - D_w(s, a))] - \lambda H(\pi_\theta). \quad (3)$$

Ho and Ermon [20] showed that IRL is a dual of the occupancy measure matching under the maximum entropy principle. GAIL essentially solves an occupancy measure matching problem by minimizing the JS divergence between the occupancy measure under the learned behavior policy and the expert policy, with the causal entropy $H(\pi_\theta)$ as the policy regularizer:

$$\min_{\theta} D_{JS}(\rho_{\pi_\theta}, \rho_{\pi_E}) - \lambda H(\pi_\theta). \quad (4)$$

where

$$D_{JS}(\rho_{\pi_\theta}, \rho_{\pi_E}) = D_{KL}\left(\rho_{\pi_\theta}, \frac{\rho_{\pi_\theta} + \rho_{\pi_E}}{2}\right) + D_{KL}\left(\rho_{\pi_E}, \frac{\rho_{\pi_\theta} + \rho_{\pi_E}}{2}\right). \quad (5)$$

Here the normalized occupancy measure ρ_{π_θ} and ρ_{π_E} denote the distributions of state-action pairs under the learned behavior policy and the expert policy respectively. To be specific, $\rho_{\pi}(s, a) = \frac{1-\gamma}{1-\gamma^{T+1}} \sum_{t=0}^T \gamma^t P_{\pi}(s_t = s, a_t = a)$, where $\frac{1-\gamma}{1-\gamma^{T+1}}$ is a normalization to ensure the probability sum equals one. As can be seen, JS divergence considers both forward and reverse KL divergence between the learned behavior policy and the target policy, making the learned behavior policy precise and stable.

3 METHODOLOGY

We first formulate the click model as an imitation learning problem and then present the overview of our proposed method AICM. After that, we introduce each component of AICM in detail.

3.1 Problem Formulation

Users' interaction with a ranked list can be naturally interpreted as a sequential decision-making process. As illustrated in Figure 1, a user starts a search session by issuing a query q , and the ranking system delivers a ranked list with T corresponding documents $D = \{d_1, d_2, \dots, d_T\}$. The user examines the presented list, possibly clicks one or more documents, and then abandons the list to end the interaction. During such a process, a click sequence $\{c_1, \dots, c_T\}$ is generated. The goal of click models [6] is to simulate the process from issuing a query till abandoning the search.

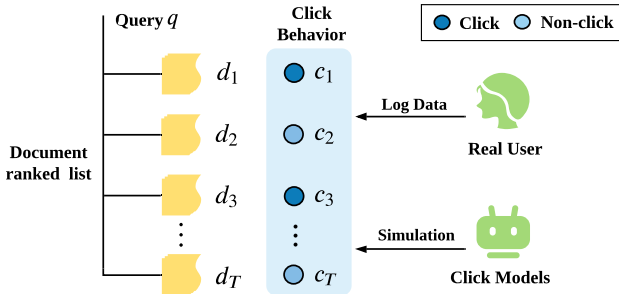


Figure 1: An overview on click model

Note that in this paper we consider a general click model setting, where the information of the user's previous search queries in the same session (like in CACM [10]) are not considered.

As a sequential decision-making process, a Markov decision process (MDP) can be used to model user behaviors, where the key components are defined as follows.

- **State.** The initial user state s_0 is initialized with the query q . The state s_t contains current document d_t and the user's interactions c_1, \dots, c_{t-1} (click or not) with the documents before rank t , specifically $s_t = \{q, d_1, \dots, d_{t-1}, d_t, c_1, \dots, c_{t-1}\}$.
- **Action.** An action a_t is the user's interaction with document d_t at rank t , i.e., $a_t = c_t$. Whether the user clicks on an item is based on the policy $\pi_\theta(a_t|s_t)$, as parameterized by θ .
- **Transition.** The state s_t updates according to the user's interaction c_t and the next document d_{t+1} , i.e., $s_{t+1} = \{s_t, c_t, d_{t+1}\}$ for $t > 0$. Note that when $t = 0$, we have $s_1 = \{s_0, d_1\}$.

Similar to many existing click models [6, 10], we do not model the abandonment explicitly, rather our model is trained to predict low click probabilities for documents that are unlikely to be examined by the user. The state at the end of the ranked list is simply set as the terminal state.

3.2 Overview of AICM

In imitation learning, we aim to learn a behavior policy $\pi_\theta(a|s)$ from the state-action sequences provided by experts, i.e., expert demonstrations. In this work, we propose Adversarial Initiation Click Model (AICM), by adopting GAIL framework to imitate the expert policy. AICM consists of three parts: 1) embedding layer for the query, document and interaction representations; 2) generator $\pi_\theta(a|s)$, i.e., the behavior policy, that generates user clicks; and 3) discriminator $D_w(s, a)$ that measures the difference between the generated user clicks and the ground truth clicks, as parameterized by w . To alleviate the exposure bias, the generator and discriminator are learned in an adversarial training paradigm. The overall framework for AICM is shown in Figure 2.

We describe how query q , document d_t and interaction c_t are represented in the embedding layer. For each document d_t , we incorporate its vertical type v_t , which is an important feature that infers the presentation style for each document. Common vertical types for a commercial search engines include the organic result, the encyclopedia vertical, the illustrated vertical, and etc. We first transform the original ID feature into a high-dimensional sparse features via one-hot encoding. Then the embedding layer is performed on the one-hot vectors to map them to low-dimensional, dense real-value embedding vectors:

$$\begin{aligned} \mathbf{v}_q &= \text{Emb}_q(q), & \mathbf{v}_d &= \text{Emb}_d(d_t), \\ \mathbf{v}_v &= \text{Emb}_v(v_t), & \mathbf{v}_c &= \text{Emb}_c(c_t), \end{aligned} \quad (6)$$

where $\text{Emb}_q \in \mathbb{R}^{N_q \times l_q}$, $\text{Emb}_d \in \mathbb{R}^{N_d \times l_d}$, $\text{Emb}_v \in \mathbb{R}^{N_v \times l_v}$, $\text{Emb}_c \in \mathbb{R}^{N_c \times l_c}$, N_* and l_* denote the input size and the embedding size of each feature, respectively¹.

3.3 Generator

The generator $\pi_\theta(a|s)$ generates users' feedback based on state s . The state s carries the information of users' historical interactions with the documents presented before. We mainly follow the

¹When there is no ambiguity, we omit the subscripts of embeddings for the ease of presentation.

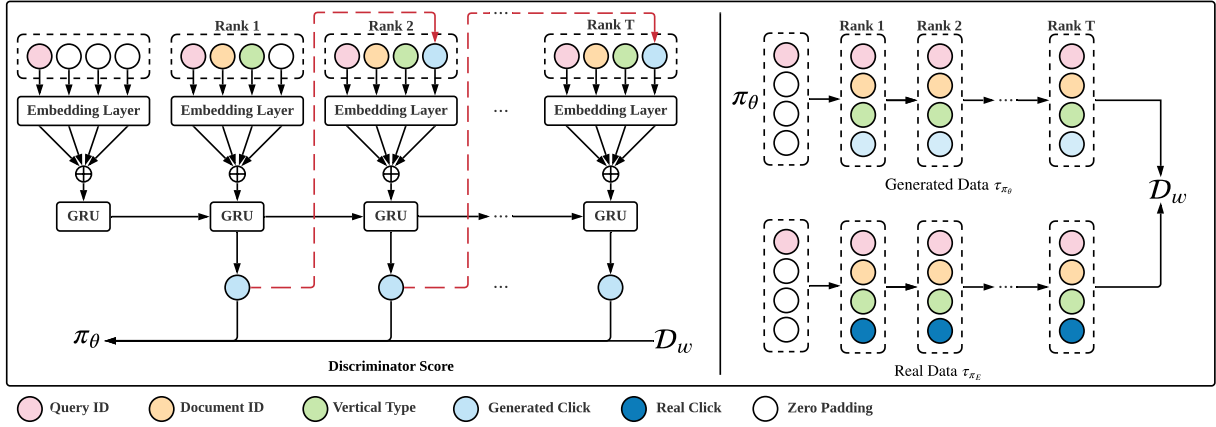


Figure 2: The overall framework of AICM. Left: model architecture of the generator. Right: model architecture of the discriminator. The blank node is zero padding which will be mapped to the zero vector of corresponding shape as described in Section 3.3 and Section 3.4 after the embedding layer.

network configuration of NCM [6] and adopt the gated recurrent unit (GRU) [12] as the building block, which performs similarly to LSTM [21] but is computationally cheaper. The process of generator $\pi_\theta(a|s)$ can be divided into following steps:

- (1) A user starts the session by issuing query q and the hidden state \mathbf{h}_0 is initialized with q , where the document \mathbf{v}_d , vertical type \mathbf{v}_v and previous interaction \mathbf{v}_c are initialized with $\mathbf{0}_d, \mathbf{0}_v, \mathbf{0}_c$.
- (2) At rank 1, the user examines the first document. The current hidden state \mathbf{h}_1 encodes the last state \mathbf{h}_0 , document embedding for current document \mathbf{v}_d , its corresponding vertical type embedding \mathbf{v}_v , and the previous interaction \mathbf{v}_c via a GRU unit. The current action a_1 with document d_1 is generated according to the action probability from the policy $\pi_\theta(a_1|s_1) = \text{Softmax}(\text{Linear}(\mathbf{h}_1))$.
- (3) The previous interaction \mathbf{v}_c is updated with the embedding of current action a_1 , i.e., click or not click.
- (4) For rank $t > 1$, steps (2) and (3) are repeated to select current action a_t and update previous interaction \mathbf{v}_c .

The structure of the generator $\pi_\theta(a|s)$ is described as:

$$\mathbf{x}_t = \begin{cases} \mathbf{v}_q \oplus \mathbf{0}_d \oplus \mathbf{0}_v \oplus \mathbf{0}_c & t = 0 \\ \mathbf{v}_q \oplus \mathbf{v}_d \oplus \mathbf{v}_v \oplus \mathbf{0}_c & t = 1 \\ \mathbf{v}_q \oplus \mathbf{v}_d \oplus \mathbf{v}_v \oplus \mathbf{v}_c & t = 2, \dots, T \end{cases}, \quad (7)$$

$$\mathbf{h}_t = \text{GRU}_g(\mathbf{h}_{t-1}, \mathbf{x}_t),$$

$$\pi_\theta(a_t|s_t) = \text{Softmax}(\text{Linear}(\mathbf{h}_t)),$$

where \oplus is the vector concatenation, $\mathbf{0}_*$ denotes a zero vector with size l_* for the corresponding feature and \mathbf{h}_t is the hidden representation of s_t . Note that in NCM the query embedding \mathbf{v}_q is only used at step 0 while in AICM we encoded this information at each step to ensure it not forgotten during the propagation of RNN [17].

3.4 Discriminator

The discriminator $D_w(s, a)$ distinguishes the state-action pairs (s, a) generated by the behavior policy $\pi_\theta(a|s)$ from those of expert policy. We also use GRU as the building block for $D_w(s, a)$. To be

consistent with the generator, the initial state \mathbf{h}'_0 of the discriminator is initialized with query embedding \mathbf{v}_q at rank 0. At rank $t \geq 1$, the GRU unit takes as input the query embedding \mathbf{v}_q , document embedding \mathbf{v}_d , vertical embedding \mathbf{v}_v , and current interaction \mathbf{v}_c with d_t (recall that in Eq. (7), \mathbf{v}_c is users' previous interaction with d_{t-1}), and outputs a hidden vector \mathbf{h}'_t , which contains the information of both s_t and a_t . The structure of the discriminator $D_w(s, a)$ is described as:

$$\mathbf{x}'_t = \begin{cases} \mathbf{v}_q \oplus \mathbf{0}_d \oplus \mathbf{0}_v \oplus \mathbf{0}_c & t = 0 \\ \mathbf{v}_q \oplus \mathbf{v}_d \oplus \mathbf{v}_v \oplus \mathbf{v}_c & t = 1, \dots, T \end{cases}, \quad (8)$$

$$\mathbf{h}'_t = \text{GRU}_d(\mathbf{h}'_{t-1}, \mathbf{x}'_t),$$

$$D_w(s_t, a_t) = \text{Sigmoid}(\text{Linear}(\mathbf{h}'_t)).$$

Note that the hidden state \mathbf{h}'_t encodes the information of both the state s_t and action a_t while \mathbf{h}_t in Eq. (7) only encodes the information of state s_t .

3.5 Adversarial Training

The behavior policy $\pi_\theta(a|s)$, i.e., the generator, generates click sequences, while the discriminator $D_w(s, a)$ measures the difference between the generated click sequences and the ground-truth sequences. The generator and discriminator are updated according to the following procedures until convergence.

Firstly, we sample trajectories τ_{π_θ} from the behavior policy $\pi_\theta(a|s)$ and τ_{π_E} from expert demonstrations, then we update the discriminator parameters w with the gradient

$$\hat{\mathbb{E}}_{\tau_{\pi_\theta}} [\nabla_w \log D_w(s, a)] + \hat{\mathbb{E}}_{\tau_{\pi_E}} [\nabla_w \log (1 - D_w(s, a))]. \quad (9)$$

Each time we obtain an updated discriminator $D_w(s, a)$, we take a gradient step using Proximal Policy Optimization (PPO) [29] to update the generator, according to

$$\hat{\mathbb{E}}_{\tau_{\pi_\theta}} [\nabla_\theta \log \pi_\theta(a|s) Q(s, a)] - \lambda \nabla_\theta H(\pi_\theta), \quad (10)$$

where

$$Q(\bar{s}, \bar{a}) = \hat{\mathbb{E}}_{\tau_{\pi_\theta}} [\log D_w(s, a) | s_0 = \bar{s}, a_0 = \bar{a}]. \quad (11)$$

The state-action value function defined in Eq. (11), which controls the direction and scale of policy gradient, is built upon the reward provided by the discriminator $D_w(s, a)$. It works from two aspects. On one hand, it gives low reward when the next click of the generated click sequence differs from training data, which is similar to most state-of-the-art methods. On the other hand, it also gives low reward to the generated sequence where the prefix, i.e., previous generated clicks, is significantly different from training data, which explicitly constrains the propagation of error. During the training, as the discriminator better distinguishes the generated sequences and the ground truth sequences, which makes the generator produce more realistic prefix, the exposure bias can be sufficiently alleviated.

Overall, by alternately updating the discriminator and the generator according to Eq. (9) and Eq. (10), we solve the optimization problem in Eq. (3), which essentially minimizes the JS divergence between the occupancy measures under the behavior policy and the expert policy. Recall that, most existing methods minimize KL divergence, which tends to average on all the patterns (assuming that user behaviors are complex and contain multiple pattern modes) and thus fails to fit the complex user behaviors. Compared to KL divergence, minimizing JS divergence, which concentrates more on the major pattern [5], encourages each click generated by behavior policy to be “real” according to expert demonstrations instead of trying to correctly cover each pattern from the demonstrations. Such tendency ensures the good quality of generated clicks, especially in case of sparse data and large search space.

4 THEORETICAL ANALYSIS

In this section, we analyze how the exposure bias is reduced in AICM theoretically.

DEFINITION 4.1. Define $R(s_t, a_t)$ as the user’s immediate utility gain at step t . $J(\pi) = \mathbb{E}_{s_0 \sim p_0, a_t \sim \pi(\cdot|s_t), s_{t+1} \sim P(\cdot|s_t, a_t)} [\sum_{t=0}^T \gamma^t R(s_t, a_t)]$ denotes the expected T step utility under current click policy π .

Definition 4.1 defines the user’s intrinsic reward function and the policy-level expected utility based on it. In click models, future states are influenced by current decisions. The discount factor γ describes how much we should consider future states to make an optimal decision at each step. We assume that under the expert policy, the user’s utility is maximized, so the ultimate goal for a click model is to minimize the following utility gap:

$$|J(\pi) - J(\pi_E)| = \left| \sum_{t=0}^T \gamma^t \sum_{s_t, a_t} (P_\pi(s_t, a_t) - P_{\pi_E}(s_t, a_t)) R(s_t, a_t) \right|. \quad (12)$$

Firstly, we derive the utility gap for a click policy $\pi(a|s)$ based on behavior cloning. From Eq. (1) we can derive the following theorem.

THEOREM 4.1. For a click policy $\pi(a|s)$ based on behavior cloning, the KL divergence between $\pi(a|s)$ and the expert policy for each state visited by the expert policy can be bounded by a constant ϵ_{bc} , i.e., $\max_s D_{KL}(\pi_E(\cdot|s), \pi(\cdot|s)) \leq \epsilon_{bc}$. Assume that the reward function is bounded by an absolute value R_{max} , then the utility gap $|J(\pi) - J(\pi_E)|$ is bounded by

$$|J(\pi) - J(\pi_E)| \leq 2T(T+1)R_{max}\sqrt{\epsilon_{bc}}. \quad (13)$$

The proof is in Appendix A.1. According to Theorem 4.1, the exposure bias problem exists for a BC-based click policy. To be specific, in training stage the policy $\pi(a|s)$ is learned assuming each previous click behavior is real while in testing stage the next click is generated based on previous predictions, which might have not been seen during training. Under such a condition the induced utility gap is quadratic w.r.t. the list length T .

After that, we derive the utility gap for a click policy $\pi(a|s)$ based on GAIL. From Eq. (4) we can derive the following theorem.

THEOREM 4.2. For a click policy $\pi(a|s)$ based on GAIL, the JS divergence between the occupancy measure $\rho(s, a)$, i.e., the distribution of state-action pairs, under the click policy $\pi(a|s)$ and expert policy $\pi_E(a|s)$ can be bounded by ϵ_{ga} , i.e., $D_{JS}(\rho_\pi, \rho_{\pi_E}) \leq \epsilon_{ga}$. Assume that the reward function is bounded by an absolute value R_{max} , then the utility gap $|J(\pi) - J(\pi_E)|$ is bounded by

$$|J(\pi) - J(\pi_E)| \leq 2\sqrt{2}R_{max}(T+1)\sqrt{\epsilon_{ga}}. \quad (14)$$

The proof is in Appendix A.2. According to Theorem 4.2, the utility discrepancy induced by AICM is linear to list length T . AICM generates each click based on previous predictions and evaluates the quality of the whole generated sequence instead of one-step click. In such a dynamic training, we alleviate the exposure bias as in BC-based methods and reduce the utility gap significantly from $O(T^2)$ to $O(T)$.

5 EXPERIMENT

In this section, we conduct extensive experiments² to answer the following questions:

- RQ1** How does AICM perform in click prediction and relevance estimation compared with the existing click models?
- RQ2** Does AICM perform better than the existing click models in recovering the distribution of real data?
- RQ3** How does AICM perform when the document lists are provided in a bad order?
- RQ4** What are the influences of different model configurations?

5.1 Experimental Setup

5.1.1 Dataset. Following CACM [10], we use TianGong-ST dataset³, which is an open search log dataset released by Chinese commercial search engine *Sougou.com* in 2019. In TianGong-ST [9], there are 147,155 sessions, 340,596 unique queries and 309,287 unique documents. The dataset is divided into training, validation, and test sets with proportion 8:1:1. There are also 2,000 query-sessions with human-annotated relevance labels to facilitate relevance estimation. The statistics of this dataset are shown in Table 1.

Table 1: Basic statistics of TianGong-ST dataset.

	training	validation	test
# sessions	117, 431	13, 154	16, 570
# unique queries	35, 903	9, 373	11, 391
avg. session length	2.4099	2.4012	2.4986

²The experiment code with running instructions is available at <https://github.com/xydaisjtu/AICM>.

³<http://www.thuir.cn/tiangong-st/>

5.1.2 Baselines. The existing click models can be categorized into two classes: PGM-based and NN-based methods. CCM [18], DCM [19], DBN [8], SDBN [13], PBM [14] and UBM [15] are considered as representative PGM-based click models, of which open-source implementations are available⁴. For NN-based click models, we consider NCM [6] and CACM [10] for experimental comparison.

5.1.3 Evaluation Metrics. We use three traditional metrics for click prediction and relevance estimation tasks. In addition, we propose two metrics (Reverse PPL and Forward PPL) to evaluate the generalization and data distributional coverage of click models. More details are described in Section 5.3.

For click prediction task, we report the log-likelihood (LL) and perplexity (PPL) [15] of each model. The definitions of the log-likelihood and click perplexity at the rank r are as follows:

$$LL = \frac{1}{MN} \sum_{i=1}^N \sum_{t=1}^M C_{i,t} \log \mathcal{P}_{i,t} + (1 - C_{i,t}) \log(1 - \mathcal{P}_{i,t}), \quad (15)$$

$$PPL@t = 2^{-\frac{1}{N} \sum_{i=1}^N C_{i,t} \log \mathcal{P}_{i,t} + (1 - C_{i,t}) \log(1 - \mathcal{P}_{i,t})}, \quad (16)$$

where the subscript t is the rank position in a result list, N is the total number of queries, and M is the number of results in a query. $C_{i,t}$ and $\mathcal{P}_{i,t}$ denote the real click signal and the predicted click probability of the t -th result in the i -th query. The total perplexity performance is calculated by averaging perplexities over all the positions. Lower values of perplexity and higher values of log-likelihood correspond to better click prediction performance.

For relevance estimation task, we use click models to rank the document list and calculate the mean Normalized Discounted Cumulative Gain (NDCG) [22] according to the human labels. We report NDCG scores at truncation level 1, 3, 5 and 10.

5.1.4 Implementation Details. We train AICM with a mini-batch size of 128 by using the Adam optimizer. The embedding size and hidden size of GRU are both 64. The initial learning rate for the generator and discriminator are 5×10^{-4} and 1×10^{-3} with a decay rate of 5×10^{-1} . To avoid overfitting, we set the coefficient of L2 norm and dropout rate to 1×10^{-5} and 5×10^{-1} . At the beginning of the training, we use the maximum likelihood estimation (MLE) to pre-train the generator π_θ and discriminator D_w on training set with the initial learning rate of 1×10^{-3} . Finally, we adopt the model at the iteration with the lowest validation PPL for evaluation in the test set. To ensure fair comparison, we also fine-tune all the baseline models to achieve their best performance.

5.2 Performance on Traditional Metrics (RQ1)

The results for the click prediction task and the relevance estimation task are presented in Table 2, from which we can obtain the following observations.

- (1) All NN-based models significantly outperform PGM-based models in the click prediction and the relevance estimation tasks. NN-based models learn the distributed representations of queries and documents, therefore they can better capture the user behavior patterns.
- (2) CACM performs the best among all the baseline models, followed by NCM and PGM-based click models. CACM can better

Table 2: Click model performance on traditional metrics. The best results are given in bold. * and ** indicate statistically significant improvement (measured by Wilcoxon signed-rank test with p-value < 0.01 and p-value < 0.001) over all baselines.

Model	Click Prediction		Relevance Estimation			
	LL	PPL	NDCG@1	NDCG@3	NDCG@5	NDCG@10
CCM	-0.2224	1.2034	0.6702	0.6941	0.7229	0.8477
DCM	-0.2302	1.1994	0.6807	0.6824	0.7161	0.8452
DBN	-0.2218	1.2103	0.6711	0.6958	0.7241	0.8471
SDBN	-0.2328	1.2116	0.6868	0.6846	0.7177	0.8455
PBM	-0.1483	1.1894	0.6481	0.6419	0.6726	0.8235
UBM	-0.1494	1.1896	0.6435	0.6381	0.6681	0.8223
NCM	-0.1443	1.1855	0.7003	0.7041	0.7351	0.8608
CACM	-0.1426	1.1832	0.7347	0.7153	0.7403	0.8662
AICM	-0.1385**	1.1747**	0.7348	0.7167*	0.7439*	0.8667*

capture the user behavior patterns by taking session-level information into account, which is consistent with the results reported in [10].

- (3) For click prediction, AICM significantly outperforms all the baseline models. As AICM shares the same policy structure with NCM, such improvement validates the effectiveness of applying GAIL framework on click models for click prediction. Adversarial training enables AICM to better capture the user behavior patterns, instead of only fitting the click logs via MLE.
- (4) For relevance estimation, AICM performs better than the best baseline model (i.e., CACM) at all truncation levels in terms of NDCG. The baseline CACM models examination prediction and relevance estimation separately, and uses the extra session-level information. On the contrary, without complex model structure and session-level side information, our AICM can still achieve comparatively better performance with CACM in relevance estimation task, which demonstrates the effectiveness of our proposed GAIL framework for click models.

5.3 Distributional Coverage (RQ2)

5.3.1 Metrics for Distributional Coverage. Regarding the click model as a type of generative model for click signal generations, click models are to approximate the true data distribution that underlies the click log data and generate click samples of high fidelity. Traditional tasks and the corresponding metrics (e.g., click prediction task and LL, PPL) are not very suitable, because they view the click model as a predictive model and only deal with one-step click probabilities $\mathcal{P}_{i,t}$ conditioned on true previous clicks. We need a task that views the click model as a generative model and measures the quality of generated samples, i.e., the whole click sequences based on its own predictions. Therefore, we propose a novel task for click models, called **distributional coverage**, in which we aim to measure the similarity between the true data distribution and the data distribution learned by the click model. Greater similarity between the true data distribution and the learned data distribution implies higher fidelity and better distributional coverage of the click model.

Since it is not possible to obtain the true data distribution, we cannot measure the similarity directly. A common quantitative measure to test the fidelity and distributional coverage of generative models is to evaluate the generated samples via a strong surrogate

⁴<https://github.com/markovi/PyClick>

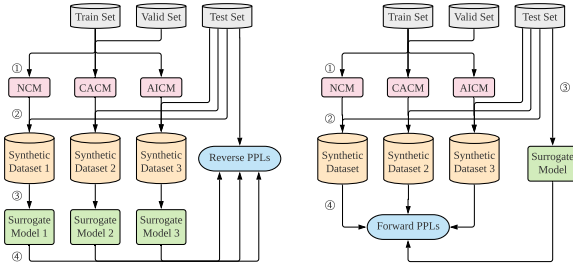


Figure 3: Computation Flow charts of Reverse PPL (Left) and Forward PPL (Right).

model. Following [36], we propose two novel metrics, **Reverse PPL** and **Forward PPL**. The surrogate model is the intermediary to evaluate the similarity between the generated samples and the real data samples. Reverse PPL is the PPL of a surrogate model that is trained on generated samples and evaluated on held-out real data. Forward PPL is the PPL of a surrogate model that is trained on held-out real data and evaluated on generated samples.

The computation flow charts of Reverse PPL and Forward PPL are shown in Figure 3. After training target click models based on training and validation sets, we use target click models to generate click signals based on queries and corresponding document lists in the test set, while document lists are kept in the original order (i.e., no permutation). Click signals are generated by sampling from a Bernoulli distribution that takes 1 with probability $\mathcal{P}_{i,t}$ and 0 with probability $1 - \mathcal{P}_{i,t}$.

To generate a synthetic dataset of a similar size to the training set, click signals are independently sampled 7 times for each query in the test set, resulting in 289,835 queries. For each click model (e.g., NCM, CACM, AICM), a synthetic dataset is generated following the above process. To evaluate the fidelity and distributional coverage of different click models, we compute Reverse PPL and Forward PPL of individual synthetic datasets. Lower value of Reverse/Forward PPL indicates better performance in distributional coverage task.

While traditional PPL metric in click prediction task only considers the click model as a predictive model, Reverse/Forward PPL in distributional coverage task view the click model as a generative model and directly measure the data distribution similarity by taking generated click sequences into account. Therefore, Reverse/Forward PPL are more suitable in real-world application scenarios where click models aim to build a simulation environment and provide simulated click signals.

5.3.2 Performance for Distributional Coverage. In our experiments, we measure the Reverse/Forward PPL of AICM, CACM, NCM and UBM. To conduct an adequate experiment, we use UBM as the PGM-based surrogate model and NCM as the NN-based surrogate model. For a fair comparison, surrogate models used in both Reverse PPL and Forward PPL for different click models are all of the same model size and are trained with the same training epochs. In addition, we also test Reverse/Forward PPL of the real data, i.e., the PPL of the surrogate model trained on held-out real data and evaluated on the same held-out real data, which are supposed to provide the best

Table 3: Reverse/Forward PPL of Surrogate UBM/NCM models based on different synthetic datasets generated from target click models (e.g., UBM/NCM/CACM/AICM). Differences in Reverse/Forward PPL between any pair of the click models are statistically significant (p -value < 0.001).

Data	Surrogate UBM		Surrogate NCM	
	Reverse PPL	Forward PPL	Reverse PPL	Forward PPL
Real data	1.1412	1.1412	1.1453	1.1453
UBM samples	1.4249	3.3833	1.4231	2.9435
NCM samples	1.1831	1.2072	1.1848	1.2021
CACM samples	1.1854	1.2615	1.1812	1.2565
AICM samples	1.1747	1.1383	1.1745	1.1324

values for these two metrics. Results are presented in Table 3, from which we can obtain the following observations.

- (1) As a PGM-based model, UBM achieves worse performance compared to NN-based methods in terms of Reverse PPL and Forward PPL for both two surrogate models, though its traditional PPL metric is very close to the best baseline model CACM in Table 2. This observation suggests that, the distributed vector representations is better than the traditional binary random variables representation in recovering the underlying distribution of click log data.
- (2) CACM fails to defeat NCM in these two metrics, though it shows a significant improvement in the traditional PPL metric. Observation (1) and (2) show that Reverse/Forward PPL for distributional coverage task have different tendencies from traditional metrics (i.e., LL and PPL) for click prediction task. These two tasks evaluate different aspects of click models. Click prediction task considers one-step conditioned click probability, and distributional coverage measures the distributional discrepancy after the whole sequence is generated.
- (3) AICM outperforms all the baselines by a statistically significant margin (p -value < 0.001) in terms of both Reverse PPL and Forward PPL, with different surrogate models. This indicates that AICM can better recover the real data distribution of the click logs, which is to say, AICM is able to better capture the pattern of user behaviors in the real data.
- (4) An interesting observation we find in Table 3 is that Forward PPL of AICM even outperforms that of the real data. On one hand, this observation indicates that AICM learns relatively simpler data pattern compared to the real data pattern, which can be regarded as a denoising process (i.e., outliers are removed). On the other hand, the “proper” performance of AICM for Reverse PPL (i.e., better than all the baselines and worse than the real data) shows that the data pattern learned by AICM is not too simple to fall in mode collapse.

5.3.3 Visualization for Distributional Coverage. Furthermore, in Figure 4, we visualize the t-SNE projections of the document embeddings and GRU hidden states learned by the surrogate NCM from synthetic datasets generated by different click models. The results on UBM synthetic dataset are not visualized because its Reverse/Forward PPL are significantly worse than the others. Note that we do not distinguish hidden states at different ranks with different colors. We can observe that both projections of document embeddings and GRU hidden states based on AICM synthetic

dataset are closer to the real data compared to NCM and CACM. The projections of NCM and CACM perform similarly. These observations are consistent to the results of Reverse PPL in Table 3, which again validates the ability of AICM to capture the underlying distribution of user behaviors and generate click samples of high fidelity.

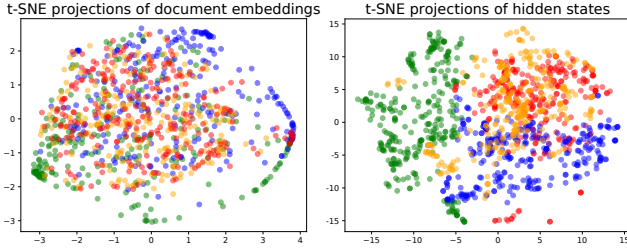


Figure 4: Two-dimensional t-SNE projections of document embeddings and hidden states learned by surrogate NCM model from different synthetic datasets. Colors correspond to synthetic datasets. Green: NCM, Blue: CACM, Orange: AICM, Red: real data. (Best viewed in color.)

5.4 Performance in Bad Cases (RQ3)

Click models are trained and tested on real-world click logs, the document lists of which come from a well-trained ranking policy. However, when the click model is used as a simulation environment for a ranking policy, we cannot make the assumption that the ranking policy is always well-trained. Therefore, we consider whether the click model can provide stable performance in such bad cases where the document lists are not reasonably ranked. To be specific, we shuffle the original document lists which are well ranked and generate clicks based on such new lists.

The traditional metrics (e.g., LL and PPL) are not suitable to evaluate the new generated clicks, because we do not have ground truth click signals on shuffled document lists. Whereas our proposed Reverse/Forward PPL in Section 5.3 are competent.

Similar to that in Section 5.3, we generate different synthetic datasets using different target click models, where the input document lists are permuted from the original test set. We permute the original document lists in two different ways: half permutation and full permutation. In half permutation, we separately shuffle the first half (i.e., rank 1 to 5) and the second half of the list, ensuring that the position of a document do not change dramatically (e.g., changing from rank 10 to rank 1). In full permutation, we shuffle the whole list, so that a striking position change is allowed. After generating synthetic datasets, we train surrogate models to measure Reverse/Forward PPL. The results are displayed in Figure 5, from which we can obtain the following observations:

- (1) Compared to NCM and CACM, AICM achieves the best and the most stable performance, no matter when the inputs are not permuted, half permuted and fully permuted. This indicates that, no matter whether the input lists are permuted, the data distribution of the synthetic dataset generated by AICM is consistently closest to the real data distribution. This demonstrates that AICM is able to capture and simulate user

behaviors even when it faces such bad cases where input lists are not well ranked.

- (2) We can sometimes observe performance improvement (i.e., the decrease of Reverse/Forward PPL) when input lists are permuted. Such phenomenon contradicts with our initial intuition that the performance of a click model should decrease if input lists are not well ranked, i.e., are permuted. The reason for this phenomenon differs in AICM and baselines.

- NN-based baseline models use MLE methods to cover the average pattern underlying the training set, which may sacrifice the generalization. If permuted lists happen to compensate for the pattern shrinkage caused by MLE methods, then it may lead to performance improvement in Reverse PPL, since Reverse PPL favors a diversified pattern. That is why in NN-based baseline methods, Reverse PPL sometimes decreases but Forward PPL does not.
- AICM optimizes JS divergence, which is equivalently a combination of reverse KL divergence and forward KL divergence. Reverse KL divergence targets on the major pattern and forward KL divergence targets on the average pattern [5]. Optimizing them together allows AICM to capture the underlying distribution properly, leading to a quite stable or even better performance on Reverse and Forward PPL when list permutation happens.

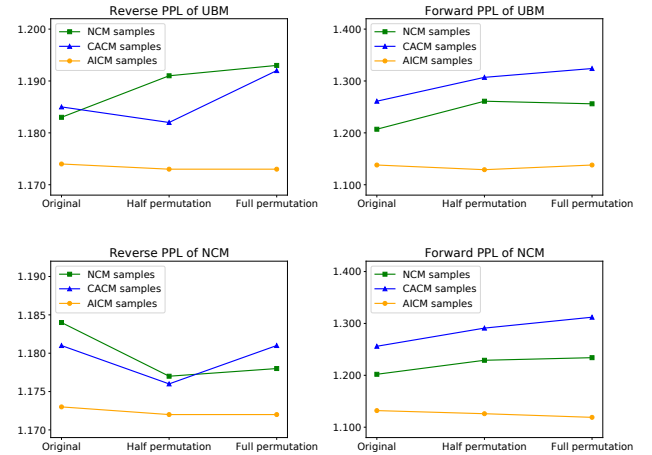


Figure 5: Reverse PPL and Forward PPL of Surrogate UBM/NCM models based on different synthetic datasets at different permutation levels.

5.5 Ablation Study (RQ4)

5.5.1 Ablation Study on Pre-training Strategy. A sufficient pre-training is necessary to apply adversarial training to sequence generative models [34]. In our experiments above, we also adopt the pre-training strategy to stabilize the adversarial training process. In this section, we conduct experiments to investigate the performance of AICM when the supervised pre-training is insufficient. The results are shown in Figure 6. Only training curves of negative LL performance are displayed since all metrics (i.e., LL, PPL

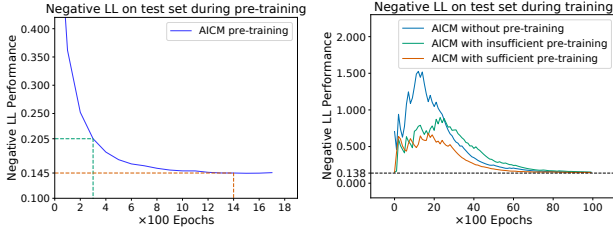


Figure 6: Left: Negative LL performance on test set during pre-training. The dashed lines represent the starting point of training AICM. Right: Negative LL performance on test set with different pre-training epochs before training. The dashed line represents the average negative LL performance over three training strategies. (Best viewed in color.)

and NDCG) show a similar trend. We observe that the pre-training strategy does not influence the final convergence of AICM, but only impacts the range of performance fluctuation during training.

The discriminator provides reward guidance when training the generator. If no pre-training strategy is applied or AICM is insufficiently pre-trained, the generator will act almost randomly at the beginning of the training, and the discriminator can identify the generated click sequences to be unreal with high confidence. This leads to low rewards for almost every actions the generator takes, which does not guide the generator towards a good direction for performance improvement, resulting in inferior performance at the beginning. However, as the training goes on, the generator and discriminator can gradually learn from each other and finally converge, which shows the stability of AICM.

5.5.2 Ablation Study on Training Strategy. In our experiments, we find that the stability of AICM highly depends on training strategies. More specifically, hyper-parameters g_step and d_step have a large effect on the performance of AICM. Figure 7 shows the effect of these two parameters. Suppose we set $g_step = k$ and $d_step = m \times n$. Then, in each epoch, we train the generator for k times, and use the trained generator to generate m synthetic trajectories. For each trajectory τ , the discriminator is trained for n times, resulting in total $m \times n$ updates for the discriminator in each epoch. From Figure 7, we can obtain the following observations:

- (1) Strategy 1, which is adopted in our experiments above, achieves the best performance. As the generator performs the best, the loss of the discriminator is higher than that of other strategies. In addition, the fluctuation at the beginning is caused by adversarial updates between generator and discriminator, which has been explained in Section 5.5.1.
- (2) In strategy 2, g_step is much larger than d_step , which leads to training the generator many times before updating the discriminator once. This strategy results in a fast convergence of the generator. However, in this case, the generator improves so quickly, that the discriminator cannot get fully trained and thus provides a misleading signal gradually. That is why strategy 2 leads to worse performance in AICM than strategy 1.
- (3) In strategy 3, the discriminator is sufficiently trained in each epoch. A fully trained discriminator can easily distinguish the

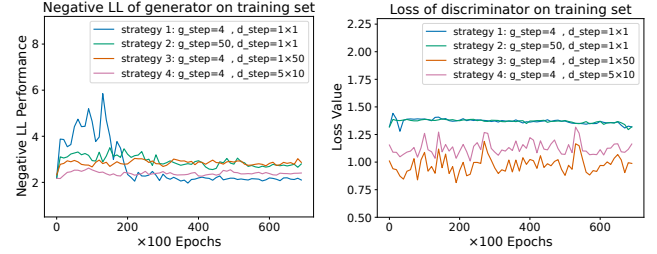


Figure 7: The comparison of negative LL performance during training period for the generator and discriminator w.r.t. different g_step - d_step configuration. (Best viewed in color.)

fake sequence generated by an insufficiently trained generator. Thus almost every synthetic sequence receives a low reward, which does not provide a good guidance for the generator.

- (4) Compared to strategy 3, the total number of updates for the discriminator in strategy 4 is still 50. But in each epoch, we use the generator to generate 5 synthetic trajectories and update the discriminator 10 times for each trajectory. This alleviates the overfitting of the discriminator and provides meaningful signal to the generator. Thus, the negative LL performance of the generator in strategy 4 is much better compared with strategy 3. However, strategy 4 performs worse than strategy 1 since the discriminator is still overtrained.

From the analysis above, we conclude that AICM benefits from a proper ratio of g_step and d_step , which is in line with the theorem in [16]. It is important to balance the training of the generator and discriminator. Only if the discriminator is capable of consistently differentiating real data from generated data, which should not be too simple to be distinguished, the supervised signal from discriminator can be meaningful and the whole adversarial training process can be stable and effective.

5.5.3 Ablation Study on Discount Factor γ . The discount factor γ controls how much of the future we should look ahead to make the current decision. Typically, γ is viewed as part of the problem. However, in practice, we need to tune this parameter to obtain the best value that is suitable for certain tasks. In Figure 8, we show the PPL and negative LL performance on test set w.r.t different γ values. The best performance is obtained at $\gamma = 0.1$. This is a small value, showing a large discount on future rewards. This is reasonable due to the existence of position bias. The state in the distant future often corresponds to a lower position and becomes less important.

6 RELATED WORK

We first describe the prior works in click models, then we discuss the connections and distinctions between AICM and previous GAN/GAIL based user simulation models.

Click Models. Traditional click models [13], which are based on PGM framework, treat user behaviors as a sequence of observable and hidden events. They usually incorporate different assumptions on user behaviors to specify how documents and clicks at different positions affect each other. Richardson et al. [27] proposed the *examination hypothesis*, under which the probability of click are

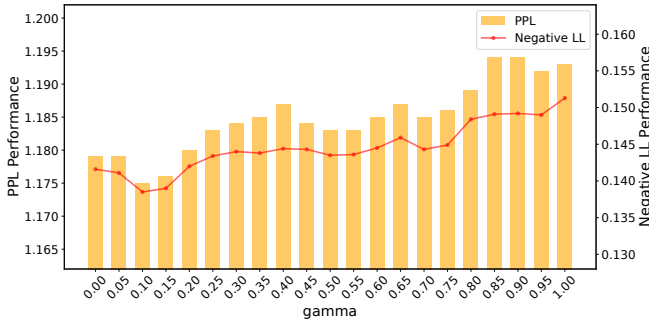


Figure 8: The comparison of PPL and negative LL performance w.r.t. different γ values.

decomposed into the examination probability and the document relevance. Different click models study examination probability differently. The simplest click model that follows the examination hypothesis is the position-based model (PBM) [14], which assumes that the examination probability only relates to the displayed positions. Craswell et al. [14] proposed the cascade model (CM) by assuming that users sequentially scan each document in the list until the first click. CM can only handle query sessions with exactly one click. On the basis of CM, user browsing model (UBM), dynamic Bayesian network (DBN), dependent click model (DCM), and click chain model (CCM) have been proposed to overcome this limitation.

To get better expressive power and flexible dependencies, NN-based approaches have been proposed. The neural click model (NCM) [6] is the first attempt to apply neural networks to click models. NCM represents user behaviors as a sequence of hidden states instead of binary events. The following neural network based approaches also adopt this distributed representation framework. The click sequence model (CSM) [7] incorporates an encoder-decoder architecture, where the encoder computes contextual embeddings of the documents and the decoder predicts the position sequence of the clicked documents. The contextual-aware click model (CACM) [10] takes the session-level information into consideration and separates the modeling of relevance and examination. Such methods suffer from exposure bias and inferior estimation, which is successfully alleviated in AICM by dynamic modeling and adversarial training.

GAN/GAIL based User Simulation. The framework of GAN/GAIL has been successfully adopted for user simulation in many previous works [2, 11, 30]. These works are mostly built as simulators to enhance RL-based recommendation agents. These works model cross-page interactions, which differs from AICM in problem definition. VirtualTaobao [30] models state transitions as turning to next page or switching to another user, and users' actions are simply defined as her interactions to the whole page, i.e., buying, leaving, or turning page. GAN-CDQN [11] models state transitions as turning to the next page, and define users' actions as picking an item (or not pick) from the k item set regardless of the order of item lists. Similar as above, IRecGAN [2] also models state transitions as turning to the next page and users' actions are defined as a click or not on a ranked item of the list.

Such a modeling is restrictive and many important details of user behaviors might be lost, e.g., the rank of clicked items, the context of clicked items, even which item is clicked (in VirtualTaobao and IRecGAN). Also, it cannot deal with multiple clicks, which are common in real-world applications. Moreover, none of the mentioned models can be used to evaluate a ranking function since they simply ignore the order of the ranked list. In AICM, we focus on users' interaction with a ranked list and model a fine-grained user behavior within the ranked list, which provides useful information for both the training and evaluation of a ranking function.

7 CONCLUSION

In this work, we propose a novel learning paradigm for click models based on the imitation learning framework. We model users' interaction with a ranked list as a sequential decision-making process instead of one-step prediction, and learn a multi-step click policy from users' click logs as expert demonstrations. We base the users' current state on previous predictions and optimize for a long-term objective rather than a short-sighted one-step loss. With adversarial training, we learn a stable distribution which generalizes well across different ranked list distributions. Also, we explicitly build a reward function, which recovers users' intrinsic utility and underlying intentions. Theoretical analysis shows that our solution is capable of reducing the exposure bias from $O(T^2)$ to $O(T)$. Empirical studies on a real-world web search dataset demonstrate the effectiveness of our solution from different aspects. For future work of research, we will utilize AICM in the offline evaluation and optimization for a ranking function.

ACKNOWLEDGEMENT

We thank Minghuan Liu and Jian Shen for helpful discussions. The corresponding author Weinan Zhang is supported by "New Generation of AI 2030" Major Project (2018AAA0100900) and National Natural Science Foundation of China (62076161, 61772333, 61632017). The work is also sponsored by Huawei Innovation Research Program.

REFERENCES

- [1] Pieter Abbeel and Andrew Y Ng. 2004. Apprenticeship learning via inverse reinforcement learning. In *Proceedings of the twenty-first international conference on Machine learning*. 1.
- [2] Xueying Bai, Jian Guan, and Hongning Wang. 2019. A Model-Based Reinforcement Learning with Adversarial Training for Online Recommendation. In *Advances in Neural Information Processing Systems*. 10735–10746.
- [3] Michael Bain and Claude Sammut. 1995. A Framework for Behavioural Cloning. In *Machine Intelligence* 15. 103–129.
- [4] Samy Bengio, Oriol Vinyals, Navdeep Jaitly, and Noam Shazeer. 2015. Scheduled sampling for sequence prediction with recurrent neural networks. In *Advances in Neural Information Processing Systems*. 1171–1179.
- [5] Christopher M Bishop. 2006. *Pattern recognition and machine learning*. springer.
- [6] Alexey Borisov, Ilya Markov, Maarten De Rijke, and Pavel Serdyukov. 2016. A neural click model for web search. In *Proceedings of the 25th International Conference on World Wide Web*. 531–541.
- [7] Alexey Borisov, Martijn Wardenaar, Ilya Markov, and Maarten de Rijke. 2018. A click sequence model for web search. In *The 41st International ACM SIGIR Conference on Research & Development in Information Retrieval*. 45–54.
- [8] Olivier Chapelle and Ya Zhang. 2009. A Dynamic Bayesian Network Click Model for Web Search Ranking. In *Proceedings of the 18th International Conference on World Wide Web*. 1–10.
- [9] Jia Chen, Jiaxin Mao, Yiqun Liu, Min Zhang, and Shaoping Ma. 2019. TianGong-ST: A New Dataset with Large-scale Refined Real-world Web Search Sessions. In *Proceedings of the 28th ACM International on Conference on Information and Knowledge Management*. ACM.

- [10] Jia Chen, Jiaxin Mao, Yiqun Liu, Min Zhang, and Shaoping Ma. 2020. A Context-Aware Click Model for Web Search. In *Proceedings of the 13th International Conference on Web Search and Data Mining*. 88–96.
- [11] Xinshi Chen, Shuang Li, Hui Li, Shaohua Jiang, Yuan Qi, and Le Song. 2019. Generative adversarial user model for reinforcement learning based recommendation system. In *International Conference on Machine Learning*. PMLR, 1052–1061.
- [12] Kyunghyun Cho, Bart Van Merriënboer, Dzmitry Bahdanau, and Yoshua Bengio. 2014. On the properties of neural machine translation: Encoder-decoder approaches. *arXiv preprint arXiv:1409.1259* (2014).
- [13] Aleksandr Chuklin, Ilya Markov, and Maarten de Rijke. 2015. Click models for web search. *Synthesis lectures on information concepts, retrieval, and services* 7, 3 (2015), 1–115.
- [14] Nick Craswell, Onno Zoeter, Michael Taylor, and Bill Ramsey. 2008. An experimental comparison of click position-bias models. In *Proceedings of the 2008 international conference on web search and data mining*. 87–94.
- [15] Georges E Dupret and Benjamin Piwowarski. 2008. A user browsing model to predict search engine click data from past observations.. In *Proceedings of the 31st annual international ACM SIGIR conference on Research and development in information retrieval*. 331–338.
- [16] Ian Goodfellow, Jean Pouget-Abadie, Mehdi Mirza, Bing Xu, David Warde-Farley, Sherjil Ozair, Aaron Courville, and Yoshua Bengio. 2014. Generative adversarial nets. In *Advances in neural information processing systems*. 2672–2680.
- [17] Alex Graves, Greg Wayne, and Ivo Danihelka. 2014. Neural turing machines. *arXiv preprint arXiv:1410.5401* (2014).
- [18] Fan Guo, Chao Liu, Anitha Kannan, Tom Minka, Michael Taylor, Yi-Min Wang, and Christos Faloutsos. 2009. Click Chain Model in Web Search. In *Proceedings of the 18th International Conference on World Wide Web*. 11–20.
- [19] Fan Guo, Chao Liu, and Yi Min Wang. 2009. Efficient Multiple-Click Models in Web Search. In *Proceedings of the Second ACM International Conference on Web Search and Data Mining*. 124–131.
- [20] Jonathan Ho and Stefano Ermon. 2016. Generative adversarial imitation learning. In *Advances in neural information processing systems*. 4565–4573.
- [21] Sepp Hochreiter and Jürgen Schmidhuber. 1997. Long short-term memory. *Neural computation* 9, 8 (1997), 1735–1780.
- [22] Kalervo Järvelin and Jaana Kekäläinen. 2017. IR Evaluation Methods for Retrieving Highly Relevant Documents. *SIGIR Forum* (2017), 243–250.
- [23] Thorsten Joachims, Laura Granka, Bing Pan, Helene Hembrooke, and Geri Gay. 2017. Accurately interpreting clickthrough data as implicit feedback. In *ACM SIGIR Forum*, Vol. 51. Acm New York, NY, USA, 4–11.
- [24] Thorsten Joachims and Adith Swaminathan. 2016. Counterfactual evaluation and learning for search, recommendation and ad placement. In *Proceedings of the 39th International ACM SIGIR conference on Research and Development in Information Retrieval*. 1199–1201.
- [25] Andrew Y Ng, Stuart J Russell, et al. 2000. Algorithms for inverse reinforcement learning.. In *ICML*, Vol. 1. 2.
- [26] Takayuki Osa, Joni Pajarinen, Gerhard Neumann, J Andrew Bagnell, Pieter Abbeel, and Jan Peters. 2018. An algorithmic perspective on imitation learning. *arXiv preprint arXiv:1811.06711* (2018).
- [27] Matthew Richardson, Ewa Dominowska, and Robert Ragno. 2007. Predicting clicks: estimating the click-through rate for new ads. In *Proceedings of the 16th international conference on World Wide Web*. 521–530.
- [28] Stéphane Ross, Geoffrey Gordon, and Drew Bagnell. 2011. A reduction of imitation learning and structured prediction to no-regret online learning. In *Proceedings of the fourteenth international conference on artificial intelligence and statistics*. 627–635.
- [29] John Schulman, Filip Wolski, Prafulla Dhariwal, Alec Radford, and Oleg Klimov. 2017. Proximal policy optimization algorithms. *arXiv preprint arXiv:1707.06347* (2017).
- [30] Jing-Cheng Shi, Yang Yu, Qing Da, Shi-Yong Chen, and An-Xiang Zeng. 2019. Virtual-taobao: Virtualizing real-world online retail environment for reinforcement learning. In *Proceedings of the AAAI Conference on Artificial Intelligence*, Vol. 33. 4902–4909.
- [31] Ramakrishnan Srikant, Sugato Basu, Ni Wang, and Daryl Pregibon. 2010. User browsing models: relevance versus examination. In *Proceedings of the 16th ACM SIGKDD international conference on Knowledge discovery and data mining*. 223–232.
- [32] Liang Wu, Diane Hu, Liangjie Hong, and Huan Liu. 2018. Turning clicks into purchases: Revenue optimization for product search in e-commerce. In *The 41st International ACM SIGIR Conference on Research & Development in Information Retrieval*. 365–374.
- [33] Tian Xu, Ziniu Li, and Yang Yu. 2019. On Value Discrepancy of Imitation Learning. *arXiv preprint arXiv:1911.07027* (2019).
- [34] Lantao Yu, Weinan Zhang, Jun Wang, and Yong Yu. 2017. Seqgan: Sequence generative adversarial nets with policy gradient. In *Thirty-first AAAI conference on artificial intelligence*.
- [35] Yisong Yue, Rajan Patel, and Hein Roehrig. 2010. Beyond position bias: Examining result attractiveness as a source of presentation bias in clickthrough data. In *Proceedings of the 19th international conference on World wide web*. 1011–1018.
- [36] Junbo Zhao, Yoon Kim, Kelly Zhang, Alexander Rush, and Yann LeCun. 2018. Adversarially Regularized Autoencoders. In *Proceedings of the 35th International Conference on Machine Learning*. 5902–5911.
- [37] Zhe Zhao, Lichan Hong, Li Wei, Jilin Chen, Aniruddh Nath, Shawn Andrews, Aditee Kumthekar, Maheswaran Sathiamoorthy, Xinyang Yi, and Ed Chi. 2019. Recommending what video to watch next: a multitask ranking system. In *Proceedings of the 13th ACM Conference on Recommender Systems*. 43–51.
- [38] Brian D Ziebart, J Andrew Bagnell, and Anind K Dey. 2010. Modeling interaction via the principle of maximum causal entropy. (2010).
- [39] Brian D Ziebart, Andrew L Maas, J Andrew Bagnell, and Anind K Dey. 2008. Maximum entropy inverse reinforcement learning.. In *AAAI*, Vol. 8. Chicago, IL, USA, 1433–1438.

A DETAILED PROOFS

The proof in this section can be seen as a finite version of [33]. Here we choose an easier way compared to the original proof in the first theorem due to the introduction of the specific state transition in click model, which are shown in Eq. (18) and Eq. (19).

A.1 Proof for Theorem 4.1

PROOF. Note that

$$\begin{aligned}
& |J(\pi) - J(\pi_E)| \\
&= \left| \sum_{t=0}^T \gamma^t \sum_{s_t, a_t} (P_\pi(s_t, a_t) - P_{\pi_E}(s_t, a_t)) R(s_t, a_t) \right| \\
&\leq \sum_{t=0}^T \gamma^t \left| \sum_{s_t, a_t} (P_\pi(s_t, a_t) - P_{\pi_E}(s_t, a_t)) R(s_t, a_t) \right| \\
&= \sum_{t=0}^T \gamma^t \left| \sum_{s_t, a_t} (P_\pi(s_t) \pi(a_t | s_t) - P_{\pi_E}(s_t) \pi_E(a_t | s_t)) R(s_t, a_t) \right| \\
&= \sum_{t=0}^T \gamma^t \left| \sum_{s_t, a_t} (P_\pi(s_t) \pi(a_t | s_t) - P_{\pi_E}(s_t) \pi(a_t | s_t)) \right. \\
&\quad \left. + P_{\pi_E}(s_t) \pi(a_t | s_t) - P_{\pi_E}(s_t) \pi_E(a_t | s_t)) R(s_t, a_t) \right| \\
&\leq \sum_{t=0}^T \gamma^t R_{\max} \left(\sum_{s_t, a_t} |P_\pi(s_t) - P_{\pi_E}(s_t)| \pi(a_t | s_t) \right. \\
&\quad \left. + \sum_{s_t, a_t} |\pi(a_t | s_t) - \pi_E(a_t | s_t)| P_{\pi_E}(s_t) \right) \\
&\leq \sum_{t=0}^T \gamma^t R_{\max} \left(\sum_{s_t} |P_\pi(s_t) - P_{\pi_E}(s_t)| \sum_{a_t} \pi(a_t | s_t) \right. \\
&\quad \left. + \mathbb{E}_{s_t \sim \pi_E} \left[\sum_{a_t} |\pi(a_t | s_t) - \pi_E(a_t | s_t)| \right] \right). \tag{17}
\end{aligned}$$

The first absolute term can be further decomposed as

$$\begin{aligned}
& \sum_{s_t} |P_\pi(s_t) - P_{\pi_E}(s_t)| \\
&= \sum_{s_{t-1}, a_{t-1}, d_t} |P_\pi(s_{t-1}, a_{t-1}, d_t) - P_{\pi_E}(s_{t-1}, a_{t-1}, d_t)| \\
&= \sum_{s_{t-1}, a_{t-1}, d_t} |P_\pi(s_{t-1}, a_{t-1}) - P_{\pi_E}(s_{t-1}, a_{t-1})| P(d_t | s_{t-1}, a_{t-1}) \\
&= \sum_{s_{t-1}, a_{t-1}} |P_\pi(s_{t-1}, a_{t-1}) - P_{\pi_E}(s_{t-1}, a_{t-1})| \sum_{d_t} P(d_t | s_{t-1}, a_{t-1}) \\
&= \sum_{s_{t-1}, a_{t-1}} |P_\pi(s_{t-1}, a_{t-1}) - P_{\pi_E}(s_{t-1}, a_{t-1})| \\
&= \sum_{s_{t-1}, a_{t-1}} |P_\pi(s_{t-1}) \pi(a_{t-1} | s_{t-1}) - P_{\pi_E}(s_{t-1}) \pi(a_{t-1} | s_{t-1})| \\
&\quad + P_{\pi_E}(s_{t-1}) \pi(a_{t-1} | s_{t-1}) - P_{\pi_E}(s_{t-1}) \pi_E(a_{t-1} | s_{t-1})| \\
&\leq \sum_{s_{t-1}, a_{t-1}} |P_\pi(s_{t-1}) - P_{\pi_E}(s_{t-1})| \pi(a_{t-1} | s_{t-1}) \\
&\quad + |P_{\pi_E}(s_{t-1}) - P_{\pi_E}(s_{t-1})| \pi_E(a_{t-1} | s_{t-1}) \\
&= \sum_{s_{t-1}} |P_\pi(s_{t-1}) - P_{\pi_E}(s_{t-1})| \sum_{a_{t-1}} \pi(a_{t-1} | s_{t-1}) \\
&\quad + \sum_{s_{t-1}, a_{t-1}} |\pi(a_{t-1} | s_{t-1}) - \pi_E(a_{t-1} | s_{t-1})| P_{\pi_E}(s_{t-1}) \\
&= \sum_{s_0} |P_\pi(s_0) - P_{\pi_E}(s_0)| \\
&\quad + \sum_{k=1}^{t-1} \sum_{s_k, a_k} |\pi(a_k | s_k) - \pi_E(a_k | s_k)| P_{\pi_E}(s_k) \\
&= \sum_{k=1}^{t-1} \mathbb{E}_{s_k \sim \pi_E} \left[\sum_{a_k} |\pi(a_k | s_k) - \pi_E(a_k | s_k)| \right]. \tag{18}
\end{aligned}$$

Combining Eq. (17) and Eq. (18), we have

$$\begin{aligned}
& |J(\pi) - J(\pi_E)| \\
&\leq \sum_{t=0}^T \gamma^t R_{\max} \sum_{s_t} |P_\pi(s_t) - P_{\pi_E}(s_t)| \\
&\quad + \mathbb{E}_{s_t \sim \pi_E} \left[\sum_{a_t} |\pi(a_t | s_t) - \pi_E(a_t | s_t)| \right] \\
&= \sum_{t=0}^T \gamma^t R_{\max} \sum_{k=1}^t \mathbb{E}_{s_k \sim \pi_E} \left[\sum_{a_k} |\pi(a_k | s_k) - \pi_E(a_k | s_k)| \right] \\
&= 2 \sum_{t=0}^T \gamma^t R_{\max} \sum_{k=1}^t \mathbb{E}_{s_k \sim \pi_E} [D_{TV}(\pi_E(\cdot | s_k), \pi(\cdot | s_k))] \\
&\leq 2 \sum_{t=0}^T \gamma^t R_{\max} \sum_{k=1}^t \mathbb{E}_{s_k \sim \pi_E} \left[\sqrt{\frac{1}{2} D_{KL}(\pi_E(\cdot | s_k), \pi(\cdot | s_k))} \right] \\
&\leq \sqrt{2} \sum_{t=0}^T \gamma^t R_{\max} \sqrt{\epsilon_{bc}} \\
&\leq \sqrt{2} T (T+1) R_{\max} \sqrt{\epsilon_{bc}}
\end{aligned} \tag{19}$$

where total variation between two distributions is defined as

$$D_{TV}(P, Q) = \frac{1}{2} \|P - Q\|_1 = \frac{1}{2} \sum_x |P(x) - Q(x)|. \tag{20}$$

□

A.2 Proof for Theorem 4.2

PROOF.

$$\begin{aligned}
& |J(\pi) - J(\pi_E)| \\
&= \left| \sum_{t=0}^T \gamma^t \sum_{s_t, a_t} P_\pi(s_t, a_t) - \sum_{t=0}^T \gamma^t P_{\pi_E}(s_t, a_t) R(s_t, a_t) \right| \\
&\leq 2 \sum_{t=0}^T \sum_{s_t, a_t} |\gamma^t P_\pi(s_t, a_t) - \gamma^t P_{\pi_E}(s_t, a_t)| R_{\max} \\
&= \frac{2(1 - \gamma^{T+1})}{1 - \gamma} D_{TV}(\rho_\pi, \rho_{\pi_E}) R_{\max} \\
&= \frac{2(1 - \gamma^{T+1})}{1 - \gamma} \sqrt{2(D_{TV}^2(\rho_\pi, \frac{\rho_\pi + \rho_{\pi_E}}{2}) + D_{TV}^2(\rho_{\pi_E}, \frac{\rho_\pi + \rho_{\pi_E}}{2}))} R_{\max} \\
&\leq \frac{2(1 - \gamma^{T+1})}{1 - \gamma} \sqrt{2 \times \frac{1}{2} (D_{KL}(\rho_\pi, \frac{\rho_\pi + \rho_{\pi_E}}{2}) + D_{KL}(\rho_{\pi_E}, \frac{\rho_\pi + \rho_{\pi_E}}{2}))} R_{\max} \\
&= \frac{2(1 - \gamma^{T+1})}{1 - \gamma} \sqrt{2 D_{JS}(\rho_\pi, \rho_{\pi_E})} R_{\max} \\
&= \frac{2\sqrt{2}(1 - \gamma^{T+1})}{1 - \gamma} \sqrt{\epsilon_{ga}} R_{\max} \\
&\leq 2\sqrt{2} R_{\max} (T+1) \sqrt{\epsilon_{ga}}. \tag{21}
\end{aligned}$$

□

B COMPUTATION TIME

Compared to the state-of-art model CACM, AICM actually has simpler model structure and consequently, lower computational complexity. AICM uses two separate RNNs and adversarially trains them, while CACM uses four encoders, which are respectively 3 RNNs with attention mechanism and 1 MLP, and jointly updates them. We report the time spent on the whole training phases of NCM, CACM and AICM with the TianGong ST dataset under the same GPU environment in Table 4.

Table 4: Computation Time.

	NCM	CACM	AICM
pretrain	0	2h3min	24min
train	1h40min	12h34min	3h30min
total	1h40min	14h37min	3h54min