Muon and electron g-2 and proton and cesium weak charges implications on dark \mathbf{Z}_d models

M. Cadeddu, ^{1, a} N. Cargioli, ^{2, 1, b} F. Dordei, ^{1, c} C. Giunti, ^{3, d} and E. Picciau^{2, 1, e}

¹Istituto Nazionale di Fisica Nucleare (INFN), Sezione di Cagliari,

Complesso Universitario di Monserrato - S.P. per Sestu Km 0.700, 09042 Monserrato (Cagliari), Italy

² Dipartimento di Fisica, Università degli Studi di Cagliari,

Complesso Universitario di Monserrato - S.P. per Sestu Km 0.700, 09042 Monserrato (Cagliari), Italy ³ Istituto Nazionale di Fisica Nucleare (INFN), Sezione di Torino, Via P. Giuria 1, I–10125 Torino, Italy

Theories beyond the standard model involving a sub-GeV-scale vector Z_d mediator have been largely studied as a possible explanation of the experimental values of the muon and electron anomalous magnetic moments. Motivated by the recent determination of the anomalous muon magnetic moment performed at Fermilab, we derive the constraints on such a model obtained from the magnetic moment determinations and the measurements of the proton and cesium weak charge, Q_W , performed at low-energy transfer. In order to do so, we revisit the determination of the cesium Q_W from the atomic parity violation experiment, which depends critically on the value of the average neutron rms radius of ¹³³Cs, by determining the latter from a practically model-independent extrapolation from the recent average neutron rms radius of ²⁰⁸Pb performed by the PREX-2 Collaboration. From a combined fit of all the aforementioned experimental results, we obtain rather precise limits on the mass and the kinetic mixing parameter of the Z_d boson, namely $m_{Z_d} = 47^{+61}_{-16} \,\text{MeV}$ and $\varepsilon = 2.3^{+0.1}_{-0.4} \times 10^{-3}$, when marginalizing over the $Z - Z_d$ mass mixing parameter δ .

A new measurement of the anomalous muon magnetic moment, referred to as $a_{\mu} \equiv (g_{\mu}-2)/2$, has been largely awaited due to the presence of a long-standing deviation of the experimental determination of a_{μ} , performed at BNL [1] in 2004, from the theoretical expectation of about 3.7 σ . Recently, the Muon g-2 Collaboration at Fermilab (FNAL) released a new measurement [2], with a slightly better precision, about 15% less, than the BNL one, which is $a_{\mu}^{\rm FNAL,\, exp}=116$ 592 040(54) × 10⁻¹¹. The combined experimental average between the FNAL and BNL results

$$a_{\mu}^{\text{exp}} = 116\ 592\ 061(41) \times 10^{-11},$$
 (1)

can be compared with the standard model (SM) prediction $a_{\mu}^{\rm SM}=116~591~810(43)\times 10^{-11}~[3–28],$ showing an intriguing 4.2σ discrepancy

$$\Delta a_{\mu} = a_{\mu}^{\text{exp}} - a_{\mu}^{\text{SM}} = 251(59) \times 10^{-11}.$$
 (2)

This breakthrough result strengthens the motivation for the development of SM extensions, in particular in light of other increasing evidences for the incompleteness of the SM recently reported [29].

In the last years, also the electron anomalous magnetic moment experimental result [30, 31] has shown a greater than 2σ discrepancy with the SM prediction [32], even if with an opposite sign with respect to the muon one.

However, a new determination of the fine structure constant [33], obtained from the measurement of the recoil velocity on rubidium atoms, resulted into a reevaluation of the SM electron magnetic moment, bringing to a positive discrepancy of about 1.6σ . Namely

$$\Delta a_e = a_e^{\text{exp}} - a_e^{\text{SM, Rb}} = 0.48(30) \times 10^{-12},$$
 (3)

where $a_e \equiv (g_e - 2)/2$. Interestingly, now the electron and muon magnetic moment discrepancies point to the same direction.

These longstanding anomalies have motivated a variety of theoretical models that predict the existence of yet to be discovered particles that might contribute to the process [34–39]. In particular, they could indicate the presence of an additional sub-GeV-scale gauge boson, referred to as Z_d [40–43]. Here, we recall the basic features of such a model in which we assume a $U(1)_d$ gauge symmetry associated with a hidden dark sector. The corresponding Z_d gauge boson couples to the SM bosons via kinetic mixing, parametrized by $\varepsilon_{\rm c}$ and Z- Z_d mass matrix mixing, parametrized by $\varepsilon_{\rm c} = (m_{Z_d}/m_Z)\delta$ [40], where m_{Z_d} and m_Z are the Z_d and Z masses, respectively. The parameter δ in the latter relation is usually replaced [44] by the following expression

$$\delta' \simeq \delta + \frac{m_{Z_d}}{m_Z} \varepsilon \tan \theta_W,$$
 (4)

that incorporates higher order corrections, even if small for $m_{Z_d} \ll m_Z$. Here, θ_W is the SM predicted running of the Weinberg angle in the modified minimal subtraction $(\overline{\rm MS})$ renormalization scheme [45–47].

As a consequence of the mixing, the Z_d coupling with the SM results into an interaction Lagrangian [40–42]

$$\mathcal{L}_{\rm int} = \left(-e\varepsilon J_{\mu}^{em} - \frac{g}{2\cos\theta_W} \frac{m_{Z_d}}{m_Z} \delta' J_{\mu}^{NC}\right) Z_d^{\mu}, \quad (5)$$

a matteo.cadeddu@ca.infn.it

^b nicola.cargioli@ca.infn.it

^c francesca.dordei@cern.ch

^d carlo.giunti@to.infn.it

e emmanuele.picciau@ca.infn.it

where e is the electric charge, J_{μ}^{NC} and J_{μ}^{em} are respectively the neutral and electromagnetic currents, whereas Z_d^{μ} is the new boson field.

Within this model, the new weak neutral current amplitudes at low Q^2 momentum transfer can be retrieved through the substitutions $G_F \to \rho_d G_F$, G_F being the Fermi coupling constant, and $\sin^2 \theta_W(Q^2) \to \kappa_d \sin^2 \theta_W(Q^2)$ [40, 44, 48, 49], where

$$\rho_d = 1 + \left(\delta + \frac{m_{Z_d}}{m_Z} \varepsilon \tan \theta_W\right)^2 f\left(\frac{Q^2}{m_{Z_d}^2}\right),\tag{6}$$

and

$$\kappa_d = 1 - \varepsilon \left(\delta + \frac{m_{Z_d}}{m_Z} \varepsilon \tan \theta_W\right) \frac{m_Z}{m_{Z_d}} \cot \theta_W f\left(\frac{Q^2}{m_{Z_d}^2}\right). \tag{7}$$

The term $f(Q^2/m_{Z_d}^2)$ is related to the propagator of the new boson and it may assume different forms depending on the experimental process [50, 51].

The one-loop vector contribution to the magnetic moment of the lepton $l=e,\,\mu$ which arises from this model is [52]

$$a_{l,\,\text{vector}}^{Z_d} = \frac{\alpha}{2\pi} \left(\varepsilon + \frac{m_{Z_d}}{m_Z} \delta' \frac{1 - 4\sin^2\theta_W}{4\sin\theta_W \cos\theta_W} \right)^2 F_V \left(\frac{m_{Z_d}}{m_l} \right), \tag{8}$$

where $\sin \theta_W$ is employed at the corresponding lepton mass scale, α is the fine-structure constant, m_l the lepton mass and

$$F_V(x) \equiv \int_0^1 dz \frac{2z(1-z)^2}{(1-z)^2 + x^2 z}.$$
 (9)

The mass mixing introduces also an axial contribution, which is although negligible, given by [52]

$$a_{l,\,\text{axial}}^{Z_d} = -\frac{G_F m_l^2}{8\sqrt{2}\pi^2} \delta'^2 F_A \left(\frac{m_{Z_d}}{m_l}\right),$$
 (10)

where

$$F_A(x) \equiv \int_0^1 dz \frac{2(1-z)^3 + x^2 z(1-z)(z+3)}{(1-z)^2 + x^2 z}.$$
 (11)

Adding the two contributions in Eqs. (8) and (10), it is possible to retrieve the total Z_d induced magnetic momentum contribution $a_l^{Z_d}(\varepsilon, \delta, m_{Z_d}) = a_{l, \, {\rm vector}}^{Z_d} + a_{l, \, {\rm axial}}^{Z_d}$.

Another consequence of the existence of this additional Z_d boson, besides the modification of the lepton magnetic moment, would be the introduction of a new source of parity violation that could be tested by experiments sensitive to the weak charge, Q_W , of both protons and nuclei. In particular, recently the Q_{weak} Collaboration at JLAB [53] measured the proton weak charge at $Q^2 = 0.0248 \,\text{GeV}^2$ to be

$$Q_W^{p, \exp} = 0.0719(45), \tag{12}$$

which has to be compared with the SM prediction [45, 54] that, taking into account radiative corrections, is

$$Q_W^{p, \text{SM}} = -2g_{AV}^{ep}(\sin^2\theta_W) \left(1 - \frac{\alpha}{2\pi}\right) = 0.0711(2), \quad (13)$$

where g_{AV}^{ep} is the SM electron-proton coupling, which depends on the weak mixing angle at the appropriate experimental energy scale.

Similarly, in the low-energy sector, atomic parity violation (APV) experiments provide the measurement of the weak charge of a nucleus \mathcal{N} with N neutrons and Z protons, which is also very sensitive to new vector bosons. So far, the most precise measurement has been performed at $Q \approx 2.4$ MeV using cesium atoms ($N_{\rm Cs} = 78$ and $Z_{\rm Cs} = 55$), for which one can derive the following SM prediction¹ [45] which also includes radiative corrections

$$\begin{split} Q_W^{^{133}\text{Cs, SM}} &= -2 \left[Z_{\text{Cs}} (g_{AV}^{ep} (\sin^2 \theta_W) + 0.00005) \right. \\ &+ N_{\text{Cs}} (g_{AV}^{en} + 0.00006) \right] \left(1 - \frac{\alpha}{2\pi} \right) \\ &= -73.23(1), \end{split} \tag{14}$$

where g_{AV}^{en} is the SM electron-neutron coupling². The current experimental measurement [45, 55, 56]

$$Q_W^{133}$$
Cs, PDG = $-72.82(42)$, (15)

depends strongly on the value of the average neutron rms radius of 133 Cs, $R_n(^{133}$ Cs) [57–59]. Since at the time of Refs. [60, 61] there was not any cesium neutron radius measurement, the correction on Q_W^{133} Cs, PDG due to the difference between $R_n(^{133}$ Cs) and $R_p(^{133}$ Cs), the average proton rms radius, could only have been estimated exploiting hadronic probes, using an extrapolation of data from antiprotonic atom x-rays [62]. From these data, the value of the so-called neutron skin, $\Delta R_{np} \equiv R_n - R_p$, has been measured for a number of elements, from which the extrapolated neutron skin value for each nucleus was found assuming a linear dependence on the asymmetry parameter, I = (N-Z)/A, where A is the mass number, leading to the empirically fitted function

$$\Delta R_{np}^{\text{had}}(\mathcal{N}) = (-0.04 \pm 0.03) + (1.01 \pm 0.15) I \text{ fm. } (16)$$

Using the latter equation, the extrapolated value of the neutron skin of $^{133}\mathrm{Cs}$ is $\Delta R_{np}^{\mathrm{had}}(^{133}\mathrm{Cs})=0.13(4)$ fm, that combined with the very well known value of $R_p(^{133}\mathrm{Cs})=4.807(1)$ fm at the time [63], gave a value of $R_n(^{133}\mathrm{Cs})=4.94(4)$ fm and a correction to $Q_W^{133}\mathrm{Cs}, ^{\mathrm{PDG}}$ explicitly visible in Table IV of Ref. [60]. However, these determinations of the neutron skin with hadronic measurements are

¹ The SM prediction for the weak charge of a nucleus at tree-level is given by $Q_W^{\mathcal{N}, \text{ tree}} = -N + Z(1 - 4\sin^2\theta_W)$.

² The SM prediction for the electron-proton and electron neutron-couplings at tree-level are given by $g_{AV}^{ep}=-1/2+2\sin^2\theta_W$ and $g_{AV}^{en}=1/2$.

known to be affected, unlike electroweak measurements, by considerable model dependencies and uncontrolled approximations [64]. In this paper, we revisit the determination of Q_W^{133} Cs determining $R_n(^{133}$ Cs) from a practically model-independent extrapolation from the recent average neutron rms radius of 208 Pb performed by the PREX-1 and PREX-2 experiments [65–68], which exploit parity violating electron scattering on lead. Indeed, the PREX collaboration released a unique determination of the point neutron skin, the difference between the point neutron and proton rms radii $R_{p,n}^{\rm point}$, that is equal to [65–68]

$$\Delta R_{np}^{\text{point}}(^{208}\text{Pb}) \equiv R_n^{\text{point}} - R_p^{\text{point}} = 0.283(71) \,\text{fm}.$$
 (17)

We note that, this value is significantly larger with respect to the one that could be retrieved using the extrapolation in Eq. (16), corresponding to $\Delta R_{np}^{\rm had}(^{208}{\rm Pb})=0.17(4)\,{\rm fm}.$ Given that the PREX measurement is basically model independent and thus more reliable, this large discrepancy motivated us to discard the determination of $R_n(^{133}{\rm Cs})$ from hadronic probes in favor of the usage of electroweak probes.

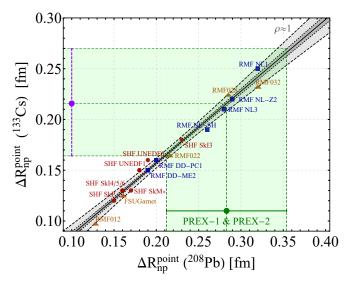


FIG. 1. Point neutron skin predictions for ^{208}Pb and ^{133}Cs according to different models (red circles [69–74], orange triangles [75–78], and blue squares [79–84]). A linear fit is superimposed in solid black, where the 1σ and 3σ constraints are also shown by the dark-gray dotted and light-gray dashed regions, respectively. Constraints set by the combination of PREX-1 and PREX-2 [65–68] and the constraint on $\Delta R_{\rm np}^{\rm point}(^{133}\text{Cs})$ derived in this work are also shown by the green and purple point, respectively.

To this purpose, in Fig. 1 we show the values of the point neutron skins of $^{133}\mathrm{Cs}$, and $^{208}\mathrm{Pb}$ obtained with various nonrelativistic Skyrme-Hartree-Fock (SHF) [69–74] and relativistic mean-field (RMF) [75–84] nuclear models. A clear model-independent linear correlation [76, 85–89] is present between the neutron skin of $^{208}\mathrm{Pb}$ and $^{133}\mathrm{Cs}$ within the nonrelativistic and relativistic models with different interactions, with a Pearson's correlation coefficient $\rho \simeq 0.999$, an angular coefficient equal to 0.707 ± 0.023 and intercept 0.016 ± 0.005 fm. Here we want to exploit this powerful linear correlation to translate the PREX-1 & PREX-2 combined measurement of $\Delta R_{\rm np}^{\rm point}(^{208}\mathrm{Pb})$ into a determination of $\Delta R_{\rm np}^{\rm point}(^{133}\mathrm{Cs})$. We obtain

$$\Delta R_{\rm np}^{\rm point}(^{133}{\rm Cs}) = 0.22(5) \,\text{fm}.$$
 (18)

Comparing it with the extrapolated value derived using hadronic probes, we note that the uncertainty is basically the same while the central value is almost doubled. This measurement can be in turn translated into a rather-precise and model-independent value of the physical neutron rms radius, exploiting the well-known value of the proton rms radius determined experimentally from muonic atom spectroscopy [90, 91] and corrected following the procedure introduced in Refs. [92, 93], corresponding to $R_p(^{133}\mathrm{Cs}) = 4.821(5)$ fm. We thus obtain

$$R_n(^{133}\text{Cs}) = 5.03(5) \,\text{fm}.$$
 (19)

This value is also compatible with the phenomenological nuclear shell model estimation in Ref. [94] and can be used as an input for Q_W^{133} Cs, exp.

Experimentally, the weak charge of Cs is extracted from the ratio of the parity violating amplitude, $E_{\rm PNC}$, to the Stark vector transition polarizability, β , and by calculating theoretically $E_{\rm PNC}$ in terms of $Q_W^{133}{\rm Cs,SM}$, leading to

$$Q_W^{^{133}\text{Cs, exp}} = N_{\text{Cs}} \left(\frac{\text{Im } E_{\text{PNC}}}{\beta} \right)_{\text{exp.}} \cdot \left(\frac{Q_W^{^{133}\text{Cs, SM}}}{N_{\text{Cs}} \text{Im } E_{\text{PNC}}(R_n)} \right)_{\text{th}} \beta_{\text{exp.+th.}}, \quad (20)$$

where $\beta_{\rm exp.+th.}$ and $({\rm Im}\,E_{\rm PNC})_{\rm th.}$ are determined from atomic theory, and Im stands for imaginary part (see Ref. [45]). In particular, we use $({\rm Im}\,E_{\rm PNC}/\beta)_{\rm exp}=(-3.0967\pm0.0107)\times10^{-13}|e|/a_B^2$ [45], where a_B is the Bohr radius and $\beta_{\rm exp.+th.}=(27.064\pm0.033)\,a_B^3$ [45]. The imaginary part of $E_{\rm PNC}$ is where the dependence on the value of $R_n(^{133}{\rm Cs})$ is encapsulated. Thus, we use $({\rm Im}\,E_{\rm PNC})_{\rm th.}^{\rm w.n.s.}=(0.8995\pm0.0040)\times10^{-11}|e|a_BQ_W^{^{133}{\rm Cs},{\rm SM}}/N_{\rm Cs}$ [60], where we subtracted the correction called "neutron skin," introduced to take into account the difference between R_n and R_p that is not considered in the nominal atomic theory derivation. Indeed, besides the usage of the value of $\Delta R_{np}^{\rm had}(^{133}{\rm Cs})$, that we

 $^{^3}$ The physical proton and neutron radii $R_{p,n}$ can be retrieved from the corresponding point-radii $R_{p,n}^{\rm point}$ adding in quadrature the contribution of the rms nucleon radius $\langle r_N^2 \rangle^{1/2} \simeq 0.84\,{\rm fm},$ that is considered to be approximately equal for the proton and the neutron. Namely, $R_{p,n}^2 = (R_{p,n}^{\rm point})^2 + \langle r_N^2 \rangle.$

have shown to be quite model-dependent, another problem connected with this correction is that it was determined using the approximated formula in Eq. (4.8) of Ref. [61], that underestimates the correction for larger values of $\Delta R_{\rm np}$. Here we remove this correction in order to be able to implement a new one with the value of $R_n(^{133}{\rm Cs})$ just derived and avoiding the usage of an approximated formula. The neutron skin corrected value of the weak charge is thus retrieved using the correcting term [92, 95, 96]

$$\frac{\delta E_{\rm PNC}^{\rm n.s.}(R_n(^{133}{\rm Cs}))}{E_{\rm PNC}^{\rm w.n.s.}} = \frac{N_{\rm Cs}}{Q_W^{133}{\rm Cs,SM}} \left(1 - \frac{q_n(R_n(^{133}{\rm Cs}))}{q_p}\right),$$
(21)

where the factors q_p and q_n incorporate the radial dependence of the electron axial transition matrix element by considering the proton and the neutron densities in the nucleus as functions of the radius r, $\rho_{p,n}(r)$. Namely,

$$q_{p,n} = 4\pi \int_0^\infty \rho_{p,n}(r) f(r) r^2 dr,$$
 (22)

where f(r) is the matrix element of the electron axial current between the atomic $s_{1/2}$ and $p_{1/2}$ wave functions inside the nucleus normalized to f(0) = 1. The details of the calculation can be found in the Supplemental Material of Ref. [89]. The new experimental value of the weak charge of ¹³³Cs becomes

$$Q_W^{133}$$
Cs, exp = -72.94(43). (23)

This result can be compared to the current one presented in Eq. (15). The uncertainty is practically the same and the central value is only marginally shifted. However, the main advantage is that it is derived from a determination of $R_n(^{133}\mathrm{Cs})$ that is coming solely from electroweak probes with less assumptions.

The measurements of Q_W in Eqs. (23) and (12) can be used to set limits on the available phase space for the Z_d model. Indeed, the presence of a Z_d mediator would change the experimental values of Q_W . More precisely, adopting the substitutions described before, the proton weak charge expression becomes

$$Q_W^{p,Z_d} = -2\rho_d \ g_{AV}^{ep}(\kappa_d \sin^2 \theta_W) \ \left(1 - \frac{\alpha}{2\pi}\right), \tag{24}$$

where, in the case of polarized electron scattering experiments, such as for the measurement of the proton weak charge, the propagator term inside Eqs. (6) and (7) becomes [50, 51]

$$f\left(\frac{Q^2}{m_{Z_d}^2}\right) = \frac{m_{Z_d}^2}{m_{Z_d}^2 + Q^2},\tag{25}$$

where Q^2 is the typical momentum transfer of the experiment.

Similarly, the expression for the cesium weak charge is

$$Q_W^{133}^{\text{Cs, } Z_d} = -2\rho_d \Big[Z_{\text{Cs}}(g_{AV}^{ep}(\kappa_d \sin^2 \theta_W) + 0.00005) + N_{\text{Cs}}(g_{AV}^{en} + 0.00006) \Big] \Big(1 - \frac{\alpha}{2\pi} \Big).$$
 (26)

In the case of parity violation in heavy atoms, such as for cesium, the propagator assumes a different form due to the nuclear structure. In particular, for $^{133}\mathrm{Cs}$ it becomes $f(Q^2/m_{Z_d}^2)=K(^{133}\mathrm{Cs}),$ as described in Refs. [50, 51]. For example, $K(^{133}\mathrm{Cs})\simeq 0.5$ for masses of the Z_d boson of the order of the typical momentum transfer of APV, $Q\approx 2.4$ MeV, while $K(^{133}\mathrm{Cs})\simeq 0.83, 1$ for $m_{Z_d}\simeq 20, 100$ MeV.

In order to determine information on ε , δ and m_{Z_d} , we performed several fits with the common least-squares function

$$\chi_i^2 = \frac{(X_i^{\text{exp}} - X_i^{\text{th}}(\varepsilon, \delta, m_{Z_d}))^2}{\sigma_i^2}, \qquad (27)$$

where i stands for Q_{weak} , APV, a_{μ} , and a_{e} , such that $X^{\text{exp}} = \{Q_W^{p, \text{exp}}, Q_W^{^{133}\text{Cs}, \text{exp}}, a_{\mu}^{\text{exp}}, a_e^{\text{exp}}\},$ $X^{\text{th}} = \{Q_W^{p,Z_d}, Q_W^{\text{133}\text{Cs},Z_d}, a_\mu^{Z_d}, a_e^{Z_d}\}$ and σ_i are the corresponding experimental and theoretical uncertainties summed in quadrature. In Fig. 2 we show the limits or allowed regions at 90% confidence level (CL) in the plane of m_{Z_d} and ε for different values of δ . In particular, we show the limits of APV, Q_{weak} and their combination. Moreover, we also show the 90% CL favored regions for the explanation of the muon and electron anomalous magnetic moments. We note that the ability to exclude the a_{μ} and a_{e} interpretations under the Z_{d} model depends strongly on the value of δ chosen. Namely, for $\delta > 10^{-2}$ the entire Δa_{μ} discrepancy is completely ruled out, not only by the combined result but also by the APV only limit. Other experiments that are also sensitive to Z_d bosons are those able to measure rare flavor-changing weak neutral-current decays of K and Bmesons, like $K^{\pm} \to \pi^{\pm} Z_d$, induced by quark transition amplitudes such as $s \to dZ_d$ and $b \to sZ_d$ [49, 97–99]. Similarly, Higgs boson decays to ZZ_d bosons [40, 44], induced by $Z - Z_d$ mass mixing, are also sensitive to it. In both cases, the constraints obtained depend on the assumed branching fraction (BF) of the Z_d boson decay and on its mass. Indeed, if only SM particles are lighter than the Z_d boson, the latter could decay into pairs of charged leptons or hadrons, leaving a visible signature in detectors⁴, or into a pair of neutrinos, resulting in missing energy. Instead, if it exists at least one darkmatter particle whose mass is such that $2m_{\chi} < m_{Z_d}$,

⁴ Although this depends on the Z_d lifetime, otherwise the Z_d boson may escape and decay outside the detector acceptance making it impossible to reconstruct its decay products.

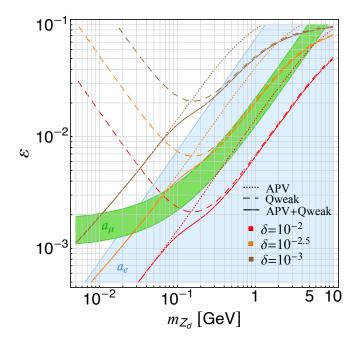


FIG. 2. Limits at 90% CL in the plane of m_{Z_d} and ε , for both Q_{weak} (dashed line) and APV (dotted line) experiments, and also their combination (solid line), for different values of δ as depicted in the label. The green band and the light blue area are the favored regions at 90% CL needed to explain the anomalous magnetic moment of the muon and of the electron, respectively.

the Z_d boson decays preferentially into dark-matter, depending on the assumed coupling α_D . In the mass range $30 \lesssim m_{Z_d} \lesssim 300$ MeV the dominant constraints arise from rare kaon decays. Indeed, the BNL E949 experiment combined with the E787 results put severe constraints on $K^+ \to \pi^+ + \text{invisible [100]}$, that however can be significantly relaxed in case of $\delta \neq 0$ thanks to a cancellation that may occur between kinetic and $Z - Z_d$ mass mixing [49]. It is worth to mention that the two favored regions determined for the magnetic moments in Fig. 2 do not depend significantly on the value of δ , at least for the small values tested in this work, since the dominant contribution is the one induced by the term related to the kinetic mixing parameter ε in Eq. (8).

In Fig. 2 it is possible to see that, for given values of δ , m_{Z_d} and ε , there is an overlap between all the different experimental constraints. To better highlight it, we performed a combined fit by summing all the four χ^2 's in Eq. (27). In order to remove the ambiguity on δ , we marginalized the result over this parameter. In Fig. 3 we show the 1σ , 2σ , and 3σ CL contours in the plane of m_{Z_d} and ε , as well as the best fit result corresponding to a minimum $\chi^2_{\min} = 0.007$. For completeness, when marginalizing in turn over the other two parameters, we

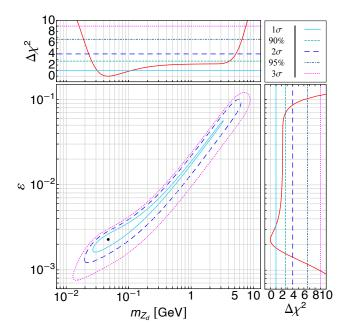


FIG. 3. Contours at different CL of the allowed regions in the plane of m_{Z_d} and ε , together with their marginalizations, obtained from the combined fit of the Q_{weak} , APV, a_{μ} and a_e experimental results. The best fit result is indicated by the black dot.

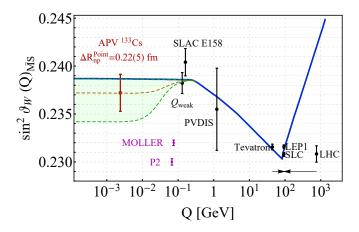


FIG. 4. Variation of $\sin^2 \vartheta_{\rm W}$ with energy scale Q. The SM prediction is shown as the solid blue curve, together with experimental determinations in black [53, 55, 60, 101–104] and future projections in violet [105, 106] with a central value shown at an arbitrary position. The result derived in this paper for APV on cesium is shown in red. With the dashed red and green lines we indicate the best fit result and the $\pm 1\sigma$ variations, respectively, for the running of $\sin^2 \vartheta_{\rm W}$ in the presence of a Z_d boson as described in the paper.

get the following results for m_{Z_d} , ε and δ at 1σ CL

$$m_{Z_d} = 47^{+61}_{-16} \,\text{MeV},$$
 (28)

$$\varepsilon = 2.3^{+1.1}_{-0.4} \times 10^{-3},$$
 (29)

$$\delta < 2 \times 10^{-3}.\tag{30}$$

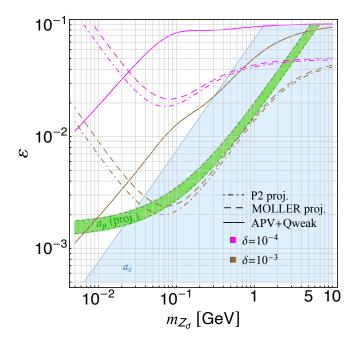


FIG. 5. Limits at 90% CL in the plane of m_{Z_d} and ε , for the combination of the current $Q_{\rm weak}$ and APV experiments (solid), the projected MOLLER (dashed) and P2 (dotdashed) proposed experiments, for different values of δ as depicted in the label. The green band and the light blue area are the favored regions at 90% CL needed to explain the projected and current anomalous magnetic moment of the muon and of the electron, respectively.

Using these best fit values⁵ and their 1σ ranges, in Fig. 4 we show how the running of $\sin^2 \theta_{\rm W}$ changes at low energies due to the contribution of a Z_d boson. Clearly, further measurements of $\sin^2 \theta_{\rm W}$ in the low energy sector, as those coming from the P2 [105, 108] and MOLLER [106] experiments, from the near DUNE detector [109], the exploitation of coherent elastic neu-

trino scattering in atoms [110] and nuclei [93, 111, 112] and finally from future atomic parity violation with francium, radium and rubidium [113, 114] would be really powerful for further constraining such a model. To highlight the near future prospects that can be achieved thanks to upcoming results from MOLLER and P2, considering the SM value for the central value, as well as an improved measurement of a_{μ} with half of the uncertainty in Eq. (1), we show in Fig. 5 the limits at 90% CL in the plane of m_{Z_d} and ε for different values of δ . As clearly visible, P2 and MOLLER will allow to exclude a large portion of the a_{μ} band already for values of δ as small as 10^{-3} . See Ref. [107] for additional information.

In summary, in this paper we studied a possible $U(1)_d$ extension of the SM that implies the presence of a sub-GeV-scale vector Z_d mediator. The existence of this additional force would modify the experimental values of the muon and electron anomalous magnetic moments as well as the measurements of the proton and cesium weak charge, performed so far at low-energy transfer. Motivated by the recent determination of the muon anomalous magnetic moment performed at Fermilab, we derived the constraints on such a model obtained from the aforementioned experimental measurements and by their combination. Before to do so, we revisited the determination of the cesium Q_W from the atomic parity violation experiment, which depends critically on the value of the average neutron rms radius of ¹³³Cs, by determining the latter from a practically model-independent extrapolation from the recent average neutron rms radius of ²⁰⁸Pb performed by the PREX-2 Collaboration. From a combined χ^2 fit we obtain rather precise limits on the mass and the kinetic mixing parameter of the Z_d boson, namely $m_{Z_d} = 47^{+61}_{-16} \, \mathrm{MeV}$ and $\varepsilon = 2.3^{+1.1}_{-0.4} \times 10^{-3}$, when marginalizing over the $Z-Z_d$ mass mixing parameter δ .

G. W. Bennett, B. Bousquet, H. N. Brown, G. Bunce, R. M. Carey, P. Cushman, G. T. Danby, P. T. Debevec, M. Deile, H. Deng, and et al., Physical Review D 73 (2006), 10.1103/physrevd.73.072003.

^[2] B. Abi *et al.* (Muon g-2 Collaboration), Phys. Rev. Lett. **126**, 141801 (2021).

^[3] T. Aoyama et al., Phys. Rept. 887, 1 (2020), arXiv:2006.04822 [hep-ph].

^[4] T. Aoyama, M. Hayakawa, T. Kinoshita, and M. Nio, Phys. Rev. Lett. 109, 111808 (2012), arXiv:1205.5370 [hep-ph].

^[5] T. Aoyama, T. Kinoshita, and M. Nio, Atoms 7, 28 (2019).

 $^{^5}$ The best fit value of δ is $7.9\times 10^{-4},$ see Ref. [107] for additional information.

 ^[6] A. Czarnecki, W. J. Marciano, and A. Vainshtein, Phys. Rev. D67, 073006 (2003), [Erratum: Phys. Rev. D73, 119901 (2006)], arXiv:hep-ph/0212229 [hep-ph].

^[7] C. Gnendiger, D. Stöckinger, and H. Stöckinger-Kim, Phys. Rev. D88, 053005 (2013), arXiv:1306.5546 [hep-ph].

^[8] M. Davier, A. Hoecker, B. Malaescu, and Z. Zhang, Eur. Phys. J. C77, 827 (2017), arXiv:1706.09436 [hepph].

^[9] A. Keshavarzi, D. Nomura, and T. Teubner, Phys. Rev. D97, 114025 (2018), arXiv:1802.02995 [hep-ph].

^[10] G. Colangelo, M. Hoferichter, and P. Stoffer, JHEP 02, 006 (2019), arXiv:1810.00007 [hep-ph].

^[11] M. Hoferichter, B.-L. Hoid, and B. Kubis, JHEP 08, 137 (2019), arXiv:1907.01556 [hep-ph].

^[12] M. Davier, A. Hoecker, B. Malaescu, and Z. Zhang, Eur. Phys. J. C80, 241 (2020), [Erratum: Eur. Phys. J. C80, 410 (2020)], arXiv:1908.00921 [hep-ph].

- [13] A. Keshavarzi, D. Nomura, and T. Teubner, Phys. Rev. D101, 014029 (2020), arXiv:1911.00367 [hep-ph].
- [14] K. Melnikov and A. Vainshtein, Phys. Rev. D70, 113006 (2004), arXiv:hep-ph/0312226 [hep-ph].
- [15] P. Masjuan and P. Sánchez-Puertas, Phys. Rev. D95, 054026 (2017), arXiv:1701.05829 [hep-ph].
- [16] G. Colangelo, M. Hoferichter, M. Procura, and P. Stoffer, JHEP 04, 161 (2017), arXiv:1702.07347 [hep-ph].
- [17] M. Hoferichter, B.-L. Hoid, B. Kubis, S. Leupold, and S. P. Schneider, JHEP 10, 141 (2018), arXiv:1808.04823 [hep-ph].
- [18] A. Gérardin, H. B. Meyer, and A. Nyffeler, Phys. Rev. D100, 034520 (2019), arXiv:1903.09471 [hep-lat].
- [19] J. Bijnens, N. Hermansson-Truedsson, and
 A. Rodríguez-Sánchez, Phys. Lett. **B798**, 134994 (2019), arXiv:1908.03331 [hep-ph].
- [20] G. Colangelo, F. Hagelstein, M. Hoferichter, L. Laub, and P. Stoffer, JHEP 03, 101 (2020), arXiv:1910.13432 [hep-ph].
- [21] V. Pauk and M. Vanderhaeghen, Eur. Phys. J. C74, 3008 (2014), arXiv:1401.0832 [hep-ph].
- [22] I. Danilkin and M. Vanderhaeghen, Phys. Rev. D95, 014019 (2017), arXiv:1611.04646 [hep-ph].
- [23] F. Jegerlehner, Springer Tracts Mod. Phys. 274, 1 (2017).
- [24] M. Knecht, S. Narison, A. Rabemananjara, and D. Rabetiarivony, Phys. Lett. B787, 111 (2018), arXiv:1808.03848 [hep-ph].
- [25] G. Eichmann, C. S. Fischer, and R. Williams, Phys. Rev. **D101**, 054015 (2020), arXiv:1910.06795 [hep-ph].
- [26] P. Roig and P. Sánchez-Puertas, Phys. Rev. D101, 074019 (2020), arXiv:1910.02881 [hep-ph].
- [27] T. Blum, N. Christ, M. Hayakawa, T. Izubuchi, L. Jin, C. Jung, and C. Lehner, Phys. Rev. Lett. 124, 132002 (2020), arXiv:1911.08123 [hep-lat].
- [28] G. Colangelo, M. Hoferichter, A. Nyffeler, M. Passera, and P. Stoffer, Phys. Lett. B735, 90 (2014), arXiv:1403.7512 [hep-ph].
- [29] R. Aaij et al. (LHCb), "Test of lepton universality in beauty-quark decays," (2021), arXiv:2103.11769 [hepex].
- [30] D. Hanneke, S. Fogwell, and G. Gabrielse, Physical Review Letters 100 (2008), 10.1103/physrevlett.100.120801.
- [31] D. Hanneke, S. Fogwell Hoogerheide, and G. Gabrielse, Physical Review A 83 (2011), 10.1103/physreva.83.052122.
- [32] R. H. Parker, C. Yu, W. Zhong, B. Estey, and H. Müller, Science 360, 191–195 (2018).
- [33] L. Morel, Z. Yao, P. Cladé, and S. Guellati-Khélifa, Nature 588, 61 (2020).
- [34] P. Fayet, Physical Review D 75 (2007), 10.1103/physrevd.75.115017.
- [35] H. Davoudiasl and W. J. Marciano, Physical Review D 98 (2018), 10.1103/physrevd.98.075011.
- [36] M. Cadeddu, N. Cargioli, F. Dordei, C. Giunti, Y. F. Li, E. Picciau, and Y. Y. Zhang, JHEP 01, 116 (2021), arXiv:2008.05022 [hep-ph].
- [37] C. Bœhm and P. Fayet, Nuclear Physics B 683, 219–263 (2004).
- [38] G. F. Giudice, P. Paradisi, and M. Passera, Journal of High Energy Physics 2012 (2012), 10.1007/jhep11(2012)113.
- [39] A. Bodas, R. Coy, and S. J. D. King, "Solving the elec-

- tron and muon g-2 anomalies in Z' models," (2021), arXiv:2102.07781 [hep-ph].
- [40] H. Davoudiasl, H.-S. Lee, and W. J. Marciano, Physical Review D 85 (2012), 10.1103/physrevd.85.115019.
- [41] H. Davoudiasl, H.-S. Lee, and W. J. Marciano, Physical Review D 86 (2012), 10.1103/physrevd.86.095009.
- [42] H. Davoudiasl, H.-S. Lee, I. Lewis, and W. J. Marciano, Physical Review D 88 (2013), 10.1103/physrevd.88.015022.
- [43] G. Arcadi, M. Lindner, J. Martins, and F. S. Queiroz, "New physics probes: Atomic parity violation, polarized electron scattering and neutrino-nucleus coherent scattering," (2019), arXiv:1906.04755 [hep-ph].
- [44] H. Davoudiasl, H.-S. Lee, and W. J. Marciano, Physical Review D 92 (2015), 10.1103/physrevd.92.055005.
- [45] P. Zyla et al. (Particle Data Group), PTEP 2020, 083C01 (2020).
- [46] J. Erler and M. J. Ramsey-Musolf, Phys. Rev. D72, 073003 (2005), arXiv:hep-ph/0409169 [hep-ph].
- [47] J. Erler and R. Ferro-Hernández, JHEP 03, 196 (2018), arXiv:1712.09146 [hep-ph].
- [48] H. Davoudiasl, H.-S. Lee, and W. J. Marciano, Physical Review Letters 109 (2012), 10.1103/physrevlett.109.031802.
- [49] H. Davoudiasl, H.-S. Lee, and W. J. Marciano, Phys. Rev. D 89, 095006 (2014), arXiv:1402.3620 [hep-ph].
- [50] C. Bouchiat and C. Piketty, Physics Letters B 128, 73 (1983).
- [51] C. Bouchiat and P. Fayet, Physics Letters B 608, 87–94 (2005).
- [52] H. Davoudiasl, H.-S. Lee, and W. J. Marciano, Phys. Rev. Lett. 109, 031802 (2012).
- [53] D. Androic et al. (Qweak), Nature **557**, 207 (2018).
- [54] J. Erler and S. Su, Prog. Part. Nucl. Phys. 71, 119 (2013), arXiv:1303.5522 [hep-ph].
- [55] C. S. Wood, S. C. Bennett, D. Cho, B. P. Masterson, J. L. Roberts, C. E. Tanner, and C. E. Wieman, Science 275, 1759 (1997).
- [56] J. Guena, M. Lintz, and M. A. Bouchiat, Phys. Rev. A 71, 042108 (2005), arXiv:physics/0412017.
- [57] S. Pollock and M. Welliver, Physics Letters B 464, 177–182 (1999).
- [58] S. J. Pollock, E. N. Fortson, and L. Wilets, Phys. Rev. C 46, 2587 (1992).
- [59] C. J. Horowitz, S. J. Pollock, P. A. Souder, and R. Michaels, Physical Review C 63 (2001), 10.1103/physrevc.63.025501.
- [60] V. A. Dzuba, J. C. Berengut, V. V. Flambaum, and B. Roberts, Phys. Rev. Lett. 109, 203003 (2012), arXiv:1207.5864 [hep-ph].
- [61] A. Derevianko, Phys. Rev. A 65, 012106 (2001).
- [62] A. Trzcińska, J. Jastrzębski, P. Lubiński, F. J. Hartmann, R. Schmidt, T. von Egidy, and B. Kłos, Phys. Rev. Lett. 87, 082501 (2001).
- [63] W. Johnson and G. Soff, Atomic Data and Nuclear Data Tables 33, 405 (1985).
- [64] M. Thiel, C. Sfienti, J. Piekarewicz, C. J. Horowitz, and M. Vanderhaeghen, J. Phys. G 46, 093003 (2019), arXiv:1904.12269 [nucl-ex].
- [65] C. J. Horowitz et al., Phys. Rev. C 85, 032501 (2012), arXiv:1202.1468 [nucl-ex].
- [66] D. Adhikari et al. (PREX), Phys. Rev. Lett. 126, 172502 (2021), arXiv:2102.10767 [nucl-ex].
- [67] S. Abrahamyan, Z. Ahmed, H. Albataineh, K. An-

- iol, D. S. Armstrong, W. Armstrong, T. Averett, B. Babineau, A. Barbieri, V. Bellini, and et al., Physical Review Letters **108** (2012), 10.1103/physrevlett.108.112502.
- [68] B. Reed, Presentation on behalf of the PREX-II Collaboration at the Magnificent CEvNS 2020 workshop (2020).
- [69] J. Dobaczewski, H. Flocard, and J. Treiner, Nucl. Phys. A422, 103 (1984).
- [70] J. Bartel, P. Quentin, M. Brack, C. Guet, and H. B. Hakansson, Nucl. Phys. A386, 79 (1982).
- [71] M. Kortelainen, J. McDonnell, W. Nazarewicz, P. G. Reinhard, J. Sarich, N. Schunck, M. V. Stoitsov, and S. M. Wild, Phys. Rev. C85, 024304 (2012), arXiv:1111.4344 [nucl-th].
- [72] M. Kortelainen, T. Lesinski, J. More, W. Nazarewicz, J. Sarich, N. Schunck, M. V. Stoitsov, and S. Wild, Phys. Rev. C82, 024313 (2010), arXiv:1005.5145 [nucl-th].
- [73] E. Chabanat, P. Bonche, P. Haensel, J. Meyer, and R. Schaeffer, Nucl. Phys. A635, 231 (1998).
- [74] P. G. Reinhard and H. Flocard, Nucl. Phys. A584, 467 (1995).
- [75] J. A. Hernandez, Weak Nuclear Form Factor: Nuclear Structure & Coherent Elastic Neutrino-Nucleus Scattering, Master's thesis, Florida State U., Tallahassee (main) (2019).
- [76] J. Yang, J. A. Hernandez, and J. Piekarewicz, Phys. Rev. C 100, 054301 (2019), arXiv:1908.10939 [nucl-th].
- [77] W.-C. Chen and J. Piekarewicz, Phys. Rev. C 90, 044305 (2014), arXiv:1408.4159 [nucl-th].
- [78] W.-C. Chen and J. Piekarewicz, Phys. Lett. B 748, 284 (2015), arXiv:1412.7870 [nucl-th].
- [79] M. M. Sharma, M. A. Nagarajan, and P. Ring, Phys. Lett. **B312**, 377 (1993).
- [80] M. Bender, K. Rutz, P. G. Reinhard, J. A. Maruhn, and W. Greiner, Phys. Rev. C60, 034304 (1999), nuclth/9906030 [nucl-th].
- [81] G. A. Lalazissis, J. Konig, and P. Ring, Phys. Rev. C55, 540 (1997), nucl-th/9607039 [nucl-th].
- [82] P. G. Reinhard, M. Rufa, J. Maruhn, W. Greiner, and J. Friedrich, Z. Phys. A 323, 13 (1986).
- [83] T. Niksic, D. Vretenar, and P. Ring, Phys. Rev. C78, 034318 (2008), arXiv:0809.1375 [nucl-th].
- [84] T. Niksic, D. Vretenar, P. Finelli, and P. Ring, Phys. Rev. C66, 024306 (2002), nucl-th/0205009 [nucl-th].
- [85] H. Zheng, Z. Zhang, and L.-W. Chen, JCAP 08, 011 (2014), arXiv:1403.5134 [nucl-th].
- [86] T. Sil, M. Centelles, X. Vinas, and J. Piekarewicz, Phys. Rev. C 71, 045502 (2005), arXiv:nucl-th/0501014.
- [87] J. Piekarewicz, B. K. Agrawal, G. Colò, W. Nazarewicz, N. Paar, P.-G. Reinhard, X. Roca-Maza, and D. Vretenar, Phys. Rev. C 85, 041302 (2012).
- [88] T.-G. Yue, L.-W. Chen, Z. Zhang, and Y. Zhou, "Constraints on the Symmetry Energy from PREX-II in the Multimessenger Era," (2021), arXiv:2102.05267 [nucl-th].
- [89] M. Cadeddu, N. Cargioli, F. Dordei, C. Giunti, Y. F. Li, E. Picciau, C. A. Ternes, and Y. Y. Zhang, "New insights into nuclear physics and weak mixing angle using electroweak probes," (2021), arXiv:2102.06153 [hepph].
- [90] G. Fricke, C. Bernhardt, K. Heilig, L. A. Schaller, L. Schellenberg, E. B. Shera, and C. W. de Jager, Atom.

- Data Nucl. Data Tabl. 60, 177 (1995).
- [91] I. Angeli and K. P. Marinova, Atom. Data Nucl. Data Tabl. 99, 69 (2013).
- [92] M. Cadeddu and F. Dordei, Phys. Rev. D 99, 033010 (2019), arXiv:1808.10202 [hep-ph].
- [93] M. Cadeddu, F. Dordei, C. Giunti, Y. Li, E. Picciau, and Y. Zhang, Phys. Rev. D 102, 015030 (2020), arXiv:2005.01645 [hep-ph].
- [94] M. Hoferichter, J. Menéndez, and A. Schwenk, Physical Review D 102 (2020), 10.1103/physrevd.102.074018.
- [95] A. V. Viatkina, D. Antypas, M. G. Kozlov, D. Budker, and V. V. Flambaum, Phys. Rev. C 100, 034318 (2019).
- [96] M. Cadeddu, F. Dordei, C. Giunti, Y. F. Li, and Y. Y. Zhang, Phys. Rev. **D101**, 033004 (2020), arXiv:1908.06045 [hep-ph].
- [97] R. Essig, J. Mardon, M. Papucci, T. Volansky, and Y.-M. Zhong, JHEP 11, 167 (2013), arXiv:1309.5084 [hep-ph].
- [98] E. Izaguirre, G. Krnjaic, P. Schuster, and N. Toro, Phys. Rev. D 88, 114015 (2013), arXiv:1307.6554 [hep-ph].
- [99] M. Pospelov, A. Ritz, and M. B. Voloshin, Phys. Lett. B 662, 53 (2008), arXiv:0711.4866 [hep-ph].
- [100] A. V. Artamonov et al. (BNL-E949), Phys. Rev. D 79, 092004 (2009), arXiv:0903.0030 [hep-ex].
- [101] M. Tanabashi *et al.* (Particle Data Group), Phys. Rev. **D98**, 030001 (2018).
- [102] P. L. Anthony et al. (SLAC E158), Phys. Rev. Lett. 95, 081601 (2005), hep-ex/0504049 [hep-ex].
- [103] D. Wang et al. (PVDIS), Nature **506**, 67 (2014).
- [104] G. P. Zeller et al. (NuTeV), Phys. Rev. Lett. 88, 091802 (2002), hep-ex/0110059.
- [105] D. Becker et al., Eur. Phys. J. A 54, 208 (2018), arXiv:1802.04759 [nucl-ex].
- [106] J. Benesch et al. (MOLLER), "The MOLLER Experiment: An Ultra-Precise Measurement of the Weak Mixing Angle Using Moller Scattering," (2014), arXiv:1411.4088 [nucl-ex].
- [107] "See Supplemental Material at http://link.aps.org/ supplemental/10.1103/PhysRevD.104.L011701 for more information," (2021).
- [108] P. S. B. Dev, W. Rodejohann, X.-J. Xu, and Y. Zhang, "Searching for Z' bosons at the P2 experiment," (2021), arXiv:2103.09067 [hep-ph].
- [109] A. de Gouvea, P. A. N. Machado, Y. F. Perez-Gonzalez, and Z. Tabrizi, Phys. Rev. Lett. 125, 051803 (2020), arXiv:1912.06658 [hep-ph].
- [110] M. Cadeddu, F. Dordei, C. Giunti, K. Kouzakov, E. Picciau, and A. Studenikin, Physical Review D 100 (2019), 10.1103/physrevd.100.073014.
- [111] G. Fernandez-Moroni, P. A. N. Machado, I. Martinez-Soler, Y. F. Perez-Gonzalez, D. Rodrigues, and S. Rosauro-Alcaraz, Journal of High Energy Physics 2021 (2021), 10.1007/jhep03(2021)186.
- [112] B. Cañas, E. Garcés, O. Miranda, and A. Parada, Physics Letters B 784, 159–162 (2018).
- [113] M. S. Safronova, D. Budker, D. DeMille, D. F. J. Kimball, A. Derevianko, and C. W. Clark, Rev. Mod. Phys. 90, 025008 (2018).
- [114] B. Roberts, V. Dzuba, and V. Flambaum, Annual Review of Nuclear and Particle Science 65, 63–86 (2015).

Supplemental Material

In the following appendix we provide additional details on the near future prospects for constraining a Z_d model using further foreseen measurements of $\sin^2 \vartheta_{\rm W}$ and an improved determination of a_{μ} .

Namely, we use the precision declared for the upcoming P2 [1] and MOLLER [2] experiments, considering for the central value the SM predicted value at low momentum transfer and an experimental uncertainty of 1.5% and 2.4% on the Q_W measurement, respectively. Moreover, we consider an improved measurement of a_μ with half of the uncertainty obtained in Ref. [3], as achievable by the Muon g-2 Collaboration with the inclusion of the already available data of Run2 and Run3. In Fig. 1 (left) we show the marginalizations at different CL for the δ parameter obtained from a combined fit with the inclusion of the aforementioned projections and the current Q_{weak} , APV, and a_e experimental results. Clearly, it will be possible to improve the current limits on δ by almost one order of magnitude. In Fig. 1 (right) we show the contours at different CL of the allowed regions in the plane of m_{Z_d} and ε , together with their marginalizations, obtained including the future projections of P2, MOLLER and a_{μ} and marginalizing over δ , with a minimum χ^2 of $(\chi^2_{\min})^{\text{proj}} \simeq 0.5$. A clear reduction of the 3σ contour is visible. For completeness, when marginalizing in turn over the other two parameters, we get the following results for m_{Z_d} , ε and δ at 1σ CL

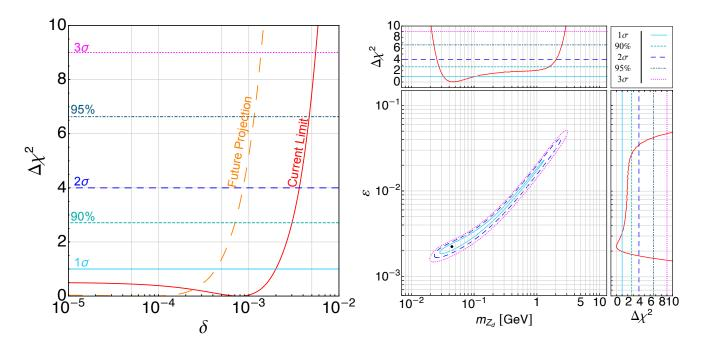
$$m_{Z_d}^{\rm proj} = 44_{-12}^{+63} \,{\rm MeV},$$
 (1)
 $\varepsilon^{\rm proj} = 2.2_{-0.3}^{+1.0} \times 10^{-3},$ (2)

$$\varepsilon^{\text{proj}} = 2.2^{+1.0}_{-0.3} \times 10^{-3},$$
 (2)

$$\delta^{\text{proj}} < 4 \times 10^{-4}.\tag{3}$$

[1] D. Becker et al., Eur. Phys. J. A 54, 208 (2018), arXiv:1802.04759 [nucl-ex].

[3] B. Abi et al. (Muon g-2 Collaboration), Phys. Rev. Lett. **126**, 141801 (2021).



(Left) Marginalizations at different CL for the δ parameter obtained from the combined fit of Q_{weak} , APV, a_e and a_{μ} experimental results (in solid red) and including the projected sensitivity of P2 and MOLLER experiments as well as for a_{μ} (in dashed orange). See the text for details. (Right) Contours at different CL of the allowed regions in the plane of m_{Z_d} and ε , together with their marginalizations, obtained from the combined fit of Q_{weak} , APV, a_e experimental results, the projections for P2 and MOLLER and future a_{μ} expected sensitivity. The best fit result is indicated by the black dot.

^[2] J. Benesch et al. (MOLLER), "The MOLLER Experiment: An Ultra-Precise Measurement of the Weak Mixing Angle Using Moller Scattering," (2014), arXiv:1411.4088 [nucl-ex].