Possible quadrupole order in tetragonal Ba₂CdReO₆ and chemical trend in the ground states of 5*d*¹ double perovskites

Daigorou Hirai^{*} and Zenji Hiroi

Institute for Solid State Physics, University of Tokyo, Kashiwa, Chiba 277-8581, Japan

*E-mail: dhirai@issp.u-tokyo.ac.jp

Abstract

The synthesis and physical properties of the double perovskite (DP) compound Ba₂CdReO₆ with the 5d¹ electronic configuration are reported. Three successive phases originating from a spin–orbit-entangled $J_{eff} = 3/2$ state, confirmed by the reduced effective magnetic moment of 0.72 µ_B, were observed upon cooling. X-ray diffraction measurements revealed a structural transition from a high-temperature cubic structure to a low-temperature tetragonal structure at $T_s = 170$ K, below which the $J_{eff} = 3/2$ state was preserved. Magnetization, heat capacity, and thermal expansion measurements showed two more electronic transitions to a possible quadrupole ordered state at $T_q = 25$ K, and an antiferromagnetic order of dipoles accompanied by a ferromagnetic moment of ~ 0.2 µ_B at $T_m = 12$ K. These properties were compared with those of the sister compounds Ba₂BReO₆ (B = Mg, Zn, and Ca) and the chemical trend is discussed in terms of the mean-field theory for spin–orbit-coupled 5d electrons [G. Chen *et al.*, Phys. Rev. B **82**, 174440 (2010)]. The DP compound Ba₂BReO₆ provides a unique opportunity for a systematic investigation on symmetry breaking in the presence of multipolar degrees of freedom.

Keywords: spin-orbit interaction, multipolar order, double perovskite, Ba2CdReO6,

1. Introduction

A remarkable variety of electronic orders associated with the spin and orbital degrees of freedom occurs in solids; timereversal symmetry breaking causes spins alignments in ferromagnetic (FM) or antiferromagnetic (AF) orders, and orbitals are coupled with crystal lattices to cause a regular arrangement of selected orbitals. In most 3d electron systems, these two degrees of freedom are almost independent and give rise to complex orders [1–4], while, in compounds with heavy elements, they are entangled into a multipolar degree of freedom owing to relatively strong spin–orbit interactions (SOIs). Thus, exotic multipolar orders beyond the conventional spin and orbital orders can occur in compounds containing heavy elements.

Multipolar orders have been studied mainly in *f*-electron based lanthanide and actinide compounds, in which localised

f-electrons have unquenched orbital angular momenta [5–7]. Recently, 4d and 5d electron systems with moderate SOIs have been the focus as novel platforms for multipolar physics. A t_{2g} manifold of a *d* electron in an octahedral crystal field possesses an effective angular momentum (L_{eff}) of 1, which is entangled with a spin angular momentum by SOIs to give an electronic state characterised by the total angular momentum J. For example, a $J_{\text{eff}} = 1/2$ state was confirmed in iridates [8,9], and other spin-orbit-entangled states were explored for other electron counts [10,11,20,12–19] and molecule-based J states [21-23]. Among them, octahedrally coordinated transition metal (TM) ions with the d^1 and d^2 electron counts play a central role in searching for multipole orders because of their highly degenerate ground states. The combination of a highsymmetry crystal field and strong SOIs stabilises a J = 3/2quartet and a J = 2 quintet as ground states for the d^1 and d^2 electronic configurations, respectively [24]. In the presence of

multipolar degrees of freedom, orderings of quadrupole and octupole moments are proposed [10–15]. Compared to the *f* electron systems, the spatially extended nature of *d* orbitals enhances direct interactions between multipoles to stabilise unique multipolar orders in 4d/5d electron systems.

Double-perovskite (DP) compounds [25] provide a material platform hosting a wide variety of multipolar orders. They have the chemical formula $A_2BB'O_6$, where *B* and *B'* denote a nonmagnetic ion and a 4*d* or 5*d* TM ion, respectively. The octahedrally coordinated *B* and *B'* ions form a rock salt-type arrangement in the cubic DP structure with the space group *Fm*–3*m*. DP compounds are mostly Mott insulators because of the relatively large distances between TM ions, although most of the 5*d* TM compounds are weakly correlated metals with large bandwidths. Furthermore, the regular octahedral coordination at the TM site results in an unquenched orbital moment that is entangled with spin to give multipolar degrees of freedom.

Signatures of quadrupole and octupole orders have been observed in various DP compounds [26-34]. Among them, quadrupole ordering was intensively discussed in Ba₂NaOsO₆, which contains Os^{7+} ions with the $5d^1$ electronic configuration [26-29]. Nuclear magnetic resonance (NMR) studies revealed an unusual noncollinear AF structure accompanied by a large FM moment induced by spin canting with an angle of 67° below $T_{\rm N} = 6.8$ K [26]. Theoretical work suggested that this magnetic order is driven by a quadrupole order existing at higher temperatures [10,35]. Indeed, the NMR measurements observed breaking of the fourfold lattice symmetry while preserving the time-reversal symmetry between 10 and 11 K in an applied magnetic field of 9 T [26]. Moreover, a phase transition, possibly originating from the quadrupole order, was observed at 9.5 K at zero field in recent heat capacity and magnetic susceptibility measurements [27]. On the other hand, in another DP Ba₂MgReO₆ containing Re⁶⁺ ions with the $5d^1$ configuration, a quadrupole order and a noncollinear AF order with a spin canting angle of 40° were observed by bulk material properties and diffraction measurements [30-32]. For the $5d^2$ DPs Ba₂BOsO₆ (B = Zn, Mg, and Ca) containing Os⁶⁺ ions, the possibility of a ferro-octupole order was proposed to explain the experimental observations [33]: the time-reversal symmetry breaking observed in muon spin relaxation experiments, the absence of a magnetic Bragg peak in neutron diffraction measurements, and the spin gap observed in inelastic neutron scattering experiments.

Although several DPs exhibit similar multipolar orders, different ground states sometimes appear in spite of the same electronic count and crystal structure. For example, Ba₂LiOsO₆, which is isostructural and isoelectronic with Ba₂NaOsO₆, shows only one phase transition at 8 K to an AF order without an FM moment [28]. The origin of the different ground states has hereto not been understood. To unveil a critical factor that determines multipolar ground states, a systematic study with varying of specific parameters is highly desirable.

The DP family Ba_2BReO_6 containing $Re^{6+}(5d^1)$ provides an ideal platform for such a systematic study of multipolar ground states, thanks to the wide variety of divalent cations on the B site. There are three cubic DP compounds in addition to Ba₂MgReO₆: Ba₂ZnReO₆ [36], Ba₂CdReO₆ [37,38], and Ba₂CaReO₆ [39,40]. Their lattice constants systematically increase, appearing in the order $Ba_2MgReO_6 < Ba_2ZnReO_6 <$ $Ba_2CdReO_6 < Ba_2CaReO_6$ as the ionic radii of the B site cations increase as Mg < Zn < Cd < Ca. Accordingly, the electronic ground states change systematically. Ba2MgReO6 and Ba₂ZnReO₆ with relatively small lattice constants show FM behaviour, as evidenced by hysteresis in the isothermal magnetisation below the magnetic transition temperatures T_m = 18 and 11 K, respectively [30,36]. Above T_m , the B = Mgand Zn compounds show additional phase transitions at approximately the same temperature, $T_q = 33$ K, which was revealed to be a quadrupole ordering transition for B = Mg; for B = Zn it was unclear because the transition was very broad, possibly due to the poor sample quality or cation site mixing. In contrast, Ba₂CaReO₆, which has the largest unit cell, shows a single-phase transition to a collinear AF order below $T_m =$ 15.4 K [40]. For Ba₂CdReO₆ with an intermediate lattice constant, the magnetic ground state has not been reported.

In this work, we report on the synthesis and physical properties of Ba₂CdReO₆. X-ray diffraction (XRD) measurements revealed a transition from a high-temperature cubic structure to a low-temperature tetragonal structure at T_s = 170 K. At $T_q = 25$ K, another phase transition was observed in heat capacity and linear thermal expansion. Furthermore, an FM behaviour with a saturation moment of 0.21 μ_B was observed below $T_m = 12$ K. These successive phase transitions at T_q and T_m are very similar to those observed in Ba₂MgReO₆ with the smallest lattice constant. Thus, the B = Mg, Zn, and Cd compounds are likely to share common electronic ground states. Since the magnetic order of the B = Ca analogue is different from the others, there must be a boundary between B = Cd and Ca. It seems that the ground states of Ba_2BReO_6 are sensitive to subtle changes in the lattice constant. Understanding the reason behind the same will shed light on the microscopic mechanism of multipolar ordering in 5delectron systems.

2. Experimental

Polycrystalline Ba₂CdReO₆ samples were prepared by a conventional solid-state reaction. BaO, CdO, and ReO₃ powders were mixed at a 2:1:1 ratio in an argon-filled glove box. The mixture was pelletised and sealed in an evacuated quartz tube. The tube was heated at 700 °C for 24 h. The sintered pellet was crushed and re-pelletised in a glove box, and then heated in an evacuated quartz tube at 800 °C for 24 h. The obtained pellet had a dark blue colour.

The synthesised polycrystalline samples were characterised by XRD in a diffractometer (SmartLab, Rigaku Corporation, Japan) with monochromatic Cu K α radiation.

Electrical resistivity measurements were performed with a standard four-probe configuration in a physical properties measurement system (PPMS, Quantum Design, USA). Electrical contacts were made using silver paint (DuPont 4922N). Magnetic susceptibility was measured using a magnetic properties measurement system (MPMS-3, Quantum Design, USA). A polycrystalline pellet was attached to a quartz sample holder with varnish. Heat capacity measurements were made using a semi-adiabatic thermal relaxation technique in the PPMS. Thermal contact between the sample and sapphire sample stage was made using Apiezon-N grease.

The linear thermal expansion, $\Delta L(T)/L(300 \text{ K})$, was measured by the strain gauge method. A strain gauge (KFL05-120-C1-11, gauge factor 2.01 at 297 K, Kyowa, Japan) was glued to a sintered pellet of polycrystalline Ba₂CdReO₆, and the thermal variation of the sample size was recorded as a change in the resistance of the strain gauge. The strain gauge was calibrated by measuring a copper plate (purity 99.99%) with a known linear thermal expansion [41]. Because we used polycrystalline samples, the measured $\Delta L/L$ was approximately proportional to the expansion of volume V in the relation $\Delta V/V = 3\Delta L/L$.

3. Results

3.1 Structural transition

As shown in Fig. 1a, the XRD patterns of Ba₂CdReO₆ measured at 4 and 300 K are significantly different, indicating a structural transition during cooling. The XRD pattern at 300 K is indexed based on a face-centred cubic cell with a lattice parameter of a = 8.3253(1) Å, which is close to the a = 8.322 Å previously reported for the powder sample [38]. No site mixing between the Cd and Re sites was observed in the Rietveld refinement. In contrast, splitting of some diffraction peaks was observed at 4 K. For example, the inset of Fig. 1a shows a splitting of the 4 0 0 reflection into two peaks. The low- and high-angle peaks have a two-to-one intensity ratio, indicating a structural change to a tetragonal cell with a *c*-axis length longer than the *a*-axis length. No superlattice reflection was observed at 4 K, which implies that the primitive cell is unchanged through the transition.

The high-temperature face-centred cubic cell was transformed into a low-temperature body-centred tetragonal cell. All reflections in the 4 K pattern are indexed to a tetragonal cell of the space group I4/m with lattice constants of a = 5.86948(4) Å and c = 8.32632(8) Å. This space group is identical to that of the low-temperature structure of the sister compound Ba₂CaReO₆ [40]. The structural transition possibly occurs at $T_s = 170$ K, where anomalies in the heat capacity and

linear thermal expansion were observed, as shown in Figs. 1b and c.

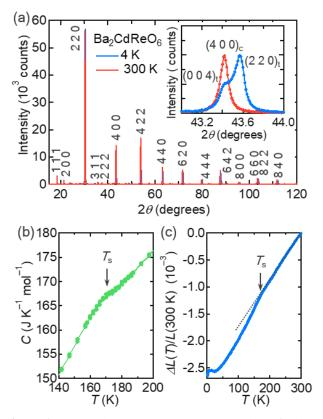


Figure 1. (a) Powder XRD patterns at 300 and 4 K for the DP Ba₂CdReO₆. The peaks at 300 K are indexed based on a cubic unit cell with a = 8.3253(1) Å in the space group Fm-3m. The inset shows that a single peak of the 4 0 0 reflection of the cubic cell at 300 K splits into two peaks of 0 0 4 and 2 2 0 reflections of the low-temperature tetragonal cell at 4 K. The subscripts t and c denote the index based on the tetragonal and cubic cells, respectively. The temperature dependences of (b) heat capacity and (c) linear thermal expansion $\Delta L(T)/L(300 \text{ K})$ show anomalies in the structural transition at $T_s = 170 \text{ K}$.

The cubic-to-tetragonal transition from the space group Fm-3m to I4/m is common to several DPs [42,43]. The origin of this structural transition is considered to be a size mismatch between the constituent ions. In the case of the simple cubic perovskite ABO₃, the A–O bond length ideally equals the B–O bond length multiplied by $\sqrt{2}$. Thus, the size mismatch between the A and B cations is described by the Goldschmidt tolerance factor, $t = (r_A + r_O)/\sqrt{2}(r_B + r_O)$, where r_A , r_B , and r_O are the ionic radii of A, B, and O, respectively [44]. When the A cation size is relatively small, the size mismatch is accommodated by tilting or rotation of the BO₆ octahedra. For DPs, the average of the ionic radii of the *B* and *B'* cations is used for r_B . The tolerance factors of Ba₂BReO₆were calculated to be t = 1.046, 1.041, 0.990, and 0.979 for B = Mg, Zn, Cd, and Ca, respectively (Table 1), using the ionic radii from the

literature [45]. Since *t* is smaller than unity for B = Cd and Ca, a structural instability causing tilt or rotation of the octahedra is expected. In fact, Ba₂CaReO₆ shows a structural transition from a cubic *Fm*–3*m* structure to a tetragonal *I*4/*m* structure at 120 K [40]. In contrast, the Mg and Zn compounds exhibit no such transition. Therefore, it is natural to assume that the same type of structural transition occurs in Ba₂CdReO₆ at $T_s = 170$ K. The reason why the Cd compound with *t* closer to unity has a slightly higher transition temperature than that of the Ca compound is not clear; the structural stability may be in a delicate balance and is influenced by factors other than the ion size mismatch.

Table 1. Comparison between the parameters of DP type rhenates with the $5d^1$ electronic configuration. *a* is the lattice constant of the cubic Fm-3*m* structure at room temperature. T_s is the temperature of the structural transition from Fm-3*m* to I4/m. T_q and T_m refer to the temperatures of quadrupole and magnetic orders, respectively. M_{sat} is the saturation magnetic moment at 2 K, and μ_{eff} is the effective magnetic moment in the unit of the Bohr magneton obtained from Curie–Weiss fitting for the data measured at a magnetic field of 7 T. The three values for the Mg compound are the single crystal data obtained in the magnetic field along the [100], [110], and [111] directions.

<i>B</i> in Ba ₂ <i>B</i> ReO ₆	Mg	Zn	Cd	Ca
Ionic radius of B ²⁺ ion (Å)	0.720	0.740	0.95	1.00
Tolerance factor	1.046	1.041	0.990	0.979
a (Å)	8.0802(2)	8.1148(1)	8.3253(1)	8.371(4)
$T_{\rm s}$ (K)	NA	NA	170	120
$T_{q}(\mathbf{K})$	33	33?	25	NA
$T_{\rm m}$ (K)	18	11	12	15.4
M _{sat} at 2 K	0.254,	0.1	0.211	NA
(µB)	0.265,			
	0.307			
μ_{eff} (μ_B)	0.678(1),	0.940	0.720(1)	0.744(2)
above T_q	0.689(1),			
	0.673(1)			
μ_{eff} (μ_B)	0.459(3),	NA	0.50(1)	NA
between T_q	0.472(4),			
and $T_{\rm m}$	0.478(5)			
$\Theta_W(\mathbf{K})$	-14.6(2),	-66(2)	-15.3(6)	-38.8(6)
above T_q	-15.2(3),			
	-11.2(2)			
$\Theta_W(\mathbf{K})$	20.2(1),	NA	10.3(1)	NA
between T_q	20.0(1),			
and $T_{\rm m}$	19.7(2)			
References	[30,36]	[36]	This study	[40]

3.2 Electronic properties

The electric resistivity of Ba₂CdReO₆ was as high as 0.2 M Ω cm at room temperature. Its temperature dependence follows a thermal activation type, $\rho(T) = A \exp(\Delta/T)$, with an

activation energy of $\Delta = 0.24 \text{ eV}$, which is comparable to those of other $5d^1$ DPs: $\Delta = 0.17 \text{ eV}$ for Ba₂MgReO₆ [30] and $\Delta = 0.26 \text{ eV}$ for Ba₂CaReO₆ [39]. Thus, Ba₂CdReO₆ is a Mott insulator with a relatively small energy gap.

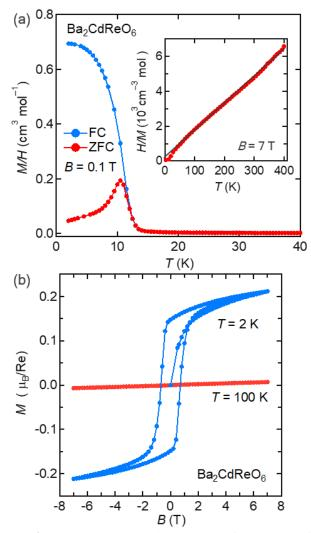


Figure 2. (a) Temperature dependence of the magnetic susceptibilities of polycrystalline Ba₂CdReO₆ measured during heating after zero-field cooling (ZFC), and on cooling in an applied magnetic field of 0.1 T (FC). The inset shows an inverse magnetic susceptibility measured at B = 7 T. The black line represents the Curie–Weiss fit between 100 and 400 K, which yields a Weiss temperature of $\Theta_W = -15.3(6)$ K and an effective magnetic moment of $\mu_{eff} = 0.720(1) \mu_B$. (b) Isothermal magnetizations measured at 100 and 2 K.

Magnetic susceptibility measurements revealed the spinorbit-entangled electronic state of Ba₂CdReO₆. The inverse susceptibility, shown in the inset of Fig. 2a, exhibits a linear temperature dependence over a wide temperature range between 50 and 400 K, demonstrating a Curie–Weiss-type magnetism for localised 5*d* electrons in the paramagnetic state. There is no visible anomaly at the structural transition at T_s =

170 K, which indicates that magnetic interactions between 5delectrons are not affected by the structural transition. A fit to the Curie–Weiss formula, $1/\chi = (T - \Theta_W)/C$, in a temperature range of 100–400 K yields a Weiss temperature of Θ_W = -15.3(6) K and a Curie constant of C = 0.0648(1) cm³ K mol⁻¹. The negative Weiss temperature indicates dominant AF interactions. The effective magnetic moment is calculated to be 0.720(1) μ_B , which is considerably smaller than the 1.73 μ_B expected for spin-1/2. This large reduction is ascribed to the cancelation of spin and orbital angular momenta coupled antiparallelly by SOIs. Although the magnetic moment should be zero (M = 2S - L = 0, for an ideal $J_{eff} = 3/2$ state) non-zero moments have been observed in real materials, which may be owing to hybridisation between the 5d state of the transition metal and the 2p state of oxygen [46,47] as well as the contribution of an excited $J_{eff} = 1/2$ state [13]. The reduced moment of Ba₂CdReO₆ is comparable to the ~ 0.68 μ B of Ba_2MgReO_6 [30] and ~ 0.60 μ_B of Ba_2NaOsO_6 [29], demonstrating that similar spin-orbit-entangled electronic states are realised in these compounds. Note that, even for 5delectron systems, the effective moment is approximately 1.73 μ_B when the orbital angular momentum is quenched by a lowsymmetry crystal field. For example, a quantum magnet Ca₃ReO₅Cl₂ containing Re⁶⁺ ions in the distorted O₅Cl octahedron has an effective moment of $1.59 \mu_B$ [48,49].

As shown in Fig. 2, the magnetic susceptibility increases steeply below 12 K, which signals a transition to a magneticdipole ordered phase. The large increase below 12 K and the difference between the field-cooling and zero-field-cooling curves is owing to the appearance of an FM moment. This is evidenced by the hysteresis in the isothermal magnetisation curve at 2 K (Fig. 2b). The saturation magnetic moment of $0.21 \ \mu_B$ at 2 K and 7 T is too small for a ferromagnet, and is comparable to the saturation moments of ~ $0.3\mu_B$ and $0.25\mu_B$ reported for the noncollinear AF orders in the sister compounds Ba₂MgReO₆ [30] and Ba₂NaOsO₆ [29], respectively. Considering the dominant AF interactions, the magnetic order of Ba₂CdReO₆ is likely a similar noncollinear AF structure with a large canting angle. This unusual canted AF order has been suggested to be stabilised by the preceding quadrupole order at high temperatures [10,35]. Thus, we carefully examined the physical properties above $T_{\rm m}$.

3.3 Possible quadrupole transition

Figure 3 shows the inverse magnetic susceptibility, heat capacity, and linear thermal expansion data below 50 K. In the heat capacity data, a peak indicative of a second-order phase transition is observed at $T_m = 12$ K, confirming the magnetic phase transition. In addition, there is another peak at $T_q = 25$ K, demonstrating an additional bulk phase transition. The absence of a distinct anomaly in the magnetic susceptibility at T_q suggests that this phase transition is not magnetic in origin. On the other hand, a kink is observed in the linear thermal

expansion data, as shown in Fig. 3c. Generally, thermal expansion measurements can sensitively probe a structural change. Thus, the T_q transition must be either a purely structural transition or an electronic transition that is accompanied by a structural change.

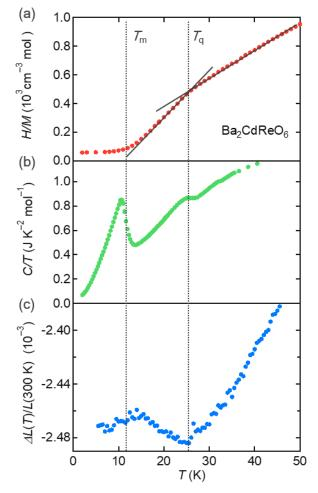


Figure 3. Anomalies at $T_q = 25$ K and $T_m = 12$ K observed in the temperature dependences of (a) inverse magnetic susceptibility measured at a magnetic field of 7 T, (b) heat capacity, and (c) linear thermal expansion. The black solid lines in (a) represent the two Curie–Weiss regions across T_q .

Although there is no clear anomaly in the magnetic susceptibility, the slope of the inverse susceptibility changes after crossing T_q . A Curie–Weiss fit to the narrow temperature range between T_q and T_m gives a positive Weiss temperature of $\Theta_W = 10.3(1)$ K and an effective magnetic moment of $\mu_{eff} = 0.50(1) \mu_B$, while $\Theta_W = -15.3(6)$ K and $\mu_{eff} = 0.720(1) \mu_B$ are obtained for a fit above T_q . Thus, the dominant magnetic interactions switch from AF to FM across T_q , and the effective magnetic moment is reduced by 70%. These changes must originate from a crucial change in the electronic state at T_q . Similar changes were observed in the Mg compound at the quadrupole order transition: upon cooling, the Weiss temperature changed from -15 to 20 K, and the effective

moment decreased from 0.68 $\mu_{\rm B}$ to 0.47 $\mu_{\rm B}$ [30]. Therefore, the $T_{\rm q}$ transition of the Cd compound is likely to be due to a quadrupole order. The reduction of the effective moment has been attributed to the lifting of the degeneracy of the $J_{eff} = 3/2$ quartet by the quadrupole order. In fact, theory predicts a reduction of magnetic moment by a factor of $(3/5)^{1/2}$ (~ 77%) by a quadrupole ordering [13], which is in good agreement with the experimental observations. Once a quadrupole order sets in, the interactions between the 5*d* electrons are modified and become anisotropic, which may result in the sign change of the Weiss temperatures, as observed in these DPs.

The $J_{eff} = 3/2$ quartet state has fifteen possible active moments, including three from magnetic dipoles, five from electric quadrupoles, and seven from magnetic octupoles [10,50]. Among them, the dipole and octupole moments can give rise to magnetic orders, while the quadrupole moments can form an order of electronic charges. Only a quadrupole moment, which is an anisotropic distribution of charges around the nuclei, can induce lattice distortion through electron-phonon interactions. However, the induced lattice distortion must be small because coupling to the lattice is generally weak. In fact, the structural change induced by the quadrupole order in Ba₂MgReO₆ is extremely small [32]. For Ba₂CdReO₆, our laboratory XRD measurements failed to detect a structural change at $T_q = 25$ K, but the linear thermal expansion in Fig. 3c shows a clear kink: from 50 K, it decreases upon cooling and starts to increase below T_q . This negative thermal expansion is probably attributed to the development of an electronic order. Therefore, it is plausible that the quadrupole moments order at T_q . The linear thermal expansion decreases again below $T_{\rm m}$, implying that the negative thermal expansion is suppressed by the magnetic dipole order. It is likely that the quadrupole moments themselves are reduced upon cooling below $T_{\rm m}$ with the relative dipole components increasing.

4. Discussion

4.1 Chemical trend

The physical properties of Ba₂CdReO₆ are compared with those of the related DPs Ba₂BReO₆ in Table 1. With an increase in the size of cations at the *B* site, the lattice expands systematically. The crystal structures of B = Mg and Zn with tolerance factors larger than one remain cubic at low temperatures and pseudo-cubic with very small tetragonal deformation below T_q for B = Mg. In contrast, cubic-totetragonal structural transitions accompanied by a rotation of the BO_6 octahedra occur for DPs with tolerance factors smaller than unity at $T_s = 170$ and 120 K for B = Cd and Ca, respectively. On the other hand, from an electronic point of view, the Mg, Zn, and Cd compounds share a common feature at low temperatures, while the Ca compound is different: the former exhibit quadrupole ordering at T_q followed by canted AF ordering with large FM moments below $T_{\rm m}$, whereas the latter shows a single transition to the collinear AF order [40]. It is also noted that the properties of B = Mg and Cd are significantly similar to each other: the saturation moment of the magnetically ordered phase is approximately 0.2 $\mu_{\rm B}$, and two Curie–Weiss regions exist in the inverse magnetic susceptibilities across $T_{\rm q}$. It is remarkable that the Cd compound shows a cubic-to-tetragonal transition at high temperatures, similar to the Ca compound, and successive transitions to the quadrupole and magnetic orders, like the Mg compound.

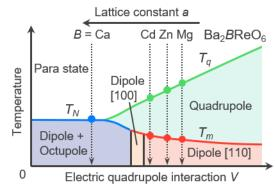


Figure 4. Schematic mean-field phase diagram for the d^1 DP with the $J_{\text{eff}} = 3/2$ quartet state depicted as a function of the electric quadrupole interaction V for J'/J = 0.2. 'Dipole [1 1 0]' and 'Dipole [1 0 0]' refer to the two-sublattice noncollinear dipole orders with the net FM moments pointing along the [1 0] and [1 0 0] axes, respectively. 'Quadrupole' and 'Dipole + Octupole' refer to multipole orders of electric quadrupoles and orders of magnetic dipoles and octupoles, respectively. The DPs Ba₂*B*ReO₆ (*B* = Mg, Zn, Cd, and Ca) are approximately located at the positions marked by the arrows. The lattice constants increase to the left with decreasing *V*. The 'Dipole [1 1 0]' and 'Dipole [1 0 0]' orders are not distinct as they differ only in the direction of the net moment. The Cd compound may be located in the 'Dipole [1 0 0]' region.

It is expected that a cubic-to-tetragonal structural transition at high temperatures lifts the multipolar degeneracy and suppresses a multipolar order at low temperatures since a structural transition often induces a distortion of the BO₆ octahedron that quenches the orbital angular moment of delectrons. However, this was not the case for the Cd compound. The $J_{eff} = 3/2$ electronic state is preserved even in the tetragonal phase, as evidenced by the reduced effective magnetic moment below T_s . Similarly, for the Ca compound, the inverse magnetic susceptibility does not show a visible change at the structural transition[40], reflecting a negligible change in the spin-orbit entangled electronic state. The cubicto-tetragonal transitions are mainly caused by the rotations of the undeformed ReO₆ octahedra. Therefore, the degeneracy of the $J_{eff} = 3/2$ quartet is not lifted in the tetragonal phase. This may also be the case for other tetragonally distorted $5d^1$ DPs:

considerably reduced effective magnetic moments have been reported for Sr₂CaReO₆ (0.74 μ_B) [40] and Sr₂MgReO₆ (0.80 μ_B) [51]. Thus, multipolar orders derived from the spin–orbitentangled $J_{eff} = 3/2$ state should occur not only in cubic DPs but also in tetragonal DPs.

4.2 Electronic phase diagram

Finally, the variation of the ground states in this DP family is discussed based on a phase diagram obtained by the meanfield theory. G. Chen et al. constructed a phase diagram for spin–orbit-entangled DPs with the d^1 electronic configuration. They introduced three types of interactions [10,12]: the nearest-neighbour AF exchange J, the nearest-neighbour FM exchange J', and the electric quadrupole interaction V. Figure 4 shows a schematic phase diagram as a function of V at a fixed J'/J of 0.2. In a region with relatively large J' and V, there is a noncollinear magnetic order with [1 1 0] anisotropy (Dipole [1 1 0]) as the ground state and a quadrupole ordered phase at high temperature, which is the precise observation in case of the Mg compound. It is emphasised that the quadrupole order should exist above Dipole [1 1 0] because the former is required to stabilise the latter. On the other hand, an AF phase accompanied by an octupole order (Dipole + Octupole) is located in a region with a small V, which may be the case for the Ca compound. There is no other symmetry breaking above the octupole order. It is also noted that this complex order looks like a simple dipole order because the octupole component is invisible in conventional magnetic measurements. In addition, there is another noncollinear magnetic order with [1 0 0] anisotropy (Dipole [1 0 0]) between the two ground states.

Considering the correspondence between the theoretical phase diagram and the experimental results on the DPs, it is plausible that the Mg, Zn, and Cd compounds are located in the quadrupole order regime on the right of the phase diagram and the Ca compound in the octupole order regime on the left. The observed variation in the ground states is possibly caused by the subtle variations of J' and V, depending on the lattice constants. The FM interactions J' seem to be small based on the AF Weiss temperatures for the DPs. The electronic quadrupole interactions V should depend on the lattice constant: the larger the lattice constant, the smaller the value of V, which is given by $9\sqrt{2Q^2/a^5}$, where Q is the magnitude of the electric quadrupole moment. Q depends on the degree of hybridisation between the rhenium 5d states and oxygen 2pstates, which is smaller for a longer TM–O distance. Thus, Q is smaller for larger a. For a fixed Q, the difference in the lattice constants results in a 16% smaller V for B = Ca than that for B = Mg. Consequently, as illustrated in Fig. 4, the Ca, Cd, Zn, and Mg compounds are located in the right of the phase diagram with decreasing a and increasing V. Therefore, the variations in the properties of the DPs are clearly explained by this phase diagram.

4.3 Future direction

Ba₂*B*ReO₆ provides an ideal material platform to experimentally investigate the physics of multipolar degrees of freedom in spin–orbit-entangled *d* electrons. In a future study, it would be interesting to observe a switching between the ground states in the solid solutions of Ba₂CdReO₆ and Ba₂CaReO₆. Furthermore, the ground state of Ba₂CaReO₆ may be tuned by applying pressure, which will reduce the lattice constant and enhance *V*, so that the phase diagram can be studied continuously. More sophisticated experiments, such as inelastic neutron scattering experiments, would reveal the excitation spectra, which would provide us with important information on the multipolar ground states of 5*d* electron systems.

5. Summary

The physical properties of $5d^1$ DP Ba₂CdReO₆ were investigated. This compound undergoes a structural transition from cubic to tetragonal at $T_s = 170$ K, which possibly originates from the size mismatch of the metal ions. A spinorbit-entangled $J_{eff} = 3/2$ state is confirmed by the reduced effective magnetic moment of 0.72 μ_B , which is constant below $T_{\rm s}$. At low temperatures, successive transitions to a possible quadrupole order and a canted AF order with a large FM moment appear at $T_q = 25$ K and $T_m = 12$ K, respectively. Based on a previous work on related DP compounds, the chemical trend for Ba_2BReO_6 (B = Mg, Zn, Cd, and Ca) was discussed. A similar cubic-to-tetragonal transition is observed for B = Ca, while the low-temperature successive transitions were similar to those for B = Mg and Zn; the Ca compound showed a different collinear AF ground state. These variations were explained by a theoretical phase diagram as a function of the electric quadrupole interaction, V. It is suggested that the chemical pressure from the B cations varies V so that the lowtemperature states change between an 'Dipole + Octupole' order for B = Ca and a quadrupole order followed by a dipole order for B = Mg, Zn, and Cd. The $5d^1$ DP Ba₂BReO₆ compounds provide us with a suitable platform for systematically studying the rich physics of multipoles of 5d electrons.

Acknowledgements

The authors are grateful to T. Yajima for the technical support during low-temperature XRD measurements. This work was partly supported by Japan Society for the Promotion of Science (JSPS) KAKENHI Grant Number JP18H04308 (J-Physics), JP19H04688, JP20H05150 (Quantum Liquid Crystals) and JP20H01858 and by the Core-to-Core Program (A) Advanced Research Networks.

References

- [1] Ramirez A P 1997 Colossal magnetoresistance J. Phys. Condens. Matter **9** 8171–99
- [2] Imada M, Fujimori A and Tokura Y 1998 Metal-insulator transitions *Rev. Mod. Phys.* **70** 1039–263
- [3] Tokura Y and Nagaosa N 2000 Orbital physics in transition-metal oxides *Science* **288** 462–8
- [4] Dagotto E, Hotta T and Moreo A 2001 Colossal magnetoresistant materials: the key role of phase separation *Phys. Rep.* 344 1–153
- [5] Kusunose H 2008 Description of Multipole in *f*-Electron Systems *J. Phys. Soc. Japan* **77** 064710
- [6] Kuramoto Y, Kusunose H and Kiss A 2009 Multipole Orders and Fluctuations in Strongly Correlated Electron Systems J. Phys. Soc. Japan 78 072001
- Santini P, Carretta S, Amoretti G, Caciuffo R, Magnani N and Lander G H 2009 Multipolar interactions in *f*-electron systems: The paradigm of actinide dioxides *Rev. Mod. Phys.* 81 807–63
- [8] Kim B J, Jin H, Moon S J, Kim J-Y Y, Park B-G G, Leem C S, Yu J, Noh T W, Kim C, Oh S-J J, Park J-H H, Durairaj V, Cao G and Rotenberg E 2008 Novel *j*eff = 1/2 mott state induced by relativistic spin-orbit coupling in Sr₂IrO₄ *Phys. Rev. Lett.* **101** 076402
- [9] Kim B J, Ohsumi H, Komesu T, Sakai S, Morita T, Takagi H and Arima T 2009 Phase-sensitive observation of a spinorbital Mott state in Sr₂IrO₄ *Science*. **323** 1329–32
- [10] Chen G, Pereira R and Balents L 2010 Exotic phases induced by strong spin-orbit coupling in ordered double perovskites *Phys. Rev. B - Condens. Matter Mater. Phys.* 82 174440
- [11] Chen G and Balents L 2011 Spin-orbit coupling in d² ordered double perovskites *Phys. Rev. B - Condens. Matter Mater. Phys.* 84 094420
- [12] Witczak-Krempa W, Chen G, Kim Y B and Balents L 2014 Correlated Quantum Phenomena in the Strong Spin-Orbit Regime Annu. Rev. Condens. Matter Phys. 5 57–82
- [13] Svoboda C, Randeria M and Trivedi N 2017 Orbital and spin order in spin-orbit coupled d¹ and d² double perovskites arXiv:1702.03199
- [14] Paramekanti A, Maharaj D D and Gaulin B D 2020Octupolar order in *d*-orbital Mott insulators *Phys. Rev. B* 101 054439
- [15] Voleti S, Maharaj D D, Gaulin B D, Luke G and Paramekanti A 2020 Multipolar magnetism in *d*-orbital systems: Crystal field levels, octupolar order, and orbital loop currents *Phys. Rev. B* 101 155118
- [16] Romhányi J, Balents L and Jackeli G 2017 Spin-Orbit Dimers and Noncollinear Phases in d¹ Cubic Double Perovskites *Phys. Rev. Lett.* **118** 217202
- [17] Khaliullin G 2013 Excitonic Magnetism in Van Vlecktype d⁴ Mott Insulators Phys. Rev. Lett. **111** 197201
- [18] Akbari A and Khaliullin G 2014 Magnetic excitations in a spin-orbit-coupled d^4 Mott insulator on the square lattice *Phys. Rev. B* **90** 035137
- [19] Meetei O N, Cole W S, Randeria M and Trivedi N 2015 Novel magnetic state in d⁴ Mott insulators Phys. Rev. B 91 054412
- [20] Svoboda C, Randeria M and Trivedi N 2017 Effective magnetic interactions in spin-orbit coupled d⁴ Mott insulators *Phys. Rev. B* 95 014409
- [21] Kim H-S, Im J, Han M J and Jin H 2014 Spin-orbital entangled molecular *j*_{eff} states in lacunar spinel compounds *Nat. Commun.* 5 3988

- [22] Jeong M Y, Chang S H, Kim B H, Sim J-H, Said A, Casa D, Gog T, Janod E, Cario L, Yunoki S, Han M J and Kim J 2017 Direct experimental observation of the molecular *J*_{eff} = 3/2 ground state in the lacunar spinel GaTa₄Se₈ *Nat. Commun.* **8** 782
- Ishikawa H, Yajima T, Matsuo A, Ihara Y and Kindo K
 2020 Nonmagnetic Ground States and a Possible
 Quadrupolar Phase in 4d and 5d Lacunar Spinel Selenides
 GaM4Se₈ (M = Nb, Ta) *Phys. Rev. Lett.* **124** 227202
- [24] Abragam A and Bleaney B 1970 Electron Paramagnetic Resonance of Transition Ions / A. Abragam and B. Bleaney / 9780199651528 / Oxford University Press Canada (Oxford, New York: Oxford University Press)
- [25] Vasala S and Karppinen M 2015 A₂B'B"O₆ perovskites: A review *Prog. Solid State Chem.* 43 1–36
- [26] Lu L, Song M, Liu W, Reyes A P, Kuhns P, Lee H O, Fisher I R and Mitrović V F 2017 Magnetism and local symmetry breaking in a Mott insulator with strong spin orbit interactions *Nat. Commun.* 8 14407
- [27] Willa K, Willa R, Welp U, Fisher I R, Rydh A, Kwok W-K and Islam Z 2019 Phase transition preceding magnetic long-range order in the double perovskite Ba₂NaOsO₆ *Phys. Rev. B* 100 041108
- [28] Stitzer K E, Smith M D and zur Loye H-C 2002 Crystal growth of Ba₂MOsO₆ (M = Li, Na) from reactive hydroxide fluxes *Solid State Sci.* **4** 311–6
- [29] Erickson A S, Misra S, Miller G J, Gupta R R, Schlesinger Z, Harrison W A, Kim J M and Fisher I R 2007 Ferromagnetism in the mott insulator Ba₂NaOsO₆ *Phys. Rev. Lett.* **99** 016404
- [30] Hirai D and Hiroi Z 2019 Successive Symmetry Breaking in a $J_{\text{eff}} = 3/2$ Quartet in the Spin–Orbit Coupled Insulator Ba₂MgReO₆ J. Phys. Soc. Japan **88** 064712
- [31] Hirai D, Koda A, Matsuo A, Kindo K, Yajima T and Hiroi Z 2020 Muon Spin Rotation, High-Field Magnetization, and Structural Study on a Spin–Orbit-Entangled Mott Insulator Ba2MgReO₆ JPS Conference Proceedings (Physical Society of Japan) p 011143
- [32] Hirai D, Sagayama H, Gao S, Ohsumi H, Chen G, Arima T and Hiroi Z 2020 Detection of multipolar orders in the spin-orbit-coupled 5d Mott insulator Ba₂MgReO₆ Phys. Rev. Res. 2 022063
- [33] Maharaj D D, Sala G, Stone M B, Kermarrec E, Ritter C, Fauth F, Marjerrison C A, Greedan J E, Paramekanti A and Gaulin B D 2020 Octupolar versus Néel Order in Cubic 5d² Double Perovskites Phys. Rev. Lett. **124** 087206
- [34] Ishikawa H, Takayama T, Kremer R K, Nuss J, Dinnebier R, Kitagawa K, Ishii K and Takagi H 2019 Ordering of hidden multipoles in spin-orbit entangled 5d¹ Ta chlorides *Phys. Rev. B* 100 045142
- [35] Ishizuka H and Balents L 2014 Magnetism in S = 1/2double perovskites with strong spin-orbit interactions *Phys. Rev. B* **90** 184422
- [36] Marjerrison C A, Thompson C M, Sala G, Maharaj D D, Kermarrec E, Cai Y, Hallas A M, Wilson M N, Munsie T J S, Granroth G E, Flacau R, Greedan J E, Gaulin B D and Luke G M 2016 Cubic Re⁶⁺ (5d¹) Double Perovskites, Ba₂MgReO₆, Ba₂ZnReO₆, and Ba₂Y_{2/3}ReO₆: Magnetism, Heat Capacity, μSR, and Neutron Scattering Studies and Comparison with Theory *Inorg. Chem.* 55 10701–13
- [37] Longo J and Ward R 1961 Magnetic Compounds of Hexavalent Rhenium with the Perovskite-type Structure J. Am. Chem. Soc. 83 2816–8

- [38] Sleight A W, Longo J and Ward R 1962 Compounds of Osmium and Rhenium with the Ordered Perovskite Structure *Inorg. Chem.* 1 245–50
- [39] Chamberland B L and Levasseur G 1979 Rhenium oxides having an ordered or related perovskite-type structure *Mater. Res. Bull.* **14** 401–7
- [40] Yamamura K, Wakeshima M and Hinatsu Y 2006 Structural phase transition and magnetic properties of double perovskites Ba₂CaMO₆ (M = W, Re, Os) J. Solid State Chem. **179** 605–12
- [41] Kroeger F R and Swenson C A 1977 Absolute linear thermal-expansion measurements on copper and aluminum from 5 to 320 K J. Appl. Phys. **48** 853–64
- [42] Woodward P M and IUCr 1997 Octahedral Tilting in Perovskites. I. Geometrical Considerations Acta Crystallogr. Sect. B Struct. Sci. 53 32–43
- [43] Gateshki M, Igartua J M and Hern ndez-Bocanegra E 2003 X-ray powder diffraction results for the phase transitions in Sr₂MWO₆ (M = Ni, Zn, Co, Cu) double perovskite oxides J. Phys. Condens. Matter 15 6199–217
- [44] Goldschmidt V M 1926 Die Gesetze der Krystallochemie Naturwissenschaften **14** 477–85
- [45] Shannon R D 1976 Revised effective ionic radii and systematic studies of interatomic distances in halides and chalcogenides *Acta Crystallogr. Sect.* A **32** 751–67
- [46] Xu L, Bogdanov N A, Princep A, Fulde P, van den Brink J and Hozoi L 2016 Covalency and vibronic couplings make a nonmagnetic j = 3/2 ion magnetic *npj Quantum Mater*. **1** 16029
- [47] Ahn K H, Pajskr K, Lee K W and Kuneš J 2017 Calculated g-factors of 5d double perovskites Ba₂NaOsO₆ and Ba₂YOsO₆ Phys. Rev. B 95 064416
- [48] Hirai D, Yajima T, Nishio-Hamane D, Kim C, Akiyama H, Kawamura M, Misawa T, Abe N, Arima T and Hiroi Z 2017 "Visible" 5d Orbital States in a Pleochroic Oxychloride J. Am. Chem. Soc. 139 10784–9
- [49] Hirai D, Nawa K, Kawamura M, Misawa T and Hiroi Z 2019 One-dimensionalization by Geometrical Frustration in the Anisotropic Triangular Lattice of the 5 d Quantum Antiferromagnet Ca 3 ReO 5 Cl 2 J. Phys. Soc. Japan 88 044708
- [50] Shiina R, Sakai O, Shiba H and Thalmeier P 1998
 Interplay of Field-Induced Multipoles in CeB₆ J. Phys. Soc. Japan 67 941–9
- [51] Gao S, Hirai D, Sagayama H, Ohsumi H, Hiroi Z and Arima T 2020 Antiferromagnetic long-range order in the 5d¹ double-perovskite Sr₂MgReO₆ Phys. Rev. B 101 220412

1