Exploring Origins for Correlations between Flow Harmonics and Transverse Momentum in Small Collision Systems (Unambiguous Ambiguity)

S.H. Lim^2 and J.L. Nagle^1

¹University of Colorado, Boulder, Colorado 80309, USA ²Pusan National University, Busan, 46241, South Korea (Dated: March 3, 2021)

High statistics data sets from experiments at the Relativistic Heavy Ion Collider (RHIC) and the Large Hadron Collider (LHC) with small and large collision species have enabled a wealth of new flow measurements, including the event-by-event correlation between observables. One exciting such observable $\rho(v_n^2, [p_T])$ gauges the correlation between the mean transverse momentum of particles in an event and the various flow coefficients (v_n) in the same event [1]. Recently it has been proposed that very low multiplicity events may be sensitive to initial-state glasma correlations [2] rather than flow-related dynamics. We find utilizing the IP-JAZMA framework that the color domain explanation for the glasma results are incomplete. We then explore predictions from PYTHIA8, and the version for including nuclear collisions called PYTHIA-ANGANTYR, which have only non-flow correlations and the AMPT model which has both non-flow and flow-type correlations. We find that PYTHIA-ANGANTYR has non-flow contributions to $\rho(v_n^2, [p_T])$ in p+O, p+Pb, O+O collisions that are positive at low multiplicity and comparable to the glasma correlations. It is striking that in PYTHIA8 in p+p collisions there is actually a sign-change from positive to negative $\rho(v_n^2, [p_T])$ as a function of multiplicity. The AMPT results match the experimental data general trends in Pb+Pb collisions at the LHC, except at low multiplicity where AMPT has the opposite sign. In p+Pb collisions, AMPT has the opposite sign from experimental data and we explore this within the context of parton geometry. Predictions for p+O, O+O, and Xe+Xe are also presented.

I. INTRODUCTION

The standard time-evolution model for relativistic heavy ion collisions at the Relativistic Heavy Ion Collider (RHIC) and the Large Hadron Collider (LHC) includes an "epoch" of quark-gluon plasma (QGP) formation and hydrodynamic expansion [3]. The QGP expands as a strongly coupled fluid with very small specific shear viscosity η/s [4, 5]. Detailed computer modeling of said time evolution requires inputs including the initial energy deposit geometry and any pre-hydrodynamic evolution. Higher level "flow" correlation observables, such as the event-by-event correlation of anisotropies (v_n^2) and mean transverse momentum $([p_T])$, can provide additional insights and constraints on the interplay of geometry and subsequent transport [1].

The ATLAS experiment has carried out measurements of the $\rho(v_n^2, [p_T])$ defined as

$$\rho(v_n^2, [p_T]) = \frac{\operatorname{cov}(v_n^2, [p_T])}{\sqrt{\operatorname{Var}(v_n^2)}\sqrt{\operatorname{Var}([p_T])}}$$
(1)

in p+Pb and Pb+Pb collisions at $\sqrt{s_{_{NN}}} = 5.02$ TeV at the LHC [6]. The $\operatorname{cov}(v_n^2, [p_T])$ is the covariance between v_n^2 and $[p_T]$, and $\operatorname{Var}(v_n^2)$ and $\operatorname{Var}([p_T])$ are the variances of v_n^2 and $[p_T]$. Focusing on the correlation of elliptic flow v_2^2 and $[p_T]$, in Pb+Pb collisions the correlator is negative at low event multiplicity, then turning positive and increasing with multiplicity, and finally slightly decreasing for the very highest multiplicity events. These features are semi-quantitatively reproduce in a simple calculation of initial Glauber geometry combined with hydrodynamic

flow [7-9], though the results depend sensitively on the geometry model in small collision systems [10].

The basic idea is that there are event-to-event fluctuations in the geometric size of the overlap region in the transverse plane at fixed multiplicity. Smaller overlap area with the same multiplicity leads to larger pressure gradients and thus larger radial flow and hence larger mean transverse momentum $\langle p_T \rangle$. If there is a positive correlation in geometry for smaller overlap area events to have a larger eccentricity, and vice versa, then one gets a positive ρ correlator. If there is the opposite correlation such that for smaller overlap area events, they have a smaller eccentricity, and vice versa, then one gets a negative ρ correlator. It has been shown that alternative variables to the overlap area present a stronger correlation [8, 9]; however, the basic picture above still holds.

However, the detailed behaviour in the lowest multiplicity events warrants further examination. The question of whether small collision systems, for example p+pand p+Pb at the LHC and p+Au, d+Au, ³He+Au at RHIC, have correlations induced via hydrodynamic expansion of small QGP droplets or via a mimic from initial-state correlations, for example glasma correlations, has been studied in detail [11, 12]. Extensive data from the LHC and the geometry scan from RHIC [13], combined with theoretical clarification for glasma correlations [14–16], have given a clear answer for the higher multiplicity events in small collision systems – there is overwhelming evidence for correlations via initial geometry coupled with strong final-state interactions (e.g. hydrodynamics).

Even more recently, it has been proposed that initialstate correlations may yet dominate over final-state collectivity in the very lowest multiplicity collisions, i.e. for $dN_{\rm ch}/d\eta < 10$ [17]. Current there is no clear experimental evidence for such glasma correlations at these multiplicities. A proposal has been put forth that the correlation between anisotropies v_n^2 and event average p_T can provide definitive evidence: Ref. [2] states that "experimental observation of these clean qualitative signatures in peripheral heavy ion and small system collisions will be the first evidence for the presence and importance of initial state momentum anisotropies predicted by an effective theory of QCD."

The calculations, in a hybrid glasma and hydrodynamic model, indicate that the ρ correlator should change sign from negative at low multiplicity back to positive at the very lowest multiplicities $dN_{\rm ch}/d\eta < 10$ where glasma correlations dominate. The basic argument is that in the glasma color domain picture, events with a smaller transverse size will have fewer color domains and hence a stronger glasma type correlation. Ref. [18] notes that at fixed multiplicity, the saturation scale Q_s of the projectile, which drives the $\langle p_T \rangle$, decreases with increasing transverse area and hence the positive ρ correlator from initial-state glasma correlations alone. We highlight that the connection between the calculation in momentumspace and the spatial domain picture (see Ref. [19] for details) makes the cause-effect relation for the positive ρ correlation via glasma diagrams to some degree speculative. In Appendix IX, we utilize the IP-JAZMA framework to show that the scaling of projectile saturation scale and eccentricity with overlap area do not follow the ordering postulated above and thus require further validation.

Due diligence requires the checking of whether nonexotic (i.e. not glasma correlations) could also mimic said sign change and hence positive ρ correlations at the lowest multiplicities. It is notable that within the calculation of Ref. [2], there is no inclusion of what are often referred to as non-flow correlation effects (e.g. from dijet correlations, overall momentum conservation, etc.).

In this paper we explore the expectations for the ρ correlator in the PYTHIA8 and PYTHIA-ANGANTYR models [20, 21], which have neither initial-state glasma correlations nor final-state interactions. PYTHIA-ANGANTYR is an extension of the publicly available PYTHIA8 code that allows the modeling of p+A and A+A collisions, and is named for Angantyr the Berserker in Norse mythology [22]. We highlight that there is a version of PYTHIA-ANGANTYR with so-called "string shoving" [23] that may effectively model final-state interactions; however, we are running the code without this option turned on.

We also explore calculations from the A-Multi-Phase Transport (AMPT) model [24], which again has no initialstate glasma correlations but has both initial state nonflow (e.g. dijets) and final-state parton and hadron scattering. In the process of completing this manuscript, a complementary study using the PYTHIA8 and HIJING [25] models has been submitted [26].

II. METHODOLOGY

There are different methods for constructing the ρ correlator, in part in an effort to reduce non-flow contributions. We follow the three-subevent method [6] using three separate η regions labeled $a, b, \text{ and } c: -2.5 < \eta_a < -0.75, |\eta_b| < 0.5, \text{ and } 0.75 < \eta_c < 2.5$. Charged particles in subevents a and c are used to calculate v_n^2 to suppress the non-flow contribution, and the $[p_T]$ is obtained with charged particles from subevent b. The $\rho(v_n^2, [p_T])$ is calculated using particles in $0.3 < p_T < 2.0$ GeV, and particles in $|\eta| < 2.5$ and $0.5 < p_T < 5.0$ GeV are used to calculate the event multiplicity $N_{\rm ch}$.

The $\operatorname{cov}(v_n^2, [p_T])$ term in the ρ correlator is defined as

$$\operatorname{cov}(v_n^2, [p_T]) = \operatorname{Re}\left(\left\langle \sum_{a,c} e^{in(\phi_a - \phi_c)} \left([p_T] - \langle [p_T] \rangle \right) \right\rangle \right),$$
(2)

where $\phi_{a(c)}$ is the azimuthal angle of particles in the region a(c), and $\langle [p_T] \rangle$ is the average $[p_T]$ in the entire events at a certain multiplicity range. The variance of v_n^2 is calculated with two-particle and four-particle correlations,

$$Var(v_n^2) = v_n \{2\}^4 - v_n \{4\}^4 = \langle corr_n \{4\} \rangle - \langle corr_n \{2\} \rangle^2,$$
(3)

where $v_n\{2\}$ and $v_n\{4\}$ are the flow coefficients obtained from two- and four-particle correlations, respectively. The corr_n{2} and corr_n{4} are the two-particle and fourparticle correlations with the subevent method [27] with particles in the region *a* and *c*. Events required to have at least two charged particles in each region (*a* and *c*) for the four-particle correlation. The variance of $[p_T]$ is estimated by the dynamical p_T fluctuation magnitude [28] c_k defined as

$$c_{k} = \left\langle \frac{1}{N_{\text{pair}}} \sum_{b} \sum_{b' \neq b} (p_{T,b} - \langle [p_{T}] \rangle) (p_{T,b'} - \langle [p_{T}] \rangle) \right\rangle,$$
(4)

and particles in region b are used. The $\rho(v_n^2, [p_T])$ is calculated with $\operatorname{cov}(v_n^2, [p_T])$, $\operatorname{Var}(v_n^2)$, and c_k , and the $\operatorname{Var}(v_n^2)$ should be positive for valid $\rho(v_n^2, [p_T])$ value.

III. PYTHIA8 RESULTS

We have run millions of events for various collision systems within the PYTHIA8 and PYTHIA-ANGANTYR frameworks. The output particle truth list is then processed through the full three-subevent calculation detailed above. Here we utilize the ATLAS define regions

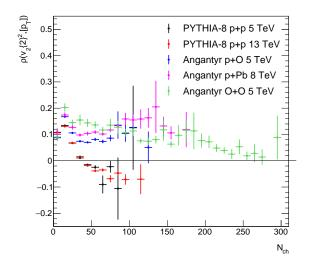


FIG. 1. Results shown from the PYTHIA8 model for p+p at 5 and 13 TeV and the PYTHIA-ANGANTYR model for p+O, O+O at 5 TeV, p+Pb at 8 TeV. In all cases the event categories on the x-axis are defined by $N_{\rm ch}$ for charged hadrons with $|\eta| < 2.5$ and $0.5 < p_T < 5.0$ GeV. The particles entering the ρ correlations are from $0.3 < p_T < 2.0$ GeV and are utilized using the three-subevent method.

of $-2.5 < \eta_a < -0.75$, $|\eta_b| < 0.5$, and $0.75 < \eta_c < 2.5$ and consider charged hadrons with $0.3 < p_T < 2.0$ GeV. For the event category, the $N_{\rm ch}$ is determined within the range $-2.5 < \eta < 2.5$ and for charged hadrons with $0.5 < p_T < 5.0$ GeV. Figure 1 shows the resulting ρ correlator from PYTHIA8 for p+p at 5 TeV and 13 TeV and from PYTHIA-ANGANTYR for p+O at 5 TeV, p+Pbat 8 TeV, and O+O at 5 TeV. Note that future running of p+O and O+O at the LHC may end up being run at a different collision energy. The full eight-panel set of calculated ingredients that go into the ρ correlator are shown in the Appendix VIII in Figure 11.

The correlations in p+O, p+Pb, and O+O collisions are positive for all $N_{\rm ch}$ and are around 10%. In contrast, the results in p+p at 5 and 13 TeV (consistent with each other) are positive for $N_{\rm ch} < 30$ and then change sign to negative for $N_{\rm ch} > 30$. These non-zero correlations cannot be from spatial geometry coupled to final-state interactions or flow, since PYTHIA-ANGANTYR has neither. Instead they result from non-trivial correlations due to jets, correlation between jets and underlying event, and multiplicity category correlations.

Figure 2 shows a comparison in p+Pb and O+O between the PYTHIA-ANGANTYR results and glasma initialstate calculations [2]. In this case, the glasma correlator is a proxy determined in momentum space from the correlations encoded in the $T_{\mu\nu}$ prior to any hydrodynamic calculation in their hybrid framework. What is striking is that both calculations are positive and of a similar order of magnitude. It decidedly means that a full accounting of non-flow effects, as coded into PYTHIA8 and PYTHIA-ANGANTYR, are needed to make any statement

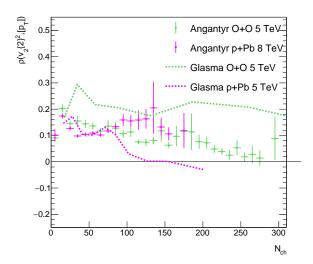


FIG. 2. Results shown from the PYTHIA-ANGANTYR model for p+Pb at 8 TeV and O+O at 5 TeV. In all cases the event categories on the x-axis are defined by $N_{\rm ch}$ for charged hadrons with $|\eta| < 2.5$ and $0.5 < p_T < 5.0$ GeV. The particles entering the ρ correlations are from $0.3 < p_T < 2.0$ GeV and are utilized using the three-subevent method. In comparison are results from initial-state glasma correlations [2].

about more exotic glasma correlations.

It should be be pointed out that such contributions as seen in the ρ correlation may be additive to leading order if the sources of flow and non-flow particles are independent, as is often assumed in non-flow subtraction techniques. However, in low multiplicity events this independence must be violated due to momentum conservation, overall color neutrality, as well as the possible direct scattering of particles from each source. Thus, one can postulate additive contributions [26], though at the lowest multiplicities it is unknown the level of violation.

IV. AMPT RESULTS

We now compare with calculations from the AMPT model (version v1.26t9b-v2.26t9b), which is publicly available code [24]. The AMPT model has been run it the default mode, with a parton screening mass of 3.22 fm⁻¹ (or equivalently a parton-parton cross section of 3 mb) and with Lund symmetric splitting function parameters (a = 0.4 and b = 0.8), set to optimize matching with particle multiplicities and $\langle p_T \rangle$ at the LHC [29]. AMPT has been successful at describing a number of global and flow features of heavy ion data, including in small collision systems – see Refs. [29–32] for examples.

Again, millions of AMPT events have been run for p+p at 5 and 13 TeV, p+O and O+O at 5 TeV, p+Pb at 5 and 8 TeV, and Xe+Xe and Pb+Pb at 5 TeV. The results for large A+A systems are shown in Figure 3 and compared with ATLAS results in Pb+Pb collisions [6]. The AMPT results are calculated with the three-subevent method in

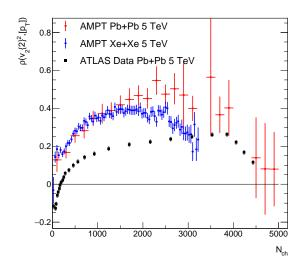


FIG. 3. Results shown from the AMPT model for Pb+Pb and Xe+Xe at 5 TeV compared with published ATLAS results for Pb+Pb collisions at the same energy. In all cases the event categories on the x-axis are defined by $N_{\rm ch}$ for charged hadrons with $|\eta| < 2.5$ and $0.5 < p_T < 5.0$ GeV. The particles entering the ρ correlations are from $0.5 < p_T < 2.0$ GeV and are utilized using the three-subevent method.

 $-2.5 < \eta_a < -0.75$, $|\eta_b| < 0.5$, and $0.75 < \eta_c < 2.5$ and consider charged hadrons with $0.5 < p_T < 2.0$ GeV, matching the higher low- p_T selection used by ATLAS in Ref. [6]. The ATLAS data *x*-axis $N_{\rm ch}$ values are re-scaled since ATLAS does not correction for reconstruction efficiency in the published results.

The AMPT Pb+Pb results show a qualitatively similar trend to the ATLAS data, but are approximately a factor of two higher. It is also notable that neither the AMPT Pb+Pb nor Xe+Xe go negative for the lowest $N_{\rm ch}$ as seen in the data. ATLAS has shown a modest dependence in Pb+Pb collisions of ρ on the p_T selection of the charged hadrons used in their analysis [6]. They observe a modest 15% increase in ρ when switching to charged hadrons with $0.5 < p_T < 5.0$ GeV, while in AMPT the has a roughly 15% decrease in ρ with the same momentum selection change.

The full eight panel comparison of ingredients for Pb+Pb that go into the ρ calculation are shown in Appendix VIII in Figure 13. Again one observes qualitatively similar trends between AMPT and data, but significant quantitative differences. One other striking observation from AMPT is that the average p_T as a function of $N_{\rm ch}$ actually decreases with increasing $N_{\rm ch}$ over a significant range of $N_{\rm ch}$ - see Figure 13 in Appendix VIII. This is contrary to results in experimental data [33] where average transverse momentum always increases with increasing $N_{\rm ch}$ in p+p, p+Pb and Pb+Pb collisions. One key question regarding finite parton-parton scattering pictures is how they build up radial flow and thus increase the $\langle p_T \rangle$. This AMPT result indicates that this effect is not modeled fully in AMPT, even for large colli-

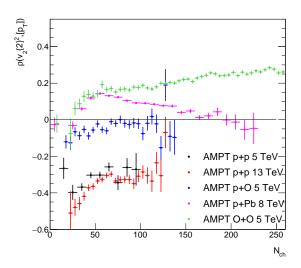


FIG. 4. Results shown from the AMPT model for p+p, p+O, O+O at 5 TeV, p+Pb at 8 TeV, and p+p at 13 TeV. In all cases the event categories on the x-axis are defined by $N_{\rm ch}$ for charged hadrons with $|\eta| < 2.5$ and $0.5 < p_T < 5.0$ GeV. The particles entering the ρ correlations are from $0.3 < p_T < 2.0$ GeV and are utilized using the three-subevent method.

sion systems.

AMPT predictions for small collision systems, p+p at 5 and 13 TeV, p+O and O+O at 5 TeV, and p+Pb at 8 TeV are shown in Figure 4. In this case the results vary from a large negative ρ correlation in p+p collisions to positive correlations in p+Pb and O+O. It is striking that the positive correlations in p+Pb and O+O are quite comparable to those from PYTHIA-ANGANTYR in Figure 1, even though AMPT has both flow and non-flow contributions.

ATLAS has measured the correlator ρ in p+Pb collisions, but from earlier data taken at 5 TeV. AMPT calculations are compared with ATLAS data for p+Pb collisions at 5 TeV for the selection $0.5 < p_T < 2.0$ in Figure 9. The AMPT result is positive, though decreasing with $N_{\rm ch}$, and is opposite to the consistently negative ρ result in data. The full eight panel comparison of ingredients for p+Pb that go into the ρ calculation are shown in Appendix VIII in Figure 14.

Since there may be O+O data taking at RHIC by the STAR experiment and/or the sPHENIX experiment at 200 GeV, as well as at the LHC in Run-3, we present predictions for the ρ correlator from those systems in Figure 6. We highlight that for the results at 200 GeV, we have modeled the acceptance selections for a detector with $|\eta| < 1.0$ and as such have regions $-1.0 < \eta_a < -0.35$, $|\eta_b| < 0.3$, and $0.35 < \eta_c < 1.0$ and consider charged hadrons with $0.2 < p_T < 2.0$ GeV. Also, the *x*-axis values of $N_{\rm ch}$ are defined by $|\eta| < 0.5$ and $0.2 < p_T < 2.0$ GeV. The results indicate a positive ρ correlator with a very similar shape and magnitude at the two energies if one considers a rescaling of the *x*-axis between collision energies.

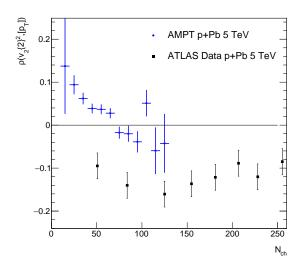


FIG. 5. Results shown from the AMPT model for p+Pb at 5 TeV compared with published ATLAS results for the same system and energy. In all cases the event categories on the x-axis are defined by $N_{\rm ch}$ for charged hadrons with $|\eta| < 2.5$ and $0.5 < p_T < 5.0$ GeV. The particles entering the ρ correlations are from $0.5 < p_T < 2.0$ GeV and are utilized using the three-subevent method.

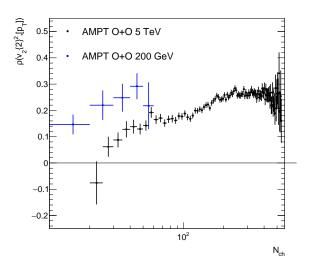


FIG. 6. Predictions for O+O at 200 GeV (RHIC) and 5 TeV (LHC) from the AMPT model. See text for details on the different charged hadron kinematic selections.

V. DISCUSSION

Within the AMPT model, one can examine the geometry as defined by the partons that are "string-melted" out of the color strings – as has been done previously [34, 35]. The partons after appearing have a formation time set in AMPT corresponding to the uncertainty principle before they can start scattering with other partons. It is their location after the formation time utilized here for calculating the eccentricity of the event ε_2 and the Figure 7 shows results from p+p at 5 and 13 TeV, p+Oand O+O at 5 TeV, p+Pb at 8 TeV, and Xe+Xe at 5 TeV. The panels from left to right show (i) the multiplicity distribution of events normalized to unity, (ii) the average eccentricity squared ε_2^2 as a function of $N_{\rm ch}$, (iii) the average overlap area S_T as a function of $N_{\rm ch}$, and the (iv) correlation between ε_2^2 and S_T normalized by their individual average values. Thus, the correlation is > 1 if there is a correlation between eccentricity and area and < 1 if there is an anti-correlation.

The correlation (or anti-correlation) in geometry is a good predictor for AMPT for whether the ρ correlation will be positive or negative. The positive correlation of eccentricity and area in p+p collisions at 5 and 13 TeV is mirrored in the negative ρ correlation shown in Figure 4, though not at larger $N_{\rm ch}$. The negative geometry correlation for p+A and O+O is mirrored in the positive ρ correlation again shown in Figure 4.

For comparison, we calculate the geometry correlation for Monte Carlo Glauber type models [37]. The Glauber calculation is carried out with standard nuclear geometry parameters and including three constituents per nucleon. The results for the (i) multiplicity, (ii) eccentricity squared, (iii) the overlap area, and (iv) the correlation of eccentricity and area are shown in Figure 8 in the panels from left to right.

In this zoomed in view for $N_{\rm ch} < 300$, the geometry correlations are often opposite between AMPT and Monte Carlo Glauber with three constituents. We know that in the case of p+p collisions, the AMPT geometry is almost exclusively two strings and thus the partons have a geometry that appears as two radial distributions of partons around each string with the distance in the transverse plane based on the formation time – see Ref. [34] for details. In this case, two strings that are farther apart will lead to a much more elliptical geometry and a larger area; hence the positive correlation seen in the AMPT results in Figure 7. In contrast, in the Monte Carlo Glauber with three constituents, the larger area typically leads to a more circular geometry and thus a negative correlation. However, in AMPT as soon as one has a p+A collision, there are multiple strings and they have a geometry correlation that is negative and once again flipped from the Monte Carlo Glauber case. The disagreement of AMPT with experimental p+Pb data shown in Figure 5 may lead one to conclude that AMPT string geometry is not a good descriptor, or that a substantial over-prediction of nonflow in AMPT changes the sign. Additional comparisons with measurements in p+p data should prove useful.

One question is whether the formation time implemented in AMPT might be altering the initial geometry as it mimics free streaming. Thus, for p+Pb collisions, we have re-run AMPT with the formation time reduced by a factor of 10. Those results, labeled short τ_f , are also

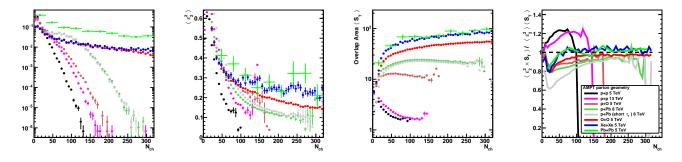


FIG. 7. AMPT results for multiple collision systems. The panels from left to right show (i) the multiplicity distribution of events normalized to unity, (ii) the average eccentricity squared ε_2^2 as a function of $N_{\rm ch}$, (iii) the average overlap area S_T as a function of $N_{\rm ch}$, and the correlation between ε_2^2 and S_T normalized by their individual average values. The $N_{\rm ch}$ axis is zoomed in to focus on the lower multiplicity range.

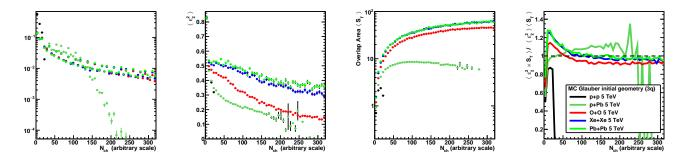


FIG. 8. Monte Carlo Glauber geometries including three constituents for each nucleon. Note that the x-axis is simply an arbitrary scaling times the number of constituent quark-quark collisions. For p+p collisions in particular this does not model the multiplicity distribution properly and additional fluctuations are necessary to describe data.

shown in Figure 7 and show a modestly smaller overlap area and a modestly larger eccentricity. These effects do impact the ρ correlator as shown in Figure 9. These changes do modify the ρ value by almost a factor of two, though do not change the sign.

Finally, for the Pb+Pb case, the geometry correlation is opposite in the very low $N_{\rm ch}$ region between AMPT and Monte Carlo Glauber, where again AMPT may have the wrong geometry as indicated by the lack of sign change that is seen in data – see Figure 3. However, for larger $N_{\rm ch}$ as shown in Figure 10, the correlation in both AMPT and Monte Carlo Glauber is negative and thus would predict a positive ρ correlator – exactly as seen in Figure 3 at $N_{\rm ch} > 250$. It is notable that the correlation is weaker, i.e. closer to one, in AMPT, though it over-predicts ρ by almost a factor of two.

VI. SUMMARY

In summary, we have carried out a study of elliptic flow – transverse momentum correlations within the context of pure non-flow PYTHIA8 and PYTHIA-ANGANTYR models and the combination of flow and non-flow AMPT model. The results indicate that even with the three-

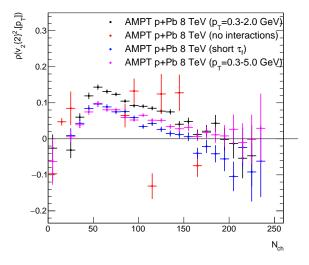


FIG. 9. Results shown from the AMPT model for p+Pb at 8 TeV in different running modes. In all cases the event categories on the x-axis are defined by $N_{\rm ch}$ for charged hadrons with $|\eta| < 2.5$ and $0.3 < p_T < 5.0$ GeV, except in the comparison case with $0.3 < p_T < 5.0$ GeV. Also shown are results with a shorter formation time in AMPT. Lastly, results with no interactions for AMPT are shown, though they have low statistical significance due to the very small v_2^2 values overall.

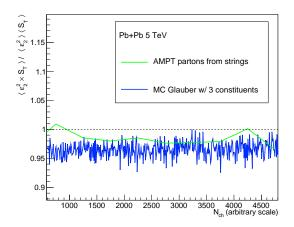


FIG. 10. Comparison of the correlation between overlap area and eccentricity in Pb+Pb collisions at 5 TeV from AMPT and Monte Carlo Glauber. The x-axis highlights the larger $N_{\rm ch}$ range.

subevent method to reduce non-flow, substantial nonzero ρ correlations persist for small collision systems and peripheral event classes in large collision systems. The PYTHIA8 and PYTHIA-ANGANTYR correlations are comparable in size to predicted glasma correlations. It is striking that AMPT calculations have the opposite sign to measured ATLAS data in p+Pb and peripheral Pb+Pb collisions, which may indicate that the string geometry, combined with string melting, has an incorrect modeling of the initial geometry. Finally, the pure glasma results for the ρ correlator are interesting, and the simple color domain explanation appears incorrect, and thus more study is warranted as explanations can be as important as the result itself.

VII. ACKNOWLEDGEMENTS

We gratefully acknowledge useful discussions with Giuliano Giacalone, Jiangyong Jia, Blair Seidlitz, Bjoern Schenke, Christian Bierlich, and Ross Snyder. We also want to remember Jack Sandweiss, who was an inspiration to so many of us and would want us to continue to "take nature to the mat" and uncover it's secrets. JLN acknowledges support from the U.S. Department of Energy, Office of Science, Office of Nuclear Physics under Contract No. DE-FG02-00ER41152. SHL acknowledges support from the National Research Foundation of Korea (NRF) grant funded by the Korea government (MSIT) under Contract No. 2020R1C1C1004985.

For completeness we include the full set of calculated quantities in the model calculations. Shown in Figure 11 are the PYTHIA8 and PYTHIA-ANGANTYR results from upper left to upper right and then lower left to lower right: (i) the minimum bias $N_{\rm ch}$ distribution with the integral normalize to one, (ii) the event $\langle p_T \rangle$ as a function of $N_{\rm ch}$, (iii) the coefficient c_k , (iv) the variance of v_2^2 , (v) the average two-particle cumulant, (vi) the average four-particle cumulant, (vii) the covariance, and finally (viii) the ρ correlation all as a function of $N_{\rm ch}$. We highlight that the range of $N_{\rm ch}$ shown here is meant to highlight small systems, and thus the O+O distribution extends beyond the range of the figure. Also, at some large $N_{\rm ch}$ at the very tail of the distribution for each collision systems, the statistical uncertainties get large. In the ρ distributions, we have eliminated points with uncertainties larger than a set value for clarity of comparison between systems. Note that results from PYTHIA8 and PYTHIA-ANGANTYR for p+p at 13 TeV are compared, and no significant difference is observed.

Shown in Figure 12 are the same quantities for small systems from AMPT. Lastly, in Figures 13 and 14 are the eight panels for Pb+Pb and p+Pb at 5 TeV compared with ATLAS results [6].

Figure 15 shows results of the coefficient c_k , the variance of v_2^2 , the covariance $\operatorname{cov}(v_2^2, [p_T])$, and the ρ correlation for two p_T ranges in p+p at 13 TeV and p+Pb at 8 TeV. The ρ values in $0.5 < p_T < 2.0$ GeV are lower than those in $0.3 < p_T < 2.0$ GeV where the non-flow contribution is expected to be smaller. The ρ correlations at low multiplicity are positive in both p_T ranges and collision systems, but the sign change has been reported in p+Pb from HIJING [26].

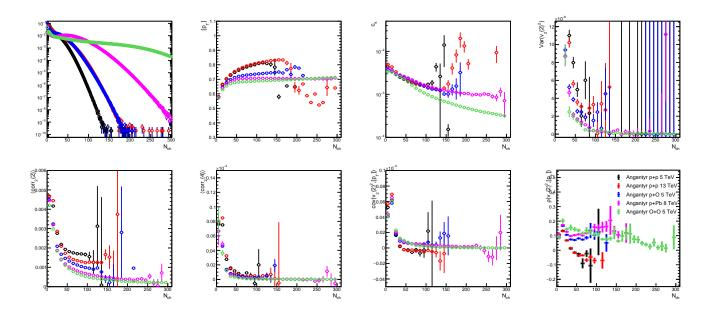


FIG. 11. Results from the PYTHIA8 model for p+p at 5 and 13 TeV, and the PYTHIA-ANGANTYR model for p+O and O+O at 5 TeV and p+Pb at 8 TeV are shown. The quantities in the subpanels are defined in the text.

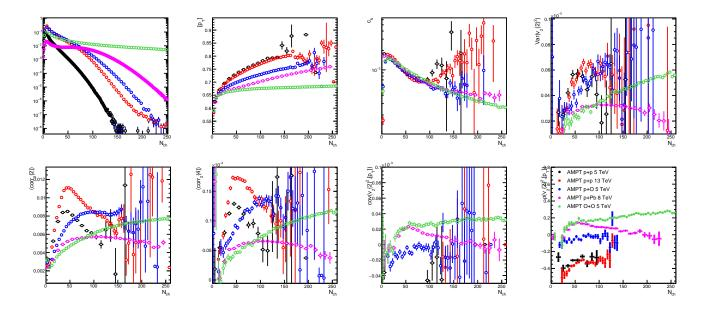


FIG. 12. Results from the AMPT model for p+p at 5 and 13 TeV, p+O and O+O at 5 TeV, and p+Pb at 8 TeV are shown. The quantities in the subpanels are defined in the text.

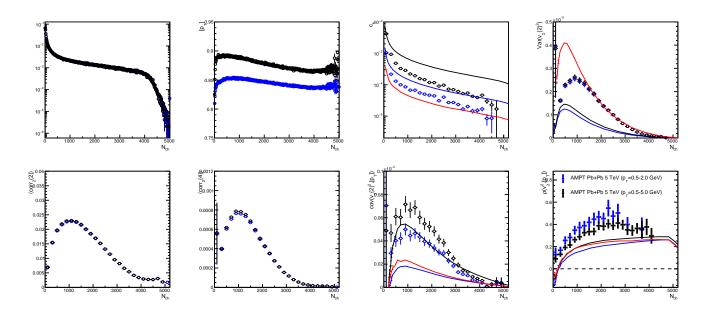


FIG. 13. Results from the AMPT model for Pb+Pb at 5 TeV are shown as circular markers. The quantities in the subpanels are defined in the text. Also shown are the ATLAS results for the quantities in the four right subpanels plotted as lines. The colored lines are for different p_T selections – 0.5 < p_T < 2.0 (blue), 0.5 < p_T < 5.0 GeV (black), and 1.0 < p_T < 2.0 GeV (red).

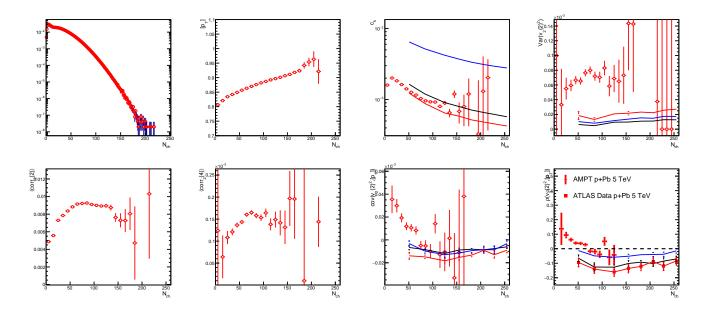


FIG. 14. Results from the AMPT model for p+Pb at 5 TeV are shown as circular markers. The quantities in the subpanels are defined in the text. Also shown are the ATLAS results for the quantities in the four right subpanels plotted as lines. The colored lines are for different p_T selections – 0.3 < p_T < 5.0 (blue), 0.3 < p_T < 2.0 GeV (black), and 0.5 < p_T < 2.0 GeV (red).

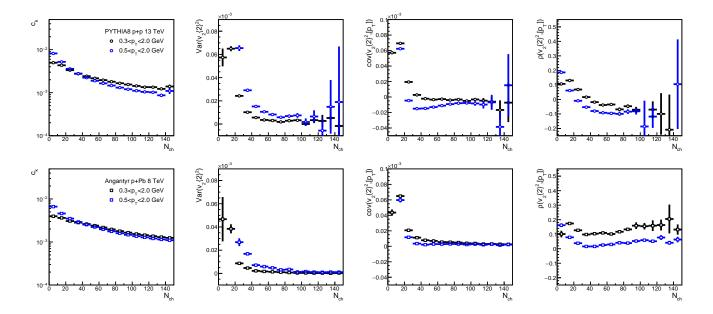


FIG. 15. Results from the PYTHIA8 model for p+p at 13 TeV and the PYTHIA-ANGANTYR model for p+Pb at 8 TeV are shown. The quantities in the subpanels are defined in the text. Results for two p_T selections, $0.3 < p_T < 2.0$ GeV and $0.5 < p_T < 2.0$ GeV, are presented.

IX. APPENDIX B

Here we briefly explore the relationship between area. eccentricity, and saturation scale within the IP-JAZMA framework [16]. The IP-JAZMA calculation includes the IP-Sat features of treating each nucleon, or in this case each constituent quark, as a two-dimensional Gaussian distribution for the saturation scale Q_s^2 . The saturation scale is allowed to fluctuate via a Gaussian parameter $\sigma =$ 0.5 on a log-normal distribution – thus the fluctuations are quite large and have a high-side tail. These features mimic the IP-GLASMA calculations and then the energy deposit is calculated on a grid in each cell as the product of the summed $Q_s^2(x, y)$ in the projectile and the summed $Q_s^2(x,y)$ in the target. This calculation mimics the densedense limit of saturation calculations and reproduces the IP-GLASMA geometry with good accuracy [38]. We can also use IP-JAZMA to mimic the dilute-dense limit where the target contribution is treated logarithmically - see Ref. [16] for details.

We simulate p+Pb collisions at 5 TeV and categorize each event via the overlap area, the eccentricity, and the saturation scale of the projectile over the overlap region. For the overlap region, to avoid over-counting the area in cases where there may be so-called "islands" of energy deposit (i.e. where different regions are disconnected) we simply count cells above a minimum energy rather than use the pocket equation $S_T = \pi \sqrt{\sigma_x^2 \sigma_y^2 - \sigma_{xy}^2}$. Similarly for the saturation scale of the projectile, we simply average the Q_s^2 value over the cells included in the area calculation. The absolute values will thus have a sensitivity to this minimum energy, but for the correlations the relative values should be mostly insensitive.

Figure 16 shows the dilute-dense case for p+Pb collisions. The upper left panel shows the energy deposit distribution normalized to the mean for minimum bias collisions. The lower panels from left to right show the overlap area in the transverse plane, the average projectile, and separately target, Q_s^2 over the overlap area, and the eccentricity as a function of the energy deposit normalized to the mean. The points are the mean values while the vertical lines represent the rms of the distribution about the mean. We then select a fixed energy deposit bin, as shown by the vertical dashed lines. The upper middle panel shows the variation in Q_s^2 and ε_2 with transverse area for this fixed energy selection. Lastly, in the upper right, again in this fixed energy bin, the correlation of the projectile Q_s^2 and ε_2 is shown. The same results but in the dense-dense case are shown in Figure 17.

One simple remark is that the projectile saturation scale does not increase with decreasing area as conjectured in Ref. [18], and rather has a more complicated dependence. The very large fluctuations in Q_s^2 added by hand for each constituent quark play a key role here. At fixed energy deposit, to have a small area, it is most likely that one quark has fluctuated to a very large Q_s^2 , which would then explain the anti-correlation of Q_s^2 projectile and area, for cases where the area is less than 0.4 fm². It also then explains the very large drop off in eccentricity, since the single quark distribution is circularly symmetric. The behaviour for area greater than 0.4 fm² has an increasing Q_s^2 projectile, and since it is at fixed energy deposit, can only be explained by having a decrease in the Q_s^2 target in the region of overlap – also shown in the upper middle panel of Figure 16. It may seem surprising that the Q_s^2 in the proton projectile and Pb target are so similar, but this is a consequence of higher multiplicity events arising from large Q_s^2 fluctuations in the projectile – see Ref. [16] for example. Arguments about the expectations ignoring the very large spatial and Q_s^2 fluctuations in the target need to be revisited.

In both the dilute-dense and dense-dense cases, the relationship between Q_s^2 projectile and eccentricity is a modest anti-correlation, almost uncorrelated in the dense-dense case. Thus, from this simple viewpoint, one might expect a negative ρ correlator. In contrast, the IP-GLASMA yields a positive ρ [2]. Thus, further work is warranted to understand the source of this positive correlation.

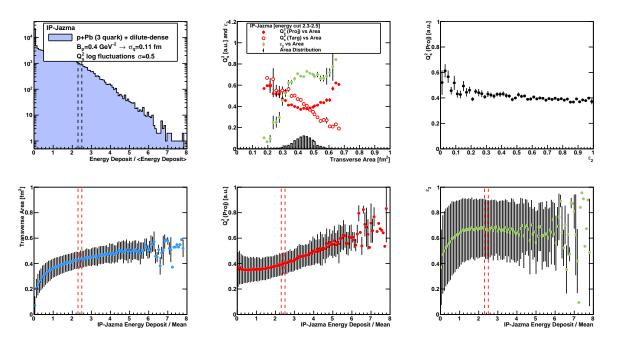


FIG. 16. Results from the IP-JAZMA model for p+Pb collision geometry in the dilute-dense case. Details on the various panels is given in the main text.

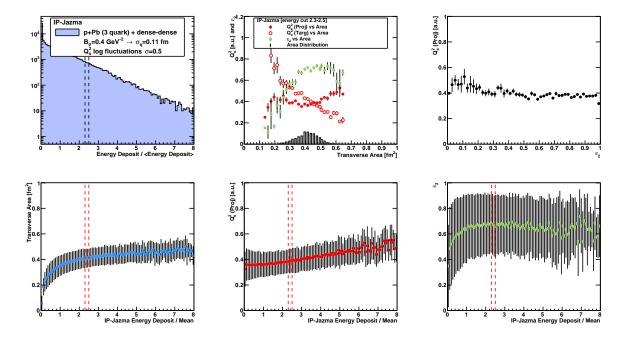


FIG. 17. Results from the IP-JAZMA model for p+Pb collision geometry in the dense-dense case. Details on the various panels is given in the main text.

- Piotr Bożek, "Transverse-momentum-flow correlations in relativistic heavy-ion collisions," Phys. Rev. C 93, 044908 (2016).
- [2] Giuliano Giacalone, Björn Schenke, and Chun Shen, "Observable signatures of initial state momentum anisotropies in nuclear collisions," Phys. Rev. Lett. 125, 192301 (2020), arXiv:2006.15721 [nucl-th].
- [3] Wit Busza, Krishna Rajagopal, and Wilke van der Schee, "Heavy Ion Collisions: The Big Picture, and the Big Questions," Ann. Rev. Nucl. Part. Sci. 68, 339–376 (2018), arXiv:1802.04801 [hep-ph].
- [4] Paul Romatschke and Ulrike Romatschke, *Relativistic Fluid Dynamics In and Out of Equilibrium*, Cambridge Monographs on Mathematical Physics (Cambridge University Press, 2019) arXiv:1712.05815 [nucl-th].
- [5] Ulrich Heinz and Raimond Snellings, "Collective flow and viscosity in relativistic heavy-ion collisions," Ann. Rev. Nucl. Part. Sci. 63, 123–151 (2013), arXiv:1301.2826 [nucl-th].
- [6] Georges Aad *et al.* (ATLAS), "Measurement of flow harmonics correlations with mean transverse momentum in lead-lead and proton-lead collisions at $\sqrt{s_{NN}} = 5.02$ TeV with the ATLAS detector," Eur. Phys. J. C **79**, 985 (2019), arXiv:1907.05176 [nucl-ex].
- [7] Piotr Bozek, "Transverse-momentum-flow correlations in relativistic heavy-ion collisions," Phys. Rev. C 93, 044908 (2016), arXiv:1601.04513 [nucl-th].
- [8] Giuliano Giacalone, Fernando G. Gardim, Jacquelyn Noronha-Hostler, and Jean-Yves Ollitrault, "Correlation between mean transverse momentum and anisotropic flow in heavy-ion collisions," (2020), arXiv:2004.01765 [nucl-th].
- [9] Björn Schenke, Chun Shen, and Derek Teaney, "Transverse momentum fluctuations and their correlation with elliptic flow in nuclear collision," Phys. Rev. C 102, 034905 (2020), arXiv:2004.00690 [nucl-th].
- [10] Piotr Bozek and Hadi Mehrabpour, "Correlation coefficient between harmonic flow and transverse momentum in heavy-ion collisions," Phys. Rev. C 101, 064902 (2020), arXiv:2002.08832 [nucl-th].
- [11] James L. Nagle and William A. Zajc, "Small System Collectivity in Relativistic Hadronic and Nuclear Collisions," Ann. Rev. Nucl. Part. Sci. 68, 211–235 (2018), arXiv:1801.03477 [nucl-ex].
- [12] Kevin Dusling, Wei Li, and Björn Schenke, "Novel collective phenomena in high-energy proton-proton and proton-nucleus collisions," Int. J. Mod. Phys. E 25, 1630002 (2016), arXiv:1509.07939 [nucl-ex].
- [13] C. Aidala *et al.* (PHENIX), "Creation of quark—gluon plasma droplets with three distinct geometries," Nature Phys. **15**, 214–220 (2019), arXiv:1805.02973 [nucl-ex].
- [14] Mark Mace, Vladimir V. Skokov, Prithwish Tribedy, and Raju Venugopalan, "Hierarchy of Azimuthal Anisotropy Harmonics in Collisions of Small Systems from the Color Glass Condensate," Phys. Rev. Lett. **121**, 052301 (2018), [Erratum: Phys.Rev.Lett. **123**, 039901 (2019)], arXiv:1805.09342 [hep-ph].
- [15] Mark Mace, Vladimir V. Skokov, Prithwish Tribedy, and Raju Venugopalan, "Systematics of azimuthal anisotropy harmonics in proton–nucleus collisions at the LHC from the Color Glass Condensate," Phys. Lett. B 788, 161–

165 (2019), [Erratum: Phys.Lett.B 799, 135006 (2019)], arXiv:1807.00825 [hep-ph].

- [16] J.L. Nagle and W.A. Zajc, "Assessing saturation physics explanations of collectivity in small collision systems with the IP-Jazma model," Phys. Rev. C 99, 054908 (2019), arXiv:1808.01276 [nucl-th].
- [17] Björn Schenke, Chun Shen, and Prithwish Tribedy, "Hybrid Color Glass Condensate and hydrodynamic description of the Relativistic Heavy Ion Collider small system scan," (2019), arXiv:1908.06212 [nucl-th].
- [18] Björn Schenke, "The smallest fluid on earth," (2021), arXiv:2102.11189 [nucl-th].
- [19] T. Lappi, B. Schenke, S. Schlichting, and R. Venugopalan, "Tracing the origin of azimuthal gluon correlations in the color glass condensate," Journal of High Energy Physics **2016** (2016), 10.1007/jhep01(2016)061.
- [20] Torbjorn Sjostrand, Stephen Mrenna, and Peter Z. Skands, "A Brief Introduction to PYTHIA 8.1," Comput. Phys. Commun. 178, 852–867 (2008), arXiv:0710.3820 [hep-ph].
- [21] Christian Bierlich, Gösta Gustafson, Leif Lönnblad, and Harsh Shah, "The angantyr model for heavy-ion collisions in pythia8," Journal of High Energy Physics 2018 (2018), 10.1007/jhep10(2018)134.
- [22] Hervarar saga og Heioreks, Hervarar Saga Pa Gammal Gotska Med Olai Vereli Vttolkning Och Notis (1618-1682).
- [23] Christian Bierlich, Gösta Gustafson, and Leif Lönnblad, "A shoving model for collectivity in hadronic collisions," (2016), arXiv:1612.05132 [hep-ph].
- [24] Zi-Wei Lin, Che Ming Ko, Bao-An Li, Bin Zhang, and Subrata Pal, "Multiphase transport model for relativistic heavy ion collisions," Physical Review C 72 (2005), 10.1103/physrevc.72.064901.
- [25] Miklos Gyulassy and Xin-Nian Wang, "Hijing 1.0: A monte carlo program for parton and particle production in high energy hadronic and nuclear collisions," Computer Physics Communications 83, 307–331 (1994).
- [26] Chunjian Zhang, Arabinda Behera, Somadutta Bhatta, and Jiangyong Jia, "Non-flow effects in correlation between harmonic flow and transverse momentum in nuclear collisions," (2021), arXiv:2102.05200 [nucl-th].
- [27] Jiangyong Jia, Mingliang Zhou, and Adam Trzupek, "Revealing long-range multiparticle collectivity in small collision systems via subevent cumulants," Phys. Rev. C 96, 034906 (2017), arXiv:1701.03830 [nucl-th].
- [28] Betty Bezverkhny Abelev *et al.* (ALICE), "Event-byevent mean $p_{\rm T}$ fluctuations in pp and Pb-Pb collisions at the LHC," Eur. Phys. J. C **74**, 3077 (2014), arXiv:1407.5530 [nucl-ex].
- [29] Chao Zhang, Liang Zheng, Feng Liu, Shusu Shi, and Zi-Wei Lin, "Update of a multiphase transport model with modern parton distribution functions and nuclear shadowing," Phys. Rev. C 99, 064906 (2019), arXiv:1903.03292 [nucl-th].
- [30] Liang He, Terrence Edmonds, Zi-Wei Lin, Feng Liu, Denes Molnar, and Fuqiang Wang, "Anisotropic parton escape is the dominant source of azimuthal anisotropy in transport models," Physics Letters B **753**, 506–510 (2016).
- [31] J. D. Orjuela Koop, A. Adare, D. McGlinchey, and

J. L. Nagle, "Azimuthal anisotropy relative to the participant plane from a multiphase transport model in central p+Au, d+Au, and ³He+Au collisions at $\sqrt{s_{NN}} = 200$ GeV," Phys. Rev. **C92**, 054903 (2015), arXiv:1501.06880 [nucl-ex].

- [32] Adam Bzdak and Guo-Liang Ma, "Elliptic and triangular flow inp-pb and peripheral pb-pb collisions from parton scatterings," Physical Review Letters **113** (2014), 10.1103/physrevlett.113.252301.
- [33] Betty Bezverkhny Abelev et al. (ALICE), "Multiplicity dependence of the average transverse momentum in pp, p-Pb, and Pb-Pb collisions at the LHC," Phys. Lett. B 727, 371–380 (2013), arXiv:1307.1094 [nucl-ex].
- [34] J. L. Nagle, Ron Belmont, Kurt Hill, Javier Orjuela Koop, Dennis V. Perepelitsa, Pengqi Yin, Zi-Wei Lin, and Darren McGlinchey, "Minimal conditions for

collectivity in e^+e^- and p + p collisions," Phys. Rev. C **97**, 024909 (2018), arXiv:1707.02307 [nucl-th].

- [35] J. D. Orjuela Koop, R. Belmont, P. Yin, and J. L. Nagle, "Exploring the Beam Energy Dependence of Flow-Like Signatures in Small System d+Au Collisions," Phys. Rev. C93, 044910 (2016), arXiv:1512.06949 [nucl-th].
- [36] B. Alver et al. (PHOBOS), "Importance of correlations and fluctuations on the initial source eccentricity in high-energy nucleus-nucleus collisions," Phys. Rev. C 77, 014906 (2008), arXiv:0711.3724 [nucl-ex].
- [37] Constantin Loizides, "Glauber modeling of high-energy nuclear collisions at the subnucleon level," Phys. Rev. C 94, 024914 (2016), arXiv:1603.07375 [nucl-ex].
- [38] R. Snyder, M. Byres, S. H. Lim, and J. L. Nagle, "Gluonic Hot Spot Initial Conditions in Heavy-Ion Collisions," Phys. Rev. C 103, 024906 (2021), arXiv:2008.08729 [nucl-th].