The evolution of compressible solar wind turbulence in the inner heliosphere: PSP, THEMIS and MAVEN observations

N. ANDRÉS (D,^{1,2} F. SAHRAOUI,³ L. Z. HADID (D,³ S.Y. HUANG,⁴ N. ROMANELLI (D,^{5,6} S. GALTIER (D,^{7,8} G. DIBRACCIO (D,⁵ and J. HALEKAS (D)⁹

¹Instituto de Astronomía y Física del Espacio, CONICET-UBA, Ciudad Universitaria, 1428, Buenos Aires, Argentina

²Departamento de Física, Facultad de Ciencias Exactas y Naturales, UBA, Ciudad Universitaria, 1428, Buenos Aires,

Argentina

³Laboratoire de Physique des Plasmas, École Polytechnique, CNRS, Sorbonne University, Observatoire de Paris, Univ. Paris-Sud, F-91128 Palaiseau Cedex, France

⁴School of Electronic and Information, Wuhan University, Wuhan, China

⁵Solar System Exploration Division, NASA Goddard Space Flight Center, Greenbelt, MD, USA

⁶CRESST II, University of Maryland, Baltimore County, Baltimore, MD, USA.

⁷Laboratoire de Physique des Plasmas, École Polytechnique, CNRS, Sorbonne University, Observatoire de Paris,

Univ. Paris-Saclay, F-91128 Palaiseau Cedex, France

⁸Institut universitaire de France, France

⁹Department of Physics and Astronomy, University of Iowa, Iowa City, IA, USA

Submitted to ApJ

ABSTRACT

The first computation of the compressible energy transfer rate from ~ 0.2 AU up to ~ 1.7 AU is obtained using PSP, THEMIS and MAVEN observations. The compressible energy cascade rate ε_C is computed for hundred of events at different heliocentric distances, for time intervals when the spacecraft were in the pristine solar wind. The observational results show moderate increases of ε_C with respect to the incompressible cascade rate ε_I . Depending on the level of compressibility in the plasma, which reach up to 25 % in the PSP perihelion, the different terms in the compressible exact relation are shown to have different impact in the total cascade rate ε_C . Finally, the observational results are connected with the local ion temperature and the solar wind heating problem.

1. INTRODUCTION

Turbulence is a unique nonlinear phenomenon in fluid and plasma flows that allows the transfer of the energy between different scales. Turbulence plays a major role in controlling the dynamical features of many astrophysical plasmas such as accretion disks, star formation, solar wind heating, or energy transport in planetary magnetospheres (e.g., Balbus & Hawley 1998; Schekochihin et al. 2009; Hennebelle & Falgarone 2012; Federrath & Klessen 2012; Tao et al. 2015; Kritsuk et al. 2017;

Huang et al. 2020a,b; Sorriso-Valvo et al. 1999). Thanks to the availability of in situ measurements from various orbiting spacecraft, the solar wind provides a unique opportunity to investigate plasma turbulence (Sahraoui et al. 2020; Chen et al. 2020; Huang et al. 2020a; Andrés et al. 2019; Huang & Sahraoui 2019: Hadid et al. 2018: Kivani et al. 2015: Alexandrova et al. 2013: Howes et al. 2012: Osman et al. 2011). A long-established challenge in the solar wind community is the so-called heating problem. It is manifested by the fact that the solar wind proton temperature decreases slowly as a function of the radial distance from the Sun, in comparison to the prediction of the adiabatic expansion model of the solar wind (Marsch et al. 1982; Vasquez et al. 2007; Pine et al. 2020). While several scenarios have been proposed to explain those observations (see, Matthaeus et al. 1999; Marsch 1991) the main candidate is certainly the local heating of the solar wind plasma via the turbulent cascade (Bruno & Carbone 2005; Matthaeus & Velli 2011). In this picture, the energy that is injected at the largest scales in the solar wind will cascade within the inertial range, until it reaches the dissipation scales, where it is eventually converted into the thermal heat of the plasma particles (see, Sahraoui et al. 2020; Kiyani et al. 2015). This framework has led to several investigations to estimate the energy cascade rate in the solar wind at different scales and different heliocentric distances using theoretical, numerical and observational strategies.

The first theoretical exact relation (or law) for incompressible hydrodynamics (HD) turbulence was derived from the von-Kármán-Howarth dynamical equation (von Kármán & Howarth 1938) and represents one of the very few exact results in turbulence theories (Frisch 1995). Under the assumption of homogeneity and full isotropy, the so-called 4/5 law (Kolmogorov 1941a,b) predicts a linear scaling for the longitudinal third-order structure function of the velocity field with the distance between points. This exact relation (valid only in the inertial range) gives an expression for the energy dissipation or cascade rate ε as a function of the structure functions of the turbulent fields (see, e.g. Monin & Yaglom 1975, and references therein). Galtier & Banerjee (2011) and Banerjee & Galtier (2014) generalized this exact result to compressible HD turbulence within the isothermal and polytropic approximations, respectively. The authors have found the presence of a new term that acts in the inertial range as a source (or a sink) for the mean energy cascade rate, in contrast with incompressible HD turbulence, where only flux terms act to transfer energy in the inertial range. Numerical results of supersonic isothermal HD turbulence have shown that these new source terms are smaller than the flux terms in the inertial range (Kritsuk et al. 2013).

The first generalization of these exact relations to a magnetized plasma was made by Politano & Pouquet (1998a,b) using the incompressible magnetohydrodynamics (MHD) model. The validity of this exact result has been subjected to several numerical tests using direct numerical simulations (DNSs) of MHD turbulence (see, e.g. Mininni & Pouquet 2009; Boldyrev et al. 2009; Wan et al. 2010). Moreover, the exact law has been used to estimate the energy cascade rate (Sorriso-Valvo et al. 2007; Sahraoui 2008; Coburn et al. 2015) and the magnetic and kinetic Reynolds numbers (Weygand et al. 2007) in solar wind turbulence, and in large scale modeling of the solar wind (Matthaeus et al. 1999; MacBride et al. 2008). Banerjee & Galtier (2013) derived an exact law for a two-point correlation functions of the fields for isothermal compressible MHD turbulence, and was expressed in terms of flux or source terms. Recently, Andrés & Sahraoui (2017) revisited that work and provided a new derivation using the classical plasma variables, i.e., the plasma density and velocity field and the compressible Alfvén speed. The new expression reported in Andrés & Sahraoui (2017) showed four types of terms that are involved in the nonlinear cascade: the hybrid and β -dependent terms, in

addition to well-known flux and source terms (see, Andrés & Banerjee 2019; Ferrand et al. 2020). It is this latter formulation that we shall use in the present study.

From the observational viewpoint, using a reduced form of the exact relation for compressible MHD turbulence and in situ measurements from the Time History of Events and Macroscale Interactions during Substorms (THEMIS) spacecraft (Auster et al. 2009), Banerjee et al. (2016) and Hadid et al. (2017) have studied the role of compressibility in the energy cascade of the solar wind turbulence. The authors found a more prominent role of density fluctuations in amplifying the energy cascade rate in the slow than in the fast solar wind. Another interesting feature that has been evidenced in the Earth's magnetosheath is that density fluctuations reinforce the anisotropy of the energy cascade rate with respect to the local magnetic field (Hadid et al. 2018) and increase the cascade rate as it enters into the sub-ion scales (Andrés et al. 2019). Recently, using Parker Solar Probe (PSP) observations during the first encounter, Bandyopadhyay et al. (2020) have computed the incompressible energy transfer rate between 55 and 35 solar radius. Their findings showed that the incompressible energy cascade rate obtained near the first perihelion is about 100 times higher than the average value at 1 AU (e.g., Sorriso-Valvo et al. 2007; Hadid et al. 2017). Moreover, Andrés et al. (2020) have computed the first estimation of the incompressible energy cascade rate at the MHD scales in the plasma upstream of the Martian bow shock (at $\sim 1.38 - 1.67$ AU). Using Mars Atmosphere and Volatile EvolutioN (MAVEN) observations, the authors found that the nonlinear cascade of energy at the MHD scales is slightly amplified when proton cyclotron waves are present in the plasma. However, in all those recent cases only the incompressible cascade rate was estimated.

The main goal of the present paper is to generalize and extend previous observational studies using a more complete theory of turbulence to investigate the compressible energy cascade rate $\varepsilon_{\rm C}$ at the MHD scales at different heliocentric distances. In particular, we use 3 data sets, the observations from PSP at ~ 0.2 - 0.4 AU, THEMIS around ~ 1 AU, and MAVEN at ~ 1.5 - 1.7 AU. The paper is organized as follows: in section 2 we describe the compressible MHD set of equations and recall briefly the main steps to derive the exact laws for fully developed compressible MHD turbulence (and its incompressible limit). In section 3, we present the three observations sets and the selection criteria used in the present work. Finally, in section 4 we discuss our main observational results and their physical implications on solar wind turbulence.

2. THEORETICAL MODEL

2.1. Compressible MHD equations

The three-dimensional (3D) compressible MHD equations are the continuity equation for the mass density ρ , the momentum equation for the velocity field **u**, in which the Lorentz force is included, the induction equation for the magnetic field **B**, and the differential Gauss' law. These equations can be written as (see, e.g., Marsch & Mangeney 1987; Andrés et al. 2017),

0

$$\frac{\partial e}{\partial t} = -\mathbf{u} \cdot \boldsymbol{\nabla} e - c_s^2 \boldsymbol{\nabla} \cdot \mathbf{u},\tag{1}$$

$$\frac{\partial \mathbf{u}}{\partial t} = -\mathbf{u} \cdot \nabla \mathbf{u} + \mathbf{u}_{\mathrm{A}} \cdot \nabla \mathbf{u}_{\mathrm{A}} - \frac{1}{\rho} \nabla (P + P_{M}) - \mathbf{u}_{\mathrm{A}} (\nabla \cdot \mathbf{u}_{\mathrm{A}}) + \mathbf{f}_{k} + \mathbf{d}_{k},$$
(2)

$$\frac{\partial \mathbf{u}_{\mathrm{A}}}{\partial t} = -\mathbf{u} \cdot \nabla \mathbf{u}_{\mathrm{A}} + \mathbf{u}_{\mathrm{A}} \cdot \nabla \mathbf{u} - \frac{\mathbf{u}_{\mathrm{A}}}{2} (\nabla \cdot \mathbf{u}) + \mathbf{f}_{m} + \mathbf{d}_{m}, \tag{3}$$

$$\mathbf{u}_{\mathrm{A}} \cdot \boldsymbol{\nabla} \rho + 2\rho(\boldsymbol{\nabla} \cdot \mathbf{u}_{\mathrm{A}}) = 0, \tag{4}$$

where we have defined the compressible Alfvén velocity $\mathbf{u}_{A} \equiv \mathbf{B}/\sqrt{4\pi\rho}$. In this manner, both field variables, \mathbf{u} and \mathbf{u}_{A} , are expressed in speed units. For the sake of simplicity we assume that the plasma follows an isothermal equation of state, i.e., $P = c_s^2 \rho$, where c_s is the sound speed (temperature dependent), which allows us to close the hierarchy of the fluid equations (no energy equation is further needed). Note that $P_M \equiv \rho u_A^2/2$ is the magnetic pressure and that the continuity equation (1) is written as a function of the internal compressible energy for an isothermal plasma, i.e., $e \equiv c_s^2 \ln(\rho/\rho_0)$, where ρ_0 is a constant (of reference) mass density. Finally, $\mathbf{f}_{k,m}$ are respectively a mechanical and the curl of the electromotive large-scale forcings, and $\mathbf{d}_{k,m}$ are respectively the small-scale kinetic and magnetic dissipation terms.

2.2. Exact relation in compressible MHD turbulence

Using Eq. (1)-(4) and following the usual assumptions for fully developed homogeneous turbulence (i.e., infinite kinetic and magnetic Reynolds numbers and a steady state with a balance between forcing and dissipation (Galtier & Banerjee 2011; Banerjee & Kritsuk 2018), an exact relation for compressible MHD turbulence can be obtained as,

$$-2\varepsilon_C = \frac{1}{2} \nabla_\ell \cdot \mathbf{F}_C + \mathbf{S}_C + \mathbf{S}_H + \mathbf{M}_\beta, \tag{5}$$

where ε_C is the total compressible energy cascade rate and \mathbf{F}_C , \mathbf{S}_C , \mathbf{S}_H and \mathbf{M}_β represent the total compressible flux, source, hybrid and β -dependent terms, respectively (for a detailed derivation see, Andrés & Sahraoui 2017). These terms are defined as,

$$\mathbf{F}_{\mathrm{C}} \equiv \langle [(\delta(\rho \mathbf{u}) \cdot \delta \mathbf{u} + \delta(\rho \mathbf{u}_{\mathrm{A}}) \cdot \delta \mathbf{u}_{\mathrm{A}}] \delta \mathbf{u} - [\delta(\rho \mathbf{u}) \cdot \delta \mathbf{u}_{\mathrm{A}} + \delta \mathbf{u} \cdot \delta(\rho \mathbf{u}_{\mathrm{A}})] \delta \mathbf{u}_{\mathrm{A}} \rangle + 2 \langle \delta e \delta \rho \delta \mathbf{u} \rangle,$$
(6)
$$\mathbf{S}_{\mathrm{C}} \equiv \langle [R'_{E} - \frac{1}{2} (R'_{B} + R_{B})] (\boldsymbol{\nabla} \cdot \mathbf{u}) + [R_{E} - \frac{1}{2} (R_{B} + R'_{B})] (\boldsymbol{\nabla}' \cdot \mathbf{u}') \rangle$$

$$C \equiv \langle [R'_E - \frac{1}{2}(R'_B + R_B)](\boldsymbol{\nabla} \cdot \mathbf{u}) + [R_E - \frac{1}{2}(R_B + R'_B)](\boldsymbol{\nabla}' \cdot \mathbf{u}') \rangle + \langle [(R_H - R'_H) - \bar{\rho}(\mathbf{u}' \cdot \mathbf{u}_A)](\boldsymbol{\nabla} \cdot \mathbf{u}_A) + [(R'_H - R_H) - \bar{\rho}(\mathbf{u} \cdot \mathbf{u}'_A)](\boldsymbol{\nabla}' \cdot \mathbf{u}'_A) \rangle,$$
(7)

$$S_{\rm H} \equiv \langle \left(\frac{P'_M - P'}{2} - E'\right) (\boldsymbol{\nabla} \cdot \mathbf{u}) + \left(\frac{P_M - P}{2} - E\right) (\boldsymbol{\nabla}' \cdot \mathbf{u}') \rangle + \langle H'(\boldsymbol{\nabla} \cdot \mathbf{u}_{\rm A}) + H(\boldsymbol{\nabla}' \cdot \mathbf{u}'_{\rm A}) \rangle + \frac{1}{2} \langle \left(e' + \frac{u_{\rm A}'^2}{2}\right) \left[\boldsymbol{\nabla} \cdot (\rho \mathbf{u})\right] + \left(e + \frac{u_{\rm A}}{2}^2\right) \left[\boldsymbol{\nabla}' \cdot (\rho' \mathbf{u}')\right] \rangle,$$
(8)

$$\mathbf{M}_{\beta} \equiv -\frac{1}{2} \langle \beta^{-1'} \nabla' \cdot (e' \rho \mathbf{u}) + \beta^{-1} \nabla \cdot (e \rho' \mathbf{u}') \rangle, \qquad (9)$$

where we have defined the total energy (i.e., the free energy) and the density-weighted cross-helicity per unit volume respectively as,

$$E(\mathbf{x}) \equiv \frac{\rho}{2} (\mathbf{u} \cdot \mathbf{u} + \mathbf{u}_{\mathrm{A}} \cdot \mathbf{u}_{\mathrm{A}}) + \rho e, \qquad (10)$$

$$H(\mathbf{x}) \equiv \rho(\mathbf{u} \cdot \mathbf{u}_{\mathrm{A}}),\tag{11}$$

and their associated two-point correlation functions as,

$$R_E(\mathbf{x}, \mathbf{x}') \equiv \frac{\rho}{2} (\mathbf{u} \cdot \mathbf{u}' + \mathbf{u}_{\mathbf{A}} \cdot \mathbf{u}'_{\mathbf{A}}) + \rho e', \qquad (12)$$

$$R_H(\mathbf{x}, \mathbf{x}') \equiv \frac{\rho}{2} (\mathbf{u} \cdot \mathbf{u}'_{\mathrm{A}} + \mathbf{u}_{\mathrm{A}} \cdot \mathbf{u}'), \qquad (13)$$

$$R_B(\mathbf{x}, \mathbf{x}') \equiv \frac{\rho}{2} (\mathbf{u}_{\mathrm{A}} \cdot \mathbf{u}'_{\mathrm{A}}).$$
(14)

In all cases the prime denotes field evaluation at $\mathbf{x}' = \mathbf{x} + \boldsymbol{\ell}$ ($\boldsymbol{\ell}$ being the displacement vector) and the angular bracket $\langle \cdot \rangle$ denotes an ensemble average. It is worth mentioning that the properties of spatial homogeneity implies (assuming ergodicity) that the results of averaging over a large number of realizations can be obtained equally well by averaging over a large region of space for one realization (Batchelor 1953). In analysis of spacecraft data this generally amounts to time averaging based on the Taylor hypothesis (e.g., Taylor 1938a,b; Huang & Sahraoui 2019; Treumann et al. 2019). We have introduced the usual increments and local mean definitions, i.e., $\delta \alpha \equiv \alpha' - \alpha$ and $\bar{\alpha} \equiv (\alpha' + \alpha)/2$ (with α any scalar or vector function), respectively. Finally, we recall that the derivation of the exact law (5) does not require the assumption of isotropy and that it is independent of the dissipation mechanisms acting in the plasma (assuming that the dissipation acts only at the smallest scales in the system) (see also, Galtier & Banerjee 2011; Andrés et al. 2016b,a).

The quantity in Eq. (6) is associated with the energy flux, and is the usual term present in the exact law of incompressible turbulence (Politano & Pouquet 1998a). This term is written as a global divergence of products of increments of different variables. It is worth mentioning that the total compressible flux (6) is a combination of two terms of different nature, a Yaglom-like term,

$$\mathbf{F}_{1C} \equiv \langle [(\delta(\rho \mathbf{u}) \cdot \delta \mathbf{u} + \delta(\rho \mathbf{u}_{A}) \cdot \delta \mathbf{u}_{A}] \delta \mathbf{u} - [\delta(\rho \mathbf{u}) \cdot \delta \mathbf{u}_{A} + \delta \mathbf{u} \cdot \delta(\rho \mathbf{u}_{A})] \delta \mathbf{u}_{A} \rangle, \tag{15}$$

which is the compressible generalization of the incompressible term (see, Politano & Pouquet 1998a,b), and a new purely compressible flux term,

$$\mathbf{F}_{2\mathrm{C}} \equiv 2 \langle \delta \rho \delta e \delta \mathbf{u} \rangle, \tag{16}$$

which is a new contribution to the energy cascade rate due to the presence of density fluctuations in the plasma (see, Banerjee & Galtier 2013; Andrés & Sahraoui 2017).

The purely compressible source terms in Eq. (7), i.e. those proportional to the divergence of the Alfvén and kinetic velocity fields (and involve the two-point correlation functions R_E , R_B and R_H), may act as a source (or a sink) for the mean energy cascade rate in the inertial range. The hybrid term offers the freedom to be written either as a flux- or as a source-like term. However, when written as a flux-like term it cannot be expressed as the product of increments, as the classical flux in incompressible HD and MHD turbulence (von Kármán & Howarth 1938; Kolmogorov 1941a,b; Chandrasekhar 1951; Politano & Pouquet 1998a,b) or their counterparts in Eq. (6). The mixed β -dependent term (transformed into a flux-like term in Banerjee & Galtier (2013) under certain conditions) has no counterpart in compressible HD turbulence (Galtier & Banerjee 2011; Banerjee & Galtier 2014) and cannot, in general, be expressed as purely flux or source term. It is worth recalling that these three type of terms can be estimated only using multi-spacecraft data and techniques, since them include local vector divergences (Andrés et al. 2019). However, numerical results for

supersonic and subsonic for HD and MHD turbulence show that these terms are negligible in the inertial range (Kritsuk et al. 2013; Andrés et al. 2018). Therefore, in the present paper, to estimate the compressible energy cascade rate (5), we shall consider only the flux terms (15) and (16).

Assuming statistical isotropy, we can integrate Eq. (5) over a sphere of radius ℓ to obtain a scalar relation for isotropic turbulence. In compact form Eq. (5) can be cast as,

$$-\frac{4}{3}\varepsilon_C \ell = F_{1C} + F_{2C}, \qquad (17)$$

where $F_{C1} + F_{C2} \equiv (F_{C1} + F_{C2}) \cdot \hat{V}_{sw}$ is the flux term projected into the mean plasma flow velocity field V_{sw} . The incompressible limit is easily recovered for $\rho \to \rho_0$,

$$-\frac{4}{3}\varepsilon_I\ell = \mathbf{F}_I,\tag{18}$$

where \mathbf{F}_I is the projection of $\mathbf{F}_I = \rho_0 \langle [(\delta \mathbf{u})^2 + (\delta \mathbf{B})^2] \delta \mathbf{u} - 2(\delta \mathbf{u} \cdot \delta \mathbf{B}) \delta \mathbf{B} \rangle$ along the mean plasma flow velocity field. Equation (18) corresponds to the exact relation for fully developed IMHD turbulence (see, Politano & Pouquet 1998a,b). Here **B** is expressed in velocity units and ε_I is the incompressible energy cascade rate. One can note that \mathbf{F}_I depends only on the increments of the magnetic (and velocity) field, although the total magnetic field has been considered in the derivation. Finally, assuming the Taylor hypothesis (i.e., $V\tau \equiv \ell$, where V is the mean plasma flow speed), Eqs. (17) and (18) can be expressed as a function of time lags τ .

3. SOLAR WIND OBSERVATIONS AND SELECTION CRITERIA

In order to analyze the solar wind turbulence at different heliocentric distances, our data intervals for PSP and THEMIS/MAVEN were divided into a series of samples of equal duration of 30 and 35 minutes, respectively. This particular time duration ensures having at least one correlation time of the turbulent fluctuations for each particular heliocentric distance (see, Hadid et al. 2017; Marquette et al. 2018; Parashar et al. 2020). Moreover, we avoid intervals that contained significant disturbances or large-scale gradients (e.g., coronal mass ejection or interplanetary shocks). We further considered only intervals that did not show large fluctuations of the energy cascade rate over the MHD scales, typically we retained events with $std(\varepsilon_I)/mean(|\varepsilon_I|) < 0.75$.

Mission	Magnetic-Plasma Instruments	Cadences [Hz]	Distances [AU]	# of samples
PSP	FIELDS-SPC	4.58 - 1.14	~ 0.2	384
THEMIS	FGM-ESA	128 - 0.33	~ 1.0	160
MAVEN	MAG-SWIA	32 - 0.25	~ 1.6	104

 Table 1. Short description of the data used.

Table 1 shows a brief description of the data used. Our analysis on the PSP observations involved two particular data sets: one covering the period between November 1 and November 10, 2018, which was dominated essentially by slow wind flows, and the other one between November 15 and November 21, 2018 dominated by high speed flows. In both sets, the spurious data (i.e., high artificial peaks) in the SPC moments were removed using a linear interpolation (see, Bandyopadhyay et al. 2020; Parashar et al. 2020) and the data set was resampled to 0.873 s time resolution. For the

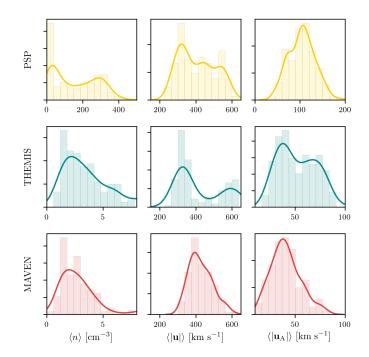


Figure 1. For each spacecraft mission, the occurrence rate for the proton density, the proton and Alfvén velocity absolute values, respectively.

data at 1 AU, we used the same data set analyzed in (Hadid et al. 2017), i.e., the period 2008-2011, where a large survey of the THEMIS data has been reported. This data set was resampled to 3 s time resolution and we only used the events that fulfilled our criteria, covering both the fast and slow solar wind. Finally, magnetic field observations from MAVEN spacecraft were analyzed to discriminate events in the pristine solar wind with and without wave activity (Russell et al. 1990; Mazelle et al. 2004). As discussed in the Introduction, recently, the incompressible energy cascade rate has been investigated at the Martian environment plasma (Andrés et al. 2020). Here, we used the same data set for the solar wind observations without presence of proton cyclotron waves (also see, Romanelli et al. 2013, 2016; Halekas et al. 2020; Romeo et al. 2021).

It is worth mentioning that the local solar wind temperature from the SWIA instrument (onboard MAVEN) and the ESA instrument (onboard THEMIS) may overestimate the temperature moments by a factor of ~ 2 due to the trace presence of alpha particles (Halekas et al. 2017). In fact, the local temperature enters in the compressible exact law only in the compressible term (17) through the definition of the sound speed in the internal energy, i.e., $e = c_s^2 \log(\rho/\rho 0)$, where c_s is the isothermal sound speed. To investigate the impact of a possible overestimation of the solar wind temperature in the MAVEN observations, we have computed the compressible cascade component taking into account half of the measured temperature. While in some cases the compressible component decreases (by a factor ~ 2), the statistical results, trends and conclusions in this paper are not affected by this potential temperature overestimation.

Figure 1 shows the occurrence rate for all the analyzed events in the three data sets for the number density, velocity, and Alfvén velocity field absolute values, respectively. As we expect, while THEMIS and MAVEN data sets have similar range of mean values for the number density, proton and Alfvén

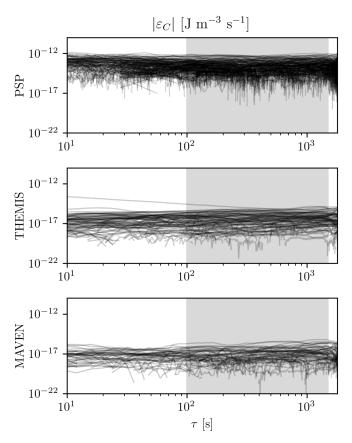


Figure 2. Compressible energy cascade rates (absolute values) as a function of time lags for the three data sets. The MHD scales are showed in light gray background.

velocity absolute values, the PDFs for the PSP observations show clear increases in the number density (two order of magnitude) and the Alfvén velocity.

4. RESULTS

4.1. The compressible cascade rate and the MHD scales

In order to compute the compressible cascade (17), we constructed temporal correlation functions of the different turbulent fields at different time lags in the interval [4,2100] s. Figure 2 shows the compressible energy cascade rate absolute values $|\varepsilon_C|$ as a function of the time lag τ for each mission. As a reference, in gray color mark what would correspond to the MHD inertial range. As we expect, our findings show a clear amplification of the compressible cascade as we approach to the Sun, which can be explained by the increase of the magnetic and velocity field fluctuations closer to the sun (see Fig. 3). In order to quantify statistically the increment in the cascade rates, we consider the mean of the absolute value in the largest MHD scales ($\tau \in [100, 1800]$ s) as a representative value of each event.

4.2. Compressible and incompressible energy cascade rates

Figure 3 shows $\langle |\varepsilon_{\rm C}| \rangle$ as a function of $\langle |\varepsilon_{\rm I}| \rangle$ for PSP (triangles), THEMIS (squares) and MAVEN (circles) observations. The colorbar represents the compressibility (in percent) of each event, defined

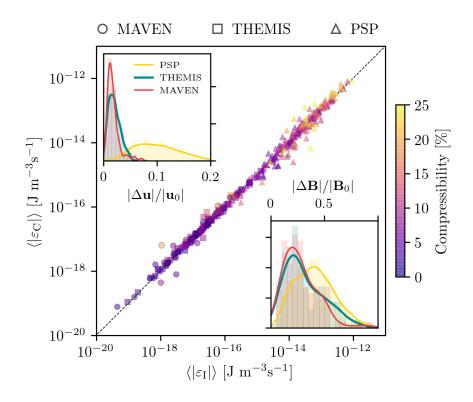


Figure 3. Compressible energy cascade rate (absolute values) in the MHD scales as a function of the incompressible ones for each data set. Colorbar corresponds to the level of compressibility per event. Inset: histograms for the velocity and magnetic (absolute values) fields fluctuations.

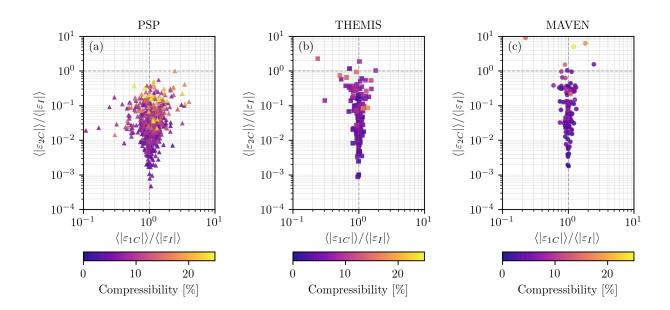


Figure 4. The compressible cascade rate component $\langle |\varepsilon_{2C}| \rangle$ as a function of the Yaglom-like component $\langle |\varepsilon_{1C}| \rangle$, both normalized to the total incompressible component $\langle |\varepsilon_I| \rangle$. For the three missions, the color bar indicates the mean level of density fluctuations

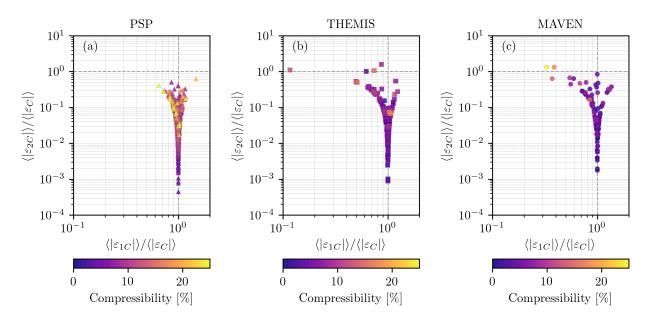


Figure 5. The compressible cascade rate component $\langle |\varepsilon_{2C}| \rangle$ as a function of the Yaglom-like component $\langle |\varepsilon_{1C}| \rangle$, both normalized to the total compressible component $\langle |\varepsilon_{C}| \rangle$. For the three missions, the color bar indicates the mean level of density fluctuations

as $\langle |n_i - n_0| \rangle / n_0$ (where n_0 is the mean number density). Insets correspond to the PDFs of the absolute values of the velocity and magnetic field fluctuations, respectively. In particular, the level of density, velocity and magnetic fluctuations increase as we approach to the Sun (e.g., Bruno & Carbone 2005; Matthaeus & Velli 2011). On the other hand, considering that the plasma compressibility increases up to 25 % in the PSP perihelion, we observe moderate increases of the total compressible cascades with respect to the incompressible cascades. This is in agreement with previous work in the solar wind and the Earth's magnetosheath (Hadid et al. 2017; Huang & Sahraoui 2019; Andrés et al. 2019).

Figure 4 and 5 show the compressible component $\langle |\varepsilon_{2C}| \rangle$ (relate to Eq. (16)) as a function of the Yaglom generalization component $\langle |\varepsilon_{1C}| \rangle$ (relate to Eq. (15)), normalized to the total incompressible and compressible cascade rates, respectively. When the density fluctuations are small ($\leq 5\%$), the compressible Yaglom-like component ε_{1C} coincides with the incompressible component ε_I , while the compressible term ε_{2C} is negligible. However, when the density fluctuations increase in the plasma (up to 25%), the dominant component is given by a competition between ε_{1C} and ε_{2C} . We recall that, independently of the level of density fluctuations, we assumed that the source, hybrid and β -dependent terms are negligible in the MHD inertial range based on the simulation results of Andrés et al. (2018), and thus are not estimated here.

4.3. Relation between cascade rate and local temperature

In order to connect the turbulent cascade rate and the local ion temperature, we study the correlation of the compressible cascade rate with the ion temperatures for the slow and fast solar wind plasma. Figure 6 shows the solar wind ion temperatures as a function of the absolute value of the total compressible energy cascade rates. The colorbar corresponds to the mean solar wind velocity. The observational results show a clear trend between the increase in the solar wind temperature and the compressible cascade rates. As the cascade rate increases, we observe a slight increase in the

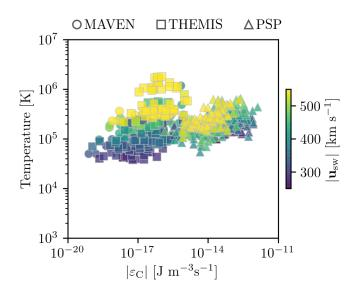


Figure 6. The solar wind temperature as a function of the absolute value of the total compressible energy cascade rate $|\varepsilon_{\rm C}|$. The colorbar corresponds to the mean solar wind speed.

local ion temperature. Note that the temperature increase also correlated with the increase in the solar wind speed.

5. DISCUSSIONS AND CONCLUSIONS

To the best of our knowledge, we reported the first estimation of the compressible energy transfer rate in the solar wind at $\sim 0.2 - 0.4$ AU and 1.5 - 1.7 AU, using PSP and MAVEN observations, respectively. As we get close to the Sun, we observed a slight increase in the density, velocity and magnetic fluctuations (Bruno & Carbone 2005). For the most compressible events (when compressibility is $\sim 25\%$), in the first PSP perihelion (on November 6, 2018), we observe that the compressible energy cascade rate is at least 5 order of magnitude larger than the cascade at ~ 1.6 AU. Also, we observe a growth in the compressible cascade rate with respect to the incompressible rate. The increase in the compressible (and incompressible) cascade rates when we compare the results between 0.2 AU and 1.7 AU is mainly due to the increase in the magnetic and the number density fluctuation levels (see Figures 1 and 3). Previous studies showed that the density fluctuations would increase considerably the cascade rate when compressibility is larger than 30% or when it enters to the sub-ion scales (see, Hadid et al. 2017; Andrés et al. 2018; Andrés et al. 2019). Our results are compatible with these findings at the MHD scales. Also, Adhikari et al. (2020) have computed the frequency distributions of the solar wind compressibility between 0.17 AU and 0.61 AU using PSP observations. Their results show that density fluctuations (normalized to the mean density) is concentrated mainly around 0.15, which is compatible with the density fluctuation levels found in this study. In contrast, recent computations of the magnetic compressibility coefficient $C_B \equiv (\delta |\mathbf{B}|/|\delta \mathbf{B}|)^2$ at 0.17 AU have shown a clear decreases toward smaller heliocentric distances (at all frequencies) (see, Chen et al. 2020). In particular, the authors have observed that magnetic compressibility levels at the PSP perihelion are an order of magnitude smaller than at 1 AU. However, this decrease in the magnetic compressibility

shows no overall impact in the density fluctuation level and consequently in the compressible cascade rate estimations.

Our findings here for different heliocentric distances confirm that density fluctuations in the solar wind amplifies the cascade rate with respect to the incompressible model (Sorriso-Valvo et al. 2007; Andrés et al. 2020; Bandyopadhyay et al. 2020). When density fluctuations are relatively larger than $\sim 15\%$, our results show that the leading role in the amplification of the cascade rate is due to a competition between the new compressible flux component $\langle |\varepsilon_{2C}| \rangle$ and the compressible Yaglom-like generalization $\langle |\varepsilon_{1C}| \rangle$ in the exact relation. As the plasma compressibility locally increases through the heliosphere we observe two clear features: on one hand, the Yaglom-like component $|\varepsilon_{1C}|$ becomes more spread (larger and/or smaller values) around the incompressible value. While this feature could be due to the relatively poor statistics in the THEMIS and MAVEN analyzed data sets, the spread could be due to the large plasma density fluctuation levels present in the PSP data set. On the other hand, as the plasma compressibility increases we observe that the compressible component ε_{2C} becomes of the order of the Yaglom-like component in the inertial range. Andrés et al. (2018) have computed all the terms in Eq. (5) using DNS for sub-sonic isothermal compressible MHD turbulence. The authors found that even for large guide field values, the energy cascade rate $\varepsilon_{\rm C}$ is mainly due to the flux terms. Also, they observed that ε_{2C} increases at least one order of magnitude when plasma compressibility is increased by a factor two in the system. Furthermore, they found that when compressibility increases in the plasma, the compressible component becomes dominant in the transfer of the energy. These numerical finding are in agreement with our observational results in Figures 4 and 5. We speculate that this trend should be observed in more compressible plasma environments, like the Earth's magnetosheath (Huang et al. 2017; Hadid et al. 2017; Andrés et al. 2019; Li et al. 2020).

Our observational results show a correlation between the solar wind temperature and the compressible energy cascade rate. The larger is the cascade rate, the higher is the temperature. Also, a clear increase in the temperature is connected with fast solar wind speeds. The relation between the cascade rate and the local temperature in the solar wind has been studied previously in the literature (see, Vasquez et al. 2007; MacBride et al. 2008; Marino et al. 2008; Banerjee et al. 2016). As we discussed above, the turbulent cascade rate has been proposed as a solution to the solar wind heating problem (e.g., Richardson et al. 1995; Matthaeus & Velli 2011). Our observational results here support the idea that the compressible turbulent cascade may heat the plasma at different heliocentric distances. Finally, we emphasize that all results reported here were obtained inside the solar wind ecliptic plane. A natural extension of this study would be the use of the ESA recently launched Solar Orbiter mission (Müller et al. 2020) data. Its observations should give us access to the polar regions of the solar wind within heliocentric distance never explored before.

ACKNOWLEDGEMENTS

N.A. acknowledges financial support from the following grants: PICT 2018 1095 and UBACyT 20020190200035BA. N.A., L.H.Z., and F.S. acknowledge financial support from CNRS/CONICET Laboratoire International Associé (LIA) MAGNETO. N.R. is an Assistant Research Scientist at NASA Goddard Space Flight Center, hired by MAVEN Project Scientist Support, and administered by CRESST II and UMBC. We thank the entire PSP, THEMIS and MAVEN team and instrument leads for data access and support. PSP data are publicly available (https://research.ssl.berkeley.edu/data/psp/). The THEMIS/ARTEMIS data come from the AMDA database (http://amda.cdpp.eu/). MAVEN data are publicly available through the Planetary Data System (https://pds-ppi.igpp.ucla.edu/index.jsp).

REFERENCES

- Adhikari, L., Zank, G. P., Zhao, L.-L., et al. 2020, The Astrophysical Journal Supplement Series, 246, 38
- Alexandrova, O., Chen, C. H. K., Sorriso-Valvo, L., Horbury, T. S., & Bale, S. D. 2013, Space Science Reviews, 178, 101
- Andrés, N., & Banerjee, S. 2019, Phys. Rev. Fluids, 4, 024603,
 - doi: 10.1103/PhysRevFluids.4.024603
- Andrés, N., Clark di Leoni, P., Mininni, P. D., et al. 2017, Physics of Plasmas, 24, 102314
- Andrés, N., Galtier, S., & Sahraoui, F. 2016a, Physical Review E, 94, 063206
- —. 2018, Physical Review E, 97, 013204
- Andrés, N., Mininni, P. D., Dmitruk, P., & Gomez, D. O. 2016b, Physical Review E, 93, 063202
- Andrés, N., Romanelli, N., Hadid, L. Z., et al. 2020, The Astrophysical Journal, 902, 134
- Andrés, N., & Sahraoui, F. 2017, Physical Review E, 96, 053205
- Andrés, N., Sahraoui, F., Galtier, S., et al. 2019, Phys. Rev. Lett., 123, 245101, doi: 10.1103/PhysRevLett.123.245101
- Andrés, N., Sahraoui, F., Galtier, S., et al. 2018, Journal of Plasma Physics, 84, 905840404, doi: 10.1017/S0022377818000788
- Auster, H. U., Glassmeier, K. H., Magnes, W., et al. 2009, in The THEMIS Mission (Springer), 235–264
- Balbus, S. A., & Hawley, J. F. 1998, Rev. Mod. Phys., 70, 1, doi: 10.1103/RevModPhys.70.1
- Bandyopadhyay, R., Goldstein, M., Maruca, B., et al. 2020, The Astrophysical Journal Supplement Series, 246, 48

- Banerjee, S., & Galtier, S. 2013, Physical Review E, 87, 013019
- —. 2014, Journal of Fluid Mechanics, 742, 230
- Banerjee, S., Hadid, L. Z., Sahraoui, F., & Galtier, S. 2016, The Astrophysical Journal Letters, 829, L27
- Banerjee, S., & Kritsuk, A. G. 2018, Phys. Rev. E, 97, 023107, doi: 10.1103/PhysRevE.97.023107
- Batchelor, G. K. 1953, The theory of homogeneus turbulence (Cambridge Univ. Press)
- Boldyrev, S., Mason, J., & Cattaneo, F. 2009, Astrophys. J. Lett., 699, L39
- Bruno, R., & Carbone, V. 2005, Living Reviews in Solar Physics, 2, 4
- Chandrasekhar, S. 1951, Proc. R. Soc. Lond. A, 204, 435
- Chen, C., Bale, S., Bonnell, J., et al. 2020, The Astrophysical Journal Supplement Series, 246, 53
- Coburn, J. T., Forman, M. A., Smith, C. W., Vasquez, B. J., & Stawarz, J. E. 2015, Philosophical Transactions of the Royal Society A: Mathematical, Physical and Engineering Sciences, 373, 20140150, doi: 10.1098/rsta.2014.0150
- Federrath, C., & Klessen, R. S. 2012, The Astrophysical Journal, 761, 156, doi: 10.1088/0004-637x/761/2/156
- Ferrand, R., Galtier, S., Sahraoui, F., & Federrath, C. 2020, The Astrophysical Journal, 904, 160, doi: 10.3847/1538-4357/abb76e
- Frisch, U. 1995, Turbulence: The Legacy of A. N. Kolmogorov (Cambridge University Press.)
- Galtier, S., & Banerjee, S. 2011, Physical review letters, 107, 134501

- Hadid, L., Sahraoui, F., & Galtier, S. 2017, The Astrophysical Journal, 838, 9
- Hadid, L., Sahraoui, F., Galtier, S., & Huang, S. 2018, Phys. Rev. Lett., 120, 055102
- Halekas, J., Ruhunusiri, S., Harada, Y., et al. 2017, Journal of Geophysical Research: Space Physics, 122, 547
- Halekas, J. S., Ruhunusiri, S., Vaisberg, O. L., et al. 2020, Journal of Geophysical Research: Space Physics, 125, e2020JA028221, doi: https://doi.org/10.1029/2020JA028221
- Hennebelle, P., & Falgarone, E. 2012, The Astronomy and Astrophysics Review, 20, 55
- Howes, G. G., Bale, S. D., Klein, K. G., et al. 2012, The Astrophysical Journal, 753, L19, doi: 10.1088/2041-8205/753/1/l19
- Huang, S., Hadid, L., Sahraoui, F., Yuan, Z., & Deng, X. 2017, The Astrophysical Journal Letters, 836, L10
- Huang, S., & Sahraoui, F. 2019, The Astrophysical Journal, 876, 138
- Huang, S., Zhang, J., Sahraoui, F., et al. 2020a, The Astrophysical Journal Letters, 897, L3
- Huang, S., Wang, Q., Sahraoui, F., et al. 2020b, The Astrophysical Journal, 891, 159
- Kiyani, K. H., Osman, K. T., & Chapman, S. C. 2015, Dissipation and heating in solar wind turbulence: from the macro to the micro and back again, The Royal Society Publishing
- Kolmogorov, A. N. 1941a, 30, 299
- —. 1941b, 32, 16
- Kritsuk, A. G., Ustyugov, S. D., & Norman, M. L. 2017, New Journal of Physics, 19, 065003, doi: 10.1088/1367-2630/aa7156
- Kritsuk, A. G., Wagner, R., & Norman, M. L. 2013, Journal of Fluid Mechanics, 729, R1
- Li, H., Jiang, W., Wang, C., et al. 2020, The Astrophysical Journal Letters, 898, L43
- MacBride, B. T., Smith, C. W., & Forman, M. A. 2008, Astrophys. J., 679, 1644
- Marino, R., Sorriso-Valvo, L., Carbone, V., et al. 2008, Astrophys. J. Lett., 677, L71
- Marquette, M. L., Lillis, R. J., Halekas, J., et al. 2018, Journal of Geophysical Research: Space Physics, 123, 2493
- Marsch, E. 1991, in Physics of the Inner Heliosphere II (Springer), 45–133
- Marsch, E., & Mangeney, A. 1987, Journal of Geophysical Research: Space Physics, 92, 7363, doi: 10.1029/JA092iA07p07363

- Marsch, E., Mühlhäuser, K.-H., Schwenn, R., et al. 1982, Journal of Geophysical Research: Space Physics, 87, 52, doi: 10.1029/JA087iA01p00052
- Matthaeus, W., & Velli, M. 2011, Space science reviews, 160, 145
- Matthaeus, W. H., Zank, G. P., Smith, C. W., & Oughton, S. 1999, Phys. Rev. Lett., 82, 3444
- Mazelle, C., Winterhalter, D., Sauer, K., et al. 2004, in Mars' Magnetism and Its Interaction with the Solar Wind (Springer), 115–181
- Mininni, P. D., & Pouquet, A. 2009, Phys. Rev. E, 80, 025401
- Monin, A. S., & Yaglom, A. M. 1975, Statistical Fluid Mechanics: Mechanics of Turbulence, Vol. 2 (Cambridge, MA: MIT Press.)
- Müller, D., St. Cyr, O. C., Zouganelis, I., et al. 2020, A&A, 642, A1, doi: 10.1051/0004-6361/202038467
- Osman, K. T., Wan, M., Matthaeus, W. H.,
 Weygand, J. M., & Dasso, S. 2011, Phys. Rev.
 Lett., 107, 165001,
 doi: 10.1103/PhysRevLett.107.165001
- Parashar, T., Goldstein, M., Maruca, B., et al. 2020, The Astrophysical Journal Supplement Series, 246, 58
- Pine, Z. B., Smith, C. W., Hollick, S. J., et al. 2020, The Astrophysical Journal, 900, 91, doi: 10.3847/1538-4357/abab10
- Politano, H., & Pouquet, A. 1998a, Physical Review E, 57, R21
- —. 1998b, Geophysical Research Letters, 25, 273
- Richardson, J. D., Paularena, K. I., Lazarus, A. J., & Belcher, J. W. 1995, Geophysical research letters, 22, 325
- Romanelli, N., Bertucci, C., Gomez, D., Mazelle, C., & Delva, M. 2013, Planetary and Space Science, 76, 1
- Romanelli, N., Mazelle, C., Chaufray, J.-Y., et al. 2016, Journal of Geophysical Research: Space Physics, 121, 11
- Romeo, O. M., Romanelli, N., Espley, J. R., et al. 2021, Journal of Geophysical Research: Space Physics, 126, e2020JA028616, doi: https://doi.org/10.1029/2020JA028616
- Russell, C., Luhmann, J., Schwingenschuh, K., Riedler, W., & Yeroshenko, Y. 1990, Geophysical Research Letters, 17, 897
- Sahraoui, F. 2008, Phys. Rev. E, 78, 026402
- Sahraoui, F., Hadid, L., & Huang, S. 2020, Reviews of Modern Plasma Physics, 4, 1

Schekochihin, A. A., Cowley, S. C., Dorland, W., et al. 2009, The Astrophysical Journal Supplement Series, 182, 310, doi: 10.1088/0067-0049/182/1/310

Sorriso-Valvo, L., Carbone, V., Veltri, P., Consolini, G., & Bruno, R. 1999, Geophysical Research Letters, 26, 1801

Sorriso-Valvo, L., Marino, R., Carbone, V., et al. 2007, Physical review letters, 99, 115001

Tao, C., Sahraoui, F., Fontaine, D., et al. 2015, Journal of Geophysical Research: Space Physics, 120, 2477, doi: 10.1002/2014JA020749

Taylor, G. I. 1938a, Proceedings of the Royal Society of London. Series A - Mathematical and Physical Sciences, 164, 15, doi: 10.1098/rspa.1938.0002

 . 1938b, Proceedings of the Royal Society A: Mathematical, Physical and Engineering Sciences, 164, 476, doi: 10.1098/rspa.1938.0032 Treumann, R., Baumjohann, W., & Narita, Y. 2019, Earth, Planets and Space, 71, 1

Vasquez, B. J., Smith, C. W., Hamilton, K., MacBride, B. T., & Leamon, R. J. 2007, Journal of Geophysical Research: Space Physics, 112, doi: 10.1029/2007JA012305

von Kármán, T., & Howarth, L. 1938, Proceedings of the Royal Society of London A: Mathematical, Physical and Engineering Sciences, 164, 192, doi: 10.1098/rspa.1938.0013

Wan, M., Servidio, S., Oughton, S., & Matthaeus,
 W. H. 2010, Phys. Plasmas, 17, 052307

Weygand, J. M., Matthaeus, W. H., Dasso, S., Kivelson, M. G., & Walker, R. J. 2007, J. Geophys. Res.: Space Phys., 112, A10