Correlated interface electron gas in infinite-layer nickelate versus cuprate films on $SrTiO_3(001)$

Benjamin Geisler* and Rossitza Pentcheva[†]

Department of Physics and Center for Nanointegration (CENIDE), Universität Duisburg-Essen, Lotharstr. 1, 47057 Duisburg, Germany

(Dated: February 23, 2021)

Based on first-principles calculations including a Coulomb repulsion term, we identify trends in the electronic reconstruction of $ANiO_2/SrTiO_3(001)$ (A = Pr, La) and $ACuO_2/SrTiO_3(001)$ (A = Ca, Sr). Common to all cases is the emergence of a quasi-two-dimensional electron gas (q2DEG) in SrTiO_3(001), albeit the higher polarity mismatch at the interface of nickelates vs. cuprates to the nonpolar SrTiO_3(001) substrate (3+/0 vs. 2+/0) results in an enhanced q2DEG carrier density. The simulations reveal a significant dependence of the interfacial Ti $3d_{xy}$ band bending on the rare-earth ion in the nickelate films, being 20-30% larger for PrNiO₂ and NdNiO₂ than for LaNiO₂. Contrary to expectations from the formal polarity mismatch, the electrostatic doping in the films is twice as strong in cuprates as in nickelates. We demonstrate that the depletion of the self-doping rare-earth 5d states enhances the similarity of nickelate and cuprate Fermi surfaces in film geometry, reflecting a single hole in the Ni and Cu $3d_{x^2-y^2}$ orbitals. Finally, we show that NdNiO₂ films grown on a polar NdGaO₃(001) substrate feature a simultaneous suppression of q2DEG formation as well as Nd 5d self-doping.

I. INTRODUCTION

The very recent observation of superconductivity in Srdoped NdNiO₂ and PrNiO₂ films grown on SrTiO₃(001) (STO) [1–3] has sparked considerable interest in infinite-layer nickelates, since their formal Ni¹⁺ (3d⁹) valence state renders them close to cuprates [4–16]. In the quest for a fundamental understanding of the underlying mechanisms, several aspects are noteworthy and so far unresolved. In particular, superconductivity could not be confirmed experimentally in Sr-doped bulk NdNiO₂ [17] and was not observed in LaNiO₂ films on STO(001) [1] despite its similar electronic structure to NdNiO₂ and PrNiO₂ in the bulk, apart from the Nd and Pr 4f states [18].

A considerable electronic reconstruction emerges in NdNiO₂/SrTiO₃(001) due to the polar discontinuities at the interface and the surface [19], which comprises (i) the formation of a quasi-two-dimensional electron gas (q2DEG) at the interface by occupation of Ti 3d states despite the metallic screening of the nickelate film; (ii) the depletion of the self-doping Nd 5d states, resulting in a cuprate-like Fermi surface; and (iii) an enhanced and modulated Ni e_g orbital polarization throughout the film due to electrostatic doping. Notably, the q2DEG was found to be far more pronounced than its counterpart emerging in the paradigmatic LaAlO₃/SrTiO₃(001) system (LAO/STO [20, 21]) beyond 4 monolayers (ML) of LAO [22, 23], which is known to exhibit intriguing correlation-driven physics such as superconductivity [24].

In this context, the analogies frequently drawn between infinite-layer nickelates and cuprates [5, 9, 13] appear in a novel light. A fundamental difference between these two materials classes remains, namely, the formal polarity of the consecutive (001) layers, being, for instance, $Ca^{2+}(CuO_2)^{2-}$ and $Sr^{2+}(CuO_2)^{2-}$ in the superconducting infinite-layer cuprates

and $Nd^{3+}(NiO_2)^{3-}$, $Pr^{3+}(NiO_2)^{3-}$, and $La^{3+}(NiO_2)^{3-}$ in the infinite-layer nickelates. This implies distinct behavior between cuprates and nickelates in film geometry on a non-polar substrate such as STO(001) despite the same formal $3d^9$ configuration.

Here we systematically explore the impact of the polar discontinuities at the interface and the surface on the structural and electronic properties of PrNiO₂/STO(001), LaNiO₂/STO(001), CaCuO₂/STO(001), and SrCuO₂/STO(001) in film geometry by performing first-principles calculations including a Coulomb repulsion term. In each system, we find that the polarity mismatch drives an electronic reconstruction, inducing the formation of a q2DEG at the interface. This supports the earlier finding of a q2DEG at the NdNiO₂/STO(001) interface, which is absent for perovskite films [19], and establishes it as a general phenomenon in infinite-layer nickelate and cuprate films on STO(001). The occupation of the Ti 3d states varies in each case, which reflects the different polar discontinuities of infinite-layer cuprates vs. nickelates at the interface to STO(001), and furthermore unravels substantial distinctions between NdNiO₂ and PrNiO₂ vs. LaNiO₂ films. The electronic reconstruction is accompanied by ionic relaxations, specifically ferroelectric-like displacements of the Ti ions in the topmost 20-30 Å of the STO substrate, that act as a fingerprint of the q2DEG formation. We demonstrate explicitly that the depletion of the rare-earth 5d states, which self-dope the bulk infinite-layer nickelates, enhances the similarity of nickelate and cuprate Fermi surfaces in film geometry, resulting in a single hole in the Ni and Cu $3d_{x^2-y^2}$ orbitals. The hole density increases from the interface to the surface due to electrostatic doping, which we find to be twice as strong in cuprates as in nickelates, contrary to expectations from the formal polarity mismatch. Finally, we show that $NdNiO_2$ films grown on a polar $NdGaO_3(001)$ substrate exhibit depleted Nd 5d states in the film and a simultaneously quenched q2DEG in the substrate, which offers a route to disentangle their contributions to superconductivity in infinite-layer nickelates.

^{*} benjamin.geisler@uni-due.de

[†] rossitza.pentcheva@uni-due.de

II. METHODOLOGY

We performed first-principles calculations in the framework of density functional theory [25] (DFT) as implemented in the Quantum ESPRESSO code [26]. The generalized gradient approximation was used for the exchange-correlation functional as parametrized by Perdew, Burke, and Ernzerhof (PBE) [27]. Where indicated, we compare with PBEsol results, a functional that often renders improved structural properties [28–30]. Higher-level methods are beyond the scope of the present work due to the large system sizes [30, 31]. Static correlation effects were considered within the DFT+U formalism [32, 33] employing U = 4 eV on Ni, Cu, and Ti sites, in line with previous work [9, 34–38]. We confirmed that a higher value of $U_{Cu} = 6.5$ eV [39] leads to largely identical results.

We model $ABO_2/STO(001)$ in film geometry (A = Pr, La, Ca, Sr; B = Ni, Cu) by using $\sqrt{2}a \times \sqrt{2}a$ supercells with two transition metal sites per layer to account for octahedral rotations, strained to the STO substrate lattice parameter a = 3.905 Å. The symmetric slabs contain 10.5 ML of STO substrate and 4 ML of infinite-layer nickelate or cuprate film on each side (the figures only show half of the supercell). The vacuum region spans 20 Å. Simulations using a NdGaO₃(001) substrate are carried out in analogy (a = 3.86 Å). Wave functions and density were expanded into plane waves up to cutoff energies of 45 and 350 Ry, respectively. Ultrasoft pseudopotentials [40] as successfully employed in previous work [35-38, 41-45], were used in conjunction with projector augmented wave datasets [46]. The Pr and Nd 4f electrons are frozen in the core, similar to previous studies involving Nd [4, 13, 19, 34]; their explicit treatment leads to qualitatively similar results. We used a $12 \times 12 \times 1$ Monkhorst-Pack \vec{k} -point grid [47] and 5 mRy Methfessel-Paxton smearing [48] to sample the Brillouin zone. The ionic positions were accurately optimized, reducing ionic forces below 1 mRy/a.u.

III. IONIC RESPONSE TO THE INTERFACE POLARITY

The optimized geometries of different 4-ML ABO_2 films on STO(001) are displayed in Fig. 1(a). Similar to the case of

Table I. Structural data of the considered $ABO_2/STO(001)$ systems, compared to NdNiO₂/STO(001) [19]. The film thickness d_{Film} is measured from the *B* site positions in *S* and *S* - 4, spanning 4 ML [cf. Fig. 1(a)]. The parameters \tilde{z} and \tilde{d} refer to the exponential fit of the ferroelectric-like Ti displacements in the STO substrate [cf. Fig. 1(c)], as described in the text, and quantify how strong and deep the electronic reconstruction affects the substrate.

	$NdNiO_2$	PrNiO ₂	$LaNiO_2$	$CaCuO_2$	SrCuO ₂
Strain at a_{STO} (%)	-0.4	-0.4	-1.4	1.4	-0.6
$d_{\rm Film}$ (Å)	13.50	13.68	14.08	13.44	14.63
$ ilde{z}$ (Å)	-0.35	-0.35	-0.34	-0.28	-0.32
\tilde{d} (Å)	7.42	7.48	7.66	8.23	8.05

 $\label{eq:prNiO2/SrTiO3(001)} PrNiO_2/SrTiO_3(001) \\ CaCuO_2/SrTiO_3(001) \\ SrCuO_2/SrTiO_3(001) \\ SrCuO_3(001) \\ SrCuO_3(001) \\ SrCuO_$

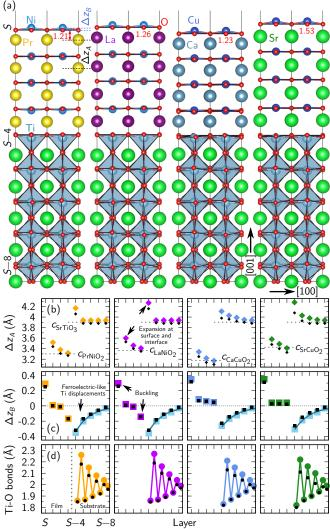


Figure 1. (a) Optimized geometry of different $3d^9$ infinite-layer $ABO_2/STO(001)$ systems. The small red numbers denote the distance between the surface BO_2 layer and the subsurface A layer. (b) The apical A-site distances Δz_A increase in the infinite-layer films from the interface to the surface. They are particularly enhanced at the interface (S - 4), exceeding the STO bulk distance. The small horizontal dashed lines indicate bulk c reference values. (c) The B-O₂ displacements $\Delta z_B = z_B - z_0$ reveal a surface buckling in each case, whereas buckling at the interface (in the opposite direction) occurs only for the two nickelate systems. In the STO substrate, dark-blue curves represent a fit to an exponential function (see text and Table I). (d) The oscillating apical Ti-O bond lengths are linked to the Δz_{Ti} displacements and act as a fingerprint of the q2DEG formation. — In all panels, large colored symbols indicate PBE results, whereas small black symbols correspond to PBEsol values for comparison.

NdNiO₂ (a = 3.92, c = 3.28 Å [4, 49]), the lattice parameters of bulk PrNiO₂ (a = 3.92, c = 3.30 Å; DFT+U), LaNiO₂ (a = 3.96, c = 3.37 Å [9, 50]), and SrCuO₂ (a = 3.93, c = 3.43 Å [39, 51]) imply that these materials are subject to compressive strain, if grown epitaxially on STO(001) (a =3.905 Å), whereas CaCuO₂ (a = 3.85, c = 3.18 Å [39, 51])

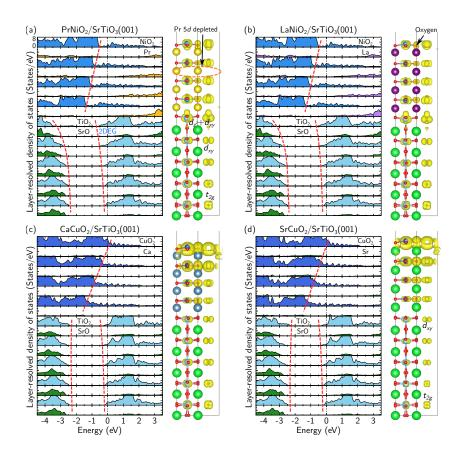


Figure 2. The layer-resolved densities of states of the different $ABO_2/STO(001)$ systems (cf. Fig. 1) show the q2DEG formation at the interface due to the occupation of Ti 3d conduction band states. The band bending in the substrate due to polarity mismatch is more pronounced for nickelate films than for cuprate films (particularly for the valence band), whereas the emergent electric field in the films is approximately twice as strong in the cuprate films than in the nickelate films (as schematically indicated by red dashed lines; cf. Fig. 3). The distribution of the electron density (integrated from -0.7 eV to E_F) visualizes the occupation of Ti 3d states that varies with the film composition (being less pronounced for cuprate films), the orbital order at the Ti sites, and the presence (absence) of a hybrid d_{z^2} interface state for nickelate (cuprate) films. The absence of electron density in the rare-earth layers (at the rare-earth sites and the corresponding apical oxygen vacancy sites) highlights the 2D cuprate-like electronic structure emerging in the nickelate films.

experiences tensile strain (Table I). Nevertheless, we observe a vertical expansion in all films, as reflected in the apical Asite distances Δz_A shown in Fig. 1(b). This expansion is not uniform, but increases continuously from the interface to the surface. In particular directly at the interface, the distances are enhanced: this result can be associated with the electrostatic doping due to the polarity of the films, similar to the previously observed enhanced La-Sr distance across the ntype LaNiO₃/STO(001) interface (~ 4.06 Å) [35, 52, 53]. The SrCuO₂ case highlights that this expansion at the interface is not exclusively related to a chemical variation at the A site; surprisingly, the effect is even strongest in this system. Notably, for cuprate films this Δz_A expansion extends several layers into the substrate, which is clearly not the case for the nickelate systems that show an abrupt transition to bulklike apical Sr-Sr distances in STO. We find that PBE and PBEsol provide qualitatively similar structural properties (Fig. 1). The small intrinsic octahedral rotations of STO are removed near the interface, with the exception of the CaCuO₂ film, and the BO₄ squares in the infinite-layer films show almost no rotations around the c axis [Fig. 1(a)].

The cation-anion B-O₂ displacements $\Delta z_B = z_B - z_0$ shown in Fig. 1(c) reveal a surface buckling in each case, whereas buckling at the interface (in the opposite direction) occurs exclusively for the nickelate systems. This indicates that the bucking is primarily impacted by the *B*-site element. In contrast, the distance between the surface BO_2 layer and the subsurface *A* layer, which is considerably contracted in each case, correlates also with the ionic radius of the *A* site element [Fig. 1(a)].

In the STO substrate, substantial ferroelectric-like displacements Δz_B arise that are qualitatively similar for all considered systems [Fig. 1(c)]. For NdNiO₂/STO(001), such displacements were shown to be indicative of the q2DEG formation [19]. A fit to $\Delta z_B = \tilde{z} \cdot \exp(-d/\tilde{d})$ renders the values given in Table I. Here, \tilde{d} provides insight how deep the electronic reconstruction influences the ionic geometry in the STO substrate, which is larger for cuprate films than for nickelate films. In contrast, the maximal displacement \tilde{z} is ~ 0.05 Å larger in the nickelate cases. From these results, we estimate experimentally resolvable displacements (i.e., 0.35 Å $> \Delta z_B > 0.01$ Å) in the topmost 20–30 Å of the STO substrate.

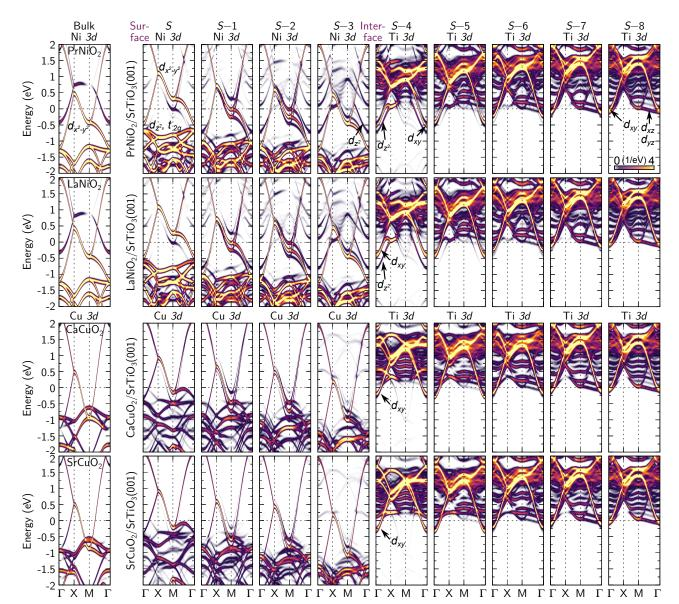


Figure 3. Band structure [k-resolved densities of states, projected on Ni, Cu, and Ti 3d orbitals in different layers (from left to right)] of the considered $ABO_2/STO(001)$ systems (cf. Fig. 1). Corresponding bulk panels are provided for comparison. The orbital characters are denoted. The figure highlights the emergent q2DEG due to occupation of dispersive interfacial Ti 3d states in the STO substrate (predominantly $3d_{xy}$ states) and the modulation of the Ni/Cu $3d_{x^2-y^2}$ states throughout the infinite-layer films. Exclusively for the nickelate films, an interface state can be observed that exhibits a hybrid rare-earth $5d_{z^2}$ -Ni $3d_{z^2}$ character.

The finite displacements Δz_B are also reflected in the disproportionation of the apical Ti-O bond lengths, which oscillate strongly around the bulk value (1.96 Å) in Fig. 1(d).

IV. ELECTRONIC RECONSTRUCTION: CORRELATED q2DEG FORMATION AND CUPRATE-LIKE FERMI SURFACES

We now explore the implications of the polar discontinuities at the interface and the surface on the electronic structure. As already suggested by the ionic relaxations near the interface [Fig. 1(c)], we find q2DEGs to emerge in the substrate for each case (Fig. 2), as reported earlier for NdNiO₂/STO(001) [19]. All four $(ABO_2)_4/STO(001)$ systems show a strong Ti 3d occupation at the interface, in stark contrast with the paradigmatic (LAO)₄/STO(001) system which is just at the verge of a metal-insulator transition [23]. Near the interface, each q2DEG is formed predominantly by dispersive Ti $3d_{xy}$ states, as observable in the layerresolved band structures compiled in Fig. 3. This goes hand in hand with the ferroelectric-like Ti displacements [Figs. 1(c,d)] and resembles the situation in LAO/STO(001) [54, 55]. The orbital order, which is also visible in the distribution of the electron density (Fig. 2), persists within the topmost three layers and then develops into a uniform occupation of the

Table II. Band bending in the different $ABO_2/STO(001)$ systems. The band energies ϵ are given relative to the Fermi energy and refer to the Γ point, where they are minimal (cf. Fig. 3). $\Delta \epsilon$ denotes the band bending experienced by the planar $3d_{x^2-y^2}$ orbitals throughout the film from the interface (S - 3) to the surface (S). We divide by the film thickness d_{Film} (cf. Table I) to normalize. The interfacial Ti $3d_{xy}$ energies (S - 4) reflect how pronounced the emerging q2DEG is. The presence of a partially occupied rare-earth $5d_{z^2}$ -Ni $3d_{z^2}$ hybrid state in the bulk (the electron pocket at the Γ point), admixed with Ti $3d_{z^2}$ in film geometry, distinguishes nickelates from cuprates (cf. Figs. 3 and 4).

	NdNiO ₂ [19]	PrNiO ₂	LaNiO ₂	$CaCuO_2$	SrCuO ₂
$\epsilon_{3d_{x^2-u^2}}^{\text{Ni/Cu}}$ in the bulk (eV)	-1.22	-1.21	-1.19	-1.31	-0.92
$\epsilon_{3d_{x^2-u^2}}^{\text{Ni/Cu}}$ in S (eV)	-0.46	-0.46	-0.46	-0.34	-0.44
$\begin{aligned} & \epsilon_{3d_{e^2-y^2}}^{\text{N/Cu}} \text{ in the bulk (eV)} \\ & \epsilon_{3d_{e^2-y^2}}^{\text{N/Cu}} \text{ in } S \text{ (eV)} \\ & \epsilon_{3d_{e^2-y^2}}^{\text{N/Cu}} \text{ in } S - 3 \text{ (eV)} \\ & \Delta \epsilon_{3d_{e^2-y^2}}^{\text{N/Cu}} \text{ (eV)} \end{aligned}$	-1.22	-1.24	-1.27	-1.93	-1.85
$\Delta \epsilon_{3d_{r^2} - u^2}^{\tilde{N}i/Cu'} \text{ (eV)}$	0.76	0.78	0.81	1.59	1.41
$\frac{\Delta \epsilon_{3d_{x^2-y^2}}^{\text{Ni/Cu}}/d_{\text{Film}} \text{ (meV/Å)}}{\pi}$	56	57	58	118	96
$\epsilon_{3d_{xy}}^{n}$ in $S-4$ (eV)	-0.54	-0.50	-0.41	-0.21	-0.28
$\epsilon_{5d \text{ hybrid state}}$ in the bulk (eV)	-0.48	-0.42	-0.33	—	
$\epsilon_{5d \text{ hybrid state}}$ at the interface (eV)	-0.63	-0.69	-0.81	—	

 t_{2g} manifold. Notably, the infinite-layer compounds exhibit a quite covalent nature in the BO_2 layers, as reflected in the distribution of the electron density (Fig. 2), while the Ti states in the substrate are far more localized.

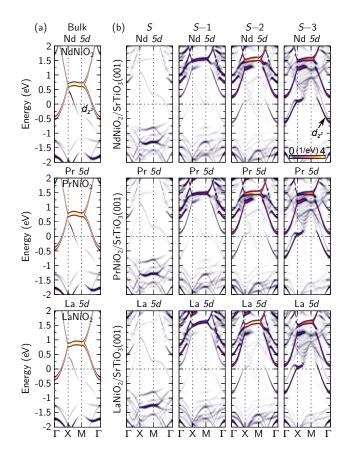


Figure 4. (a) The rare-earth 5d states, which hole-dope the NiO₂ layers in bulk NdNiO₂, PrNiO₂, and LaNiO₂ due to electron pockets (for instance, at the Γ point), (b) contribute to the Fermi surface of NdNiO₂/STO(001) [19], PrNiO₂/STO(001), and LaNiO₂/STO(001) only directly at the interface in the form of a hybrid state. In the cuprates, the respective 5d states are located at higher energies [13].

Surprisingly, the q2DEG formation in STO(001) occurs despite the metallic character of the films that could screen the polarity mismatch at the interface. Specifically, for a reduced polarity mismatch at the interface, as present for instance in metallic NdNiO₃/STO(001) with a (NdO)¹⁺/(TiO₂)⁰ interface stacking, no q2DEG forms [19].

We find that the film composition tunes the manifestation of the q2DEG, reflected in the different band bending (local electrostatic modification of the energy eigenvalues) of the Ti $3d_{xy}$ orbital, which we quantify in Table II. It is largest for NdNiO₂ [19] and PrNiO₂ films (-0.54 and -0.50 eV) and half as strong for SrCuO₂ and CaCuO₂ (-0.28 and -0.21 eV), which is in line with the lower formal polarity mismatch in the cuprate case. The distinct band bending of the STO valence states observable in Fig. 2 indicates different band offsets of the present infinite-layer nickelates vs. cuprates.

It is so far unresolved why $NdNiO_2/STO(001)$ [1, 2] and $PrNiO_2/STO(001)$ [3] exhibit superconductivity, whereas such a phase is absent in LaNiO₂/STO(001) [1] despite a similar electronic structure of all three infinite-layer nickelates in the bulk. Magnetic interactions with the rare-earth 5d/4felectrons have been suggested to possibly enter the mechanism [6, 18]. However, superconductivity could not be confirmed experimentally in Sr-doped bulk NdNiO₂ [17], which raised a question about the role of the interface and the film geometry [19]. If we speculate that superconductivity is mediated by the q2DEG, as it is the case in LAO/STO(001) [24], this would require notable differences in the q2DEG for $NdNiO_2$ and $PrNiO_2$ vs. $LaNiO_2$. Indeed, we observe that the Ti $3d_{xy}$ band bending is about 20-30% larger for PrNiO₂ and NdNiO₂ than for LaNiO₂ (Table II, Fig. 3). The distinct carrier concentration implied by these differences in electrostatic doping could drive the system out of the superconducting dome [2]. Further possible reasons for the absence of superconductivity in LaNiO₂/STO(001) are an inhibited q2DEG formation owing to incomplete reduction of the initial perovskite nickelate films in experiment [1], as predicted for $NdNiO_2/STO(001)$ [19], or hydrogen intercalation following the topotactic reduction reaction [11].

In bulk infinite-layer cuprates, a single hole occupies the

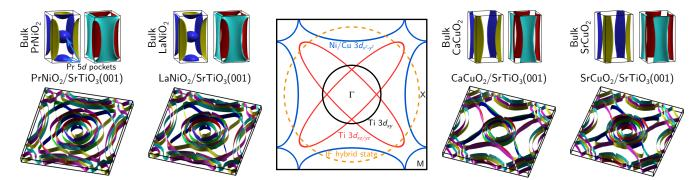


Figure 5. Fermi surfaces of $ABO_2/STO(001)$ and the corresponding infinite-layer bulk compounds in comparable $\sqrt{2} \times \sqrt{2}$ cells. Particularly for the nickelate films, the Fermi surfaces are strongly reconstructed with respect to the bulk, owing to the depletion of the rare-earth 5d states visible as pockets around the Γ and Z points (cf. Fig. 4), which considerably enhances the similarity to cuprates. The remaining difference consists predominantly of the hybrid interface state. The illustration in the center disentangles the distinct contributions to the complex Fermi surface. The repetition of sheets associated with the Ti t_{2g} or the Ni/Cu $3d_{x^2-y^2}$ states reflects the electrostatic modulation.

planar Cu $3d_{x^2-y^2}$ orbital [9, 13]. The situation is modified in bulk nickelates due to two self-doping electron pockets (at the Γ and the A point, the latter corresponding to the Z point in the present geometry) that exhibit rare-earth 5d character [Figs. 3 and 4(a)] [4, 5, 7-9, 13, 18]. In film geometry, the Ni and Cu $3d_{z^2}$ orbital remains completely occupied, while electrostatic doping induces a layer-wise modulation of the $3d_{x^2-y^2}$ orbital occupation (Fig. 3; cf. Fig. 8 in the Appendix). This is reflected in the band energies ϵ shown in Table II. The magnitude of the modulation throughout the film is expressed by the difference of these band energies $\Delta \epsilon$. Counterintuitively, it turns out to be approximately twice as strong in the cuprate films (1.41, 1.59 eV) than in the nickelate films (0.76, 0.78, 0.81 eV), even if normalized to the film thickness and despite the higher polarity mismatch at the surface and the interface in the nickelate case (Table II, Figs. 2 and 3).

The involvement of the Nd 5d states in the Fermi surface and the superconductivity mechanism of NdNiO2 is currently intensely discussed [6, 14, 15]. In the bulk, the rare-earth 5d electron pocket around the Γ point is smaller for LaNiO₂ than for PrNiO₂ and NdNiO₂, and the states extend down to -0.33 eV (-0.42 and -0.48 eV) below the Fermi energy in the former (latter) case [Table II, Fig. 4(a)]. In film geometry, however, we find the rare-earth 5d states to be almost entirely depleted in all nickelate systems [Fig. 4(b)]. Exclusively at the interface, they hybridize with Ni and particularly Ti $3d_{z^2}$ orbitals, which enhances their band bending below the Fermi energy. Surprisingly, this effect is stronger for LaNiO₂ films (bent down to -0.81 eV) than for PrNiO₂ and NdNiO₂ films (bent down to -0.69 and -0.63 eV; Table II). We speculate that the resulting interface state partially compensates the polar discontinuity at the interface for the nickelate films and thereby reduces the electrostatic modulation $\Delta \epsilon$ experienced by the planar $3d_{x^2-y^2}$ orbitals relative to the cuprate films (Table II).

The Fermi surfaces of the different $ABO_2/STO(001)$ systems shown in Fig. 5 demonstrate how the electronic reconstruction enhances the similarity of nickelates and cuprates, owing to the depletion of the two rare-earth 5d electron pock-

ets in the nickelate films. The remaining differences are largely of quantitative nature and arise due to variations in the q2DEG in the topmost STO(001) layers and the distinct degree of modulation of the planar Ni and Cu $3d_{x^2-y^2}$ orbitals. As illustrated in Fig. 5, the four-pointed-star-shaped Fermi surface sheets centered at the Γ point reflect the q2DEG emerging in the STO conduction band, specifically the Ti $3d_{xz/yz}$ orbitals that cross the Fermi energy at a few layers distance to the interface, whereas the Ti $3d_{xy}$ orbitals give rise to circular sheets that are also centered at the Γ point [56, 57]. The splitting of the Ti $3d_{xy}$ and $3d_{xz/yz}$ orbitals is induced by the electrostatic doping and ionic relaxations at the interface. In the case of rare-earth nickelate films, the d_{z^2} hybrid interface state is represented by a large circular sheet centered at the Γ point, whereas the 5d electron pockets are empty and thus absent. The features at the Brillouin zone boundary are contributed by the planar Ni and Cu $3d_{x^2-y^2}$ orbitals.

We complete the discussion of the polarity-driven electronic reconstruction by contrasting the layer- and siteresolved charge differences as they arise for infinite-layer nickelates vs. cuprates in film geometry with respect to the corresponding bulk systems (Fig. 6). Both representative systems PrNiO₂/STO(001) and CaCuO₂/STO(001) show a depletion of electrons near the surface and a concomitant accumulation in the interfacial Ti layers, which constitutes the correlated q2DEG and rapidly decays into the substrate. The decay is paralleled by the decreasing ferroelectric-like displacements of the Ti ions reported above [Fig. 1(c)]. While the Ni sites show a loss of electrons throughout the film, the Cu sites exhibit a loss exclusively near the surface and a slight gain near the interface. Interestingly, the oxygen sublattice responds highly differently to the polar discontinuity in nickelate vs. cuprate films: In the nickelate case, the oxygen sites largely gain charge as opposed to the Ni sites, i.e., some electrons are transferred from Ni to oxygen within each NiO_2 layer. In the cuprate case, the oxygen sites parallel the behavior observed at the Cu sites, so that charge is redistributed exclusively between BO_2 layers. This highlights the different degree of B 3d-O 2p hybridization in the two materials

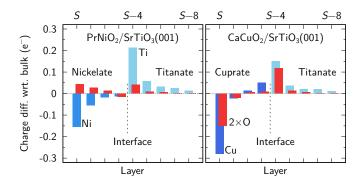


Figure 6. Layer-resolved charge difference in the representative systems $PrNiO_2/STO(001)$ vs. $CaCuO_2/STO(001)$ relative to the constituent bulk compounds, integrated at the Ni and Cu sites (dark blue), Ti sites (light blue), and in the corresponding basal oxygen sublattice (red). The highly distinct response of the latter in nickelates vs. cuprates reveals an intra-layer charge transfer in the nickelates in addition to the common charge transfer from the surface to the interface.

classes. In the substrate, the oxygen sites always gain charge, particularly for CaCuO₂. The loss at the surface is roughly twice as strong for CaCuO₂ as for PrNiO₂, consistent with the much larger electrostatic modulation (Table II, Figs. 2 and 3). Hence, we conclude that the charge redistribution in the systems is not simply proportional to the formal polarity mismatch between the infinite-layer film and the nonpolar substrate, but unravels a complex interplay of the emergent interface electronic structure and the screening characteristics of the film.

V. ROLE OF THE SUBSTRATE: NdNiO₂/NdGaO₃(001)

While most experiments on superconducting infinite-layer nickelates have been conducted on nonpolar STO(001) so far, further insight into the superconductivity mechanism could be gained by exchanging STO with a typical insulating substrate with naturally alternating formal charge of the consecutive pseudocubic (001) layers, for instance, LaGaO₃ (pseudocubic lattice constant: 3.90 Å) or NdGaO₃ (3.86 Å). The degree of compressive strain induced by these substrates is comparable to that exerted by STO (3.905 Å), whereas the lattice constants of typical aluminates such as LAO (3.79 Å) are considerably smaller. Exemplarily, Fig. 7(a) shows the optimized geometry and layer-resolved electronic structure of NdNiO₂/NdGaO₃(001). In this system, the interface Nd^{3+} layer is closer in formal charge to the $(NdO)^{1+}$ layers in the substrate, in contrast to the (SrO)⁰ layers in a STO substrate. Hence, while the formal polarity mismatch at the $Nd^{3+}/(GaO_2)^{1-}$ interface is even higher than at the STO(001) interface, the infinite-layer film shows a comparable electrostatic modulation. In contrast to STO, the NdGaO₃ substrate exhibits strong $a^-a^-c^+$ octahedral rotations that induce modest c^- rotations the NiO₂ plaquettes near the interface. NiO₂ buckling is observed exclusively at the surface, at variance with the nickelate films

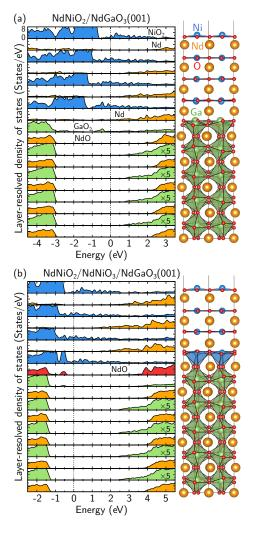


Figure 7. (a) In NdNiO₂/NdGaO₃(001), the completely filled Ga 3*d* shell of the substrate leads to physics fundamentally different from NdNiO₂/SrTiO₃(001) [19], characterized by the absence of the interfacial q2DEG, but retaining the depleted Nd 5*d* states in the infinite-layer film. In the layer-resolved density of states, the GaO₂ conduction band states have been enhanced for better visibility. (b) In the case of an oxidized interface layer, the band alignment changes from *n*- to *p*-type, at variance with NdNiO₂/SrTiO₃(001) which is always *n*-type [19].

grown on the STO(001) substrate (cf. Fig. 1). The completely filled Ga 3d shell of the substrate leads to fundamentally different behavior from NdNiO₂/SrTiO₃(001) [19], characterized by a quenched q2DEG, but retaining the depleted Nd 5d states, i.e., a cuprate-like electronic structure in the nickelate film. The Fermi energy is located ~ 0.7 eV below the conduction band of NdGaO₃, resulting in an *n*type electronic structure. In the case of an oxidized interface layer [formally (NdNiO₂)₃/(NdNiO₃)₁/NdGaO₃(001), Fig. 7(b)], the band alignment changes from *n*- to *p*-type, and the Fermi energy is now located ~ 1.2 eV above the valence band of NdGaO₃. This situation is in sharp contrast to NdNiO₂/SrTiO₃(001) with oxidized interface layer, which is *n*-type [19]. The oxygen vacancy formation energy

Table III. Emergence of interfacial q2DEGs for different perovskite and infinite-layer films on STO(001) and $NdGaO_3(001)$ as a function of the formal polarity mismatch at the interface.

System	Interface polarity	q2DEG
LaAlO ₃ /SrTiO ₃ (001) [22, 23]	1 + / 0	yes
NdNiO ₃ /SrTiO ₃ (001) [19]	1 + / 0	no
$CaCuO_2/SrTiO_3(001)$	2 + / 0	yes
$SrCuO_2/SrTiO_3(001)$	2 + / 0	yes
NdNiO ₂ /SrTiO ₃ (001) [19]	3 + / 0	yes
$PrNiO_2/SrTiO_3(001)$	3 + / 0	yes
$LaNiO_2/SrTiO_3(001)$	3 + / 0	yes
$NdNiO_2/NdGaO_3(001)$	3+/1-	no

 $E_f = E_{\text{Nd/GaO}_2 \text{ interface}} - E_{\text{NdO/GaO}_2 \text{ interface}} + \frac{1}{2}E_{\text{O}_2}$ (oxygenrich limit) amounts to 3.8 eV and is hence lower than in NdNiO₂/SrTiO₃(001) (4.1 eV [19]), which may facilitate a complete reduction of the nickelate film during the topotactic reaction.

Table III compiles results for the q2DEG formation in different perovskite and infinite-layer systems (at 4 ML film thickness) as a function of the formal polarity mismatch at the interface and puts them into an interesting context. In the paradigmatic band insulator system LAO/STO(001), a polarity mismatch of 1+/0 is sufficient to drive the emergence of a q2DEG. In contrast, NdNiO₃/STO(001) does not develop a q2DEG despite having equal interface polarity, owing to metallic screening in the film. The further increased interface polarity in the infinite-layer cuprates (2+/0) and nickelates (3+/0) on STO(001) leads to the emergence of a very pronounced q2DEG despite the metallic screening present in particular in the nickelates. Replacing the nonpolar STO substrate with polar NdGaO₃ quenches the q2DEG entirely due to the closed Ga 3*d* shell.

VI. SUMMARY

The impact of interface polarity on the structural properties electronic of $PrNiO_2/SrTiO_3(001)$, and $LaNiO_2/SrTiO_3(001)$, $CaCuO_2/SrTiO_3(001)$, and SrCuO₂/SrTiO₃(001) was investigated by performing first-principles calculations in film geometry including a Coulomb repulsion term. Similar to NdNiO₂/SrTiO₃(001), polar discontinuity drives the emergence of a quasi-twodimensional electron gas (q2DEG) at the interface in all cases due to the occupation of the Ti 3d conduction band that is accompanied by substantial ferroelectric-like displacements of the Ti ions. Despite their comparable electronic structure in the bulk, the higher polarity mismatch at the interface of infinite-layer nickelates vs. cuprates to the nonpolar $SrTiO_3(001)$ substrate enhances the q2DEG carrier density

for the nickelate films. In addition, we found a strong dependence of the carrier density on the rare-earth ion in the nickelate films, being larger for PrNiO₂ and NdNiO₂ than for LaNiO₂. This difference in carrier density could affect the superconducting properties of the q2DEG itself. On the other hand, the depletion of the self-doping rare-earth 5dstates enhances the similarity of nickelate and cuprate Fermi surfaces in film geometry, except for a 5d-3d hybrid interface state present for nickelates. The resulting single hole in the Ni and Cu $3d_{x^2-y^2}$ orbitals is modulated throughout the infinite-layer films due to electrostatic doping, which turns out to be twice as strong in cuprates as in nickelates, contrary to expectations from the formal polarity mismatch. These results highlight similarities, but also fundamental differences between infinite-layer nickelates and cuprates, and provide clues as to why nickelate superconductivity is so far exclusively observed in film geometry. Finally, we explored $NdNiO_2$ films grown on a polar $NdGaO_3(001)$ substrate, and showed that no q2DEG emerges at the interface, while simultaneously the Nd 5d states in the film are depleted. This promotes NdGaO₃(001) as interesting substrate that may provide deeper insight into the superconductivity mechanism in infinite-layer nickelates.

VII. ACKNOWLEDGMENTS

This work was supported by the German Research Foundation (Deutsche Forschungsgemeinschaft, DFG) within the SFB/TRR 80 (Projektnummer 107745057), Project No. G3. Computing time was granted by the Center for Computational Sciences and Simulation of the University of Duisburg-Essen (DFG Grants No. INST 20876/209-1 FUGG and No. INST 20876/243-1 FUGG) and by the Leibniz-Rechenzentrum, Garching bei München (Grant No. pr87ro).

Appendix: Orbital contributions to the electronic structure

In order to disentangle the different orbital contributions to the electronic structure shown in Fig. 3, Fig. 8 displays a selection of orbital- and layer-resolved band structures for the representative systems $PrNiO_2/STO(001)$ and $CaCuO_2/STO(001)$. Similar to the bulk, the Ni and Cu $3d_{z^2}$ and t_{2g} states (exemplarily, the $3d_{xy}$ orbitals are shown) are completely occupied in both nickelate and cuprate films. The resulting single hole in the Ni and Cu $3d_{x^2-y^2}$ orbitals is modulated throughout the infinite-layer films due to electrostatic doping. The hybrid interface state formed by Ni $3d_{z^2}$, Ti $3d_{z^2}$, and the rare-earth $5d_{z^2}$ states appears exclusively for nickelate films. At the interface, the emerging q2DEG is constituted predominantly by Ti $3d_{xy}$ states.

 D. Li, K. Lee, B. Y. Wang, M. Osada, S. Crossley, H. R. Lee, Y. Cui, Y. Hikita, and H. Y. Hwang, Superconductivity in an

infinite-layer nickelate, Nature 572, 624 (2019).

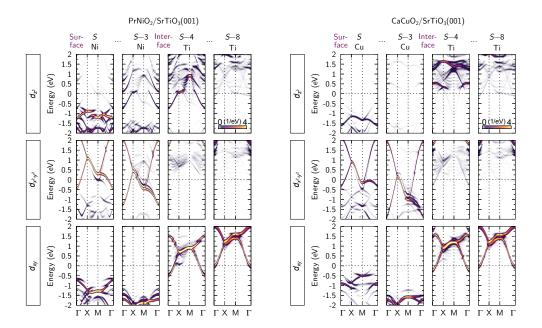


Figure 8. Orbital- and layer-resolved band structures (cf. Fig. 3) of the representative systems $PrNiO_2/STO(001)$ and $CaCuO_2/STO(001)$. Projections on Ni, Cu, and Ti sites in selected layers near the surface, the interface, and deep within the STO(001) substrate are shown.

- [2] D. Li, B. Y. Wang, K. Lee, S. P. Harvey, M. Osada, B. H. Goodge, L. F. Kourkoutis, and H. Y. Hwang, Superconducting dome in Nd_{1-x}Sr_xNiO₂ infinite layer films, Phys. Rev. Lett. 125, 027001 (2020).
- [3] M. Osada, B. Y. Wang, B. H. Goodge, K. Lee, H. Yoon, K. Sakuma, D. Li, M. Miura, L. F. Kourkoutis, and H. Y. Hwang, A superconducting praseodymium nickelate with infinite layer structure, Nano Lett. 20, 5735 (2020).
- [4] Y. Nomura, M. Hirayama, T. Tadano, Y. Yoshimoto, K. Nakamura, and R. Arita, Formation of a two-dimensional singlecomponent correlated electron system and band engineering in the nickelate superconductor NdNiO₂, Phys. Rev. B 100, 205138 (2019).
- [5] P. Jiang, L. Si, Z. Liao, and Z. Zhong, Electronic structure of rare-earth infinite-layer $RNiO_2(R = La, Nd)$, Phys. Rev. B **100**, 201106 (2019).
- [6] G. A. Sawatzky, Superconductivity seen in a non-magnetic nickel oxide, Nature 572, 592 (2019).
- [7] H. Sakakibara, H. Usui, K. Suzuki, T. Kotani, H. Aoki, and K. Kuroki, Model Construction and a Possibility of Cupratelike Pairing in a New d⁹ Nickelate Superconductor (Nd, Sr)NiO₂, Phys. Rev. Lett. **125**, 077003 (2020).
- [8] M. Jiang, M. Berciu, and G. A. Sawatzky, Critical nature of the Ni spin state in doped NdNiO₂, Phys. Rev. Lett. **124**, 207004 (2020).
- [9] A. S. Botana and M. R. Norman, Similarities and differences between LaNiO₂ and CaCuO₂ and implications for superconductivity, Phys. Rev. X 10, 011024 (2020).
- [10] M. Kitatani, L. Si, O. Janson, R. Arita, Z. Zhong, and K. Held, Nickelate superconductors—a renaissance of the oneband Hubbard model, npj Quantum Materials 5, 59 (2020).
- [11] L. Si, W. Xiao, J. Kaufmann, J. M. Tomczak, Y. Lu, Z. Zhong, and K. Held, Topotactic hydrogen in nickelate superconductors and akin infinite-layer oxides ABO₂, Phys. Rev. Lett. **124**, 166402 (2020).
- [12] M.-Y. Choi, W. E. Pickett, and K.-W. Lee, Fluctuationfrustrated flat band instabilities in NdNiO₂, Phys. Rev. Re-

search 2, 033445 (2020).

- [13] F. Lechermann, Late transition metal oxides with infinite-layer structure: Nickelates versus cuprates, Phys. Rev. B 101, 081110 (2020).
- [14] M. Hirayama, T. Tadano, Y. Nomura, and R. Arita, Materials design of dynamically stable d^9 layered nickelates, Phys. Rev. B **101**, 075107 (2020).
- [15] X. Wu, D. Di Sante, T. Schwemmer, W. Hanke, H. Y. Hwang, S. Raghu, and R. Thomale, Robust $d_{x^2-y^2}$ -wave superconductivity of infinite-layer nickelates, Phys. Rev. B **101**, 060504 (2020).
- [16] F. Bernardini and A. Cano, Stability and electronic properties of LaNiO₂/SrTiO₃ heterostructures, Journal of Physics: Materials 3, 03LT01 (2020).
- [17] Q. Li, C. He, J. Si, X. Zhu, Y. Zhang, and H.-H. Wen, Absence of superconductivity in bulk Nd_{1-x}Sr_xNiO₂, Communications Materials 1, 16 (2020).
- [18] M.-Y. Choi, K.-W. Lee, and W. E. Pickett, Role of 4*f* states in infinite-layer NdNiO₂, Phys. Rev. B **101**, 020503 (2020).
- [19] B. Geisler and R. Pentcheva, Fundamental difference in the electronic reconstruction of infinite-layer versus perovskite neodymium nickelate films on SrTiO₃(001), Phys. Rev. B 102, 020502(R) (2020).
- [20] A. Ohtomo and H. Y. Hwang, A high-mobility electron gas at the LaAlO3/SrTiO3 heterointerface, Nature 427, 423 (2004).
- [21] N. Nakagawa, H. Y. Hwang, and D. A. Muller, Why some interfaces cannot be sharp, Nat. Mater. 5, 204 (2006).
- [22] S. Thiel, G. Hammerl, A. Schmehl, C. W. Schneider, and J. Mannhart, Tunable quasi-two-dimensional electron gases in oxide heterostructures, Science 313, 1942 (2006).
- [23] R. Pentcheva and W. E. Pickett, Avoiding the polarization catastrophe in LaAlO₃ overlayers on SrTiO₃(001) through polar distortion, Phys. Rev. Lett. **102**, 107602 (2009).
- [24] N. Reyren, S. Thiel, A. D. Caviglia, L. F. Kourkoutis, G. Hammerl, C. Richter, C. W. Schneider, T. Kopp, A.-S. Rüetschi, D. Jaccard, M. Gabay, D. A. Muller, J.-M. Triscone, and J. Mannhart, Superconducting interfaces between insulating ox-

ides, Science 317, 1196 (2007).

- [25] W. Kohn and L. J. Sham, Self-consistent equations including exchange and correlation effects, Phys. Rev. 140, A1133 (1965).
- [26] P. Giannozzi, S. Baroni, N. Bonini, M. Calandra, R. Car, C. Cavazzoni, D. Ceresoli, G. L. Chiarotti, M. Cococcioni, I. Dabo, A. Dal Corso, S. de Gironcoli, S. Fabris, G. Fratesi, R. Gebauer, U. Gerstmann, C. Gougoussis, A. Kokalj, M. Lazzeri, L. Martin-Samos, N. Marzari, F. Mauri, R. Mazzarello, S. Paolini, A. Pasquarello, L. Paulatto, C. Sbraccia, S. Scandolo, G. Sclauzero, A. P. Seitsonen, A. Smogunov, P. Umari, and R. M. Wentzcovitch, QUANTUM ESPRESSO: a modular and open-source software project for quantum simulations of materials, J. Phys.: Condens. Matter 21, 395502 (2009).
- [27] J. P. Perdew, K. Burke, and M. Ernzerhof, Generalized gradient approximation made simple, Phys. Rev. Lett. 77, 3865 (1996).
- [28] J. P. Perdew, A. Ruzsinszky, G. I. Csonka, O. A. Vydrov, G. E. Scuseria, L. A. Constantin, X. Zhou, and K. Burke, Restoring the density-gradient expansion for exchange in solids and surfaces, Phys. Rev. Lett. **100**, 136406 (2008).
- [29] M. Verma, B. Geisler, and R. Pentcheva, Effect of confinement and octahedral rotations on the electronic, magnetic, and thermoelectric properties of correlated $SrXO_3/SrTiO_3(001)$ superlattices (X = V, Cr, or Mn), Phys. Rev. B 100, 165126 (2019).
- [30] L. Chiodo, L. A. Constantin, E. Fabiano, and F. Della Sala, Nonuniform scaling applied to surface energies of transition metals, Phys. Rev. Lett. 108, 126402 (2012).
- [31] L. A. Constantin, Simple effective interaction for dimensional crossover, Phys. Rev. B 93, 121104 (2016).
- [32] V. I. Anisimov, I. V. Solovyev, M. A. Korotin, M. T. Czyżyk, and G. A. Sawatzky, Density-functional theory and NiO photoemission spectra, Phys. Rev. B 48, 16929 (1993).
- [33] M. Cococcioni and S. de Gironcoli, Linear response approach to the calculation of the effective interaction parameters in the LDA + U method, Phys. Rev. B 71, 035105 (2005).
- [34] J. Liu, M. Kargarian, M. Kareev, B. Gray, P. J. Ryan, A. Cruz, N. Tahir, Y.-D. Chuang, J. Guo, J. M. Rondinelli, J. W. Freeland, G. A. Fiete, and J. Chakhalian, Heterointerface engineered electronic and magnetic phases of NdNiO3 thin films, Nat. Commun. 4, 2714 (2013).
- [35] B. Geisler, A. Blanca-Romero, and R. Pentcheva, Design of *n*- and *p*-type oxide thermoelectrics in LaNiO₃/SrTiO₃(001) superlattices exploiting interface polarity, Phys. Rev. B 95, 125301 (2017).
- [36] F. Wrobel, B. Geisler, Y. Wang, G. Christiani, G. Logvenov, M. Bluschke, E. Schierle, P. A. van Aken, B. Keimer, R. Pentcheva, and E. Benckiser, Digital modulation of the nickel valence state in a cuprate-nickelate heterostructure, Phys. Rev. Materials 2, 035001 (2018).
- [37] B. Geisler and R. Pentcheva, Confinement- and straininduced enhancement of thermoelectric properties in LaNiO₃/LaAlO₃(001) superlattices, Phys. Rev. Materials 2, 055403 (2018).
- [38] B. Geisler and R. Pentcheva, Inducing *n* and *p*-type thermoelectricity in oxide superlattices by strain tuning of orbitalselective transport resonances, Phys. Rev. Applied 11, 044047 (2019).
- [39] Z. Zhong, G. Koster, and P. J. Kelly, Prediction of thickness limits of ideal polar ultrathin films, Phys. Rev. B 85, 121411 (2012).
- [40] D. Vanderbilt, Soft self-consistent pseudopotentials in a generalized eigenvalue formalism, Phys. Rev. B 41, 7892 (1990).
- [41] B. Geisler, P. Kratzer, and V. Popescu, Interplay of growth mode and thermally induced spin accumulation in epitaxial

Al/Co₂TiSi/Al and Al/Co₂TiGe/Al contacts, Phys. Rev. B **89**, 184422 (2014).

- [42] B. Geisler and P. Kratzer, Spincaloric properties of epitaxial Co₂MnSi/MgO/Co₂MnSi magnetic tunnel junctions, Phys. Rev. B 92, 144418 (2015).
- [43] B. Geisler and P. Kratzer, Adsorption and dissociation of iron phthalocyanine on H/Si(111): Impact of van der Waals interactions and perspectives for subsurface doping, Phys. Rev. B 99, 155433 (2019).
- [44] F. Belviso, V. E. P. Claerbout, A. Comas-Vives, N. S. Dalal, F.-R. Fan, A. Filippetti, V. Fiorentini, L. Foppa, C. Franchini, B. Geisler, L. M. Ghiringhelli, A. Groß, S. Hu, J. Íñiguez, S. K. Kauwe, J. L. Musfeldt, P. Nicolini, R. Pentcheva, T. Polcar, W. Ren, F. Ricci, F. Ricci, H. S. Sen, J. M. Skelton, T. D. Sparks, A. Stroppa, A. Urru, M. Vandichel, P. Vavassori, H. Wu, K. Yang, H. J. Zhao, D. Puggioni, R. Cortese, and A. Cammarata, Viewpoint: Atomic-scale design protocols toward energy, electronic, catalysis, and sensing applications, Inorg. Chem. 58, 14939 (2019).
- [45] B. Geisler and R. Pentcheva, Competition of defect ordering and site disproportionation in strained LaCoO₃ on SrTiO₃(001), Phys. Rev. B 101, 165108 (2020).
- [46] P. E. Blöchl, Projector augmented-wave method, Phys. Rev. B 50, 17953 (1994).
- [47] H. J. Monkhorst and J. D. Pack, Special points for brillouinzone integrations, Phys. Rev. B 13, 5188 (1976).
- [48] M. Methfessel and A. T. Paxton, High-precision sampling for Brillouin-zone integration in metals, Phys. Rev. B 40, 3616 (1989).
- [49] M. Hayward and M. Rosseinsky, Synthesis of the infinite layer Ni(I) phase NdNiO_{2+x} by low temperature reduction of NdNiO₃ with sodium hydride, Solid State Sci. **5**, 839 (2003).
- [50] M. A. Hayward, M. A. Green, M. J. Rosseinsky, and J. Sloan, Sodium hydride as a powerful reducing agent for topotactic oxide deintercalation: Synthesis and characterization of the Nickel(I) oxide LaNiO2, J. Am. Chem. Soc. 121, 8843 (1999).
- [51] N. Kobayashi, Z. Hiroi, and M. Takano, Compounds and phase relations in the SrO-CaO-CuO system under high pressure, J. Solid State Chem. 132, 274 (1997).
- [52] Z. Zhang, S. Soltan, H. Schmid, H.-U. Habermeier, B. Keimer, and U. Kaiser, Revealing the atomic and electronic structure of a SrTiO3/LaNiO3/SrTiO3 heterostructure interface, J. Appl. Phys. 115, 103519 (2014).
- [53] J. Hwang, J. Son, J. Y. Zhang, A. Janotti, C. G. Van de Walle, and S. Stemmer, Structural origins of the properties of rare earth nickelate superlattices, Phys. Rev. B 87, 060101 (2013).
- [54] R. Pentcheva and W. E. Pickett, Ionic relaxation contribution to the electronic reconstruction at the *n*-type LaAlO₃/SrTiO₃ interface, Phys. Rev. B 78, 205106 (2008).
- [55] R. Pentcheva, M. Huijben, K. Otte, W. E. Pickett, J. E. Kleibeuker, J. Huijben, H. Boschker, D. Kockmann, W. Siemons, G. Koster, H. J. W. Zandvliet, G. Rijnders, D. H. A. Blank, H. Hilgenkamp, and A. Brinkman, Parallel electron-hole bilayer conductivity from electronic interface reconstruction, Phys. Rev. Lett. **104**, 166804 (2010).
- [56] B. Himmetoglu, A. Janotti, H. Peelaers, A. Alkauskas, and C. G. Van de Walle, First-principles study of the mobility of SrTiO₃, Phys. Rev. B **90**, 241204 (2014).
- [57] C. Chen, J. Avila, E. Frantzeskakis, A. Levy, and M. C. Asensio, Observation of a two-dimensional liquid of Fröhlich polarons at the bare SrTiO3 surface, Nat. Commun. 6, 8585 (2015).