β -decay of ⁶¹V and its Role in Cooling Accreted Neutron Star Crusts

W.-J. Ong,^{1,2,3,*} E. F. Brown,^{2,3,4,5} J. Browne,^{2,3} S. Ahn,^{6,4} K. Childers,^{7,3} B. P. Crider,⁸

A. C. Dombos,^{2,3,4} S. S. Gupta,⁹ G. W. Hitt,¹⁰ C. Langer,¹¹ R. Lewis,^{7,3} S. N. Liddick,^{7,3}

S. Lyons,^{3,4} Z. Meisel,^{12,4} P. Möller,^{13,4} F. Montes,^{3,4} F. Naqvi,^{3,4,14} J. Pereira,^{3,4} C. Prokop,¹⁵ D. Richman,^{2,15} H. Schatz,^{2,3,4} K. Schmidt,^{3,4,†} and A. Spyrou^{2,3,4}

¹Nuclear and Chemical Sciences Division, Lawrence Livermore National Laboratory, Livermore, CA 94550, USA

²Department of Physics and Astronomy, Michigan State University, East Lansing, MI 48824, USA

³National Superconducting Cyclotron Laboratory, East Lansing, MI 48824, USA

⁴ Joint Institute for Nuclear Astrophysics – Center for the Evolution of the Elements,

Michigan State University, East Lansing, MI 48824, USA

⁵Department of Computational Mathematics, Science, and Engineering,

Michigan State University, East Lansing, MI 48824, USA

⁶Cylotron Institute, Texas A&M University, College Station, TX 77843, USA

⁷Department of Chemistry, Michigan State University, East Lansing, MI 48824, USA

⁸Department of Physics and Astronomy, Mississippi State University, Mississippi State, MS 39762, USA

⁹Indian Institute of Technology Ropar, Nangal Road, Rupnagar (Ropar), Punjab 140 001, India

¹⁰Department of Physics and Engineering Science,

Coastal Carolina University, Conway, SC 29528, USA

¹¹Institute for Applied Physics, Goethe-University Frankfurt a. M., Frankfurt am Main 60438, Germany

¹²Department of Physics and Astronomy, Ohio University, Athens, OH 45701, USA

¹³ Theoretical Division, Los Alamos National Laboratory, Los Alamos, NM 87545, USA

¹⁴Department of Physics & Astrophysics, University of Delhi, Delhi 110007, India

¹⁵Los Alamos National Laboratory, Los Alamos, NM 87545, USA

(Dated: January 12, 2021)

The interpretation of observations of cooling neutron star crusts in quasi-persistent X-ray transients is affected by predictions of the strength of neutrino cooling via crust Urca processes. The strength of crust Urca neutrino cooling depends sensitively on the electron-capture and β -decay ground-state to ground-state transition strengths of neutron-rich rare isotopes. Nuclei with mass number A = 61 are predicted to be among the most abundant in accreted crusts, and the last remaining experimentally undetermined ground-state to ground-state transition strength was the β -decay of ⁶¹V. This work reports the first experimental determination of this transition strength, a ground-state branching of $8.1^{+2.2}_{-2.0}$ %, corresponding to a log ft value of $5.5^{+0.2}_{-0.2}$. This result was achieved through the measurement of the β -delayed γ rays using the total absorption spectrometer SuN and the measurement of the β -delayed neutron branch using the neutron long counter system NERO at the National Superconducting Cyclotron Laboratory at Michigan State University. This method helps to mitigate the impact of the Pandemonium effect in extremely neutron-rich nuclei on experimental results. The result implies that A = 61 nuclei do not provide the strongest cooling in accreted neutron star crusts as expected by some predictions, but that their cooling is still larger compared to most other mass numbers. Only nuclei with mass numbers 31, 33, and 55 are predicted to be cooling more strongly. However, the theoretical predictions for the transition strengths of these nuclei are not consistently accurate enough to draw conclusions on crust cooling. With the experimental approach developed in this work all relevant transitions are within reach to be studied in the future.

X-ray observations of the cooling of transiently accreting neutron stars provide insights into the properties of the star. In quasi-persistent systems where accretion turns off for years, long-term observations reveal the thermal profile of the crust, which probes heat capacity and heat-transport properties of dense matter (see [1] for a recent review). The crust, an outer layer where the nuclei are arranged in a lattice, is built up from the hot ashes of thermonuclear X-ray bursts that occur on the surface of the neutron star during the accretion phase [2, 3]. These ashes are incorporated into the neutron star crust by ongoing accretion and converted into increasingly neutron-rich species through electron captures that occur when the Fermi energy of the degenerate electrons exceeds the electron-capture energy thresholds [4–10]. It has been shown that under realistic crust conditions at non-zero temperatures, the thermal elevation of electrons above the Fermi surface allows in some cases the reverse β -decay reactions to occur in addition to the electroncapture reactions [11]. The resulting cycle of alternating electron captures and β decays between the same pair of nuclei can lead to rapid neutrino cooling. If efficient, such a crust Urca process can impact the cooling behavior of the neutron star and has to be taken into account when interpreting X-ray observations of cooling neutron stars [12, 13].

Within an electron-capture sequence along an isobaric mass chain, strong Urca cooling occurs when there are strong ground-state to ground-state electron-capture and β -decay transitions, and when the subsequent electron capture to the A, Z-2 nucleus is blocked [11]. The abundance of nuclei with a certain mass number in the nuclear ashes of the X-ray bursts determines which mass chains are populated in the neutron star crust of a given system. Significant cooling is expected from Urca pairs in the A = 31,33 mass chains, due in part to their significant abundance in rp-process ashes [14]; however, the composition of the burst ashes in this mass region is uncertain as it depends on freezeout conditions and residual helium burning [15]. An important question addressed here is whether there is any significant cooling from the ashes of the rp-process, which predominantly produces nuclei in the A = 56-72 mass range [14-16]. The theoretical model to predict electron capture and β -decay transition strengths used in current crust models is the QRPA-fY [17, 18] owing to its ability to make consistent predictions for all relevant nuclei [19, 20]. QRPA-fY predicts A = 56to be the strongest cooling isobaric chain, but recent experimental and theoretical results have shown that this mass chain does not in fact cool at all [21]. Based on the composition of the rp-process ashes, this leaves the odd A chains A = 55, 57, 59, 61, 63, 65 (the most abundant odd-A ashes) as predicted candidates for Urca cooling transitions. In order to ascertain whether the most common accreted neutron star crusts from mixed H/He bursts exhibit significant crust Urca cooling, and to quantify the neutrino cooling rates, it is important to experimentally constrain the ground-state to ground-state transitions in these mass chains. We present here an experimental approach to provide such constraints, and apply it to the A = 61 mass chain for the first time.

Of all the relevant odd-A nuclides in X-ray burst ashes, A = 61 nuclei are second most abundant (after A = 65). It has also been shown that within the uncertainty of the ${}^{61}\text{Ga}(p,\gamma){}^{62}\text{Ge}$ reaction rate in X-ray burst models, A = 61 could even be the most dominant constituent in the rp-process ash [14]. Of the four relevant electron-capture transitions in this mass chain that are located in the outer crust, experiments in the β decay direction have established ground-state to groundstate transitions for the first three, with strengths of log $ft_{\beta}(^{61}\text{Fe}) \geq 7.1$ [22], log $ft_{\beta}(^{61}\text{Mn}) = 5.02(3)$ [23], and log $ft_{\beta}(^{61}\text{Cr}) = 5.1(2)$ [24]. Given these transition strengths and the smaller electron-capture Q-values, Urca cooling in the A = 61 chain occurs, but is relatively weak. However, for the fourth electron capture from ^{61}Cr to ⁶¹V, an allowed ground-state to ground-state transition is also possible when considering selection rules and the estimated ground-state spins for ${}^{61}Cr$ (5/2⁻) and ${}^{61}V$ (3/2⁻). QRPA-fY theory does not predict a ground-state to ground-state electron-capture transition (the lowest-lying transition from the ground state is predicted to a state with 3 MeV excitation energy in 61 V). However, QRPA-fY does predict a strong transition (log

ft=4.35) in the β -decay direction from ⁶¹V to a low-lying state with an excitation energy of just 10 keV in ⁶¹Cr. Within the theoretical uncertainties this excitation energy would be consistent with the ground state. If indeed there were a strong ground-state to ground-state transition with log ft=4.35, A = 61 would become the most important Urca cooling chain for rp-process ashes, even without a larger A = 61 abundance from a lower than predicted ⁶¹Ga(p, γ)⁶²Ge reaction rate in X-ray bursts. In the β -decay direction, such a strong transition would still be compatible with the experimentally determined 48.3 ms half-life [25] within the relatively large Q-value uncertainties of 12.0±0.9 MeV [26] but would require a > 65% ground-state to ground-state branching for the decay.

Previous β -delayed γ -spectroscopy studies of ⁶¹V using an array of high-purity germanium detectors deduced an upper limit for the β -decay branch to the ground state of 61 Cr of 40% [27]. This corresponds to a lower limit on the log ft value of 4.6, still a very strong Urca cycle. This limit was obtained from identifying transitions to 12 excited states and determining the corresponding β decay feeding intensities. This level scheme is incomplete, as only states up to 2.26 MeV were identified, while the β -decay Q-value is ≈ 12 MeV, and it is likely that the deduced β -decay feeding intensities reported were subject to the Pandemonium effect [28]. Here, we report the first determination of the β decay branch of ⁶¹V to the ground state and use an experimental approach that combines use of the total absorption γ -spectrometer SuN [29] and the neutron detector NERO [30]. With its high summing efficiency, SuN is capable of detecting even very weak γ -emitting transitions in ⁶¹Cr fed by the β decay of ⁶¹V. This avoids the Pandemonium effect and enables accurate determination of all feeding intensities. NERO was used to determine the total β -delayed neutron emission branch, including the transition to the ground state of 60 Cr that cannot be determined through γ -ray detection. The ground-state to ground-state branch is extracted from the total number of decays by accounting for the β -delayed γ branchings to all exited states above and below the neutron separation energy in 61 Cr and the β -delayed neutron branch to ⁶⁰Cr measured with NERO.

The experiment was performed at the National Superconducting Cyclotron Laboratory (NSCL) at Michigan State University. ⁶¹V was produced as part of a mixed secondary beam (36% ⁶¹V) by impinging a ⁸²Se primary beam (140 MeV/u, 35 pnA) on a 352 mg/cm² Be target and purifying the ensuing fragment beam with the A1900 fragment separator [31]. The secondary beam was transported to the experimental end station where it was implanted into a double-sided Si strip detector (DSSD) at a total rate of \approx 80 pps. An Si PIN detector upstream of the DSSD was used to characterize incoming beam particles by recording energy loss and the time of flight from the A1900 scintillator.

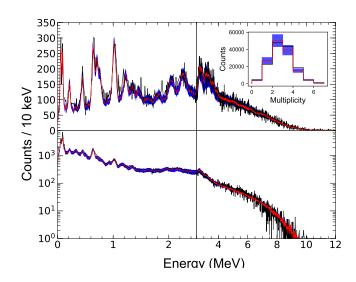


FIG. 1. Experimental (black) and fitted (red) total absorption spectrum (top), singles spectrum (bottom), and multiplicity distribution of the detector segment (inset). The 1- σ error band of the fit is shown in blue. The high-energy tail in the total absorption spectrum is due to a combination of the highenergy β particles from low-energy entry states entering SuN and γ -decay cascades from high-energy entry states.

The experiment was carried out in two parts: In the first part $\approx 160,000^{-61}$ V ions were implanted into a DSSD that was part of the NSCL Beta Counting System [32] located in the center of the NERO neutron detector to detect β -delayed neutrons in coincidence with β -particles detected by the DSSD following an ion implantation. In the second part of the experiment, approximately one million ⁶¹V ions were implanted into a mini DSSD located at the target position of the SuN γ -ray detector to detect β -delayed γ rays in coincidence with β particles. The measured half-life of ⁶¹V was 48±1 ms, in agreement with previously measured values [27, 33–37].

A branching for β -delayed neutron emission $P_{\rm n} = 14.5 \pm 2.0 \%$ was determined from the number of neutrons detected in delayed coincidence with an implantation of a 61 V beam particle. This is consistent with $P_{\rm n} > 12 \%$ independently determined from the SuN data, which contains peaks from the γ decay of the β -delayed neutron daughter 60 Cr.

For the SuN measurement, the energies deposited by all β -delayed γ rays emitted in coincidence with each detected β decay were summed together to create the total absorption spectrum shown in Fig. 1. The β -feeding intensity to each state in ⁶¹Cr is related to the background corrected area of the total absorption peak at the excitation energy of the state. The total absorption spectrum shows peaks for all previously identified states [27], but no additional isolated states were identified owing to the limited resolution of SuN and background from summing with β -particles. Nevertheless, the total absorption spectrum records the feeding of all additional states. To extract this information we followed the analysis described in [38, 39]. Templates of the total absorption spectra for β decays to states in ⁶¹Cr and β -delayed neutron emission to states in ⁶⁰Cr are generated using GEANT4 simulations. In addition to transitions to individual states, transitions to unknown levels above 2.26 MeV are treated as a quasi-continuum, with pseudolevels inserted every 50 keV up to 3.2 MeV, every 100 keV up to 3.95 MeV and every 200 keV up to the *Q*-value of 12.0 (0.9) MeV [26], following the resolution of the SuN detector.

Because the γ -ray summing efficiency is less than 100% there is a remaining dependency of the total absorption spectrum on the detailed γ -ray cascade emitted following the β -decay feeding of a state. For the individual states in the known level scheme, the cascade branchings were determined using spectra of individual segments of SuN. For the quasi-continuum states, the statistical code DICEBOX [40] was used, with input parameters for the nuclear level density and γ -ray strength functions taken from the RIPL-3 database [41]. The measured total absorption and γ -ray singles spectra were then simultaneously fitted as a linear combination of all templates. The β -decay transition strengths, including the β -delayed neutron emission feeding, are then the normalized fit coefficients. Fig. 1 shows the good agreement of the template fit with the measured spectrum as well as the γ -ray multiplicity distribution. The χ^2 values per degree of freedom are 1.26, 3.53 and 1.31 for the total absorption spectrum, the singles spectrum, and the combined data, respectively. The resulting β -feeding intensities are listed in Tab. I. The inferred feedings of low lying states from [25, 27] (right column in Tab. I) are systematically larger because of missed transitions from higher-lying states. The significant feeding to states above the previously highest-known 2.26 MeV state inferred from our measurement also allows us to deduce a value, instead of an upper limit, for the feeding of the ground state.

To assess the error in the β -feeding intensities extracted from the fit, a Monte Carlo bootstrap study [42] was performed with 100,000 drawn samples of synthetic data (greater than the validity sample number metric $n\ln(n) \approx 18,000$ in this case) which were then re-fit to the same set of templates as the data using the same χ^2 minimization procedure. The resultant distribution for each of the parameters was then used to determine the error in each parameter. Additionally, the impact of the uncertainty in the β -decay Q-value on the extracted β -feeding intensities was investigated by repeating the fit over the range of the uncertainty of the Q-value by varying the maximum energy of the pseudolevels included. The impact of Q-value uncertainties was found to be negligible compared to the error from the fit, as the feeding of the states with the highest excitation energy is relatively weak. Finally, the systematic uncertainty associated with

TABLE I. List of β -feeding intensities from this work (left column) to the identified states in the ⁶¹Cr excitation scheme from [27], and the corresponding apparent β feedings deduced by [25] from [27] (right column). The errors given here reflect both the statistical and systematic errors.

State (keV)	This work $(\%)$	Suchyta et al. [25, 27] (%)
0	$8.1^{+2.2}_{-2.0}$	<40
65	$2.9^{+0.4}_{-0.4}$	6.0(1.2)
97	$2.1_{-0.4}^{+0.4}$	10 (6)
224	$2.0^{+0.3}_{-0.3}$	7.1(1.1)
402	$0.17\substack{+0.28 \\ -0.17}$	1.7 (0.5)
451	$3.0\substack{+0.3\\-0,4}$	5.7(0.7)
564	$0.26\substack{+0.25 \\ -0.21}$	1.5 (0.4)
632	0.0	1.7 (0.7)
716	$4.4_{-0.6}^{+0.6}$	6.1 (0.8)
774	$3.0\substack{+0.5\\-0.5}$	3.2(0.7)
1028	$8.9\substack{+0.6 \\ -0.6}$	8.4(0.8)
1233	$4.5_{-0.5}^{+0.5}$	1.4(0.3)
2055	$4.0_{-0.5}^{+0.4}$	2.2 (0.7)
2262	$5.8^{+0.7}_{-0.7}$	2.5 (0.8)
Quasi-continuum	36^{+9}_{-9}	-
$P_{\rm n}$	15^{+3}_{-2}	-

uncertainties in the input parameters for DICEBOX (such as the chosen models for the γ -ray strength function or level density), was assessed by repeating the χ^2 minimization procedure with new pseudolevel templates generated when using different DICEBOX inputs. About 50% of the final uncertainties are due to this systematic error.

Since the ft values also depend on the Q-value through the Fermi integral, the Q-value uncertainty was also incorporated into the total uncertainties in the ft values using Gaussian error propagation. The Q-value uncertainty is dominated by the mass uncertainty of 61 V ($\Delta M = -30506.429 \pm 894.234$ keV [26]). If this uncertainty were reduced to 100 keV, reasonably achievable by Penning trap measurements at radioactive beam facilities[43] in the future, it would reduce the deduced log ft uncertainties from ± 0.2 to ± 0.1 .

Fig. 2 compares the deduced B(GT) strengths from our work (assuming that all transitions are allowed) below the ⁶¹Cr neutron separation energy $S_n = 3.9 \pm 0.2$ MeV [26] with the strength distribution predicted by QRPAfY. The calculations use the moderate oblate deformation of $\epsilon_2 \approx -0.1$ predicted by the FRDM for ⁶¹V [44]. This would imply a ν [321]3/2⁻ ground state for ⁶¹Cr and a π [303]5/2⁻ ground state for ⁶¹V (e.g. [45]). Previous work had tentatively assigned ground-state spins and parities of 5/2⁻ for ⁶¹Cr and 3/2⁻ for ⁶¹V and explained these with a moderate prolate deformation [27]. Either scenario results in an allowed transition and is thus consistent with our data.

QRPA-fY correctly predicts a transition to around the ground state. However, this transition is to an excited state at 10 keV in ${}^{61}Cr$ and is therefore not included in the predicted electron-capture transitions on the ^{61}Cr ground state. Current crust models that only consider ground-state electron captures [10] therefore do not include a ⁶¹Cr⁻⁶¹V Urca cooling pair. This shows the importance of including low-lying excited parent states in electron-capture transitions. Overall, theory predicts significant strength at low excitation energies in line with experimental results, though the measured strength is more spread out than predicted, resulting in less strength near the ground state. The strength function above the neutron separation energy is probed by the measured P_n value. Here, the predicted value from QRPA-fY of 19%is in good agreement with our measured value of 14.5 \pm 2%. One reason for the more fragmented distribution of transition strengths seen in the experimental data is the contributions from different deformations. These contributions are not included in the QRPA-fY calculations, where it is assumed that the structure of the nucleus can be calculated at a precise single deformation. No standard, tested procedure to use superimposed states of different shape in the theory has yet been developed. This is consistent with previous work pointing out the importance of shape coexistence in describing nuclei in this region [46].

With our result we can now calculate the neutrino cooling from A = 61 nuclei in neutron star crusts solely using experimental data¹. To determine crust cooling for accreting neutron stars that exhibit rp-process bursts, we folded the calculated cooling rates in individual mass chains with the rp-process ash abundances from [14]. The result is shown in Fig. 3. Our deduced ground-state to ground-state log ft value of $5.5^{+0.2}_{-0.2}$ from this work is significantly higher than the theory value of 4.35 predicted for the lowest-lying transition by the QRPA-fY model and results in an Urca cooling rate slower by a factor of 14. It is consistent with the lower limit of 4.6 implied by the 40% upper limit of the ground-state to groundstate branch from [27]. Our most important conclusion

¹ The experimentally deduced log ft values for the ground-state to ground-state transitions in the other Urca pairs along the A = 61 mass chain may have, unlike our measurement, significant additional systematic uncertainties from the Pandemonium effect. The cooling contribution estimated from these other Urca pairs is therefore an upper limit.

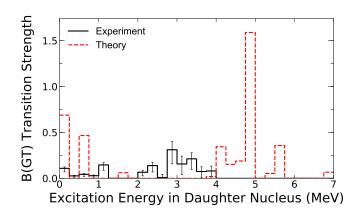


FIG. 2. B(GT) strength for the β -decay of ⁶¹V as function of excitation energy in the daughter nucleus, deduced from the γ -ray data from this work (solid black) and predicted by QRPA-fY (red, dashed). Note that γ -ray data can only provide the strength function up to the neutron separation energy of 3.9 MeV.

is that our result clearly rules out the large cooling contribution from A = 61 ashes predicted when employing the QRPA-fY ⁶¹V β -decay log ft value for the transition to the 10 keV state in ⁶¹Cr. Nevertheless we find that neutrino cooling from A = 61 is significantly larger than predicted when taking QRPA-fY ground-state to ground-state transitions at face value.

We also find that based on our results the ⁶¹Cr⁻⁶¹V Urca pair still makes the A = 61 mass chain one of the strongest cooling chains in accreted neutron star crusts (Fig. 3). Only A = 31, 33, and 55 nuclei are predicted to provide stronger neutrino cooling than A = 61. Reliable experimental data are still lacking for ground-state to ground-state transitions within those other isobaric chains. We note it was recently pointed out that neutron transfer reactions may alter the distribution of abundances across mass chains from the initial burst ashes distribution [47]. This may alter the relative weight of the individual mass chains in the ash composition. Taking this effect into account would require a significantly expanded reaction network with detailed sets of realistic ashes, which is under development but beyond the scope of this experimental paper. Our data on the ⁶¹Cr-⁶¹V Urca pair will be an important input in such future calculations.

In summary we have developed an experimental approach to infer β -decay ground-state to ground-state transition strengths for neutron-rich nuclei, and demonstrated the importance of such measurements to obtain reasonably accurate data on Urca cooling in accreted neutron star crusts. The Urca cooling from A = 61 nuclei can now be determined based on experimental data. It will be important to also investigate the strong predicted cooling in the A = 31, A = 33, and A = 55 mass chains.

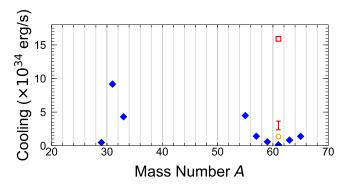


FIG. 3. The neutrino cooling contribution from individual mass chains for a neutron star crust made from rp-process ashes [14]. Predictions based on QRPA-fY (blue filled diamonds) are shown for the strongest cooling chains. For A = 61 we also show the QRPA-fY prediction when assuming the predicted 10 keV daughter state in ⁶¹Cr populated by the β -decay of ⁶¹V is in fact the ground state (red open square, see text for more discussion). The A = 61 cooling rates based on experimental transition strengths are shown without the contribution from the ⁶¹Cr-⁶¹V Urca pair studied in this work (orange circle) and with the new data on ⁶¹Cr-⁶¹V from this work (red error bar). Results shown are for a neutron star radius R = 12 km and a temperature T = 0.5 GK and will scale with R^2T^5 for different physical parameters.

In particular A = 55 is now the strongest predicted cooling mass chain within the mass range of the rp-process ashes. All relevant transitions in these mass chains are within reach for future studies with the experimental approach developed in this work.

We thank M. Emeric and A. Sonzogni for creating the LOGFT web tool. This work was conducted with the support of Michigan State University, the National Science Foundation under Grants PHY-1102511, PHY-1404442, PHY-1713857, PHY-1430152 (JINA Center for the Evolution of the Elements), and AST-1516969. It was additionally supported by the Department of Energy National Nuclear Security Administration through Award Numbers DE-NA-0003221 and DE-NA-0002132 and under the Nuclear Science and Security Consortium under Award Number(s) DE-NA0003180 and DE-NA0000979, and performed under the auspices of the U.S. Department of Energy by Lawrence Livermore National Laboratory under Contract DE-AC52-07NA27344. A. Spyrou would like to acknowledge support under NSF career grant PHY-1350234.

[1] Z. Meisel, A. Deibel, L. Keek, P. Shternin, and J. Elfritz,

^{*} ong10@llnl.gov

[†] Present Address: Institute of Radiation Physics, Helmholtz-Zentrum Dresden-Rossendorf, Dresden 01328, Germany

J. Phys. G: Nucl. Part. Phys. 45, 093001 (2018).

- [2] D. K. Galloway and L. Keek, ArXiv e-prints (2017), 1712.06227 [astro-ph.HE].
- [3] H. Schatz and K. E. Rehm, Nucl. Phys. A 777, 601 (2006).
- [4] G. Bisnovatyi-Kogan and V. Chechetkin, Soviet Physics Uspekhi 22, 89 (1979).
- [5] K. Sato, Prog. Theor. Phys. 62, 957 (1979).
- [6] P. Haensel and J. L. Zdunik, Astron. Astrophys. 227, 431 (1990).
- [7] S. S. Gupta, E. F. Brown, H. Schatz, P. Möller, and K.-L. Kratz, Astrophys. J. 662, 1188 (2007).
- [8] S. S. Gupta, T. Kawano, and P. Möller, Phys. Rev. Lett. 101, 231101 (2008).
- [9] P. Haensel and J. L. Zdunik, Astron. Astrophys. 480, 459 (2008).
- [10] R. Lau, M. Beard, S. S. Gupta, H. Schatz, *et al.*, Astrophys. J. **859**, 62 (2018).
- [11] H. Schatz, S. Gupta, P. Möller, M. Beard, E. F. Brown, A. T. Deibel, L. R. Gasques, W. R. Hix, L. Keek, R. Lau, A. W. Steiner, and M. Wiescher, Nature (London) 505, 62 (2014).
- [12] A. Deibel, Z. Meisel, H. Schatz, E. F. Brown, and A. Cumming, Astrophys. J. 831, 13 (2016).
- [13] Z. Meisel and A. Deibel, Astrophys. J. 837, 73 (2017).
- [14] R. H. Cyburt et al., Astrophys. J. 830, 55 (2016).
- [15] S. E. Woosley *et al.*, Astrophys. J.Suppl. **151**, 75 (2004).
- [16] J. José, F. Moreno, A. Parikh, and C. Iliadis, Astrophys. J.Suppl. 189, 204 (2010).
- [17] P. Möller and J. Randrup, Nucl. Phys. A 514, 1 (1990).
- [18] P. Möller, J. R. Nix, and K.-L. Kratz, At. Data Nucl. Data Tables 66, 131 (1997).
- [19] P. Möller, A. Sierk, T. Ichikawa, and H. Sagawa, Atomic Data and Nuclear Data Tables 109-110, 1 (2016).
- [20] P. Möller, M. R. Mumpower, T. Kawano, and W. D. Myers, Atomic Data and Nuclear Data Tables 125, 1 (2019).
- [21] Z. Meisel, S. George, et al., Phys. Rev. Lett. 115, 162501 (2015).
- [22] D. Ehrlich, Zeitschrift fur Physik 207, 268 (1967).
- [23] D. Radulov et al., Phys. Rev. C 88, 014307 (2013).
- [24] H. L. Crawford, P. F. Mantica, et al., Phys. Rev. C 79, 054320 (2009).
- [25] K. Zuber and B. Singh, Nucl. Data Sheets **125**, 1 (2015).
- [26] M. Wang, G. Audi, F. Kondev, W. Huang, S. Naimi, and X. Xu, Chinese Phys. C 41, 030003 (2017).
- [27] S. Suchyta, S. N. Liddick, et al., Phys. Rev. C 89, 034317 (2014).
- [28] J. Hardy, L. Carraz, B. Jonson, and P. Hansen, Phys. Lett. B 71, 307 (1977).
- [29] A. Simon, S. J. Quinn, A. Spyrou, et al., Nucl. Instrum. Meth. A 703, 16 (2013).
- [30] J. Pereira, P. Hosmer, G. Lorusso, P. Santi, et al., Nucl.

Instrum. Meth. A 618, 275 (2010).

- [31] D. J. Morrissey, B. M. Sherrill, M. Steiner, A. Stolz, and I. Wiedenhoever, Nucl. Instrum. Meth. B 204, 90 (2003).
- [32] J. Prisciandaro, A. Morton, and P. Mantica, Nucl. Instrum. Meth. A 505, 140 (2003).
- [33] O. Sorlin, C. Donzaud, et al., Nucl. Phys. A 660, 3 (1999).
- [34] O. Sorlin, C. Donzaud, F. Nowacki, et al., Eur. Phys. J. A 16, 55 (2003).
- [35] L. Gaudefroy, O. Sorlin, C. Donzaud, et al., Eur. Phys. J. A 23, 41 (2005).
- [36] J. M. Daugas, I. Matea, J.-P. Delaroche, M. Pfützner, M. Sawicka, *et al.*, Phys. Rev. C 83, 054312 (2011).
- [37] I. Matea, Decroissance β et moments magnetiques comme outils pour sonder la structure nucleaire. Etude des noyaux riches en neutrons autour de N=40, Ph.D. thesis, Universite de Caen, France (2002).
- [38] A. Dombos, D.-L. Fang, A. Spyrou, S. Quinn, A. Simon, et al., Phys. Rev. C 93, 064317 (2016).
- [39] W. J. Ong, Quantifying the Urca Cooling Impact of Mass 61 Nuclei in X-Ray Bursting Systems, Ph.D. thesis, Michigan State University (2018).
- [40] F. Bečvář, Nucl. Instrum. Meth. A 417, 434 (1998).
- [41] R. Capote, M. Herman, P. Obložinský, P. Young, S. Goriely, T. Belgya, A. Ignatyuk, A. Koning, S. Hilaire, V. Plujko, M. Avrigeanu, O. Bersillon, M. Chadwick, T. Fukahori, Z. Ge, Y. Han, S. Kailas, J. Kopecky, V. Maslov, G. Reffo, M. Sin, E. Soukhovitskii, and P. Talou, Nuclear Data Sheets **110**, 3107 (2009), special Issue on Nuclear Reaction Data.
- [42] J. G. Booth and S. Sarkar, The American Statistician 52, 354 (1998).
- [43] J. Dilling, K. Blaum, M. Brodeur, and S. Eliseev, Annual Review of Nuclear and Particle Science 68, 45 (2018), https://doi.org/10.1146/annurev-nucl-102711-094939.
- [44] P. Möller, J. R. Nix, W. D. Myers, and W. J. Swiatecki, Atomic Data and Nuclear Data Tables 59, 185 (1995), arXiv:nucl-th/9308022 [nucl-th].
- [45] O. Sorlin, V. Borrel, S. Grévy, D. Guillemaud-Mueller, A. Mueller, F. Pougheon, W. Böhmer, K.-L. Kratz, T. Mehren, P. Möller, B. Pfeiffer, T. Rauscher, M. Saint-Laurent, R. Anne, M. Lewitowicz, A. Ostrowski, T. Dörfler, and W.-D. Schmidt-Ott, Nuclear Physics A 632, 205 (1998).
- [46] S. N. Liddick, S. Suchyta, B. Abromeit, A. Ayres, A. Bey, C. R. Bingham, M. Bolla, M. P. Carpenter, L. Cartegni, C. J. Chiara, H. L. Crawford, I. G. Darby, R. Grzywacz, G. Gürdal, S. Ilyushkin, N. Larson, M. Madurga, E. A. McCutchan, D. Miller, S. Padgett, S. V. Paulauskas, J. Pereira, M. M. Rajabali, K. Rykaczewski, S. Vinnikova, W. B. Walters, and S. Zhu, Phys. Rev. C 84, 061305 (2011).
- [47] A. I. Chugunov, Mon. Not. R. Astron Soc. 483, L47 (2019).