# Searching Personalized k-wing in Large and Dynamic Bipartite Graphs

Aman Abidi, Lu Chen, Rui Zhou, Chengfei Liu Swinburne University of Technology {aabidi, luchen, cliu, rzhou}@swin.edu.au

Abstract—There are extensive studies focusing on the application scenario that all the bipartite cohesive subgraphs need to be discovered in a bipartite graph. However, we observe that, for some applications, one is interested in finding bipartite cohesive subgraphs containing a specific vertex. In this paper, we study a new query dependent bipartite cohesive subgraph search problem based on k-wing model, named as the personalized k-wing search problem. We introduce a k-wing equivalence relationship to summarize the edges of a bipartite graph Ginto groups. Therefore, all the edges of G are segregated into different groups, i.e. k-wing equivalence class, forming an efficient and wing number conserving index called EquiWing. Further, we propose a more compact version of EquiWing, EquiWing-Comp, which is achieved by integrating our proposed k-butterfly loose approach and discovered hierarchy properties. These indices are used to expedite the personalized k-wing search with a non-repetitive access to G, which leads to linear algorithms for searching the personalized k-wing. Moreover, we conduct a thorough study on the maintenance of the proposed indices for evolving bipartite graphs. We discover novel properties that help us localize the scope of the maintenance at a low cost. By exploiting the discoveries, we propose novel algorithms for maintaining the two indices, which substantially reduces the cost of maintenance. We perform extensive experimental studies in real, large-scale graphs to validate the efficiency and effectiveness of EquiWing and EquiWing-Comp compared to the baseline.

### I. INTRODUCTION

**Bipartite cohesive subgraph**. A bipartite graph is an interesting structure that can be used to represent large heterogeneous data. Many real-world networks can be modeled using bipartite graphs such as customer-product, product-rating and authorpaper (Fig. 1) networks. For a given bipartite graph G = (U, V, E), a bipartite cohesive subgraph  $B = (U', V', E') \subseteq G$ such that U' and V' are extensively connected via edges in E'. A bipartite cohesive subgraph B = (U', V', E') is unaffected by the connections within U' or V' themselves.

*Applications*. Finding bipartite cohesive subgraphs has a rich literature with examples such as word and document clustering [7], spam group detection in the web [10], and sponsored advertisement [8]. The objective of finding all the bipartite cohesive subgraphs is to aim the entire bipartite graph and generally apply a global criterion to provide macroscopic information.

*Existing models.* Due to a large number of applications, various bipartite cohesive subgraph models have been studied such as bicliques [2],  $(\alpha, \beta)$ -core [16]. Recently, *k*-bitruss [19] and *k*-wing [29] have drawn great attention since they exhibit high cohesiveness while can be discovered in polynomial time.

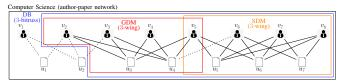


Fig. 1: k-bitruss, k-wing, and personalized k-wing

Bitruss subgraph is defined based on butterfly (i.e., a complete  $2 \times 2$  bipartite graph). A bipartite subgraph is a k-bitruss if it first satisfies the minimum k-butterfly constraint defined as every edge in the subgraph participates in at least k butterflies and then it is non-extensible. A k-wing further strengthens a k-bitruss by adding an extra constraint after the minimum kbutterfly constraint of the k-bitruss. The extra constraint is called butterfly connectivity constraint, defined as any two edges in the subgraph are either in a butterfly or can be reached by a set of edge-overlapping butterflies. Although the edges of a k-wing ([19], [29]) exhibit the same cohesiveness as a k-bitruss, the k-wing differentiates the k-bitruss using the butterfly connectivity constraint, which makes a k-wing superior. The bipartite graph in Fig. 1 contains a single 3-bitruss (blue) and two 3-wings (red and orange), consisting of edges represented with solid lines. Let Fig. 1 represent an authorpaper network from the domain of Computer Science. Finding bipartite cohesive subgraph would allow us to discover the authors who can potentially work together. We can observe that the k-wing model can further discover more cohesive subgraphs (Graph Data Management (GDM (3-wing)) and Spatial Data Management (SDM (3-wing))) compared with the 3-bitruss (Database (DB)) discovered by the k-bitruss model. Personalized bipartite cohesive subgraph. Distinct vertices in a bipartite graph may have distinct properties, which requires the microscopic analysis, i.e. personalized. There are many real-world applications where people are more interested in personalized bipartite cohesive subgraphs rather than all possible bipartite cohesive subgraphs, e.g., analysis in coauthorship networks (e.g. DBLP) for improving the author's potential future collaborations and project fundings [4], [20]. To provide a better insight, we demonstrate how personalized bipartite cohesive subgraph using k-wing model can help authors  $v_8$  and  $v_5$  discover their potential future collaborators in Fig. 1. The 3-wing including  $v_8$ , recommends the authors from the SDM subdomain in which  $v_8$  works, i.e.  $v_5, v_6$  and  $v_7$ , which is more practical and promising in comparison to recommend the authors from GDM  $(v_2, v_3, \text{ and } v_4)$  as  $v_8$  is

TABLE I: Notations and their descriptions

Description				
A simple bipartite graph $G$				
The summarized index EquiWing				
The compressed index EquiWing-Comp				
vertices $\in U$ (vertices $\in V$ )				
super nodes $\in \chi$				
The wing number of an edge $e \in E$				
The butterfly composed of $u, w \in U$ and $v, x \in V$				
The set of neighboring vertices of $u$ of a graph				
$e_1$ and $e_2$ are k-wing equivalent				
$e_1 \mbox{ and } e_2  (\mathbf{M}_1 \mbox{ and } \mathbf{M}_2) \mbox{ are } k\mbox{-butterfly connected}$				
$\nu_1 \text{ and } \nu_2 \; (\mathbf{M}_1 \text{ and } \mathbf{M}_2) \text{ are } k\text{-butterfly loose connected}$				

inexperienced in GDM. Also, we do not need to enumerate all 3-wings as it may produce some uninteresting results where  $v_8$  is not participating i.e. *GDM*. For the author  $v_5$ , the personalized cohesive bipartite subgraph consists of two 3-wings suggesting authors from two subdomains i.e.  $v_5$  can collaborate with the authors either from GDM or SDM with same priority as  $v_5$  is experienced in both GDM and SDM. In contrast, if we omit the personalization, the search for authors  $v_8$  and  $v_5$  would get the same result consisting of all the 3-wings in Fig. 1. The problem of personalized bipartite cohesive subgraph search can be used for a wide variety of other applications such as personalized recommendation for products [27] and hotels [13], identifying potential websites for banner advertisements [12], efficient training of the employees on the internal projects by choosing the optimal team for an employee [26] and speculating the drug-target interactions [24].

In this paper, we study *personalized k-wing search* based on the k-wing model. Given a bipartite graph G(U, V, E), a query vertex  $q \in U \cup V$  and an integer k, the personalized k-wing search returns all the k-wings. The problem of personalized k-wing search can be addressed by adapting the algorithm proposed for finding all the k-wings [19], which serves as our baseline. The idea is, we first compute the k-bitrusses using the state-of-the-art bitruss algorithm [22]. Then, among the kbitrusses, we further explore within the k-bitruss containing q to form the personalized k-wings by grouping edges in the the k-bitruss containing q together if the edges are butterfly connected. However, even if we ignore the cost for computing the k-bitruss, the baseline still has high time complexity, i.e.,  $\mathcal{O}(d_{max}^2|E|)$ , where  $d_{max}$  is the maximum degree of G and |E| is the number of edges in the personalized k-wings.

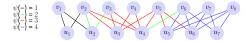
To speed up the personalized k-wing search for real-world applications which may have an extensive number of queries, we present a novel wing-based containment index. Using the proposed index, a personalized k-wing query can be processed in linear time w.r.t. the size of the result. The core idea of the index is the introduction of the k-butterfly equivalence relationship among the edges of a bipartite graph. For a given bipartite graph G, two edges are k-butterfly equivalence, if they participate in the same butterfly or are connected by a series of dense butterflies, i.e. k-butterfly connected. We group the edges into different containment class using k-butterfly equivalence. We show that the whole bipartite graph can be partitioned into the collection of the *containment classes* without losing any edges. *EquiWing* is the super graph based index which is composed of super nodes containing the group of *k*-butterfly equivalence edges. Further, we improve the space and query time of *EquiWing* by constructing *EquiWing-Comp*. *EquiWing-Comp* utilizes *k-butterfly loose connectivity* to provide the compression (reducing number of super nodes and edges) in *EquiWing*. We also integrate the hierarchy property of *k-wing* to improve the query processing.

Since, in many real-world applications, such as online social networks [14], web graph [17] and collaboration network [1], bipartite graphs are evolving where vertices/edges will be inserted/deleted over time dynamically. Hence, we also examine *personalized* k-wing search in dynamic bipartite graphs. The insertion of an edge may affect the other edges by leading them to participate in a new k'-wing cohesive subgraph  $(k' \neq k)$ . Unlike the case of k-truss [11] (the counter part of k-wing for general graphs), where an edge could move to (k + 1)-truss subgraph after an insertion, the edge in a k-wing could move to (k + i)-wing subgraph after the insertion. Here, *i* could be greater than 1, which brings new challenges for k-wing maintenance. A tight upper bound needs to be derived to estimate the (k + i)-wing subgraph that an edge could move to after an insertion, so that we can effectively identify the affected region with a low cost. Similarly, we need to derive a tight lower bound for the case of deletion.

We summarize our contributions as follows:

- Effective cohesive subgraph model we propose the personalized k-wing model which ensures high cohesiveness.
- EquiWing we present the k-wing equivalence to construct the EquiWing index. It summarizes the input bipartite graph into a super graph and is self-sufficient, which guarantees the personalized k-wings can be found in linear time.
- EquiWing-Comp we propose the k-butterfly loose connectivity to compress the EquiWing and use the hierarchy property of the k-wing to expedite the query processing.
- Efficient maintenance of the indices we provide an efficient incremental algorithm to maintain EquiWing and EquiWing-Comp for dynamic bipartite graphs by avoiding unnecessary recomputation.
- 5) *Extensive Experimental Analysis* we carry out extensive experimental analysis of both the indexing schemes and a baseline algorithm across 4 real-world datasets.

The remaining paper is organized as follows. Section II discusses the preliminaries and problem definition. In Section III, we propose the two indexing scheme *EquiWing* and *EquiWing-Comp* for personalized *k*-wing search. Section IV presents an efficient algorithm to maintain *EquiWing* and *EquiWing-Comp*. Section V presents the experimental evaluation of all the algorithms. Section VI states the related work. Section VII concludes the paper.



### Fig. 2: Wing number for the edges in G

#### **II. PRELIMINARIES AND PROBLEM DEFINITION**

In this section we formally introduce a k-wing by firstly defining a butterfly.

**Definition 1.** Butterfly ( $\bowtie$ ): Given a bipartite graph G = (U, V, E) and four vertices  $u, w \in U, v, x \in V$ , a butterfly induced by u, v, w, x is a cycle of length of 4 consisting of edges (u, v), (w, v), (w, x) and  $(u, x) \in E$ .

For a given bipartite graph in Fig. 2 edges  $(u_1, v_1)$ ,  $(u_1, v_2)$ ,  $(u_2, v_2)$  and  $(u_2, v_1)$  form a butterfly  $\bowtie_{u_1v_1u_2v_2}$ .

**Butterfly support** ( $\bowtie(e, G)$ ). It is the number of butterflies in G containing an edge e and is denoted as  $\bowtie(e, G)$ . We replace  $\bowtie(e, G)$  with  $\bowtie(e)$  whenever the context is obvious.

**Butterfly adjacency**. Given two butterflies  $\bowtie_1$  and  $\bowtie_2$  in G,  $\bowtie_1$  and  $\bowtie_2$  are butterfly adjacent if  $\bowtie_1 \cap \bowtie_2 \neq \emptyset$ .

**Butterfly connectivity** ( $\Leftrightarrow$ ). Given two butterflies  $\bowtie_s$  and  $\bowtie_t$  in G,  $\bowtie_s$  and  $\bowtie_t$  are butterfly connected if there exists a series of butterflies  $\bowtie_1, \ldots, \bowtie_n$  in G, in which  $n \ge 2$  such that  $\bowtie_s = \bowtie_1$ ,  $\bowtie_t = \bowtie_n$  and for  $1 \le i < n$ ,  $\bowtie_i$  and  $\bowtie_{i+1}$  are butterfly adjacent.

In Fig. 2, the edge  $(u_2, v_2)$  is contained in  $\bowtie_{u_1v_1u_2v_2}$ ,  $\bowtie_{u_2v_2u_4v_3}$  and  $\bowtie_{u_2v_2u_3v_3}$  thus its *butterfly support*  $\bowtie((u_2, v_2), G) = 3$ . Also,  $\bowtie_{u_1v_1u_2v_2}$  and  $\bowtie_{u_2v_2u_3v_3}$  are said to be *butterfly connected* as  $\bowtie_{u_1v_1u_2v_2} \cap \bowtie_{u_2v_2u_3v_3} = (u_2, v_2)$ .  $\bowtie_{u_1v_1u_2v_2}$  and  $\bowtie_{u_3v_2u_4v_3}$  are *butterfly connected* through  $\bowtie_{u_2v_2u_3v_3}$  in G.

Next, we define k-wing bipartite cohesive subgraphs [19]. **Definition 2.** k-wing: A bipartite subgraph  $H = (U, V, E) \subseteq G$  is a k-wing if it satisfies the following conditions:

- 1) Minimum butterfly constraint:  $\forall e \in E(H), \bowtie(e, H) \ge k$ .
- Butterfly Connectivity: ∀ e<sub>1</sub>, e<sub>2</sub> ∈ E(H), ∃ ⋈<sub>1</sub> and ⋈<sub>2</sub> ∈ H such that e<sub>1</sub> ∈ ⋈<sub>1</sub>, e<sub>2</sub> ∈ ⋈<sub>2</sub>, then either ⋈<sub>1</sub> = ⋈<sub>2</sub> or ⋈<sub>1</sub> and ⋈<sub>2</sub> are butterfly connected.
- 3) Maximality: There is no  $H' \subseteq G$  such that H' satisfies the above two conditions while  $H \subseteq H'$ .

Further, we define the *wing number* for an edge as follows.

**Definition 3.** Wing number  $(\psi(e))$ : For an edge  $e \in E$ ,  $\psi(e)$  is the maximum possible k such that there exists a k-wing in G containing e.

Note, given  $e \in E(G)$ ,  $\psi(e) \leq \bowtie(e, G)$ . For instance, in Fig. 2, the wing number of  $(u_2, v_2)$  is 2. Whereas its support in the graph is 3.

**Example 1.** Fig. 2 shows all the edges e in the bipartite graph G, with their respective wing number  $\psi$ . We observe a 4-wing in Fig. 2 (blue edges) and verify that every edge in a 4-wing is contained in at least 4 butterflies, any two edges in a 4-wing are reachable through adjacent butterflies, and 4-wing is maximal as well. We can also observe that the edges  $(u_4, v_5)$  and  $(u_5, v_5)$  are having the same wing number of 3. However, they belong to two different 3-wings since they are unreachable through adjacent butterflies,

We now propose the following personalized k-wing search problem.

**Problem Definition.** Given a bipartite graph G = (U, V, E), a query vertex  $q \in U \cup V$  and an integer  $k \ge 1$ , we return all *k*-wings containing q.

#### III. METHODOLOGY

In this section, we discuss the methods to address the problem of personalized k-wing search. Firstly, we describe the importance of *bitruss decomposition* and the *BaseLine* approach to address the problem. We also examine the limitations of the *BaseLine* approach. Secondly, we propose *EquiWing* index to address the limitations of *BaseLine*. *EquiWing* is constructed by grouping the edges in a bipartite graph based on k-butterfly connectivity. It provides the summarized graph which is used for efficient query processing. Thirdly, we propose k-butterfly loose connectivity and exploit the hierarchy in the k-wing to create EquiWing-Comp. It further reduces the size of EquiWing and improves the query processing.

#### A. Baseline

Observing the wing number for an edge is the same as its bitruss number, the baseline solution applies the state-of-theart bitruss decomposition algorithm for computing the wing number for every edge offline and then performs an online search for answering a personalized k-wing query.

**Offline wing number computation**. The bitruss decomposition algorithm from [22] is used to compute the wing number for all the edges. The time complexity of the bitruss decomposition is  $\mathcal{O}(d_{max}^2|E|)$  for a given bipartite graph G = (U, V, E) where  $d_{max}$  is the maximum degree. However, we omit a detailed discussion of [22] for the sake of brevity. Fig. 2 shows  $\psi(e), \forall e \in E$ .

**Online search**. For a query vertex q and an integer k, the *BaseLine* approach starts the search with every edge *e* incident on q satisfying  $\psi(e) \geq k$ . Such incident edges act as the initialized seed edges and a BFS is performed starting with these seed-edges. For each edge e in the seed, BaseLine includes e to the partial result and expands the seed as follows. Using the edge e to be included as the partial result, the BFS considers every  $e_0$  as a new seed-edge if  $e_0$  satisfies the constraints: (i)  $\psi(e_0) \ge k$ ; (ii)  $e_0$  forms a butterfly with e (all edges in this butterfly has wing number no less than k); (iii)  $e_0$  is neither in the seed nor in the partial result. The expansion stops when no edge can be further included into the partial result, i.e., there is no seed-edge left. Due to the constraints applied during the search, edges satisfying the butterfly connectivity can be grouped together inherently. As such, the set of k-wings containing q can be derived by BaseLine as the query result. The time complexity of BaseLine is  $\mathcal{O}(d_{max}^2|E(H)|)$ , where  $d_{max}$  is the maximum degree and |E(H)| is the number of edges in the k-wings containing q. The extra cost of  $\mathcal{O}(d_{max}^2)$  compared to the general BFS is induced by checking the butterfly connectivity constraint.

**Limitations of the BaseLine approach.** For any edge (u, v) in a butterfly the algorithm needs to check all the edges incident on u and v and see if they satisfy all the constraints. This leads to the following two unnecessary operations. (i) *Overhead* of accessing ineligible edges: during the search, if the wing number of an edge is less than k, it would not be included in the k-wing. Therefore an extra unnecessary overhead is required to check the ineligible edges. (ii) *Redundant access* of eligible edges: if an edge e is added into the partial result or seed, it is accessed at least extra  $3 \times k$  times in the BFS, which is an overhead. This is because for each eligible edge e $(\psi(e) \ge k)$  of a butterfly, it will be accessed three times while doing the BFS from the other three eligible edges in the same butterfly.

#### B. Wing Equivalence

The limitations of BaseLine can be addressed by an approach to be proposed, which uses one-time quick access only to the eligible edges. The intuitive solution is to group all the eligible edges with the same wing number and then access them. However, it is not necessary for two edges with the equal wing number to co-exists in the same k-wing. Therefore, we exploit the notion of *butterfly connectivity* and extend it to propose *k*-butterfly connectivity. Further, the equivalence relationship from [3] is adopted, and based on it, we propose kwing equivalence. The equivalence class provides the grouping of only those eligible edges which are k-butterfly connected, hence, can co-exist in the same k-wing. As a result, an equivalence based index EquiWing, can be developed. To start with, we assign the wing number  $(\psi)$  to all the edges in a bipartite graph using the algorithm in [22]. Now, we define a stronger butterfly-connectivity constraint: k-butterfly connectivity, as follows.

**Definition 4.** *k*-butterfly: A butterfly  $\bowtie_{uvwx}$  in G is a k-butterfly, if min { $\psi((u, v))$ ,  $\psi((u, x))$ ,  $\psi((w, x))$ ,  $\psi((w, v))$ }  $\geq k$ .

**Definition 5.** *k*-butterfly connectivity  $(\stackrel{k}{\Longleftrightarrow})$ : Given two *k*-butterflies  $\bowtie_x$  and  $\bowtie_y$  in *G*, they are *k*-butterfly connected if there exists a sequence of  $n \ge 2$  *k*-butterflies:  $\bowtie_1, ..., \bowtie_n$  s.t.  $\bowtie_x = \bowtie_1, \ \bowtie_y = \bowtie_n$  and for  $1 \le i < n, \bowtie_i \cap \bowtie_{i+1} \ne \emptyset$  and  $\exists e \in \bowtie_i \cap \bowtie_{i+1}, \psi(e) = k$ .

**Example 2.** Consider the bipartite graph G in Fig. 2, and butterflies  $\bowtie_{u_5v_6u_6v_7}$  and  $\bowtie_{u_6v_7u_7v_8}$ . They are 4-butterfly connected as they share a common edge with the wing number 4, *i.e.*  $\bowtie_{u_5v_6u_6v_7} \cap \bowtie_{u_6v_7u_7v_8} = \{(u_6, v_7)\}$  and  $\psi((u_6, v_7)) = 4$ .

Now, we are ready to define the k-wing equivalence for a pair of  $e_1, e_2 \in E$ .

**Definition 6.** *k*-wing equivalence: Given any two edges  $e_1, e_2 \in E$ , they are *k*-wing equivalent, denoted by  $e_1 \stackrel{\bowtie}{=} e_2$ , if (1)  $\psi(e_1) = \psi(e_2) = k$ , and (2)  $\exists \bowtie_1$  and  $\bowtie_2 \in H$  such that  $e_1 \in \bowtie_1, e_2 \in \bowtie_2$ , then  $\bowtie_1 \stackrel{k}{\Leftrightarrow} \bowtie_2$ .

**Theorem 1.** k-wing equivalence is an equivalence relationship upon E(G).

#### Algorithm 1: Index Construction (EquiWing)

```
Input : G = (U, V, E)
   Output: Index : EW(\chi, \Upsilon)
 1 Function Index Construction (G=(U,V,E))
         bitruss\_Decomposition(G);
         initialize_all_edges();
 3
         for k \leftarrow 1 to k_{max} do
 4
              while \exists e \in \Phi_k do
 5
                   e.visited = TRUE;
 6
                   Create a super node \nu with
 7
                     \nu.snID \leftarrow + + snID;
                   \chi \leftarrow \chi \cup \{\nu\} \text{ or } \{\chi [k] \leftarrow \chi [k] \cup \{\nu\}\};
 8
                   Q.enqueue(e);
 9
10
                   while Q \neq \emptyset do
                        x(u, v) \leftarrow Q.dequeue(); \nu \leftarrow \nu \cup \{x\};
11
                        foreach id \in x.list do
12
                              Create an edge (\mu,\nu) where \mu is an
13
                               existing super node with \mu.snID = id.
14
                              \Upsilon \leftarrow \Upsilon \cup \{(\mu, \nu)\}
                         foreach e' \in edges incident on x do
15
16
                              if \psi(e') \ge k then
                                   ButterFly(x, e', Q)
17
         return EW(\chi, \Upsilon);
18
19 Function ButterFly (x, e', Q)
         foreach e'' \in edges incident on x and e' do
20
              if \psi(x') \ge k and \psi(e'') \ge k then
21
                   /* e', e'', x, x' form a k-butterfly. */
Process(e'', Q);/* Invoke Process, for
22
                         x^\prime and e^\prime
23 Function Process (e''', Q)
         if \psi(e''') = k then
24
              if e^{\prime\prime\prime}.visited = FALSE then
25
                   e^{'''}.visited = TRUE; Q.enqueue(e^{'''});
26
         else
27
              if snID \notin e'''.list then
28
                   e^{'''}.list \leftarrow e^{'''}.list \cup snID
29
```

*Proof.* To prove that  $e_1 \stackrel{\bowtie}{=} e_2$  is an equivalence relationship, we prove that it is reflexive, symmetric and transitive.

**Reflexivity.** Consider an edge  $e_1 \in E$ , s.t.  $\psi(e_1) = k$ . Utilizing Definition 2, there exists at least one subgraph  $G' = (U', V', E') \subseteq G$  s.t.  $e_1 \in E'$ , and  $\forall e \in E', \psi(e) \ge k$ . Since there exist at least one *k*-butterfly  $\bowtie \subseteq G'$  s.t.  $e_1 \in \bowtie$ . Namely,  $e_1 \stackrel{\bowtie^k}{=} e_1$ .

**Symmetry.** Consider two edges  $e_1, e_2 \in E$ ,  $e_1 \stackrel{\bowtie^k}{=} e_2$ . That is,  $\psi(e_1) = \psi(e_2) = k$ , and either of the following cases holds if so  $e_1 \stackrel{\bowtie^k}{=} e_2$ : (1)  $e_1$  and  $e_2$  are in the same *k*-butterfly; (2) there exist two *k*-butterflies  $\bowtie_1$  and  $\bowtie_2$ , such that  $e_1 \in \bowtie_1$ ,  $e_2 \in \bowtie_2$ , and  $\bowtie_1 \stackrel{k}{\Leftrightarrow} \bowtie_2$ . For this case, note that *k*-butterfly

connectivity is symmetric, so  $\bowtie_2 \stackrel{k}{\Longleftrightarrow} \bowtie_1$ . Namely,  $e_2 \stackrel{\bowtie}{=} e_1$ . **Transitivity.** Consider three edges  $e_1$ ,  $e_2$ ,  $e_3 \in E$ , s.t.  $e_1 \stackrel{\bowtie}{=} e_2$  and  $e_2 \stackrel{\bowtie}{=} e_3$ . Namely,  $\psi(e_1) = \psi(e_2) = \psi(e_3) = k$ , and one of the following cases holds: (1) there exist two kbutterflies  $\bowtie_1$  and  $\bowtie_2$ , s.t.  $e_1$ ,  $e_2 \in \bowtie_1$  and  $e_2$ ,  $e_3 \in \bowtie_2$ . If  $e_1$ and  $e_3$  are located in the same k-butterfly, then  $e_1 \stackrel{\bowtie}{=} e_3$ . Or else,  $\bowtie_1 \cap \bowtie_2 = \{e_2\}$  and  $\psi(e_2) = k$ , so  $\bowtie_1 \stackrel{k}{\Leftrightarrow} \bowtie_2$ . Hence,

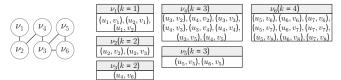


Fig. 3: k-wing equivalence based index, EquiWing

 $\begin{array}{l} e_1 \stackrel{{\sf M}^k}{=} e_3; \ (2) \ \text{there exist} \ s \ k-butterflies \, {\sf M}_{x_1}, \ldots, {\sf M}_{x_s} \ \text{in} \ G, \\ \text{s.t.} \ e_1 \in {\sf M}_{x_1}, \ e_2 \in {\sf M}_{x_s}, \ \text{and} \ \text{all the edges joining these} \ s \\ \text{consecutive } k-butterflies \ \text{are with the same wing number}, \ k. \\ \text{Meanwhile, there exist} \ t \ k-butterflies \, {\sf M}_{y_1}, \ldots, {\sf M}_{y_t} \ \text{in} \ G \ \text{s.t.} \\ e_2 \in {\sf M}_{y_1}, \ e_3 \in {\sf M}_{y_t} \ \text{and} \ \text{all the edges joining these} \ t \ k-butterflies \\ \text{are with the same wing number}, \ k. \ \text{If} \ {\sf M}_{x_s} = {\sf M}_{y_1}, \ \text{we know that} \\ {\sf M}_{x_1} \stackrel{k}{\longleftrightarrow} {\sf M}_{y_t} \ \text{through a series of} \ (s+t-1) \ \text{adjacent} \ k-butterflies \\ {\sf M}_{x_1}, \ldots, {\sf M}_{x_s}, \ldots, {\sf M}_{y_t}. \ \text{Or else, we know that} \ {\sf M}_{x_s} \cap {\sf M}_{y_1} = e_2 \ \text{and} \\ \psi(e_2) = k, \ \text{so} \ {\sf M}_{x_1} \stackrel{k}{\longleftrightarrow} {\sf M}_{y_t} \ \text{through a series of} \ (s+t) \ \text{adjacent} \\ k-butterflies \ {\sf M}_{x_1}, \ldots, {\sf M}_{x_s}, {\sf M}_{y_1}, \ldots, {\sf M}_{y_t}. \ \text{Hence,} \ e_1 \stackrel{{\sf M}^k}{=} e_3. \end{array}$ 

Given an edge  $e \in E, \psi(e) = k$ , the set of edges  $\mathbb{C}_e = \{x | x \stackrel{\bowtie}{=} e, x \in E\}$ , defines the equivalence class of e. The set of all equivalence classes forms a mutually exclusive and collectively exhaustive partition of E. Each equivalence class  $\mathbb{C}_e$  is composed of edges with the same wing number, k, that are *k*-butterfly connected. Therefore an equivalence class  $\mathbb{C}_e$  forms the basic unit for our personalized *k*-wing search.

### C. EquiWing (EW)

We introduce *EquiWing* based solution. We first define the *EquiWing* index structure using the k-wing equivalence. Secondly, we devise the construction algorithm to develop the *EquiWing* index. Thirdly, we propose an algorithm for the personalized k-wing search using *EquiWing*. Last but not least, we also discuss the time and space complexities of algorithms for index construction and k-wing search.

**EquiWing index**. The idea behind *EquiWing* is to exploit the *k*-wing relationships for any possible *k* wherein we form the equivalence class and summarize the given bipartite graph *G* to a super graph  $EW(\chi, \Upsilon)$ . To distinguish EW from *G*, we use the term super node to represent a  $\nu \in \chi$ . Each of the super nodes  $\nu \in \chi$  represents a separate equivalence class  $\mathbb{C}_e$  where  $e \in E$ , and a super edge  $(\mu, \nu) \in \Upsilon$ , where  $\mu, \nu \in \chi$ , represents the two equivalence classes connected that are *butterfly connected*.

**Index construction.** Given a bipartite graph G, Algorithm 1 is the pseudo code to construct the *EquiWing* index. We start the algorithm by computing the wing number for  $\forall e \in E$  (line 2), then we initialize the values to the attributes of those edges (*visited*: Boolean type, symbolizes whether the edge has been examined; *list*: a set of super nodes, all the super nodes which have already been explored and are connected via series of k-butterflies to the current super node) and segregate the edges in distinct sets  $(\Phi_k)$  based on their wing number k (line 3). We then examine all the edges  $e \in E$ , using the sets  $\Phi_k$ , from k = 1 to  $k = k_{max}$  (line 4). For the selected edge  $e \in \Phi_k$ , we create a new super node  $\nu$  for its corresponding

#### Algorithm 2: Cohesive group search using EquiWing **Input** : $EW(\chi, \Upsilon)$ , q and hash structure H(q). **Output:** $\mathbb{W}$ : all k-wings containing q. **Function** EquiWing\_search $(EW(\chi, \Upsilon), q, H(q))$ 1 $mark\_all\_nodes\_false(); l \leftarrow 0;$ 2 /\* Do BFS on EquiWing using seeds. \*/ 3 foreach $\nu \in H(q)$ do if $\psi(\nu) \ge k$ and $\nu$ .visited = FALSE then 4 $Q \leftarrow \emptyset; Q.enqueue(\nu); l \leftarrow l+1;$ 5 $\nu$ .visited = TRUE; $\mathbb{W}_{l} \leftarrow \emptyset$ ; 6 while $Q \neq \emptyset$ do 7 $\nu \leftarrow Q.dequeue(); \mathbb{W}_l \leftarrow \mathbb{W}_l \cup \{e | e \in \nu\};$ 8 foreach $(\nu, \mu) \in \Upsilon$ do 9 10 if $\psi(\mu) \ge k$ and $\mu$ .visited = FALSE then $\mu.visited = TRUE$ : 11 $Q.enqueue(\mu);$ 12 return $\{\mathbb{W}_1, ..., \mathbb{W}_l\};$

equivalence class (line 7-8). To explore all the edges within the same equivalence class  $\mathbb{C}_e$ , we perform BFS using e as a starting edge (line 10-17). During the exploration for the edge e, we also check for any previously explored  $\mathbb{C}'_e$  in e.list, if so we form the super edges between the super nodes (line 12-14). Meanwhile, throughout the BFS,  $\forall e : \psi(e) > k$ , the edge e stores the current super node (snID) in e.list (line 28-29).

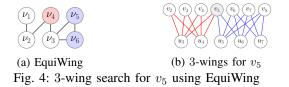
**Example 3.** The EquiWing of bipartite graph G (Fig. 2) is shown in Fig. 3. It contains 6 super nodes and each super node corresponds to a k-wing equivalence class in which an edge of G participates. We observe in Fig. 3 tabulated form, that all the edges from G are contained in EquiWing, within super nodes. For example,  $v_4$  represents 8 edges which are 3-butterfly connected edges in G, and form a 3-wing. Moreover, we also observe that EquiWing contains 6 super edges depicting the butterfly connectivity between super nodes.

**Time complexity.** Algorithm 1 performs BFS to enumerate all the *butterflies* for each edge. Moreover, each edge needs to be checked for *k*-butterfly connectivity, which takes  $\mathcal{O}(d_{max}^2)$ . Therefore, the total time complexity of Algorithm 1 is  $\mathcal{O}(d_{max}^2|E(G)|)$ .

**Space complexity.** For an edge  $e \in E$ , |e.list| is the number of super nodes which are butterfly connected to  $\nu$ , where  $e \in \nu$ . Therefore, *e.list* can take at most  $\mathcal{O}(|E(G)|)$  space. This memory is free once *e* is processed. Hence, the space complexity of Algorithm 1 is  $\mathcal{O}(|E(G)|)$ .

Note that during the creation of the EquiWing all the kwings are completely retained, and the  $\Leftrightarrow$  between two kwings is also maintained through the super edges. Therefore, we consider EquiWing as self-sufficient to identify all the kwings as it contains all the critical information.

**Query processing.** Algorithm 2 represents the pseudo code for processing a personalized k-wing search query using Equi-Wing. To start our search we first find the super node which contains the query vertex q. This is achieved by maintaining a hash structure (H(q)) which has the vertex as its key and the values correspond to the list of super nodes  $\nu$  containing the vertex q. This structure can be built along with EquiWing



construction. Algorithm 2 starts with a super node  $\nu \in H(q)$ with  $\psi(\nu) \ge k$ , then explores all the neighbors  $\mu$  using BFS in *EquiWing* s.t.  $\forall \mu \in \Gamma(\nu), \psi(\mu) \ge k$ . In the end, all the super nodes connected to  $\nu$  via *k*-butterflies form a *k*-wing stored in  $\mathbb{W}_l$ . The exploration continues until all  $\nu \in H(q)$  are visited. Algorithm 2 accesses only the edges in the super node  $\nu$  where where  $\psi(\nu) \ge k$  and each edge is accessed only once when reported as output in  $\mathbb{W}_i$ . Therefore, the time complexity of Algorithm 2 is  $\mathcal{O}(|E(H)|)$ , where |E(H)| is the number of edges in the resulting *k*-wings.

**Example 4.** Fig. 4 shows the k-wing search for the query vertex  $q = v_5$  and k = 3. We first locate the super nodes  $H(v_5)$  i.e.  $v_4$  and  $v_5$ . Starting with  $v_4$ , we firstly verify  $\psi(v_4) \ge 3$ . Since it satisfies the condition, we add all the edges of  $v_4$  to  $\mathbb{W}_1$ , then we explore the neighbors of  $v_4$ . We find that none of  $\mu \in \Gamma(v_4)$  has  $\psi(\mu) \ge 3$ , therefore, we report  $\mathbb{W}_1$  as the first k-wing and move to  $v_5$ . Similarly, we explore  $v_5$  and  $\Gamma(v_5)$  and report  $\mathbb{W}_2$  as the second k-wing. Hence, the query result is  $\mathbb{W} = {\mathbb{W}_1 + \mathbb{W}_2}$ .

#### D. Compressing EquiWing

EquiWing is an efficient index, however, there are still some limitations. Firstly, unnecessary segregation exists for super nodes which always occur together in a k-wing. Secondly, the unexplored hierarchical properties of k-wing can be used to reduce the index size. Therefore, to address these two challenges we propose the notion of k-butterfly loose connectivity and exploit the hierarchical property among k-wings to form a more compressed index.

**Combining super nodes.** The notion of *k*-butterfly connectivity is used for summarizing a bipartite graph to form EquiWing, however, it is too strict which results in unnecessary segregation of super nodes. For example, in Fig. 3,  $\nu_2$  and  $\nu_3$  will participate in the same *k*-wing, thus can be combined. As a result, we propose a relaxed version of *k*-butterfly connectivity i.e. *k*-butterfly loose connectivity, as follows.

**Definition 7.** *k*-butterfly loose connectivity  $(\stackrel{\geq k}{\Longleftrightarrow})$ : Two super nodes  $\nu_x$  and  $\nu_y$  ( $\psi(\nu_x) = \psi(\nu_y) = k$ ) in EquiWing are *k*butterfly loose connected if there exists a sequence of n > 2connected super nodes  $\nu_1, ..., \nu_n$  s.t.  $\nu_x = \nu_1, \nu_y = \nu_n$  and  $\forall \nu_i, \psi(\nu_i) \geq k$ .

We can observe in Fig. 3, super node  $\nu_2 \stackrel{\geq k}{\longleftrightarrow} \nu_3$ .  $\nu_2$  is connected to  $\nu_3$  via  $\nu_4$  and  $\psi(\nu_4) \geq \psi(\nu_2) = \psi(\nu_3) = 3$ . Since we already have *EquiWing* at our disposal, we use  $\stackrel{\geq k}{\longleftrightarrow}$  to compress the *EquiWing* using the following theorem:

**Theorem 2.** If any two super nodes  $\nu, \mu \in \chi$  are k-butterfly loose connected. Then  $\nu$  and  $\mu$  can be combined together.

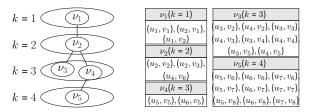


Fig. 5: Compact EquiWing index, EquiWing-Comp

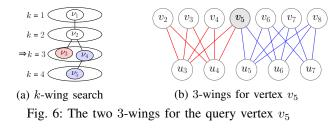
*Proof.* Let there be two super nodes  $\nu, \mu \in \chi$ , with  $\psi(\nu) = \psi(\mu) = k$ . Using Definition 2, a *k*-wing for  $\nu$  will always include all connected series of super nodes  $\nu_i$ , with  $\psi(\nu_i) \ge k$ . Consequently, it will also include super nodes with  $\psi(\nu_i) = k$  i.e.  $\mu$ , connected via series of super nodes  $\nu_1, \nu_2, ..., \nu_i$ , where  $\forall \psi(\nu_i) \ge k$ . Using Definition 7, we deduce that  $\nu$  and  $\mu$  are *k*-butterfly loose connected. We can also observe that  $\nu$  and  $\mu$  will always occur together in the resulting *k*-wing. Therefore, we conclude that combining them will make the index compact without compromising its correctness.

Integrating the hierarchy structure to EquiWing. The combining of super nodes would eventually reduce the size of *EquiWing*, however, comparing each pair of super nodes in *EquiWing* could be costly. Fortunately, k-wing structure possesses a crucial hierarchy property that allows to expedite the combining of super nodes. The hierarchy property states that a (k + 1)-wing is a subgraph of k-wing [29]. The super nodes in the index *EquiWing* can be segregated into different hierarchy levels based on the  $\psi$ . Fig. 5 represents the levels in the *EquiWing*. Since only the super nodes with same value of  $\psi$  can be combined, we compare the pairs only at the same hierarchy level. Also the application of Theorem 2 can be confined to each hierarchical level with at least two super nodes. The hierarchy structure allows to combine the super nodes starting from the level  $k_{max}$  to the lowest level.

# E. EquiWing-Comp (EW-C)

In this section, we propose the compressed version of the *EquiWing* index scheme, *EquiWing-Comp*. We incorporate the *k-butterfly loose connectivity* for combining the super nodes and exploit the hierarchy structure for finding the seeds quickly to expedite the query processing without any space overhead. We now present the index construction and query processing for *EquiWing-Comp* with their respective complexities.

**Index construction.** We integrate the EquiWing construction Algorithm 1, with a hierarchy property by changing  $\chi$  to  $\chi$ [k] (line 13). The number of super nodes and edges in the resulting EquiWing remain unaffected from this change. Once EquiWing is constructed, we exploit Theorem 2 to combine the super nodes with the same  $\psi$  value when necessary in EquiWing. We iterate across all the levels of EquiWing from  $k_{max}$  to 1, to combine super nodes with the same  $\psi$  value when necessary. Combining of the two super nodes  $\nu$  and  $\mu$ is performed on the created EquiWing and is achieved by: first, move all the edges contained within the super node  $\mu$  to  $\nu$ ; second, we delete the super node  $\mu$  and assign its edges to  $\nu$ . **Time complexity.** The cost for creating EquiWing-Comp



is divided into two parts: (i) creating EquiWng that is  $\mathcal{O}(d_{max}^2|E(G)|)$ . (ii) combining the super nodes which performs BFS over EquiWing, and takes negligible time. Therefore, the total construction time for EquiWing-Comp is  $\mathcal{O}(d_{max}^2|E(G)|)$ . The construction of EquiWing-Comp requires an extra space for combining super nodes, which is not the dominating part. Hence the effective space complexity of EquiWing-Comp construction is  $\mathcal{O}(|E(G)|)$ .

**Example 5.** The EquiWing-Comp for the bipartite graph G is shown in Fig. 5. We observe that all the edges from EquiWing are contained in EquiWing-Comp. In Fig. 3,  $\nu_2 \stackrel{\geq k}{\Longrightarrow} \nu_3$ , hence, super node  $\nu_3$  is combined to  $\nu_2$ . In Fig. 5,  $\nu_2$  contains all the edges from  $\nu_2$  and  $\nu_3$  of EquiWing, which can be seen in the tabulated form in Fig. 5.

**Query processing.** For the given query vertex q, the *EquiWing-Comp* index created can be used to process the personalized k-wing search query using H(q). The index *EquiWing* (*EW*) can be replaced by *EquiWing-Comp* (*EW-C*) in Algorithm 2 to perform the k-wing search represented in Figure 6. Moreover, the hierarchical structure of *EquiWing-Comp* also allows an alternative to exploit the input k for quickly finding H(q) without using H. However, we do not discuss the alternative for concision.

**Complexity**. Since we are only replacing index in Algorithm 2, the worst case time complexity remains  $\mathcal{O}|E(H)|$ . However, the time complexity of *EquiWing-Comp* reduces to  $\mathcal{O}(|\chi|)$  from  $\mathcal{O}(|\Upsilon| + |\chi|)$  in case of *EquiWing*, since *EquiWing-Comp* is a tree structure. Besides, it is crucial to note the number of super nodes in *EquiWing-Comp* is less than *EquiWing* (detailed in Section V-A).

**Example 6.** Fig. 6 shows the k-wing search for the query vertex  $q = v_5$  and k = 3. We perform the search using Algorithm 2. The result obtain from EquiWing-Comp (Fig. 6b) is same as of EquiWing (Fig. 4b).

### IV. DYNAMIC MAINTENANCE OF INDICES

In this section, we examine the k-wing cohesive subgraph search in a dynamic graph using the proposed indices. The dynamic change of a graph refers to the insertion/deletion of edges and vertices. We primarily focus on the edge insertion/deletion since vertex insertion/deletion can be regarded as a set of edge insertions/deletions incident to the vertex that is inserted/deleted.

Let us consider the insertion of an edge e'(u', v') in G. This could result in forming new butterflies. Due to a newly formed butterfly  $\bowtie_{u'v'uv}$ , the butterfly support for (u, v), (u, v') and (u', v) in  $\bowtie_{u'v'uv}$  increases. The increase in butterfly support may lead to the increase in the wing number for those edges. Moreover, the affected edges may not necessarily limit to the edges that are incident on u' and v'. The edge deletion has a similar effect. Calculating the wing number from scratch is costly. Therefore, to handle the wing number update efficiently, the key is to identify the scope of the affected edges in the graph precisely. Moreover, due to the nature of the bipartite graph, when forming/breaking a butterfly  $\bowtie_{u'v'uv}$  because of inserting/deleting an edge (u', v'), the butterfly support for edge (u, v) in  $\bowtie_{u'v'uv}$  increases/decreases by 1 while the butterfly support for (u, v'), (u', v) in  $\bowtie_{u'v'uv}$  could increase/decrease more than 1, which brings new challenges and makes the well studied theoretical results for core and truss maintenance inapplicable to wing maintenance. We conduct a novel study on the wing maintenance problem.

The increase in wing number due to the insertion of an edge requires to update the indices EquiWing and EquiWing-Comp accordingly. The edge deletion has a similar effect on decreasing wing number. Due to the limited space, we focus on discussing the edge insertion. We first identify the affected edges in G (Section IV-A), which in-turn is used to recognize the affected super nodes in our proposed indices (Section IV-B) and then design a dynamic update algorithm (Section IV-C). The dynamic maintenance of EquiWing-Comp is achieved using a similar approach, which is discussed at the end of the section.

# A. Identification of Affected Edges

Let  $\psi(e)$  and  $\psi'(e)$  be the wing number of  $e \in E$  before and after inserting/deleting an edge e'. Since updating G from scratch is not a viable option, we confine the scope of the affected edges in G. We now present the following two evident observations regarding the edge insertion/deletion:

- Observation 1: if e' is inserted into G with ψ'(e') = a, then ∀e ∈ E having ψ(e) ≥ a, ψ'(e) = ψ(e)
- Observation 2: if e' is deleted from G with ψ(e') = a, then ∀e ∈ E \ {e'} having ψ(e) > a, ψ(e) remains unaffected.

The Observations 1 and 2 can be justified clearly as in both the cases e' does not participate in (a + 1)-wing.

According to Observations 1 and 2, if  $\psi'(e')$  is known, the scope of the affected edges can be identified clearly. However, computing the precise  $\psi'(e')$  is expensive, which may explore the entire graph and the wing number of other affected edges can be updated when computing the precise  $\psi'(e')$ . This contradicts to the intention, applying updates on the affected edges only, of using Observations 1 and 2.

To speed up the update computation, instead of computing the precise  $\psi'(e')$ , we propose a novel upper bound for  $\psi'(e')$ , denoted as  $\psi'(e')$  that can be calculated at a low cost. Using  $\overline{\psi'(e')}$ , we can identify a scope that is slightly larger than the scope identified by  $\overline{\psi'(e')}$ , and then update the wing number for edges in the  $\overline{\psi'(e')}$  identified scope only.

To derive the upper bound  $\psi'(e')$ , we first introduce the definitions and lemmas below.

**Definition 8.** *k*-level butterflies: For an edge e(u, v) and  $k \ge 1$ , *k*-level butterflies containing *e* are defined as  $\bowtie_e^k = \{\bowtie_{uvu'v'} : \min\{\psi(e'')|e'' \in \{u, u'\} \times \{v, v'\} \setminus \{(u, v)\}\} \ge k\}$ . The number of butterflies in  $\bowtie_e^k$  is denoted as  $|\bowtie_e^k|$ .

Before showing the lemmas below, we introduce a new notation  $\delta(\cdot)$ . It denotes the difference of the butterfly support/wing number of an edge after and before the insertion of an edge, i.e.  $\delta(\psi(e)) = \psi'(e) - \psi(e)$  and  $\delta(\bowtie(e)) = \bowtie'(e) - \bowtie(e)$ .

**Lemma 1.** After the insertion of e',  $\forall e \in E(G) \setminus \{e'\}$ ,  $\psi'(e) - \psi(e) \leq \Delta$ , where  $\Delta = \max\{\delta(\bowtie(e)) : e \in I(e')\}$ , where I(e') denotes the set of edges incident to e'.

*Proof.* An upper bound for  $\delta(\bowtie(e))$  can be used to bound  $\delta(\psi(e))$ . The increase in number of butterfly support  $(\delta(\bowtie(e)))$  for an edge can be categorised into two: (i) *non-incident* edges w.r.t. e' - the edge e(u, v), does not share any vertex with e', hence it can only form 1 new butterfly, which means  $\delta(\bowtie(e)) = 1$ ; (ii) *incident edges* w.r.t. e' - for an edge e sharing a vertex in e' = (u', v'), the fourth vertex for the butterfly is not fixed, and is bounded by the common neighbors of the two non-incident vertices of e and e'. Hence, the maximum value of  $\delta(\bowtie(e))$  can be given as  $|\Gamma(u') \cap \Gamma(u)| - 1$  if the two edges incident on v' or  $|\Gamma(v') \cap \Gamma(v)| - 1$  if the two edges incident on u'. Therefore  $\Delta = \max\{\{\delta(\bowtie(e))| e \in I(e')\}, \{1\}\}$ .

Using Definition 8 and Lemma 1, we can have an upper bond for  $\psi'(e')$  that is let  $l = \max\{k : |\mathbf{w}_{e'}^k| \ge k\}$ , then  $l + \Delta$  is the upper bound. This upper bound is loose since it assumes there are l number of l-level butterflies before the insertion of e' and assumes that the insertion makes the wing number of every edge in the l-level butterflies increase by  $\Delta$ , which is quite unlikely. A tighter upper bound for  $\psi'(e')$  that we use is based on the lemma below.

**Lemma 2.** If an edge e'(u', v') is inserted into G, then  $\psi'(e') \le h$  holds, where  $h = \max\{k : | \bowtie_{e'}^{k-\Delta} | \ge k\}$ .

*Proof.* We prove  $\psi'(e') \leq h$  by contradiction. Let  $\psi'(e') = a > h$ , then there exists a *a*-wing cohesive subgraph where all the edges have wing number no less than *a*, and *e'* would be contained by at least *a* butterflies. Since the wing number of all the edges except *e'* can increase at most by  $\Delta$  after insertion, we have  $||\mathbf{w}_{e'}^{a-\Delta}| \geq a$  before insertion. This also implies that  $h \geq a$  as per the definition of *h*, which is a contradiction.  $\Box$ 

With the aid of Lemma 2, the upper bound  $\overline{\psi'(e')}$  is given below.

**Corollary 1.**  $\overline{\psi'(e')} = \max\{k : |\mathbf{w}_{e'}^{k-\Delta}| \ge k\}$  is an upper bound of  $\psi'(e')$ .

Using  $\psi'(e')$ , the relaxed scope of the affected edges can be derived, i.e.,  $\forall e$  such that  $\psi(e) \leq \overline{\psi'(e')}$ .

Next we propose the theoretical findings that can help us further exclude the edges in the relaxed scope that do not need to perform update computations. The intuition is given below. According to Lemma 1, although the insertion of e'may increase the wing number of some edges by  $\Delta$ , it may also increase the wing number of some edges at most by 1 as well. This motivates us to study the identification of edges such that they even cannot increase the wing number by 1 after inserting e' and we exclude these edges for the update computations. We produce the lemma below.

**Lemma 3.** If an edge  $\underline{e'(u', v')}$  is inserted into G, we first calculate the value of  $\overline{\psi'(e')}$ . We then assign  $\psi(e') = \max\{k : |\mathbf{w}_{e'}^k| \ge k\}$ , and for all the edges  $e_0(u_0, v_0) \in E \cup \{e'\}$  with  $\psi(e_0) = a \le \overline{\psi'(e')}$ , the wing number of  $e_0$  may be updated as  $\psi'(e_0) \ge a + 1$ , if and only if:

- 1) A new butterfly with edges of  $\{u', v'\} \times \{u_0, v_0\}$  is formed, and  $\min\{\psi((u', v_0)), \psi((v', u_0)), \psi((u', v'))\} > a - \Delta; or$
- 2) For any  $e_0(u_0, v_0)$ ,  $\exists \bowtie_{u_0 v_0 uv}$  such that min  $\{\psi((v_0, u)), \psi((u, v)), \psi((v, u_0))\} > a \Delta$  holds.

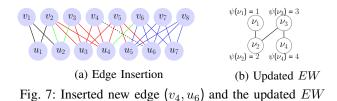
*Proof.* Let there be an edge  $e_0(u_0, v_0)$  with  $\psi(e_0) = a$  and  $\psi'(e_0) = a + 1$ . The easiest case to satisfy is below. Before the insertion,  $e_0$  only needs to involve (a+1) number of  $(a-\Delta+1)$ -level butterflies and after the insertion, the butterfly support of all the edges in these  $(a - \Delta + 1)$ -level butterfly may increase by  $\Delta$ , which makes them become (a + 1)-level butterflies and increases the wing number for edge  $e_0$  from a to a + 1. Then we prove that only the edges satisfying cases (1) and (2) can increase their wing number.

For case (1), due to the insertion of e'(u', v'), the butterfly support for  $(u', v_0)$ ,  $(v', u_0)$ , and (u', v') could increase by  $\Delta$ . As such, after the insertion  $\min\{\psi((u', v_0)), \psi((v', u_0)), \psi((u', v'))\}$  can be increased to a value no less than a+1 and it is also possible that there are at least (a+1) number of (a + 1)-level butterflies, which makes the value of  $\psi'(e_0)$  at least a + 1.

For case (2), since  $\min\{\psi((u', v_0)), \psi((v', u_0)), \psi((u', v'))\}$ could be increased by  $\Delta$  after the insertion,  $\min\{\psi((u', v_0)), \psi((v', u_0)), \psi((u', v'))\}$  can be increased to a value in  $[a + 1, \psi'(e'))$  and it is also possible that there would be at least *i* number of *i*-level butterflies  $(a + 1 \le i < \overline{\psi'(e')})$ , which makes the value of  $\psi'(e_0)$  at least a + 1.

Next consider an edge  $e_0(u_0, v_0) \in E \cup \{e'\}$  with  $\psi(e_0) = a$ , if it does not satisfy case (1), there is no new formed butterfly containing  $e_0$  to account for the increase in the wing number. Hence, it is impossible to have  $\psi'(e_0) \ge a$ .

If it does not satisfy case (2), then the existing butterfly  $\bowtie_{u_0v_0uv}$  is with either  $\min\{\psi'((u_0,v)),\psi'((v,u)),\psi'((u,v_0))\} < a - \Delta + 1$  or  $\min\{\psi'((u_0,v)),\psi'((v,u)),\psi'((u,v_0))\} \ge \psi'(e')$ . After the insertion we respectively have  $\min\{\psi'((u_0,v)),\psi'((v,u)),\psi'((v,u)),\psi'((v,u)),\psi'((v,u)),\psi'((v,u)),\psi'((v,u)),\psi'((v,v_0))\} \ge \psi'(e') + \Delta$ . For the first situation, after the insertion, there would be no sufficient number of (a + 1)-level butterflies for  $e_0$  for increasing its wing number. The second situation is out of the scope of this lemma and the wing number would not be affected due to the insertion. Thus if  $e_0$  satisfies neither case (1) nor (2), it is impossible to have  $\psi'(e_0) \ge a + 1$ .



Based on Lemma 3 and the proposed upper bound, we refine the affected edge scope due to edge insertion/deletion as follows.

Refined scope of the affected edges. Using Corollary 1 and Lemma 3, we now summarize the edges whose wing number could be affected by the insertion/deletion of the edge e':

- Insertion case. For e ∈ E ∪ {e'} with ψ(e) < ψ'(e'), if e and e' form a new k-butterfly, or e is connected to e' via a series of adjacent k-butterflies i.e. e ⇔ e', then e may have ψ'(e) ≥ ψ(e).
- Deletion case. For e ∈ E \ {e'} with ψ(e) ≤ ψ(e'), if e and e' belong to a k-butterfly, or e is connected to e' via a series of adjacent k-butterflies i.e. e <sup>k</sup>⇔ e' before the deletion, then e may have ψ'(e) ≤ ψ(e).

## B. Identification of Affected Super Nodes

Since all the k-butterfly equivalent edges in the graph are grouped to form super nodes in the EquiWing index, the scope of the affected super nodes can be derived using the scope of the affected edges. We now propose the following theorem indicating the affected super nodes in *EquiWing*.

**Theorem 3.** Given an inserted edge e'(u', v') and a k-butterfly  $\bowtie_{u'v'uv}$  where  $k < \overline{\psi'(e')}$ , then the following super nodes in EquiWing may be updated:  $\{\nu | \nu \in \chi, e \in \nu, \psi(e) = k\}$ .

Theorem 3 can be easily proved using the scope of affected edges for the insertion. Since, only the *k*-butterfly connected edges are affected due to the insertion of e', which is same as the edges in a super nodes. Hence, when a new edge e' is inserted to G, all the edges with a potential wing number increase, except e', are contained in the affected super nodes of *EquiWing*. Therefore, we avoid re-examining the original graph G to find the affected edges and hence save significant computational cost.

**Example 7.** We insert a new edge  $e'(u_6, v_4)$  in G as presented in Fig. 7a, and  $\overline{\psi'(u_6, v_4)} = 4$ . We examine the butterflies  $\bowtie_{u_6v_4u_4v_5}, \bowtie_{u_6v_4u_3v_5}, and \bowtie_{u_6v_4u_4v_6}$  as it includes e'. Since,  $\psi(u_6, v_6) = 4 \leq 4$ , it is not updated including the edges kbutterfly connected with  $(u_6, v_6)$ . However, the other edges  $(u_3, v_4), (u_3, v_5), (u_4, v_5), (u_6, v_5), (u_4, v_4), and (u_4, v_6), have$  $the <math>\psi(e) < 4$ . We recognize that  $\nu_3, \nu_4$ , and  $\nu_5$  (Fig. 3) include these edges, so they are considered to be affected. As a result, all the other edges within these super nodes including the inserted edge e', will be re-examined as their wing number may increase, based on Theorem 3.

Likewise, we propose the theorem for the deletion scenario indicating the affected super nodes of *EquiWing*:

# Algorithm 3: Dynamic maintenance of EquiWing.

```
Input : The affected edge set E', the affected super node
             set \chi', and the EquiWing index EW
   Output: The updated EquiWing EW
1 Function Update (\chi', E', EW)
        EW' \longleftarrow EW
 2
        foreach \nu \in \chi' do
 3
             EW' \leftarrow EW' - \{\nu\}
 4
 5
        foreach e(u, v) \in E' do
            U' \longleftarrow U' \cup u, V' \longleftarrow V' \cup v
 6
        E' \leftarrow Update_K(G'(U', V')); /* Update wing
 7
             number of the affected edges E'.
                                                                     */
 8
        \delta_{EW} \leftarrow Index \ Construction(G'(U', V')); /* \ Call
             Algorithm 1.
                                                                     */
        EW' \longleftarrow EW' \cup \delta_{EW}
 9
        foreach (\nu, \mu) \in \Upsilon'_{EW} do
10
            if \psi(\nu) = \psi(\mu) then
11
                 /* merge the two super nodes 
u
                      and \mu
                                                                     */
        return EW(\chi, \Upsilon);
12
```

**Theorem 4.** Given an edge e'(u', v') deleted from G, and  $e' \in \nu$  where  $\nu \in \chi$ . Then the following super nodes in EquiWing may be updated:  $\{\nu\} \cup \{\mu | \psi(\mu) < \psi(e'), \mu \in \chi, (\nu, \mu) \in \Upsilon\}$ .

The proof of Theorem 4 can be similarly accomplished as of Theorem 3, hence, we omit the its discussion for concision.

#### C. Dynamic Maintenance Algorithm

**EquiWing update.** After an edge insertion, let us denote the set of affected edges in *G* as E' and the set of affected super nodes in the *EquiWing* index as  $\chi'$ . We can easily identify E' and  $\chi'$  according the theoretical findings proposed in Sections IV-A and IV-B. Using E' and  $\chi'$ , the *EquiWing* index can be updated by Algorithm 3 as follows.

Super nodes update. We build a new EquiWing index  $\delta_{EW}$  only for the E' induced subgraph of G using Algorithm 1, lines 7 to 8 in Algorithm 3. A super node in  $\delta_{EW}$  can be merged into an existing unaffected super node in the index, which is done by lines 10 to 12.

Super edge update. We identify a subgraph  $G' \subseteq G$ , which is the subgraph induced by vertices contained in E'. The purpose for identifying G' is to preserve the butterfly connectivity between the affected edges and the unaffected edges, which is used to update the super edges in the *EquiWing* index. Thanks to G', we can safely remove  $\chi'$  from the index (lines 3 to 4) since after the super node update, the newly computed super nodes in  $\delta_{EW}$  can be linked to the index easily.

**Example 8.** For an inserted edge  $e' = (u_6, v_4)$  in Fig. 7a, the affected super nodes are  $\nu_3, \nu_4$  and  $\nu_5$ . Algorithm 3 computes  $\delta_{EW}$  for the affected edges in the affected super nodes, resulting into two new super nodes  $\nu_2$  and  $\nu_3$ .  $\delta_{EW}$ is then appended to the existing index with unaffected super nodes  $\nu_1$  and  $\nu_4$ . Fig. 7b displays the updated EquiWing.

**EquiWing-Comp update**. The dynamic update for the *EquiWing-Comp* is achieved by compressing the updated *EquiWing*. The running time required for the compression is negligible, which will be shown later in the experiments.

TABLE II: Dataset characteristics

Datasets	E	V	U	$k_{max}$
Producer	207K	188K	49K	219
Record_label	233K	186K	168K	497
YouTube	293K	124K	94K	1102
Stackoverflow	1 3M	641K	545K	1118

#### V. EXPERIMENTS

In this section, we perform the experimental analysis for our proposed techniques on real-world datasets.

**Experiment setup.** All the experiments were conducted on Eclipse IDE, deployed on the platform 64x Intel(R)Core(TM) i7-1065G7 with CPU frequency 1.50GHz and 16 GB RAM, running Windows 10 Home operating system. All the algorithms were implemented in Java.

**Algorithms.** We have implemented the following three algorithms for our experiments:

- **BaseLine**: it is the implementation for *k*-wing search with wing number.
- EquiWing (*EW*): it exploits the index *EquiWing* to perform the subgraph search using Algorithm 2.
- EquiWing-Comp (*EW-C*): this approach utilizes the index *EquiWing-Comp* that is created by compressing *EquiWing* and performs the search.

Since the bitruss decomposition algorithm used for all the three algorithms is [22], the running time of all the algorithms is independent of the bitruss decomposition algorithm and it is replaceable if in future a better option is available. For our experiments, we consider that a query vertex could be in either U or V for all the algorithms.

**Datasets.** 4 real-world datasets, obtained from the KONECT repository [15], are used to evaluate our algorithms. Table II represents the characteristics of the datasets, including the number of edges, the numbers of vertices for U and V, and the maximum wing number  $(k_{max})$  for the datasets.

# A. Index Construction

We perform the experiments to evaluate the efficiency of the two indexing schemes: EquiWing (EW) and EquiWing-Comp (EW-C) in terms of index size, number of super nodes in the indices and index construction time in Table III.

We observe in Table III that EW-C is more compact as compared to EW, i.e., there is a large number of super nodes in EW that can be combined, which reduces the number of the super nodes contained in EW-C to a great extent. Further, we use the *Compression Ratio* ( $C_R$ ) (the ratio of the number of super nodes in EW and the number of compressed super nodes in EW-C) to measure the compactness provided by EW-C. The value of  $C_R$  increases as the size of the input bipartite graph increases and  $C_R$  is upto 118.07 for *Stackoverflow*. The size of EW-C is also smaller as compared to EW as shown in Table III upto 8 times for *YouTube*. Later, this compactness of EW-C leads to the efficient query processing.

#### B. Query Processing

After the indices are constructed we can now utilize them to perform a k-wing search for a query vertex q. The experiment

#### TABLE III: Index characteristics

Graph	Graph	# Super Nodes		Index Space (MB)		Compre -ssion	Construction Time (sec.)	
	Size (MB)	EW	EW-C	$\overline{EW}$	EW-C	Ratio	EW	EW-C
Producer	1.09	5323	2986	1.70	0.89	1.78	21.61	24.72
Record_label	1.3	1965	392	2.01	0.92	5.01	400.78	400.83
YouTube	2.7	31001	609	19.84	2.47	50.90	1397.10	1410.62
Stackoverflow	11.4	93275	790	57.51	8.85	118.07	14397.16	14457.46

settings for evaluating query processing efficiency are inspired by [11], [3]. We consider two experimental settings below.

In the first set of experiments, to evaluate the diverse variety of the query processing time, vertices with different degrees across the datasets are selected randomly as query vertices. For each dataset, we sort all the vertices  $v \in U \cup V$  in nonincreasing order of their degrees and segregate them equally into ten buckets. The ordering is such that the first bucket contains the top 10% high-degree vertices and the last one contains the last 10% low-degree vertices in G. Once the ordering is obtained, we now perform a random selection of 100 query vertices from each bucket and the average query processing time for each bucket is reported in Fig. 8. The corresponding k values for each dataset are k = 4 for *Producer*, k = 5 for *Record\_label*, k = 10 for *YouTube*, and k = 13 for *Stackover flow*.

We report the following experimental observations in different real-world datasets. (1) BaseLine approach is the least efficient algorithm. It is very much slower than the indexbased approaches EW and EW-C. In Stackover flow, the queries take approximately 20 minutes for BaseLine, whereas the index-based approaches require less than a second. Hence, it is omitted in Fig. 8d for the Stackoverflow dataset. This vast difference is due to the BFS exploration of the bipartite graph and the costly butterfly-connectivity evaluations in the BaseLine approach. Therefore, processing a personalized kwing query without an index becomes impractical in the realworld datasets. (2) In all the datasets, the k-wing search time drops firmly as the queries drawn from high-degree percentile buckets to low-degree buckets specifically for Producer, *Record label* and *Stackover flow*. While for the *YouTube*, the k-wing search time remains almost constant. (3) For the smaller datasets Producer and Record\_label the maximum difference in the performances of the indices is at the sixth bucket, which itself is less than a millisecond, and hence the running time of the two index-based approaches can be considered to be comparable on these datasets. However, as the input dataset size increases EW becomes significantly slower, EW-C is at least 10 times faster than EW for high-degree query vertices, and at least twice the order of EW for the low-degree query vertices.

For the second set of experiments, we analyze the running time for the k-wing search across different real-world datasets by varying the parameter k. For each value of k in the experiments, we form two query sets: the first set contains 100 high-degree vertices (selected at random from the first 30% of the sorted vertices); the second set contains 100 low-degree vertices (selected at random from the remaining 70% vertices). We evaluate all the algorithms for each set of queries denoted with the suffix \_H (High) and \_L (Low).

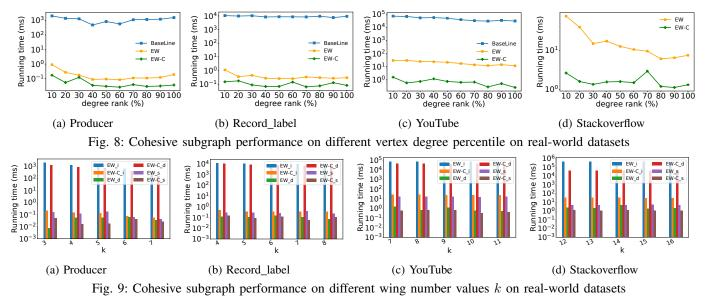


TABLE IV: Dynamic maintenance (sec.) of EW and EW-C

Graph	Insertion		Deletion		Computing index from scratch	
	EW	EW-C	EW	EW-C	EW	EW-C
Producer	0.009	0.009	0.162	0.529	21.61	24.72
Record_label	0.076	0.165	17.307	18.298	400.78	400.83
YouTube	0.061	4.214	20.347	176.071	1397.10	1410.62
Stackoverflow	395.815	452.563	1761.93	3464.93	14397.16	14457.46

Henceforth, we have EW\_H and EW\_L for EquiWing index, EW- $C_H$  and EW- $C_L$  for EquiWing-Comp index, and BaseLine\_H and BaseLine\_L for BaseLine algorithm, for the corresponding query sets. The average running time for each method is reported in Fig. 9 while varying the parameter k. We observe that for most of the datasets, EW-C is the most efficient k-wing search method, which is at least one order of magnitude faster than EW for the high-degree queries, for maximum values of k. The better performance of EW-Ccan be explained using the reduced number of super nodes in comparison to EW, which expedites the query processing. The performance gap increases significantly with the larger datasets, such as YouTube and Stackoverflow. These experimental evaluations yet again provide the superiority of *EquiWing-Comp* for k-wing search. Moreover, we can easily infer that an approach without an index is infeasible and impractical in large datasets. For Stackover flow, the running time of *BaseLine* is at least  $10^4$  times slower than that of the algorithms using the indices.

# C. Dynamic maintenance of EW and EW-C

In this set of experiments, we compare the performances of incremental update of the EW and EW-C when G is updated with new edges insertion and existing edges deletion. We randomly select 100 edges for insertion/deletion, and update the wing number for the edges in both the indices after each insertion/deletion. The average update time which includes the edge wing number update and the indices update time, is reported in Table IV. EW is updated using Algorithm 3, further we compress the updated EW to produce EW-C with a marginal extra cost for compression. The compression cost for EW-C is almost trivial for insertion in all the datasets

while it is comparatively more for the deletion yet the total update time for EW-C is still very less w.r.t construction of EW-C from the scratch. We have also reported the index construction time for the EW and EW-C indices from scratch.

The results in Table IV show that the update time per edge insertion ranges from 0.04% (Producer) to 2.3% (Stackoverflow) of the index construction from scratch. Thus, handling edge insertion is highly efficient. For the deletion case, the update time per edge deletion ranges from 0.4% (Producer) to 23.9% (Stackoverflow) of the index construction from scratch. We can see that the incremental update approaches are several orders of magnitude faster than constructing the EW and EW-C from scratch when G is updated. This demonstrates the superiority of our proposed incremental update algorithms.

#### D. Case Study on Unicode

We conduct a case study on the Unicode dataset [15] to exhibit the effectiveness of personalized k-wing model. It is composed of two sets of vertices i.e. languages and countries. An edge between two vertices depicts the language spoken in the country. We perform the k-wing search for the English language ('en') in the Unicode dataset with k = 6 and k = 7. The results are shown in Fig. 10a and 10b, respectively. We recognize that 'en' participates with two 6-wings. The first one contains edges with the maximum  $\psi = 6$  (green). The second one contains edges with  $\psi = 14$  (blue), which indicates it can further contain more dense k-wings. Therefore, in Fig. 10b, we set the value of k = 7, the resulting k-wings are formed with the vertices (languages) fr', ar', es', tr', de' and el'. Fig. 10b shows the green subgraphs are dissolved indicating that en' is more tightly related to the other k-wings. Hence, by tuning k, we can query a number of k-wings with different density and cohesiveness, which is crucial for personalized kwing search in large graph analysis and studies. Note that we duplicate some languages that participate in more than one




Fig. 10: k-wings in Unicode Language datasets

*k*-wings in Fig. 10, e.g.,  $'ku_1'$  and  $'ku_2'$ , for a better visual representation.

### VI. RELATED WORK

Bipartite cohesive subgraph detection. In this set of work, the problem focuses on enumerating all the cohesive subgraphs in a bipartite graph. Recently, the bipartite graph decomposition has attracted a lot of attention from the researchers [19], [29], [22], which can be used for querying cohesive subgraphs. Even though [18] and [21] improved the decomposition algorithm by improving the butterfly counting, yet they are inefficient for repetitive query processing. [16] presented an index-based approach to enumerate all the  $(\alpha, \beta)$ -core structures in a bipartite graph. The (k, P)-Bitruss model for the bipartite graph was also proposed in [25] to determine the densely connected vertex of the same type. Recently, [9] proposed a community search (or cohesive subgraph search) in heterogeneous networks based on (k, P)-core structure. The dynamic maintenance of the index for cohesive subgraph search was discussed in [16].

**Cohesive subgraph search.** The cohesive subgraph search has been implemented using different distinct cohesive structures such as *k*-core [20], *k*-truss [11], [3], and *k*-edge connected subgraph [28], [5], [6], etc. However, all of them are from the field of unipartite graphs. Unfortunately, there are very few such cohesive subgraph search models for bipartite graphs. Recently, [23] proposed a community search in a weighted bipartite graphs using a  $(\alpha, \beta)$ -core model. The resulting significant  $(\alpha, \beta)$ -community  $\mathcal{R}$  for a query vertex q adopts  $(\alpha, \beta)$ -core to characterize the engagement level of vertices, and maximizes the minimum edge weight (significance) within  $\mathcal{R}$ . [3] and [11] also discussed the incremental dynamic maintenance algorithm for k-truss.

### VII. CONCLUSION

In this paper, we examine the problem of personalized *k*-wing search for large and dynamic bipartite graphs. We propose two indices *EquiWing* and *EquiWing-Comp* to tackle the problem efficiently, which leads to linear time search algorithms. We construct *EquiWing-Comp* by proposing the *k*-butterfly loose connectivity and exploiting the hierarchical property of the *k*-wing, which further speeds up the query processing. We also discuss the efficient maintenance of the proposed indices in dynamic bipartite graphs. We conduct extensive experiments across large real-world datasets. From these experiments, we observe the superiority of our index based approaches *EquiWing* and *EquiWing-Comp* over the

baseline approach. The experiments also display the better compression and performance of *EquiWing-Comp* over *EquiWing*. Moreover, a case study is presented to display the effectiveness of our personalized k-wing model.

#### REFERENCES

- A. Abbasi, L. Hossain, and L. Leydesdorff. Betweenness centrality as a driver of preferential attachment in the evolution of research collaboration networks. *Journal of Informetrics*, 6(3):403–412, 2012.
- [2] A. Abidi, R. Zhou, L. Chen, and C. Liu. Pivot-based maximal biclique enumeration. In C. Bessiere, editor, *IJCAI*, pages 3558–3564, 7 2020.
- [3] E. Akbas and P. Zhao. Truss-based community search: a trussequivalence based indexing approach. PVLDB, 10(11):1298–1309, 2017.
- [4] V. Arnaboldi, R. I. M. Dunbar, A. Passarella, and M. Conti. Analysis of co-authorship ego networks. In A. Wierzbicki, U. Brandes, F. Schweitzer, and D. Pedreschi, editors, *Advances in Network Science*, pages 82–96, Cham, 2016. Springer International Publishing.
- [5] R. S. Burt et al. Brokerage and closure: An introduction to social capital. Oxford university press, 2005.
- [6] L. Chang, J. X. Yu, L. Qin, X. Lin, C. Liu, and W. Liang. Efficiently computing k-edge connected components via graph decomposition. In *SIGMOD*, pages 205–216, 2013.
- [7] I. S. Dhillon. Co-clustering documents and words using bipartite spectral graph partitioning. In *SIGKDD*, pages 269–274, New York, NY, USA, 2001. ACM.
- [8] D. C. Fain and J. O. Pedersen. Sponsored search: A brief history. Bulletin of the american Society for Information Science and technology, 32(2):12–13, 2006.
- [9] Y. Fang, Y. Yang, W. Zhang, X. Lin, and X. Cao. Effective and efficient community search over large heterogeneous information networks. *PVLDB*, 13(6):854–867, 2020.
- [10] D. Gibson, R. Kumar, and A. Tomkins. Discovering large dense subgraphs in massive graphs. In *PVLDB*, pages 721–732, 2005.
- [11] X. Huang, H. Cheng, L. Qin, W. Tian, and J. X. Yu. Querying k-truss community in large and dynamic graphs. In *SIGMOD*, pages 1311– 1322. ACM, 2014.
- [12] S. D. Hunter III and R. Chinta. Structural holes and banner-ad clickthroughs. *Technology and Investment*, 4(01):30, 2013.
- [13] B. Kaya. Hotel recommendation system by bipartite networks and link prediction. *Journal of Information Science*, page 0165551518824577, 2019.
- [14] R. Kumar, J. Novak, and A. Tomkins. Structure and evolution of online social networks. In *Link mining: models, algorithms, and applications*, pages 337–357. Springer, 2010.
- [15] J. Kunegis. Konect: the koblenz network collection. In WWW, pages 1343–1350. ACM, 2013.
- [16] B. Liu, L. Yuan, X. Lin, L. Qin, W. Zhang, and J. Zhou. Efficient ( α, β)-core computation in bipartite graphs. *The VLDB Journal*, pages 1–25, 2020.
- [17] R. V. Oliveira, B. Zhang, and L. Zhang. Observing the evolution of internet as topology. In SIGCOMM, pages 313–324, 2007.
- [18] S.-V. Sanei-Mehri, A. E. Sariyuce, and S. Tirthapura. Butterfly counting in bipartite networks. In *SIGKDD*, pages 2150–2159, New York, NY, USA, 2018. ACM.
- [19] A. E. Sariyüce and A. Pinar. Peeling bipartite networks for dense subgraph discovery. In WSDM, pages 504–512, 2018.
- [20] M. Sozio and A. Gionis. The community-search problem and how to plan a successful cocktail party. In *SIGKDD*, pages 939–948, New York, NY, USA, 2010. ACM.
- [21] K. Wang, X. Lin, L. Qin, W. Zhang, and Y. Zhang. Vertex priority based butterfly counting for large-scale bipartite networks. *PVLDB*, 12(10):1139–1152, 2019.
- [22] K. Wang, X. Lin, L. Qin, W. Zhang, and Y. Zhang. Efficient bitruss decomposition for large-scale bipartite graphs. In *ICDE*, pages 661–672. IEEE, 2020.
- [23] K. Wang, W. Zhang, X. Lin, Y. Zhang, L. Qin, and Y. Zhang. Efficient and effective community search on large-scale bipartite graphs. arXiv preprint arXiv:2011.08399, 2020.
- [24] Y. Yamanishi. Chemogenomic approaches to infer drug-target interaction networks. In *Data Mining for Systems Biology*, pages 97–113. Springer, 2013.

- [25] Y. Yang, Y. Fang, X. Lin, and W. Zhang. Effective and efficient truss computation over large heterogeneous information networks. ICDE, 2020.
- [26] J. Zhang, P. S. Yu, and Y. Lv. Enterprise employee training via project team formation. In WSDM, pages 3–12, 2017.
- [27] L. Zhang, J. Li, Q. Zhang, F. Meng, and W. Teng. Domain knowledgebased link prediction in customer-product bipartite graph for product recommendation. *International Journal of Information Technology & Decision Making*, 18(01):311–338, 2019.
- [28] R. Zhou, C. Liu, J. X. Yu, W. Liang, B. Chen, and J. Li. Finding maximal k-edge-connected subgraphs from a large graph. In *EDBT*, pages 480–491, 2012.
  [29] Z. Zou. Bitruss decomposition of bipartite graphs. In *DASFAA*, pages
- [29] Z. Zou. Bitruss decomposition of bipartite graphs. In DASFAA, pages 218–233. Springer, 2016.