A w-M phantom transition at $z_t < 0.1$ as a resolution of the Hubble tension

George Alestas,* Lavrentios Kazantzidis,[†] and Leandros Perivolaropoulos[‡]

Department of Physics, University of Ioannina, GR-45110, Ioannina, Greece (Dated: April 21, 2021)

A rapid phantom transition of the dark energy equation of state parameter w at a transition redshift $z_t < 0.1$ of the form $w(z) = -1 + \Delta w \Theta(z_t - z)$ with $\Delta w < 0$ can lead to a higher value of the Hubble constant while closely mimicking a Planck $18/\Lambda$ CDM form of the comoving distance $r(z) = \int_0^z \frac{dz'}{H(z')}$ for $z > z_t$. Such a transition however would imply a significantly lower value of the SnIa absolute magnitude M than the value M_C imposed by local Cepheid calibrators at z < 0.01. Thus, in order to resolve the H_0 tension it would need to be accompanied by a similar transition in the value of the SnIa absolute magnitude M as $M(z) = M_C + \Delta M \Theta(z - z_t)$ with $\Delta M < 0$. This is a Late w-M phantom transition (LwMPT). It may be achieved by a sudden reduction of the value of the normalized effective Newton constant $\mu = G_{\text{eff}}/G_{\text{N}}$ by about 6% assuming that the absolute luminosity of SnIa is proportional to the Chandrasekhar mass which varies as $\mu^{-3/2}$. We demonstrate that such an ultra low z abrupt feature of w-M provides a better fit to cosmological data compared to smooth late time deformations of H(z) that also address the Hubble tension. For $z_t = 0.02$ we find $\Delta w \simeq -4$, $\Delta M \simeq -0.1$. This model also addresses the growth tension due to the predicted lower value of μ at $z > z_t$. A prior of $\Delta w = 0$ (no w transition) can still resolve the H_0 tension with a larger amplitude M transition with $\Delta M \simeq -0.2$ at $z_t \simeq 0.01$. This implies a larger reduction of μ for z > 0.01 (about 12%). The LwMPT can be generically induced by a scalar field non-minimally coupled to gravity with no need of a screening mechanism since in this model $\mu = 1$ at z < 0.01.

I. INTRODUCTION

The cosmological comoving distance to redshift z defined in a flat universe as $r(z)=\int_0^z \frac{dz'}{H(z')}$ where H(z) is the Hubble expansion rate has been constrained to a level of about 2% using standard candles (SnIa calibrated with Cepheid stars [1-3] and Red Giant stars [4, 5] or megamasers in accretion disks [6]), a standard ruler (the sound horizon at last scattering calibrated using the CMB anisotropy spectrum [7, 8] and/or Big Bang Nucleosynthesis (BBN) [9]), strong gravitational lensing [10, 11] and gravitational waves [12, 13]. The comoving distance determined using calibrated standard candles at z < 0.1 is offset with the comoving distance determined using the sound horizon standard ruler at z > 0.1, by about 9% which corresponds to a tension of about 5σ . In the context of a Planck18/ Λ CDM form of H(z)this mismatch of r(z) becomes realized as a mismatch of the values of the Hubble constant determined by the two methods [14, 15].

Despite of intense efforts [16–19] it has not been possible to reliably identify systematic errors of the calibrators used in the context of the two methods. For example parallax data from Gaia have recently confirmed [20, 21] the calibration of Cepheid stars while attempts to recalibrate the sound horizon assuming e.g. neutrino self interactions [22], early dark energy [23–29] or modified gravity [30, 31] have either failed to significantly reduce

the tension level [31, 32] or produced new tensions with other cosmological data [33, 34] (including growth rate from weak lensing [35–38] and peculiar velocities [39–44]). It therefore becomes increasingly probable that the mismatch in the high-z -low-z form of r(z) is indeed a physical effect [45] that will require deformation of H(z) from its Planck18/ Λ CDM form and/or some other modification of late time physics.

Attempts to consider smooth deformations of H(z) [46–52] at $z \simeq O(1)$ have been successful in matching $r(z_{rec})$ with r(z=0) but have been unable to match the value of $r(z \simeq O(1))$ which is strongly constrained by BAO and SnIa data to be close to the form indicated by Planck18/ Λ CDM.

A remaining possibility is that of an abrupt deformation of H(z) at $z \lesssim 0.1$ (H(z) transition). Such a deformation has been considered in previous studies [53– [55] as a discontinuity of H(z) occurring at $z_t < 0.1$. It was shown however, that if such a feature occurs at $z_t < 0.01$ i.e. below the redshift where Hubble flow starts, it would be undetectable by standard candles [54] and thus it would not be able to justify the measured decreased value of r(z) at low z. On the other hand, if it occurred at $0.01 < z_t < 0.1$ with the proper amplitude to reduce r(z) to the required level, it would have to produce a step-like feature in the SnIa Hubble diagram with amplitude $\Delta m = 0.2$. A discontinuity with such an amplitude is inconsistent with the Pantheon data. It is therefore clear that even though the existence of a feature in the form of H(z) at $z_t < 0.1$ is likely, this feature is severely constrained by both the constraints on the comoving distance r(z) at z > 0.1 as well as by the measured SnIa magnitudes which are not consistent

^{*} g.alestas@uoi.gr

[†] l.kazantzidis@uoi.gr

[‡] leandros@uoi.gr

with a large step-like discontinuity. This problem can be avoided by assuming a transition of the SnIa absolute magnitude M at $z_t \in [0.01, 0.1]$ which can nullify the required step-like feature of the apparent magnitudes while being consistent with value of the absolute magnitude implied by local Cepheid calibrators. In the present analysis we propose such a feature in the form of a a transition of the SnIa absolute magnitude accompanied by transition of the equation dark energy of state parameter $w(z) \equiv \frac{p_{de}(z)}{\rho_{de}(z)}$ [56, 57].

In particular, we consider a transition of w(z) as

$$w(z) = -1 + \Delta w \Theta(z_t - z) \tag{1.1}$$

while also allowing for a corresponding transition for the SnIa absolute magnitude M (due to fundamental physics changes that accompany the w transition) of the form

$$M(z) = M_C + \Delta M \Theta(z - z_t) \tag{1.2}$$

where Θ is the Heaviside step function, $M_C = -19.24$ is the SnIa absolute magnitude calibrated by Cepheids [58, 59] at z < 0.01 and ΔM , Δw are parameters to be fit by the data.

The equation of state parameter determines the gravitational properties and the evolution of dark energy density ρ_{de} . From energy momentum conservation $d(\rho_{de}a^3) = -p_{de}d(a^3)$ it is easy to show that the evolution of dark energy density is obtained as

$$\rho_{de}(z) = \rho_{de}(z_p) \int_{z_p}^{z} \frac{dz'}{1+z'} (1+w(z')) = \rho_{de}(z_p) \left(\frac{1+z}{1+z_p}\right)^{3(1+w)}$$
(1.3)

where in the last equality a constant w was assumed and z_p is a pivot redshift which may be assumed equal to

the present time or equal to the transition time z_t . Eqs. (1.1) and (1.3) imply a continuous Hubble expansion rate $h(z) \equiv H(z)/100km/(sec \cdot Mpc)$ of the form

$$h_w(z)^2 \equiv \omega_m (1+z)^3 + \omega_r (1+z)^4 + (h^2 - \omega_m - \omega_r) \left(\frac{1+z}{1+z_t}\right)^{3 \Delta w} \qquad z < z_t$$

$$h_w(z)^2 \equiv \omega_m (1+z)^3 + \omega_r (1+z)^4 + (h^2 - \omega_m - \omega_r) \qquad z > z_t$$
(1.4)

where $\omega_m \equiv \Omega_{0m}h^2$, $\omega_r \equiv \Omega_{0r}h^2$ are the matter and radiation density parameters assumed fixed to their Planck18/ Λ CDM values in the next section and h is a parameter distinct from the rescaled measurable Hubble parameter $h_w(z=0)^1$. In what follows we assume $0.01 < z_t < 0.1$ and define $h_{local} \equiv 0.74$ and $h_{CMB} \equiv 0.674$ which correspond to the Hubble constant values obtained with local standard candle measurements of r(z) ($H_0 = H_0^{R19}$) and sound horizon standard ruler measurements ($H_0 = H_0^{P18}$ calibrated by Planck18/ Λ CDM) respectively.

In the context of the above Late w-M Phantom Transition (LwMPT) model the following interesting questions emerge:

• What is the functional form of $\Delta w(z_t)$ so that $h_w(z=0)=h_{local}$ as implied by local measurements while maintaining the required Planck18/ Λ CDM form of r(z) for $z\gg z_t$?

- How closely does the LwMPT model reproduce the form of the Planck18/ Λ CDM comoving distance r(z) for $z>z_t$? How does this form of r(z) compare with the corresponding form of the H(z) transition?
- How does the quality of fit of the LwMPT model to cosmological data (CMB, SnIa, BAO and SH0ES) compare with the corresponding quality of fit of typical models that utilize smooth deformations of H(z) to address the H_0 tension?
- What are the favored values of Δw , ΔM and what are the implications for general relativity and for the future evolution of the universe?

In the present analysis we address the above questions. The structure of this paper is the following: In the next section we investigate analytically the ability of the LwMPT model (1.4) to reproduce the Planck18/ Λ CDM form of the comoving distance for $z > z_t$ while keeping $h_w(z=0) = 0.74$. We also identify the values $\Delta w(z_t)$ that achieve this goal using an analytical approach. In section III we use cosmological data (CMB, SnIa, BAO and SH0ES) to identify the best fit parameter values for

¹ The parameter h would be equal to the measured rescaled Hubble parameter $h_w(z=0)$ in the limit $z_t \to 0$.

various transition redshifts z_t and identify the improvement of the quality of fit as z_t decreases down to the minimum acceptable value $z_t \simeq 0.02$. We also compare this quality of fit to the data with the Planck18/ Λ CDM model (without the SH0ES datapoint) and with a typical smooth H(z) deformation model (wCDM) that is designed to address the Hubble tension. Finally in section IV we summarize the main results of our analysis and discuss the implications of these results for the future evolution of the universe if this model is indeed realized in Nature. We also discuss possible future extensions of this analysis.

II. THE COSMOLOGICAL COMOVING DISTANCE IN THE LwMPT MODEL

In order to fix the parameters ω_m , ω_r , h and Δw in the LwMPT ansatz (1.4) we impose the following conditions:

• It should reproduce the comoving distance corresponding to Planck18/ Λ CDM r_{Λ} for $z \gg z_t$ where

$$r_{\Lambda}(z) \equiv \int_{0}^{z} \frac{dz'}{\omega_{m}(1+z')^{3} + \omega_{r}(1+z')^{4} + (h^{2} - \omega_{m} - \omega_{r})}$$
(2.1) where $\omega_{m} \equiv \Omega_{0m}h^{2} = 0.143, \ \omega_{r} \equiv \Omega_{0r}h^{2} = 4.64 \times 10^{-5} \ \text{and} \ h = h_{CMB} = 0.674.$

• It should reproduce the local measurements of the Hubble parameter

$$h_w(z=0) = h_{local} = 0.74.$$
 (2.2)

The first condition fixes the parameters ω_m , ω_r and h to their Planck18/ Λ CDM best fit values. Since we consider $z_t < 0.1 \ll 1$ it is straightforward to obtain an upper bound for the relative difference

$$\frac{\Delta r}{r}(z) \equiv \frac{r_w(z) - r_{\Lambda}(z)}{r_{\Lambda}(z)} < \frac{h_{local} - h_{CMB}}{h_{CMB}} \simeq 0.1 \quad (2.3)$$

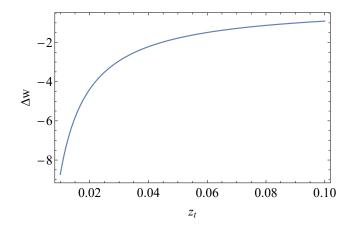


FIG. 1. The equation of state shift Δw required for $h_w(z=0) = h_{local}$ as a function of the transition redshift z_t . Notice the strongly phantom behavior of the dark energy equation of state $w = -1 - \Delta w$ for $z < z_t$.

where $r_w(z) \equiv \int_0^z \frac{dz'}{h_w(z')}$ is the comoving distance corresponding to the LwMPT model (1.4). $\frac{\Delta r}{r}(z)$ is maximum at z=0 and decreases rapidly as z increases as demonstrated below.

The second condition imposes the constraint (2.2) on eq. (1.4) and leads to a relation between Δw and z_t of the form (here we neglect ω_r as it has practically no effect on Δw)

$$\Delta w = \frac{Log\left(h^2 - \omega_m\right) - Log\left(h_{local}^2 - \omega_m\right)}{3Log(1 + z_t)} \tag{2.4}$$

where $h=h_{CMB}=0.674$ and $\omega_m=\Omega_{0m}h^2=0.143$ as implied by the first condition and for consistency with the CMB anisotropy spectrum. In Fig. 1 we show a plot of $\Delta w(z_t)$ demonstrating the strongly present day phantom behavior of dark energy implied by this class of models.

It is of interest to compare the form of the comoving distance r(z) predicted in the context of the LwMPT model $r_w(z)$ with other proposed H(z) deformations for the resolution of the Hubble tension. In Fig. 2 we show a plot of the function $f(z) \equiv z/r(z)$ (whose $z \to 0$ limit is the Hubble constant) for three proposed H(z) deformation resolutions of the Hubble tension: the LwMPT model, the H(z) transition model and the wCDM with fixed w = -1.22 model [46, 47, 49]. The H(z) transition model is defined as

$$h_{\delta}(z)^{2} \equiv (1 + \frac{\delta h}{h} \Theta(z_{t} - z))^{2} \left[\omega_{m} (1 + z)^{3} + \omega_{r} (1 + z)^{4} + (h^{2} - \omega_{m} - \omega_{r}) \right]$$
(2.5)

where $\frac{\delta h}{h} = \frac{h_{local} - h_{CMB}}{h_{CMB}}$, $h = h_{CMB}$ and ω_m , ω_r are

assumed fixed to their Planck 18/ACDM best fit values. The fixed w (wCDM) smooth H(z) deformation model is defined as

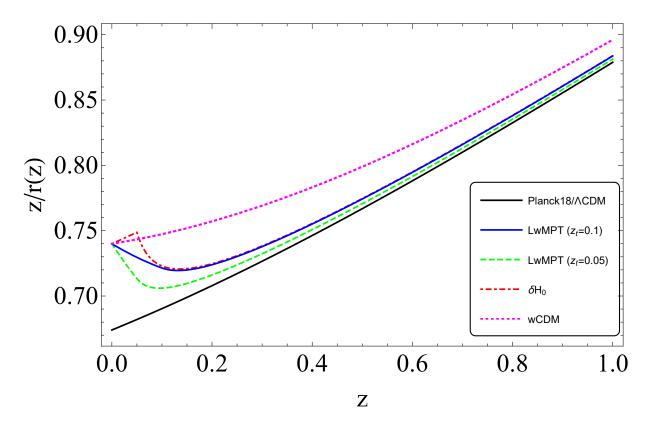


FIG. 2. The function f(z) = z/r(z) where r(z) is the comoving distance to redshift z for the cosmological models Planck18/ Λ CDM (black continuous line), wCDM with w = -1.2 (magenta dotted line), H(z) transition (2.5) with $z_t = 0.05$ and $\frac{\delta h}{h} = (h_{local} - h_{CMB})/h_{CMB}$ (red dot-dashed line), LwMPT with $z_t = 0.05$ and $w(z < z_t) = -1 - \Delta w = -2.78$ as indicated by eq. (2.4) (green dashed line) and LwMPT with $z_t = 0.1$ and $w(z < z_t) = -1 - \Delta w = -1.91$ as indicated by eq. (2.4) (blue continuous line). Notice that even though all three models approach $r_{\Lambda}(z)$ asymptotically, the two LwMPT models remain closest to the Planck18/ Λ CDM comoving distance $r_{\Lambda}(z)$ while at the same time they are consistent with the local measurement of the Hubble constant since $h_w(z = 0) = 0.74$.

$$h_{wf}(z)^2 \equiv \omega_m (1+z)^3 + \omega_r (1+z)^4 + (h^2 - \omega_m - \omega_r)(1+z)^{3(1+w)}$$
(2.6)

where w = -1.22, $h = h_{local}$ and ω_m , ω_r are assumed fixed to their Planck18/ Λ CDM best fit values [46].

All three models that address the H_0 tension shown in Fig. 2 satisfy by construction two necessary conditions

$$h(z=0) = h_{local} (2.7)$$

$$r(z) \to r_{\Lambda}(z)$$
 for $z \gtrsim O(1)$. (2.8)

These conditions along with the fact that we fix the parameters ω_m and ω_r to their best fit $\Lambda \mathrm{CDM}$ values secure the fact that all three models produce the same CMB anisotropy spectrum as Planck18/ $\Lambda \mathrm{CDM}$ while at the same time they predict a Hubble parameter equal to its locally measured value $h(z=0)=h_{local}$. However, the three models do not approach the Planck18/ $\Lambda \mathrm{CDM}$ comoving distance $r_{\Lambda}(z)$ with the same efficiency as z increases. As is clearly seen in Fig. 2, the LwMPT model with both $z_t=0.1$ and $z_t=0.05$ approaches $r_{\Lambda}(z)$ faster than the other two models. Since Planck18/ $\Lambda \mathrm{CDM}$ provides an excellent fit to most geometric cosmological

probes at z > 0.1 it is anticipated that LwMPT will produce a better fit to cosmological data than the smooth deformations of H(z) like wCDM or the discontinuous H(z) transition model which produces an unnatural step in r(z) and moves away from $r_{\Lambda}(z)$ for $z < z_t$ as z increases. This improved quality of fit is also demonstrated in the next section.

Any H(z) deformation models that address the Hubble tension should not only be consistent with the locally measured value of the Hubble parameter H_0 and with the Planck18/ Λ CDM form of H(z). It should also be consistent with the value M_C of the absolute magnitude of SnIa as determined by Cepheid calibrators [58, 59]. This may be seen by considering the equation that connects the SnIa measured apparent magnitudes at redshift z_i with the Hubble free luminosity distance and the Hubble parameter which may be written as

$$m(z_i) = M - 5\log_{10}\left[H_0 \cdot \text{Mpc/}c\right] + 5\log_{10}(D_L(z_i)) + 25$$
(2.9)

where $D_L(z) = H_0 d_L(z)/c$ is the Hubble free luminosity distance. Given the measured $m(z_i)$ datapoints the best fit Hubble parameter in the context of local measurements can decrease to become consistent with the sound horizon calibrator by either decreasing $D_L(z)$ (deforming H(z)) or by decreasing the absolute magnitude M. Such a decrease of M can be achieved either by discovering a systematic effect of the Cepheid calibrators or by assuming an M transition at z > 0.01 due to an abrupt change of fundamental physics. The deformation of $D_L(z)$ is severely constrained by the standard ruler constraints based on the sound horizon (CMB and BAO) and even though it is most efficient in the context of very late transitions as the one discussed in the present analysis it may still not be enough to compensate with the decrease of H_0 while keeping M fixed to its Cepheid calibrated value $M = M_C$. A common error made in late time approached of the Hubble tension is to either marginalize over M with a flat prior or allow it to vary along with the cosmological parameters in the context of the maximum likelihood method. This may lead to a best fit value of M that is inconsistent with the Cepheid measured value M_C thus invalidating the results of such analysis. This problem may be overcome by allowing for a transition of M from its measured value M_C at $z < z_t \simeq 0.01$ to a value lower than M_C by $\Delta M \geq -5\log_{10}\left[\frac{H_0^{\rm R19}}{H_0^{\rm P18}}\right] \simeq -0.2$ at $z>z_t \simeq 0.01$. Thus in the next section we allow M to vary along with the cosmological parameters in order to achieve a good fit to the data and at the end we determine the required magnitude of the M transition assumed to take place at the same time as the w transition $z = z_t$ in the context of a common physical origin. Note however that for $\Delta M = -5\log_{10}\left[\frac{H_0^{\rm R19}}{H_0^{\rm P18}}\right] \simeq -0.2$ the M transition may be sufficient for the resolution of the H_0 tension with no need for a w transition.

III. FITTING LwMPT TO COSMOLOGICAL DATA AND COMPARISON WITH wCDM

In this section we use a wide range of cosmological data to estimate the quality of fit and the best fit parameter values of three representative cosmological models:

- The LwMPT class of models defined by a Hubble expansion rate similar to that of eq. (1.4). Here we remove the constraint $w_{>} = -1$ for $z > z_{t}$ as well as the constraint $\omega_{m} = 0.143$. Thus the model is now allowed to have three free parameters for each fixed value of z_{t} : $w_{>}$, $w_{<} \equiv w_{>} + \Delta w$ and ω_{m} . However, as discussed below, the additional free parameters end up constrained by the data very close to the values considered fixed in the previous section. The constraint $h(z=0) = h_{local}$ is imposed as a prior in the analysis.
- The wCDM model defined in (2.6) with two free

parameters: w and ω_m . The constraint $h(z=0) = h_{local}$ is imposed as a prior in the analysis.

• The Λ CDM model defined by (2.6) with w=-1. No constraint for h(z=0) is imposed on this model in order to maximize the quality of fit to the data and use the model as a benchmark for comparison with the other models that address the H_0 tension. Thus we use the term u Λ CDM ("u" for "unconstrained") to denote it. It is considered as a baseline to compute residuals of χ^2 to compare the other two representative models. Its best fit parameter values ($\Omega_{0m}=0.312\pm0.006, H_0=67.579\pm0.397$) in the context of the dataset we use are almost identical with Planck18/ Λ CDM.

We use the following data to identify the quality of fit of these models

- The Pantheon SnIa dataset [60] consisting of 1048 distance modulus datapoints in the redshift range $z \in [0.01, 2.3]$.
- A compilation of 9 BAO datapoints in the redshift range $z \in [0.1, 2.34]$. The compilation is shown in the Appendix.
- The latest Planck18/ Λ CDM CMB distance prior data (shift parameter R [61] and the acoustic scale l_a [62]). These are highly constraining datapoints based on the observation of the sound horizon standard ruler at the last scattering surface $z \simeq 1100$. The covariance matrix of these datapoints and their values are shown in the Appendix.
- A compilation of 41 Cosmic Chronometer (CC) datapoints in the redshift range $z \in [0.1, 2.36]$. These datapoints are shown in the Appendix and have much less constraining power than the other data we use.

Using these data (total of 1100 data points) we used the maximum likelihood method [63] to minimize the total χ^2 defined as

$$\chi^2 = \chi_{CMB}^2 + \chi_{BAO}^2 + \chi_{CC}^2 + \chi_{Panth}^2 \tag{3.1}$$

and calculate the residual $\Delta \chi^2$ with respect to the u Λ CDM model for the LwMPT class (as a function of z_t) and for wCDM. Since the CMB data are the most constraining, we have found the anticipated best fits $\omega_m \simeq 0.143$ and w = -1.22 for wCDM (see Ref. [46] for a detailed analysis of these results).

In Fig. 3 we show the residuals $\Delta \chi^2$ for the best fit LwMPT models as a function of z_t (blue points) and the corresponding residual $\Delta \chi^2$ for the best fit wCDM model (horizontal black line). As mentioned in the previous section no prior is imposed on M but at the end we will identify the magnitude ΔM of the required M transition. The rapid improvement of the fit compared

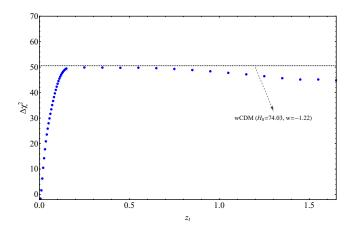


FIG. 3. The residuals $\Delta \chi^2$ plotted against the values of the transition redshift z_t for the LwMPT (blue dots) and wCDM (black dotted line) with w = -1.22. The LwMPT model seems to achieve a significantly better fit for small z_t values.

to wCDM for the LwMPT models as z_t decreases below $z_t \simeq 0.15$ is clear. The best fit parameter values for $w_{<}(z < z_t)$ and $w_{>}(z > z_t)$ are shown in Table I. In parenthesis next to each $w_{<}$ best fit we show the predicted value in the context of the analysis of the previous section (eq. (2.4)) which assumes $w_{>} = -1$.

The forms of the comoving Hubble parameter H(z)/(1+z) for two LwMPT models with $z_t < 0.1$, the best fit wCDM and u Λ CDM are shown in Fig. 4. This figure demonstrates the efficiency of LwMPT in mimicking the best fit u Λ CDM model (which is almost identical with Planck18/ Λ CDM) while at the same time addressing the Hubble tension by reaching $h(z=0) = h_{local}$ in a continuous manner. On the other hand the smoother approach of wCDM is much less efficient in mimicking Planck18/ Λ CDM and the price it pays for this inability is a much worse quality of fit compared to LwMPT as shown in Fig. 3.

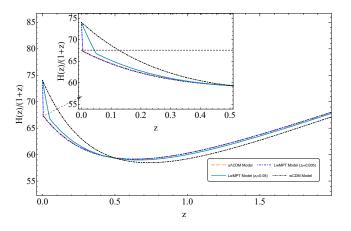


FIG. 4. The forms of the comoving Hubble parameter H(z)/(1+z) for two LwMPT models with $z_t < 0.1$, the best fit wCDM and $u\Lambda CDM$.

TABLE I. The values of the LwMPT model best fit parameters Ω_{0m} , $w_{<}$ ($z < z_{t}$) and $w_{>}$ ($z > z_{t}$) corresponding to different indicative values of the transition redshift z_{t} , along with each case's $\Delta\chi^{2}$ with respect to u Λ CDM. In parenthesis we show the analytically predicted values of $w_{<}$ which were obtained from eq. (2.4) (i.e. assuming $w_{>} = -1$ and imposing the constraint $h(z=0) = h_{local}$ on the LwMPT ansatz (1.4)). Notice that the best fit values of Ω_{0m} are consistent with the CMB spectrum requirement of $\omega_{m} = 0.143$ in view of the constraint $h(z=0) = h_{local}$ imposed in all cases.

z_t	$\Delta \chi^2$	Ω_{0m}	$w_{<} (z < z_t)$	$w_> (z > z_t)$
0.005	-1.9	0.2609	-18.44(-18.4)	-1.005
0.01	0.8	0.2608	-9.93(-9.7)	-1.001
0.02	9.7	0.2607	-5.28(-5.3)	-1.011
0.04	23.1	0.2606	-2.93(-3.2)	-1.037
0.05	27.6	0.2607	-2.48(-2.8)	-1.049
0.06	31.3	0.2607	-2.19(-2.5)	-1.059
0.08	37.9	0.2608	-1.81(-2.1)	-1.085
0.1	43.3	0.2611	-1.58(-1.9)	-1.115
0.2	50.1	0.2622	-1.22(-1.4)	-1.230

The difficulty of the smooth H(z) deformation models that address the Hubble tension in fitting the BAO and SnIa data is also demonstrated in Fig. 5 where we show the BAO and SnIa data (residuals from the best fit u Λ CDM) along with the best fit residuals for the wCDM and LwMPT models.

The right panel of Fig. 5 indicates that the LwMPT model with $z_t = 0.02$ which can resolve the Hubble tension, closely mimics the apparent magnitudes of u Λ CDM for $z > z_t$ but for $z < z_t$ it predicts a small reduction of the residual apparent magnitudes. The question therefore to address is the following: Is there a hint for such a statistically significant reduction of the measured absolute magnitudes in redshifts close to the transition redshift $z_t \simeq 0.02$? Interestingly, this is indeed the case!

The left panel of Fig. 6 shows the N=150 point moving average of the standardized residual absolute magnitudes with respect to the best fit ΛCDM model. The ΛCDM standardized residual apparent magnitudes are defined as

$$\Delta \bar{m}(z_i) \equiv \frac{m_{obs}(z_i) - m_{th\Lambda CDM}(z_i, M_{bf}, \Omega_{0mbf})}{\sigma_{i-tot}} \quad (3.2)$$

where σ_{i-tot} is the total error (statistical+systematic), $M_{bf} = -19.23$ and $\Omega_{0mbf} = 0.30$ are the best fit parameter values of ΛCDM in the context of the Pantheon data and $m_{th\Lambda CDM}$ are the corresponding theoretically predicted apparent magnitudes. The N point moving average corresponding to the residual standardized datapoint point j ($j \in [1, 1048 - N]$) is defined as

$$\Delta \bar{m}_N^j(\bar{z}) \equiv \frac{1}{N} \sum_{i=j}^{j+N} \Delta \bar{m}(z_i)$$
 (3.3)

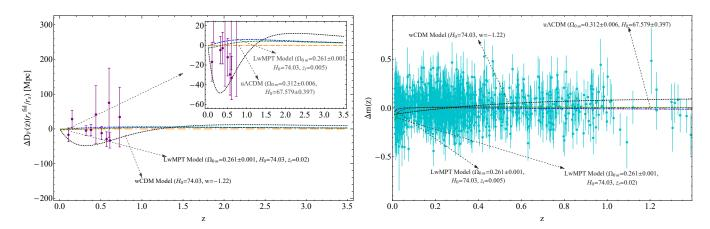


FIG. 5. Left panel: BAO data residuals $\Delta D_V \times \frac{r_s^{fid}}{r_s}$ from the best fit uACDM (orange dashed line) superimposed with the best fit residual curves corresponding to wCDM (dotted black line), LwMPT with $z_t = 0.005$ (blue dot dashed line) and LwMPT with $z_t = 0.02$ (green dashed line). Notice the difficulty of smooth H(z) deformation of wCDM to fit the data due to the constraint imposed by the local measurements of Hubble constant. Right panel: The Pantheon SnIa distance modulus residuals Δm from the best fit uACDM. The predicted distance modulus residual curves for wCDM (black dashed line), the LwMPT ($z_t = 0.005$) (blue dot dashed line) and the LwMPT ($z_t = 0.02$) (green dashed line) are also shown.

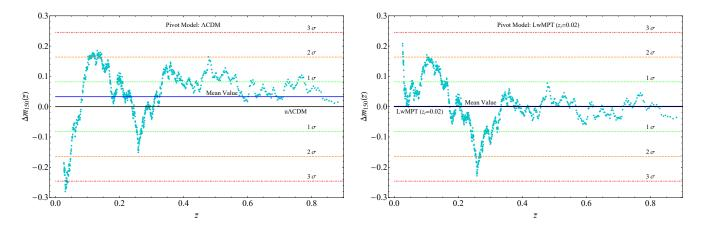


FIG. 6. Left panel: The 150 point moving average of the Pantheon SnIa standardized residual absolute magnitudes with respect to the best fit ΛCDM ($\Delta \bar{m}_{150}(\bar{z})$ of eqs (3.3-3.4)). Notice the sharp and peculiar drop at $z \lesssim 0.1$ (unlikely at more than 3σ level). Right panel: The 150 point moving average of the Pantheon SnIa standardized residuals with respect to the best fit LwMPT ($z_t = 0.02$). The sharp drop shown in the left panel has disappeared while the mean and the standard deviation of the moving average points have dropped significantly indicating that the LwMPT is a more natural pivot model than Planck18/ Λ CDM.

and the corresponding redshift is

$$\bar{z}_N^j \equiv \frac{1}{N} \sum_{i=j}^{j+N} z_i \tag{3.4}$$

For N=150 the left panel of Fig. 6 shows the form of $\Delta \bar{m}_N(\bar{z})$. Since the points are standardized and ignoring their correlations, we expect that the 1σ region will approximately correspond to $\sigma \simeq 1/\sqrt{N} \simeq 0.08$ which is also indicated in Fig. 6 up to the 3σ level. Interesting features of the binned Pantheon data have been identified in previous studies [17, 18]. Related to such features is a clear abrupt drop of the moving average of the standardized residuals from the $+2\sigma$ region to the -3σ region and

beyond clearly seen in the left panel of Fig. 6. The deepest part of this drop is at a redshift of about 0.02. This is precisely the type of signature anticipated in the context of the LwMPT model. Once we consider the residuals with respect not to the best fit ΛCDM but to the best fit LwMPT model with $z_t = 0.02$, this peculiar feature disappears (Fig. 6 right panel). In addition, the standard deviation of the points of the moving average of residuals decreases by about 20% (from 0.1 to 0.8) while their mean value shown in Fig. 6 drops sharply from 0.03 to 0.001. This is also a hint that the best fit LwMPT with $z_t = 0.02$ is a more natural pivot model than the best fit ΛCDM . This observation supports the consideration of a combined w-M transition for the resolution of the

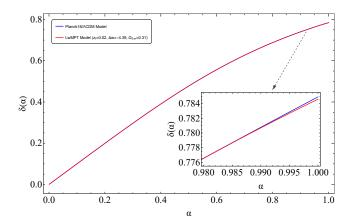


FIG. 7. The growth factors $\delta(\alpha)$ of the linear perturbations, for both the LwMPT, with $z_t=0.02$ and $\Delta w=-4.39$ (red line), and Planck18/ Λ CDM (blue line) models. Clearly, the effect of the w transition on the growth factor is negligible at it occurs at $a_t \simeq 0.98$.

Hubble tension instead of using simply an M transition.

In contrast to smooth H(z) deformations that in general tend to worsen the growth tension by increasing the growth rate of cosmological perturbations at early times [64] the proposed ultra-late w transitions have negligible effect on the growth rate of cosmological perturbations. At $z_t = 0.02$ most structures have already gone nonlinear during the w = -1 era and have decoupled from the effects of the background expansion. Even those fluctuations that are still linear do not have the time to respond to the change of w since it occurs at very low z $(z \simeq 0.02)$. In addition, the emerging strongly phantom background could only lead to a suppression of the growth due the super accelerating expansion which prevents the growth of perturbations. We demonstrate this minor suppressing effect on the growth in Fig. 7, where we have solved numerically the equation for the growth of linear perturbations for the LwMPT model for $z_t = 0.02$ and for the required $\Delta w = -4.39$ showing that the effect on the growth factor is negligible compared to the Planck18/ Λ CDM growth factor. If the effect of a possible gravitational transition inducing the change of Mwere to be taken into account, the decrease of the growth factor may be shown to be large enough to resolve also the growth tension [65].

In order to identify the magnitude of the required M transition we evaluate the best fit value of the absolute magnitude $M_{bf}(z_t)$ for $z_t[0.01, 0.15]$ (Fig. 8). Notice that $\Delta M \equiv M_C - M_{bf}$ is maximum at $z_t = 0.01$ and approaches the 1σ distance from M_C at $z_t > 0.15$. For such high values of z_t however the BAO data are poorly fit and the value of χ^2 increases to the level of wCDM. The type of the required M transition for $z_t = 0.02$ is shown in the left panel of Fig. 9 where we also show the absolute magnitudes of the binned Pantheon datapoints obtained from eq. (2.9) by solving with respect to M for each datapoint and using the best fit form of $D_L(z)$ for

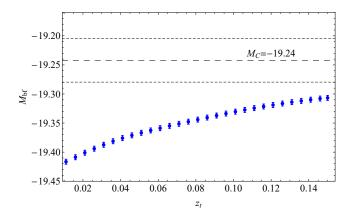


FIG. 8. The best fit absolute magnitude M_{bf} (blue points) for various transitions z_t for the LwMPT model. The dashed line corresponds to the M_C value indicated by Refs. [58, 59], while the dot dashed lines correspond its 1σ error. Notice that if M_C is considered to be constant, the majority of the best fit values of M_{bf} are more than 2σ away from the M_C value. This difference reduces as z_t increases.

 $z_t=0.02$. Clearly, the derived absolute magnitudes are not consistent with the Cepheid calibrated value of M_C but in the context of an M transition with $\Delta M \simeq -0.1$ the inconsistency disappears. The right panel of Fig. 9 shows the required evolution of an effective Newton's constant that is required to produce the M transition obtained under the assumption that the SnIa absolute luminosity is proportional to the Chandrasekhar mass which varies as $L \sim G_{\rm eff}^b$ with b=-3/2. This assumption leads to the variation of the SnIa absolute magnitude M with $\mu \equiv \frac{G_{\rm eff}}{G_{\rm N}}$ ($G_{\rm N}$ is the locally measured Newton's constant) as [43, 67, 68]

$$\Delta M = \frac{15}{4} \log_{10} (\mu) \tag{3.5}$$

which implies that for $\Delta M \simeq -0.1$ we have a 6% reduction of μ .

Notice that if the SnIa data analysis assumes a fixed value of $M=M_C$ then the existing $m(z_i)$ data lead to a value of $H_0=74km/(sec\cdot Mpc)$ while if the transitions (1.1) and (1.2) are assumed with $z_t=0.02$, $\Delta w=-4.3$ and $\Delta M=-0.1$ then the data analysis would lead to a value $H_0=67.5km/(sec\cdot Mpc)$ (consistent with CMB-BAO calibration) while the true value of H_0 would be $H_0=74km/(sec\cdot Mpc)$ due to the H_0 prior imposed on the w transition Δw .

² If $b \neq -3/2$ and especially if b > 0 as indicated in [66] under a wide range of assumptions, then the ability of the LwMPT model to resolve the growth tension could be negatively affected.

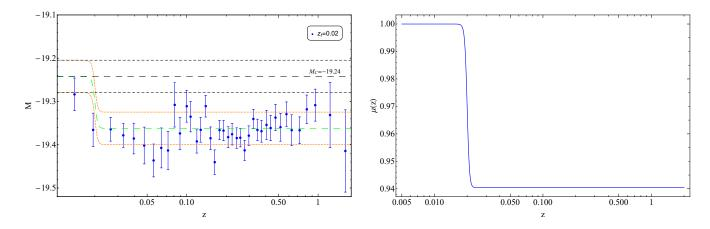


FIG. 9. Left panel: The absolute magnitude M as a function of redshift z. The straight dashed line corresponds to the fixed M_C value [58, 59] from local Cepheid calibrators of SnIa while the dot dashed lines correspond to its 1σ error. Clearly Pantheon binned absolute magnitudes M_i (blue points) corresponding to the best fit LwMPT model ($z_t = 0.02$) are approximately 2σ away from M_C . However, in the context of an abrupt transition of M with $\Delta M \simeq -0.1$ at $z_t = 0.02$, the inconsistency disappears. Right panel: The form of $\mu = G_{\rm eff}/G_N$ required to induce he M transition shown on the left panel. Clearly, for z > 0.02 $G_{\rm eff} < 1$ hinting towards weaker gravity [69–71] as indicated by other studies discussing the growth tension [18, 35, 36, 38, 42, 43].

IV. CONCLUSION-DISCUSSION-OUTLOOK

We have demonstrated using both an analytical approach and a fit to cosmological data that a Late dark energy equation of state w Phantom Transition (LwMPT)from $w_{>} = -1$ $(z > z_t)$ to $w_{<} < -1$ $(z < z_t)$ at transition redshift $z_t \in [0.01, 0.1]$ can lead to a resolution of the Hubble tension in a more efficient manner than smooth deformations of the Hubble tension and other types of late time transitions (the Hubble expansion rate transition). The required type of transition is a phantom transition with $w_{\leq}(z_t) \in [-2, -10]$ for $z < z_t$. The moving average statistic of the standardized residual Pantheon absolute magnitude SnIa data indicates the presence of a peculiar feature at z < 0.1 which is consistent with the anticipated signatures of the LwMPT model. Such a transition leads in general to a best fit value of the SnIa absolute magnitude that is not consistent with the value implied by local Cepheid calibrators of SnIa [58]. Therefore late time transitions can only constitute successful resolutions of the Hubble tension if they are accompanied by a transition of the SnIa absolute magnitude due to evolving fundamental constants. We have shown that a transition of the effective gravitational constant to a value lower by about 6% is sufficient to induce the required ΔM transition. This weakening of gravity may also justify the observed reduced growth of perturbations which is supported by Weak Lensing [35, 36, 38] and Redshift Space Distortion data [18, 42, 43] (growth tension). Therefore, this model simultaneously addresses both the Hubble and the growth tensions.

Another basic advantage of such a late time model that can fully resolve the Hubble tension is that it can fit the local distance data (BAO and SnIa) in a very effective manner. This is due to the fact that by construction it

has the same quality of fit to the BAO, SnIa and CMB data as Planck18/ Λ CDM, in contrast to the usual late time smooth deformations of H(z).

Moreover, there is a physical theoretical basis of the model since it can be realized in the context of modified gravity theory with a rapid gravitational transition. The rapid nature of the transition is a generic feature and can be made consistent with solar system tests with no need for screening as in other modified theories. Such models include the following:

• The most natural model that can induce a LwMPTinvolves a non-minimally coupled phantom scalar field initially frozen at $\phi = \phi_0$ due to cosmic friction close to the zero point of its potential which could be assumed to be of the form $V(\phi) = s \phi^n$. Such a field would initially have a dark energy equation of state w = -1 mimicking a cosmological constant. Once Hubble friction becomes smaller than the field dynamical (mass) scale, the field becomes free to roll up its potential (phantom fields move up their potential in contrast to quintessence fields [72, 73]) and develops a rapidly changing equation of state parameter w < -1 and shifted G_{eff} . Thus the universe enters a ghost instability phase which will end in a Big Rip singularity in less than a Hubble time. Such a scenario for the simple (but also generic) case of linear potential (n = 1) has been investigated in Ref. [72]. For a general phantom potential we anticipate a redshift dependence of the equation of state $w_{\leq} = w_{\leq}(z)$ after the transition $(z < z_t)$. In fact the phantom field potential could be reconstructed by demanding a form of $w_{\leq}(z)$ that further optimizes the quality of fit to the low z data or by simply demanding that $w_{<}$ is constant.

• A scalar-tensor modified gravity theory field initially frozen due to Hubble friction, mimicking general relativity and a cosmological constant. Once Hubble friction becomes smaller than the field mass scale, the field becomes free to roll down its potential inducing deviations from general relativity on cosmological scales and a phantom departure from the cosmological constant. Note that scalar tensor theories can induce phantom behavior without instabilities in contrast to a simple minimally coupled scalar field [74].

The detailed investigation of the above described dynamical scalar field evolution that can reproduce the LwMPT is an interesting extension of the present analysis.

If the phantom LwMPT is realized in Nature it would imply the existence of a rapidly approaching Big Rip singularity [75, 76] which may be avoided due to quantum effects [77]. Given the value of $w_{<}$ which emerges at approximately the present time t_0 , it is straightforward to calculate the time t_* of the Big Rip singularity assuming that $w = w_{<} < -1$ at the present time t_0 . The result is [76]

$$\frac{t_*}{t_0} = \frac{w_<}{1 + w_<} \tag{4.1}$$

For example for $z_t=0.02$ we have $w_<\simeq -5$ which implies that the universe will end in a Big Rip singularity in less than 3.5 billion years (for $t_0=13.8\times 10^9 yrs$). This implies that there may be observational effects of such coming singularity on the largest bound systems like the Virgo cluster, the Coma Cluster or the Virgo supercluster. A detailed investigation of the observational effects on bound systems of the LwMPT is an interesting extension of the present analysis.

The detailed comparison of the quality of fit of the LwMPT (or similar) models with a variety of smooth H(z) deformation models addressing the Hubble tension would also be a useful extension. The use of full CMB spectrum data and possibly other cosmological data sensitive to the dynamics of galaxies in clusters and superclusters could also be included.

The late time sudden deformation of the luminosity distance $D_L(z)$ induced through the w transition helps to decrease the required magnitude of the M transition

from $\Delta M \simeq -0.2$ to $\Delta M \simeq -0.1$. In the absence of the w transition the Hubble tension could still be resolved via an M transition with $\Delta M \simeq -0.2$ and no deformation of $D_L(z)$. Even though this approach would be simpler it would require a larger amplitude of the ΔM transition at $z_t \simeq 0.01$ while it would not address the abrupt feature in the Pantheon data shown in Fig. 6. Nevertheless, the simplicity of such an approach in an attractive feature and thus this model deserves a detailed investigation by comparing its predictions with current and future data.

Numerical Analysis Files: The numerical files for the reproduction of the figures can be found here.

ACKNOWLEDGEMENTS

We thank Savvas Nesseris and Valerio Marra for useful discussions. LK's research is co-financed by Greece and the European Union (European Social Fund- ESF) through the Operational Programme "Human Resources Development, Education and Lifelong Learning" in the context of the project "Strengthening Human Resources Research Potential via Doctorate Research - 2nd Cycle" (MIS-5000432), implemented by the State Scholarships Foundation (IKY). LP's and GA's research is cofinanced by Greece and the European Union (European Social Fund - ESF) through the Operational Programme "Human Resources Development, Education and Lifelong Learning 2014-2020" in the context of the project "Scalar fields in Curved Spacetimes: Soliton Solutions, Observational Results and Gravitational Waves" (MIS 5047648).

Appendix A: Data Used in the Analysis

The covariance matrix which corresponds to the latest Planck18/ Λ CDM CMB distance prior data (shift parameter R and the acoustic scale l_a), for a flat universe has the following form [62]

$$C_{ij} = 10^{-8} \times \begin{pmatrix} 1598.9554 & 17112.007 \\ 17112.007 & 811208.45 \end{pmatrix}$$

where the corresponding Planck18/ Λ CDM values for R and l_a are presented in Table II. Furthermore, we present the full dataset of the BAO and CC likelihoods used in the Mathematica analysis in Tables III and IV respectively.

TABLE II: The CMB Distance Prior data for a flat Universe used in our analysis.

Index	CMB Observable	CMB Value	Reference
1	R	1.74963	[62]
2	l_a	301.80845	[62]

TABLE III: The BAO data that have been used in the analysis along with the corresponding references.

Index	z	D_A/r_s (Mpc)	$D_H/r_s(km/sec \cdot Mpc)$	D_V/r_s (Mpc)	Ref.
1	0.106	-	-	2.98 ± 0.13	[78]
2	0.44	-	-	13.69 ± 5.82	[79]
3	0.6	-	-	13.77 ± 3.11	[79]
4	0.73	-	-	16.89 ± 5.28	[79]
5	2.34	11.28 ± 0.65	-	-	[80]
6	2.34	-	9.18 ± 0.28	-	[80]
7	0.15	-	-	4.465 ± 0.168	[81]
8	0.32	-	=	8.62 ± 0.15	[82]
9	0.57	-	-	13.7 ± 0.12	[82]

TABLE IV: The Cosmic Chronometer data that have been used in the analysis.

Index	z	$H(z)(km/sec \cdot Mpc)$	Ref.
1	0.09	69 ± 12	[83]
2	0.17	83 ± 8	[84]
3	0.179	75 ± 4	[85]
4	0.199	75 ± 5	[85]
5	0.27	77 ± 14	[84]
6	0.352	83 ± 14	[85]
7	0.3802	83 ± 13.5	[86]
8	0.4	95 ± 17	[84]
9	0.4004	77 ± 10.2	[86]
10	0.4247	87.1 ± 11.2	[86]
11	0.4497	92.8 ± 12.9	[86]
12	0.4783	80.9 ± 9	[86]
13	0.48	97 ± 62	[87]
14	0.593	104 ± 13	[85]
15	0.68	92 ± 8	[85]
16	0.781	105 ± 12	[85]
17	0.875	125 ± 17	[88]
18	0.88	90 ± 40	[87]
19	0.9	117 ± 23	[84]
20	1.037	154 ± 20	[85]
21	1.3	168 ± 17	[84]
22	1.363	160 ± 33.6	[89]
23	1.43	177 ± 18	[84]
24	1.53	140 ± 14	[84]
25	1.75	202 ± 40	[84]
26	1.965	186.5 ± 50.4	[89]
27	0.35	82.7 ± 8.4	[90]
28	0.44	82.6 ± 7.8	[91]
29	0.57	96.8 ± 3.4	[82]
30	0.6	87.9 ± 6.1	[91]
31	0.73	97.3 ± 7	[91]
32	2.34	222 ± 7	[92]
33	0.07	69 ± 19.6	[88]
34	0.12	68.6 ± 26.2	[88]
35	0.2	72.9 ± 29.6	[88]
36	0.24	79.69 ± 2.65	[93]
37	0.28	88.8 ± 36.6	[88]
38	0.43	86.45 ± 3.68	[93]
39	0.57	92.4 ± 4.5	[94]
40	2.3	224 ± 8	[95]
41	2.36	226 ± 8	[96]

- termination of the Hubble Constant and Stronger Evidence for Physics beyond Λ CDM," Astrophys. J. **876**, 85 (2019), arXiv:1903.07603 [astro-ph.CO].
- [2] Adam G. Riess et al., "Milky Way Cepheid Standards for Measuring Cosmic Distances and Application to Gaia DR2: Implications for the Hubble Constant," Astrophys. J. 861, 126 (2018), arXiv:1804.10655 [astro-ph.CO].
- [3] Adam G. Riess et al., "A 2.4% Determination of the Local Value of the Hubble Constant," Astrophys. J. 826, 56 (2016), arXiv:1604.01424 [astro-ph.CO].
- [4] Wendy L. Freedman, Barry F. Madore, Taylor Hoyt, In Sung Jang, Rachael Beaton, Myung Gyoon Lee, Andrew Monson, Jill Neeley, and Jeffrey Rich, "Calibration of the Tip of the Red Giant Branch (TRGB)," (2020), 10.3847/1538-4357/ab7339, arXiv:2002.01550 [astro-ph.GA].
- [5] Wendy L. Freedman et al., "The Carnegie-Chicago Hubble Program. VIII. An Independent Determination of the Hubble Constant Based on the Tip of the Red Giant Branch," (2019), 10.3847/1538-4357/ab2f73, arXiv:1907.05922 [astro-ph.CO].
- [6] D.W. Pesce et al., "The Megamaser Cosmology Project. XIII. Combined Hubble constant constraints," Astrophys. J. Lett. 891, L1 (2020), arXiv:2001.09213 [astroph.CO].
- [7] N. Aghanim et al. (Planck), "Planck 2018 results. VI. Cosmological parameters," Astron. Astrophys. 641, A6 (2020), arXiv:1807.06209 [astro-ph.CO].
- [8] G.E. Addison, D.J. Watts, C.L. Bennett, M. Halpern, G. Hinshaw, and J.L. Weiland, "Elucidating ΛCDM: Impact of Baryon Acoustic Oscillation Measurements on the Hubble Constant Discrepancy," Astrophys. J. 853, 119 (2018), arXiv:1707.06547 [astro-ph.CO].
- [9] Nils Schöneberg, Julien Lesgourgues, and Deanna C. Hooper, "The BAO+BBN take on the Hubble tension," JCAP 10, 029 (2019), arXiv:1907.11594 [astro-ph.CO].
- [10] S. Birrer et al., "H0LiCOW IX. Cosmographic analysis of the doubly imaged quasar SDSS 1206+4332 and a new measurement of the Hubble constant," Mon. Not. Roy. Astron. Soc. 484, 4726 (2019), arXiv:1809.01274 [astro-ph.CO].
- [11] A.J. Shajib et al. (DES), "STRIDES: a 3.9 per cent measurement of the Hubble constant from the strong lens system DES J0408-5354," Mon. Not. Roy. Astron. Soc. 494, 6072-6102 (2020), arXiv:1910.06306 [astro-ph.CO].
- [12] B.P. Abbott et al. (LIGO Scientific, Virgo), "A gravitational-wave measurement of the Hubble constant following the second observing run of Advanced LIGO and Virgo," (2019), arXiv:1908.06060 [astro-ph.CO].
- [13] M. Soares-Santos et al. (DES, LIGO Scientific, Virgo), "First Measurement of the Hubble Constant from a Dark Standard Siren using the Dark Energy Survey Galaxies and the LIGO/Virgo Binary-Black-hole Merger GW170814," Astrophys. J. Lett. 876, L7 (2019), arXiv:1901.01540 [astro-ph.CO].
- [14] Lloyd Knox and Marius Millea, "Hubble constant hunter's guide," Phys. Rev. D 101, 043533 (2020), arXiv:1908.03663 [astro-ph.CO].
- [15] Edvard Mörtsell and Suhail Dhawan, "Does the Hubble constant tension call for new physics?" JCAP 09, 025 (2018), arXiv:1801.07260 [astro-ph.CO].
- [16] G. Efstathiou, "A Lockdown Perspective on the Hubble Tension (with comments from the SH0ES team)," (2020), arXiv:2007.10716 [astro-ph.CO].

- [17] L. Kazantzidis and L. Perivolaropoulos, "Hints of a Local Matter Underdensity or Modified Gravity in the Low z Pantheon data," Phys. Rev. D 102, 023520 (2020), arXiv:2004.02155 [astro-ph.CO].
- [18] L. Kazantzidis, H. Koo, S. Nesseris, L. Perivolaropoulos, and A. Shafieloo, "Hints for possible low redshift oscillation around the best fit ΛCDM model in the expansion history of the universe," (2020), 10.1093/mn-ras/staa3866, arXiv:2010.03491 [astro-ph.CO].
- [19] Domenico Sapone, Savvas Nesseris, and Carlos A.P. Bengaly, "Is there any measurable redshift dependence on the SN Ia absolute magnitude?" (2020), arXiv:2006.05461 [astro-ph.CO].
- [20] John Soltis, Stefano Casertano, and Adam G. Riess, "The Parallax of Omega Centauri Measured from Gaia EDR3 and a Direct, Geometric Calibration of the Tip of the Red Giant Branch and the Hubble Constant," (2020), arXiv:2012.09196 [astro-ph.GA].
- [21] Adam G. Riess, Stefano Casertano, Wenlong Yuan, J. Bradley Bowers, Lucas Macri, Joel C. Zinn, and Dan Scolnic, "Cosmic Distances Calibrated to 1% Precision with Gaia EDR3 Parallaxes and Hubble Space Telescope Photometry of 75 Milky Way Cepheids Confirm Tension with LambdaCDM," (2020), arXiv:2012.08534 [astro-ph.CO].
- [22] Nikita Blinov, Kevin James Kelly, Gordan Z Krnjaic, and Samuel D McDermott, "Constraining the Self-Interacting Neutrino Interpretation of the Hubble Tension," Phys. Rev. Lett. 123, 191102 (2019), arXiv:1905.02727 [astro-ph.CO].
- [23] Vivian Poulin, Tristan L. Smith, Tanvi Karwal, and Marc Kamionkowski, "Early Dark Energy Can Resolve The Hubble Tension," Phys. Rev. Lett. 122, 221301 (2019), arXiv:1811.04083 [astro-ph.CO].
- [24] Jeremy Sakstein and Mark Trodden, "Early Dark Energy from Massive Neutrinos as a Natural Resolution of the Hubble Tension," Phys. Rev. Lett. 124, 161301 (2020), arXiv:1911.11760 [astro-ph.CO].
- [25] Prateek Agrawal, Francis-Yan Cyr-Racine, David Pinner, and Lisa Randall, "Rock 'n' Roll Solutions to the Hubble Tension," (2019), arXiv:1904.01016 [astro-ph.CO].
- [26] Meng-Xiang Lin, Giampaolo Benevento, Wayne Hu, and Marco Raveri, "Acoustic Dark Energy: Potential Conversion of the Hubble Tension," Phys. Rev. D 100, 063542 (2019), arXiv:1905.12618 [astro-ph.CO].
- [27] Matteo Braglia, William T. Emond, Fabio Finelli, A. Emir Gumrukcuoglu, and Kazuya Koyama, "Unified framework for Early Dark Energy from α-attractors," (2020), arXiv:2005.14053 [astro-ph.CO].
- [28] Florian Niedermann and Martin S. Sloth, "Resolving the Hubble Tension with New Early Dark Energy," Phys. Rev. D 102, 063527 (2020), arXiv:2006.06686 [astro-ph.CO].
- [29] Tristan L. Smith, Vivian Poulin, José Luis Bernal, Kimberly K. Boddy, Marc Kamionkowski, and Riccardo Murgia, "Early dark energy is not excluded by current large-scale structure data," (2020), arXiv:2009.10740 [astro-ph.CO].
- [30] David Benisty, "Decaying coupled Fermions to curvature and the H_0 tension," (2019), arXiv:1912.11124 [gr-qc].
- [31] Mario Ballardini, Matteo Braglia, Fabio Finelli, Daniela Paoletti, Alexei A. Starobinsky, and Caterina Umiltà, "Scalar-tensor theories of gravity, neutrino physics, and the H₀ tension," JCAP 10, 044 (2020), arXiv:2004.14349

- [astro-ph.CO].
- [32] Guido D'Amico, Leonardo Senatore, Pierre Zhang, and Henry Zheng, "The Hubble Tension in Light of the Full-Shape Analysis of Large-Scale Structure Data," (2020), arXiv:2006.12420 [astro-ph.CO].
- [33] Balakrishna S. Haridasu, Matteo Viel, and Nicola Vittorio, "Sources of H_0 -tensions in dark energy scenarios," (2020), arXiv:2012.10324 [astro-ph.CO].
- [34] C. Krishnan, Eoin Ó. Colgáin, Ruchika, Anjan A. Sen, M.M. Sheikh-Jabbari, and Tao Yang, "Is there an early Universe solution to Hubble tension?" Phys. Rev. D 102, 103525 (2020), arXiv:2002.06044 [astro-ph.CO].
- [35] H. Hildebrandt et al., "KiDS-450: Cosmological parameter constraints from tomographic weak gravitational lensing," Mon. Not. Roy. Astron. Soc. 465, 1454 (2017), arXiv:1606.05338 [astro-ph.CO].
- [36] Shahab Joudaki et al., "KiDS-450 + 2dFLenS: Cosmological parameter constraints from weak gravitational lensing tomography and overlapping redshift-space galaxy clustering," Mon. Not. Roy. Astron. Soc. 474, 4894–4924 (2018), arXiv:1707.06627 [astro-ph.CO].
- [37] F. Köhlinger et al., "KiDS-450: The tomographic weak lensing power spectrum and constraints on cosmological parameters," Mon. Not. Roy. Astron. Soc. 471, 4412– 4435 (2017), arXiv:1706.02892 [astro-ph.CO].
- [38] T.M.C. Abbott et al. (DES), "Dark Energy Survey year 1 results: Cosmological constraints from galaxy clustering and weak lensing," Phys. Rev. D 98, 043526 (2018), arXiv:1708.01530 [astro-ph.CO].
- [39] Edward Macaulay, Ingunn Kathrine Wehus, and Hans Kristian Eriksen, "Lower Growth Rate from Recent Redshift Space Distortion Measurements than Expected from Planck," Phys. Rev. Lett. 111, 161301 (2013), arXiv:1303.6583 [astro-ph.CO].
- [40] Lavrentios Kazantzidis and Leandros Perivolaropoulos, "Evolution of the $f\sigma_8$ tension with the Planck15/ Λ CDM determination and implications for modified gravity theories," Phys. Rev. D **97**, 103503 (2018), arXiv:1803.01337 [astro-ph.CO].
- [41] Savvas Nesseris, George Pantazis, and Leandros Perivolaropoulos, "Tension and constraints on modified gravity parametrizations of $G_{\rm eff}(z)$ from growth rate and Planck data," Phys. Rev. D **96**, 023542 (2017), arXiv:1703.10538 [astro-ph.CO].
- [42] F. Skara and L. Perivolaropoulos, "Tension of the E_G statistic and redshift space distortion data with the Planck ΛCDM model and implications for weakening gravity," Phys. Rev. D **101**, 063521 (2020), arXiv:1911.10609 [astro-ph.CO].
- [43] Lavrentios Kazantzidis and Leandros Perivolaropoulos, "Is gravity getting weaker at low z? Observational evidence and theoretical implications," (2019), arXiv:1907.03176 [astro-ph.CO].
- [44] L. Kazantzidis, L. Perivolaropoulos, and F. Skara, "Constraining power of cosmological observables: blind redshift spots and optimal ranges," Phys. Rev. D 99, 063537 (2019), arXiv:1812.05356 [astro-ph.CO].
- [45] Eleonora Di Valentino, Olga Mena, Supriya Pan, Luca Visinelli, Weiqiang Yang, Alessandro Melchiorri, David F. Mota, Adam G. Riess, and Joseph Silk, "In the Realm of the Hubble tension – a Review of Solutions," (2021), arXiv:2103.01183 [astro-ph.CO].
- [46] G. Alestas, L. Kazantzidis, and L. Perivolaropoulos, " H_0

- tension, phantom dark energy, and cosmological parameter degeneracies," Phys. Rev. D **101**, 123516 (2020), arXiv:2004.08363 [astro-ph.CO].
- [47] Eleonora Di Valentino, Alessandro Melchiorri, and Joseph Silk, "Reconciling Planck with the local value of H_0 in extended parameter space," Phys. Lett. B **761**, 242–246 (2016), arXiv:1606.00634 [astro-ph.CO].
- [48] Tristan L. Smith, Vivian Poulin, and Mustafa A. Amin, "Oscillating scalar fields and the Hubble tension: a resolution with novel signatures," Phys. Rev. D 101, 063523 (2020), arXiv:1908.06995 [astro-ph.CO].
- [49] Sunny Vagnozzi, "New physics in light of the H₀ tension: An alternative view," Phys. Rev. D 102, 023518 (2020), arXiv:1907.07569 [astro-ph.CO].
- [50] Xiaolei Li and Arman Shafieloo, "A Simple Phenomenological Emergent Dark Energy Model can Resolve the Hubble Tension," Astrophys. J. Lett. 883, L3 (2019), arXiv:1906.08275 [astro-ph.CO].
- [51] Eleonora Di Valentino, Ankan Mukherjee, and Anjan A. Sen, "Dark Energy with Phantom Crossing and the H_0 tension," (2020), arXiv:2005.12587 [astro-ph.CO].
- [52] Chethan Krishnan, Eoin O. Colgain, M.M. Sheikh-Jabbari, and Tao Yang, "Running Hubble Tension and a H0 Diagnostic," (2020), arXiv:2011.02858 [astro-ph.CO].
- [53] Michael J. Mortonson, Wayne Hu, and Dragan Huterer, "Hiding dark energy transitions at low redshift," Phys. Rev. D 80, 067301 (2009), arXiv:0908.1408 [astro-ph.CO].
- [54] Giampaolo Benevento, Wayne Hu, and Marco Raveri, "Can Late Dark Energy Transitions Raise the Hubble constant?" Phys. Rev. D 101, 103517 (2020), arXiv:2002.11707 [astro-ph.CO].
- [55] S. Dhawan, D. Brout, D. Scolnic, A. Goobar, A.G. Riess, and V. Miranda, "Cosmological Model Insensitivity of Local H₀ from the Cepheid Distance Ladder," Astrophys. J. 894, 54 (2020), arXiv:2001.09260 [astro-ph.CO].
- [56] Ryan E. Keeley, Shahab Joudaki, Manoj Kaplinghat, and David Kirkby, "Implications of a transition in the dark energy equation of state for the H_0 and σ_8 tensions," JCAP 12, 035 (2019), arXiv:1905.10198 [astro-ph.CO].
- [57] Bruce A. Bassett, Martin Kunz, Joseph Silk, and Carlo Ungarelli, "A Late time transition in the cosmic dark energy?" Mon. Not. Roy. Astron. Soc. 336, 1217–1222 (2002), arXiv:astro-ph/0203383.
- [58] David Camarena and Valerio Marra, "Hockey-stick dark energy is not a solution to the H₀ crisis," (2021), arXiv:2101.08641 [astro-ph.CO].
- [59] David Camarena and Valerio Marra, "Local determination of the Hubble constant and the deceleration parameter," Phys. Rev. Res. 2, 013028 (2020), arXiv:1906.11814 [astro-ph.CO].
- [60] D.M. Scolnic et al., "The Complete Light-curve Sample of Spectroscopically Confirmed SNe Ia from Pan-STARRS1 and Cosmological Constraints from the Combined Pantheon Sample," Astrophys. J. 859, 101 (2018), arXiv:1710.00845 [astro-ph.CO].
- [61] Oystein Elgaroy and Tuomas Multamaki, "On using the CMB shift parameter in tests of models of dark energy," Astron. Astrophys. 471, 65 (2007), arXiv:astroph/0702343.
- [62] Zhongxu Zhai and Yun Wang, "Robust and modelindependent cosmological constraints from distance measurements," JCAP 07, 005 (2019), arXiv:1811.07425 [astro-ph.CO].

- [63] Rubén Arjona, Wilmar Cardona, and Savvas Nesseris, "Unraveling the effective fluid approach for f(R) models in the subhorizon approximation," Phys. Rev. D **99**, 043516 (2019), arXiv:1811.02469 [astro-ph.CO].
- [64] G. Alestas and L. Perivolaropoulos, "Late time approaches to the Hubble tension deforming H(z), worsen the growth tension," (2021), arXiv:2103.04045 [astro-ph.CO].
- [65] Valerio Marra and Leandros Perivolaropoulos, "A rapid transition of $G_{\rm eff}$ at $z_t \simeq 0.01$ as a solution of the Hubble and growth tensions," (2021), arXiv:2102.06012 [astroph.CO].
- [66] Bill S. Wright and Baojiu Li, "Type Ia supernovae, standardizable candles, and gravity," Phys. Rev. D 97, 083505 (2018), arXiv:1710.07018 [astro-ph.CO].
- [67] Luca Amendola, Pier Stefano Corasaniti, and Franco Occhionero, "Time variability of the gravitational constant and type Ia supernovae," (1999), arXiv:astroph/9907222.
- [68] E. Gaztanaga, E. Garcia-Berro, J. Isern, E. Bravo, and I. Dominguez, "Bounds on the possible evolution of the gravitational constant from cosmological type Ia supernovae," Phys. Rev. D 65, 023506 (2002), arXiv:astroph/0109299.
- [69] Radouane Gannouji, Lavrentios Kazantzidis, Leandros Perivolaropoulos, and David Polarski, "Consistency of modified gravity with a decreasing $G_{\rm eff}(z)$ in a Λ CDM background," Phys. Rev. D **98**, 104044 (2018), arXiv:1809.07034 [gr-qc].
- [70] Radouane Gannouji, Leandros Perivolaropoulos, David Polarski, and Foteini Skara, "Weak gravity on a ΛCDM background," (2020), arXiv:2011.01517 [gr-qc].
- [71] Luca Amendola, Martin Kunz, Ippocratis D. Saltas, and Ignacy Sawicki, "Fate of Large-Scale Structure in Modified Gravity After GW170817 and GRB170817A," Phys. Rev. Lett. 120, 131101 (2018), arXiv:1711.04825 [astroph.CO].
- [72] Leandros Perivolaropoulos, "Constraints on linear negative potentials in quintessence and phantom models from recent supernova data," Phys. Rev. D 71, 063503 (2005), arXiv:astro-ph/0412308.
- [73] S. Nesseris and Leandros Perivolaropoulos, "Crossing the Phantom Divide: Theoretical Implications and Observational Status," JCAP 01, 018 (2007), arXiv:astroph/0610092.
- [74] Leandros Perivolaropoulos, "Crossing the phantom divide barrier with scalar tensor theories," JCAP 10, 001 (2005), arXiv:astro-ph/0504582.
- [75] Robert R. Caldwell, Marc Kamionkowski, and Nevin N. Weinberg, "Phantom energy and cosmic doomsday," Phys. Rev. Lett. 91, 071301 (2003), arXiv:astro-ph/0302506.
- [76] S. Nesseris and Leandros Perivolaropoulos, "The Fate of bound systems in phantom and quintessence cosmologies," Phys. Rev. D 70, 123529 (2004), arXiv:astroph/0410309.
- [77] Emilio Elizalde, Shin'ichi Nojiri, and Sergei D. Odintsov, "Late-time cosmology in (phantom) scalar-tensor theory: Dark energy and the cosmic speed-up," Phys. Rev. D 70, 043539 (2004), arXiv:hep-th/0405034.
- [78] Florian Beutler, Chris Blake, Matthew Colless, D.Heath Jones, Lister Staveley-Smith, Lachlan Campbell, Quentin Parker, Will Saunders, and Fred Watson, "The 6dF Galaxy Survey: Baryon Acoustic Oscillations

- and the Local Hubble Constant," Mon. Not. Roy. Astron. Soc. **416**, 3017–3032 (2011), arXiv:1106.3366 [astro-ph.CO].
- [79] Chris Blake et al., "The WiggleZ Dark Energy Survey: Joint measurements of the expansion and growth history at z i 1," Mon. Not. Roy. Astron. Soc. 425, 405–414 (2012), arXiv:1204.3674 [astro-ph.CO].
- [80] Victoria de Sainte Agathe et al., "Baryon acoustic oscillations at z = 2.34 from the correlations of Lyα absorption in eBOSS DR14," Astron. Astrophys. 629, A85 (2019), arXiv:1904.03400 [astro-ph.CO].
- [81] Ashley J. Ross, Lado Samushia, Cullan Howlett, Will J. Percival, Angela Burden, and Marc Manera, "The clustering of the SDSS DR7 main Galaxy sample I. A 4 per cent distance measure at z=0.15," Mon. Not. Roy. Astron. Soc. **449**, 835–847 (2015), arXiv:1409.3242 [astroph.CO].
- [82] Lauren Anderson et al. (BOSS), "The clustering of galaxies in the SDSS-III Baryon Oscillation Spectroscopic Survey: baryon acoustic oscillations in the Data Releases 10 and 11 Galaxy samples," Mon. Not. Roy. Astron. Soc. 441, 24–62 (2014), arXiv:1312.4877 [astro-ph.CO].
- [83] Raul Jimenez, Licia Verde, Tommaso Treu, and Daniel Stern, "Constraints on the equation of state of dark energy and the Hubble constant from stellar ages and the CMB," ArXiv e-prints (2003), 10.1086/376595, astroph/0302560.
- [84] Joan Simon, Licia Verde, and Raul Jimenez, "Constraints on the redshift dependence of the dark energy potential," Phys. Rev. D 71, 123001 (2005).
- [85] M. Moresco, A. Cimatti, R. Jimenez, L. Pozzetti, G. Zamorani, M. Bolzonella, J. Dunlop, F. Lamareille, M. Mignoli, H. Pearce, and et al., "Improved constraints on the expansion rate of the universe up to z ~ 1.1 from the spectroscopic evolution of cosmic chronometers," Journal of Cosmology and Astroparticle Physics 2012, 006–006 (2012).
- [86] Michele Moresco, Lucia Pozzetti, Andrea Cimatti, Raul Jimenez, Claudia Maraston, Licia Verde, Daniel Thomas, Annalisa Citro, Rita Tojeiro, and David Wilkinson, "A 6% measurement of the Hubble parameter at z~0.45: direct evidence of the epoch of cosmic re-acceleration," Journal of Cosmology and Astroparticle Physics 2016, 014 (2016).
- [87] Daniel Stern, Raul Jimenez, Licia Verde, Marc Kamionkowski, and S. Adam Stanford, "Cosmic chronometers: constraining the equation of state of dark energy. I: H(z) measurements," Journal of Cosmology and Astroparticle Physics 2010, 008 (2010).
- [88] Cong Zhang, Han Zhang, Shuo Yuan, Siqi Liu, Tong-Jie Zhang, and Yan-Chun Sun, "Four New Observational H(z) Data From Luminous Red Galaxies of Sloan Digital Sky Survey Data Release Seven," ArXiv e-prints (2012), 10.1088/1674-4527/14/10/002, 1207.4541.
- [89] Michele Moresco, "Raising the bar: new constraints on the Hubble parameter with cosmic chronometers at z ~ 2," Monthly Notices of the Royal Astronomical Society: Letters 450, L16−L20 (2015).
- [90] Chia-Hsun Chuang and Yun Wang, "Modelling the anisotropic two-point galaxy correlation function on small scales and single-probe measurements of H(z), DA(z) and $f(z)\sigma 8(z)$ from the Sloan Digital Sky Survey DR7 luminous red galaxies," Monthly Notices of the Royal Astronomical Society **435**, 255–262 (2013).

- [91] Chris Blake et al., "The WiggleZ Dark Energy Survey: joint measurements of the expansion and growth history at z < 1," Monthly Notices of the Royal Astronomical Society 425, 405–414 (2012).
- [92] Timothée Delubac et al., "Baryon acoustic oscillations in the Ly α forest of BOSS DR11 quasars," Astronomy & Astrophysics **574**, A59 (2015).
- [93] Enrique Gaztañaga, Anna Cabré, and Lam Hui, "Clustering of luminous red galaxies iv. baryon acoustic peak in the line-of-sight direction and a direct measurement of h(z)," Monthly Notices of the Royal Astronomical Society 399, 1663–1680 (2009).
- [94] Lado Samushia et al., "The clustering of galaxies in the SDSS-III DR9 Baryon Oscillation Spectroscopic Survey: testing deviations from Λ and general relativity using anisotropic clustering of galaxies," Monthly Notices of the Royal Astronomical Society 429, 1514–1528 (2013).
- [95] N. G. Busca et al., "Baryon acoustic oscillations in the Ly α forest of BOSS quasars," Astronomy & Astrophysics **552**, A96 (2013).
- [96] Andreu Font-Ribera et al., "Quasar-lyman α forest cross-correlation from boss dr11: Baryon acoustic oscillations," Journal of Cosmology and Astroparticle Physics **2014**, 027–027 (2014).