# Constraints on the properties of warm dark matter using the satellite galaxies of the Milky Way

Oliver Newton, $^{a,b,1}$  Matteo Leo, $^{a,c}$  Marius Cautun, $^{a,d}$  Adrian Jenkins, $^a$  Carlos S. Frenk, $^a$  Mark R. Lovell, $^{a,e}$  John C. Helly $^a$  and Andrew J. Benson $^f$ 

**Abstract.** The satellite galaxies of the Milky Way (MW) are effective probes of the underlying dark matter (DM) substructure, which is sensitive to the nature of the DM particle. In particular, a class of DM models have a power spectrum cut-off on the mass scale of dwarf galaxies and thus predict only small numbers of substructures below the cut-off mass. This makes the MW satellite system appealing to constrain the DM properties: feasible models must produce enough substructure to host the number of observed Galactic satellites. Here, we compare theoretical predictions of the abundance of DM substructure in thermal relic warm DM (WDM) models with estimates of the total satellite population of the MW. This produces conservative robust lower limits on the allowed mass,  $m_{\rm th}$ , of the thermal relic WDM particle. As the abundance of satellite galaxies depends on the MW halo mass, we marginalize over the corresponding uncertainties and rule out  $m_{th} \le 2.02$  keV at 95 per cent confidence independently of assumptions about galaxy formation processes. Modelling some of these — in particular, the effect of reionization, which suppresses the formation of dwarf galaxies — strengthens our constraints on the DM properties and excludes models with  $m_{\rm th} \le 3.99$  keV in our fiducial model. We also find that thermal relic models cannot produce enough satellites if the MW halo mass is  $M_{200} \le 0.6 \times 10^{12} \text{ M}_{\odot}$ , which imposes a lower limit on the MW halo mass in CDM. We address several observational and theoretical uncertainties and discuss how improvements in these will strengthen the DM mass constraints.

**Keywords:** dark matter theory – particle physics - cosmology connection – dwarf galaxies – galaxy formation

<sup>&</sup>lt;sup>a</sup>Institute for Computational Cosmology, Durham University, South Road, Durham, UK

<sup>&</sup>lt;sup>b</sup>University of Lyon, UCB Lyon 1, CNRS/IN2P3, IP2I Lyon, UMR 5822, 69622 Villeurbanne, France

<sup>&</sup>lt;sup>c</sup>Institute for Particle Physics Phenomenology, Durham University, South Road, Durham, UK

<sup>&</sup>lt;sup>d</sup>Leiden Observatory, Leiden University, NL-2300 RA Leiden, the Netherlands

<sup>&</sup>lt;sup>e</sup>Center for Astrophysics and Cosmology, Science Institute, University of Iceland 107 Reykjavík, Iceland

f Carnegie Observatories, 813 Santa Barbara Street, Pasadena, CA 91101, U.S.A E-mail: olivier.newton@univ-lyon1.fr, cautun@strw.leidenuniv.nl, a.r.jenkins@durham.ac.uk, c.s.frenk@durham.ac.uk, lovell@hi.is, j.c.helly@durham.ac.uk, abenson@carnegiescience.edu

<sup>&</sup>lt;sup>1</sup>Corresponding author.

# **Contents**

1	Introduction			
2	Methodology         2.1 N-body simulations          2.2 Model-independent radial density profile of the MW satellites          2.3 Estimating the amount of halo substructure          2.4 Calculating model acceptance probability	5		
3	Constraints on the thermal relic mass	8		
	3.1 Thermal relic particle mass constraints	9		
4	The effects of galaxy formation processes 4.1 Modelling galaxy formation	10 10 11		
5	Discussion			
6	Conclusions			
A	Resolution effects in numerical convergence studies			
В	Calibrating the Galform merger tree algorithm			
C	Thermal relic mass constraints for different Galform results			

## 1 Introduction

Recent astrophysical observations have provided tentative indirect evidence for a candidate DM particle with mass in the keV range, e.g. [1, 2]. Such a particle would be incompatible with the mass range proposed for candidate CDM particles and could have very different clustering properties on small scales [1-4]. This, together with a lack of any experimental detection of a CDM particle despite considerable advances in particle detector technology [5, 6], has motivated a renewed interest in possible alternatives to CDM [7–9]. These seek to replicate the success of CDM on large scales and to explain the observed small-scale features of ΛCDM [10] with less reliance on 'baryonic processes'. One family of these alternative DM models posits a 'warm' DM (WDM) particle that would have a much higher thermal velocity than its CDM counterpart at early times in the evolution of the Universe. These 'thermal relics' are formed in equilibrium with the primordial plasma with masses such that they are relativistic at decoupling but non-relativistic by matter-radiation equality [11, 12]. Such particles would free-stream out of small-scale primordial density perturbations, preventing their condensation into small haloes and producing a cut-off in the linear matter power spectrum on astrophysically relevant scales. Detecting this suppression of structure relative to CDM predictions would provide a means of discriminating between the prevailing cosmological paradigm and viable WDM models. The goal of this paper is to use visible tracers of the DM substructure to rule out thermal relic WDM models that do not produce enough subhaloes to host the observed number of low-mass satellites of the Milky Way.

Low mass, DM-dominated galaxies provide an excellent probe of the 'small-scale' DM structure [13–16]. The smallest and faintest of these can be observed best in the environs of the MW; however, the current census of ~60 satellite galaxies is highly incomplete as extant surveys do not cover the entire sky to sufficient depth and large parts of it are partially or totally obscured by the MW itself [17–19]. Simple volume corrections to the observed complement of satellite galaxies have been used already to constrain the viable parameter space of thermal relic WDM models by comparing the number of DM substructures in MW-mass haloes with the number of observed satellites [20, 21]. Such approaches make assumptions about the completeness of the surveys, which could lead to a misestimation of the real satellite population. More recent estimates of the satellite galaxy luminosity function that account for the stochasticity of observational data and uncertainties arising from the variability of host haloes at fixed halo mass suggest that the size of the total complement of MW satellites could be several times larger than previously assumed [19, 22, 23].

This paper improves on previous work and strengthens the methodology used to constrain the properties of candidate WDM particles in several important ways, which we demonstrate using the thermal relic class of WDM models. First, we use one of the most recent estimates of the total satellite population of the MW, which takes advantage of recent observational data to infer a population of  $124^{+40}_{-27}$  satellites brighter than  $M_V$ =0 within 300 kpc of the Sun [22, hereafter N18]. This properly accounts for the incompleteness of current surveys; the method used to obtain this estimate has been tested robustly using mock observations. Secondly, our results account for resolution effects in N-body simulations that prevent the identification of DM subhaloes that survive to the present day but fall below the resolution limit of subhalo finders or are destroyed by numerical effects that enhance tidal stripping [24–26]. These significant effects have been overlooked in previous studies which, as a result, produce constraints on the viable parameter space of WDM models that are too restrictive. Finally, we incorporate the uncertainty in the total number of satellite galaxies, which has not been included in previous analyses.

We organize this paper as follows. In Section 2, we describe the method to constrain the properties of WDM models by comparing their predictions of the abundance of subhaloes in MW-mass haloes with estimates of the total number of MW satellite galaxies from observations. We apply this methodology to thermal relic WDM and present our main results in Section 3. We investigate further the effect of reionization on the constraints that we obtain in Section 4. In Section 5, we discuss the implications of our results and consider some of the limitations of our method; we present concluding remarks in Section 6.

# 2 Methodology

Our goal is to use the satellite luminosity function of our Galaxy to constrain the properties of WDM models using a minimal set of assumptions. In DM cosmologies, galaxies of all masses form almost exclusively<sup>1</sup> within DM haloes. The abundance of these can be probed readily with numerical simulations [31] which provide a useful tool to investigate the predictions of different models; we introduce these in Section 2.1. A DM model is viable only if it forms enough subhaloes to host each MW satellite galaxy. To test for this condition we need two ingredients. First, we need an accurate estimate of the MW satellite galaxy luminosity function, which we discuss in Section 2.2. Secondly,

<sup>&</sup>lt;sup>1</sup>Dwarf galaxies can also form during the collision of gas-rich massive galaxies and these are known as 'tidal dwarf galaxies', e.g. [27–30]. These are low mass and possess negligible DM content; consequently, they are thought to be short-lived. As our Galaxy has not experienced any recent major mergers, the MW is unlikely to contain a significant population of tidal dwarf galaxies.

we need a model to predict the number of substructures given the properties of the WDM particle and the mass of the host DM halo, which we describe in Section 2.3.

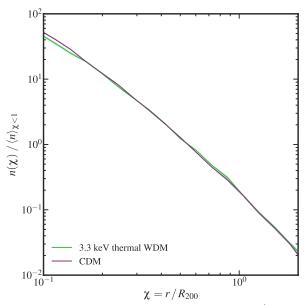
#### 2.1 *N*-body simulations

We calibrate our predictions for the number of substructures in a WDM model using high-resolution DM-only N-body simulations of cosmological volumes. The Copernicus Complexio (COCO) suite consists of two zoom-in simulations: one of  $\Lambda$ CDM that we refer to as COCO-COLD [32], and the other of 3.3 keV thermal relic WDM, hereafter COCO-WARM [33]. These two versions differ only in the matter power spectra used to perturb the simulation particles in the initial conditions. Both COCO-COLD and COCO-WARM are simulated in periodic cubes of side  $70.4\,h^{-1}$ Mpc using the GADGET3 code that was developed for the Aquarius Project [24]. The high-resolution regions correspond approximately to spherical volumes of radii  $\sim 18\,h^{-1}$ Mpc that each contain  $\sim 1.3 \times 10^{10}$  DM particles of mass,  $m_p = 1.135 \times 10^5\,h^{-1}{\rm M}_{\odot}$ . Haloes at the edges of these regions can become contaminated with high-mass simulation particles which disrupt their evolution. We identify these contaminated haloes as having a low-resolution DM particle within  $3 \times R_{200}$  of the halo centre at z=0. The cleaned catalogues provide large samples of haloes in both cosmological models and both simulations resolve the subhalo mass functions of DM haloes down to masses  $\sim 10^7\,{\rm M}_{\odot}$ . The cosmological parameters assumed for this suite of simulations are derived from the WMAP seventh-year data release [34]:  $H_0 = 70.4\,{\rm km\,s^{-1}\,Mpc^{-1}}$ ,  $\Omega_{\rm M} = 0.272$ ,  $\Omega_{\Lambda} = 0.728$ ,  $n_s = 0.967$ ,  $\sigma_8 = 0.81$ .

In N-body cosmological simulations the discreteness of the simulation particles can give rise to gravitational instabilities that produce artificial structures. Models such as WDM that impose a cut-off in the primordial matter power spectrum are especially susceptible to these effects [21, 35, 36]. The instabilities are resolution-dependent and lead to the artificial fragmentation of filaments, giving rise to small 'spurious' haloes that create an upturn at the low-mass end of the WDM halo mass function. Ref. [21] developed a method to identify and remove these objects from halo catalogues using their mass and particle content. The onset of numerical gravitational instabilities translates into a resolution-dependent mass threshold. Haloes that do not exceed this during their formation and subsequent evolution are likely to be spurious. This coarse requirement is refined further by a second criterion on the particles that compose the halo when its mass is half that of its maximum value,  $M_{\rm max}/2$ . In the initial conditions of the simulation, the Lagrangian regions formed by the particles in spurious haloes are highly aspherical. Their shapes are parametrized by  $s_{half-max}=c/a$ , where a and c are the major and minor axes of the diagonalized moment of inertia tensor of the DM particles in Lagrangian coordinates. These considerations were applied to the COCO-WARM simulation by ref. [33] who find that over 91 per cent of all haloes satisfy the criteria:  $M_{\rm max} < 3.1 \times 10^7 \, h^{-1} {\rm M}_{\odot}$ and  $s_{half-max}$ <0.165, indicating that they are likely spurious.<sup>2</sup> The details of the calculation of these threshold values can be found in section 2.3 of ref. [33]. We follow the same prescription to 'clean' the COCO-WARM catalogues of spurious haloes for use throughout the rest of this paper.

The resolution of a simulation also affects the identification of subhaloes in the inner regions of simulated haloes, e.g. [24, 25]. Subhaloes that fall below the resolution limit at any time are discarded by some substructure finders, and some other subhaloes are disrupted artificially by numerical effects. Consequently, these objects do not appear in the subhalo catalogue, even though they may still exist at the present day. We correct for this by identifying such subhaloes in COCO-COLD and COCO-WARM before they are accreted and tracking them to z=0, and restoring them to the subhalo catalogues that we use to calibrate our methodology. In Appendix A, we discuss in more detail the procedure we use to recover these objects, and the effect that excluding them has on the halo mass function.

<sup>&</sup>lt;sup>2</sup>This large fraction reflects the steepness of the halo mass function.



**Figure 1.** The radial number density of subhaloes with  $v_{\text{peak}} \ge 20 \text{ km s}^{-1}$  normalized to the mean density within  $R_{200}$ . The solid lines show the profiles obtained by stacking 767 and 764 uncontaminated host haloes with masses  $M_{200} \ge 10^{11} \text{ M}_{\odot}$  from COCO-COLD and COCO-WARM, respectively. The corresponding shaded regions show the 68 per cent bootstrapped uncertainty in the stacked profiles.

#### 2.2 Model-independent radial density profile of the MW satellites

To obtain the best constraints on the WDM particle mass we need a complete census of the Galactic satellites. The satellite population is dominated by ultra- and hyperfaint galaxies with absolute magnitudes fainter than  $M_{\rm V}=-8$  (see e.g. [19, 37, N18]), which can be detected only in deep surveys. This means that large areas of the sky remain unexplored and that currently we have only a partial census of the MW satellites. However, there are several methods that use the current observations to infer the total satellite count of our Galaxy (see e.g. [17, 37, N18]). Here, we use the estimates from N18 that are based on a Bayesian formalism that has been tested robustly using mock observations. These results were obtained by combining the observations of the Sloan Digital Sky Survey (SDSS) [38] and the Dark Energy Survey (DES) [39, 40], which together cover nearly half the sky, and estimating the MW satellite luminosity function down to a magnitude,  $M_{\rm V}$ =0. This roughly corresponds to galaxies with stellar mass higher than  $10^2 {\rm M}_{\odot}$  [41].

The N18 method (code implementing this is available from [42]) takes two input components. First, it uses the sky coverage of a given survey and the distance from the Sun within which a satellite galaxy of a given magnitude can be detected. This depends on the depth of the survey and the satellite detection algorithm. Secondly, the N18 method requires the radial probability distribution function of satellite galaxies. Simulations of DM-only CDM haloes show that subhaloes selected by  $v_{\text{peak}}$ , the highest maximum circular velocity achieved in their evolutionary histories, have the same radial number density profile as that of the observed satellites (see N18, and discussion therein). Furthermore, CDM simulations (e.g. [24, 32]) have shown that the radial distribution of satellites is largely independent of their mass as well as of the host mass when expressed in terms of the rescaled distance,  $r/R_{200}$ , where r and  $R_{200}$  denote the radial distance and the host halo radius, respectively. This is studied further in Figure 1, where we compare the normalized radial number density profiles of stacked populations of subhaloes in the COCO-WARM and COCO-COLD simulations. The fiducial populations were obtained by selecting subhaloes with  $v_{\text{peak}} \geq 20 \text{ km s}^{-1}$  and identifying and including subhaloes that would exist at z=0 if they had not been prematurely destroyed or missed

by substructure finders (for details see Appendix A). Figure 1 illustrates that both CDM and WDM predict the same radial distribution of satellites, which means that we can use the satellite distribution inferred from CDM to make predictions for WDM models. This is beneficial as CDM simulations sample better the inner radial profile, to which the N18 result is particularly sensitive.

To summarize, in this paper we infer the satellite galaxy luminosity function of the MW within  $R_{200}$  for assumed host halo masses in the range,  $M_{200} = [0.5, 2.0] \times 10^{12} \text{ M}_{\odot}$ , using the Bayesian methodology presented in N18. As we mentioned above, this requires two components:

- 1. a tracer population of DM subhaloes with a radial profile that matches that of the observed satellites, and;
- 2. a set of satellite galaxies detected in surveys for which the completeness is characterized well.

For the former, we use the same  $v_{\text{peak}}$ -selected ( $v_{\text{peak}} \ge 10 \text{ km s}^{-1}$ ) fiducial CDM subhalo populations as used in N18. These are obtained from five high-resolution  $\Lambda$ CDM DM-only N-body simulations of isolated MW-like host haloes from the Aquarius suite of simulations [24]. For the latter, we use the observations of nearby dwarf galaxies from the SDSS and DES supplied in appendix A of N18 (compiled from [40, 43–51]). Later work to infer the luminosity function using more recent observational data and a better characterization of the DES completeness function is in good agreement with the N18 results [23, 52].

# 2.3 Estimating the amount of halo substructure

Estimates of the average number of subhaloes in MW-like DM haloes can be obtained using the Extended Press-Schechter (EPS) formalism [53–57]. In this approach, the linear matter density field is filtered with a window function to identify regions that are sufficiently dense to collapse to form virialized DM haloes. In CDM models the filter employed takes the form of a top-hat in real space. However, applying this to models such as WDM in which power is suppressed at small scales leads to an over-prediction of the number of low-mass haloes [58]. This occurs because the variance of the smoothed density field on small scales becomes independent of the shape of the linear matter power spectrum if the latter decreases faster than  $k^{-3}$ . Consequently, the halo mass function continues to increase at small masses rather than turning over [59, 60 section 3.1], making the top-hat filter an inappropriate choice. Using a sharp k-space filter seemed to address this by accounting for the shape of damped power spectra at all radii [58, 61]; however, subsequent work by ref. [60] demonstrates that this over-suppresses the production of small haloes. They find that using a smoothed version of the sharp k-space filter produces halo mass functions in best agreement with N-body simulations. Throughout this paper, we use the ref. [60] smooth k-space filter for the WDM models that we consider.

To obtain our estimates of the number of substructures,  $N_{\rm sub}$ , within  $R_{200}$  of MW-like haloes we follow the approach described by ref. [62] that was subsequently modified in section 4.4 of ref. [63] for use with sharp k-space filters. Using the ref. [60] filter, a conditional halo mass function,  $N_{\rm SK}$ , is generated from the primordial linear matter power spectrum. Ref. [12] showed that WDM power spectra,  $P_{\rm WDM}(k)$ , are related to the CDM power spectrum,  $P_{\rm CDM}(k)$ , by  $P_{\rm WDM}(k) = T^2(k) P_{\rm CDM}(k)$ , where T(k) is the transfer function given by

$$T(k) = \left[1 + (\alpha k)^{2\nu}\right]^{\frac{-5}{\nu}}.$$
 (2.1)

Here,  $\nu = 1.12$  and  $\alpha$  is described by ref. [64] as being a function of the WDM particle mass,  $m_{\rm th}$ , given by

$$\alpha = 0.049 \left[ \frac{m_{\text{th}}}{\text{keV}} \right]^{-1.11} \left[ \frac{\Omega_{\text{WDM}}}{0.25} \right]^{0.11} \left[ \frac{h}{0.7} \right]^{1.22} h^{-1} \text{Mpc.}$$
 (2.2)

Ref. [63] showed that integrating the conditional halo mass function over the redshift-dependent spherical collapse threshold of a given progenitor,  $\delta_c(z)$ , gives the subhalo mass function

$$\frac{\mathrm{d}N_{\mathrm{sub}}}{\mathrm{d}\ln M} = \frac{1}{N_{\mathrm{norm}}} \int_{\delta_{c}(0)}^{\infty} \frac{\mathrm{d}N_{\mathrm{SK}}}{\mathrm{d}\ln M} \,\mathrm{d}\delta_{c} \,, \tag{2.3}$$

where M is the filter mass and  $N_{\text{norm}}$  is a normalization constant. The latter term, which is a free parameter, corrects the total count for progenitor subhaloes that exist at multiple redshifts which are counted more than once. Using the ref. [60] filter introduces two other free parameters,  $\hat{\beta}$  and  $\hat{c}$ , that control the 'smoothness' and the mass-radius relationship of the filter function.

We calibrate the free parameters of the EPS formalism by comparing its predictions of DM substructure with the fiducial subhalo populations of COCO haloes in the mass bin  $M_{200} = [0.95, 1.10] \times 10^{12} \,\mathrm{M}_{\odot}$ . Specifically, we determine the EPS free parameters by applying the following two criteria:

- 1. the EPS estimate of the mean number of CDM subhaloes with mass  $M \ge 10^9 {\rm M}_{\odot}$  must equal the mean number of objects with  $M_{\rm peak} \ge 10^9 {\rm M}_{\odot}$  in COCO-COLD haloes, and;
- 2. the EPS prediction of the mean number of WDM subhaloes with  $M \ge 10^6 \, \mathrm{M_{\odot}}$  must equal the mean number of objects with  $M_{\mathrm{peak}} \ge 10^6 \, \mathrm{M_{\odot}}$  in COCO-WARM haloes (i.e. all subhaloes).

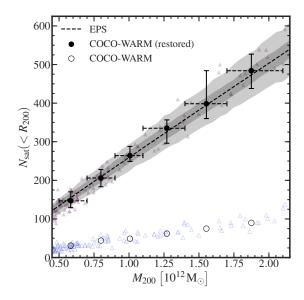
Here,  $M_{\rm peak}$  is determined using the subfind definition of halo mass [65, 66] and represents the highest mass achieved by the subhaloes at any time during their evolutionary histories. Typically, haloes achieve  $M_{\rm peak}$  just before infall into a more massive halo. In the second calibration criterion, we compare the mass functions at  $10^6~{\rm M}_{\odot}$  as this is below the turnover in the WDM power spectrum used in COCO-WARM. We obtain excellent agreement between the mean EPS estimates and the COCO simulation results by setting  $N_{\rm norm}=2.59$ ,  $\hat{\beta}=4.6$ , and  $\hat{c}=3.9$ . This is shown in Figure 2, which is discussed below.

The EPS formalism predicts only the mean number of subhaloes in DM haloes of a given mass, and not the host-to-host scatter in the subhalo count. As we will discuss later, including this scatter is very important to obtain unbiased results and thus needs to be accounted for. We do this using the results of cosmological N-body simulations which have shown that the scatter in the subhalo mass function is modelled well by a negative binomial distribution [67, 68]. This takes the form

$$P(N|r, p) = \frac{\Gamma(N+r)}{\Gamma(r)\Gamma(N+1)} p^{r} (1-p)^{N} , \qquad (2.4)$$

where N is the number of subhaloes and  $\Gamma(x) = (x-1)!$  is the Gamma function. The variable,  $p = \langle N \rangle / \sigma^2$ , where  $\langle N \rangle$  and  $\sigma^2$  are, respectively, the mean and the dispersion of the distribution. This scatter in the subhalo count can be described best as the convolution of a Poisson distribution with a second distribution that describes the additional intrinsic variability of the subhalo count within haloes of fixed mass, such that  $\sigma^2 = \sigma_{\text{Poisson}}^2 + \sigma_I^2$ . The parameter r then describes the relative contribution of each of these two terms:  $r = \sigma_{\text{Poisson}}^2 / \sigma_I^2$ . We find that the scatter in the subhalo count of haloes in the COCO suite is modelled well by  $\sigma_I = 0.12 \langle N \rangle$ , as depicted in Figure 2. We use this approach to characterize the scatter associated with the EPS predictions throughout the remainder of this paper.

In Figure 2, we compare the EPS predictions for haloes in the mass range  $[0.5, 2.0] \times 10^{12} \, \mathrm{M}_{\odot}$  to the number of subhaloes in individual COCO haloes of the same mass. We obtain excellent agreement with N-body results across the entire halo mass range of interest for this study. In particular, our approach reproduces very well both the mean number of subhaloes and its halo-to-halo scatter, which are represented by the grey shaded region and the vertical error bars, respectively.



**Figure 2**. The total number of DM subhaloes within  $R_{200}$  as a function of DM halo mass,  $M_{200}$ . The dashed line shows the mean number of subhaloes predicted by the EPS formalism and the dark shaded region indicates the associated 68 per cent Poisson scatter. The light shaded region gives the 68 per cent scatter modelled using the negative binomial distribution given by equation (2.4). Triangular symbols represent individual haloes from the COCO-WARM simulations and circular symbols represent the mean of the number of subhaloes in haloes in each mass bin. The width of each halo mass bin is indicated by a horizontal dashed error bar and the vertical error bar displays the corresponding 68 per cent scatter. In both cases, unfilled symbols represent objects from a subhalo catalogue where the 'prematurely destroyed' subhaloes have not been recovered, and filled symbols indicate the same haloes using the subhalo catalogue after restoration of the 'prematurely destroyed' subhaloes.

## 2.4 Calculating model acceptance probability

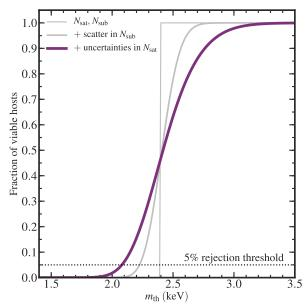
We rule out sections of the viable thermal relic WDM parameter space by calculating the fraction,  $f_{\rm v}$ , of WDM systems that have at least as many subhaloes as the total number of MW satellites. We denote with  $p^{\rm EPS}$  the probability density function of the number of DM subhaloes predicted by the EPS formalism. Then, the fraction of haloes with  $N_{\rm sat}^{\rm MW}$  or more subhaloes is given by

$$f_{\rm v}\Big(N_{\rm sub} \ge N_{\rm sat}^{\rm MW}\Big) = \int_{N_{\rm sat}^{\rm MW}}^{\infty} dN_{\rm sub} \, p^{\rm EPS}(N_{\rm sub}) \ . \tag{2.5}$$

However, as we discussed in Section 2.2, the inferred total number of MW satellite galaxies is affected by uncertainties. We can account for these by marginalizing over the distribution of MW satellite counts,  $p^{\text{MW}}(N_{\text{sat}}^{\text{MW}})$ . Combining everything, we find that the fraction of WDM haloes with at least as many subhaloes as the MW satellite count is given by

$$f_{\rm v} = \int_0^\infty dN_{\rm sat}^{\rm MW} \left[ p^{\rm MW} \left( N_{\rm sat}^{\rm MW} \right) \int_{N_{\rm sat}^{\rm MW}}^\infty dN_{\rm sub} \, p^{\rm EPS}(N_{\rm sub}) \right] \,. \tag{2.6}$$

While not explicitly stated, both the number of MW satellites and the number of subhaloes (e.g. see Figure 2) depend on the assumed MW halo mass [69], which is still uncertain at the 20 per cent level (e.g. [70]). This means that the fraction of valid WDM haloes depends strongly on the assumed mass of the Galactic halo. Note that the inferred total number of MW satellites depends weakly on the MW halo mass when calculated within a fixed physical distance, e.g. within 300 kpc from the Galactic



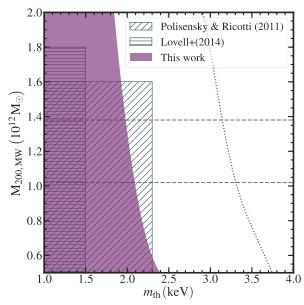
**Figure 3**. The fraction,  $f_v$ , of WDM systems with at least as many DM subhaloes,  $N_{\rm sub}$ , as the inferred total number of MW satellites,  $N_{\rm sat}$ , for a DM halo with  $M_{200} = 1 \times 10^{12} {\rm M_{\odot}}$ . Thermal relic masses for which  $f_v \le 0.05$  are ruled out with 95 per cent confidence. Earlier works that do not account for the uncertainty in  $N_{\rm sat}$  or the scatter in  $N_{\rm sub}$  at fixed halo mass (thin lines) artificially exclude too many thermal relic particle mass values. In this work (thick line) we include both sources of uncertainty in our calculation. The horizontal dotted line indicates the 5 per cent rejection threshold that we use to rule out parts of the WDM parameter space.

Centre (see fig. 10 in N18); however, here we calculate the expected number of satellites within  $R_{200}$  for each MW halo mass.

This approach to calculating the fraction of viable WDM systems for the first time incorporates the scatter in  $N_{\text{sub}}$  at fixed halo mass and the uncertainty in the inferred total MW satellite population. This is important, as excluding one, or both, of these sources of uncertainty produces constraints on  $m_{\rm th}$  that are too strict. We demonstrate this in Figure 3 where, for each WDM particle mass, we plot the fraction of haloes with mass  $M_{200}=10^{12} \mathrm{M}_{\odot}$  that contain enough DM substructure to host the inferred population of MW satellite galaxies. We derive our constraints on  $m_{th}$  from the intersection of these cumulative distributions with the 5 per cent rejection threshold indicated by the horizontal dotted line. In this example, neglecting both sources of uncertainty excludes thermal relic DM with particle masses  $m_{\rm th} \le 2.4$  keV, which is ~15 per cent more restrictive than our reported value of  $m_{th} \lesssim 2.1$  keV (thickest solid line). Some previous analyses (e.g. [21, 71]) account for some of the uncertainty by modelling the scatter in the number of DM subhaloes at fixed halo mass. This weakens the constraint; however, the results are still artificially ~5 per cent more stringent than they should be with our more complete treatment of the uncertainties. In addition to these complications, earlier works also suffer from incompleteness in the z=0 subhalo catalogues due to numerical resolution effects. This contributes to a much more significant overestimation of the constraints and we discuss this in detail in the next section.

#### 3 Constraints on the thermal relic mass

Here we present the results of our analysis obtained using the EPS formalism calibrated to fiducial subhalo populations from the COCO-COLD and COCO-WARM simulations. Our most robust result assumes that *all* DM subhaloes that form host a galaxy, thereby making no assumptions at all about galaxy formation processes.



**Figure 4**. Constraints on the particle mass,  $m_{\rm th}$ , of the thermal relic WDM. These depend on the assumed mass of the MW halo, which is shown on the vertical axis. We exclude with 95 per cent confidence parameter combinations in the shaded region. The dotted line indicates the extent of this exclusion region if we do not include 'prematurely destroyed' subhaloes when calibrating the EPS formalism with the COCO simulations (see Section 2.3 for details). The constraints obtained by previous works, which do not consider some of the highest MW halo masses displayed here, are indicated by the hatched regions. These rule out too much of the parameter space as they do not account for some sources of uncertainty (see Section 2.4 for details). The two dashed horizontal lines show the 68 per cent confidence range on the mass of the MW halo from ref. [72].

#### 3.1 Thermal relic particle mass constraints

We calculate the model acceptance distributions of DM haloes in the mass range  $M_{200}$ =[0.5, 2.0] × 10<sup>12</sup> M<sub> $\odot$ </sub> for several thermal relic WDM models. We rule out with 95 per cent confidence all combinations of  $M_{200}$  and  $m_{th}$  with  $f_v \le 0.05$ . Problems arising from resolution effects persist even when using high-resolution simulations, and these effects are amplified as the resolution decreases. In addition to incorporating the scatter in  $N_{sub}$  and the uncertainty in  $N_{sat}$ , we account for resolution effects in the N-body simulations with which we calibrate the EPS formalism by including subhaloes that have been lost below the resolution limit at higher redshifts or destroyed artificially by tracking the most bound particle of these objects to z=0 (for details see Appendix A).

The results that we obtain using this approach are displayed in Figure 4. The shaded region represents the parameter combinations that we rule out with 95 per cent confidence. Independently of MW halo mass, we find that all thermal relic models with particle mass  $m_{\rm th} \le 1.80$  keV are inconsistent with observations of the MW satellite population. The exact constraints vary with the MW halo mass, such that for lower halo masses we exclude heavier DM particle masses.

Recent studies, especially using *Gaia* mission data, have provided more precise measurements of the MW halo mass (for a recent review, see [70]). We can take advantage of these results to marginalise over the uncertainties in the MW halo mass. For this, we use the ref. [72] estimate of the MW mass, which we illustrate in Figure 4 with two horizontal dashed lines indicating their 68 per cent confidence interval. This estimate is in good agreement with other MW mass measurements, such as estimates based on the rotation curve or on stellar halo dynamics [70, 73]. Marginalising over the MW halo mass, we rule out all models with  $m_{th} \le 2.02$  keV. These constraints do not depend on uncertain galaxy formation physics and therefore they are the most robust constraints to be placed on the thermal relic particle mass to date. A more realistic treatment of galaxy formation processes —

the effect of which would be to render a large number of low-mass subhaloes invisible — would allow us to rule out more of this parameter space as fewer WDM models would produce a sufficient number of satellites to be consistent with the inferred total population. We consider this possibility in more detail in Section 4.1.

In Figure 4, we include for comparison the constraints obtained by refs. [21] and [71] who use similar analysis techniques. These constraints suffer from resolution effects that suppress the identification of some substructures that survive to the present day. The dotted line demarcates the exclusion region that we would obtain in our analysis if we *did not* account for these prematurely destroyed subhaloes. Such issues are not revealed by numerical convergence tests that are typically used to assess the reliability of particular simulations. For example, even the 'level 2' simulations of Aquarius haloes, which are some of the highest resolution DM-only haloes available, are not fully converged. We explore this in more detail in Appendix A.

# 4 The effects of galaxy formation processes

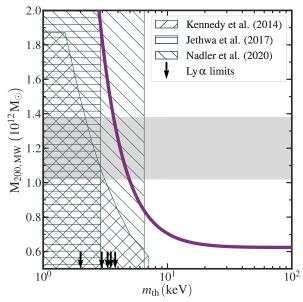
## 4.1 Modelling galaxy formation

In the preceding sections we described an approach that gives a highly robust, albeit conservative, lower limit on the allowed mass of the WDM thermal relic particle. This ignores the effects of galaxy formation processes on the satellite complement of the MW. These mechanisms play an important role in the evolution of the satellite galaxy luminosity function but still are not fully understood. Semi-analytic models of galaxy formation enable the fast and efficient exploration of the parameter space of such processes and thus help us to understand how they affect the WDM constraints.

GALFORM [74, 75] is one of the most advanced semi-analytic models that is currently available and is tuned to reproduce a selection of properties of the local galaxy population. A complete summary of the observational constraints used to calibrate the GALFORM model parameters is provided in section 4.2 of ref. [76]; hereafter L16. Of particular interest to our study is the reionization of the Universe, which is the main process that affects the evolution of the faint end of the galaxy luminosity function. The UV radiation that permeates the Universe (and which is responsible for reionization) heats the intergalactic medium and prevents it from cooling into low-mass haloes, impeding the replenishment of the cold gas reservoir from which stars would form.

In GALFORM, the effect of reionization on haloes is modelled using two parameters: a circular velocity cooling threshold,  $V_{\rm cut}$ , and the redshift of reionization,  $z_{\rm reion}$ . The intergalactic medium is taken to be fully ionized at a redshift,  $z=z_{\rm reion}$ , whereafter the cooling of gas into haloes with circular velocities,  $v_{\rm vir} < V_{\rm cut}$ , is prevented. This simple scheme has been verified against more sophisticated calculations of reionization, with which it has been shown to produce a good agreement [77, 78]. Recent studies by e.g. ref. [79] have characterized the sensitivity of the satellite galaxy luminosity function to changes in these parameters: a later epoch of reionization allows more faint satellites to form, and a smaller circular velocity cooling threshold permits those faint satellites to become brighter.

We use GALFORM to explore the effect of different parametrizations of reionization on the number of substructures containing a luminous component around the MW. Several previous works that have adopted a similar approach [20, 80] used the L16 model, which has  $z_{\text{reion}}$ =10 and  $V_{\text{cut}}$ =30 km s<sup>-1</sup>; however, this combination of parameters is now disfavoured by more recent theoretical calculations and the analysis of recent observational data, e.g. [81, 82]. Additionally, others have noted that using  $z_{\text{reion}}$ =10 is not self-consistent and that a modified L16 model with  $z_{\text{reion}}$ =6 is a more appropriate choice [79]. In light of these theoretical and observational developments, for this study we consider



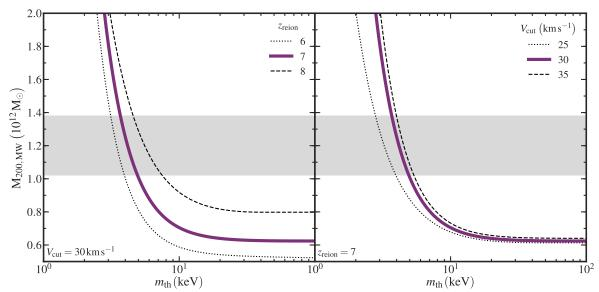
**Figure 5**. Constraints on  $m_{\rm th}$  obtained assuming our fiducial model of reionization with  $z_{\rm reion}$ =7 and  $V_{\rm cut}$ =30 km s<sup>-1</sup> within the GALFORM galaxy formation model (thick solid line). Parameter combinations to the left of and beneath this envelope are ruled out with 95 per cent confidence. The constraints obtained by previous works that adopted similar approaches are displayed by the hatched regions [20, 80, 87]. Arrows indicate the 2 keV [88], 2.96 keV [89], 3.3 keV [90], 3.5 keV [91], and 3.8 keV [92] envelopes of the most robust constraints on the thermal relic particle mass obtained from modelling of the Ly  $\alpha$  forest. The shaded region shows the 68 per cent confidence interval on the mass of the MW halo from ref. [72].

parametrizations of reionization in the ranges  $6 \le z_{\text{reion}} \le 8$  and  $25 \text{ km s}^{-1} \le V_{\text{cut}} \le 35 \text{ km s}^{-1}$  (see [78, 81–86]).

## 4.2 Constraints using GALFORM models

Our exploration of different prescriptions for reionization assumes the L16 GALFORM model as a reasonable description of various feedback and evolutionary processes in galaxy formation. We vary the reionization parameters in the ranges described in Section 4.1 and apply GALFORM to Monte Carlo merger trees calibrated as closely as possible to the COCO suite. The Monte Carlo algorithm used in GALFORM cannot be calibrated to match exactly the N-body results as it lacks sufficient free parameters to match both the high- and low-mass ends of galaxy formation. Where a discrepancy exists between the Monte Carlo and N-body luminosity functions, we remap the  $M_V$  values of Monte Carlo satellite galaxies to new values such that the resulting luminosity function is consistent with the N-body results. Using these, we obtain predictions for the dwarf galaxy luminosity function for 500 realizations of each MW halo mass, allowing us to compute the model acceptance distributions in the same manner as before (see Section 2.4). Details of the merger tree algorithm and the functions to remap the Monte Carlo satellite galaxy V-band magnitudes are provided in Appendix B.

In Figure 5, we plot our constraints on thermal relic WDM models assuming a fiducial model of reionization with  $z_{\text{reion}}$ =7 and  $V_{\text{cut}}$ =30 km s<sup>-1</sup>. This is a viable parametrization that is consistent with observations and resides in the centre of the parameter ranges that we explore. In this model, we rule out *all* thermal relic WDM particle masses with  $m_{\text{th}} \le 2.95$  keV independently of the MW halo mass. When marginalising over the uncertainties in the estimate of the MW halo mass from ref. [72], our constraints strengthen and we exclude with 95 percent confidence all models with  $m_{\text{th}} \le 3.99$  keV. Our fiducial constraints are considerably stronger than our model-independent result and produce more stringent constraints in different MW halo mass regimes compared with work by refs. [20, 80], and



**Figure 6.** Constraints on  $m_{th}$  obtained assuming different parametrizations of reionization in the GALFORM galaxy formation model. Combinations of  $M_{200}$  and  $m_{th}$  to the left of and beneath the envelopes are ruled out with 95 per cent confidence. In both panels, our fiducial choice is indicated by the thick solid line; the shaded region represents the 68 per cent confidence interval on the mass of the MW halo from ref. [72]. *Left panel:* here, the cooling threshold is fixed at  $V_{cut}$ =30 km s<sup>-1</sup> and the dotted, solid, and dashed lines represent constraints obtained assuming  $z_{reion}$ =6, 7, and 8, respectively. High values of  $z_{reion}$  produce more stringent constraints on the thermal relic mass at fixed MW halo mass. *Right panel:* here, reionization is assumed to have ceased by  $z_{reion}$ =7, and the dotted, solid, and dashed lines represent the constraints obtained assuming cooling thresholds of  $V_{cut}$ =25, 30, and 35 km s<sup>-1</sup>, respectively. Higher cooling thresholds produce more stringent constraints on the thermal relic mass.

more recently ref. [87], all of whom model the effects of galaxy formation processes. In Figure 5, we have also included for comparison the most conservative constraints derived from the Ly  $\alpha$  forest by refs. [88–92], which our results complement.

In Figure 6, we explore the effect on the constraints of varying  $V_{\rm cut}$  or  $z_{\rm reion}$  while holding the other parameter constant. The left panel shows the effect of varying the redshift at which reionization concludes while fixing  $V_{\rm cut}$ =30 km s<sup>-1</sup>. An epoch of reionization that finishes later, characterized by a lower value of  $z_{\rm reion}$ , allows more faint galaxies to form in low-mass DM haloes, which weakens the constraints that can be placed on thermal relic WDM models. The right panel shows the effect of curtailing further star formation in low-mass haloes after reionization finishes at  $z_{\rm reion}$ =7. As the  $V_{\rm cut}$  cooling threshold increases, a larger fraction of the low-mass galaxy population is prevented from accreting new cold gas from the intergalactic medium after the end of reionization. Consequently, the reservoir of cold gas available for further star formation in these galaxies depletes over time, limiting how bright these objects become by z=0. When the cooling threshold is large, fewer faint galaxies evolve to become brighter than  $M_{\rm V}$ =0 and populate the MW satellite galaxy luminosity function, leading to stronger constraints on the thermal relic mass. For completeness, in Appendix C we provide the constraints obtained for the three values of  $V_{\rm cut}$  assuming two scenarios with  $z_{\rm reion}$ =6 and 8, respectively.

#### 5 Discussion

We have placed new conservative and highly robust constraints on the mass of the thermal relic WDM particle by comparing EPS predictions of the DM subhalo content of WDM haloes with the

total number of MW satellite galaxies inferred from observations. We obtain estimates of the total satellite complement using the N18 approach including recent observations of satellites from the SDSS and DES. To calibrate the EPS formalism, we use DM haloes from the COCO simulation suite with masses in the likely MW halo mass range  $M_{200}$ =[0.5, 2.0] × 10<sup>12</sup> M<sub> $\odot$ </sub>. We improve upon previous constraints by incorporating for the first time the uncertainty in the size of the total MW satellite population and by accounting for unresolved or numerically disrupted subhaloes in N-body simulations (see Appendix A). In a separate analysis we also explore the effect of various assumptions about galaxy formation processes on the constraints that we can place on the WDM particle mass.

We find that, when marginalizing over uncertainties in estimates of the MW halo mass, thermal relic models with  $m_{th} \le 2.02$  keV are ruled out with 95 per cent confidence (see Figure 4). This result is independent of assumptions about galaxy formation physics, as for our purposes we treat *all* DM subhaloes as hosts of visible galaxies. This ensures that the constraints provide a robust lower limit on the mass of the thermal relic WDM particle, improving on the results reported in ref. [21] across the entire MW halo mass range considered (see Figure 4). Our results are competitive with but slightly less restrictive than the constraints obtained by ref. [71] because we account for subhaloes that exist but are missing for numerical reasons from the z=0 halo catalogues.

The resolution of a simulation can affect the population of haloes at z=0 in two major ways. First, haloes close to the resolution limit of a simulation experience stronger tidal disruption due to numerical effects which can destroy the halo. Secondly, some structure finders stop tracking haloes that fall below a mass threshold at *any* time during their evolution. Haloes composed of few particles can occasionally fall below this and recover later, with the result that the object is permanently excluded from the final catalogue even if it survives to the present day. Omitting these objects significantly affects the constraints on the WDM parameter space, strengthening them artificially (see Figure 4). This effect worsens as simulation resolution decreases, so constraints that are obtained using lower-resolution simulations and methods that do not account for 'prematurely destroyed' subhaloes will be significant overestimates.

The processes responsible for the formation of galaxies are complex and are yet to be understood fully; nevertheless, they play an important role in shaping the luminosity function of the dwarf galaxies of the MW. Incorporating the effects of these mechanisms into our approach allows us to refine the constraints on the properties of the DM and rule out many more WDM models. In a modified version of the L16 GALFORM model with  $z_{\text{reion}}=7$  and  $V_{\text{cut}}=30 \text{ km s}^{-1}$  (our fiducial model) we rule out, with 95 per cent confidence, thermal relic models with  $m_{\text{th}} \le 3.99 \text{ keV}$  when marginalizing over uncertainties in the MW halo mass (see Figure 5). Furthermore, we rule out all thermal relic WDM particle masses with  $m_{\text{th}} \le 2.95 \text{ keV}$  independently of MW halo mass. These improve on our model-independent results and are consistent with the constraints obtained in previous works which adopted similar approaches. This result also compares favourably with complementary constraints derived from the Ly  $\alpha$  forest by refs. [88–92].

Recently, ref. [87] conducted a similar analysis to constrain the particle mass of thermal relic WDM using the inferred luminosity function of MW satellite galaxies from ref. [23]. Their constraints on the DM particle mass are stricter than all of our results spanning the parametrizations of reionization considered in this work (see Figures 6 and 10, and Table 1). As the ref. [23] luminosity function is in very good agreement with that reported in N18, which we use, the systematic difference between the two results is, most likely, driven by the approach taken to model galaxy formation. In their work, ref. [87] use an abundance matching technique extrapolated to very faint magnitudes to populate substructure with galaxies. Such techniques adopt a model to describe the relationship between the DM structure and the luminous component; however, they may not capture the full complexity of galaxy formation physics at the faint end [14]. Semi-analytic models like the one used in this work

are physically motivated and fare better at modelling the baryonic processes taking place on small scales, encapsulating more of the complexities of galaxy formation in this regime; however, they are not entirely free of simplifying assumptions. The discrepancy in the DM particle mass constraints between these two approaches demonstrates the significant role that uncertainties in galaxy formation physics play in analyses of this type and motivates continued efforts to further our understanding of these processes.

Two important aspects of the reionization of the Universe affect the formation of the low-mass galaxy population. The timing of the end of reionization influences how many low-mass DM haloes are able to accrete cold gas for use in star formation prior to reionization. The later reionization finishes, the more time is afforded for faint galaxies to form in such haloes. After this, further cold gas accretion is limited to those haloes that are massive enough that the gas can condense out of the intergalactic medium and onto the galaxy. The star formation that this facilitates enables the faintest galaxies to become brighter, changing the shape of the faint end of the satellite galaxy luminosity function [79]. These processes are reflected in our constraints (see Figures 6 and 10), where we find that an epoch of reionization that finishes earlier (i.e. at higher values of  $z_{\text{reion}}$ ) and a larger cooling threshold ( $V_{\text{cut}}$ ) produce the most stringent constraints on the thermal relic particle mass. At high MW halo mass well away from the lower limit of the constraint envelope, the value chosen for  $V_{\text{cut}}$  has the largest effect on the number of substructures with a luminous component, in agreement with previous work, e.g. refs. [20, 80]. However, close to the MW halo mass favoured by ref. [72], we find that the choice of  $z_{\text{reion}}$  has a significant effect on the constraints that can be placed on thermal relic models.

Our key results (see Figure 4) assume MW halo masses in the most likely range  $M_{200}$ =[0.5, 2.0] × 10<sup>12</sup> M<sub> $\odot$ </sub>. The constraints have only a moderate dependence on host halo mass because the number of MW satellite galaxies within a fixed radius inferred from observations scales much less strongly with halo mass than the number of subhaloes predicted by DM models (see Section 2.3). Better measurements of the mass of the MW halo will improve the constraining power of this approach; in the most extreme case, a MW halo with mass at the lowest end of the likely range would rule out thermal relic models with  $m_{th} \le 2.4$  keV independently of galaxy formation physics. This estimate does not account for the effect of the central baryonic disc of the host halo, which destroys subhaloes [93–97] and would exclude more of the WDM parameter space. For our fiducial galaxy formation model (see Figure 5), we also find that all DM particle masses are excluded for MW halo masses,  $M_{200} \le 0.6 \times 10^{12}$  M $_{\odot}$ . This arises from the failure of the models to produce enough faint galaxies to be consistent with observations of the MW satellites, even in very cold thermal relic models where the number of low-mass subhaloes does not differ significantly from CDM predictions. Therefore, this threshold can be interpreted as a lower-mass limit for our Galaxy within the CDM model (see also [98, 99]).

The size of the satellite population inferred by the N18 method is a lower limit to the true population as it cannot account for spatially-extended dwarf galaxies that fall below the surface brightness threshold of the surveys. Additionally, it does not encompass the contribution of the former satellites of the Large Magellanic Cloud that lie outside the DES footprint that could increase the size of the satellite complement still further. Taken together, these caveats *strengthen* the robustness of our lower limits on the thermal relic particle mass as a larger inferred satellite complement would rule out an even larger region of WDM parameter space.

#### 6 Conclusions

In the continued absence of the direct detection of a DM particle or the observation of an astrophysical phenomenon that unambiguously constrains its properties, the debate about its exact nature and the

acceptability of the current cosmological paradigm will continue. The discussion of 'small-scale' challenges to  $\Lambda \text{CDM}$  — perceived discrepancies between the observations of low-mass galaxies and predictions of DM substructure — has renewed impetus in this regard and has encouraged further exploration of alternative DM models. One class of these, which are broadly termed WDM models, produces a cut-off in the linear matter power spectrum that leads to a suppression in the formation of DM haloes on the scale of (and smaller than) those that would usually host dwarf galaxies in  $\Lambda \text{CDM}$ . The location and nature of this suppression depends sensitively on the properties of the DM particle. One method to constrain the parameter space of these models is the use of sophisticated hydrodynamic simulations to simulate self-consistently the formation and evolution of dwarf galaxies in the Local Group, and around MW-like hosts in particular. However, the resolution that would be required to achieve this in a volume that is large enough to attain high statistical power is, at present, computationally challenging. The development of other approaches to explore efficiently the viability of different cosmological models on these scales is, therefore, important.

In this work, we improve a method to constrain the properties of WDM models by comparing Extended Press-Schecheter (EPS) predictions of the amount of substructure within MW-mass WDM haloes with the most recent estimates of the size of the satellite population of the MW (see Sections 2.3 and 2.4). This approach is complementary to previous work and for the first time accounts fully for limitations in the resolution of *N*-body cosmological simulations, incorporates the scatter in the number of substructures inside haloes at fixed DM halo mass, and includes the uncertainty associated with estimates of the number of satellite galaxies in the MW. The constraints that can be produced by this method are efficient at ruling out WDM models independently of any particular choice of galaxy formation physics, making the results highly robust.

We demonstrate the utility of this approach by applying it to thermal relic WDM models to constrain the DM particle mass (see Section 3.1). Our most robust constraint rules out, with 95 per cent confidence, thermal relic WDM particles with masses  $m_{th} \le 2.02$  keV when marginalizing over uncertainties in estimates of the MW halo mass. This is competitive with existing limits that also use the abundance of MW satellite galaxies to constrain the WDM parameter space with minimal assumptions; however, our approach accounts for small subhaloes in N-body simulations that are not identified by substructure finders for numerical reasons, even though some of them actually survive to z=0. Excluding them from the subhalo catalogue reduces the number of subhaloes that are available to host dwarf galaxies, artificially strengthening restrictions on the viable thermal relic model parameter space (see Figure 4). This effect worsens as the simulation resolution becomes poorer, so constraints that are obtained using lower-resolution simulations without accounting for the 'prematurely destroyed' subhaloes are significant overestimates.

All methods that seek to constrain the properties of DM models using visible tracers of the underlying substructure must make assumptions about galaxy formation processes that affect the satellite complement of the MW. Here, to obtain our highly robust constraints on the allowed properties of candidate WDM particles independently of galaxy formation physics, we have made the minimal and conservative assumption that a galaxy forms in *all* DM haloes. This allows us to place stringent lower bounds on the parameter space of thermal relic WDM models. In reality, baryonic physics mechanisms are important to determine the fraction of DM haloes that go on to host visible galaxies at late times, leaving many small subhaloes 'dark' [100]. While the details of these processes are still not understood fully, they are now constrained quite well. Accounting for these physical processes in models reduces the effective size of the satellite complement and in our analysis this improves significantly the constraints on the WDM particle properties.

Of particular interest to this study, the reionization of hydrogen in the early Universe, and the size of DM haloes in which it suppresses galaxy formation, dominates the formation and evolution of

low-mass galaxies and imprints a characteristic signature on the luminosity function of MW satellite galaxies. We use the Durham semi-analytic model GALFORM to explore several possible descriptions of this process and examine how different parametrizations affect the constraints on thermal relic WDM (see Section 4.1). By assuming that reionization is complete by  $z_{\text{reion}}$ =7 and that galaxy formation is suppressed in DM haloes with circular velocity  $v_{\text{vir}}$ <30 km s<sup>-1</sup>, we rule out with 95 per cent confidence thermal relic DM with mass  $m_{\text{th}} \le 3.99$  keV, when marginalizing over uncertainties in estimates of the MW halo mass (see Figure 5). We also find that a MW halo mass below  $M_{200}$ =0.6 × 10<sup>12</sup> M $_{\odot}$  would not permit *any* thermal relic models that are warmer than CDM. This improves on the ref. [20] result and is competitive with conservative astrophysical limits from recent analyses using the Ly  $\alpha$  forest. Furthermore, we find that the redshift at which reionization is assumed to cease has a significant effect on the constraints near to the most likely MW halo mass; however, for large MW halo masses the value chosen for the cooling threshold is more important (see Figure 6). Continued efforts to constrain further the probable ranges of the reionization parameters and the mass of the MW are therefore crucial if we wish to place ever more stringent constraints on the viability of alternative models to the  $\Lambda$ CDM paradigm.

While a DM particle candidate remains undetected, WDM models remain a feasible alternative to CDM. The satellite galaxy system of the MW provides a powerful means of probing structure formation on small scales and can help to discriminate between different cosmological models. However, the MW may not be typical of most DM haloes of similar mass. Hydrodynamic simulations that self-consistently model star formation and gas physics on the scale of dwarf galaxies will facilitate more robust astrophysical tests of this; however, achieving sufficient resolution is computationally challenging at present. A complementary means of testing the predictions of structure formation from different cosmological models is to consider their predictions of the evolution of structure across a range of mass scales and in a variety of environments, and to compare these with observations. Currently, this is challenging as it is difficult to identify the faintest and most extended objects at vast distances against observational backgrounds. Future improvements in observational capability will offer the prospect of further constraining the parameter space of viable WDM models.

### A Resolution effects in numerical convergence studies

Numerical simulations are a useful tool to study the physical behaviour of cosmological models in the non-linear regime, where analytical approaches are unable to account fully for the complexity at these scales. While the dynamic range of such simulations is vast, spanning many orders of magnitude, *N*–body simulations are limited by the resolution at which their smallest objects can be self-consistently modelled. It is important to understand whether the phenomena that are observed in the simulations occur for physical reasons, or whether they arise *because* of this limitation.

The traditional approach to identify the onset of resolution effects has been to conduct convergence studies, e.g. [101, 102]. These entail re-running the same simulation at different resolution levels and comparing the results: those that are unaffected by an increase in the resolution are deemed to be converged. A number of studies using several different *N*-body simulations support this conclusion and suggest that the subhalo present-day mass function of DM haloes is converged down to approximately 100 simulation particles per object, e.g. [24, 25, 103]. Some of these low-mass subhaloes could be disrupted by numerical effects from the limited resolution of the simulation [26]. Ref. [25] also show that configuration space structure finders are ineffective at identifying all substructure near the centre of simulated haloes. This resolution-dependent deficiency of the halo finding algorithms implies that some substructures may be missed. These effects complicate attempts to understand and characterize the convergence of the subhalo *peak* mass function, which is of interest for this study as

peak mass correlates more strongly with the formation of a luminous component than the present-day halo mass. It also affects directly the calibration of the EPS formalism that we use to estimate the amount of substructure in MW-mass haloes.

In the peak mass function, resolution limitations can also affect the high-mass end as even haloes with large peak mass can be excluded from the z=0 halo catalogue if they fall below the resolution limit. This could occur after many orbits of the host during which the subhalo experiences continuous tidal stripping of mass. It is important to correct for missing and 'prematurely disrupted' subhaloes as these can bias our results: as we discuss in the main text, under-predicting the true subhalo count produces overly stringent constraints on the WDM particle mass.

The 'prematurely destroyed' subhaloes may be recovered relatively easily by tracing their constituent particles through the simulations and identifying whether they survive to the present day. Details may be found in appendix B of N18. Briefly, we use the ref. [104] merging scheme implemented in GALFORM to carry out this procedure. This tracks the most bound particle of objects that fall below the resolution limit from the last epoch at which they were associated with a resolved subhalo. From this, a population of substructures is recovered that contains the 'prematurely destroyed' subhaloes and other objects that are disrupted by physical processes. We remove the latter from the recovered population if they satisfy one of the following criteria:

- 1. A time has elapsed after the subhalo fell below the resolution limit, which is equal to or greater than the dynamical friction timescale.
- 2. At any time, the subhalo passes within the halo tidal disruption radius.

In both cases, the effects of tidal stripping and of interactions between orbiting subhaloes are ignored. The size of this correction to the COCO suite is not easy to ascertain as COCO does not have counterpart simulations with different resolution levels with which to conduct a similar convergence study. Instead, we use the Aquarius suite [24], the constituent simulations of which span a range of resolution levels that encompass that of COCO, to estimate the size of the effect of excluding the prematurely destroyed subhaloes.

In Figure 7, we compare the subhalo peak mass functions of the Aquarius A halo simulated at four different resolution levels: 2, 3, 4, and 5. Aq Level 5 is simulated coarsely, with a DM particle mass,  $m_p = 3.14 \times 10^6 \text{ M}_{\odot}$ . The simulation resolution improves with decreasing level number, such that Aq Level 2 is simulated with a DM particle mass,  $m_p = 1.37 \times 10^4 \text{ M}_{\odot}$  (i.e. a factor of ~200 times better mass resolution). The figure shows the subhalo count before and after recovering the population of missing and prematurely destroyed subhaloes. At high halo mass, the original and 'corrected' curves are consistent with the highest resolution simulation. As the resolution degrades, the lower-resolution simulations peel away from the Level 2 curves, with the lowest-resolution simulation turning off at the highest value of  $M_{\rm peak}$ . This demonstrates the major consequence of limited resolution, which is particularly acute for low-mass objects: in the cases considered here for haloes with mass  $M_{200} \ge 1.5 \times 10^{12} {\rm M}_{\odot}$ , restoring the missing population increases the total subhalo abundance by an order of magnitude. However, as we discussed earlier, resolution effects are not confined to the low-mass regime and can also affect higher masses. Massive haloes can experience considerable tidal stripping after being accreted by a host, which can lead to their exclusion from the z=0 halo catalogue. The resulting discrepancy between the original and corrected mass functions at high masses indicates that this population of 'missing' objects composes a non-negligible fraction of the subhaloes even in the high-mass regime. Therefore, 'traditional' convergence studies that do not account for missing and prematurely destroyed subhaloes cannot properly characterize these numerical effects on the peak mass function.

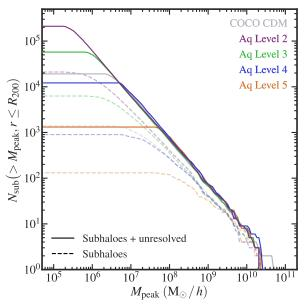
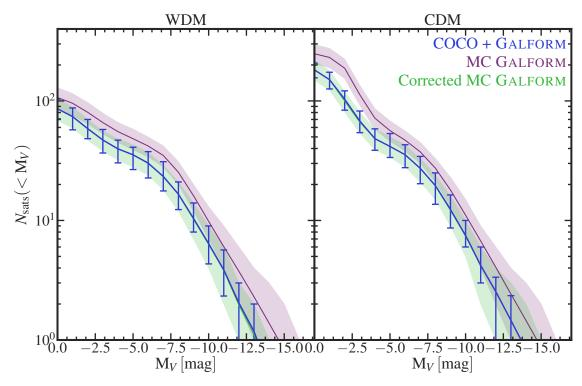


Figure 7. Cumulative subhalo peak mass functions of the Aquarius A halo simulated at different levels of resolution (coloured lines) and stacked COCO-COLD haloes (grey lines) with masses  $M_{200} \ge 1.5 \times 10^{12} \text{ M}_{\odot}$ . The dashed lines show the original, uncorrected number counts prior to recovering the 'prematurely destroyed' subhalo population. The solid lines show the number counts after adding this population to the original one. The resolution level of the COCO suite lies between Aquarius Level 3 and Level 4.

In Figure 7, we also plot for comparison the average mass function of COCO-COLD haloes with masses similar to the Aquarius A halo. The COCO-COLD and COCO-WARM simulations have a DM particle mass resolution that lies between that of the Aq Level 3 and Level 4 runs. Comparing the subhalo mass functions of the incomplete subhalo catalogues of COCO-COLD and Aq Level 3 suggests that subhaloes with  $M_{\rm peak} \gtrsim 3 \times 10^8~{\rm M}_{\odot}$  are resolved well. However, after recovering the prematurely destroyed subhaloes, a comparison of the mass functions implies consistency at masses  $M_{\rm peak} \gtrsim 5 \times 10^6~{\rm M}_{\odot}$ , approximately two orders of magnitude better than before. This is consistent with the correction to the Aq Level 4 simulation, which suggests that the same correction for prematurely disrupted subhaloes that we have shown to work well for the Aquarius Level 2 to 5 runs is also applicable to the two COCO simulations.

## **B** Calibrating the Galform merger tree algorithm

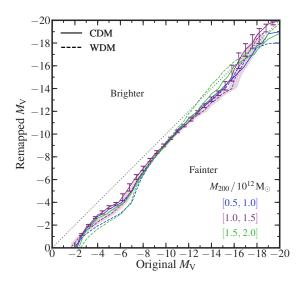
Monte Carlo merger trees are generated within GALFORM using an implementation of the ref. [57] (hereafter, PCH) merger tree algorithm, which iteratively splits the present-day halo mass into different progenitor haloes as it progresses to higher redshifts. The algorithm depends on three free parameters:  $G_0$ =0.57, a normalization constant;  $\gamma_1$ =0.38, which controls the mass distribution of the progenitor haloes; and  $\gamma_2$ = – 0.01, which controls the halo-splitting rate. PCH calibrated these parameters by comparing the Monte Carlo progenitor halo mass functions at several redshifts with those from the Millennium simulation [105]. This follows the evolution of 2160³ particles with mass,  $m_p$  =  $8.6 \times 10^8 \ h^{-1} \rm M_{\odot}$ , resolving the halo mass function to ~1.7 ×  $10^{10} \ h^{-1} \rm M_{\odot}$ , which is three orders of magnitude larger than the regime of interest for this study. The merger trees produced from the best-fitting free parameter values derived from the Millennium simulation predict a factor of two times more galaxies at the faint end of the cumulative luminosity function in MW-mass haloes than is obtained by applying GALFORM to the COCO suite.



**Figure 8**. Cumulative satellite galaxy luminosity functions produced by our fiducial GALFORM model with  $z_{\text{reion}}$ =7 and  $V_{\text{cut}}$ =30 km s<sup>-1</sup> for haloes with masses in the range  $M_{200}$  = [1, 1.5] × 10<sup>12</sup> M<sub> $\odot$ </sub>. Results for the 3.3 keV thermal relic WDM model and CDM model are shown in the left and right panels, respectively. The mean luminosity functions produced from GALFORM applied to the COCO simulations are represented by blue solid lines and error bars, which indicate their 68 per cent scatter. The solid purple lines represent the mean luminosity functions from GALFORM Monte Carlo realizations of each DM model and the corresponding shaded regions show their 68 per cent scatter. The green 'corrected' Monte Carlo luminosity function is obtained by remapping the  $M_{\rm V}$  of Monte Carlo satellite galaxies using the remapping relationships discussed in the text and shown in Figure 9.

To attempt to address this overestimate, we performed the PCH calibration procedure using the COCO simulations and found best-fitting values of  $G_0$ =0.75,  $\gamma_1$ =0.1 and  $\gamma_2$ = – 0.12. The resulting Monte Carlo merger trees produce a better match with the COCO merger trees; however, they remain discrepant across the range in satellite brightness. Consequently, when applying GALFORM on the new Monte Carlo merger trees, this produces an overestimate of the faint end of the cumulative satellite galaxy luminosity function by a factor of ~1.6 compared with that obtained by applying GALFORM on the COCO merger trees directly (cf. the COCO+GALFORM and Monte Carlo luminosity functions in Figure 8). This discrepancy can be improved self-consistently only by altering the PCH algorithm, which would require more thorough investigation and possibly the introduction of one or more additional free parameters; this is beyond the scope of this work.

Instead, to obtain a satellite luminosity function for the Monte Carlo merger trees that is in agreement with the cosmological predictions, we map the satellite magnitude,  $M_V$ , predicted in the 'Monte Carlo merger trees + GALFORM' case to that of the 'COCO + GALFORM' case by matching objects at fixed abundance, i.e. fixed  $N_{\rm sat}$  per host. By carrying out this procedure, we construct a remapping relationship between the 'old'  $M_V$  and new values that are consistent with the N-body results. In Figure 9, we plot these relationships calculated for the CDM and 3.3 keV thermal relic WDM models in three bins in halo mass. For clarity, we plot only the remapping functions obtained for our fiducial GALFORM model with  $z_{\rm reion}$ =7 and  $V_{\rm cut}$ =30 km s<sup>-1</sup>. The error bars (CDM) and shaded region (WDM)



**Figure 9**. Functions to remap the  $M_{\rm V}$  values of Monte Carlo Galform satellite galaxies to new values that are consistent with the luminosity functions of Galform applied to the COCO suite. Only the functions for our fiducial Galform model are shown, which are similar to the other parametrizations considered in this study. The dashed lines represent the remapping functions for the 3.3 keV thermal relic WDM model used in COCO-WARM, and the solid lines show the functions for the CDM model. In both cases, the lines are coloured by halo mass bin:  $M_{200} = [0.5, 1.0] \times 10^{12} \,\mathrm{M}_{\odot}$  (blue),  $[1.0, 1.5] \times 10^{12} \,\mathrm{M}_{\odot}$  (purple) and  $[1.5, 2.0] \times 10^{12} \,\mathrm{M}_{\odot}$  (green). The error bars (CDM) and shaded region (WDM) indicate the bootstrapped 68 per cent confidence intervals on the remapping relationships in the medium halo mass bin and are representative of the uncertainty in the other bins. The remapping functions are in excellent agreement across halo masses, apart from a small discrepancy at faint magnitudes.

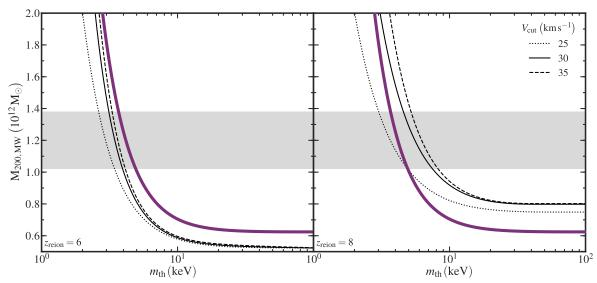
indicate the bootstrapped 68 per cent confidence intervals on the remapping relationships in the halo mass bin  $M_{200} = [1, 1.5] \times 10^{12} \text{ M}_{\odot}$  and are representative of the uncertainties on the remapping functions in the other halo mass bins.

The remapping functions are in excellent agreement across the range in halo mass in both DM models, and across almost the entire range in satellite brightness, although there is a small discrepancy between the CDM and WDM functions at the faint end. This corresponds to low-mass subhaloes near the cut-off scale in the WDM power spectrum, whose properties differ the most from their equal mass CDM counterparts. The differences in the formation histories of such objects in WDM and CDM models are modest [21], which explains the similarly modest discrepancy between the remapping functions of these models calculated here. We find similar results for the other parametrizations of reionization that we consider (not shown). Therefore, when calculating the results presented in Section 4.1 we use the CDM remapping relationships appropriate for each parametrization of reionization to adjust the GALFORM-produced absolute magnitudes of dwarf satellite galaxies.

To check the remapping technique, we plot the corrected 'Monte Carlo merger trees + GALFORM' satellite luminosity function as a green curve in Figure 8. By construction, the mean satellite count matches the COCO predictions. More importantly, the 68 per cent scatter (represented by the green shaded region) is also in good agreement with the *N*-body results despite this not having been calibrated.

# C Thermal relic mass constraints for different Galform results

Reionization plays an important role in the formation of low-mass dwarf galaxies and shapes the star formation history of the Universe more widely. In GALFORM, reionization is described in terms of two



**Figure 10**. Constraints on the thermal relic particle mass obtained assuming three values of  $V_{\text{cut}}$  for  $z_{\text{reion}}$ =6 (left panel) and  $z_{\text{reion}}$ =8 (right panel) within the GALFORM galaxy formation model. As in Figure 5, parameter combinations to the left of and beneath the envelopes are ruled out with 95 per cent confidence. The thicker solid lines indicate the constraint envelope of our fiducial model with  $z_{\text{reion}}$ =7 and  $V_{\text{cut}}$ =30 km s<sup>-1</sup>. The shaded regions indicate the 68 per cent confidence interval on the mass of the MW halo from [72].

**Table 1**. Mass thresholds,  $m_{\rm th}$ , at and below which thermal relic models are excluded at 95 per cent confidence, for each GALFORM model considered in this study.

•					
$V_{ m cut}$	$z_{ m reion}$				
	6	7	8		
$25  \text{km s}^{-1}$	2.86 keV	3.12 keV	3.49 keV		
$30   \text{km}  \text{s}^{-1}$	3.37 keV	3.99 keV	5.26 keV		
$35  \text{km s}^{-1}$	3.52 keV	4.37 keV	5.82 keV		

key variables: the redshift by which reionization has ceased,  $z_{\rm reion}$ , and the circular velocity cooling threshold,  $V_{\rm cut}$ , below which galaxies and DM haloes are prevented after reionization from accreting cool gas from the intergalactic medium with which they might form more stars. To understand better how reionization affects the constraints on the thermal relic particle mass, we considered nine parameter combinations that span the allowed parameter range given our current observational constraints on reionization and galaxy formation models:  $V_{\rm cut} = [25, 30, 35] \, {\rm km \, s^{-1}}$  and  $z_{\rm reion} = [6, 7, 8]$ . In the main paper, we showed how the DM particle mass constraints change when varying  $V_{\rm cut}$  assuming  $v_{\rm reion} = 7$ , and when varying  $v_{\rm reion} = 7$ , and when varying  $v_{\rm reion} = 7$ , the results of which are presented in Figures 5 and 6. Here, we provide the constraints for parameter combinations assuming  $v_{\rm reion} = 8$  (see Figure 10, left and right panels, respectively). In both cases, we also plot our fiducial constraint as a thicker solid line to facilitate easier comparison with these results.

The dependence of the constraints on  $z_{\rm reion}$  and  $V_{\rm cut}$  demonstrated in Figure 6 also holds for the parameter choices shown here. If reionization finishes later (Figure 10 left panel), the strength of the constraints weakens considerably and the choice of  $V_{\rm cut}$  becomes significantly more important. In Table 1, we provide the particle masses at and below which thermal relic WDM models are excluded at 95 per cent confidence for each combination of reionization parameters that we consider in this study.

## Acknowledgments

We thank Piotr Oleśkiewicz, Shaun Cole, and Andrew Griffin for their help to understand and modify the GALFORM code, and Sownak Bose for his assistance with using COCO simulation data. ON thanks Steven Gillman for his hospitality during the final stages of this work. ON was supported by the Science and Technology Facilities Council (STFC) through grant ST/N50404X/1 and acknowledges support from the Institute for Computational Cosmology (ICC) PhD Scholarships Fund and thanks the benefactors who fund it. ON also acknowledges financial support from the Project IDEXLYON at the University of Lyon under the Investments for the Future Program (ANR-16-IDEX-0005) and supplementary financial support from La Région Auvergne-Rhône-Alpes. MC, ARJ and CSF were supported by STFC grant ST/L00075X/1. MC and CSF were supported by the ERC Advanced Investigator grant, DMIDAS [GA 786910]. MC acknowledges support by the EU Horizon 2020 research and innovation programme under a Marie Skłodowska-Curie grant agreement 794474 (DancingGalaxies). This work used the DiRAC@Durham facility managed by the Institute for Computational Cosmology on behalf of the STFC DiRAC HPC Facility (www.dirac.ac.uk). The equipment was funded by BEIS capital funding via STFC capital grants ST/K00042X/1, ST/P002293/1, ST/R002371/1 and ST/S002502/1, Durham University and STFC operations grant ST/R000832/1. DiRAC is part of the National e-Infrastructure.

Software: This research made use of Astropy [106, 107], MATPLOTLIB [108], NUMPY [109, 110], PYTHON [111, 112], and SCIPY [113, 114]. We thank their developers for maintaining them and making them freely available.

# **Data Availability**

The data used in this work are available upon reasonable request to the corresponding author.

#### References

- [1] A. Boyarsky, O. Ruchayskiy, D. Iakubovskyi and J. Franse, *Unidentified Line in X-Ray Spectra of the Andromeda Galaxy and Perseus Galaxy Cluster*, *Phys. Rev.* **113** (2014) L251301.
- [2] E. Bulbul, M. Markevitch, A. Foster, R.K. Smith, M. Loewenstein and S.W. Randall, *Detection of an Unidentified Emission Line in the Stacked X-Ray Spectrum of Galaxy Clusters*, *ApJ* **789** (2014) 13.
- [3] A. Boyarsky, J. Franse, D. Iakubovskyi and O. Ruchayskiy, *Checking the dark matter origin of 3.53 keV line with the Milky Way center*, *Phys. Rev.* **115** (2015) L161301 [1408.2503].
- [4] N. Cappelluti, E. Bulbul, A. Foster, P. Natarajan, M.C. Urry, M.W. Bautz et al., *Searching for the 3.5 keV Line in the Deep Fields with Chandra: The 10 Ms Observations*, *ApJ* **854** (2018) 179.
- [5] J. Liu, X. Chen and X. Ji, Current status of direct dark matter detection experiments, Nature Physics 13 (2017) 212 [1709.00688].
- [6] XENON Collaboration, E. Aprile, J. Aalbers, F. Agostini, M. Alfonsi, F.D. Amaro et al., *First Dark Matter Search Results from the XENONIT Experiment*, *Phys. Rev.* **119** (2017) L181301.
- [7] C. Bœhm, J.A. Schewtschenko, R.J. Wilkinson, C.M. Baugh and S. Pascoli, *Using the Milky Way satellites to study interactions between cold dark matter and radiation*, *MNRAS* **445** (2014) L31.
- [8] D.J.E. Marsh, Axion cosmology, Phys. Rep. 643 (2016) 1.
- [9] M. Escudero, L. Lopez-Honorez, O. Mena, S. Palomares-Ruiz and P. Villanueva-Domingo, *A fresh look into the interacting dark matter scenario*, *JCAP* **2018** (2018) 007.

- [10] T. Sawala, C.S. Frenk, A. Fattahi, J.F. Navarro, R.G. Bower, R.A. Crain et al., *The APOSTLE simulations: Solutions to the Local Group's cosmic puzzles, MNRAS* **457** (2016) 1931.
- [11] V. Avila-Reese, P. Colín, O. Valenzuela, E. D'Onghia and C. Firmani, *Formation and Structure of Halos in a Warm Dark Matter Cosmology*, *ApJ* **559** (2001) 516.
- [12] P. Bode, J.P. Ostriker and N. Turok, Halo Formation in Warm Dark Matter Models, Ap.J 556 (2001) 93.
- [13] S. Shen, P. Madau, C. Conroy, F. Governato and L. Mayer, *The Baryon Cycle of Dwarf Galaxies: Dark, Bursty, Gas-rich Polluters*, *ApJ* **792** (2014) 99.
- [14] T. Sawala, C.S. Frenk, A. Fattahi, J.F. Navarro, R.G. Bower, R.A. Crain et al., *Bent by baryons: The low-mass galaxy-halo relation*, *MNRAS* 448 (2015) 2941.
- [15] T. Sawala, C.S. Frenk, A. Fattahi, J.F. Navarro, T. Theuns, R.G. Bower et al., *The chosen few: The low-mass haloes that host faint galaxies*, *MNRAS* **456** (2016) 85.
- [16] C. Wheeler, J. Oñorbe, J.S. Bullock, M. Boylan-Kolchin, O.D. Elbert, S. Garrison-Kimmel et al., Sweating the small stuff: Simulating dwarf galaxies, ultra-faint dwarf galaxies, and their own tiny satellites, MNRAS 453 (2015) 1305.
- [17] S. Koposov, V. Belokurov, N.W. Evans, P.C. Hewett, M.J. Irwin, G. Gilmore et al., *The Luminosity Function of the Milky Way Satellites*, *ApJ* **686** (2008) 279 [0706.2687].
- [18] S.M. Walsh, B. Willman and H. Jerjen, *The Invisibles A Detection Algorithm to Trace the Faintest Milky Way Satellites*, *AJ* **137** (2009) 450.
- [19] J.R. Hargis, B. Willman and A.H.G. Peter, *Too Many, Too Few, or Just Right? The Predicted Number and Distribution of Milky Way Dwarf Galaxies*, *ApJ* **795** (2014) L13.
- [20] R. Kennedy, C. Frenk, S. Cole and A. Benson, Constraining the warm dark matter particle mass with Milky Way satellites, MNRAS 442 (2014) 2487.
- [21] M.R. Lovell, C.S. Frenk, V.R. Eke, A. Jenkins, L. Gao and T. Theuns, *The properties of warm dark matter haloes*, *MNRAS* **439** (2014) 300.
- [22] O. Newton, M. Cautun, A. Jenkins, C.S. Frenk and J.C. Helly, *The total satellite population of the Milky Way*, MNRAS 479 (2018) 2853.
- [23] E.O. Nadler, Y.-Y. Mao, G.M. Green and R.H. Wechsler, *Modeling the Connection between Subhalos and Satellites in Milky Way–like Systems*, *ApJ* 873 (2019) 34.
- [24] V. Springel, J. Wang, M. Vogelsberger, A. Ludlow, A. Jenkins, A. Helmi et al., *The Aquarius Project: The subhaloes of galactic haloes*, *MNRAS* **391** (2008) 1685.
- [25] J. Onions, A. Knebe, F.R. Pearce, S.I. Muldrew, H. Lux, S.R. Knollmann et al., *Subhaloes going Notts: The subhalo-finder comparison project*, *MNRAS* **423** (2012) 1200.
- [26] F.C. van den Bosch and G. Ogiya, *Dark matter substructure in numerical simulations: A tale of discreteness noise, runaway instabilities, and artificial disruption, MNRAS* **475** (2018) 4066.
- [27] S. Kaviraj, D. Darg, C. Lintott, K. Schawinski and J. Silk, *Tidal dwarf galaxies in the nearby Universe*, *MNRAS* **419** (2012) 70.
- [28] U. Lisenfeld, J. Braine, P.A. Duc, M. Boquien, E. Brinks, F. Bournaud et al., *Molecular gas and star formation in the tidal dwarf galaxy VCC 2062*, *A&A* **590** (2016) A92.
- [29] S. Ploeckinger, K. Sharma, J. Schaye, R.A. Crain, M. Schaller and C. Barber, *Tidal dwarf galaxies in cosmological simulations*, *MNRAS* 474 (2018) 580.
- [30] M. Haslbauer, J. Dabringhausen, P. Kroupa, B. Javanmardi and I. Banik, *Galaxies lacking dark matter in the Illustris simulation*, *A&A* **626** (2019) A47.
- [31] C.S. Frenk, S.D.M. White, M. Davis and G. Efstathiou, *The formation of dark halos in a universe dominated by cold dark matter*, *ApJ* **327** (1988) 507.

- [32] W.A. Hellwing, C.S. Frenk, M. Cautun, S. Bose, J. Helly, A. Jenkins et al., *The Copernicus Complexio: A high-resolution view of the small-scale Universe*, *MNRAS* **457** (2016) 3492.
- [33] S. Bose, W.A. Hellwing, C.S. Frenk, A. Jenkins, M.R. Lovell, J.C. Helly et al., *The Copernicus Complexio: Statistical properties of warm dark matter haloes*, *MNRAS* **455** (2016) 318.
- [34] E. Komatsu, K.M. Smith, J. Dunkley, C.L. Bennett, B. Gold, G. Hinshaw et al., Seven-year Wilkinson Microwave Anisotropy Probe (WMAP) Observations: Cosmological Interpretation, ApJS 192 (2011) 18.
- [35] J. Wang and S.D.M. White, Discreteness effects in simulations of hot/warm dark matter, MNRAS 380 (2007) 93.
- [36] R.E. Angulo, O. Hahn and T. Abel, *The warm dark matter halo mass function below the cut-off scale*, *MNRAS* **434** (2013) 3337.
- [37] E.J. Tollerud, J.S. Bullock, L.E. Strigari and B. Willman, *Hundreds of Milky Way Satellites? Luminosity Bias in the Satellite Luminosity Function*, *ApJ* **688** (2008) 277.
- [38] S. Alam, F.D. Albareti, C.A. Prieto, F. Anders, S.F. Anderson, Timothy Anderton et al., The Eleventh and Twelfth Data Releases of the Sloan Digital Sky Survey: Final Data from SDSS-III, ApJS 219 (2015) 12.
- [39] K. Bechtol, A. Drlica-Wagner, E. Balbinot, A. Pieres, J.D. Simon, B. Yanny et al., *Eight New Milky Way Companions Discovered in First-year Dark Energy Survey Data*, *ApJ* **807** (2015) 50.
- [40] A. Drlica-Wagner, K. Bechtol, E.S. Rykoff, E. Luque, A. Queiroz, Y.-Y. Mao et al., *Eight Ultra-faint Galaxy Candidates Discovered in Year Two of the Dark Energy Survey*, *ApJ* **813** (2015) 109.
- [41] S. Bose, C.S. Frenk, A. Jenkins, A. Fattahi, F.A. Gómez, R.J.J. Grand et al., *No cores in dark matter-dominated dwarf galaxies with bursty star formation histories*, *MNRAS* **486** (2019) 4790.
- [42] O. Newton and M. Cautun, "MW Satellite LF: V1.0.0 release." Zenodo, Mar., 2018. 10.5281/zenodo.1205622.
- [43] L.L. Watkins, N.W. Evans, V. Belokurov, M.C. Smith, P.C. Hewett, D.M. Bramich et al., *Substructure revealed by RR Lyraes in SDSS Stripe* 82, *MNRAS* 398 (2009) 1757.
- [44] A.W. McConnachie, *The Observed Properties of Dwarf Galaxies in and around the Local Group*, AJ **144** (2012) 4.
- [45] D. Kim, H. Jerjen, D. Mackey, G.S.D. Costa and A.P. Milone, A Hero's Dark Horse: Discovery of an Ultra-faint Milky Way Satellite in Pegasus, ApJ 804 (2015) L44.
- [46] S.E. Koposov, A.R. Casey, V. Belokurov, J.R. Lewis, G. Gilmore, C. Worley et al., *Kinematics and Chemistry of Recently Discovered Reticulum 2 and Horologium 1 Dwarf Galaxies*, *ApJ* **811** (2015) 62.
- [47] P. Jethwa, D. Erkal and V. Belokurov, *A Magellanic origin of the DES dwarfs*, *MNRAS* **461** (2016) 2212.
- [48] D. Kim, H. Jerjen, M. Geha, A. Chiti, A.P. Milone, G.D. Costa et al., *Portrait of a Dark Horse: A Photometric and Spectroscopic Study of the Ultra-faint Milky Way Satellite Pegasus III*, *ApJ* **833** (2016) 16.
- [49] M.G. Walker, M. Mateo, E.W. Olszewski, S. Koposov, V. Belokurov, Prashin Jethwa et al., *Magellan/M2FS Spectroscopy of Tucana 2 and Grus 1, ApJ* **819** (2016) 53.
- [50] J.L. Carlin, D.J. Sand, R.R. Muñoz, K. Spekkens, B. Willman, Denija Crnojević et al., Deep Subaru Hyper Suprime-Cam Observations of Milky Way Satellites Columba I and Triangulum II, AJ 154 (2017) 267.
- [51] T.S. Li, J.D. Simon, A. Drlica-Wagner, K. Bechtol, M.Y. Wang, J. García-Bellido et al., *Farthest Neighbor: The Distant Milky Way Satellite Eridanus II*, *ApJ* **838** (2017) 8.

- [52] A. Drlica-Wagner, K. Bechtol, S. Mau, M. McNanna, E.O. Nadler, A.B. Pace et al., Milky Way Satellite Census. I. The Observational Selection Function for Milky Way Satellites in DES Y3 and Pan-STARRS DR1, ApJ 893 (2020) 47 [1912.03302].
- [53] W.H. Press and P. Schechter, Formation of Galaxies and Clusters of Galaxies by Self-Similar Gravitational Condensation, Ap.J 187 (1974) 425.
- [54] J.R. Bond, S. Cole, G. Efstathiou and N. Kaiser, *Excursion set mass functions for hierarchical Gaussian fluctuations*, *ApJ* **379** (1991) 440.
- [55] R.G. Bower, The evolution of groups of galaxies in the Press–Schechter formalism, MNRAS 248 (1991) 332.
- [56] C. Lacey and S. Cole, Merger rates in hierarchical models of galaxy formation, MNRAS 262 (1993) 627.
- [57] H. Parkinson, S. Cole and J. Helly, Generating dark matter halo merger trees, MNRAS 383 (2008) 557.
- [58] A.J. Benson, A. Farahi, S. Cole, L.A. Moustakas, A. Jenkins, M. Lovell et al., *Dark matter halo merger histories beyond cold dark matter I. Methods and application to warm dark matter*, *MNRAS* **428** (2013) 1774.
- [59] M.R. Lovell, S. Bose, A. Boyarsky, S. Cole, C.S. Frenk, V. Gonzalez-Perez et al., *Satellite galaxies in semi-analytic models of galaxy formation with sterile neutrino dark matter*, *MNRAS* **461** (2016) 60.
- [60] M. Leo, C.M. Baugh, B. Li and S. Pascoli, A new smooth-k space filter approach to calculate halo abundances, JCAP **2018** (2018) 010.
- [61] A. Schneider, R.E. Smith and D. Reed, *Halo mass function and the free streaming scale*, *MNRAS* 433 (2013) 1573.
- [62] C. Giocoli, L. Pieri and G. Tormen, *Analytical approach to subhalo population in dark matter haloes*, *MNRAS* **387** (2008) 689.
- [63] A. Schneider, Structure formation with suppressed small-scale perturbations, MNRAS **451** (2015) 3117.
- [64] M. Viel, J. Lesgourgues, M.G. Haehnelt, S. Matarrese and A. Riotto, Constraining warm dark matter candidates including sterile neutrinos and light gravitinos with WMAP and the Lyman-\$\ensuremath{\alpha}\$ forest, Phys. Rev. D 71 (2005) 063534.
- [65] V. Springel, S.D.M. White, G. Tormen and G. Kauffmann, *Populating a cluster of galaxies I. Results at z = 0, MNRAS 328 (2001) 726.*
- [66] K. Dolag, S. Borgani, G. Murante and V. Springel, Substructures in hydrodynamical cluster simulations, MNRAS 399 (2009) 497.
- [67] M. Boylan-Kolchin, V. Springel, S.D.M. White and A. Jenkins, *There's no place like home? Statistics of Milky Way-mass dark matter haloes*, *MNRAS* **406** (2010) 896.
- [68] M. Cautun, W.A. Hellwing, R. van de Weygaert, C.S. Frenk, B.J.T. Jones and T. Sawala, Subhalo statistics of galactic haloes: Beyond the resolution limit, MNRAS 445 (2014) 1820.
- [69] J. Wang, C.S. Frenk, J.F. Navarro, L. Gao and T. Sawala, *The missing massive satellites of the Milky Way, MNRAS* **424** (2012) 2715.
- [70] W. Wang, J. Han, M. Cautun, Z. Li and M.N. Ishigaki, The mass of our Milky Way, Sci. China Phys. Mech. Astron. 63 (2020) 109801.
- [71] E. Polisensky and M. Ricotti, Constraints on the dark matter particle mass from the number of Milky Way satellites, Phys. Rev. D 83 (2011) 043506.
- [72] T.M. Callingham, M. Cautun, A.J. Deason, C.S. Frenk, W. Wang, F.A. Gómez et al., *The mass of the Milky Way from satellite dynamics*, *MNRAS* **484** (2019) 5453.

- [73] M. Cautun, A. Benítez-Llambay, A.J. Deason, C.S. Frenk, A. Fattahi, F.A. Gómez et al., *The milky way total mass profile as inferred from Gaia DR2*, *MNRAS* **494** (2020) 4291.
- [74] S. Cole, A. Aragón-Salamanca, C.S. Frenk, J.F. Navarro and S.E. Zepf, A recipe for galaxy formation, MNRAS 271 (1994) 781.
- [75] S. Cole, C.G. Lacey, C.M. Baugh and C.S. Frenk, *Hierarchical galaxy formation*, *MNRAS* **319** (2000) 168.
- [76] C.G. Lacey, C.M. Baugh, C.S. Frenk, A.J. Benson, R.G. Bower, S. Cole et al., A unified multiwavelength model of galaxy formation, MNRAS 462 (2016) 3854.
- [77] A.J. Benson, C.G. Lacey, C.M. Baugh, S. Cole and C.S. Frenk, *The effects of photoionization on galaxy formation I. Model and results at z=0, MNRAS* **333** (2002) 156.
- [78] A.S. Font, A.J. Benson, R.G. Bower, C.S. Frenk, A. Cooper, G. DeLucia et al., *The population of Milky Way satellites in the Λ cold dark matter cosmology*, *MNRAS* **417** (2011) 1260.
- [79] S. Bose, A.J. Deason and C.S. Frenk, *The Imprint of Cosmic Reionization on the Luminosity Function of Galaxies*, *ApJ* **863** (2018) 123.
- [80] P. Jethwa, D. Erkal and V. Belokurov, *The upper bound on the lowest mass halo*, *MNRAS* **473** (2017) 2060.
- [81] C.A. Mason, T. Treu, M. Dijkstra, A. Mesinger, M. Trenti, L. Pentericci et al., *The Universe Is Reionizing at z \$\sim\$7: Bayesian Inference of the IGM Neutral Fraction Using Ly\$\uparappen upalpha\$ Emission from Galaxies, ApJ 856 (2018) 2.*
- [82] Planck Collaboration, N. Aghanim, Y. Akrami, M. Ashdown, J. Aumont, C. Baccigalupi et al., *Planck 2018 results VI. Cosmological parameters*, *A&A* **641** (2020) A6 [1807.06209].
- [83] T. Okamoto, L. Gao and T. Theuns, *Mass loss of galaxies due to an ultraviolet background*, *MNRAS* **390** (2008) 920.
- [84] B.E. Robertson, R.S. Ellis, S.R. Furlanetto and J.S. Dunlop, *COSMIC REIONIZATION AND EARLY STAR-FORMING GALAXIES: A JOINT ANALYSIS OF NEW CONSTRAINTS FROM PLANCK AND THE HUBBLE SPACE TELESCOPE*, *ApJ* **802** (2015) L19.
- [85] E. Bañados, B.P. Venemans, C. Mazzucchelli, E.P. Farina, F. Walter, F. Wang et al., *An* 800-million-solar-mass black hole in a significantly neutral Universe at a redshift of 7.5, Nature 553 (2018) 473.
- [86] F.B. Davies, J.F. Hennawi, E. Bañados, Z. Lukić, R. Decarli, X. Fan et al., *Quantitative Constraints on the Reionization History from the IGM Damping Wing Signature in Two Quasars at z \$\greater\$ 7, ApJ 864 (2018) 142.*
- [87] E.O. Nadler, A. Drlica-Wagner, K. Bechtol, S. Mau, R.H. Wechsler, V. Gluscevic et al., *Milky Way Satellite Census. III. Constraints on Dark Matter Properties from Observations of Milky Way Satellite Galaxies*, *ArXiv e-prints* (2020) [2008.00022].
- [88] M. Safarzadeh, E. Scannapieco and A. Babul, A Limit on the Warm Dark Matter Particle Mass from the Redshifted 21 cm Absorption Line, ApJ 859 (2018) L18.
- [89] J. Baur, N. Palanque-Delabrouille, C. Yèche, C. Magneville and M. Viel, *Lyman-alpha forests cool warm dark matter*, *JCAP* **2016** (2016) 012.
- [90] M. Viel, G.D. Becker, J.S. Bolton and M.G. Haehnelt, Warm dark matter as a solution to the small scale crisis: New constraints from high redshift Lyman-\$\ensuremath{\alpha} \\$ forest data, Phys. Rev. D 88 (2013) 043502.
- [91] V. Iršič, M. Viel, M.G. Haehnelt, J.S. Bolton, S. Cristiani, G.D. Becker et al., New constraints on the free-streaming of warm dark matter from intermediate and small scale Lyman-\$\end{ansatz} ensuremath \alpha forest data, Phys. Rev. D 96 (2017) 023522.

- [92] J.-W. Hsueh, W. Enzi, S. Vegetti, M.W. Auger, C.D. Fassnacht, G. Despali et al., *SHARP VII. New constraints on the dark matter free-streaming properties and substructure abundance from gravitationally lensed quasars*, *MNRAS* **492** (2020) 3047 [1905.04182].
- [93] O.Y. Gnedin, L. Hernquist and J.P. Ostriker, *Tidal Shocking by Extended Mass Distributions*, *ApJ* **514** (1999) 109.
- [94] A.M. Brooks and A. Zolotov, Why Baryons Matter: The Kinematics of Dwarf Spheroidal Satellites, ApJ 786 (2014) 87.
- [95] S. Garrison-Kimmel, A. Wetzel, J.S. Bullock, P.F. Hopkins, M. Boylan-Kolchin, C.-A. Faucher-Giguère et al., Not so lumpy after all: Modelling the depletion of dark matter subhaloes by Milky Way-like galaxies, MNRAS 471 (2017) 1709.
- [96] J. Richings, C. Frenk, A. Jenkins, A. Robertson, A. Fattahi, R.J.J. Grand et al., *Subhalo destruction in the Apostle and Auriga simulations*, *MNRAS* **492** (2020) 5780.
- [97] J. Richings, C. Frenk, A. Jenkins and A. Robertson, *A high-resolution cosmological simulation of a strong gravitational lens*, *ArXiv e-prints* (2020) [2005.14495].
- [98] M.T. Busha, P.J. Marshall, R.H. Wechsler, A. Klypin and J. Primack, *THE MASS DISTRIBUTION AND ASSEMBLY OF THE MILKY WAY FROM THE PROPERTIES OF THE MAGELLANIC CLOUDS*, *ApJ* **743** (2011) 40.
- [99] M. Cautun, C.S. Frenk, R. van de Weygaert, W.A. Hellwing and B.J.T. Jones, *Milky Way mass constraints from the Galactic satellite gap*, *MNRAS* **445** (2014) 2049.
- [100] A. Benitez-Llambay and C. Frenk, *The detailed structure and the onset of galaxy formation in low-mass gaseous dark matter haloes*, *MNRAS* **498** (2020) 4887 [2004.06124].
- [101] G. Efstathiou, M. Davis, S.D.M. White and C.S. Frenk, *Numerical techniques for large cosmological N-body simulations*, *ApJS* **57** (1985) 241.
- [102] C. Power, J.F. Navarro, A. Jenkins, C.S. Frenk, S.D.M. White, V. Springel et al., *The inner structure of ACDM haloes I. A numerical convergence study, MNRAS* **338** (2003) 14.
- [103] B.F. Griffen, A.P. Ji, G.A. Dooley, F.A. Gómez, M. Vogelsberger, B.W. O'Shea et al., *THE CATERPILLAR PROJECT: A LARGE SUITE OF MILKY WAY SIZED HALOS*, *ApJ* **818** (2016) 10.
- [104] V. Simha and S. Cole, *Modelling galaxy merger time-scales and tidal destruction*, *MNRAS* **472** (2017) 1392 [1609.09520].
- [105] V. Springel, S.D.M. White, A. Jenkins, C.S. Frenk, N. Yoshida, L. Gao et al., *Simulations of the formation, evolution and clustering of galaxies and quasars, Nature* **435** (2005) 629.
- [106] The Astropy Collaboration, T.P. Robitaille, E.J. Tollerud, P. Greenfield, M. Droettboom, E. Bray et al., *Astropy A community Python package for astronomy*, *A&A* **558** (2013) A33.
- [107] The Astropy Collaboration, a.A.M. Price-Whelan, B.M. Sip\Hocz, H.M. Günther, P.L. Lim, S.M. Crawford et al., *The Astropy Project: Building an Open-science Project and Status of the v2.0 Core Package*, AJ 156 (2018) 123.
- [108] J.D. Hunter, Matplotlib A 2D Graphics Environment, Comput. Sci. Eng. 9 (2007) 90.
- [109] S. van der Walt, S.C. Colbert and G. Varoquaux, *The NumPy Array: A Structure for Efficient Numerical Computation*, *Comput. Sci. Eng.* **13** (2011) 22.
- [110] C.R. Harris, K.J. Millman, S.J. van der Walt, R. Gommers, P. Virtanen, D. Cournapeau et al., *Array programming with NumPy*, *Nature* **585** (2020) 357.
- [111] G. Rossum, *Python reference manual*, Technical Report CWI (Centre for Mathematics and Computer Science), NLD (1995).
- [112] G. Van Rossum and F.L. Drake, Python 3 Reference Manual, CreateSpace, Scotts Valley, CA (2009).
- [113] E. Jones, T. Oliphant and P. Peterson, SciPy Open source scientific tools for Python, 2011.

[114] P. Virtanen, R. Gommers, T.E. Oliphant, M. Haberland, T. Reddy, D. Cournapeau et al., *SciPy 1.0: Fundamental algorithms for scientific computing in Python*, *Nature Methods* **17** (2020) 261.