# Debiasing classifiers: is reality at variance with expectation?

Ashrya Agrawal Birla Institute of Technology and Science Pilani, India ashryaagr@gmail.com

Bernd Bischl Ludwig-Maximilians-University Münich, Germany bernd.bischl@stat.uni-muenchen.de

> Srijan Sood J.P. Morgan AI Research New York, New York, USA srijan.sood@jpmorgan.com

Sameena Shah J.P. Morgan AI Research New York, New York, USA sameena.shah@jpmorgan.com Florian Pfisterer Ludwig-Maximilians-University Münich, Germany florian.pfisterer@stat.uni-muenchen.de

Francois Buet-Golfouse J.P. Morgan London, United Kingdom francois.buet-golfouse@jpmorgan.com

> Jiahao Chen J.P. Morgan AI Research New York, New York, USA jiahao.chen@jpmorgan.com

Sebastian Vollmer University of Warwick Warwick, United Kingdom svollmer@warwick.ac.uk

#### Abstract

We present an empirical study of debiasing methods for classifiers, showing that debiasers often fail in practice to generalize out-of-sample, and can in fact make fairness worse rather than better. A rigorous evaluation of the debiasing treatment effect requires extensive cross-validation beyond what is usually done. We demonstrate that this phenomenon can be explained as a consequence of bias-variance trade-off, with an increase in variance necessitated by imposing a fairness constraint. Follow-up experiments validate the theoretical prediction that the estimation variance depends strongly on the base rates of the protected class. Considering fairness–performance trade-offs justifies the counterintuitive notion that partial debiasing can actually yield better results in practice on out-of-sample data.

## 1 Introduction

Artificial intelligence and machine learning (AI/ML) are now used for many high-stakes decisionmaking processes at scale [36, 43], such as credit decisions [15, 50], medical diagnoses [49], and criminal sentencing [3, 18, 7]. In these use cases, unfairness is not just an ethical concern, but has legal and regulatory dimensions as well [5, 15, 53, 33, 26]. As such, regulators have signalled their interests in detecting and remediating bias in these real-world applications [26, 48].

Bias can originate from any part of the machine learning modeling process, ranging from exclusionary biases [5, 13, 41] in training data, to problem definitions or feedback cycles that reinforce historical and systemic discrimination [23, 34, 4, 37]. To address bias in a model, one must first identify the relevant fairness metrics [38, 51] and then select a method to debias the model with respect to those

Preprint. Under review.

metrics. However, both aspects are challenging in practice. It is not always obvious which fairness definitions are relevant for a particular application [3, 7], and remediating bias usually comes at a cost. For example, a credit decisioning model has to be accurate in order to be profitable, which motivates fairness notions like equality of opportunity. At the same time, there are reputational and regulatory risks associated with bias in incorrect decisions, leading to considerations of equalized false negative rate and equalized false positive rate [25]. These different definitions of fairness cannot be satisfied simultaneously due to well-known impossibility theorems [31, 17]. Furthermore, a debiased model will not be used in practice if its performance degrades too much. Therefore, in practice, we have to consider not only fairness–fairness trade-offs, but also the fairness–performance trade-offs to determine the best debiased model [40, 30].

Assumptions. The setting for our paper assumes that 1) membership in protected classes is fully known, ignoring practical concerns to the contrary [16, 27], 2) all relevant fairness and performance metrics can be clearly identified at the outset, and 3) remediation is only at single point in time, ignoring time-evolving concerns [34]. Despite this restricted setting, we find that the practicalities of debiasing are already sufficiently rich for in-depth study. Other work identified technical challenges resulting from the lack of native support for fairness or debiasing concerns in major machine learning software libraries, but do not consider variance or sensitivity issues [10]. More recently, Rodolfa et al. [42] show that trade-offs between recall parity and precision@k are often small in real-world projects.

Given this body of work, we were therefore surprised to it is surprising to see results like those in Figure 2, which suggest that classifiers can exhibit any combination of improved or worsened fairness, and also improved or worsened performance, after using standard debiasing algorithms. In this paper, we show that out-of-sample generalization error is responsible for the fluctuations observed in the aforementioned figure, and that careful estimation of such error is essential for proper evaluation of debiasing methods. While previous works have studied distributionally robust optimization for fairness [35] and data-dependent constraint generalization [19], we focus on the generalization of fairness algorithms.

**Our Contributions.** In Section 2, we show how to generalize existing debiasers to apply to fairness metrics other than what they were originally defined for. We introduce generalized reweighing which can apply to other fairness definitions beyond demographic parity and identify fairness definitions for which reweighing cannot generalize to. We also introduce a new NLinProg debiaser which generalizes the equalized odds debiaser, and is capable of handling multiple fairness and performance metrics simultaneously. In Section 3, we present a detailed empirical study across nine different models, showing that debiasing methods generally fail to achieve perfect fairness in out-of-sample measurements, and produce large variance in the actual metrics, and tend to overfit on training data. In Section 4, we present our main theoretical result, Theorem 1, showing that the fluctuations we observed empirically can be attributed to bias-variance trade-off. In Section 5, we verify a prediction from this analysis, that the ability to debias varies with the base rate of the protected class. In Section 6, we show how an explicit consideration of the fairness-performance trade-offs motivates the notion of partial debiasing. We also show experimentally the somewhat counter-intuitive result that a *partial* debiasing treatment can actually yield classifiers with better out-of-sample fairness. We introduce other related work throughout the exposition of this paper, in lieu of a dedicated section.

**Notation.** Sets. In general, calligraphic letters like  $\mathcal{A}$  denote a set, capital letters A denote a variable that is an element of a set  $\mathcal{A}$ , and small letters a denote a value that the variable A can take. Let  $S \in \mathcal{S} = \{0,1\}$  be a binary *protected class*,  $X \in \mathcal{X}$  be some set of *features* that explicitly excludes  $\mathcal{S}, Y \in \mathcal{Y} = \{0,1\}$  be a binary *outcome variable*, and  $\hat{Y} \in \mathcal{Y}$  be an *estimator* for Y. While we specialize to the cases of binary  $\mathcal{Y}$  and  $\mathcal{S}$  for the ease of presentation, our results generalize to larger finite classes. Furthermore, let  $Z = (X, Y) \in \mathcal{Z} = \mathcal{X} \times \mathcal{Y}$  and  $W = (X, Y, S) \in \mathcal{W} = \mathcal{X} \times \mathcal{Y} \times \mathcal{S}$ , Additionally, define  $\mathcal{D} \in \mathcal{W}^n$  to be *in-sample (training) data* with n points,  $\mathcal{D}^* \in \mathcal{W}^{n^*}$  to be out-of-sample (*testing*) data with  $n^*$  points, and  $\Delta^k = \{z \in \mathbb{R}^{k+1} : z \ge 0, \|z\|_1 = 1\}$  be the standard non-negative simplex of dimensionality k. Classification functions. Let  $\mathcal{F} : \mathcal{X} \times \mathcal{S} \to \mathcal{Y}$  be the function space of  $\mathcal{S}$ -aware classifiers, where each element  $f \in \mathcal{F}$  is a classification function, and  $\mathcal{F}_0 : \mathcal{X} \to \mathcal{Y}$  be the function space of  $\mathcal{S}$ -aware classifier  $f \in F : f(x, s) = f_0(s)$  which simply ignores the s argument. We differentiate between aware and oblivious classifiers only where necessary. Also, let  $\mathcal{H} \subseteq \mathcal{F}$  be some family of classifiers, and  $i_{\mathcal{A}} : \mathcal{A} \to \mathcal{A}$  be the identity function over the set  $\mathcal{A}$ .

**Debiasing functions.** Let  $g_{\text{pre}} : \mathcal{X} \times \mathcal{S} \to \mathcal{X}$  be a pre-processing debiasing function,  $g_{\text{post}} : \mathcal{Y} \times \mathcal{S} \to \mathcal{Y}$  be a post-processing debiasing function, and  $G : \mathcal{F} \to \mathcal{F}$  be an in-processing debiaser, which is a higher-order function that is an endomorphism over  $\mathcal{F}$ . Loss functions. Let  $\ell : \mathcal{F} \times \mathcal{W} \to \mathbb{R}_0^+$  be a performance loss such as the hinge or binomial deviance, and  $\phi_h : \mathbb{R}^2 \to = R_0^+$  be a loss function associated with the fairness definition h. Metrics. Let  $\gamma : \mathcal{F} \times \mathcal{W}^{\mathbb{N}} \to [0, 1]$ ,  $\gamma(f, \mathcal{D})$  be the accuracy of the classifier f on the data set  $\mathcal{D}$ , and  $\tau_h : \mathcal{F} \times \mathcal{W}^{\mathbb{N}} \to [0, 1]$ ,  $\tau_h(f, \mathcal{D})$  the fairness metric as defined in Definition 2 corresponding to the fairness definition h. When clear from context, the arguments f and  $\mathcal{D}$  will be dropped for brevity.

#### 1.1 Fairness definitions & metrics

Fairness metric	Equality statement	
Equalized false omission rate (EFOR) [7]	$\Pr(Y = 1   \hat{Y} = 0, S = s) = \Pr(Y = 1   \hat{Y} = 0)$	
Predictive parity (PP) [17]	$\Pr(Y = 1   \hat{Y} = 1, S = s) = \Pr(Y = 1   \hat{Y} = 1)$	
Demographic parity (DP) [14]	$\Pr(\hat{Y} = 1   S = s) = \Pr(\hat{Y} = 1)$	
Equalized false negative rate (EFNR) [17]	$\Pr(\hat{Y} = 0   Y = 1, S = s) = \Pr(\hat{Y} = 0   Y = 1)$	
Predictive equality (PE) [17]	$\Pr(\hat{Y} = 1   Y = 0, S = s) = \Pr(\hat{Y} = 1   Y = 0)$	
Equality of opportunity (EOp) [25]	$\Pr(\hat{Y} = 1   Y = 1, S = s) = \Pr(\hat{Y} = 1   Y = 1)$	
Equalized odds (EOd) [25]	EOp and PE	

Table 1: Group fairness definitions used in this paper.

Many technical definitions of fairness exist and they have been reviewed elsewhere [38, 51, 7, 30]. We present only the definitions of fairness that we will study in this paper in Table 1. In addition to choosing a suitable fairness definition, we also have to choose some loss function,  $\phi$ , to quantify the discrepancy from perfect fairness. One such function is the Calders-Verwer gap [14]  $\Delta_{DP} = \Pr(\hat{Y}=1|S=1) - \Pr(\hat{Y}=1|S=0)$ , which is simply the difference of the two sides of the equation that define demographic parity, and vanishes when perfect fairness exists. In addition to absolute differences, other metrics based on ratios, relative differences, or other more complicated losses have have been proposed. In this paper, we focus on symmetrized ratio metrics as defined in Definition 2.

#### 1.2 Pre-, in- and post-processing methods for debiasing

Toolkits such as Aequitas [45], IBM AI Fairness 360 [6], Microsoft Fairlearn [9], and Amazon SageMaker Clarify [47] provide many debiasing algorithms. These algorithms are traditionally classified as pre-processing, in-processing and post-processing methods, which are depicted at the functional level in Figure 1. In this section, all primed quantities have been debiased. A pre-processing debiaser first transforms the input features X using some function  $g_{\text{pre}} : \mathcal{X} \times \mathcal{S} \to \mathcal{X}$ , then feeds the transformed features as input to an oblivious classifier  $f : \mathcal{X} \to \mathcal{Y}$ . The debiased classifier is then the composition  $f' : \mathcal{X} \times \mathcal{S} \rightarrow \mathcal{Y}$ ,  $f' = f \circ g_{\text{pre}}$ . A post-processing debiaser takes the output of some oblivious classifier,  $\hat{Y} \in \mathcal{Y}$ , then transforms this output using some function  $g_{\text{post}}$  :  $\mathcal{Y} \times \mathcal{S} \rightarrow \mathcal{Y}$ , The debiased classifier is then the composition  $f' : \mathcal{X} \times \mathcal{S} \to \mathcal{Y}$ ,  $f' = g_{\text{post}} \circ (f \times \text{id}_{\mathcal{S}})$ , where  $\text{id}_{\mathcal{S}}$  is the identity function over protected class. Finally, an in-processing debiaser transforms some oblivi-

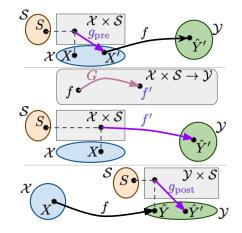


Figure 1: Overview of debiasing methods as described in Section 1.2. Top: pre-processing methods. Middle: in-processing methods. Bottom: post-processing methods.

ous classifier f into an S-aware but debiased classifier f' = G(f), using the function-to-function mapping  $G : (\mathcal{X} \to \mathcal{Y}) \times \mathcal{W} \to (\mathcal{X} \times S \to \mathcal{Y})$ . In general, the resulting classifier cannot be written

as a function composition involving the original oblivious classifier f. Some in-processing debiasers like prejudice removal [29] further require that the debiased classifier f' be S-oblivious, which is equivalent to the defining the debiased classifier f'(X, S) = f(X) to be independent of S always. In other words, pre-processing debiasers transform the features  $\mathcal{X}$ , post-processing debiasers transform the predictions  $\hat{\mathcal{Y}}$ , and in-processing debiasers transform the classifiers f.

We conclude the introduction with two debiasing algorithms as illustrations of the general principle. **Reweighing** (RW) is a pre-processing debiaser introduced to enforce demographic parity (DP) [28]. Since DP is satisfied when Y and S are independent, reweighing assigns each data point *i* a weight  $w_{\text{DP},i} = \Pr(\hat{Y} = y_i) \Pr(S = s_i) / \Pr(\hat{Y} = y_i, S = s_i)$ , altering the measure associated with the sampled distribution of (Y, S) to match what would be expected from statistical independence. **Equalized odds** (EOd) is a post-processing debiaser [25, 40] that calculates probabilities  $\Pr(\hat{Y}'|\hat{Y}, S)$ that the predictions  $\hat{Y}$  should be flipped to yield the debiased predictions  $\hat{Y}'$  that satisfy equalized odds fairness, while having  $\hat{Y}'$  as close as possible to  $\hat{Y}$ .

## 2 Generalized debiasers

The reweighing pre-processor and equalized odds post-processor are specialized to specific fairness definitions, demographic parity and equalized odds respectively. In this section, we show how these debiasers can be generalized to other fairness definitions.

#### 2.1 Generalized reweighing for pre-processing

The reweighting pre-processor of Section 1.2 can be easily extended to some, but not all, other definitions of group fairness. For example, considering  $\hat{Y} \perp S | Y = 1$  instead of  $\hat{Y} \perp S$  gives an immediate generalization of reweighing for equality of opportunity (EOp) instead of DP. As EOp fairness requires  $\Pr(\hat{Y} = 1 | S = 0, Y = 1) = \Pr(\hat{Y} = 1 | S = 0, Y = 1)$ , the corresponding reweighing scheme is simply  $w_{\text{EOp},i} = \Pr(\hat{Y} = y_i)/\Pr(\hat{Y} = y_i | S = s_i, Y = 1)$ . However, there is no such reweighing scheme for equalized odds (EOd), which requires that both EOp and PE hold. Each equation demands its own reweighing scheme, with the first as before and the second as in  $w_{\text{PE},i} = \Pr(\hat{Y} = y_i)/\Pr(\hat{Y} = y_i | S = s_i, Y = 0)$ , which will in general differ from the weights  $w_{\text{EOp},i}$ . Thus, reweighing as a method for exact debiasing works for neither composite fairness definitions that require multiple equality constraints, nor situations requiring multiple fairnesses to be satisfied simultaneously. It is therefore natural to consider the possibility of some interpolation scheme between different weighting schemes. We will revisit this idea later in Section 6.

#### 2.2 Nonlinear programs for post-processing (NLinProg; NLP)

We now introduce **NLinProg** (NLP), a generalization of the equalized odds post-processor to allow for arbitrary combinations of group fairnesses to be debiased simultaneously.

## Algorithm 1 The NLinProg post-processing debiaser

**Input:** Predictions  $\hat{Y}$ , protected class S, performance losses  $\{\ell^{(i)}\}_i$ , and fairness losses  $\{\phi^{(i)}\}_i$ . **Output:** Debiased predictions  $\hat{Y}'$ .

- 1: Compute the solution  $z = (\Pr(\hat{Y}' = y', \hat{Y} = y | S = s))_{y',y,s}$  to the PFOP (1).
- 2: For each prediction  $\hat{Y} = y$  with protected class label S = s, choose a corresponding debiased prediction  $\hat{Y}' = y'$  with probability  $\Pr(\hat{Y}' = y' | \hat{Y} = y, S = s)$ .

**Definition 1.** The performance-fairness optimality problem (PFOP) is to determine the fairnessconfusion tensor (FACT)  $z = (TP_1, FN_1, FP_1, TN_1, TP_0, FN_0, FP_0, TN_0)/N$  [30] that solves:

$$\underset{z \in \Delta^7}{\operatorname{arg\,min}} \sum_{i} \mu_i \ell^{(i)}(z) + \sum_{j} \lambda_j \phi^{(j)}(z), \tag{1}$$

where  $TP_0/N = \Pr(\hat{Y}'=1, \hat{Y}=1, S=0)$  is the normalized true positive entry for S=0, and similarly for the other entries of z,  $\Delta^7 = \{z \in \mathbb{R}^8 : z \ge 0, \|z\|_1 = 1\}$  is the standard non-negative

simplex,  $\ell^{(i)} : \Delta^7 \to \mathbb{R}_0^+$  is some performance loss with corresponding Lagrange multiplier  $\mu_i$ , and  $\phi^{(i)} : \Delta^7 \to \mathbb{R}_0^+$  is some fairness loss with corresponding Lagrange multiplier  $\lambda_j$ .

We implement Algorithm 1 in the JuMP [22] framework for the Julia programming language [8], which uses Ipopt [52] for interior point optimization. The MIT-licensed open source implementation is available on GitHub.<sup>1</sup>

Unless otherwise specified, our subsequent experiments specialize to one accuracy loss  $\ell^{(1)}(z) = 1 - \gamma(z)$ , where  $\gamma(z) = \sum_i (TP_i + TN_i)/N$  is the usual definition of accuracy, and fairness loss  $\phi^{(1)}(z) = 1 - \tau_h(z)$ , where  $\tau_h$  is a quantity we will now define.

**Definition 2.** For a FACT z, define  $z_{|S=s} = (TP_s, FN_s, FP_s, TN_s)/N$  as the restriction of z to entries corresponding to S = s. Let  $h : [0, 1]^4 \to \mathbb{R}$  be a group fairness expressible as a constraint  $h(z_{|S=1}) = h(z_{|S=0})$ . Then, the symmetrized fairness gap for the fairness h at z is  $\Delta_h(z) = |h(z_{|S=1}) - h(z_{|S=0})|$ , and the symmetrized ratio metric for h evaluated at z is  $\tau_h(z_{|S=0}, z_{|S=1}) = \min(h(z_{|S=0}), h(z_{|S=0})/h(z_{|S=0}))$ .

It is easy to show that  $\tau_h \in [0, 1]$ ; we omit the proof of this simple fact. Furthermore,  $\tau_h$  is symmetric in its arguments, which removes the need to assume that either class is generally privileged. Where clear from context, we will (with abuse of notation) also write the above as  $\tau_h(z)$ .

**Example 1.** Demographic parity  $Pr(\hat{Y} = 1|S = 1) = Pr(\hat{Y} = 1|S = 0)$  can be expressed as  $h_{DP}(z_{|S=1}) = h_{DP}(z_{|S=0})$  with the function  $h_{DP}(z_{|S=s}) = Pr(\hat{Y} = s|S = s) = (TP_s + FP_s)/(TP_s + FP_s + FN_s + TN_s)$ .

We do not recommend NLinProg for general use—as we will see in Section 3, its performance is generally Pareto suboptimal, in that it yields neither the most fair classifiers nor the most accurate classifiers. However, for our experiments, NLinProg serves as a useful construct for investigating the general behavior of post-processing methods.

## **3** Empirical evaluation of debiasers

**Methodology.** We now evaluate the performance of three representative debiasers, RW, EOd (as described in Section 1.2), and NLP (Algorithm 1) on nine different debiasing experiments as stated in Table 2, representing different fairness criteria, data sets and debiasing strategies. We observe the phenomena in this section when running similar experiments using the Python toolkits Aequitas [45] and Fairness 360 [6], and have carefully reimplemented the algorithms in our own Julia implementation (provided in the Supplement) to verify that these effects are not the results of undiagnosed implementation bugs. We present results from our own implementations, which corroborate similar findings from the Python codes.

The classifier trained for each experiment is a random forest classifier estimated using the MITlicensed DecisionTree.j1 [44] Julia package, which implements the standard classification and regression trees (CART) [12] and random forest algorithms [11]. While hyperparameter tuning is an important part of developing fair real-world models [46, 39], we keep all hyperparameters at the same default values to facilitate comparison across these varied experiments, eliminating variation due to hyperparameter choice. Our evaluation criteria are the ratio of out-of-sample fairnesses  $\tau/\tau_0$  for the debiased and original classifiers, with  $\tau$  as defined in Definition 2, and the ratio of out-of-sample accuracies  $\gamma/\gamma_0$  respectively. Unlike many previous studies, we focus on the *out-of-sample* behavior of the original and debiased classifiers, and estimate the generalization error by computing metrics across 100 different train–test splits computed from ten times ten-fold cross-validation (10 CV 10). Such extensive evaluation is necessary to reduce the error bars on the fairness metrics  $\tau$  to determine if a debiaser had a statistically meaningful treatment effect; our experiments demonstrating such necessity are detailed in the Supplement.

**Results.** Figure 2 summarizes the results of our experiments. Within each subplot and point type, each point corresponds to the exact same classifier type, debiased the exact same way, but repeated over 100 different train-test splits arising from ten times ten-fold cross-validation (10 CV 10). The

<sup>&</sup>lt;sup>1</sup>URL redacted for double-blind peer review.

	Data set	Protected class	Fairness metric	Source
Α	Adult income	sex	PP	[21, 32]
B	German credit	marital_status	EFOR	[21]
С	Portuguese bank marketing	gender	EFOR	[21]
D	COMPAS	race	EFPR	[3]
E	Loan Defaults	sex	EFOR	[21]
F	Student Performance	sex	EFNR	[21]
G	Communities and crime	racepctblack	EFPR	[21]
Η	Framingham Heart Study	male	EFOR	[20]
Ι	Medical Expenditure	race	EFOR	[6]

Table 2: List of experiments with data sets and associated fairness metrics used in our benchmarking study of Section 3.

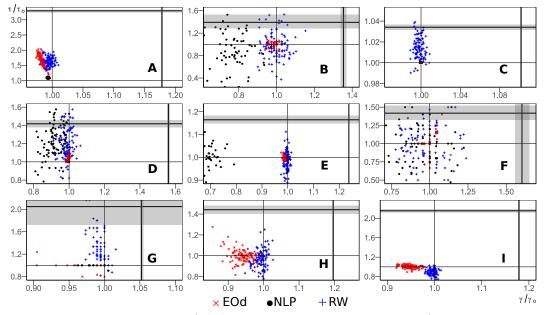


Figure 2: Plots of fairness ratios  $\tau/\tau_0$  (vertical axes) against accuracy ratios  $\gamma/\gamma_0$  (horizontal axes) for the experiments of Section 3 and Table 2 using random forest classifiers, showing that none of the reweighing (RW), equalized odds (EOd), and NLinProg (NLP) debiasers can consistently debias all the experiments.

only variation thus comes from the specific subset of data used for model training, and the test data for evaluation. The thick cross-hairs represent the ideal perfect fairness and accuracy, with the grey regions representing a one standard deviation spread across the folds. The narrow cross-hairs pinpoint the point where  $\gamma = \gamma_0$  and  $\tau = \tau_0$ , i.e., where the debiaser had no treatment effect whatsoever.

Naïvely, we would expect that  $\tau > \tau_0$  and  $\gamma \approx \gamma_0$ , i.e., that the fairness should improve while the accuracy stays roughly constant or perhaps decreases due to an implicit fairness–accuracy trade-off. Instead, we see that for Experiments A, E, H, and I, no debiaser was able to attain the target of maximal fairness. In fact, some experiments (like NLP in A or EOd in D) show essentially no change in the fairness and accuracy metrics at all. More worryingly, nearly all the experiments show large scatter in the out-of-sample fairness, with many points *below* the  $\tau = \tau_0$  line. Our results therefore show that not only are debiasers unable to guarantee fairness out-of-sample, but even when it can do so for a particular train–test split, the effect can disappear entirely for different test data.

Experiments A, C, G, H and I also show evidence of an fairness–accuracy trade-off: as the fairness improves, the accuracy worsens, and the graphs generally trace out a negative slope. The satisfiability analysis of Kim et al. [30] shows that perfect accuracy and fairness can be attained in theory for all the experiments; however, we can understand this effect as arising from change in Bayes rate due to the additional fairness constraint imposed [30]. Nevertheless, we also see evidence of overfitting,

not just in the variance of  $\gamma/\gamma_0$ , but also in many points with  $\gamma > \gamma_0$ , where debiasing *increased* the accuracy of the classifier, but not in a robust way. Our results agree with Friedler et al. [24], who showed that debiasing methods are prone to overfit on the training set, in that debiasing outcomes vary depending on the details of the train/test split, albeit without an explanation for this phenomenon. Our results are also consistent with [46], who showed that retuning hyperparameters is necessary to improve generalizability, also we do not investigate the effect of hyperparameter tuning in our work.

In summary, 1) the large variance in fairness metrics necessitate extensive uncertainty quantification to ascertain the treatment effect, 2) despite controlling for this variance, fairness can either improve or worsen after debiasing, and 3) accuracy usually decreases after debiasing, sometimes severely so. Below in Section 4, we provide a theoretical analysis of these phenomena in Theorem 1 in terms of bias-variance trade-off. In additional experiments in Section 6 and the Supplement, we also demonstrate the somewhat counter-intuitive result that a *partial* debiasing treatment can actually yield more fair classifiers in practice, which is the case for 12 out of the 27 combinations of experiment and debiaser.

#### 4 Convergence of performance–fairness trade-offs

We now present a theoretical analysis of the phenomena we have observed above. To simplify our approach, we consider the penalized (or dual) version of machine learning problems involving fairness constraints. Our starting point is the scalarized optimization program  $\lambda \ell + (1 - \lambda)\phi$ , with fairness loss  $\phi : \mathbb{R}^2 \to \mathbb{R}_0^+$ , for example,  $\phi(x, y) = |x - y|$ . The trade-off is parameterized by  $\lambda$ , interpolating linearly between considering only fairness ( $\lambda = 0$ ) and only performance ( $\lambda = 1$ ).

We want to know how the *empirical* trade-off, as measured on some test set  $\mathcal{D}^*$ , converges to the *true* trade-off, as measured on the true underlying distribution  $(Z, S) \sim \mathcal{P}$ .

**Definition 3.** Let  $\ell, \mu : \mathcal{H} \times Z \times S \to \{0, 1\}$  be indicator functions corresponding to the performance and fairness criteria such that when the desired criteria are satisfied,  $\mathbb{E}_{(Z,S)\sim \mathcal{P}}(\ell(f,Z,S)) = 0$ , and  $\phi(\tilde{z}_0, \tilde{z}_1) = 0$ , where  $\tilde{z}_s = \mathbb{E}_{(Z_{|S=0})\sim \mathcal{P}}(\mu(f,Z,S))$ . Then, the **population empirical risk**  $L_{\mathcal{P}}$  for a population  $\mathcal{P}$  is

$$L_{\mathcal{P}}(f) = \lambda \mathbb{E}_{(Z,S)\sim\mathcal{P}}(\ell(f,Z,S)) + (1-\lambda)\phi\left(\tilde{z}_{0},\tilde{z}_{1}\right).$$
<sup>(2)</sup>

An example of  $\ell$  would be misclassification error  $\ell = \mathbf{1}_{\{\hat{Y}\neq Y\}}$  (the complement of accuracy,  $\mathbf{1}_{\{\hat{Y}=Y\}}$ ), while an example of  $\mu$  would be predictive parity,  $\mu = \mathbf{1}_{\{\hat{Y}=1\}}$ , corresponding to the fairness constraint  $\Pr(\hat{Y}=1|S=1) = \Pr(\hat{Y}=1|S=0)$ , i.e., demographic parity. The fairness loss  $\phi$  is related to the symmetrized fairness gap  $\Delta_h$  defined in Definition 2, since we can take  $\phi(z_{|S=0}, z_{|S=1}) = |h(z_{|S=0}) - h(z_{|S=1})| = \Delta_h(z)$ .

**Definition 4.** The sample empirical risk for a data set  $\mathcal{D}$  is

$$L_{\mathcal{D}}(f) = \lambda l^{(m)}(\mathcal{D}) + (1 - \lambda)\phi\left(l_0^{m_0}(\mathcal{D}), l_1^{m_1}(\mathcal{D})\right),\tag{3}$$

where  $l^{(m)}(\mathcal{D}) = \sum_{(z,s)\in\mathcal{D}} \ell(f,z,s)/m$  is the mean empirical performance loss,  $l_s^{(m_s)}(\mathcal{D}) = \sum_{(z,s')\in\mathcal{D}:s'=s} \mu(f,z,s)/m_s$  is the mean empirical fairness loss for the subgroup S = s,  $m_s = |\{(z,s')\in\mathcal{D}:s'=s\}|$  is the sample sizes for the group S = s, and  $m = m_0 + m_1 = |\mathcal{D}|$ .

We now derive the limiting distribution of  $L_{\mathcal{D}^*}(f)$  and show that it exhibits some form of biasvariance decomposition.

**Theorem 1.** Let  $f : \mathcal{X} \to \mathcal{Y}$  be a classification function and  $\ell$  and  $\mu$  be the indicator functions of Definition 3. Assume that we have observed m iid samples  $\mathcal{D} = \{(Z_j, S_j) : (Z_j, S_j) \sim \mathcal{P}\}_{j=1}^m$  from a population distribution  $\mathcal{P}$ , the variance of  $\ell(f, Z, S)$  is finite, the fairness penalty function  $\phi$  is at least once-differentiable, and the variance of  $\mu(f, Z, S)$  is finite. Then, the sample empirical loss converges asymptotically to the population empirical loss:  $\sqrt{m} [L_{\mathcal{D}}(f) - L_{\mathcal{P}}(f)] \xrightarrow[m \to \infty]{} N(0, \mathbb{V}_{\lim}(f))$ , with limiting variance

 $\mathbb{V}_{\text{lim}}(f) = \lambda^{2} \sum_{s \in S} \pi_{s} (\sigma_{s}^{\ell})^{2} + \lambda^{2} \sum_{s \neq s'} \pi_{s} \pi_{s'} \left( L_{\mathcal{P},s}(f) - L_{\mathcal{P},s'}(f) \right)^{2} + (1-\lambda)^{2} \sum_{s} k_{s}^{2} \frac{(\sigma_{s}^{\mu})^{2}}{\pi_{s}} + 2\lambda(1-\lambda) \sum_{s} k_{s} \operatorname{Cov}_{(z,s') \in D_{s}} \left( \ell(f,z,s), \mu(f,z,s) \right),$ (4)

where Cov is the covariance,  $s, s' \in S$ ,  $\mathcal{D}_s = \{(z,s) \in \mathcal{D} : s' = s\} \subseteq \mathcal{D}$  is the subset of data with protected class membership  $S = s, \pi_s = \Pr[S = s]$  is the base rate of the <u>protected class</u>  $S = s, L_{\mathcal{P},s}(f) = \mathbb{E}_{(z,s)\in\mathcal{D}_s}(\ell(f,z,s))$  is the sample expected loss  $\ell$  over  $\mathcal{D}_s$ ,  $(\sigma_s^{\ell})^2 = \mathbb{V}_{(z,s')\in\mathcal{D}_s}(\ell(f,z,s))$  is the sample variance of the loss  $\ell$  over  $\mathcal{D}_s, M_{\mathcal{P},s}(f)$  and  $(\sigma_s^{\mu})^2$  are the analogous mean and variance for the loss  $\mu$ , and  $(k_0, k_1)^T = \nabla \phi (M_{\mathcal{P},0}(f), M_{\mathcal{P},1}(f))$  is the gradient of  $\phi$  at the true value of the fairness function.

This result can be proved with repeated use of the central limit theorem, the delta method and Slutsky's lemma. The full proof is included in the Supplement.

The first three terms in the limiting variance  $\mathbb{V}_{\lim}(f)$  can be interpreted as 1) the intra-group variance, 2) the (statistical) bias that measures unfairness through the difference in loss for each group S, and 3) the variance stemming from the fairness penalty term. The last terms grow with  $(1 - \lambda)^2 k_i^2$ , which intuitively captures how sensitivity to fairness constraints leads to increased variance. Interestingly, these terms are also inversely proportional to the base rates  $\pi_s = \Pr(S = s)$ , meaning that imbalance in the <u>protected class</u> increases the variance.

## 5 Empirical dependence on protected class imbalance

Theorem 1 predicts that the estimation variance depends on protected class imbalance, specifically, that the standard deviation of the estimated classifier  $\sigma(\hat{f}) \sim 1/\Pr(S = 1)$  as  $\Pr(S = 1)$  goes to zero. We should therefore expect a similar behavior for the fairness metric  $\sigma(\tau) \sim 1/\Pr(S = 1)$  computed for the estimated classifier. We now confirm this dependency on a simple synthetic data generating process that allows us to vary the base rates in both outcome class  $\Pr(Y)$  and protected class  $\Pr(S)$ . The details of the synthetic data and experimental setup are given in the Supplement. We use 10 times repeated 10-fold cross-validation on 20,000 data points and report the standard deviation of  $\tau_{\text{EFPR}}$  across the replications.

Figure 3 shows how the standard deviation of the fairness metric changes with the base rate Pr(S = 1) for three different values of Pr(Y = 1). Each curve has the same qualitative shape consistent with an inverse dependence on Pr(S = 1). Our results support the theoretical analysis above that the variance in debiasing is strongly affected by class imbalances, both with respect to the class imbalance and the fraction of data points in the two protected attribute groups.

## 6 Partial debiasing

Theorem 1 implies that when considering the trade-off between performance and fairness, it is possible to construct a *variance-minimizing debiaser* that does not perfectly debias a model, but has better generalization properties. Minimizing the limiting variance (4) with respect to  $\lambda$  will in general not yield a full debiaser  $\lambda = 1$ , but rather some intermediate debiasing strength. This observation motivates our introduction of the notion of **partial debiasing** in this section. We will now describe two specific examples of partial debiasing.

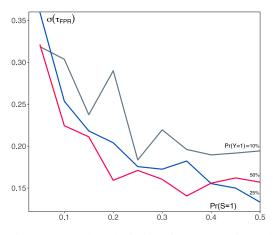


Figure 3: Standard deviations for  $\tau_{\rm EFPR}$  estimated via 10-fold CV across different fractions for protected class and positive class. Larger imbalances correspond to higher variance in the estimation of the fairness metric.

**Partial reweighing.** The reweighing pre-processor of Section 1.2 can be easily generalized to yield a partial debiaser, simply by interpolating between the weight 1 (for  $\lambda = 0$ ) and the weight  $w_{h,i}$  for the fairness constraint h in Definition 2 (for  $\lambda = 1$ ). The simplest such partial reweighing scheme is to simply perform linear interpolation,  $w_i = (1 - \lambda)1 + \lambda w_{h,i}$ , although more exotic interpolation method could also be used.

**Partial post-processing.** Similarly, for post-processing methods like equalized odds (Section 1.2) and NLinProg (Section 2.2), we can define a partial debiasing scheme simply by interpolating the flipping probabilities  $\Pr(\hat{Y}'|\hat{Y}=y,S=s)$  between 0 and their original values defined previously. Again for linear interpolation, this corresponds to replacing the flipping probabilities by  $\lambda \Pr(\hat{Y}'|\hat{Y}, S)$ .

As we show below, we find some surprising and nontrivial behaviors of this simple partial reweighing scheme, including the result that partial debiasing is in general preferable to full debiasing ( $\lambda = 1$ ) to produce a low-variance debiased classifier.

#### 6.1 Empirical evaluation of partial debiasing

We finish with another follow-up experiment, reporting out-ofbag metrics after 10-fold cross-validation and train an initial logistic regression model. We then debias this same model multiple times with respect to predictive parity (PP) fairness using three different partial debiasers (Section 6): partial equalized odds post-processing (EOd), partial reweighing (RW), and partial NLinProg (NLP) for accuracy and PP fairness. Figure 4 shows three different trajectories from parametrically increasing the debiasing strength from  $\lambda = 0$  (no debiasing) to  $\lambda = 1$  (full debiasing), starting from the initial model ( $\lambda = 0$ ) at coordinates ( $\gamma/\gamma_0, \tau/\tau_0$ ) = (1, 1), again aggregated across 10CV10 folds.

As in our earlier experiments in Section 3, we see that the behavior of the different debiasers are markedly different. As before, it should be possible in theory to improve a classifier's fairness  $\tau$  without compromising accuracy  $\gamma$  in this experiment. On the contrary, we observe that reweighing barely changes the metrics of the model, whereas EOd steadily leads to worsened PP unfairness and worse accuracy. The worsened fairness is to be expected, however, since we are debiasing with respect to a different metric that we are measuring. In contrast, debiasing and measuring the same metric of fairness in NLinProg leads

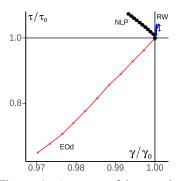


Figure 4: Accuracy–fairness plot of debiased models derived from a logistic regressor trained for the Adult income data set and debiased for PP fairness, showing parametric trajectories for increasing the debiasing strength  $\lambda$  from 0 to 1 the partial debiasers of Section 6.

to improved fairness  $\tau$ , but at the expense of worsened accuracy  $\gamma$ . In this example, none of the debiased models come close to perfect fairness with metric  $1/\tau_0 = 1.842$ , implying that the training data and model family simply do not admit a perfectly fair classifier.

# 7 Conclusions and outlook

We have presented detailed empirical studies throughout the paper (especially Section 3) showing that classifiers treated with debiasing methods generally suffer from worse out-of-sample generalization behavior, so much so that the out-of-sample fairness can worsen relative to the original classifier. We need many test-train-validate splits to make a statistically significant determination of the treatment effect. As shown in the Supplement, the uncertainty in the fairness metric appears to be usually an order of magnitude larger than that for accuracy, which could reflect rare protected classes in Definition 2. We showed in Theorem 1 that this increased variance can be explained by bias-variance trade-off. To remove the statistical bias in the classifier that corresponds to discriminatory bias, we have to impose a fairness constraint, but satisfying that constraint increases the uncertainty of where the best decision boundary can be drawn, especially when the baseline model is already carefully estimated with attention paid to out-of-sample generalization error. Furthermore, we confirmed empirically in Section 5 that the estimation variance (4) is particularly severe when any of the protected classes is rare, i.e., when the base rate Pr(S) approaches zero. In practice, full debiasing is also not desirable if the performance of the debiased classifier degrades too much. We showed in Section 6 that the fine-grained control afforded by partial debiasing allows us to learn new classifiers that have desirable out-of-sample fairness properties.

The empirical results, while mostly negative, have motivated the theoretical analysis of Theorem 1, which gives us detailed insight into the origins of the large variance in classifiers. In particular, (4) states that the variance varies dramatically with protected class imbalance, which to our knowledge is

a new result. Furthermore, (4) suggests that that partial debiasing can let us find a variance minimizing estimator that, while not applying the full debiasing treatment, can yield better fairness properties that generalize in practice. Since it is in general difficult to vary this trade-off parameter  $\lambda$  explicitly to find this estimator, finding practical ways to compute this minimal variance estimator seems like a promising research direction that could improve the practical utility of debiasing methods. Conversely, our results also show that fundamental limits exist to the ability to debias arbitrary models in a purely black box manner. Identifying underlying causal connections linking protected classes to features [54] may therefore be a more promising direction for successful mitigation of bias.

Our results signal caution to avoid the risk of fairwashing [1, 2], in the sense of believing that one is using a fair model resulting from some debiasing treatment, when in fact the model is overfit and does not generalize well out-of-sample [24]. Rather than blindly trusting that a debiased classifier is now fair, our results demonstrate that debiasing treatments need to be carefully tested in order to verify that the desired fairness properties hold in practice.

#### Acknowledgements

This work has been funded by the German Federal Ministry of Education and Research (BMBF) under Grant No. 01IS18036A. The authors of this work take full responsibilities for its content. We also thank our generous funding agencies IQVIA, UNIVERSITY of Auckland, Turing and tools practices, and Microsoft.

**Disclaimer** This paper was prepared for informational purposes in part by the Artificial Intelligence Research group of JPMorgan Chase & Co and its affiliates ("JP Morgan"), and is not a product of the Research Department of JP Morgan. JP Morgan makes no representation and warranty whatsoever and disclaims all liability, for the completeness, accuracy or reliability of the information contained herein. This document is not intended as investment research or investment advice, or a recommendation, offer or solicitation for the purchase or sale of any security, financial instrument, financial product or service, or to be used in any way for evaluating the merits of participating in any transaction, and shall not constitute a solicitation under any jurisdiction or to any person, if such solicitation under such jurisdiction or to such person would be unlawful.

## References

- U. Aïvodji, H. Arai, O. Fortineau, S. Gambs, S. Hara, and A. Tapp. Fairwashing: the risk of rationalization. In *Proceedings of the 36th International Conference on Machine Learning*, pages 161—170, 2019. URL http://arxiv.org/abs/1901.09749http:// proceedings.mlr.press/v97/aivodji19a.
- [2] C. J. Anders, P. Pasliev, A.-K. Dombrowski, K.-R. Müller, and P. Kessel. Fairwashing explanations with off-manifold detergent. In *Proceedings of the 37th International Conference on Machine Learning*, pages 314–323, 2020. URL http://arxiv.org/abs/2007.09969https: //proceedings.mlr.press/v119/anders20a.
- [3] J. Angwin, J. Larson, S. Mattu, and L. Kichner. Machine bias, May 2016. URL https://www.propublica.org/article/machine-bias-risk-assessments-incriminal-sentencing.
- [4] C. Barabas, C. Doyle, J. Rubinovitz, and K. Dinakar. Studying up: Reorienting the study of algorithmic fairness around issues of power. In *Proceedings of the 2020 Conference on Fairness, Accountability, and Transparency*, FAT\* '20, page 167–176, New York, NY, USA, 2020. Association for Computing Machinery. ISBN 9781450369367. doi: 10.1145/3351095.3372859. URL https://doi.org/10.1145/3351095.3372859.
- [5] S. Barocas and A. Selbst. Big data's disparate impact. *California Law Review*, 104(1):671–729, 2016. doi: 10.15779/Z38BG31.
- [6] R. K. E. Bellamy, K. Dey, M. Hind, S. C. Hoffman, S. Houde, K. Kannan, P. Lohia, J. Martino, S. Mehta, A. Mojsilović, S. Nagar, K. N. Ramamurthy, J. Richards, D. Saha, P. Sattigeri, M. Singh, K. R. Varshney, and Y. Zhang. AI Fairness 360: An extensible toolkit for detecting and mitigating algorithmic bias. *IBM Journal of Research and Development*, 63(4/5):4:1–15, 2019.

- [7] R. Berk, H. Heidari, S. Jabbari, M. Kearns, and A. Roth. Fairness in criminal justice risk assessments: The state of the art. *Sociological Methods & Research*, Aug. 2018. doi: 10.1177/ 0049124118782533.
- [8] J. Bezanson, A. Edelman, S. Karpinski, and V. B. Shah. Julia: A fresh approach to numerical computing. *SIAM Review*, 59(1):65–98, 2017. doi: 10.1137/141000671.
- [9] S. Bird, M. Dudík, R. Edgar, B. Horn, R. Lutz, V. Milan, M. Sameki, H. Wallach, and K. Walker. Fairlearn: A toolkit for assessing and improving fairness in AI. Technical Report MSR-TR-2020-32, Microsoft Research, Sept. 2020. URL https://www.microsoft.com/en-us/research/publication/fairlearn-atoolkit-for-assessing-and-improving-fairness-in-ai/.
- [10] S. Biswas and H. Rajan. Do the Machine Learning Models on a Crowd Sourced Platform Exhibit Bias? An Empirical Study on Model Fairness, pages 642–653. Association for Computing Machinery, New York, NY, USA, 2020. doi: 10.1145/3368089.3409704.
- [11] L. Breiman. Random forests. *Machine Learning*, pages 5–32, 2001. doi: 10.1023/A: 1010933404324.
- [12] L. Breiman, J. H. Friedman, R. A. Olshen, and C. J. Stone. *Classification and Regression Trees*. Chapman & Hall/CRC, Boca Raton, FL, 1993.
- [13] J. Buolamwini and T. Gebru. Gender shades: Intersectional accuracy disparities in commercial gender classification. *Proceedings of Machine Learning Research*, 81:77–91, 2018. URL http://proceedings.mlr.press/v81/buolamwini18a.html.
- [14] T. Calders and S. Verwer. Three naive bayes approaches for discrimination-free classification. *Data Mining and Knowledge Discovery*, 21(2):277–292, 2010. doi: 10.1007/s10618-010-0190x.
- [15] J. Chen. Fair lending needs explainable models for responsible recommendation. In *Proceedings* of the 2nd FATREC Workshop on Responsible Recommendation, Sept. 2018.
- [16] J. Chen, N. Kallus, X. Mao, G. Svacha, and M. Udell. Fairness under unawareness: Assessing disparity when protected class is unobserved. In FAT\* 2019 Proceedings of the 2019 Conference on Fairness, Accountability, and Transparency, pages 339–348, 2019. doi: 10.1145/3287560.3287594.
- [17] A. Chouldechova. Fair prediction with disparate impact: A study of bias in recidivism prediction instruments. *Big Data*, 5(2):153–163, June 2017. doi: 10.1089/big.2016.0047.
- [18] S. Corbett-Davies, E. Pierson, A. Feller, S. Goel, and A. Huq. Algorithmic decision making and the cost of fairness. In *Proceedings of the 23rd ACM SIGKDD International Conference on Knowledge Discovery and Data Mining*, KDD '17, page 797–806, New York, NY, USA, 2017. Association for Computing Machinery. ISBN 9781450348874. doi: 10.1145/3097983.3098095. URL https://doi.org/10.1145/3097983.3098095.
- [19] A. Cotter, M. Gupta, H. Jiang, N. Srebro, K. Sridharan, S. Wang, B. Woodworth, and S. You. Training Well-Generalizing classifiers for fairness metrics and other Data-Dependent constraints. In K. Chaudhuri and R. Salakhutdinov, editors, *Proceedings of the 36th International Conference* on Machine Learning, volume 97 of Proceedings of Machine Learning Research, pages 1397– 1405. PMLR, 2019.
- [20] L. Cupples, Q. Yang, S. Demissie, D. L. Copenhafer, and D. Levy. Description of the framingham heart study data for genetic analysis workshop 13. *BMC genetics*, 4 Suppl 1:S2, 02 2003. doi: 10.1186/1471-2156-4-S1-S2.
- [21] D. Dua and C. Graff. UCI machine learning repository, 2017. URL http://archive.ics.uci.edu/ml.
- [22] I. Dunning, J. Huchette, and M. Lubin. Jump: A modeling language for mathematical optimization. SIAM Review, 59(2):295–320, 2017. doi: 10.1137/15M1020575.
- [23] A. Freeman. Racism in the credit card industry. North Carolina Law Review, 95(4):1071 1160, 2017. URL https://ssrn.com/abstract=2976471.
- [24] S. A. Friedler, C. Scheidegger, S. Venkatasubramanian, S. Choudhary, E. P. Hamilton, and D. Roth. A comparative study of fairness-enhancing interventions in machine learning. In *Proceedings of the Conference on Fairness, Accountability, and Transparency - FAT\* '19*, pages 329–338, New York, New York, USA, 2019. ACM Press. doi: 10.1145/3287560.3287589.

- [25] M. Hardt, E. Price, and N. Srebro. Equality of opportunity in supervised learning. Advances in Neural Information Processing Systems, 29:3323-3331, Dec. 2016. doi: 10.5555/3157382.3157469. URL https://papers.nips.cc/paper/6374-equality-ofopportunity-in-supervised-learning.
- [26] Information Commissioner's Office. Guidance on the ai auditing framework: Draft guidance for consultation (v1.0). Technical report, Information Commissioner's Office, Wilmslow, UK, Feb. 2020. URL https://ico.org.uk/media/about-the-ico/consultations/2617219/ guidance-on-the-ai-auditing-framework-draft-for-consultation.pdf.
- [27] N. Kallus, X. Mao, and A. Zhou. Assessing algorithmic fairness with unobserved protected class using data combination. In *Proceedings of the 2020 Conference on Fairness, Accountability, and Transparency*, page 110, New York, NY, USA, Jan. 2020. ACM. doi: 10.1145/3351095.3373154.
- [28] F. Kamiran and T. Calders. Data preprocessing techniques for classification without discrimination. *Knowledge and Information Systems*, 33(1):1–33, 2012.
- [29] T. Kamishima, S. Akaho, H. Asoh, and J. Sakuma. Fairness-aware classifier with prejudice remover regularizer. *Lecture Notes in Artificial Intelligence*, 7524(PART 2):35–50, 2012. doi: 10.1007/978-3-642-33486-3\\_3.
- [30] J. S. Kim, J. Chen, and A. Talwalkar. Model-agnostic characterization of fairness trade-offs. In Proceedings of the International Conference on Machine Learning, volume 37, pages 9339– 9349, 2020.
- [31] J. Kleinberg, S. Mullainathan, and M. Raghavan. Inherent trade-offs in the fair determination of risk scores. In C. H. Papadimitriou, editor, *Proceedings of the 8th Innovations in Theoretical Computer Science Conference*, volume 67 of *Leibniz International Proceedings in Informatics* (*LIPIcs*), Dagstuhl, Germany, 2017. Schloss Dagstuhl–Leibniz-Zentrum fuer Informatik. doi: 10.4230/LIPIcs.ITCS.2017.43.
- [32] R. Kohavi. Scaling up the accuracy of naive-bayes classifiers: a decision-tree hybrid. In *Proceedings of the 2nd. International Conference on Knowledge Discovery and Data Mining*, pages 202–207, Portland, Oregon, 1996. American Association for Artificial Intelligence.
- [33] E. Kurshan, H. Shen, and J. Chen. Towards self-regulating AI: Challenges and opportunities of AI model governance in financial services. In *Proceedings of the 1st ACM International Conference on AI in Finance*, New York, NY, USA, 2020. ACM.
- [34] L. T. Liu, S. Dean, E. Rolf, M. Simchowitz, and M. Hardt. Delayed impact of fair machine learning. In *Proceedings of the 28th International Joint Conference on Artificial Intelligence*, pages 6196–6200. AAAI Press, 2019.
- [35] D. Mandal, S. Deng, S. Jana, J. Wing, and D. J. Hsu. Ensuring fairness beyond the training data. In H. Larochelle, M. Ranzato, R. Hadsell, M. F. Balcan, and H. Lin, editors, *Advances in Neural Information Processing Systems*, volume 33, pages 18445–18456. Curran Associates, Inc., 2020. URL https://proceedings.neurips.cc/paper/2020/file/ d6539d3b57159babf6a72e106beb45bd-Paper.pdf.
- [36] N. Mehrabi, F. Morstatter, N. Saxena, K. Lerman, and A. Galstyan. A survey on bias and fairness in machine learning, 2019.
- [37] S. Mohamed, M.-T. Png, and W. Isaac. Decolonial ai: Decolonial theory as sociotechnical foresight in artificial intelligence. *Philosophy & Technology*, 405, 2020. doi: 10.1007/s13347-020-00405-8.
- [38] A. Narayanan. Translation tutorial: 21 fairness definitions and their politics. In *Proceedings of the Conference on Fairness, Accountability and Transparency*, FAT\* 18, New York, USA, 2018.
- [39] V. Perrone, M. Donini, M. B. Zafar, R. Schmucker, K. Kenthapadi, and C. Archambeau. Fair Bayesian Optimization. In *Proceedings of the AAAI Conference on Artificial Intelligence, Ethics* and Society, pages 1–15, jun 2020. URL http://arxiv.org/abs/2006.05109.
- [40] G. Pleiss, M. Raghavan, F. Wu, J. Kleinberg, and K. Q. Weinberger. On fairness and calibration. In I. Guyon, U. V. Luxburg, S. Bengio, H. Wallach, R. Fergus, S. Vishwanathan, and R. Garnett, editors, *Advances in Neural Information Processing Systems*, volume 30, pages 5680–5689. Curran Associates, Red Hook, NY, 2017. URL https://papers.nips.cc/paper/7151-onfairness-and-calibration.

- [41] R. Richardson, J. M. Schultz, and K. Crawford. Dirty data, bad predictions: How civil rights violations impact police data, predictive policing systems, and justice. *New York University Law Review*, 94(2):192-233, 2019. URL https://www.nyulawreview.org/online-features/ dirty-data-bad-predictions-how-civil-rights-violations-impact-policedata-predictive-policing-systems-and-justice/.
- [42] K. T. Rodolfa, H. Lamba, and R. Ghani. Machine learning for public policy: Do we need to sacrifice accuracy to make models fair? arXiv preprint arXiv:2012.02972, 2020.
- [43] C. Rudin. Stop explaining black box machine learning models for high stakes decisions and use interpretable models instead. *Nature Machine Intelligence*, 1(5):206–215, 2019. doi: 10.1038/s42256-019-0048-x.
- [44] B. Sadeghi. DecisionTree.jl, v0.10.10, Sept. 2020. URL https://github.com/ bensadeghi/DecisionTree.jl.
- [45] P. Saleiro, B. Kuester, A. Stevens, A. Anisfeld, L. Hinkson, J. London, and R. Ghani. Aequitas: A bias and fairness audit toolkit, 2018. URL https://arxiv.org/abs/1811.05577.
- [46] S. Schelter, Y. He, J. Khilnani, and J. Stoyanovich. FairPrep: Promoting Data to a First-Class Citizen in Studies on Fairness-Enhancing Interventions. In *Proceedings of the 23nd International Conference on Extending Database Technology*, page 4, nov 2019. URL http: //arxiv.org/abs/1911.12587.
- [47] M. Sun and P. Yildaz. Understand ML model predictions and biases with Amazon SageMaker Clarify. In AWS re: Invent, 2020. URL https://aws.amazon.com/sagemaker/clarify.
- [48] The Comptroller of the Currency, The Federal Reserve System, The Federal Deposit Insurance Corporation, The Consumer Financial Protection Bureau, and The National Credit Union Administration. Request for information and comment on financial institutions' use of artificial intelligence, including machine learning. *Federal Register*, pages 16837–16842, mar 2021.
- [49] E. J. Topol. High-performance medicine: the convergence of human and artificial intelligence. *Nature Medicine*, 25(1):44–56, 2019. doi: 10.1038/s41591-018-0300-7.
- [50] M. Turner and M. McBurnett. Predictive models with explanatory concepts: a general framework for explaining machine learning credit risk models that simultaneously increases predictive power. In *Proceedings of the 15th Credit Scoring and Credit Control Conference*, 2019. URL https://crc.business-school.ed.ac.uk/wp-content/uploads/sites/55/2019/07/ C12-Predictive-Models-with-Explanatory-Concepts-McBurnett.pdf.
- [51] S. Verma and J. Rubin. Fairness definitions explained. In *Proceedings of the International Conference on Software Engineering*, pages 1–7, New York, NY, USA, 2018. ACM. doi: 10.1145/3194770.3194776.
- [52] A. Wächter and L. T. Biegler. On the implementation of an interior-point filter line-search algorithm for large-scale nonlinear programming. *Mathematical Programming*, 106(1):25–57, 2006. doi: 10.1007/s10107-004-0559-y.
- [53] A. Xiang and I. D. Raji. On the legal compatibility of fairness definitions. In Workshop on Human-Centric Machine Learning at the 33rd Conference on Neural Information Processing Systems, 2019.
- [54] J. Zhang and E. Bareinboim. Fairness in decision-making: the causal explanation formula. In Proceedings of the 32nd AAAI Conference on Artificial Intelligence (AAAI'18), volume 32, pages 2037–2045, 2018. URL https://ojs.aaai.org/index.php/AAAI/article/view/11564.