# Are randomness of behavior and information flow important to opinion forming in organization?

Agnieszka Kowalska-Styczeń<sup>1</sup>, Krzysztof Malarz<sup>2†</sup>

<sup>1</sup>Silesian University of Technology, Faculty of Organisation and Management ul. Roosevelta 26/28, 41-800 Zabrze, Poland

<sup>2</sup>AGH University of Science and Technology, Faculty of Physics and Applied Computer Science al. Mickiewicza 30, 30-059 Kraków, Poland

October 30, 2020

#### Abstract

We examine how the randomness of behavior and the flow of information between agents affect the formation of opinions. Our main research involves the process of opinion evolution, opinion clusters formation and studying the probability of sustaining opinion. The results show that opinion formation (clustering of opinion) is influenced by both flow of information between agents (interactions outside the closest neighbors) and randomness in adopting opinions.

# 1 Introduction

Understanding what factors influence the formation of opinion in society is very important for many aspects of an organization's activities, including organizational behavior, organizational knowledge transfer, leadership and many more. The basis of the proposed approach in this paper is to look at the organization as a complex social system. This direction of research is more and more often seen as an important element of management science (Kowalska-Styczeń, 2018). To explain the specifications of social systems (including organization) such as self-organization, order, chaos, complexity, the evolution of mathematical theories must be extended (Ehsani et al., 2010). Such an extension of the theory is the usage of computer modeling, simulation, in particular agent-based modeling (Kowalska-Styczeń, 2020). As emphasized by Acemoglu & Ozdaglar (2011), we acquire our beliefs and opinions through various types of experiences, in particular through the process of 'social learning'. As part of this process, people communicate with other people, they obtain information and they update their beliefs and opinions. The communication takes place with a subgroup of society consisting of friends, colleagues and peers, co-workers and distant and close family members. Information obtained by a person from a particular partner on a social network is transferred to other members of that network. Depending on the communication (information flow) in the social network, this information transfer may have a smaller or larger reach, the information may amount to more or less people. It should also be noted that in the formation of opinions, we often deal with unpredictability, as well as with irrational processing of information (Sobkowicz, 2018; Stadelmann & Torgler, 2013).

The purpose of this article is to study the formation of clusters of opinions (i.e. groups of people with the same opinion). In a social network, individual opinions and interpersonal relationships always interact and evolve, leading to self-organization of clusters of opinions across the network (Zhang et al., 2013). Because it is very difficult to study social systems in terms of their complexity, researchers

<sup>\*</sup>Agnieszka.Kowalska-Styczen@polsl.pl

 $<sup>^{\</sup>dagger}$ malarz@agh.edu.pl

increasingly use computer simulations. Therefore, in this article, we propose simulations carried out for a model based on Latané (1981) theory of social impact, which takes into account both the different flow of information between community members and the randomness of their behavior (noise). The basic assumption of Latané's social impact theory is that people are members of a community and within that community they interact with each other. Social influence are all interactions between people (persuasion, joke, showing emotions, feelings, etc.). The theory of social influence is based on three principles: social power, psychosocial law, and multiplication or division.

# 2 Model description

The computer model used here has been formally described in the work by Bańcerowski & Malarz (2019). The model was also tested by Kowalska-Styczeń & Malarz (2020) for two and three opinions available in the system and initially randomly distributed among agents. The formation of opinions in the community as a result of the flow of information and randomness of agents behavior was investigated, and several phases in the behavior of the system (community) due to these parameters were detected. In this paper, we focused on the relationship between the spatial distribution of opinions and the probability of sustaining opinion by agents in opinion clusters.

It should be noted that, the essence of social influence is not only exerting social influence, but also succumbing to it. In the used model, this fact was taken into account by introducing the following parameters: intensity of persuasion and intensity of support. These parameters determine the effectiveness of which an individual may interact with or influence other individuals by changing or confirming their opinions. These parameters are interpreted as follows:

- intensity of persuasion: the larger  $0 \le p_i \le 1$  the agent is more convincing agents with other opinions from his neighborhood to accept his/her opinion,
- intensity of support: the larger  $0 \le s_i \le 1$  the agent convinces more strongly with other agents from his neighborhood, so that they do not change their opinion if this opinion is identical with the opinion of agent *i*.

In the simulations presented in the next section, random values of  $p_i$  and  $s_i$  for each agent were assumed. As in previous works, we take into account two parameters of the model: information flow in the community and random behavior (noise). The varied flow of information in the community was expressed in the model by the parameter  $\alpha$  (this parameter talks about the influence of close or distant neighbors in the community). Small values (e.g.  $\alpha = 1$  or 2) mean good communication between agents and good access to information (an exchange of information with a large number of agents in the network takes place). The larger values of  $\alpha$ , the weaker the communication between the groups of agents (the exchange of information takes place only in the closest neighborhood, e.g.  $\alpha = 6$ ).

The randomness of agents' behavior is expressed by the parameter T (social temperature). If T = 0, then a lack of randomness is observed, and the agent adopts an opinion that has the most influence on him/her. As T increases, more and more often opinions that do not have the greatest impact on agents are chosen.

To sum up, in the used computer model:

- The society is represented by agents occupying the nodes of the square lattice. Each network node corresponds to one person.
- Every agent *i* has one among *K* available opinions and, moreover, it is characterized by two parameters: intensity of persuasion  $(p_i)$  and intensity of support  $(s_i)$ . We assume random values of these parameters for all agents.
- Each agent is influenced by all other agents. The strength of this influence decreases with increasing distance between them. Additionally, in order to reduce the impact of distant neighbors, the parameter  $\alpha$  was introduced, which appears as a constant in the distance scaling function.

- The randomness of human behavior is reflected by T parameter, which characterize the entire system.
- The simulations are carried out on square lattice of linear size L = 41 with open boundary conditions.

### 3 Results

#### 3.1 Spatial distribution of opinions

Let us start presentation of the results by showing the spatial distribution of opinions for K = 2 (two possible opinion), for  $\alpha = 2, 3, 6$  (various levels of flow of information) and for T = 0, 1, 3, 5 (various levels of noise, i.e. various levels of randomness in the opinion adopting). As can be seen in Figure 1, both  $\alpha$  and social temperature T have influence on opinion formation and polarization in the groups (self-organization of opinion clusters).

For  $\alpha = 2$  (and  $\alpha = 1$ ) the consensus takes place (all agents accept one of two opinions), except of single cases for large T values. The higher  $\alpha$ , the less interactions unit has outside the closest neighbors group, which leads to lower polarization of opinions (there are more and more clusters, i.e. groups of agents with the same opinions). In addition, small clusters are able to survive, although they are surrounded by large clusters of agents with different opinion. An analogous situation occurs when the T parameter is increased. With larger T, there is more heterogeneity in the areas where actors with opposite opinions occur and the division into clusters is less pronounced (less polarization of opinions in the groups). An increase of the social temperature T often results in the emergence of small clusters of agents with a minority of opinion. In general, the increase of T and causes that more clusters are formed, and the polarization of opinions in groups is weaker.

#### 3.2 Probability of sustaining opinion

For Figure 1 discussed in the previous Section, corresponding heat-maps have been created (see Figure 2). Each agent is assigned to one point in the network with a certain color. This color depends on the probability that agent will sustain his/her opinion. The colors change from yellow (high probability of sustaining opinion) to black (low probability of sustaining opinion). We do not show heat-maps for T=0, because the probability of sustaining the opinion has then only two values: either 0—the agent will change his/her opinions or 1—the agent will sustain his/her opinion. The smallest probability of sustaining the opinion occurs for agents on the outskirts of clusters—compare Figure 2 to Figure 1. In addition, this probability is higher in large clusters than in small ones. This likelihood also decreases with the increase of T (more and more darker colors in the agents' network). This probability is of course affected by T and  $\alpha$ . The higher T, the less probability of sustaining the opinion (less yellow), which is especially visible for  $\alpha = 6$  in the Figure 2i and Figure 2l. The chances of sustaining the current opinion of agents also decrease with the rise of  $\alpha$  (there is more and more darker color). To sum up, the greater the randomness of behavior and the smaller the flow of information (i.e. greater  $\alpha$ ), the less yellow color in the heat-maps is observed (a lower probability of sustaining opinion in the entire lattice of agents), which is particularly evident in Figure 2i (T = 3) and Figures 2k and 2l (T = 5).

#### 3.3 Clustering of opinions

Analyzing the results in the previous Section, the clustering of opinions is influenced by both the level of randomness in agents' decisions (T) and the influence coming from close or distant neighbors  $(\alpha)$ . For clusters detection, the Hoshen & Kopelman (1976) algorithm has been applied. In Hoshen–Kopelman algorithm each agent is labelled in such way, that agent with the same opinions and in the

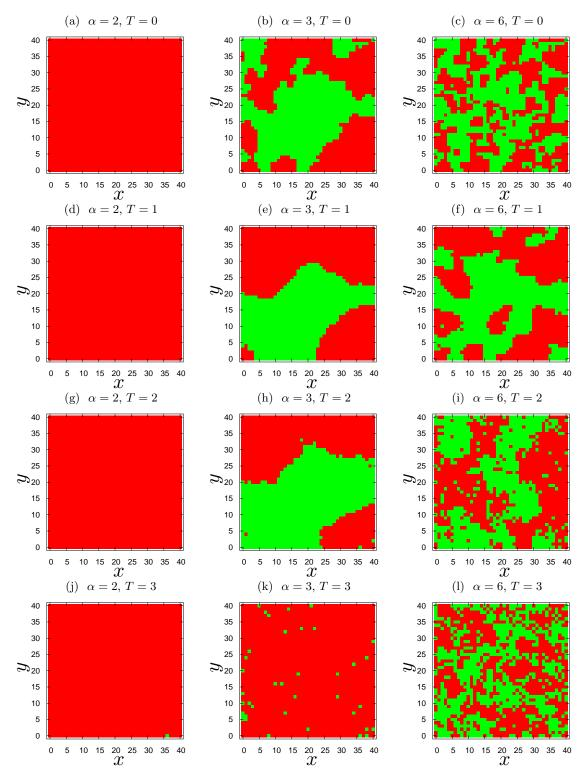


Figure 1: Spatial distribution of opinions for K = 2 opinions for various  $\alpha$  and various social temperatures (T) after t = 100 time steps of the system evolution (red and green mean different opinions). L = 41.

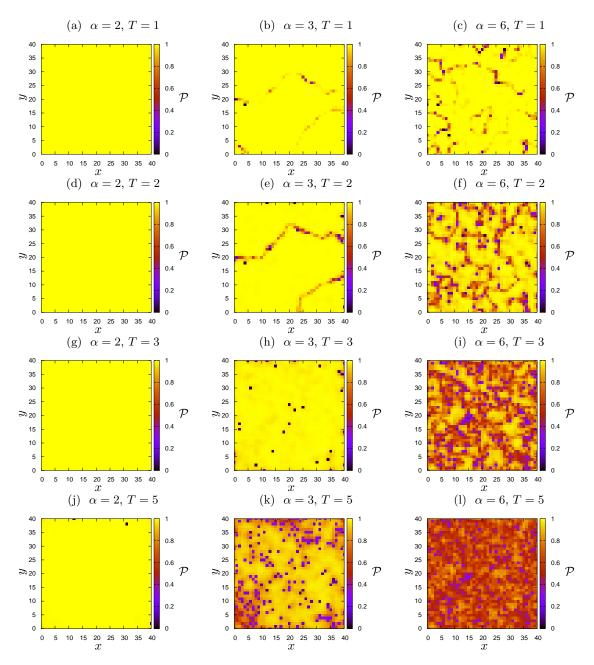


Figure 2: Spatial distribution of probabilities of sustaining opinion for K = 2 opinions, social temperature T and for various values of  $\alpha$  after t = 100 time steps of the system evolution. L = 41.

	$\alpha = 1$	2	3	6
T = 0	100%	94%	54%	34%
1	100%	100%	83%	57%
2	100%	99%	92%	62%
3	100%	99%	92%	24%
4	100%	99%	90%	15%
5	100%	100%	85%	12%

Table 1: The relative size of the largest cluster  $S_{\text{max}}/L^2$  for L = 41.

same cluster have identical labels. The algorithm in this paper was used for a square lattice with von Neumann neighborhoods (with the nearest neighbours interactions).

In Table 1, the relative size  $S_{\text{max}}/L^2$  of the largest cluster after t = 1000 simulations time steps for different values of T and for K = 2 has been shown. These results coincide with Figure 1. In all cases, for  $\alpha = 1$ , the largest cluster fills the entire lattice in 100% (i.e. there is a consensus in opinion). It should be noted that this is a situation in which most agents in the lattice influence the opinion of the selected agent (the flow of information between agents is very good). For  $\alpha = 2$ , the influence of other agents in the lattice is still greater than the influence of the closest neighborhood. The size of the maximum cluster then fluctuates around 100% of the network size (i.e. one large cluster with one opinion). In general, for any size of T, the size of the largest cluster of opinions decreases with the increase of  $\alpha$ .

In order to get a better look at the clustering of opinions, the average number of small and large clusters after thousand time steps for hundred simulations was also studied (see Figure 3). We assumed that small clusters contain no more than five agents sharing the same opinion ( $S \leq 5$ ). The randomness in accepting opinions (T) often results in the formation of small clusters of opposing opinions (as can be seen in the Figure 1). The number of clusters increases with an increase of  $\alpha$ , i.e. the smaller the influence of all agents in the network on the selected agent, the more difficult is appearing the opinions clustering. In general, the number of clusters increases with T, but for  $\alpha = 3$  and  $\alpha = 6$  and for T = 1, the number of clusters is lower than for T = 0. First of all, the probability of a new cluster forming (with opposite opinion) inside another cluster is still very small. Secondly, the probability of changing opinions is greater at the clusters borders than inside the cluster. If the adjacent clusters have different sizes, then the probability of changing the agent's opinion in a smaller cluster is greater than in the larger one. This situation leads to the disappearance of small clusters, or in general to a reduction in number of clusters. We can see similar phenomena in terms of the number of small clusters (see Figure 3). The number of small clusters increases with T (of course, apart from low T values and for  $\alpha > 1$ ).

## 4 Summary and conclusions

In this article, we used a cellular automaton model in which the theories of Latané's social influence were implemented. We studied how the social temperature (randomness of human behavior) and the flow of information in society influenced the clustering of opinion. To achieve this goal, the spatial distribution of opinions, probability of sustaining opinion and the number of clusters were studied. First, the spatial distribution of opinions after 100 steps of simulation was analyzed. The simulations showed how clusters of opinion are formed depending on the flow of information in the agents' network, as well as after considering the randomness in forming the opinion. Consensus (one large cluster) was possible for K = 2 (two opinions) for low values  $\alpha$  ( $\alpha = 1, 2$ ), when agents formed their opinions also contacting more distant agents (that is, when the flow of information was good in the whole community).

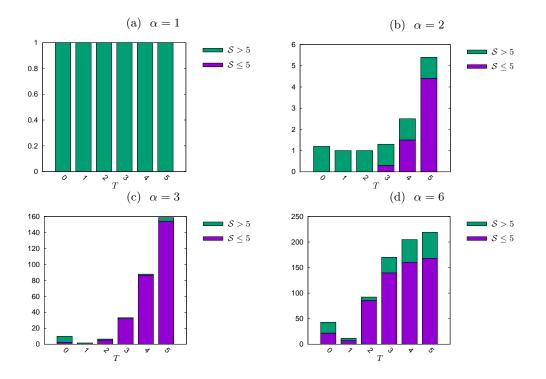


Figure 3: Histogram of cluster sizes S for various values of the temperature T and parameter  $\alpha$ . L = 41.

Generally, the greater the  $\alpha$  and T, the more clusters, i.e. groups of agents with the same opinions (less polarization of opinions in the groups). Of course, it should be noted that the appearance of noise in the system (T = 1) slightly orders the system in relation to the situation when T = 0 (lack of randomness). This is in accordance with other studies (Ren et al., 2007; Biondo et al., 2013; Shirado & Christakis, 2017; Kowalska-Styczeń & Malarz, 2020), in which a low noise level has brought order to the system. With the formation of opinion clusters, the probability of sustaining opinion is closely related. This probability is greater within the clusters than at their borders and it is larger in the larger clusters (Figure 2). This leads to the disappearance of small clusters, and thus to reduction of the number of clusters.

The formulation of opinions is also described by the number and size of clusters of opinion. The clustering of opinions is influenced by both the level of randomness in agents' decisions and the influence coming from neighbors. Generally, the size of the largest cluster of opinions decreases with the increase of  $\alpha$ . This, of course, corresponds with the spatial distribution of opinions (see Figure 1). Furthermore, the number of clusters increases with  $\alpha$ , i.e. the smaller the influence of all agents in the network on the selected agent, the more difficult it is for forming clusters of opinions. An interesting phenomenon occurs in the case of analysis of the impact of T (for T > 0). The probability of a new cluster forming (with different opinion) inside another cluster is then small and the probability of changing opinions is greater at the border between two clusters than inside them. Additionally, the probability of changing the agent's opinion in a smaller cluster is greater than in the larger one, which leads to the disappearance of small clusters, or in general to a reduction in the number of clusters. In summary, the simulations showed that opinion formation and spread is influenced by both flow of information between agents (interactions outside the closest neighbors) and randomness (irrationality) in adopting opinions (what is shown in Table 2).

Better information flow, i.e. contacts with more agents in the network representing the community facilitates the formation of opinion and its spread. In the case of small values of  $\alpha$  (when information

Impact on	for $T > 0$	lpha	
Spatial distribution of opinions	The greater the $T$ , there are	The greater the $\alpha$ , there are	
	more and more clusters	more and more clusters	
Probability of sustaining opinion	The higher $T$ , the less prob-	The higher $\alpha$ , the chances of	
	ability of sustaining the opin-	sustaining the current opin-	
	ion	ion of agents decrease	
Clustering of opinions	The number of clusters in-	The number of clusters in-	
	creases with $T$	creases with $\alpha$ . The size of	
		the largest cluster decreases	
		with the increase of $\alpha$	
Summary	Generally randomness (irra-	The better the flow of infor-	
	tionality) hinders polariza-	mation in the community, the	
	tion of opinions in groups	easier it is to form and spread	
		opinions, which can also lead	
		to consensus	

Table 2: The impact of both T and  $\alpha$  on the formation and spread of opinions.

flow is very good), the result of the simulation is a consensus, as in most sociophysical models of social dynamics (Castellano et al., 2009). For large values of  $\alpha$  (when opinions are consulted only in the close neighborhood), the polarization of opinions is weak and there are many small groups of agents with the same opinion. In addition, the presence of many small clusters causes a lower probability of sustaining opinion for individual agents, i.e. they change their opinions more often.

As mentioned earlier, the better the flow of information in the community, the better the opinion spreads and the more often there is consensus and polarization of opinions. Also, Björkman et al. (2004) and Tsai (2002) emphasize that good communication and wide interaction channels favor the exchange of knowledge and information. In organization, good spread of opinions and information is particularly important in the case of organizational change, organizational culture and knowledge transfer. Managers should therefore ensure good information flow between members of the organization by creating both formal information flow channels and informal communication networks. Moreover, they should make sure that the number of members in the organization who act in a random and unpredictable manner is small, because the more randomness in the organizational behavior, the less chance of polarization of opinions and consensus appearing.

## References

Acemoglu, D. & Ozdaglar, A. (2011). Opinion dynamics and learning in social networks. Dynamic Games and Applications, 1(1), 3-49 URL http://doi.org/10.1007/s13235-010-0004-1

Bańcerowski, P. & Malarz, K. (2019). Multi-choice opinion dynamics model based on Latané theory. European Physical Journal B, 92(10), 219

URL http://doi.org/10.1140/epjb/e2019-90533-0

- Biondo, A. E., Pluchino, A. & Rapisarda, A. (2013). The beneficial role of random strategies in social and financial systems. *Journal of Statistical Physics*, 151, 607–622 URL http://doi.org/10.1007/s10955-013-0691-2
- Björkman, I., Barner-Rasmussen, W. & Li, L. (2004). Managing knowledge transfer in MNCs: The impact of headquarters control mechanisms. *Journal of International Business Studies*, 35(5), 443– 455

URL http://www.jstor.org/stable/3875204

- Castellano, C., Fortunato, S. & Loreto, V. (2009). Statistical physics of social dynamics. Reviews of Modern Physics, 81, 591-646 URL http://doi.org/10.1103/RevModPhys.81.591
- Ehsani, M., Makui, A. & Nezhad, S. S. (2010). A methodology for analyzing decision networks, based on information theory. *European Journal of Operational Research*, 202, 853–863 URL http://doi.org/10.1016/j.ejor.2009.06.028
- Hoshen, J. & Kopelman, R. (1976). Percolation and cluster distribution. 1. Cluster multiple labeling technique and critical concentration algorithm. *Physical Review B*, 14(8), 3438–3445 URL http://doi.org/10.1103/PhysRevB.14.3438
- Kowalska-Styczeń, A. & Malarz, K. (2020). Noise induced unanimity and disorder in opinion formation. *PloS One*, 15(7), e0235313 URL http://doi.org/10.1371/journal.pone.0235313
- Kowalska-Styczeń, A. (2018). Study of social organizational processes in the context of complex systems. In D. Vrontis, Y. Weber & E. Tsoukatos (Eds.), *Research advancements in national and* global business. Theory and practice., (pp. 818–833). Valletta, Malta: EuroMed Press. Proceedings of 11-th Annual Conference of the EuroMed Academy of Business
- Kowalska-Styczeń, A. (2020). How to study complex social phenomena in the organization? In K. S. Soliman (Ed.), Education Excellence and Innovation Management: A 2025 Vision to Sustain Economic Development during Global Challenges, (pp. 5194–5205). Seville, Spain: International Business Information Management Association. Proceedings of the 35-th International Business Information Management Association Conference
- Latané, B. (1981). The psychology of social impact. American Psychologist, 36(4), 343-356 URL http://doi.org/10.1037/0003-066X.36.4.343
- Ren, J., Wang, W.-X. & Qi, F. (2007). Randomness enhances cooperation: A resonance-type phenomenon in evolutionary games. *Physical Review E*, 75(4), 045101 URL http://doi.org/10.1103/PhysRevE.75.045101
- Shirado, H. & Christakis, N. A. (2017). Locally noisy autonomous agents improve global human coordination in network experiments. *Nature*, 545, 370–374 URL http://doi.org/10.1038/nature22332
- Sobkowicz, P. (2018). Opinion dynamics model based on cognitive biases of complex agents. JASSS the Journal of Artificial Societies and Social Simulation, 21(4), 8 URL http://doi.org/10.18564/jasss.3867
- Stadelmann, D. & Torgler, B. (2013). Bounded rationality and voting decisions over 160 years: Voter behavior and increasing complexity in decision-making. *PloS One*, 8(12), e84078 URL http://doi.org/10.1371/journal.pone.0084078
- Tsai, W. (2002). Social structure of 'coopetition' within a multiunit organization: Coordination, competition, and intraorganizational knowledge sharing. Organization Science, 13(2), 179–190 URL http://doi.org/10.1287/orsc.13.2.179.536
- Zhang, S., Chen, L., Hu, D. & Sun, X. (2013). Impact of opinions and relationships coevolving on selforganization of opinion clusters. *Interdisciplinary Description of Complex Systems*, 11(3), 310–317 URL http://doi.org/10.7906/indecs.11.3.1