Event Trend Aggregation Under Rich Event Matching Semantics

Technical Report June 1, 2018

Olga Poppe¹, Chuan Lei², Elke A. Rundensteiner³, and David Maier⁴

¹Microsoft Jim Gray Systems Lab, 634 W Main St, Madison, WI 53703
 ²IBM Research - Almaden, 650 Harry Rd, San Jose, CA 95120
 ³Worcester Polytechnic Institute, 100 Institute Rd, Worcester, MA 01609
 ⁴Portland State University, 1825 SW Broadway, Portland, OR 97201

¹olpoppe@microsoft.com, ²chuan.lei@ibm.com, ³rundenst@wpi.edu, ⁴maier@pdx.edu

Copyright © 2018 by Olga Poppe. Permission to make digital or hard copies of all or part of this work for personal use is granted without fee provided that copies bear this notice and the full citation on the first page. To copy otherwise, to republish, to post on servers or to redistribute to lists, requires prior specific permission.

Contents

1	Introduction	2
2	Data and Query Model	5
	2.1 Basic Notions and Assumptions	5
	2.2 Event Matching Semantics	6
	2.3 Event Trend Aggregation Query	8
3	Cogra Approach Overview	9
	3.1 Pattern Analyzer	9
	3.2 Predicate Classifier	10
	3.3 Granularity Selector	10
4	Type-Grained Aggregator	11
5	Mixed-Grained Aggregator	14
6	Pattern-Grained Aggregator	16
7	Other Query Clauses	18
8	Discussion	19
9	Performance Evaluation	21
	9.1 Experimental Setup	21
	9.2 Event Matching Semantics	22
	9.3 Predicate Selectivity	24
	9.4 Event Trend Grouping	25
10	Related Work	26
11	Conclusions	27

Abstract

Streaming applications from health care analytics to algorithmic trading deploy Kleene queries to detect and aggregate event trends. Rich event matching semantics determine how to compose events into trends. The expressive power of state-of-the-art systems remains limited in that they do not support the rich variety of these semantics. Worse yet, they suffer from long delays and high memory costs because they opt to maintain aggregates at a fine granularity. To overcome these limitations, our Coarse-Grained Event Trend Aggregation (COGRA) approach supports this rich diversity of event matching semantics within one system. Better yet, COGRA incrementally maintains aggregates at the coarsest granularity possible for each of these semantics. In this way, COGRA minimizes the number of aggregates – reducing both time and space complexity. Our experiments demonstrate that COGRA achieves up to four orders of magnitude speed-up and up to eight orders of magnitude memory reduction compared to state-of-the-art approaches.

1 Introduction

Complex Event Processing (CEP) is a technology for supporting streaming applications from health care analytics to algorithmic trading. CEP systems continuously evaluate Kleene pattern queries against high-rate streams of primitive events to detect higher-level *event trends*. In contrast to traditional event sequences of *fixed* length [22], event trends have an *arbitrary* length [31, 32]. Various event matching semantics were defined in the CEP literature to determine trend contiguity [8, 39, 40]. For example, *phases of a contiguously increasing heartbeat* are detected in health care analytics, while *non-contiguous declining stocks* are of interest for algorithmic trading. Aggregation functions are applied to these trends to derive summarized insights, e.g., the *maximal heartbeat* or the *average price*. CEP applications must react to critical changes of these aggregates in real time. We now describe three use cases of time-critical trend aggregation requiring diverse semantics.

• *Health care analytics*. Cardiac arrhythmia is a serious heart disease in which the heartbeat is too fast, too slow, or irregular. It can lead to life-threatening complications causing about 325K sudden cardiac deaths in US per year [6]. Thus, the prompt detection of such abnormal heartbeat is critical to enable immediate lifesaving measures. Query q_1 detects *minimal* and *maximal* heartbeat during passive physical activities (e.g., reading, watching TV). Query q_1 consumes a stream of heart rate measurements of intensive care patients. Each event carries a time stamp in seconds, a patient identifier, an activity identifier, and a heart rate. For each patient, q_1 detects contiguously increasing heart rate measurements during a time window of 10 minutes that slides every 30 seconds. No measurements may be skipped in between matched events per patient, as expressed by the *contiguous* semantics.

ETURN patient, MIN(M.rate), MAX(M.rate)
ATTERN Measurement M+
EMANTICS contiguous
/HERE [patient] AND M.rate < NEXT(M).rate AND M.activity = passive
ROUP-BY patient
/ITHIN 10 minutes SLIDE 30 seconds

• *Ridesharing service* companies such as Uber offer peer-to-peer ridesharing with different levels of services depending on the riders' needs. With thousands of drivers and over 150 requests per minute in New York City [7], real-time traffic analytics and ride management is challenging. Query q_2 computes the *number of Uber pool trips* that an Uber driver can complete when some riders cancel their trips after contacting the driver during a time window of 10 minutes that slides every 30 seconds. Each trip starts with a single *Accept* event, any number of *Call* and *Cancel* events, followed by a single *Finish* event. Each event carries a session identifier associated with the driver. All events that constitute one trip must carry the same session identifier as required by the predicate [*driver*]. The *skip-till-next-match* semantics allows query q_2 to skip irrelevant events such as in-transit, drop-off, etc. Query q_2 and similar queries are commonly used for Uber event stream processing and analytics, including aggregation and pattern detection, forecasting, and clustering [5].

q2: RETURN driver, COUNT(*)
 PATTERN SEQ(Accept, (SEQ(Call, Cancel))+, Finish)
 SEMANTICS skip-till-next-match
 WHERE [driver] GROUP-BY driver
 WITHIN 10 minutes SLIDE 30 seconds

• Algorithmic trading platforms evaluate trend aggregation queries against high-rate streams of financial transactions to identify and exploit short-term profit opportunities and avoid pitfalls. Stock trends of companies that belong to the same industrial sector tend to move as a group [17]. Query q_3 identifies dependencies between companies within a sector to predict future trends. Each transaction carries a time stamp in seconds, a company identifier, a sector identifier, and a price. The query detects down-trends for a company A and computes the *average price* of the following trends for a company B during a time window of 10 minutes that slides every 10 seconds. While detecting down-trends, the query ignores local price fluctuations by skipping increasing price records. Decreasing records may also be ignored to preserve opportunities for longer and thus more reliable trends [17]. This behavior is enabled by the *skip-till-any-match* semantics.

q_3 : RETURN sector, A.company, B.company, AVG(B.price)			
PATTERN SEQ(Stock A+, Stock B+)			
SEMANTICS skip-till-any-match			
WHERE [A.company] AND [B.company] AND A.price > NEXT(A).price			
GROUP-BY sector, A.company, B.company			
WITHIN 10 minutes SLIDE 10 seconds			

State-of-the-Art Approaches to event aggregation can be divided into the following groups (Table 1).

• *CEP approaches* such as SASE [40], Cayuga [12], and ZStream [26] support Kleene closure. However, Cayuga and ZStream do not consider the diverse event matching semantics. While their languages support aggregation, they do not provide any optimization techniques to compute aggregation on top of Kleene patterns. Without optimization, they must utilize a two-step approach that constructs all trends prior to their aggregation. This approach suffers from long delays or even fails to terminate due to the exponential time complexity of event trend construction (Section 9). In contrast, A-Seq [33] computes aggregation of *fixed-length event sequences online*, i.e., without first constructing these sequences. However, A-Seq does not support Kleene closure. Thus, it does not tackle the exponential complexity of event trends. GRETA [32] proposes *online event trend aggregation*. Since it avoids the expensive event trend construction step, it reduces the time complexity from exponential to quadratic in the number of events compared to the two-step approaches. However, GRETA supports only one kind of event matching semantics, namely, skip-till-any-match. Moreover, it maintains aggregates at the finest granularity per each matched event. We will show that its complexity is not optimal in many cases. This explains why GRETA returns aggregation results with over an hour long delay (Section 9). Such long delays are unacceptable for time-critical applications.

	Event sequences	Event trends
Two-	Flink [2], Esper [1], Ora-	SASE [40], Cayuga [12]
step	cle Stream Analytics [4]	ZStream [26]
Online	A-Seq [33]	GRETA [32]

Table 1: State-of-the-art event aggregation approaches

• *Streaming systems*. Industrial streaming systems such as Flink [2], Esper [1], and Oracle Stream Analytics [4] only support fixed-length event sequences. They do *not* support Kleene closure. They construct all sequences prior to their aggregation and thus follow the two-step approach. Streaming approaches [9, 13, 18, 20, 37] evaluate traditional Select-Project-Join queries, i.e., their execution paradigm is set-based. They support neither event sequences nor Kleene closure. They construct join results prior to their aggregation. Thus, they define incremental aggregation of *single raw events* only.

Challenges. We tackle the following open problems.

• *Real-time event trend aggregation*. Kleene patterns match event trends of variable, statically unknown length. The number of these trends may grow exponentially in the number of events [40]. Thus, any real-time solution must aim to aggregate trends *without first constructing them* and ideally even without storing all matched events. At the same time, correctness must be guaranteed, i.e., the same aggregates must be returned as by the two-step approach.

• *Rich event matching semantics* were defined in the CEP literature [8, 39, 40] to enable expressive event queries in different application scenarios. These semantics range from the most restrictive contiguous semantics (query q_1) to the most flexible skip-till-any-match semantics (query q_3). Their execution strategies differ significantly, making the seamless support of online event trend aggregation on top of these diverse semantics challenging.

• *Expressive predicates* on adjacent events in a trend determine whether an event is matched depending on other events in a trend. Since a new event may be adjacent to *any* previous event under the skip-till-any-match semantics, *all* matched events must be kept. The need to store all matched events contradicts the online aggregation requirement that aims to incrementally update aggregates upon event arrival and discard these events immediately thereafter.

Our Proposed COGRA Approach is the first to define online event trend aggregation under rich event matching semantics at multiple granularities. COGRA pushes aggregation inside Kleene

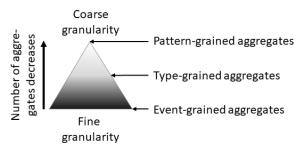


Figure 1: Event trend aggregation at multiple granularities

closure computation. Thus, it avoids the event trend construction step with exponential complexity. Better yet, depending on the event matching semantics, COGRA adaptively selects the *coarsest possible granularity* at which it incrementally computes trend aggregation. These granularities range from coarse (per pattern), to medium (per event type), to fine (per matched event) as per Figure 1. COGRA minimizes the number of aggregates to be maintained and discards all events as soon as they have been used to update the aggregates. Thus, our approach represents a win-win solution that reduces both time and space complexity of trend aggregation compared to state-ofthe-art [2, 32, 33, 40].

Contributions. The key innovations of COGRA include:

1) We define the problem of real-time event trend aggregation under rich event matching semantics. Based on these semantics and other query features, we determine the coarsest granularity at which trend aggregates are maintained.

2) For each granularity, we propose efficient data structures and algorithms to incrementally compute event trend aggregation. We prove the correctness of these algorithms.

3) Our COGRA strategies are shown to reduce both time and space complexity compared to state-of-the-art approaches. We prove that COGRA achieves optimal time complexity.

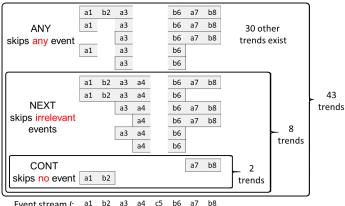
4) Our experiments using synthetic and real data sets [3, 34] demonstrate that our COGRA approach achieves up to four orders of magnitude speed-up and uses up to eight orders of magnitude less memory compared to Flink [2], SASE [40], GRETA [32], and A-Seq [33] (Table 1).

Outline. Section 2 describes our data and query model. Section 3 provides an overview of the COGRA framework. Depending on event matching semantics, Sections 4–6 define incremental trend aggregation at different granularities. We consider the remaining query clauses in Section 7. We discuss how to extend our event query language in Section 8. Section 9 describes our experimental study. Section 10 discusses related work, while Section 11 concludes the paper.

2 Data and Query Model

2.1 Basic Notions and Assumptions

Time is represented by a linearly ordered set of time points (\mathbb{T}, \leq) , where $\mathbb{T} \subseteq \mathbb{Q}^+$ (the non-negative rational numbers). An *event* is a message indicating that something of interest to the application happened in the real world. An event *e* has a *time stamp* $e.time \in \mathbb{T}$ assigned by the event source.



a1 b2 a3 a4 c5 b6 Event stream I:

Figure 2: Event trends matched by the Kleene pattern P = (SEQ(A+B)) + under various event matching semantics

An event *e* belongs to a particular *event type E*, denoted *e.type=E* and described by a *schema* that specifies the set of event attributes and the domains of their values. Events are sent by event producers (e.g., sensors) on an event stream I. An event consumer (e.g., health care system) continuously monitors the stream with event queries. We borrow the query language and semantics from SASE [8, 39, 40]. Our example queries q_1-q_3 in Section 1 are expressed using this syntax.

Definition 1 (*Pattern*). A pattern has the form E, P+, or $SEQ(P_1, P_2)$, where E is an event type, P, P_1, P_2 are patterns, + is a Kleene plus operator, and SEQ is an event sequence operator. P is a sub*pattern* of P+, while P_1 and P_2 are sub-patterns of SEQ (P_1, P_2) . If an pattern contains a Kleene plus operator, it is called a **Kleene pattern**. It is an **event sequence pattern** otherwise. The length of a pattern is the number of event types in it.

We focus on Kleene patterns that allow us to specify arbitrarily long event pattern matches, called event trends (Definitions 2-4). To simplify our discussion, we consider Kleene patterns that do not contain negation, Kleene star, optional sub-patterns, conjunction, nor disjunction. Also, an event type may appear at most once in a pattern. We sketch straightforward extensions of our approach to relax these assumptions in Section 8.

Event Matching Semantics 2.2

Event matching semantics [8, 39, 40] constrain event contiguity in a trend to express queries for diverse streaming applications (Section 1). These semantics differentiate between relevant events, i.e., events that can extend an existing partial trend (Definition 5), and *irrelevant events* that cannot. Relevant events either must extend existing trends or can be skipped to preserve opportunities for alternative trends. Irrelevant events either invalidate partial trends or can be skipped.

Example 1. In Figure 2, the pattern P = (SEQ(A+,B)) + is evaluated under various event matching semantics against the stream I (depicted at the bottom of the figure). In the stream, letters denote types, while numbers represent time stamps, e.g., a1 is an event of type A with time stamp 1. Matched trends are depicted above the stream. They range from the shortest contiguous trend $(a1, b2)^*$ to the longest non-contiguous trend (a1, b2, a3, a4, b6, a7, b8).

Skip-Till-Any-Match Semantics (ANY) is the most flexible semantics that detects *all possible trends* as follows. For each event *e* and each partial trend *tr* that can be extended by *e*, two possibilities are considered: (1) *e* is appended to the trend *tr* to form a longer trend tr' = (tr, e), and (2) *e* is skipped and the trend *tr* remains unchanged to preserve opportunities for alternative longer trends. If an event *e* can extend all trends, then *e* doubles the number of trends. Thus, the number of trends grows exponentially in the number of events in the worst case. Skip-till-any-match skips irrelevant events. Query q_3 in Section 1 is evaluated under this semantics.

Example 2. In Figure 2, when a7 arrives, the trend (a3, b6) is extended to (a3, b6, a7) and the original trend (a3, b6) is also kept. Based on only eight events in the stream, 43 trends are detected. Only some of them are shown for compactness. Irrelevant events are ignored, e.g., c5.

Definition 2 (*Event Trend Under Skip-Till-Any-Match*). An event type E matches an event $e \in I$ of type E under skip-till-any-match, denoted $e \in trends_{any}(E, I)$.

If P_1 and P_2 are patterns, $(e_1, \ldots, e_m) \in trends_{any}(P_1, I)$, $(e_{m+1}, \ldots, e_k) \in trends_{any}(P_2, I)$, and $e_m.time < e_{m+1}$. time, then the event sequence pattern $SEQ(P_1, P_2)$ matches the trend $s = (e_1, \ldots, e_k)$ under skip-till-any-match, denoted $s \in trends_{any}(SEQ(P_1, P_2), I)$.

If P is a pattern, $\forall s_l \in \{s_1, \ldots, s_k\}$. $s_l \in trends_{any}(P, I)$ and $s_l.end.time < s_{l+1}.start.time$, then the Kleene plus pattern P+ matches the trend $tr = (s_1 : \cdots : s_k)$ under skip-till-any-match, denoted $tr \in trends_{any}(P+, I)$, where ":" is concatenation. Start, mid, and end events of a trend are defined in Table 2.

Trend tr	tr.start	tr.mid	tr.end
e	e	Ø	e
(e_1,\ldots,e_k)	e_1	$\{e_2,\ldots,e_{k-1}\}$	e_k
$(s_1:\cdots:s_k)$	$s_1.start$	$\{e \mid e \text{ is in } tr, e \neq s_1.$	$s_k.end$
		$start, e \neq s_k.end\}$	

Table 2: Start, mid, and end events of a trend

Skip-Till-Next-Match Semantics (NEXT) is more restrictive than ANY because NEXT requires that all relevant events are matched. It allows skipping *irrelevant* events however. Query q_2 in Section 1 is evaluated under this semantics.

Example 3. In Figure 2, the trend (a3, b6) does not conform to this semantics since it skipped over the relevant event a4. In contrast, the trend (a3, a4, b6) is valid since it skips no relevant events in between matched events.

Definition 3 (Event Trend Under Skip-Till-Next-Match). If $tr \in trend_{any}(P, I)$ and $\nexists tr' \in trend_{any}(P, I)$ I) with tr.start = tr'start, tr.end = tr'.end, and $tr.mid \subseteq tr'.mid$, then the pattern P matches the trend tr under skip-till-next-match, denoted $tr \in trends_{next}(P, I)$.

^{*}Constraints on minimal trend length exclude too short and thus not meaningful event trends. They are considered in Section 8.

Contiguous Semantics (CONT) is the most restrictive semantics since it *does not skip events*. Query q_1 in Section 1 detects contiguous trends.

Example 4. In Figure 2, (a1, b2) and (a7, b8) are the only contiguous trends. Since c5 cannot be ignored, a1-a4 cannot form contiguous trends with later events.

Definition 4 (*Event Trend Under Contiguous Semantics*). If $tr \in trends_{next}(P, I)$ and $\nexists e \in I$ such that tr.start.time < e.time < tr.end.time and e is not part of the trend tr, then the pattern P matches the trend tr under the contiguous semantics, denoted $tr \in trends_{cont}(P, I)$.

Figure 2 illustrates the containment relations among the sets of trends matched by the pattern *P* under various semantics.

Definition 5 (Finished vs Partial Event Trend). Given a pattern P and its sub-pattern P' evaluated under an event matching semantics S, $tr \in trends_S(P, I)$ is a **finished trend** of P, while $tr' \in trends_S(P', I)$ is a **partial trend** of P.

2.3 Event Trend Aggregation Query

An event trend aggregation query constrains the trends that are detected under various event matching semantics by predicates, grouping, and windows as follows.

Definition 6 (*Event Trend Aggregation Query*). An event trend aggregation query q consists of six clauses:

- Aggregation result specification (RETURN clause),
- Kleene pattern P (PATTERN clause),
- Event matching semantics S (SEMANTICS clause),
- Predicates θ (optional WHERE clause),
- Grouping G (optional GROUP-BY clause), and
- Window w (WITHIN and SLIDE clause).

If a trend tr is matched by the pattern P under the semantics S, all events in tr satisfy the predicates θ , carry the same values of the grouping attributes G, and are within one window w, then the trend tr is matched by the query q.

Within each window of query *q*, matched trends are grouped by the values of grouping attributes *G*. Aggregates are computed per group. We focus on distributive (such as COUNT, MIN, MAX, SUM) and algebraic aggregation functions (such as AVG) since they can be computed incrementally [14].

• *Count*. COUNT(*) returns the number of trends per group. Let tr.COUNT(E) be the number of events of type E in a trend tr. COUNT(E) corresponds to the sum of tr.COUNT(E) of all trends tr per group.

• *Minimum and Maximum*. Let tr.MIN(E.attr) be the minimal value of an attribute attr of events of type E in a trend tr. MIN(E.attr) returns the minimal value of tr.MIN(E.attr) of all trends tr per group. MAX(E.attr) is defined analogously to MIN(E.attr).

• *Summation and Average*. Let tr.SUM(E.attr) be the sum of values of an attribute attr of events of type E in a trend tr. SUM(E.attr) corresponds to the sum of tr.SUM(E.attr) of all trends tr per group. Lastly, AVG(E.attr) = SUM(E.attr) / COUNT(E) per group.

In this paper, we illustrate trend count computation, i.e., COUNT(*). The same principles apply to other aggregation functions (Section 8).

3 Cogra Approach Overview

To support time-critical streaming applications (Section 1), we solve the following *Event Trend Ag-gregation Problem*. Given an event trend aggregation query q (Definition 6) evaluated under an event matching semantics (Section 2.2) over an event stream I, our goal is to compute the aggregation results of q with *minimal latency*.

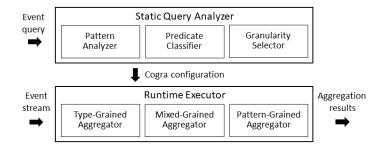


Figure 3: COGRA framework

Figure 3 illustrates our COGRA framework. In order to select the granularity at which the aggregates are maintained for a query q (Section 3.3), the *Static Query Analyzer* analyzes the pattern of q (Section 3.1) and classifies the predicates of q (Section 3.2). The results of this query analysis are encoded into the COGRA configuration to guide our *Runtime Executor* (Sections 6–5).

3.1 Pattern Analyzer

To facilitate the analysis of a pattern P, we translate P into its Finite State Automaton (FSA)-based representation [8, 12, 26, 39, 40]. We informally describe this translation here, while the algorithm can be found in the extended version [32].

States are labeled by event types in *P*. The first state is the *start type start*(*P*) and the final state is the *end type end*(*P*). All other states are labeled by *middle types mid*(*P*). According to our assumption in Section 2.1, a type may occur at most once in *P*. Thus, state labels are distinct. There is exactly one start type, exactly one end type, and any number of middle types in *P* [32]. In Figure 4, *start*(*P*) = *A*, *end*(*P*) = *B*, and *mid*(*P*) = \emptyset , meaning that a trend matched by *P* always starts with an *a* and ends with a *b*.

Transitions are labeled by operators in *P*. They connect types of events that are adjacent in a trend matched by *P* (Definition 7). If a transition connects a type *E'* with a type *E*, then *E'* is called a *predecessor type* of *E*, denoted $E' \in P.predTypes(E)$. In Figure 4, $P.predTypes(A) = \{A, B\}$



Figure 4: FSA representation of the pattern P = (SEQ(A+,B)) +

and $P.predTypes(B) = \{A\}$, meaning that an *a* may be preceded by previously matched *a*'s and *b*', while a *b* is preceded by previously matched *a*'s.

Definition 7 (*Adjacent Events, Predecessor Event*). Let $e_p, e \in I$ be events such that e_p is in a partial trend matched by a query q and e is new. The events e_p and e are *adjacent under the skip-till-any-match semantics* in a window w if the following conditions hold: (1) $e_p.type \in P.predTypes(e.type)$, (2) $e_p.time < e.time$, (3) e_p and e satisfy the predicates θ , (4) e_p and e have the same values of grouping attributes G, and (5) e_p and e belong to the window w.

The events e_p and e are adjacent under the skip-till-next-match semantics in a window w if conditions 1–5 above hold and $\nexists e' \in I$ such that e'.time < e.time and e_p and e' are adjacent in w under skip-till-any-match.

The events e_p and e are adjacent under the contiguous semantics in a window w if conditions 1–5 above hold and $\nexists e' \in I$ such that e_p .time < e'.time < e.time.

If e_p and e are adjacent in a window w, then e_p is called a **predecessor event** of e in w.

3.2 Predicate Classifier

We distinguish between predicates on single events and predicates on adjacent events since they determine the granularity at which aggregates are maintained (Section 3.3).

Predicates on single events either filter or partition the stream. For example, query q_1 in Section 1 uses the predicate (*M.activity* = *passive*) to selects those measurements that were taken during passive activities and the predicate [*patient*] to partition the stream by patient identifier.

Predicates on adjacent events restrict the adjacency relation between events in a trend. For example, the predicate (M.rate < NEXT(M).rate) of q_1 requires heartbeat measurements to increase from one event to the next in a trend.

3.3 Granularity Selector

The number of event trends matched by a pattern P is determined by the presence of Kleene plus in P and the semantics under which P is evaluated [33, 40] (Table 3). The number of trends matched by P ranges from linear to exponential in the number of matched events.

State-of-the-art two-step approaches [4, 12, 1, 2, 40] first construct *all event trends* (Figure 2) and then compute their aggregation. These approaches do not offer a feasible real-time solution, since they suffer from exponential overhead of event trend construction in the worst case (Table 3).

To overcome these limitations, we propose to *omit the trend construction step* and *incrementally* compute trend aggregation. All events are discarded once they have been used to update aggregates. Better yet, depending on the semantics of a query q_i our granularity selector chooses the

Event matching semantics	Event sequence pattern	Kleene pattern	
ANY	Polynomial	Exponential	
NEXT, CONT	Linear	Polynomial	

Table 3: Number of trends in the number of events

coarsest granularity at which trend aggregates are maintained by q such that both *correctness* and *optimal time complexity* of trend aggregation are guaranteed for q. More precisely, our granularity selector decides whether to maintain trend aggregates for q at pattern, type, or mixed granularity as follows (Table 4).

Event matching	Predicates on adjacent events		
semantics	s without v		
ANY	Туре	Mixed	
NEXT, CONT	Pattern		

Table 4: Granularity selection

Type-grained aggregator. If the query *q* is evaluated under the skip-till-any-match semantics and has no predicates on adjacent events, our executor maintains an aggregate per each event type in the pattern (Section 4).

Mixed-grained aggregator. If q is evaluated under the skip-till-any-match semantics and has predicates on adjacent events θ , our executor maintains the aggregates at mixed granularities, namely, either per event e if e is required to evaluate the predicates θ or per event type *e.type* otherwise (Section 5).

Pattern-grained aggregator. If the query q is evaluated under the contiguous or skip-till-nextmatch semantics, our executor adopts the pattern-grained aggregation strategy. Namely, only the final aggregate of q and the intermediate aggregate of the last matched event are kept (Section 6).

4 Type-Grained Aggregator

To overcome *exponential time overhead* of trend construction under skip-till-any-match (Table 3), we now propose to *incrementally* compute trend aggregation at the *event type granularity*. Coarsegrained trend aggregation under skip-till-any-match is complicated by the flexibility of this semantics, especially, by its ability to skip *any* event in between adjacent events in a trend (Definition 2). Thus, *any* previously matched event e_p may be a predecessor event of a new event e in a trend (Definition 7). In particular, each previously matched event e_p must be kept in order to evaluate predicates on adjacent events while deciding whether e_p and a new event e are adjacent. This requirement contradicts our goal of incrementally computing trend aggregation and immediately discarding all events.

However, if the query has *no predicates on adjacent events*, we now postulate that incremental trend aggregation is possible at the type granularity as follows. Windows, predicates on single

events, and grouping partition the stream into sub-streams (Section 7). Let e be an event of type E within a sub-stream S. When e arrives, *all* previously matched events of predecessor types of E are adjacent to e within the sub-stream S (Definition 7). Thus, a count can be assigned to each type in the pattern P. The event e updates the count of E and is discarded thereafter. The final count corresponds to the count of the end type of P.

Event e	e.count	A.count	B.count
al	1	1	
b2	1		1
a3 3		4	
a4	6	10	
b6	10		11
a7	22	32	
b8	32		43

Table 5: Type-grained trend count

Example 5. Continuing our running example in Figure 2, the type-grained trend count computation is shown in Table 5. For example, when an event a7 is matched, the intermediate count a7.count captures the number of partial trends that end at a7. According to our predecessor relationship analysis in Section 3.1, all previously matched a's and b's are adjacent to a7. Thus, a7.count is set to the sum of the counts of all previously matched a's and b's to accumulate the number of trends extended by a7. We further increment a7.count by one since a7 is of a start type of the pattern P and thus begins one new trend (Section 3.1).

A.count accumulates the number of partial trends that end at an a. Thus, each a increments A.count by a.count.

B.count is computed analogously to A.count. Since a b is of an end type of the pattern P, a b finishes all trends it extends. Thus, B.count corresponds to the final count. 43 *trends are detected (Figure 2).*

 $\begin{array}{ll} a7.count &= A.count + B.count + 1 = 10 + 11 + 1 = 22.\\ A.count &= A.count + a7.count = 10 + 22 = 32.\\ b8.count &= A.count = 32.\\ B.count &= B.count + b8.count = 11 + 32 = 43. \end{array}$

Only updates are shown in Table 5 for readability. Only the most recent values of the type-grained aggregates A.count and B.count are stored at a time.

Theorem 4.1 (Type-Grained Trend Count). Let q be a query that is evaluated under skip-till-any-match and has no predicates on adjacent events, P be its pattern, and $e \in I$ be an event of type E. Then the intermediate count e.count corresponds to the number of (partial) trends that end at the event e. The typegrained trend count E.count captures the number of (partial) trends that end at an event of type E. The final count is the number of finished trends matched by q.

> $e.count = \sum_{E' \in P.pred Types(E)} E'.count.$ $E.count = \sum_{e.type=E} e.count.$ $final_count = end(P).count.$

Algorithm 1 Type-grained trend count algorithm

Input: Query *q* with pattern *P*, event stream *I* **Output:** Count of event trends matched by *q* in *I* 1: $H \leftarrow empty hash table$ 2: for each event type E in P do H.put(E, 0)3: for each $e \in I$ of type E do $e.count \leftarrow (E = start(P)) ? 1 : 0$ 4: for each $E' \in P.predTypes(E)$ do 5: e.count += H.get(E')6: $E.count \leftarrow H.get(E) + e.count$ 7: H.put(E, E.count)8: 9: return H.get(end(P))

If E = start(P), e.count is incremented by one.

Proof. By Definition 7, event adjacency is determined by windows, grouping, predicates, event types, and event time stamps. Windows, grouping, and predicates on single events partition the event stream such that trend aggregation is computed for each partition separately as defined in Section 7. We now prove the statement by induction on the number of matched events n for the remaining query constraints.

Induction Basis: n = 1. If only one event *e* of type *E* is matched, then there are no trends to extend and *e* starts a new trend. Thus, *e.count* = 1 and *E.count* = 1. If *E* is the end type of *P*, *final_count* = 1. Otherwise, *final_count* = 0.

Induction Assumption: This statement holds for n events.

Induction Step: $n \to n + 1$. According to the induction assumption, for a type E' in P, E'.count corresponds to the number of (partial) trends that end at an event of type E' after n events have been processed. Let e be a new event of type E. By Definition 2 without predicates on adjacent events e is adjacent to all previously matched events of type $E' \in P.predTypes(E)$, i.e., e continues all these trends. To accumulate the number of trends extended by e, e.count corresponds to the sum of counts of all predecessor types of E, i.e., E'.count. In addition, if E is a start type of P, e begins a new trend and e.count is incremented by 1. E.count is increased by e.count to accumulate the number of trends extended by e.count to accumulate the number of trends extended by e.count to accumulate the number of trends extended by e.count to accumulate the number of trends extended by e.count to accumulate the number of trends extended by e.count to accumulate the number of trends extended by e.count to accumulate the number of trends extended by e.count to accumulate the number of trends extended by e.count to accumulate the number of trends extended by e. Lastly, the query q counts the number of finished trends only. By Definition 5 and Section 3.1, only events of end type of P may finish trends. Thus, the count of the end type of P captures the number of finished trends.

Type-Grained Trend Count Algorithm maintains a hash table *H* that maps each type *E* in the pattern *P* to the count for *E*. Initially, all counts are set to 0 (Lines 1–2 in Algorithm 1). For each event *e* of type *E*, *e.count* = 1 if *E* is a start type of *P*. Otherwise, *e.count* = 0 (Lines 3–4). For each predecessor type *E'* of *E*, *e.count* is incremented by *E'.count* (Lines 5–6). *E.count* is incremented by *e.count* (Lines 7–8). The count of the end type of *P* is returned (Line 9).

Theorem 4.2 (Complexity). Let q be a query evaluated under skip-till-any-match, P be its pattern of length l, and n be the number of events per window of q. Algorithm 1 has linear time O(nl) and space $\Theta(l)$ complexity.

Proof. For each matched event of type *E*, the type-grained trend counts of all predecessor types of *E* are accessed. Thus, the time complexity of Algorithm 1 is linear: O(nl). Its space complexity is determined by the number of counts. Since one count is stored per type, the space costs are linear: $\Theta(l)$.

Theorem 4.3 (*Time Optimality*). The linear time complexity O(nl) of Algorithm 1 is optimal.

Proof. Any trend aggregation algorithm must process n events to ensure correctness of the final count. By Definition 7, event adjacency is determined by event types. In the worst case, all types in P are predecessor types of a type E. There are $\Theta(l)$ types in P. One count is maintained per type. Each matched event of type E triggers an update of E.count that accesses O(l) type-grained trend counts. Thus, the linear time complexity O(nl) is optimal.

5 Mixed-Grained Aggregator

We now extend our coarse-grained trend aggregation techniques to the *most general class of queries* under skip-till-any-match with predicates on adjacent events θ , for example, query q_3 in Section 1. To this end, we propose to maintain aggregates at mixed granularities. Namely, we classify the event types in a pattern P into two disjoint sets \mathcal{T}_e and \mathcal{T}_t . Events of types \mathcal{T}_e must be stored to evaluate the predicates θ as new events arrive. Thus, an *event-grained trend aggregate* is computed for each event of type in \mathcal{T}_e . In contrast, events of types \mathcal{T}_t do not have to be kept. Thus, a *type-grained trend aggregate* is maintained for each type in \mathcal{T}_t . Only in the extreme case when expressive predicates restrict all events (i.e., $\mathcal{T}_t = \emptyset$), fine-grained trend aggregation is required [32].

Event e	e.count	A.count	$final_count$
a1	a1 1		
b2	b2 1		1
a3 3		4	
a4 6		10	
b6 10			11
a7	a7 12		
b8	22		33

Table 6: Mixed-grained trend count: Type-grained trend count for A and event-grained trend counts for b's

Example 6. Continuing our example in Figure 2, assume that the predicates θ restrict the adjacency relations between b's and a's. When an a arrives, we have to compare it to each previously matched b to select those b's that satisfy the predicates θ . Thus, event-grained trend counts must be maintained for b's (Table 6). In contrast, all a's are adjacent to following b's. Thus, a type-grained trend count can be maintained for type A. Assuming that a7 is adjacent to b2 but not to b6, a7.count is computed based on the mixed-grained trend counts as follows:

a7.count =
$$A.count + \sum_{(b,a7) \text{ satisfy } \theta} b.count + 1$$

= $A.count + b2.count + 1 = 10 + 1 + 1 = 12$.

Algorithm 2 Mixed-grained trend count algorithm

Input: Query q with pattern P and predicates θ , stream I **Output:** Count of event trends matched by *q* in *I* 1: $H \leftarrow \text{empty hash table}; V \leftarrow \emptyset; final_count \leftarrow 0$ 2: for each event type E in P do H.put(E, 0)3: for each $(E.attr Op E_x.attr_x) \in \theta$ do if $E \in P.predTypes(E_x)$ then H.remove(E)4: 5: for each $e \in I$ of type E do $e.count \leftarrow (E = start(P))$? 1 : 0 6: 7: for each $E' \in P.predTypes(E)$ do if $E' \in H$ then e.count += H.get(E')8: else for each $e_p \in V.predEvents(e)$ of type E'9: **do** $V \leftarrow V \cup e$; *e.count* $+= e_p.count$ 10: if $E \in H$ then 11: $E.count \leftarrow H.get(E) + e.count$ 12: H.put(E, E.count)13: 14: else if E = end(P) then $final_count += e.count$ 15: if $end(P) \in H$ then return H.get(end(P))16: else return final_count

All matched b's, their counts, and the most recent values of A.count and final_count are stored.

Theorem 5.1 (*Mixed-Grained Trend Count*). Let query q be evaluated under skip-till-any-match, θ be its predicates on adjacent events, P be its pattern, attr and $attr_x$ be attributes of types E and E_x in P respectively, and $\circ \in \{>, \ge, <, \le, =, \neq\}$ be a comparison operator. A type-grained trend count is maintained for a type E if either there is no predicate of the form $(E.attr \circ E_x.attr_x)$ in θ or $E \notin P.predTypes(E_x)$. Otherwise, an event-grained trend count is computed for each matched event of type E.

Let $\mathcal{T}_t(\mathcal{T}_e)$ be the set of event types in P for which type-grained (event-grained) trend counts are maintained. Let $e \in I$ be an event of type E. A mixed-grained trend count is computed as follows:

$$e.count = \sum_{E' \in \mathcal{T}_t \cap P.predTypes(E)} E'.count + \sum_{e_p.type \in \mathcal{T}_e \cap P.predTypes(E), (e_p, e) \text{ satisfy } \theta} e_p.count$$

If E = start(P), e.count is incremented by one. E.count and final_count are computed as defined in Theorem 4.1.

Theorem 5.1 can be proven by induction, similarly to Theorem 4.1.

Mixed-Grained Trend Count Algorithm. At compile time, for each type E in the pattern P, Algorithm 2 decides whether to maintain a single type-grained trend count E.count or an event-grained trend count for each matched event of type E. Type-grained trend counts are maintained in a hash table H. Initially, the table H contains all types P with counts set to 0 (Lines 1–2). For each predicate that restricts the adjacency relation between events of type E and events of type E_x , if E is a predecessor type of E_x , then E is removed from the table H since event-grained trend counts must be computed for events of type E (Lines 3–4).

At runtime, for each event e of type E, e.count = 1 if E is a start type of P. Otherwise,

e.count = 0 (Lines 5–6). For each predecessor type E' of E, if a type-grained trend count E'.count is maintained, e.count is incremented by E'.count (Lines 7–8). If event-grained trend counts for events of type E' are computed, e.count is incremented by the count of each predecessor event e' of type E' (Lines 9–10). If a type-grained trend count E.count is maintained, E.count is incremented by e.count in the table H (Lines 11–13). If event-grained trend counts for events of type E are computed and E is an end type of P, then the final count is incremented by e.count (Line 14). Lastly, if a type-grained trend count is maintained for the end type of P, it is returned as a result. Otherwise, $final_count$ is returned (Lines 15–16).

Theorem 5.2 (*Complexity*). Let q be a query evaluated under skip-till-any-match, P be its pattern of length l, and n be the number of events per window of q. Let $\mathcal{T}_t(\mathcal{T}_e)$ be the set of event types for which type-grained (event-grained) trend counts are maintained. Let $t \leq l$ be the number of types in \mathcal{T}_t and $n_e \leq n$ be the number of events of a type in \mathcal{T}_e per window of q. Algorithm 2 has quadratic time $O(n(t + n_e))$ and linear space $\Theta(t + n_e)$ complexity.

Proof. The time complexity of the static analysis (Lines 1–4) is linear in l and the number of predicates θ . These values are negligible compared to the number of events n for high-rate streams and meaningful queries. During runtime execution (Lines 5–16), for each event, O(t) type-grained and $O(n_e)$ event-grained trend counts are accessed. Thus, the time complexity is quadratic: $O(n(t+n_e))$. The space complexity is determined by the number of trend counts: $\Theta(t + n_e)$.

Theorem 5.3 (*Time Optimality*). The quadratic time complexity $O(n(t+n_e))$ of Algorithm 2 is optimal.

Proof. By Theorem 4.3, the type-grained trend count computation has optimal time complexity O(nt). Event-grained trend counts are maintained only for those events that are needed to verify their adjacency to future events. In the worst case, each event triggers an access to $O(n_e)$ event-grained trend counts to guarantee correctness. In sum, the time complexity $O(n(t+n_e))$ is optimal.

6 Pattern-Grained Aggregator

To avoid *polynomial time overhead* of trend construction under the skip-till-next-match and contiguous semantics (Table 3), we now propose to *incrementally* compute trend aggregation at the coarsest possible *pattern granularity*. This is possible because an event can have at most one predecessor event under these semantics.

Theorem 6.1 (Predecessor Event Uniqueness). Let q be a query evaluated under the skip-till-next-match or contiguous semantics. For any event $e \in I$ that is part of an event trend matched by q, e has the same predecessor event in all trends matched by q (if e has a predecessor).

Proof. Suppose *e* has different predecessors e_1 and e_2 in trends tr_1 and tr_2 , respectively. By Definition 7, $e_1.time < e.time$ and $e_2.time < e.time$. Without loss of generality, assume $e_1.time < e_2.time$. By Definitions 4 and 3, relevant events must be matched under the skip-till-next-match and contiguous semantics. Thus, the relevant event e_2 cannot be skipped in tr_1 and e_1 cannot be predecessor event of *e*.

Event e	e.count	$final_count$
a1	1	
b2		1
a3	2	
a4	3	
c5	3 , 0	
b6		4 , 1
a7	4 , 1	
b8		8, 2

By Theorem 6.1 and Definition 7, event adjacency can be determined based on the last matched event and a new event. Thus, only last matched event must be stored.

Table 7: Pattern-grained trend count under the skip-till-next-match (bold) and contiguous (italics) semantics

Example 7. Under skip-till-next-match, the trend count computation for our running example is shown in bold in Table 7. Each a increments the intermediate count a.count by one since it is of a start type of *P*. Each b increments the final count since it is of an end type of *P*. The irrelevant event c5 is skipped and eight trends are detected (Figure 2).

Under the contiguous semantics, the trend count is computed analogously, shown in italics in Table 7. The only difference is that c5 cannot be ignored. To invalidate all partial trends that end at the last matched event a4, we set the last matched event to null and its intermediate count to 0. Since b6 is neither of a start type of P, nor adjacent to the last matched event (null), b6 cannot be matched. Two contiguous trends are detected (Figure 2).

Theorem 6.2 (Pattern-Grained Trend Count). Let q be a query evaluated under the contiguous or skiptill-next-match semantics and P be its pattern. Let $e_l, e \in I$ be events such that e_l is the predecessor event of e in a trend matched by q. Then, the pattern-grained counts are computed as follows.

> $e.count = e_l.count.$ final_count = $\sum_{end.type=end(P)}$ end.count.

If E = start(P), e.count is incremented by one.

Theorem 6.2 can be proven by induction on the number of matched events.

Pattern-Grained Trend Count Algorithm. Initially, the last matched event e_l is *null*, e_l .count and the final count are set to 0 (Line 1 in Algorithm 3). An event e is matched by the query q if one of the following conditions holds: (1) If e is of a start type of P, e starts a new trend and e.count is set to one (Line 4). (2) If e_l and e are adjacent, e continues existing partial trends and e.count is increased by e_l .count to accumulate the number of previously started partial trends (Line 5). If e is of an end type of P, the final count is increased by e.count (Line 6). The event e becomes the new last event (Line 7). If e is not matched by the query q that detects contiguous trends, then the last matched event e_l and its count are reset to invalidate partial trends that end at e_l (Lines 8–9). The final count is not reset, however, because it accumulates the number of contiguous trends that were detected before the irrelevant event e arrived. The final count is returned (Line 10).

Algorithm 3 Pattern-grained trend count algorithm

```
Input: Query q with pattern P, event stream I
Output: Count of event trends matched by q in I
 1: e_l \leftarrow null; e_l.count \leftarrow 0; final_count \leftarrow 0
 2: for each e \in I of type E do
        if isMatched(e_l, e) then
 3:
            e.count \leftarrow (E = start(P))? 1 : 0
 4:
 5:
            if isAdjacent(e_l, e) then e.count += e_l.count
            if E = end(P) then final_count += e.count
 6:
 7:
            e_l \leftarrow e
        else if q.semantics = CONT then
 8:
 9:
                 e_l \leftarrow null; e_l.count \leftarrow 0
10: return final_count
```

Theorem 6.3 (*Complexity*). Let q be a query evaluated under the contiguous or skip-till-next-match semantics and n be the number of events per window of q. Algorithm 3 has linear time O(n) and constant space O(1) complexity.

Proof. The time complexity is determined by the number of matched events: O(n). The space complexity is constant since two counts and the last matched event are stored.

Theorem 6.4 (*Time Optimality*). The linear time complexity O(n) of Algorithm 3 is optimal.

Proof. Any event trend aggregation algorithm must process *n* events to ensure correctness of the final aggregate. Thus, the linear time complexity O(n) is optimal.

7 Other Query Clauses

So far we have focused on the Kleenes patterns, event matching semantics, and predicates on adjacent events. In this section, we handle sliding windows, predicates on single events, and grouping to support all query clauses (Definition 6). Other possible extensions of the language are discussed in Section 8.

Sliding Windows partition the unbounded stream into finite time intervals (Definition 6). Since these intervals may overlap, an event e may fall into $k \ge 1$ windows. The event e may expire in some windows but remain valid in others. To tackle such contiguous nature of streaming, we maintain the counts per window. Each count per event (or type) is assigned a window identifier *wid* [21] and is computed based on the predecessor events (and/or types) with the same identifier *wid*. Analogously, the final count for window *wid* is computed based on the counts of events of end type of P (or count of the end type of P) for the window *wid* [32].

Predicates on Single Events are classified into [32, 33]:

Local predicates restrict the attribute values of matched events For example, the predicate (*M.activity* = *passive*) in query q_1 in Section 1 selects those measurements that were taken during

passive physical activities. Such predicates filter the stream. Thereafter, our COGRA approach applies.

Equivalence predicates require that all events in a trend to carry the same value of an attribute. For example, query q_2 has a predicate [*driver*] that requires all events in an Uber pool trip to have the same driver identifier. Such predicates partition the stream into non-overlapping sub-streams by the values of this attribute enabling scalable parallel execution (Section 8). Thereafter, our COGRA approach applies to each sub-stream.

Event Trend Grouping ensures that all events in a trend carry the same values of grouping attributes, e.g., queries q_1 – q_3 in Section 1. Similarly to equivalence predicates, event trend grouping partitions the stream into non-overlapping sub-streams. Then, our approach applies to each sub-stream.

8 Discussion

We now discuss how to extend our query language (Definition 6) by other features to relax the assumptions in Section 2.

Aggregation Functions. While so far we have focused on event trend count computation, i.e., COUNT(*), we now sketch how the principles of coarse-grained online trend aggregation apply to other aggregation functions (Section 2). Table 8 defines COUNT(E), MIN(E.attr), and SUM(E.attr) at different granularities. In contrast to COUNT(*), only matched events e of type E update the aggregates. All other matched events x of type $X \neq E$ propagate the aggregates from previous to more recent events in a trend matched by a pattern P (or event types in P). MAX(E.attr) is maintained analogously to MIN(E.attr), while AVG(E.attr) is computed based on SUM(E.attr) and COUNT(E) (Section 2).

Negated Sub-Patterns. We split the pattern into positive and negative sub-patterns and maintain aggregates for each sub-pattern separately [32]. If aggregates are maintained per matched event, whenever a negative sub-pattern N finds a match (i.e., its COUNT(*) = 1), all previously matched events of predecessor types \mathcal{T}_p of N are marked as incompatible with all future events of following types \mathcal{T}_f of N. If aggregates are maintained per type, the aggregates of all predecessor types \mathcal{T}_p are marked as invalid to contribute to aggregates of the following types \mathcal{T}_f . Lastly, if aggregates are maintained per pattern, e_l of the previous sup-pattern of N is set to null.

Disjunction and Conjunction can be supported by our COGRA approach without changing its complexity because the aggregates for a disjunctive or a conjunctive pattern P can be computed based on the aggregates for the sub-patterns of P [32].

Kleene Star and Optional Sub-Patterns can also be supported without changing the complexity since they are syntactic sugar operators. Indeed, $SEQ(P_i*, P_j) = SEQ(P_i+, P_j) \lor P_j$ and $SEQ(P_i?, P_j) = SEQ(P_i, P_j) \lor P_j$.

Multiple Event Type Occurrences in a Pattern. If a type appears several time in a pattern, our COGRA approach applies with the following modifications. (1) We assign an identifier to each type. For example, SEQ(A+, B, A) is translated into SEQ(A1+, B, A2). Then, each state in an FSA

Type-grained	Mixed-grained	Pattern-grained		
aggregates	aggregates	aggregates		
$e.count_E =$	$e.count_E =$	$e_l.count_E +=$		
e.count+	e.count+	e.count		
$\sum_{E'\in\mathcal{T}} E'.count_E$	$\sum_{E' \in \mathcal{T}_t} E'.count_E +$			
	$\sum_{e".type \in \mathcal{T}_e, (e",e)\theta = \top} e".count_E$			
$x.count_E =$	$x.count_E =$			
$\sum_{X'\in\mathcal{Y}} X'.count_E$	$\sum_{X' \in \mathcal{Y}_t} X'.count_E +$			
	$\sum_{x".type \in \mathcal{Y}_{e}, (x",x)\theta = \top} x".count_E$			
T.count _E	$=\sum_{t.type=T} t.count_E$	COUNT(E) =		
	$(\mathbf{E}) = end(P).count_E$	$\sum_{e_l.type=end(P)} e_l.count_E$		
e.min =	e.min =	$e_l.min =$		
$min_{E'\in\mathcal{T}}$	$\min_{E' \in \mathcal{T}_t, e^*.type \in \mathcal{T}_e, (e^*,e)\theta = \top}$	$\min(e.attr, e_l.min)$		
(e.attr, E'.min)	(e.attr, E'.min, e".min)			
x.min =	x.min =			
$\min_{X'\in\mathcal{Y}}(X'.min)$	$ \begin{array}{c} \min_{X' \in \mathcal{Y}_t, \ x^{"}.type \in \mathcal{Y}_e, \ (x^{"},x)\theta = \top \\ (X'.min, x^{"}.min) \end{array} $			
T.min =	$\min_{t.type=T}(t.min)$	MIN(E.attr) =		
	ttr) = end(P).min	$\min_{e_l.type=end(P)}(e_l.min)$		
e.sum =	<i>e.sum</i> =	$e_{1.sum} +=$		
e.attr * e.count+	e.attr * e.count+	e.attr * e.count		
$\sum_{E'\in\mathcal{T}} E'.sum$	$\sum_{E' \in \mathcal{T}_t} E'.sum +$			
	$\sum_{e".type \in \mathcal{T}_e, (e",e)\theta = \top} e".sum$			
x.sum =	x.sum =			
$\sum_{X'\in\mathcal{Y}} X'.sum$	$\sum_{\substack{X' \in \mathcal{Y}_t \\ x^*.type \in \mathcal{Y}_e, \ (x^*,x)\theta = \top}} X'.sum +$			
_	$\sum x^{"}.type \in \mathcal{Y}_e, \ (x^{"},x)\theta = \top x^{"}.sum$	SUM(E.attr) =		
	$T.sum = \sum_{t.type=T} t.sum$			
SUM(E.a	SUM(E.attr) = end(P).sum			

Table 8: Coarse-grained event trend aggregation $(e, x, e^n, x^n, t \in I$ are matched events, e.type = E, $x.type = X \neq E$, T is any event type in P, $P.predTypes(E) = T = T_t \cup T_e$, $P.predTypes(X) = \mathcal{Y} = \mathcal{Y}_t \cup \mathcal{Y}_e$ where type-grained aggregates are maintained for types T_t and \mathcal{Y}_t) and event-grained aggregates are maintained for events of types T_e and \mathcal{Y}_e

representation of the pattern has a unique label (Section 3.1). (2) An event *e* may be inserted into several sub-graphs (or update several type-grained aggregates) under the skip-till-any-match semantics. However, e may not be its own predecessor event since an event may occur in a trend at most once [32].

Predicates on Minimal Trend Length exclude too short and thus unreliable trends. One way of modeling such constraints is to unroll a pattern to its minimal length. For example, if we are interested trends matched by the pattern A+ and with $length \ge 3$, then we unroll the pattern A+ to length 3 as follows: SEQ(A, A, A+). Our COGRA approach applies thereafter.

Parallel Processing. As described in Section 7, equivalence predicates and GROUP-BY clause partition the stream into sub-streams that are processed in parallel independently from each other. Such stream partitioning enables a highly scalable execution as demonstrated in Section 9.4. Analogously, each window is processed independently from other windows. However, events within

the same substream and the same window must be processed in-order by their time stamp to guarantee correctness [25]. A stream transaction is a sequence of operations triggered by all events with the same time stamp. The application time stamp of a transaction (and all its operations) coincides with the application time stamp of the triggering events. For each time stamp t, our time-driven scheduler waits till the processing of all transactions with time stamps smaller than t is completed. Then, the scheduler extracts all events with the time stamp t, wraps their processing into transactions, and submits them for execution.

9 Performance Evaluation

9.1 Experimental Setup

Infrastructure. We have implemented our approach in Java with JRE 1.7.0.25 running on Ubuntu 14.04 with 16-core 3.4GHz CPU and 128GB of RAM. We execute each experiment three times and report their average results here.

Methodology. We compare of our COGRA approach to Flink [2], SASE [40], A-Seq [33], and GRETA [32] since they cover the spectrum of state-of-the-art event aggregation approaches (Table 1). We run Flink on the same hardware as our platform. To achieve a fair comparison, we implemented SASE, A-Seq, and GRETA on top of our platform. While Section 10 is devoted to a detailed discussion of these approaches, we summarize them in Table 9.

Approach	Approach Kleene		Semantics		Predicates on	Online trend
Approach	closure	ANY	NEXT	CONT	adjacent events	aggregation
Flink	-	+	—	+	+	—
SASE	+	+	+	+	+	_
GRETA	+	+	_	_	+	—
A-Seq	-	+	_	_	_	_
COGRA	+	+	+	+	+	+

Table 9: Expressive power of the event aggregation approaches

• *Flink* [2] is a popular open-source streaming platform that supports pattern matching. We express our queries using Flink operators such as event sequence, window, and grouping. Similarly to other industrial systems [1, 4], Flink does not support Kleene closure. Thus, we flatten our queries as follows. For each Kleene pattern *P*, we first determine the length *l* of the longest match of *P*. We then specify a set of fixed-length event sequence queries that cover all possible lengths up to *l*. Flink supports the skip-till-any-match and contiguous semantics. It implements a two-step approach that constructs all event sequences prior to their aggregation.

• *SASE* [40] supports Kleene closure and all event matching semantics. It implements the twostep approach. Namely, it first stores each event *e* in a stack and computes the pointers to *e*'s previous events in a trend. For each window, a DFS-based algorithm traverses these pointers to construct all trends. Then, these trends are aggregated.

• *GRETA* [32] captures all matched events and the trend relationships among them as a graph. Based on the graph, it computes event trend aggregation online, that is, it avoids trend construc-

tion. However, it supports only skip-till-any-match semantics and maintains aggregates at a fine granularity.

• *A-Seq* [33] avoids event sequence construction by dynamically maintaining a count for each prefix of a pattern. Since A-Seq does not support Kleene closure, we flatten our queries as described above. A-Seq supports only the skip-till-any-match semantics. It does not support arbitrary predicates on adjacent events beyond equivalence predicates, such as [*patient*] in query q_1 in Section 1.

Data Sets. We compare our COGRA approach to the state-of-the-art techniques using the following data sets.

• *Physical activity monitoring real data set* [34] contains physical activity reports for 14 people during 1 hour 15 minutes. 18 activities are considered. A report carries time stamp in seconds, person identifier, activity identifier, and heart rate. The size of the data set is 1.6GB.

• *Stock real data set* [3] contains 225k transaction records of 19 companies in 10 sectors. Each event carries time stamp in seconds, company identifier, sector identifier, transaction identifier, transaction type (sell or buy), volume, price, etc. We replicate this data set 10 times.

• *Public transportation synthetic data set*. Our stream generator creates trips for 30 passengers using public transportation services in a city with 100 stations. Each event carries a time stamp in seconds, passenger identifier, station identifier, and waiting time in seconds. Waiting durations are generated uniformly at random.

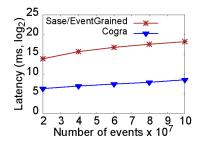
Event Queries. We evaluate variations of queries q_1-q_3 in Section 1 against these data sets. We vary the event matching semantics, the number of events per window, predicate selectivity and the number of trend groups. Unless stated otherwise, we evaluate our queries under the skip-till-any-match semantics since all state-of-the-art approaches support this semantics (Table 9). To ensure that the two-step approaches terminate at least in some cases, the default number of events per window is 50k. Since A-Seq does not support arbitrary predicates on adjacent events, we evaluate our queries without such predicates by default. Unless stated otherwise, the number of trend groups is 14 for the physical activity data set, 19 for the stock data set, and 30 for the public transportation data set.

Metrics. We measure the common metrics for streaming systems, namely, latency, throughput, and peak memory. *Latency* is measured in milliseconds as the average time difference between the time of the aggregation result output and the arrival time of the latest event that contributes to the respective result. *Throughput* corresponds to the average number of events processed by all queries per second. *Peak memory* includes the memory for storing the aggregates and sub-graphs for COGRA, the GRETA graph for GRETA, prefix counters for A-Seq, events in stacks, pointers between them, and trends for SASE, and trends for Flink.

9.2 Event Matching Semantics

In Figures 5–8, we compare the performance of COGRA to the state-of-the-art approaches under diverse event matching semantics, while varying the number of events per window. If an approach does not support a semantics (Table 9), the approach is not shown in the chart for this semantics.

Two-step approaches perform well for high-rate event streams only under the most restrictive



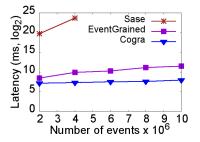
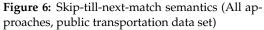


Figure 5: Contiguous semantics (All approaches, physical activity real data set)



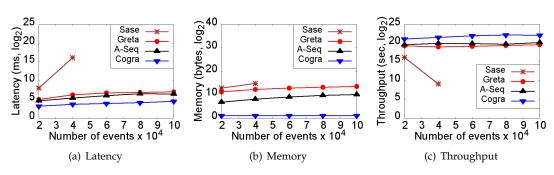


Figure 7: Skip-till-any-match semantics (All approaches, stock real data set)

contiguous semantics (Figure 5) because the number and length of contiguous trends are relatively small. Nevertheless, COGRA achieves 27–fold speed up compared to Flink and 12–fold speed up compared to SASE when the number of events per window reaches 100M.

Flink is not optimized for event trend aggregation for the following two reasons. (1) Flink evaluates a workload of event sequence queries for each Kleene query. (2) Flink first constructs all event sequences and then aggregates them. Consequently, under the skip-till-any-match semantics, the latency and memory usage of Flink grow exponentially in the number of events per window, while its throughput decreases exponentially (Figure 7). Flink does not terminate when the number of events exceeds 40k. For 40k events, COGRA achieves 4 orders of magnitude speed-up and uses 8 orders of magnitude less memory than Flink.

SASE supports Kleene patterns but also implements a two-step approach. Under the skip-tillany-match semantics, the latency and memory usage of SASE grow exponentially in the number of events, while its throughput degrades exponentially (Figure 7). SASE fails to terminate when the number of events exceeds 40k. For 40k events, COGRA achieves 3 orders of magnitude speed-up and 4 orders of magnitude memory reduction compared to SASE.

Even under skip-till-next-match, SASE does not terminate if a window contains over 4M events (Figure 6). For 4M events, SASE returns results with an over 3 hours long delay – which is unacceptable for time-critical applications. COGRA achieves 4 orders of magnitude speed-up and 5 orders of magnitude memory reduction compared to SASE in this case.

Online approaches perform similarly for low-rate event streams (Figure 7), while high-rate streams reveal the difference between them (Figure 8).

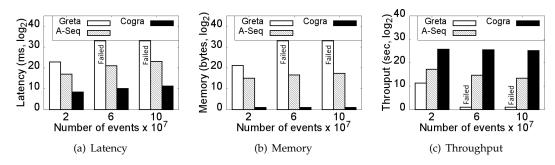


Figure 8: Skip-till-any-match semantics (Online approaches, stock real data set)

GRETA captures all matched events and their trend relationships as a graph. While the overhead of graph construction is negligible for low-rate streams, it becomes a bottleneck when the stream rate increases. Under skip-till-any-match, GRETA does not terminate if the stream rate is over 20M events per window (Figure 8(a)). For 20M events, GRETA suffers from over an hour long delay which is 4 orders of magnitude higher compared to COGRA.

A-Seq performs best among the state-of-the-art approaches. However, its expressive power is limited (Table 9). Also, A-Seq must evaluate a workload of event sequence queries for each Kleene pattern. The number of queries grows linearly in the number of events. Thus, the latency of A-Seq is 3 orders of magnitude higher compared to COGRA when the number of events per window reaches 100M (Figure 8(a)). Each event sequence query maintains a fixed number of aggregates [33]. Thus, the memory usage of A-Seq grows linearly with the number of queries (i.e., with the number of events). A-Seq requires 4 orders of magnitude more memory than COGRA for 100M events (Figure 8(b)).

Cogra performs well for all semantics and stream rates because COGRA maintains a fixed number of aggregates per Kleene pattern. Its memory usage is constant (Figures 7(b) and 8(b)). The latency of COGRA grows linearly in the number of events. For 100M events per window, the latency of COGRA stays within 3 seconds (Figure 8(a)), while its throughput is over 39M events per second (Figure 8(c)). In short, COGRA enables real-time and in-memory event trend aggregation.

9.3 Predicate Selectivity

In Figure 9, we focus on the selectivity of predicates on adjacent events, while predicates on single events determine the number of trend groups (Section 7) that is varied in Section 9.4. To ensure that the two-step approaches terminate in most cases, we run this experiment against a low-rate stream of 50k events per window. Since A-Seq does not support expressive predicates, it is not evaluated here.

Two-step approaches. When the predicate selectivity increases, more and longer trends are constructed and stored by *Flink*. Since its latency and memory usage grow exponentially (Table 3, Figure 9), Flink fails to terminate once the predicate selectivity exceeds 50%. When the predicate selectivity is 50%, COGRA achieves 3 orders of magnitude speed-up and 3 orders of magnitude memory reduction compared to Flink.

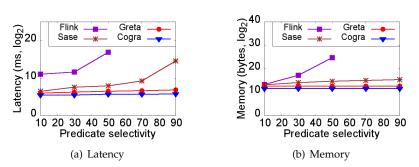


Figure 9: Predicate selectivity (All approaches, stock data set)

SASE constructs all trends. Thus, its latency grows exponentially. Only the current trend is stored however. The number of stored pointers between events increases when the predicate selectivity grows. Thus, the memory costs grow linearly. The latency of COGRA is 2 orders of magnitude lower, while it uses 13–fold less memory than SASE for 90% predicate selectivity.

Online approaches perform well for such low-rate stream of 50k events per window. When the predicate selectivity increases, *GRETA* stores the same events in the GRETA graph but the number of edges between them increases. Thus, latency increases linearly in the number of edges. Since edges are not stored, the memory consumption remains stable.

Similarly, the number of aggregates maintained by **COGRA** stays the same with the growing predicate selectivity. Since COGRA maintains aggregates per event type (not per event), it achieves double speed-up and memory reduction compared to GRETA when the predicate selectivity reaches 90%.

9.4 Event Trend Grouping

In Figure 10, we vary the number of trend groups. To ensure that the two-step approaches terminate in most cases, we run this experiment against a low-rate stream of 50k events per window. When there are only few groups, then the maintenance costs of each group can be costly due to high contents. Thus, the latency of all approaches reduces with the increasing number of trend groups.

Two-step approaches. Since trends are constructed per group, the number and length of trends decrease with the growing number of groups. Thus, the latency and memory costs of *Flink* decrease exponentially when the number of groups increases. Flink fails to terminate when the number of groups is fewer than 15. For 15 groups, COGRA wins 5 orders of magnitude with respect to latency and 8 orders of magnitude regarding memory compared to Flink.

SASE constructs all trends without storing them. Thus, its latency reduces exponentially, while its memory consumption decreases linearly with the growing number of trend groups. SASE does not terminate for fewer than 25 groups. For 25 groups, COGRA achieves 4 orders of magnitude speed-up and 3 orders of magnitude memory reduction compared to SASE.

Online approaches perform well independently from the number of event trend groups since trends are not constructed. The latency of *A-Seq* reduces linearly when the number of groups increases. Since A-Seq evaluates a workload of event sequence queries for each Kleene query, its

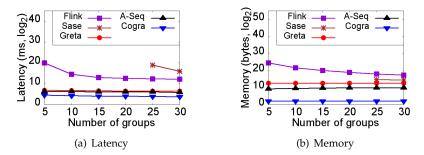


Figure 10: Event trend grouping (All approaches, public transportation data set)

latency is 5–fold higher than the latency of COGRA for 5 groups. A-Seq maintains aggregates per group. Thus, its memory costs increase linearly in the number of groups. COGRA wins 2 orders of magnitude regarding memory usage compared to A-Seq for 30 groups.

The latency of *GRETA* decreases linearly with the increasing number of groups. Due to the GRETA graph construction overhead, the latency of GRETA is 7–fold higher than the latency of COGRA for 5 groups. The memory usage of GRETA remains stable when varying the number of groups because the same number of events is stored in the GRETA graphs. The memory costs of GRETA are 3 orders of magnitude higher compared to COGRA in all cases.

10 Related Work

Complex Event Processing approaches including SASE [8, 39, 40], Cayuga [12], ZStream [26], AFA [10], E-Cube [22], and CET [31] solve orthogonal problems. Many of them deploy a Finite State Automaton-based query execution paradigm [8, 39, 40, 12, 10, 29, 11]. AFA supports dynamic pattern detection over disordered streams. ZStream translates an event query into an operator tree optimized using rewrite rules. E-Cube employs hierarchical event stacks to share events across different event queries. CET solves the trade-off between the CPU and memory during event trend detection. Some approaches focus on XPath-based query processing over XML streams [29, 11]. Others implement hardware-based CEP on FPGAs at gigabit wire speed [38]. However, the expressive power of these approaches is limited. Indeed, they do not support Kleene closure [22], nor aggregation [31, 10, 38, 29], nor various event matching semantics [22, 31, 12, 26, 10, 38, 29, 11]. In contrast to them, SASE supports all above query language constructs. However, it does not design any optimization techniques for event trend aggregation and thus requires trend construction prior to trend aggregation. Due to the exponential time complexity of trend construction (Table 3), this two-step approach fails to respond within a few seconds (Section 9).

In contrast, A-Seq [33] proposes *online aggregation of fixed-length event sequences* under skip-tillany-match. However, it supports neither Kleene closure, nor other event matching semantics, nor expressive predicates on adjacent events. Thus, A-Seq does not tackle the challenges of this work. GRETA [32] defines *online event trend aggregation* under skip-till-any-match. GRETA does not support other semantics. It captures all event trends and aggregates as a graph. It avoids event trend construction and thus reduces the time complexity from exponential to quadratic in the number of events in the worst case. Since GRETA maintains aggregates at the event granularity, it does not achieve optimal time complexity for several query classes and thus suffers from long delays (Section 9).

Traditional Data Streaming approaches [9, 13, 18, 20, 21, 37, 41, 42] support aggregation computation over data streams. Some incrementally aggregate *raw input events for single-stream queries* [20, 21]. Others share aggregation results among overlapping sliding windows [9, 20] or multiple queries [18, 41, 42]. However, these approaches are restricted to Select-Project-Join queries with window semantics. That is, their execution paradigm is set-based. They support neither various event matching semantics nor CEP-specific operators such as event sequence and Kleene closure that treat the order of events as a first-class citizen. These approaches require the *construction of join results* prior to their aggregation, i.e., they define incremental aggregation of *single raw events* but implement a two-step approach for join results.

Industrial streaming systems such as Flink [2], Esper [1], and Oracle Stream Analytics [4] support fixed-length event sequences. They support neither Kleene closure nor different semantics. While Kleene closure computation can be simulated by a set of event sequence queries covering all possible lengths of event trends, this approach is possible only if the maximal length of a trend is known apriori. This is rarely the case in practice. Furthermore, this approach is highly inefficient for two reasons. One, it must execute a set of event sequence queries for each Kleene query. This increased workload degrades system performance. Two, since this approach requires trend construction prior to their aggregation, it has exponential time complexity in the worst case (Table 3).

Static Sequence Databases extend traditional SQL queries by order-aware join operations and support aggregation of their results [19, 23]. However, they do not support Kleene closure. Instead, *single data items* are aggregated [19, 28, 35, 36]. They also do not support various matching semantics. Lastly, these approaches assume that the data is statically stored and indexed prior to processing. Hence, they do not tackle challenges that arise due to dynamically streaming data such as event expiration and real-time processing.

Sequential Pattern Mining aims at detecting top-k item sequences that frequently occur in a given data set. The sequence patterns of interest are not known prior to processing. These approaches employ a Prefix tree and the Apriori algorithm to optimize the detection [15, 16, 27, 24, 30]. This problem is distinct from our problem in which the event patterns of interest are specified by the user prior to processing. Frequent pattern mining approaches do not tackle real-time aggregation of event trends detected by Kleene patterns under various semantics. However, our approach can be used to count the number of sequences and then select the top-k frequent of them.

11 Conclusions

Our COGRA approach is the first to aggregate Kleene pattern matches under various event matching semantics with optimal time complexity. To this end, COGRA incrementally maintains trend aggregates at coarse granularity. Thus, it achieves up to four orders of magnitude speed-up and up to eight orders of magnitude memory reduction compared to state-of-the-art.

References

- [1] Esper. http://www.espertech.com/, 2019.
- [2] Flink. https://flink.apache.org/, 2019.
- [3] Historical Stock Data. http://www.eoddata.com, 2019.
- [4] Oracle Stream Analytics. http://www.oracle.com/technetwork/middleware/ complex-event-processing/documentation/index.html, 2019.
- [5] Scalable Real-time Complex Event Processing at Uber. https://eng.uber.com/ athenax/, 2019.
- [6] Sudden Cardiac Death. https://my.clevelandclinic.org/health/articles/ sudden-cardiac-death, 2019.
- [7] Unified New York City Taxi and Uber data. https://github.com/toddwschneider/ nyc-taxi-data, 2019.
- [8] J. Agrawal, Y. Diao, D. Gyllstrom, and N. Immerman. Efficient pattern matching over event streams. In SIGMOD, pages 147–160, 2008.
- [9] A. Arasu and J. Widom. Resource sharing in continuous sliding-window aggregates. In *VLDB*, pages 336–347, 2004.
- [10] B. Chandramouli, J. Goldstein, and D. Maier. High-performance dynamic pattern matching over disordered streams. *PVLDB*, 3(1):220–231, 2010.
- [11] D. Debarbieux, O. Gauwin, J. Niehren, T. Sebastian, and M. Zergaoui. Early nested word automata for xpath query answering on xml streams. *Theor. Comput. Sci.*, 578(C):100–125, 2015.
- [12] A. Demers, J. Gehrke, B. Panda, M. Riedewald, V. Sharma, and W. White. Cayuga: A general purpose event monitoring system. In *CIDR*, pages 412–422, 2007.
- [13] T. Ghanem, M. Hammad, M. Mokbel, W. Aref, and A. Elmagarmid. Incremental evaluation of sliding-window queries over data streams. *IEEE Trans. on Knowl. and Data Eng.*, 19(1):57–72, 2007.
- [14] J. Gray, S. Chaudhuri, A. Bosworth, A. Layman, D. Reichart, M. Venkatrao, F. Pellow, and H. Pirahesh. Data Cube: A Relational Aggregation Operator Generalizing Group-By, Cross-Tab, and Sub-Totals. *Data Min. Knowl. Discov.*, pages 29–53, 1997.
- [15] J. Han, J. Pei, B. Mortazavi-asl, Q. Chen, U. Dayal, and M. Hsu. Freespan: frequent patternprojected sequential pattern mining. In *KDD*, pages 355–359, 2000.

- [16] J. Han, J. Pei, Y. Yin, and R. Mao. Mining frequent patterns without candidate generation: A frequent-pattern tree approach. In *KDD*, pages 53–87, 2004.
- [17] A. Khan. Stock Market Tips and Guidelines. Writers Club Press, 2002.
- [18] S. Krishnamurthy, C. Wu, and M. Franklin. On-the-fly sharing for streamed aggregation. In SIGMOD, pages 623–634, 2006.
- [19] A. Lerner and D. Shasha. AQuery: Query language for ordered data, optimization techniques, and experiments. In VLDB, pages 345–356, 2003.
- [20] J. Li, D. Maier, K. Tufte, V. Papadimos, and P. A. Tucker. No pane, no gain: Efficient evaluation of sliding window aggregates over data streams. In SIGMOD, pages 39–44, 2005.
- [21] J. Li, D. Maier, K. Tufte, V. Papadimos, and P. A. Tucker. Semantics and evaluation techniques for window aggregates in data streams. In SIGMOD, pages 311–322, 2005.
- [22] M. Liu, E. Rundensteiner, K. Greenfield, C. Gupta, S. Wang, I. Ari, and A. Mehta. E-Cube: Multi-dimensional event sequence analysis using hierarchical pattern query sharing. In SIG-MOD, pages 889–900, 2011.
- [23] E. Lo, B. Kao, W.-S. Ho, S. D. Lee, C. K. Chui, and D. W. Cheung. OLAP on sequence data. In SIGMOD, pages 649–660, 2008.
- [24] H. Mannila, H. Toivonen, and A. Inkeri Verkamo. Discovery of frequent episodes in event sequences. *Data Min. Knowl. Discov.*, 1(3):259–289, Jan. 1997.
- [25] J. Meehan, N. Tatbul, S. Zdonik, C. Aslantas, U. Cetintemel, J. Du, T. Kraska, S. Madden, D. Maier, A. Pavlo, M. Stonebraker, K. Tufte, and H. Wang. S-Store: Streaming Meets Transaction Processing. In *VLDB*, pages 2134–2145, 2015.
- [26] Y. Mei and S. Madden. ZStream: A Cost-based Query Processor for Adaptively Detecting Composite Events. In SIGMOD, pages 193–206, 2009.
- [27] L. F. Mendes, B. Ding, and J. Han. Stream sequential pattern mining with precise error bounds. In *ICDM*, pages 941–946, 2008.
- [28] I. Motakis and C. Zaniolo. Temporal aggregation in active database rules. In SIGMOD, pages 440–451, 1997.
- [29] B. Mozafari, K. Zeng, and C. Zaniolo. High-performance complex event processing over XML streams. In *SIGMOD*, pages 253–264, 2012.
- [30] J. Pei, J. Han, B. Mortazavi-asl, H. Pinto, Q. Chen, U. Dayal, and M. Hsu. Prefixspan: Mining sequential patterns efficiently by prefix-projected pattern growth. In *ICDE*, pages 215–224, 2001.
- [31] O. Poppe, C. Lei, S. Ahmed, and E. Rundensteiner. Complete event trend detection in highrate streams. In *SIGMOD*, pages 109–124, 2017.

- [32] O. Poppe, C. Lei, E. A. Rundensteiner, and D. Maier. GRETA: Graph-based Real-time Event Trend Aggregation. In *VLDB*, pages 80–92, 2017.
- [33] Y. Qi, L. Cao, M. Ray, and E. A. Rundensteiner. Complex event analytics: Online aggregation of stream sequence patterns. In SIGMOD, pages 229–240, 2014.
- [34] A. Reiss and D. Stricker. Creating and benchmarking a new dataset for physical activity monitoring. In *PETRA*, pages 40:1–40:8, 2012.
- [35] R. Sadri, C. Zaniolo, A. Zarkesh, and J. Abidi. Expressing and optimizing sequence queries in database systems. In ACM Trans. on Database Systems, pages 282–318, 2004.
- [36] P. Seshadri, M. Livny, and R. Ramakrishnan. Seq: Design and implementation of a sequence database system. In VLDB, pages 99–110, 1996.
- [37] K. Tangwongsan, M. Hirzel, S. Schneider, and K.-L. Wu. General incremental sliding-window aggregation. In VLDB, pages 702–713, 2015.
- [38] L. Woods, J. Teubner, and G. Alonso. Complex event detection at wire speed with FPGAs. *VLDB Endow.*, 3(1-2):660–669, 2010.
- [39] E. Wu, Y. Diao, and S. Rizvi. High-performance Complex Event Processing over streams. In SIGMOD, pages 407–418, 2006.
- [40] H. Zhang, Y. Diao, and N. Immerman. On complexity and optimization of expensive queries in CEP. In SIGMOD, pages 217–228, 2014.
- [41] R. Zhang, N. Koudas, B. C. Ooi, and D. Srivastava. Multiple aggregations over data streams. In SIGMOD, pages 299–310, 2005.
- [42] R. Zhang, N. Koudas, B. C. Ooi, D. Srivastava, and P. Zhou. Streaming multiple aggregations using phantoms. In VLDB, pages 557–583, 2010.