Compressible lattice Boltzmann methods with adaptive velocity stencils: An interpolation-free formulation

C. Coreixas^{1, a)} and J. Latt^{1, b)}

Department of Computer Science, University of Geneva, 1204 Geneva, Switzerland

(Dated: 13 October 2020)

Adaptive lattice Boltzmann methods (LBMs) are based on velocity discretizations that self-adjust to local macroscopic conditions such as velocity and temperature. While this feature improves the accuracy and the stability of LBMs for large velocity and temperature fluctuations, it also strongly impacts the efficiency of the algorithm due to space interpolations that are required to get populations at grid nodes. To avoid this defect, the present work proposes new formulations of adaptive LBMs which do not rely anymore on space interpolations, hence, drastically improving their parallel efficiency for the simulation of high-speed compressible flows. To reach this goal, the adaptive phase discretization is restricted to particular states that are compliant with the efficient "collide and stream" algorithm, and as a consequence, it does not require additional interpolation steps. The development of proper state-adaptive solvers with on-grid propagation imposes new restrictions and challenges on the discrete stencils, namely the need for an extended operability range allowing for the transition between two phase discretizations. Achieving the minimum operability range for discrete polynomial equilibria requires rather large stencils (e.g. D2Q81, D2Q121) and is therefore not competitive for compressible flow simulations. However, as shown in the article, the use of numerical equilibria can provide for overlaps in the operability ranges of neighboring discrete shifts at acceptable cost using the D2Q21 lattice. Through several numerical validations, the present approach is shown to allow for an efficient realization of discrete state-adaptive LBMs for high Mach number flows even in the low viscosity regime.

I. INTRODUCTION

The Boltzmann equation (BE) describes the space and time evolution of the velocity distribution function $f(x, \xi, t)$. The latter accounts for the number of fictitious particles at the location x, time t, that are propagating with a given velocity ξ :

$$\partial_t f + \xi_\alpha \partial_\alpha f = \Omega(f), \tag{1}$$

where Greek letters stand for space coordinates, and Einstein's summation rule is implied. Roughly speaking, the BE (1) illustrates the balance between transport and collision of particles. Assuming that f is close to its equilibrium state f^{eq} , the collision term can be approximated by a relaxation mechanism

$$\Omega(f) \approx -\frac{f - f^{eq}}{\tau},$$
 (2)

which makes f tend towards f^{eq} under a relaxation time τ , as originally proposed by Bhatnager, Gross and Krook, and more commonly known as BGK collision model¹. Even if the latter operator leads to a Prandtl number of unity and does not account for extra internal (rotational and vibrational) degrees of freedom, simple extensions exist to allow for the modeling of polyatomic gases with flexible Prandtl number^{2–5}.

Since the 1950s, several types of deterministic solvers of the BGK-BE were proposed⁶. For efficiency reasons, most of them rely on a (physical) discretization of the phase space, and can then be encompassed in the framework of discrete velocity methods (DVMs). The latter focus on the resolution of the discrete velocity Boltzmann equation (DVBE):

$$\partial_t f_i + \xi_{i\alpha} \partial_\alpha f_i = \Omega(f_i). \tag{3}$$

Contrary to the BE (1), the DVBE (3) is a set of partial differential equations of finite size V, where V is the number of discrete velocities ξ_i that compose the phase space of interest $(i \in [1, V])$.

For DVMs, the phase space discretization is chosen in such a way that all macroscopic velocity and temperature fluctuations of interest can be accounted for even in extreme conditions⁷—which usually leads to large velocity stencils compared to the standards of LBMs. By further relying on Eulerian discretizations of the DVBE (finite-difference, finite-volume, etc), DVMs are able to simulate—in a stable manner—flows with strong departures from equilibrium that are encountered, e.g., in rarefied conditions ^{6–12}. LBMs on the other hand also solve the DVBE (3), but contrary to DVMs, they rely on the *collide-and-stream* algorithm which is a very efficient Lagrangian-based numerical scheme ¹³. The corresponding BGK-DVBE reads as

$$f_i(\boldsymbol{x} + \boldsymbol{\xi}_i, t + 1) = f_i(\boldsymbol{x}, t) - \frac{1}{\tau_f} \left(f_i - f_i^{eq} \right) (\boldsymbol{x}, t), \quad (4)$$

where lattice units with unitary time and space step are implied, and $\tau_f = \tau + 1/2$. In addition, the phase space discretization is chosen according to quadrature or momentmatching rules. This aims at recovering the physics of interest in terms of moments ^{14–16}, instead of velocity/temperature fluctuations. Hence, the size of the discrete phase space directly depends on the targeted physics. This is the reason why standard LBMs –that are based on 19 (or 27) discrete velocities– are usually used as efficient alternatives to Navier-Stokes-Fourier (NSF) solvers for the simulation of isothermal

a) Corresponding author: christophe.coreixas@unige.ch

b) Electronic mail: jonas.latt@unige.ch

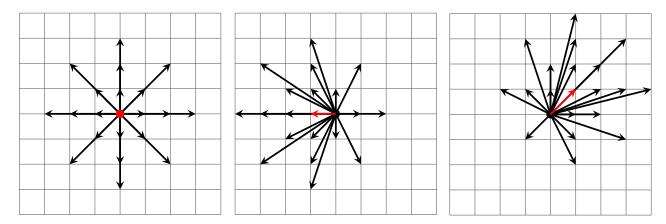


FIG. 1: Examples of on-grid shifted versions of the D2Q21 lattice: $c_{i\alpha} = \xi_{i\alpha}\sqrt{\theta} + U_{\alpha}$, with $U_{\alpha} \in \mathbb{Z}$ and $\theta = 1$. The red arrow/dot corresponds to the reference population used for the shift: (0,0), (-1,0) and (1,1) from left to right.

weakly compressible flows^{17–20}, and also for more complex configurations^{21–27}. To conclude the overview of methodologies, it is worth noting that discrete Boltzmann methods (DBMs) and discrete unified gas kinetic schemes (DUGKS), that share common features with both DVMs and LBMs, can also be used for the simulation of out-of-equilibrium phenomena that are encountered, e.g., with multi-component mixtures, reactive flows^{28–30} as well as multiscale rarefied gas flows ^{31,32}. Like DVMs, DBMs and DUGKS are based on Eulerian numerical schemes. Nonetheless, the momentmatching approach and quadrature rules are adopted (similarly to LBMs) for the derivation of the velocity stencil, which allows for a drastic reduction of its size.

All the aforementioned methodologies are usually based on static velocity discretizations. This means that if either strong out-of-equilibrium effects or important fluctuations of macroscopic quantities are encountered in a simulation, the accuracy and the stability of the numerical solver is at risk, because the velocity discretization does not match anymore the simulated physics. To tackle this issue, one can rely on adaptive velocity discretizations of the BE, which consist of sets of discrete velocities that self-adjust to local macroscopic quantities (such as velocity \boldsymbol{u} and temperature T):

$$c_{i\alpha} = \xi_{i\alpha}\sqrt{\theta} + u_{\alpha},\tag{5}$$

with $\theta = T/T_0$ and T_0 being the reduced and lattice (or reference) temperatures, respectively. This adaptive methodology was introduced in the 1990s to increase the accuracy and the stability of DVMs^{33–36}, as well as LBMs^{37–41}, in the context of high-speed compressible flow simulations. Interestingly, adaptive DVMs are *interpolation-free* solvers for the evolution of discrete populations due to their Eulerian nature. On the contrary, adaptive LBMs rely on a Lagrangian-based scheme (*collide-and-stream*) meaning that populations are not necessarily streamed from one grid node to another one, e.g., if the discrete velocity components are non-integer. Hence, the algorithm must be supplemented with a space interpolation step to recover populations at grid nodes. This additional step is computationally expensive, potentially prone to anisotropy issues (depending on the considered stencil of in-

terpolation points), and deteriorates the natural parallel efficiency of LBMs. This reduces the interest one might have in moving from NSF solvers to adaptive LBMs for the simulation of high-speed compressible flows.

To get rid of the interpolation step, one must ensure that all discrete velocity components are integer valued in any flow condition ($\xi_{i\alpha}, c_{i\alpha} \in \mathbb{Z}$), which guarantees an *on-grid* streaming step. These conditions on the velocity/temperature shifts of discrete velocities are illustrated in Fig. 1 for the D2Q21 lattice –whose characteristics can be found in the work by Zhang et al.⁴². Yet, jumping from a lattice to another one in a discrete manner imposes new restrictions and challenges on the discrete stencils to guarantee that the transition is achieved in an accurate and stable manner. Such an investigation is the starting point of our work, which is organized as follows. In Section II, the viability of the transition between velocity discretizations is investigated by looking at operability range overlaps for LBMs based on polynomial and numerical equilibria. After finding a good compromise between stability, accuracy and efficiency, shifting criteria and interpolationfree strategies are discussed in Section III. The ability of interpolation-free adaptive LBMs to handle both linear (propagation of shear, entropy and acoustic waves) and non-linear regimes (1D and 2D Riemann problems) is then investigated in the low-viscosity limit (Section IV). Conclusions are drawn in Section V. Eventually, a number of appendices are provided to help the reader further understanding concepts used in this work: (A) approximation of the Maxwellian in a given reference frame, (B) linear stability analyses, (C) detailed description of numerical equilibria, (D) preliminary study regarding the choice of lattice and set of constraints, and (E) extension to variable Prandtl number.

II. REALIZABILITY OF PHASE SPACE TRANSITIONS

A. Motivation

In the LB framework, the velocity space discretization is most commonly based on stencils that are static (in space and time), symmetric, and consequently, centered around a population at rest. This implies that these lattices are dedicated to the simulation of quasi-quiescent flows with little temperature fluctuations, i.e., $(\boldsymbol{u},T)\approx (\mathbf{0},T_0)^7$. This is further supported by the fact that corresponding equilibrium distribution functions (EDFs) are usually based on polynomial expansions of the Maxwellian about $(\boldsymbol{u},T)=(\mathbf{0},T_0)^{16}$. When deviating from the reference state $(\mathbf{0},T_0)$, both the accuracy and the stability of these LBMs are impacted, and this can be quantified through macroscopic error evaluations and linear stability analyses⁴³. In fact, one can already identify for a continuous phase space issues induced by: (1) the approximation of the Maxwellian and (2) the associated reference frame. The interested reader may refer to Appendix A for an in-depth discussion regarding the latter point.

To make sure the correct physics can be simulated in a stable and accurate manner, one should adapt the direction and norm of discrete velocities to the mean flow conditions⁷, as shown in Fig. 1. In addition, one must ensure that the transition between two states of the same lattice can be done in a stable and accurate manner. Henceforth, corresponding requirements for stable and accurate phase space transitions are investigated. They directly depend on how the LBM is derived, and more precisely, on the type of EDF used to recover the macroscopic behavior of interest. For LBMs based on polynomial EDFs, it is proposed to perform linear stability analyses to find the minimal lattice size allowing for stability domain overlaps between two shifted versions of the same lattice. Regarding numerical EDFs, the latter methodology cannot be used anymore, and instead, the convergence of the root-finding solver is considered as an alternative criterion for the evaluation of stability domain overlaps.

B. Realization based on polynomial discrete equilibria

A variety of systematic approaches to approximate the Maxwell-Boltzmann equilibrium in a discretized phase space have been developed. Of these methods, two have become rather popular 14-16,44: (a) truncated Hermite expansion and (b) moment-matching. While they both converge to the same discrete equilibrium state for tensor-product-based stencils (e.g. DdQ3^d), the latter is more flexible and allows to derive a discrete equilibrium for almost any stencil structure. As clearly indicated by its name, it mainly consists in matching the moments of the discrete equilibrium state to those of the Maxwell-Boltzmann distribution up to the highest order of interest.

1. Polynomial EDF construction and corresponding lattices

For the scheme to correctly recover the targeted physics, the number of discrete (shifted) velocities in the stencil c_i must be higher than the minimum number of constraints, i.e., moments of the EDF needed to match their continuous counterparts. As such the discrete equilibrium construction process comes down to solving a system of algebraic equations of the

following form:

$$Gf^{eq} = M^{MB}, (6)$$

where M^{MB} is the constraints vector containing the continuous moments of the Maxwellian, with the n^{th} moment $(n=p+q\in\mathbb{N})$ defined as:

$$M_{pq}^{\rm MB} = \int c_x^p c_y^q f^{\rm MB} d\xi. \tag{7}$$

and

$$f^{\text{MB}} = \frac{\rho}{(2\pi\theta)^{d/2}} \exp\left[-\frac{(\xi - u)^2}{2\theta}\right],\tag{8}$$

where d is the number of physical dimensions. Assuming G is invertible, the system of equations (6) can be solved, and the discrete (shifted) equilibria are then obtained as:

$$\mathbf{f}^{eq} = \mathbf{G}^{-1} \mathbf{M}^{\mathrm{MB}}.\tag{9}$$

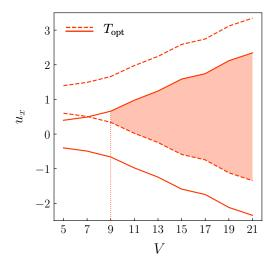
For a one-dimensional physical space, the DVBE correctly recovers the NSF dynamics if and only if the first five moments of the EDF are exactly matched. If we restrict the study to tensorial products of 1D velocity stencils, then the smallest stencils that satisfies these conditions are of the form DdQ5^d. A well-known illustration of this moment-matching requirement is the third-order family of stencils (DdQ3^d) widely used in the LB community for low-Mach isothermal flows. The latter restriction results from the number of degrees of freedom in the system that prevents these lattices to correctly recover moments higher than two.

2. Assessment of operability range: linear stability domain

The operability range of a given DVBE solver, targeting the Navier-Stokes-Fourier (NSF) system of equations, can be assessed following the Lax-Richtmyer equivalence theorem conditions, namely stability and consistency.

The latter can be readily evaluated by looking at the deviations of moments (appearing at the NSF level) of the discretized equilibrium function from their continuous counterparts. This tool can be especially useful for low order stencils that fail to impose all constraints tied to the NSF level moments. However, for larger stencils that explicitly enforce physical constraints on all moments intervening at the NSF level, deviations reduce down to zero and are therefore useless in assessing the operation range of the solver. While a necessary condition for the equivalence, consistency is not sufficient and must be completed by a proof of stability of the numerical scheme.

The linear stability analysis (also called von Neumann or Fourier analysis) is a rather popular and widely accepted approach to assess the stability and accuracy of a given linear system of discrete equations^{45–47}. In the LB context, this tool was used for various comparative studies, and to quantify the impact of several parameters: numerical discretization of the DVBE⁴⁸, spatial filtering⁴⁹, accuracy and efficiency comparison with NSF solvers⁵⁰, optimization of multi-relaxation



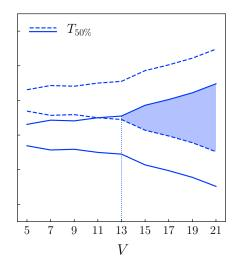


FIG. 2: Minimal stability condition which allows adaptive shifting with LBMs based on polynomial equilibria. Stability domain obtained for different 1D lattices of size V: (solid) $U_x = 0$, and (dashed) $U_x = 1$. Configurations T_{opt} and $T_{50\%}$ corresponds to the maximum achievable velocities at optimal reference temperature, and with at least 50 percent variation in temperature, respectively. The dotted lines represent the minimal stencil required for an overlap of $\Delta u_x \geq 0.1$ (shaded region). This leads to the D1Q9 and D1Q13 lattices for T_{opt} and $T_{50\%}$ respectively.

time collision models^{51–55}, stabilization mechanism of collision models^{56–58}, shifted stencils⁴³, etc.

While intended for linear equations, it is also widely used to assess the stability properties of non-linear systems, by replacing the target equations with a linearized version 45-47. For LBMs, this boils down to the linearization of the collision term since the convective part is already expressed in a linear form. While -strictly speaking- the linearization limits the validity of the analysis to the linear regime, one can argue that in practice this just changes the value of the outcome from *sufficient* to merely a *necessary* condition. Based on the latter assertion, the linear stability analysis is still relevant as it establishes upper bounds for the operability range of the solver, making it especially interesting for higher-order stencils with polynomial equilibria.

As such, we establish a trend for the linear stability domain as a function of the order of the stencil in the context of polynomial equilibria. Following the approach described in⁵⁹ and briefly recalled in Appendix B, the analysis is performed in the $\{u, \theta, \tau\}$ parametric space for 1D symmetric stencils of different orders, both with and without shifts. The largest velocity resulting in a stable system in the limit of vanishing viscosity is reported as the stability domain of the stencil. However it is common knowledge that while allowing for larger Mach numbers, larger stencils result in narrower temperature ranges. As such a second stability domain, based on the maximum velocity allowing for fifty percent variation in temperature is also reported. The obtained results for shifted and non-shifted stencils are shown in Fig. 2. It can be readily observed that the smallest stencil even allowing for a stable unit shift is the D1Q9 lattice ($\xi_{i\alpha} \in \{0, \pm 1, \pm 2, \pm 3, \pm 4\}$). For the stencil to allow for a stable shift and -more or lesspronounced temperature variations the stencil size goes up to $\xi_{i\alpha} \in \{0,\pm 1,\pm 2,\pm 3,\pm 4,\pm 5,\pm 6\}$, making it rather inefficient in terms of memory consumption, processing power and communication overhead in parallel computations.

Therefore, while our study of shifted stencils with polynomial equilibria remains of theoretical interest, practical application are better served with the approach of numerical equilibria described below.

C. Realization based on numerical discrete equilibria

While polynomial EDFs impose strong constraints on the velocity discretization through the moment-matching approach, numerical EDFs allow for the derivation of quadrature-free LBMs, hence providing more freedom regarding the size of the velocity stencil. During the past three decades, the latter EDFs have been extensively used in the context of rarefied gas flow simulations for both static and adaptive phase space discretizations ^{6–9,11,60–62}. Hereafter, they are introduced as interesting alternatives to polynomial EDFs for the transition between two velocity space discretizations of smaller size.

1. Construction of quadrature free discrete equilibria

This kind of EDF results from the minimization of the H-functional 63

$$H = \sum_{i} f_i [\ln \left(f_i / a \right)] \tag{10}$$

under the constraints

$$G_{pq} = \sum_{i} f_{i}^{eq} \xi_{ix}^{p} \xi_{iy}^{q} - M_{pq}^{\text{MB}} = 0.$$
 (11)

and reads as

$$f_i^{eq} = a \exp\left[-\left(1 + \sum_{p,q} \lambda_{M_{pq}^{\text{MB}}} \xi_{ix}^p \xi_{iy}^q\right)\right], \tag{12}$$

where $\lambda_{M_{pq}^{\text{MB}}}$ are the Lagrange multipliers corresponding to the constraints (11). Following our previous work⁶⁴, the prefactor $a = \rho$ is adopted hereafter.

Assuming the set of constraints (11) corresponds to the conservation of mass, momentum and total energy (the zeroth, first and trace of second-order Maxwellian moments), the Chapman-Enskog (CE) expansion gives⁶⁵:

$$\begin{aligned} \partial_{t}\rho + \partial_{\chi}(\rho u_{\chi}) &= 0, \\ \partial_{t}(\rho u_{\alpha}) + \partial_{\beta}(\rho u_{\alpha}u_{\beta} + p\delta_{\alpha\beta}) + \Delta_{2} &= \partial_{\beta}(\Pi_{\alpha\beta}) + \Delta_{3}, \\ \partial_{t}(\rho E) + \partial_{\alpha}((\rho E + p)u_{\alpha}) + \Delta_{3}^{tr} &= \partial_{\alpha}(\Phi_{\alpha}) + \Delta_{4}^{tr}. \end{aligned}$$

$$(13)$$

 Δ_n and Δ_n^{tr} are errors that emerge because their corresponding constraints (moments of order n or their trace) are not accounted for in the computation of the exponential equilibrium (12). While diffusive errors (Δ_3 and Δ_4^{tr}) can usually be neglected at moderate or high Reynolds numbers⁶⁴, this is not the case for deviations related to convective terms unless one adopts large velocity discretizations. In order to derive efficient and accurate LBMs based on the numerical equilibrium (12), one of the following sets of constraints should be adopted 63,64,66 :

• 8-moment:

$$(1, \xi_{i\alpha}, \xi_{i\alpha}\xi_{i\beta}, \xi_{i\chi}\xi_{i\chi}\xi_{i\alpha}) \tag{14}$$

• 9-moment:

$$(1, \xi_{i\alpha}, \xi_{i\alpha}\xi_{i\beta}, \xi_{i\chi}\xi_{i\chi}\xi_{i\alpha}, \xi_{i\chi}\xi_{i\chi}\xi_{i\eta}\xi_{i\eta})$$
 (15)

• 10-moment:

$$(1, \xi_{i\alpha}, \xi_{i\alpha}\xi_{i\beta}, \xi_{i\alpha}\xi_{i\beta}\xi_{i\gamma}) \tag{16}$$

• <u>11-moment</u>:

$$(1, \xi_{i\alpha}, \xi_{i\alpha}\xi_{i\beta}, \xi_{i\alpha}\xi_{i\beta}\xi_{i\gamma}, \xi_{i\gamma}\xi_{i\gamma}\xi_{in}\xi_{in}) \tag{17}$$

• 13-moment:

$$(1, \xi_{i\alpha}, \xi_{i\alpha}\xi_{i\beta}, \xi_{i\alpha}\xi_{i\beta}\xi_{i\gamma}, \xi_{i\gamma}\xi_{i\gamma}\xi_{i\alpha}\xi_{i\beta}) \tag{18}$$

The set of eight constraints (18) is the minimal configuration allowing to *accurately* simulate convective phenomena $(\Delta_2 = \Delta_3^{tr} = 0)$. Further accounting for constraints related to $M_{\alpha\beta\gamma}^{\rm MB}$ and $M_{\alpha\beta\chi\chi}^{\rm MB}$, one ends up with the 13-moment approach (18) which *exactly* leads to the Navier-Stokes-Fourier level of physics in the continuum regime.

2. Operability range based on the convergence of the root-finding algorithm and non-linear kinetic stabilization

Increasing the number of constraints automatically leads to better macroscopic properties. Nevertheless, this generally comes at the cost of a reduced operating range in terms of velocity and temperature fluctuations. This is explained by the fact that increasing the number of constraints puts more effort on the root-finding algorithm used for the computation of the numerical equilibrium. Depending on the type of algorithm considered (bisection, secant, Newton, etc), the robustness of the resulting LBM can be strongly impacted. Algorithms based on exact formulations of the Jacobian matrix lead to wider stability ranges, and we noticed that the larger the lattice size, the wider the stability domain of the LBM. Yet, a trade-off has to be made between lattice size and number of constraints in order to obtain an accurate, robust and efficient LBM.

In the early stage of this work, several lattices were studied (D2Q9, D2Q13, D2Q17, D2Q21, D2Q49, D2Q81) in combination with a large number of constraints, i.e., $M \in \{4,8,9,10,11,13\}$. In the context of supersonic flow simulations, and following the methodology proposed in our previous work⁶⁴, a good trade-off between accuracy, stability and efficiency was found with the D2Q21 lattice⁴² based on the EDF computed via M = 8 constraints (14) – the interested reader may refer to Appendix D for a brief summary of this preliminary study. In particular, this set of constraints ensures the correct macroscopic behavior related to convective phenomena. Regarding diffusive errors, they should remain as much as possible under $\varepsilon = 10\%$, where the deviation from macroscopic moments is computed through

$$\varepsilon = \frac{\left| M_{pq}^{\text{MB}} - M_{pq}^{eq} \right|}{M_{pq}^{\text{MB}}},\tag{19}$$

as originally proposed by Kornreich and Scalo⁶⁷. To illustrate this point, deviations obtained with the present LBM (D2Q21, M = 8 and reference temperature $T_0 = 0.7$) are compiled in Fig. 3 for two moments related to diffusive phenomena, namely, the third-order moment

$$M_{\text{rrr}}^{\text{MB}} = M_{30}^{\text{MB}} = \rho u_x (u_x^2 + 3T),$$
 (20)

and the trace of the fourth-order moment

$$M_{xx\alpha\alpha}^{\text{MB}} = M_{40}^{\text{MB}} + M_{22}^{\text{MB}} = 2\rho[(E+2T)u_x^2 + T(E+T)].$$
 (21)

One can observe that error levels remain under the 10% threshold for a large range of Mach numbers. In addition, by adapting the lattice in a discrete manner, it is confirmed that the root-finding solver can converge for even higher values of the Mach number while leading to acceptable deviations with respect to the targeted physics. More importantly, large overlapping zones are now present for several shifts of the D2Q21 lattice which would solve the problem encountered with polynomial equilibria, i.e., the need for large lattices to allow the transition between reference states.

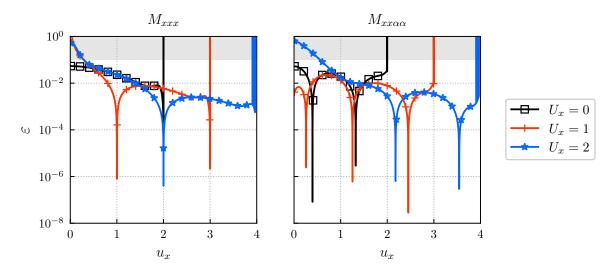


FIG. 3: Velocity and shift impact on macroscopic errors ε for the D2Q21 lattice with 8-moment approach and T=0.7. The flow propagates along the x-axis, and the grey zone starts at $\varepsilon=10\%$. The velocity shift induces a shift of the upper limit of the root-finding solver convergence in terms of velocity. This eventually leads to large stability domain overlaps between different shifted versions of the D2Q21 lattice.

Assuming that non-equilibrium phenomena remain negligible, the convergence of the root-finding solver can be considered as a necessary and (almost) sufficient condition for the stability of the present approach in either its static- or adaptive-state form. In this work, an improved version of the Newton-Raphson algorithm was used to further increase the convergence domain of the root-finding solver. It is based on Powell's Hybrid method – available in the GSL library⁶⁸ – that combines the fast convergence of Newton's approach with a gradient descent (see Chaps 6 and 7 in⁶⁹ for more details regarding this algorithm). Eventually, to further improve the stability in case of strong departure from equilibrium and/or due to under-resolved conditions, we propose to also include a non-linear stabilization technique that shares some similarities with flux limiters⁶⁴. Its main characteristics are briefly recalled in Section IV A 2.

III. COUPLING STRATEGIES FOR SHIFTED LBMS

In the previous section, the possibility to switch between different versions of the same lattice in a stable manner has been detailed. We now focus our discussion on the two main technicalities related to the coupling of different LB solvers: (1) when to switch between the two solvers, and (2) how to exchange the information at the interface between them. The former will first be tackled by discussing local criteria for the shift of velocity space discretization. The second issue will be dealt with investigating the different strategies for the reconstruction of missing populations at the interface between two states of the (same) velocity discretization. This discussion is conducted in the context of polyatomic gas flow simulations in which rotational (and vibrational) degrees of freedom are accounted for through a second set of populations g_i ^{5,64,70–73}, as discussed in Section IV A 1.

A. Criteria for lattice shifting

Hereafter, we focus on criteria that can be used to decide which version of the lattice better fits the physics of interest at a given node x and time t.

1. Breakdown criteria

In the literature dedicated to the coupling of LBMs with other kinetic based solvers, e.g., for rarefied gas flow simulations (DSMC 74,75 , DVMs 12,76,77 or high-order LBMs 78), valuable information is found regarding static and dynamic domain decomposition relying on particular criteria such as the breakdown of the continuum assumption.

In the static case, more advanced solvers are used close to walls in order to capture out-of-equilibrium effects, such as velocity and temperature jumps, which cannot be simulated by continuum based solvers (NSF or low-order LBMs), at least, for Knudsen numbers close to unity. The domain decomposition is then designed manually, as similarly done for mesh refinement. The latter approach assumes an a priori knowledge of domain portions related to out-of-equilibrium phenomena. When this information is unavailable, a dynamic domain decomposition criterion is necessary. Most breakdown criteria are based on the (local) Knudsen number, gradients of macroscopic quantities, or deviations with respect to (non)equilibrium moments/populations 11,83–87.

A criterion for the local shift of velocity stencils, as targeted in this paper, seems however more straightforward to formulate, as it is sufficient to formulate bounds on the macroscopic quantities of interest.

2. Criteria based on macroscopic quantities

In the context of numerical EDFs, it is possible to evaluate at the same time deviations from the macroscopic behavior of interest, as well as stability limits, through studies similar to those conducted in Fig. 3. This is the starting point for our search for adequate phase space transition criteria.

The first criterion one might think of is a dimensionless one, namely, the Mach number Ma = $u/\sqrt{\gamma_r T}$, with u the norm of the velocity vector u, and γ_r the specific heat ratio. Although this criterion is rather convenient, as it is based on a dimensionless quantity, it fails to reveal the true nature of instabilities. For example, a simulation based on the D2Q21-LBM with numerical equilibirum (M=8) shows that numerical stability is limited by a range of lattice-unit velocities rather than the Mach number. Indeed, assuming a uniform flow propagating along the x-axis at Ma = 1.85 with T = 0.7 ($\theta = 1$) and $\gamma_r = 5/3$, the root-finding solver becomes unstable for $u_x \ge 2$. By changing the value of T to 0.6 ($\theta = 1$), one obtains a higher stability limit Ma = 2 whereas the threshold remains the same for the velocity. Hence, the macroscopic velocity is in fact more appropriate than the Mach number to decide if the lattice must be locally adjusted.

The above experiment might lead to the conclusion that the Mach number upper limit can be increased arbitrarily by decreasing the reference temperature of a simulation. In practice, however, the temperature T is limited by the stability range of the root-finding solver. This observation could lead to the desire to adjust the reference temperature from a portion of the domain to another, just as it is done for the reference velocity of the lattice. However, temperature fluctuations remain sufficiently low in the conducted experiments ($T_{\rm max}/T_{\rm min} < 2$) so that it is not necessary to adjust the reference temperature through a phase space transition.

In the end, the criterion used to move from a lattice to one of its shifted version is

$$n - 0.5 < u_{\alpha} \le n + 0.5 \iff U_{\alpha} = n$$
 (22)

where $n \in \mathbb{Z}$. For the D2Q21-LBM based on the numerical EDF with M=8, the above intervals ensure that the previous and the updated lattices will share similar macroscopic deviations. This is justified, once again, through analyses that are conducted in Fig. 3 where error levels are almost identical for $U_x=0$ and 1 close to $u_x=0.5$ (the same goes for $U_x=1$ and 2 close to $u_x=1.5$). Taking the example of lattices considered in Fig. 1, we then end up with the lattice shifts $(U_x,U_y)=(0.0), (-1,0)$ and (1,1) for the following macroscopic conditions $(-0.5,-0.5)<(u_x,u_y)\le (0.5,0.5), (-1.5,-0.5)<(u_x,u_y)\le (-0.5,0.5)$ and $(0.5,0.5)<(u_x,u_y)\le (1.5,1.5)$, respectively.

Eventually, to reduce the number of interface cells, or the frequency of change of reference velocity, it can be useful to use velocity ranges of a width larger than 1 (e.g., a range [-1,1] for $U_{\alpha}=0$). This leads to overlapping ranges, and some cases of the local velocity u correspond to two or more reference velocities. In these cases, the choice of velocity shift U_{α} is dictated either by its history (to avoid changes of reference) or by the cell's neighborhood (to reduce the number of

interface cells). Such enlarged ranges can only be achieved with LBM models that are stable over a sufficiently large velocity range.

B. Population reconstruction strategies at shift interfaces

Now that criteria have been defined to allocate different velocity stencils to each part of the simulation domain, a proper algorithm for the transfer of information across the interface, between two areas with different stencils, must be defined. Hereafter, all reconstruction strategies take place during the streaming step, which is considered hereafter in a 'pull' manner (i.e., from the perspective of the cell receiving the streamed population) to ease our discussion without any loss of generality. In the conventional LB algorithm, a population can only be pulled from a location $x + c_{i\alpha}$ to the current node x if and only if it belongs to the same velocity discretization. Otherwize, the population is considered to be missing and a reconstruction step is then required, as already done, for example, in the context of boundary conditions.

1. Existing strategies

In first works on adaptive LBMs by Sun et al., missing populations are approximated by their equilibrium value^{37–41}. While it is computationally cheap and general, this method is limited by the fact that a higher number of discrete velocities is required to recover the correct physics, which is in contradiction with our goal to propose efficient adaptive LBMs.

The above reconstruction strategy was recently improved by computing post-collision populations through their moment space^{88,89}:

$$\mathscr{M}'\boldsymbol{h}^{*,'} = \mathscr{M}\boldsymbol{h}^*. \tag{23}$$

 $h^{*,'}$ is the vector of (missing) post-collision populations in the post-streaming velocity discretization, and

$$\mathbf{h}^* = \mathbf{h} - \mathcal{M}^{-1} \mathbf{S} \mathcal{M} (\mathbf{h} - \mathbf{h}^{eq}) \tag{24}$$

is the vector of (known) post-collision populations in the prestreaming velocity discretization. \mathcal{M} and S are the moment and relaxation matrices in the pre-streaming velocity discretization, whereas \mathcal{M}' is the moment matrix in the poststreaming one. This approach is the most expensive strategy to reconstruct missing populations since it requires the computation of *all* moments of $h_i = f_i$ or g_i . Even if the size of the moment space remains small for the most basic velocity discretizations, such as D2Q9, the number of floating point operations required by this reconstruction grows as V^2 , where V is the size of the lattice. In addition, the full set of moments is only defined in an unique manner for tensor-product-based lattices (D2Q9, D2Q25, D2Q49, D2Q81, etc), whereas additional steps are required to derive full moment sets for more compact lattices (D2Q13, D2Q17, D2Q21, etc).

One possible way to improve the efficiency would be to compute missing populations via their Hermite polynomial

expansion, as already done, e.g., for hybrid solvers (DVM-LBM) in the context of rarefied gas flow simulations 12,76,77. This was very recently proposed through the adoption of a standard (non-recursive) regularized approach on the place of the reconstruction in the moment space⁸⁸. This allowed Zipunova et al. to reduce the computational overhead by one order of magnitude⁹². This latter result is explained by the fact that standard regularization steps discard high-order moments to reconstruct populations, hence reducing both the number of floating point operations and memory consumption at the same time – as originally highlighted by Ladd and Verberg for standard LBMs⁹³. Even if the latter approach can be applied to more compact lattices, it is based on formulas derived in the context of quadrature-based LBMs, and consequently, it cannot be used, as it is, in the present quadraturefree formalism.

2. From Chapman-Enskog to Grad-type reconstructions

In order not to restrict ourselves to tensor-product based lattices, we compute post-collision populations through the decomposition

$$h_i^* = h_i^{eq} + (1 - 1/\tau_h)h_i^{neq}, \tag{25}$$

where the BGK operator is adopted for the sake of simplicity, and τ_h is the relaxation time corresponding to populations h_i . The interest reader may refer to Appendix E for its extension to variable Prandtl numbers.

For (quadrature-free) LBMs based on numerical EDFs, while h_i^{eq} can be computed through the root-finding algorithm with respect to the lattice of interest, h_i^{neq} is not directly available. One possible way to compute it is to rely on the CE expansion truncated at the first-order in Knudsen number⁶⁵:

$$h_i^{neq} \approx h_i^{(1),\text{CE}} = -\tau_h [\partial_t h_i^{eq} + \xi_{i\alpha} \partial_\alpha h_i^{eq}], \qquad (26)$$

which is the most general form of regularization steps^{58,90–92,94–96}, in the sense that it does not rely on any assumption regarding high-order moments or their relaxation frequency. Instead, it requires the computation of the space and time evolution of EDFs. This is achieved by evaluating space and time derivatives through standard approaches such as finite-difference (FD) approximations. This may strongly impact the accuracy of the transition strategy because errors at the level of populations might induce drastic discrepancies at the macroscopic level. Regarding the efficiency of this reconstruction, the computation of the time derivative requires the storage of equilibrium populations at previous time steps. Even in the most optimistic scenario (first-order Euler FD approximation), this strategy roughly doubles the memory consumption of the resulting LBM, leading to a decrease of parallel efficiency, especially in the context of GPU acceleration.

The last strategy considered in this work originates from the kinetic theory of gases, and is based on Grad's description of populations

$$h_i \approx h_i^{eq} + h_i^{(1),\text{Grad}} = h_i^{eq} (1 + \phi_h)$$
 (27)

where ϕ_h is a deviation that accounts for (small) non-equilibrium contributions of populations h_i . These deviations can either be computed in terms of Hermite coefficients^{97,98} or through the maximum entropy principle⁹⁹. In both cases, the same form is obtained for monatomic gases:

$$\phi_f = \frac{\sigma_{\alpha\beta}\overline{c}_{i\alpha}\overline{c}_{i\beta}}{2\rho T^2} + \frac{q_{\alpha}\overline{c}_{i\alpha}}{\rho C_p T^2} \left(\frac{\overline{c}_{i\chi}^2}{2T} - C_p\right), \tag{28}$$

where the traceless viscous stress tensor reads as

$$-\sigma_{\alpha\beta} = \mu[\partial_{\alpha}u_{\beta} + \partial_{\beta}u_{\alpha} - (2/D)\partial_{\chi}u_{\chi}\delta_{\alpha\beta}] \qquad (29)$$

and Fourier's heat flux is

$$q_{\alpha} = -\kappa \partial_{\alpha} T,\tag{30}$$

with $\bar{c}_{i\alpha} = c_{i\alpha} - u_{\alpha}$ shifted peculiar discrete velocities. $\mu = \rho v$, $\mu_b = (2/D - 1/C_v)\mu$, v and κ are the dynamic viscosity, bulk viscosity, kinematic viscosity and thermal conductivity coefficients. Regarding the polyatomic non-equilibrium correction imposed through population g_i , one possible formulation is

$$\phi_g = 2 \frac{q_\alpha \bar{c}_{i\alpha}}{\rho C_p}. (31)$$

The latter only impacts the definition of the heat flux, and it naturally results from Rykov's model for polyatomic gases when non-elastic contributions are neglected⁵.

Similarly to the reconstruction based on the CE expansion (26), this methodology is lattice-independent, and consequently, more flexible than the reconstruction through the moment space (23). In addition, while the (numerical) equilibrium part h_i^{eq} is computed via macroscopic quantities expressed in the lattice of interest, gradients are evaluated through standard finite-difference (FD) approximations. The reconstruction of missing information can then be done in an efficient and rather local manner, that is compliant with HPC architecture.

All of this makes Grad's approximation (27) a very appealing reconstruction technique from the theoretical and practical viewpoints. This strategy is therefore applied in the numerical section of the article.

V. NUMERICAL APPLICATIONS AND VALIDATION

A. Implementation details

1. Underlying LB scheme

In the context of LBMs, the DVBE (3) is numerically discretized using the very efficient collide-and-stream algorithm (4), which can be divided into two consecutive steps:

- Collision (here with the BGK approximation):

$$h_i^*(\boldsymbol{x},t) = h_i(\boldsymbol{x},t) - \frac{1}{\tau_h} \left(h_i - h_i^{eq} \right) (\boldsymbol{x},t), \qquad (32a)$$

- Streaming (pull):

$$h_i(\boldsymbol{x},t+1) = h_i^*(\boldsymbol{x} - \boldsymbol{c}_i,t), \qquad (32b)$$

where the latter step has been formulated, as usual for adaptive LBMS, from a "pull" perspective. 37-41,88,89,92. Here, a double distribution function (DDF) formulation of LBMs is used ($h_i = f_i$ or g_i) to account for internal degrees of freedom of molecules via g_i , hence, leading to a flexible specific heat ratio $\gamma_r^{5,64,70-73}$.

To allow transitions between shifted versions of the D2Q21 lattice, 8-constraint numerical EDFs (C29) are considered in the rest of the paper (see Appendix C for more details). Interestingly, the equilibrium of the second set of populations (g_i^{eq}) is not computed via the root-finding solver, but instead, it is obtained from its monatomic counterpart (f_i^{eq}) through

$$g_i^{eq} = (2C_v - D)T f_i^{eq},$$
 (33)

with the heat capacity at constant volume being $C_v = 1/(\gamma_r - 1)$. Consequently, the polyatomic behavior is obtained at a low cost in terms of floating point operations, but at the cost of doubled memory needs.

Due to the BGK approximation of the collision model, the above DDF-LBM is restricted to the simulation of flows with a unity Prandtl number, i.e., $Pr = \rho C_p v/\kappa = 1$. This can be corrected adopting a more advanced collision model, such as Shakhov's³ or Ryjkov's⁵. Both can be deduced from Grad's formulation (27) by discarding the term related to stresses in the definition of ϕ_f (28). More details about this extension can be found in Appendix E.

Eventually, Grad's reconstruction technique (27) will also be used as an extension to the compressible case of (regularized) initial and boundary conditions $^{100-102}$, using second-order FD approximations to approximate the viscous stress tensor $\sigma_{\alpha\beta}$ and the heat flux q_{α} . For boundary conditions, it is worth noting that one could also rely on the bounce-back or the extrapolation of non-equilibrium populations for the computation of $\sigma_{\alpha\beta}$ and q_{α} . Nevertheless, an extensive comparison of these approaches is out of the scope of this work.

2. Non-linear stabilization technique

By relying on numerical EDFs, the above collision models have been shown to be more stable than their polynomial counterparts for compressible flows⁶⁴. Yet, this is not sufficient to obtain stable simulations (1) in the low-viscosity regime, (2) for severely under-resolved conditions, and (3) when strong compressibility effects (shock waves) are encountered. Following best practices in the CFD community, one should rely on stabilization techniques that are able to accurately capture sharp gradients and discontinuities without suffering from Gibbs oscillations while keeping smooth regions of the flow intact^{47,103,104}. To that end, the kinetic stabilization methodology proposed in our previous work is adopted, in order to tackle both points in a fairly good (but not perfect) manner⁶⁴. The latter consists in locally evaluating the

departure from equilibrium through an approximation of the Knudsen number

$$\varepsilon_{\rm Kn} = \frac{1}{V} \sum_{i=0}^{V-1} \frac{|f_i - f_i^{eq}|}{f_i^{eq}},\tag{34}$$

which allows the distinction of all the features encountered during simulations. When $\varepsilon_{\rm Kn}>0.01$, the recovery of the proper macroscopic behavior is at risk, and dissipation must be locally added to damp phenomena related to departures from equilibrium (e.g., shockwaves) or Gibb's oscillations induced by under-resolved conditions. This simple yet powerful kinetic sensor is coupled with the common BGK collision operator through the dynamic relaxation time $\tau_f(\varepsilon_{\rm Kn})=\tau_f\alpha(\varepsilon_{\rm Kn})$. Interestingly, this stabilization mechanism can also be seen as a limiter for changes induced by the collision term. The interested reader may refer to the work by Gorban and Packwood (and therein references) for other types of nonequilibrium limiters 105 .

In addition to its compliance with parallelism paradigms (local and fast evaluation), this stabilization technique was shown to lead to stable and accurate simulations of the inviscid Sod shock tube, and viscous flows past a 2D airfoil and 3D sphere in the supersonic regime⁶⁴. Eventually, this stabilization technique barely depends on the chosen phase discretization, and is independent of the considered way of computing the equilibrium (polynomial or numerical). It is therefore a good candidate to further increase the stability of the proposed adaptive LBMs when needed be.

3. Algorithm overview

In summary, a time iteration of the proposed algorithm present itself as follows:

- Domain decomposition for the application of a local velocity space discretization (22)
- Computation of monatomic numerical EDFs f_i^{eq} (C29) based on the constraints (14)
- Inclusion of polyatomic contributions to numerical EDFs through g_i^{eq} (33)
- If needed, computation of Knudsen-dependent relaxation times based on the sensor (34)
- Computation of post-collision populations (32a)
- If the same lattice is used at x and $x c_i$ then the normal streaming step is applied (32b). Otherwise, missing post-collision populations h_i^* at x are reconstructed using Eq. (27), where macroscopic quantities and their gradients are evaluated at $x c_i$.

It is interesting to point out that, the present adaptive approach barely modifies the standard collide-and-stream algorithm and, most importantly, does not require any space interpolation. Extra steps consist in (1) the evaluation of the domain decomposition for the velocity discretization, and (2)

reconstruction of missing post-collision populations when lattices at x and $x - c_i$ differ.

The remainder of the paper is dedicated to the validation of the present approach, in terms of accuracy and robustness, for the simulation of linear and non-linear phenomena in the low-viscosity regime (Sections IV B and IV C respectively).

B. Preliminary investigations: Shifting impact on linear properties

It is first proposed to investigate the linear behavior of the present approach for a wide range of flow velocities. Usually, this is done via linear stability analyses^{43,47}, which can however not been carried out presently due to the numerical nature of the EDF. Alternatively, one can directly simulate the space-time evolution of small perturbations (shear, thermal and acoustic waves) that are superimposed to a uniform flow.

Hereafter, our adaptive formulation will be validated using the D2Q21 lattice based on the numerical EDF computed through M=8 constraints (C21)-(C28). For all considered tests, the heat capacity ratio, the reference temperature and density will be fixed to $\gamma_r=1.4$, $T_0=0.7$ and $\rho_0=1$. All of this is done in the inviscid context ($\nu=0$) to further highlight the accuracy and stability of the present approach. If not otherwise stated, reference data are obtained using the D2Q49 lattice based on the numerical EDF computed through M=13 constraints (C1)-(C10), which exactly recovers the NSF equations, and with the same parameters (γ_r , γ_r) = (1.4,0.7).

Due to the linear nature of the following flow configurations, the lattice self adjusts at the beginning of the simulation and does not change afterwards. It then restricts the reconstruction (27)-(31) to the initialization step, which highlights its interesting properties as an extended initial condition. All boundary conditions are periodic.

1. Shear wave

We first investigate the transport of a shear wave by an inviscid (v = 0) uniform mean flow. This wave corresponds to a small sinusoidal perturbation (in the transverse velocity field) that is superimposed to a uniform mean flow 106,107 :

$$\rho = \rho_0, u_x = u_0, u_y = A\sin(2\pi x/L_x), T = T_0, \tag{35}$$

where the perturbations' amplitude is A=0.001, the mean quantities being $(\rho_0, T_0)=(1,0.7)$, and the flow velocity u_0 is a parameter that is varied to evaluate the accuracy and robustness of the present approach in high-speed flow conditions. The simulation domain is quasi-one-dimensional, i.e. $[L_x \times L_y] = [100 \times 1]$, where L_α is the number of points in direction $\alpha = x$ or y.

In order to quantify the numerical dissipation and dispersion of the proposed approach, it is mandatory to *exactly* propagate the shear wave over the same distance for any value of the mean flow velocity u_0 . This is done by carefully choosing u_0 and the time $(t = Nt_c)$ at which results are compared, where

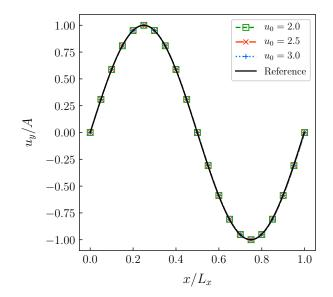


FIG. 4: Convection of a shear wave in an inviscid flow with a grid mesh composed of $L_x = 100$ points. Normalized transverse velocity fluctuations u_y/A are plotted after $t = 15t_c$ for three different flow velocities $u_0 = 2$, 2.5 and 3. Reference results correspond to the initial state for $u_0 = 0$ and $L_x = 500$ points.

the characteristic time is defined as $t_c = L_x/u_0$, and $N \in \mathbb{N}^*$. By taking $u_0 \in \{2.0, 2.5, 3.0\}$, it is possible to compare all results at $t = 15t_c$, which corresponds to an integer number of iterations for all values of u_0 (i.e., t = 750, 600 and 500 time iterations respectively).

Results are compared with a reference solution in Fig. 4. The overlap between simulation and reference data prove the excellent spectral properties (dispersion and dissipation of shear waves) of the present approach for the considered grid mesh $L_x = 100$. Quantitatively speaking, the numerical dissipation with respect to the reference velocity peak

$$v_{\text{num}} = \frac{|\max(u_y^{\text{ref}}) - \max(u_y)|}{\max(u_y^{\text{ref}})},$$
 (36)

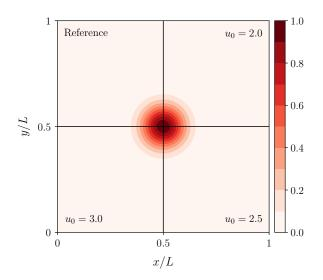
is 0.3%, 0.9% and 0.7% for $u_0 = 2$, 2.5 and 3 respectively.

Entropy spot

The linear properties of our approach are further investigated through the transport of an (inviscid) entropy spot. The latter is initialized as a (Gaussian) hot spot which is superimposed to a uniform velocity mean flow at constant pressure. Such an initial state was proposed by Fabre et al. ¹⁰⁸, and recently investigated in the context of hybrid LBMs ¹⁰⁹:

$$\rho = \rho_0[1 - A\exp(-r^2)], T = T_0[1 + A\exp(-r^2)],$$
 (37)

with $u_x = u_0$, $u_y = 0$, $\rho_0 = 1$, $T_0 = 0.7$, A = 0.001, and $r^2 = [(x - x_c)^2 + (y - y_c)^2]/R^2$ where (x_c, y_c) are the coordinates



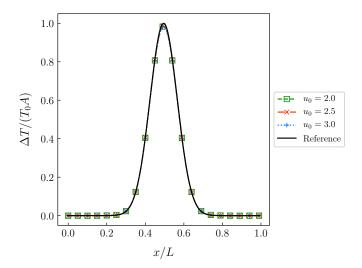


FIG. 5: Convection of an entropy spot in an inviscid flow with a grid mesh composed of L=100 points in each direction: global view and slice along the *x*-axis (from left to right). Normalized temperature fluctuations $\Delta T/(AT_0)$ are plotted at $t=15t_c$ for three different flow velocities $u_0=2$, 2.5 and 3. Reference results correspond to the initial state based on a mesh composed of L=100 and 500 points for the global view and the slice respectively. The numerical dissipation with respect to the theoretical temperature peak is 1.2%, 0.9% and 1.2% for $u_0=2$, 2.5 and 3 respectively.

of the hot spot center, R = L/10 is related to the spot width, and L is the characteristic length of the simulation domain. In addition to the evaluation of the spectral properties (dispersion and dissipation) related to thermal waves, this benchmark test allows us to further quantify possible isotropy issues induced by our approach.

Here, the entropy spot is convected using $u_0 = 2$, 2.5 and 3, the latter allowing a proper comparison of the temperature fields at $t = 15t_c$, as for the previous testcase. Results are compiled in Fig. 5 for a relatively coarse mesh: $L_x = L_y = L = 100$ points, leading to a full width at half height of 2R = 20 points. All configurations prove that the present approach can transport small thermal fluctuations over long distances at the correct speed (negligible dispersion error), with only little loss of information (about 1% of the peak amplitude for all configurations), while keeping the isotropic nature of the temperature field.

3. Acoustic pulse

The last of these linear testcases deals with the generation and propagation of (isentropic) acoustic waves. The latter are induced by a (small) pressure disturbance that is superimposed to a mean velocity flow field:

$$P = P_0[1 + A \exp(-r^2)], u_x = u_0, u_y = 0$$
 (38a)

where the density and temperature flow fields are computed via Laplace's law, i.e.,

$$\rho = \rho_0 (P/P_0)^{1/\gamma_r}, T = T_0 (\rho/\rho_0)^{\gamma_r - 1},$$
 (38b)

with $P_0 = \rho_0 T_0$. In addition to being convected by the mean flow velocity, this perturbation evolves over time and space.

Hence, the comparison of the pressure field at the same physical time for various values of u_0 is not as straightforward as before. We then propose to recenter the pressure field around (x_c, y_c) after a fixed number of iterations, so that, we will still be able to quantify numerical dissipation and dispersion of the proposed approach.

Corresponding results are plotted in Fig. 6, for three mean velocities ($u_0 = 0.3$, 1.6 and 2.9). This is done after 30 iterations which corresponds to $t/t_c \approx 0.297$ where the acoustic characteristic time is defined as $t_c = L/\sqrt{\gamma_r T_0}$ and $L_x = L_y = L = 100$ points. The different pressure flow fields confirm the very good isotropic dispersion properties of our approach, and the pressure profiles further highlight its low numerical dissipation property.

C. Further validation: Shifting impact on non-linear phenomena

In the above section, it was shown that, in the linear regime, it is possible to extend the stability domain of our compressible DDF-LBM by adjusting the lattice to the local velocity field. To further validate the adaptive reconstruction of missing post-collision populations, we then propose to move towards more complex testcases, that include non-linearities, such as shock waves.

In the following, the kinetic sensor (34) is used to reduce the generation of spurious Gibbs oscillations induced by discontinuities, and which are more prominent in under-resolved conditions and/or in the inviscid regime. All initial and boundary conditions are based on Grad's reconstruction (27)-(31), where second-order FD approximations are used for the computation of $\sigma_{\alpha\beta}$ and q_{α} .

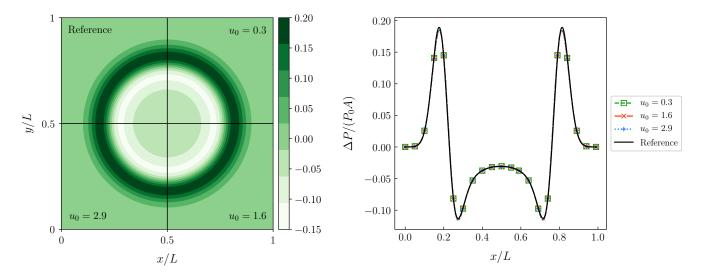


FIG. 6: Convection of an acoustic pulse in an inviscid flow with a grid mesh composed of L=100 points in each direction: global view (left) and slice along the *x*-axis (right). Normalized pressure fluctuations $\Delta P/(AP_0)$ are plotted after 30 time iterations for four different flow velocities $u_0=0$, 1.3, 2.6 and 3.9. Data corresponding to the latter three simulation has been recentered to ease to comparison with the reference state. Reference results correspond to $u_0=0$, and are based on a mesh composed of L=100 and 500 points for the global view and the slice respectively.

1. Sod shock tube

To assess the ability of the proposed solver to deal with highly compressible phenomena, we first consider a 1-D Riemann problem commonly referred to as Sod's shock tube ¹¹³. In its most popular form, it consists of a 1-D simulation domain initially divided into two sub-domains with different densities and temperatures, i.e.,

$$(\rho_L/\rho_R, T_L/T_R) = (8, 1.25)$$
 (39)

with $(\rho_R, T_R) = (1, T_0)$ and $u_x = u_y = 0$.

For this particular configuration, the discontinuities in the macroscopic fields lead to the generation and propagation of three different waves, namely, the rarefaction wave, the contact discontinuity and the shock wave¹¹³. The rarefaction wave propagates towards the high-density region of the simulation domain and induces smooth variations of density, temperature and velocity fields. On the contrary, both the contact discontinuity and the shock wave propagate towards the low-density region and lead to discontinuous macroscopic fields, with the exception of the (normal) velocity and pressure fields which remain constant at the contact discontinuity.

Hereafter, we investigate the ability of our adaptive LBM to accurately reproduce the above features in the vanishing viscosity limit (v = 0), using a quasi-1D simulation domain $[L_x \times L_y] = [500 \times 1]$. More precisely, we focus our attention on the impact of static and dynamic phase space transitions on discontinuities. Corresponding results are complied in Fig. 7 for three different configurations: (1) no shift $U_x = 0$, static shift $U_x = 1$ for $x \in [L/2, 3L/4]$, and (3) dynamic shift based on our criterion (22).

Interestingly, all waves are properly generated and correctly evolve over time and space. The static configuration proves that discontinuities can travel through phase space transitions without generating high-amplitude spurious waves. This validates our reconstruction strategy (27)-(31). In addition, the dynamic configuration shows how the transition follows the velocity field, as well as, its (almost) negligible impact on the macroscopic flow fields. It is also worth noting that boundary conditions based on Grad's reconstruction (27)-(31) do not generate spurious oscillations and lead to accurate results. Eventually, only the contact discontinuity is overdissipated. This can be easily corrected by either increasing the mesh resolution, or by fine tuning our sensor –as usually done for LBMs based on shock-capturing techniques¹¹⁴.

2. Riemann 2D configuration

While the ability of our adaptive approach to cope with non-linearities has been proven in the 1D case, hereafter, we further intend to validate it against a 2D Riemann problem. The latter corresponds to four 1D Riemann problems (or Sod shock tubes) that are initialized by dividing the simulation domain into four quadrants. Depending on the density, pressure and velocity conditions imposed for each quadrant, a large panel of compressible phenomena arise at quadrant interfaces, and especially in the vicinity of the simulation domain center.

These phenomena were extensively studied in several seminal works (Schulz-Rinne et al. 110, Lax and Lui 111, Kurganov and Tadmor 112, etc). Based on the latter works, we focus our attention on the configuration depicted in Table. I. This benchmark test is of particular interest to validate adaptive transitions of phase space due to the complex interplay occurring between all waves.

Generally speaking, several features/phenomena are ex-

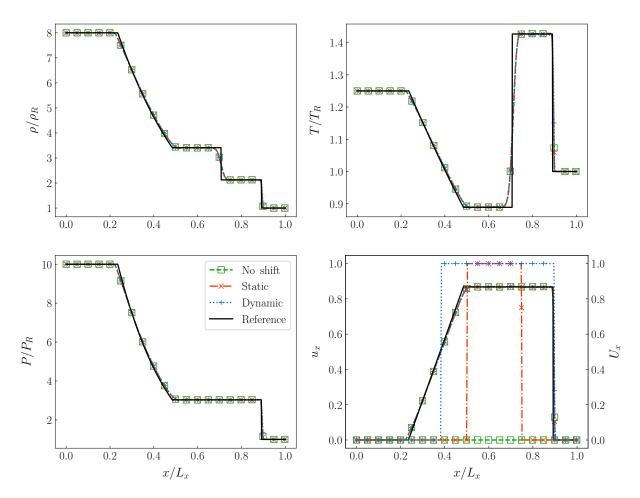


FIG. 7: Comparison of different fields (density ρ , temperature T, pressure P, velocity u_x) against exact solution of the Sod shock tube configuration. The spatial evolution of the shift (U_x) is superimposed to the velocity field u_x The two configurations 'No Shift' and 'Static' corresponds to a fixed shift $U_x = 0$ for $0 \le x \le L$, and $U_x = 1$ for $L/2 \le x \le 3L/4$ respectively. The 'Dynamic' configuration corresponds to our adaptive approach based on the criterion (22) with $n_0 = 0.51$.

$\rho^{[2]}=1$	$\rho^{[1]} = 0.513$
$u_x^{[2]} = 0.7276$	$u_x^{[1]} = 0$
$u_y^{[2]}=0$	$u_y^{[1]} = 0$
$P^{[2]}=1$	$P^{[1]} = 0.4$
$ ho^{[3]}=0.8$	$oldsymbol{ ho}^{[4]}=1$
$u_x^{[3]}=0$	$u_x^{[4]} = 0$
$u_y^{[3]}=0$	$u_y^{[4]} = 0.7276$
$P^{[3]}=1$	$P^{[4]}=1$

TABLE I: Initialisation of each quadrant [q] of the simulation domain $(q \in [1,4])$. This setup was proposed in previous works, and it corresponds to configurations F^{110} , and $12^{111,112}$ respectively.

pected when simulating this particular 2D Riemann problem. First, the initial state is symmetric with respect to the diago-

nal axis (x = y), hence, it can be supposed that macroscopic fields will keep this symmetry property. Second, quadrants [2] and [4] show velocities (u_x and u_y respectively) higher than 0.5, whereas other quadrants ([1] and [3]) are initialized with a flow at rest. Consequently, it is guaranteed that at least three versions of the D2Q21 lattice will coexist in the following simulation: $(U_x, U_y) = (0,0)$, (1,0), and (0,1). Third, all quadrants but [1] share the same pressure field, and have identical perpendicular velocities at the quadrant interfaces, which implies that contact discontinuities are to be expected at these interfaces. Eventually, more complex calculations show that two shock waves form at interfaces with quadrant [1], and they propagate towards the upper right corner of the simulation domain. Doing so, they interact with each other, and generate a complex pattern in this part of the simulation domain. The latter pattern further forces contact discontinuities to roll up into a pair of vortices inside the third quadrant 110-112.

Hereafter, the above Riemann 2D problem is simulated in a domain $[L_x \times L_y]$ using three grid mesh resolution: $L_x = L_y = L = 200$, 500, and 1000. The coarsest and finest meshes are used to quantify the robustness of our approach

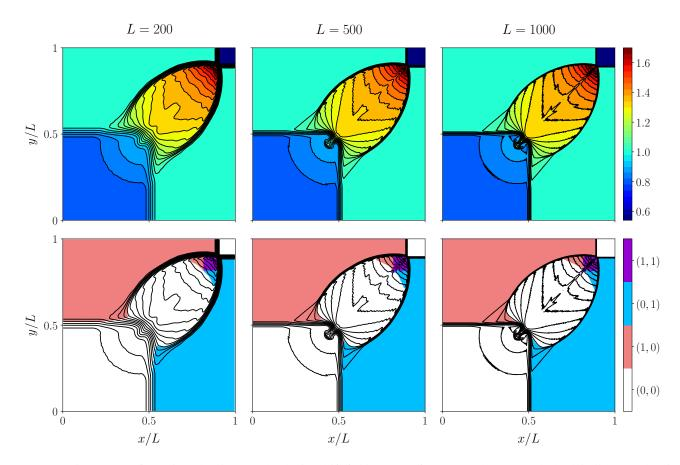


FIG. 8: 2D Riemann configuration: density ρ and velocity shift fields U_x , U_y (from top to bottom). Black plain lines are density iso-contours: 30 equally-spaced levels in the density interval $\rho \in [0.54\ 1.7]$ following the instructions provided by Schulz-Rinne et al. 110. The most common features of the flow match results obtained by previous works 110–112. For the sake of clarity, only positive velocity shifts are plotted.

in under- and well-resolved conditions, whereas the intermediate case is typical of mesh resolution encountered in the literature 115. The post-processing proposed in the latter work is also adopted hereafter, i.e., only half of the simulation domain is plotted. Density ρ and velocity shifts (U_x, U_y) fields are compiled in Fig. 8 for the three grid mesh resolutions.

Interestingly, the above-mentioned features are well recovered (symmetry, complex flow patterns), even if contact discontinuities and the related 'mushroom'-shaped dipole are generally over-dissipated -as it was already the case for the Sod chock tube. Nevertheless, by increasing the mesh resolution, finer structures appear close to (x, y) = (L/2, L/2) and inside the complex pattern induced by the interplay between the two shock waves. All of this favorably compares with previous studies 110–112,115, even if high-frequency oscillations are visible in the first quadrant. Since the present approach shows low numerical dissipation levels (as proved by results presented in Section IV B), this suggests that our stabilization strategy is too naive. It would then benefit from fine tuning (i) to better damp these high-frequency waves, as well as, (ii) to decrease the unnecessary amount of artificial viscosity that impacts the growth of the 'mushroom'-shaped dipole.

Regarding phase space transitions, it is interesting to note

that they accurately follow the shock waves –and the complex pattern generated by the latter– in their propagation towards the upper right side of the simulation domain. Velocity flow conditions also generate a new phase space, which is based on the shift (1,1), upstream the intersection between the two shock waves. Even though they are not plotted for the sake of clarity, it is worth noting that three negative shifts also appear inside the dipole when the mesh resolution is increased: $(U_x, U_y) = (-1,0), (0,-1), \text{ and } (-1,-1).$

These simulation results confirm the viability of our approach for interpolation-free adaptive LBMs in the context of high-speed compressible flow simulations.

V. CONCLUSION

Since the introduction of adaptive stencils in the LB context, no interpolation-free formulation has been proposed in the literature. Knowing that space interpolations are computationally expensive, potentially prone to anisotropy issues (depending on the considered stencil for interpolation points), and deteriorate the parallel efficiency of the solver, it seems appropriate to propose a solution to this issue. In this context,

the present work aims at proving the viability of interpolationfree adaptive LBMs for high-speed compressible flow simulations

The latter formulation leads to a series of new restrictions and challenges to realize the transition between two phase spaces in a stable and accurate manner. In the context of LBMs based on polynomial equilibrium distribution functions (EDFs), we investigated both points through linear stability analyses of tensor-product based lattices. As a striking result, the overlap of stability domains is only possible for DdQq^d lattices with $q \geq 9$ (i.e., $\xi_{i\alpha} \in \{0, \pm 1, \pm 2, \pm 3, \pm 4\}$). Obviously, this type of adaptive LBMs has only little interest in practice. Alternatively, LBMs based on numerical EDFs are more flexible due to their quadrature-free nature, and they show interesting stability properties for more compact lattices, and notably, the D2Q21 lattice.

To couple the two shifted versions of the solver, one must answer the following questions: (1) when to switch between the two solvers, and (2) how to exchange the information at the interface between them. To tackle the former issue, we explored a number of solutions based on either already existing, or new switching criteria. In the end, it is proposed to locally adjust the lattice depending on velocity fluctuations, in accordance with the original formulation of adaptive LBMs, and stability ranges of numerical EDFs. Regarding the transfer of information at phase space transitions, missing populations are recontructed through their equilibrium and non-equilibrium contributions. While the EDF can be easily computed for both polynomial and numerical approaches, the non-equilibrium part cannot be obtained in a straightforward manner for the latter case. Two (regularized) approaches are proposed to compute it, i.e., Chapman-Enskog's and Grad's formulations. The former relies on the space-time evolution of EDFs, and requires their storage at previous time step(s), which is not suitable from the point of view of memory consumption. On the contrary, Grad's approach is a generalization of already existing regularized approaches which here assumes that non-equilibrium contributions are proportional to EDFs and diffusive fluxes (viscous stress tensor and heat flux). Ultimately, this provides an efficient, on-the-fly reconstruction strategy that can be applied to both polynomial and numerical EDFs.

To account for internal degrees of freedom –mandatory for the simulation of polyatomic gas flows– the above interpolation-free strategy is build on top of a double-distribution-function formulation (DDF-LBM). Following the methodology provided in 64, the D2Q21 lattice is coupled with a numerical EDF based on all convective constraints (8 moments in 2D) in order to obtain a purely LB solver that offers a good trade-off between accuracy, efficiency and stability. In case better stability is required, we further propose to locally adjust the kinematic viscosity depending on the departure of populations from their equilibrium state, which shares similarities with shock capturing techniques and flux limiters.

The above DDF-LBM is validated in the low viscosity regime through several benchmark tests of increasing complexity. The first three tests aim at assessing the accuracy and stability of the present approach in the linear regime through the transport of shear, thermal and acoustic disturbances. They confirm the excellent numerical properties (low dispersion and dissipation) of our approach even for very high flow velocities ($||u|| \leq 3$). The last two are far more challenging as they include the generation and propagation of strong non-linear phenomena. The first one is based on Sod shock tube test, and it is used to check the ability of our adaptive strategy to handle discontinuities in both a static and dynamic manner. The last test consists in a 2D Riemann problem that involves a complex interplay of waves, and which is perfect to assess the dynamic behavior of our interpolation-free strategy. This test shows that our adaptive approach is also able to accurately handle non-linearities and patterns induced by their interplay.

Interestingly, we observed that our reconstruction strategy can also be used as extended initial and boundary conditions. As future work, in-depth comparisons should be conducted in order to quantify their benefits and limitations as compared to already existing methods. Eventually, the reconstruction of missing populations on interfaces can also be used to propose new LB collision models. In this case, pre-collision populations are replaced by their regularized counterpart on each cell and at every time step. This idea will be explored in future works.

ACKNOWLEDGMENTS

The authors received no financial support for the research, authorship, and/or publication of this article.

DATA AVAILABILITY

The data that support the findings of this study are available from the corresponding author upon reasonable request.

Appendix A: Approximation of the Maxwellian in a given reference frame

In the seminal work by Grad⁹⁷, velocity distribution functions are quantities that propagate at a temperature-normalized peculiar velocity

$$\xi_{\alpha} = (c_{\alpha} - u_{\alpha})/\sqrt{\theta} \iff c_{\alpha} = \xi_{\alpha}\sqrt{\theta} + u_{\alpha}, \quad (A1)$$

which is the continuous counterpart of Eq. (5). Both formulas correspond to a change of reference frame that leads to a Galilean and temperature invariant description of velocity distribution functions (resp. populations). In other words, by working with populations that propagate at a speed c_{α} (resp. $c_{i\alpha}$), macroscopic errors emerging from the approximation of the Maxwellian (e.g., Hermite polynomial expansion, numerical equilibrium, etc) boil down to zero, even for strong deviations from the reference state $(u, \theta) = (0, 1)$.

In the discrete case, one can prove it by comparing the values of moments computed via discrete EDFs with those of

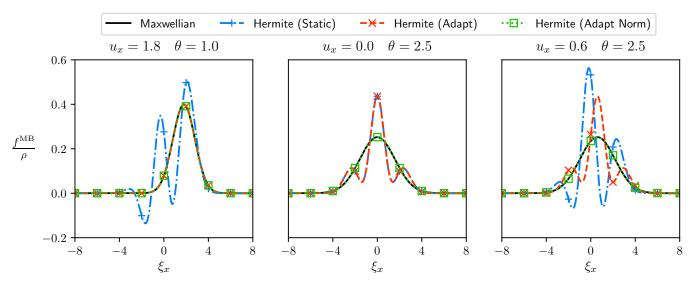


FIG. 9: Comparison of the Maxwellian with three Hermite polynomial expansion truncated at order 4. The static, adaptive and normalized adaptive expansions are based on Hermite, central Hermite, and θ -normalized central Hermite moments respectively. Only the latter set of moments lead to an error-free approximation of the Maxwellian, whereas the adaptive configuration shows θ -dependent errors. The static configuration suffers from both u- and θ -dependent errors.

the Maxwellian, for different values of the macroscopic velocity u_{α} and θ (see Section IIC2, Appendix D as well as Refs. 43,64,67,73). Hereafter, we will focus on an elegant alternative way to achieve the same goal in the continuous case by simply comparing the shape of the Maxwellian with its Hermite polynomial expansion. The latter relies on the fact that moments are quantitative measures related to the shape of a probability distribution function. Hence, distribution functions with a similar shape will have similar moments and vice versa.

With this aim in mind, let us first recall some basics about the polynomial expansion of the Maxwellian for a given reference frame. By definition, the Maxwell-Boltzmann EDF reads as

$$f^{\text{MB}}(\boldsymbol{x},\boldsymbol{\xi},t) = \frac{\rho}{(2\pi\theta)^{d/2}} \exp\left[-\frac{(\boldsymbol{\xi}-\boldsymbol{u})^2}{2\theta}\right], \quad (A2)$$

and its Hermite polynomial expansion (truncated at order N) is expressed as 14,15,97

$$f^{\mathrm{MB},N}(\boldsymbol{x},\boldsymbol{\xi},t) = \frac{\rho}{\theta^{d/2}} w(\boldsymbol{\eta}) \sum_{n=0}^{N} \frac{1}{n!} a_{\mathrm{MB}}^{(n)}(\boldsymbol{x},t) : \mathcal{H}^{(n)}(\boldsymbol{\eta}). \tag{A3}$$

 $\mathscr{H}^{(n)}$ are Hermite polynomials at order n computed via η_{α} ($\alpha=x$ or y in 2D) which is a quantity yet to be defined. $a_{\mathrm{MB}}^{(n)}$ are Hermite coefficients normalized by the density ρ , i.e.,

$$a_{\mathrm{MB}}^{(n)}(\boldsymbol{x},t) = \frac{1}{\rho} \int f^{\mathrm{MB}}(\boldsymbol{x},\boldsymbol{\xi},t) \mathcal{H}^{(n)}(\boldsymbol{\eta}) \, \mathrm{d}\boldsymbol{\eta}. \tag{A4}$$

In Eq. (A3), ":" further stands for Frobenius inner product also known as full tensor contraction, and w is the weight function

$$w(\boldsymbol{\eta}) = \frac{1}{(2\pi)^{d/2}} \exp\left(-\eta^2/2\right) \tag{A5}$$

used for the Gauss-Hermite quadrature. Several definitions of η_{α} exist depending on the reference frame considered ¹⁶. For a reference frame at rest, $\eta_{\alpha} = \xi_{\alpha}$ and $a_{\rm MB}^{(n)}$ is a Hermite moment of the Maxwellian, whereas in the co-moving reference frame, $\eta_{\alpha} = \xi_{\alpha} - u_{\alpha}$ and $a_{\rm MB}^{(n)}$ is now a central Hermite moment ^{59,96,116}. In the most general case, the weight function further accounts for temperature variations through $\eta_{\alpha} = (\xi_{\alpha} - u_{\alpha})/\sqrt{\theta}$, hence leading to

$$w = \frac{\theta^{d/2}}{\rho} f^{\text{MB}}.$$
 (A6)

Here, polynomial coefficients are central Hermite moments normalized by the temperature, and they satisfy the elegant mathematical property of all being null but the zeroth-order term 97,106,117 – central Hermite moments only share the same property in the isothermal case. Consequently, $a_{\rm MB}^{(n)}$ are velocity- and temperature-independent, whereas for $\eta_{\alpha}=\xi_{\alpha}-u_{\alpha}$, they will depend on temperature variations. For a reference frame at rest, these moments will finally depend on both velocity and temperature variations.

This behavior is illustrated in Fig. 9, where the Maxwellian and its three Hermite polynomial expansions are plotted in the 1D case. These polynomial expansions are done based on Hermite (static), central Hermite (adapt), and θ -normalized central Hermite moments (adapt norm). All of them include terms up to N=4, which is the minimal configuration to recover the macroscopic behavior of the compressible Navier-Stokes-Fourier equations ^{14,15,97}. As expected, the static configuration shows errors when the operating point is far from the reference state $(u,\theta)=(0,1)$. In addition, describing the Maxwellian in terms of central Hermite moments prevents any velocity-dependent mismatch, but it cannot correct errors induced by temperature variation. In the end, accounting for

velocity and temperature variations in the propagation speed is the only way to obtain an error-free approximation of the Maxwellian, and consequently, the correct macroscopic behavior.

Appendix B: Linear stability analysis in a nutshell

For non-linear systems of equations, this approach consists of introducing a perturbation into the linearized version of the considered system of equations in a fully periodic domain, then following its time evolution^{45,47}. In the context of LB solvers, under the assumption of a linear regime, one can approximate the field though a first-order Taylor-McLaurin expansion:

$$f_i \approx \overline{f}_i + f'_i$$
. (B1)

Introducing this expansion into the target discrete system of equations one recovers the discrete linearized equations for the perturbation.

Given that the topic has been thoroughly treated in the literature 43,49-56,58,59,114,118-125, details and derivation of the final equations will be omitted. As an example, the linearization of the BGK-LBE leads to

$$f_i'(\boldsymbol{x} + \boldsymbol{\xi}_i, t + 1) = \left[\delta_{ij} \left(1 - \frac{1}{\tau} \right) + \frac{1}{\tau} J_{ij}^{eq} \right] f_j'(\boldsymbol{x}, t). \quad (B2)$$

where $J_{ij}^{eq}=\partial f_i^{eq}/\partial f_j$ is the Jacobian matrix of the EDF that is evaluated at $f_j=\overline{f}_j$. For a detailed derivation of these Jacobians, interested readers are referred to 43,54,55,58,59,122,123,125 . Introducing the standing waves (wave number $k\in\mathbb{R}$ and time frequency $\omega\in\mathbb{C}$) into the linearized discrete time evolution equation

$$f'_{j} = F'_{j} \exp(i\omega t - \boldsymbol{k} \cdot \boldsymbol{x}),$$
 (B3)

one obtains a system of equations, through which the time-amplification factor of the perturbation $[\exp[i\omega])$ can be obtained for different wave numbers k. In order for the system to be linearly stable for the chosen set of parameters, i.e. velocity, temperature and non-dimensional viscosity, the real component of $\exp[i\omega]$ must remain negative for all possible values of k.

For all stability domains presented in Section IIB, the 1D wave number space $k \in [0, \pi]$ is discretized using a resolution of 100 points, i.e. $\Delta k_x = \pi/100$. The 1D assumption is justified by the fact that in either 2D or 3D, more waves

are evolving in the Fourier space, hence, leading to more (unstable) couplings between modes. Consequently, the stability domain of a 1D model can usually be considered as a good approximation for the upper limit of stability domains in either 2D or $3D^{125}$.

Appendix C: Detailed description of numerical equilibria

1. Exact formulation for polyatomic gases

For LBMs to fully recover the macroscopic behavior of NSF equations, the discrete EDF must mimick up to the (trace of the) fourth-order moment of the Maxwellian. In the bidimensional case, it should then satisfy the following 13 constraints:

$$G_0 = \sum_i f_i^{eq} - \rho, \tag{C1}$$

$$G_{1,x} = \sum_{i} f_i^{eq} \xi_{ix} - \rho u_x, \tag{C2}$$

$$G_{1,y} = \sum_{i} f_i^{eq} \xi_{iy} - \rho u_y, \tag{C3}$$

$$G_{2,xx} = \sum_{i} f_i^{eq} \xi_{ix}^2 - \rho(u_x^2 + T),$$
 (C4)

$$G_{2,xy} = \sum_{i} f_i^{eq} \xi_{ix} \xi_{iy} - \rho u_x u_y, \tag{C5}$$

$$G_{2,yy} = \sum_{i} f_i^{eq} \xi_{iy}^2 - \rho(u_y^2 + T),$$
 (C6)

$$G_{3,xxx} = \sum_{i} f_i^{eq} \xi_{ix}^3 - \rho u_x (u_x^2 + 3T), \tag{C7}$$

$$G_{3,xxy} = \sum_{i} f_{i}^{eq} \xi_{ix}^{2} \xi_{iy} - \rho (u_{x}^{2} + T) u_{y},$$
 (C8)

$$G_{3,xyy} = \sum_{i} f_i^{eq} \xi_{ix} \xi_{iy}^2 - \rho u_x (u_y^2 + T),$$
 (C9)

$$G_{3,yyy} = \sum_{i} f_i^{eq} \xi_{iy}^3 - \rho u_y(u_y^2 + 3T), \tag{C10}$$

$$G_{4,xx\alpha\alpha} = \sum_i f_i^{eq} \xi_{ix}^2 \xi_{i\alpha}^2 - 2\rho [(E+2T)u_x^2 + (E+T)T], \eqno(C11)$$

 $G_{4,xy\alpha\alpha} = \sum_{i} f_i^{eq} \xi_{ix} \xi_{iy} \xi_{i\alpha}^2 - 2\rho [(E+2T)u_x u_y], \qquad (C12)$

$$G_{4,yy\alpha\alpha} = \sum_{i} f_{i}^{eq} \xi_{iy}^{2} \xi_{i\alpha}^{2} - 2\rho [(E+2T)u_{y}^{2} + (E+T)T],$$
 (C13)

where the repetition of (Greek) indices stands for Einstein's summation rule on geometrical coordinates, e.g., $\xi_{i\alpha}^2 = \xi_{ix}^2 + \xi_{ix}^2$.

The above constraints (C1)-(C13) are then used for the computation of the numerical equilibrium

$$f_{i}^{eq} = \rho \exp \left[-\left(1 + \lambda_{0} + \left\{ \lambda_{1,x} \xi_{ix} + \lambda_{1,y} \xi_{iy} \right\} + \left\{ \lambda_{2,xx} \xi_{ix}^{2} + \lambda_{2,xy} \xi_{ix} \xi_{iy} + \lambda_{2,yy} \xi_{iy}^{2} \right\} \right. \\ \left. + \left\{ \lambda_{3,xxy} \xi_{ix}^{2} \xi_{iy} + \lambda_{3,xyy} \xi_{ix} \xi_{iy}^{2} + \lambda_{3,yyy} \xi_{iy}^{3} \right\} + \left\{ \lambda_{4,xx} \xi_{ix}^{2} \xi_{i\alpha}^{2} + \lambda_{4,xy} \xi_{ix} \xi_{iy} \xi_{i\alpha}^{2} + \lambda_{4,yy} \xi_{iy}^{2} \xi_{i\alpha}^{2} \right\} \right) \right], \tag{C14}$$

In addition, it is important to understand that populations f_i do not account for extra internal degrees of freedom (rotational and vibrational). Hence, the total energy used in the above constraints is defined as $2E = u_x^2 + u_y^2 + DT$, and D = 2. To further model polyatomic gases, one can rely on the double distribution function framework for which a second set of populations g_i is used to impose the correct specific heat ratio γ_r . While populations f_i transfer the monatomic information to g_i through g_i^{eq} (33), the feedback from g_i to f_i is implicit (i.e., no forcing term is used in the collision of f_i), and it occurs in the computation of the temperature

$$T = \frac{1}{2\rho C_{\nu}} \left[\sum_{i} (\xi_{i\alpha}^{2} f_{i} + g_{i}) - \rho u_{\alpha}^{2} \right]$$
 (C15)

with $C_v = 1/(\gamma_r - 1)$ being the polyatomic heat capacity at constant volume. This "polyatomic" temperature is then injected in the constraints (C1)-(C13) that are used for the computation of f_i^{eq} (C14), hence, closing the loop.

The latter methodology allows the user to compute f_i^{eq} in a numerical manner, i.e., even if the system (C1)-(C13) does not have an analytical solution. The resulting LBM is then freed from the very constraining quadrature rules that impose a minimal lattice size to recover a macroscopic behavior of interest. Nevertheless, the user must cautiously choose the convergence criterion of the root-finding algorithm. If not, conservation issues will appear because the constraints will not be correctly imposed. In the end, it is sufficient to impose a convergence criterion of 10^{-12} , which leads to constraint errors that oscillates around 10^{-14} , i.e., close to machine precision.

2. Reduced models

For both DVMs and LBMs, numerical equilibria were first based on constraints corresponding to the conservation of mass, momentum, and energy. In the bidimensional case, this corresponds to the following set of *four* constraints

$$G_0 = \sum_{i} f_i^{eq} - \rho, \qquad (C16)$$

$$G_{1,x} = \sum_{i} f_i^{eq} \xi_{ix} - \rho u_x,$$
 (C17)

$$G_{1,y} = \sum_{i} f_{i}^{eq} \xi_{iy} - \rho u_{y},$$
 (C18)

$$G_{2,\alpha\alpha} = \sum_{i} f_i^{eq} \xi_{i\alpha}^2 - 2\rho E. \tag{C19}$$

The latter are then used to compute the numerical equilibrium

$$f_i^{eq} = \rho \exp\left[-\left(1 + \lambda_0 + \left\{\lambda_{1,x}\xi_{ix} + \lambda_{1,y}\xi_{iy}\right\} + \lambda_{2,\alpha\alpha}\xi_{i\alpha}^2\right)\right]. \tag{C20}$$

Even if this methodology reduces the CPU cost –induced by the iterative computation of the equilibrium– as compared to the more demanding 13-moment approach (18), it also comes at the expense of part of physics since both convective and diffusive terms are not properly recovered (See Eq. 13). Usually, one can only recover the correct physics by increasing the size of the lattice, as pointed out in the parametric study conducted in Section 3(c) of our previous work⁶⁴.

In the context of high-speed and high-Reynolds number flows, (numerical) errors related to diffusive phenomena have a lower impact on the accuracy of the solver than those related to convective phenomena. This is the reason why, NS solvers are usually based on second-order (centered) numerical schemes for diffusive fluxes whereas convective terms are discretized using higher-order schemes^{47,126}. Applying the latter reasoning to numerical EDFs, one can improve the 4-moment methodology by accounting for all constraints related to convective fluxes –so that $\Delta_2 = \Delta_3^{tr} = 0$ in Eq. (13)– which leads to correct results for compressible flow simulations in the low-viscosity regime⁶⁴. The corresponding set of *eight* constraints reads as

$$G_0 = \sum_i f_i^{eq} - \rho, \tag{C21}$$

$$G_{1,x} = \sum_{i} f_i^{eq} \xi_{ix} - \rho u_x, \qquad (C22)$$

$$G_{1,y} = \sum_{i} f_i^{eq} \xi_{iy} - \rho u_y, \tag{C23}$$

$$G_{2,xx} = \sum_{i} f_i^{eq} \xi_{ix}^2 - \rho(u_x^2 + T),$$
 (C24)

$$G_{2,xy} = \sum_{i} f_i^{eq} \xi_{ix} \xi_{iy} - \rho u_x u_y, \qquad (C25)$$

$$G_{2,yy} = \sum_{i} f_i^{eq} \xi_{iy}^2 - \rho(u_y^2 + T),$$
 (C26)

$$G_{3,x\alpha\alpha} = \sum_{i} f_{i}^{eq} \xi_{ix} \xi_{i\alpha}^{2} - 2\rho u_{x}(E+T), \qquad (C27)$$

$$G_{3,y\alpha\alpha} = \sum_{i} f_i^{eq} \xi_{iy} \xi_{i\alpha}^2 - 2\rho u_y(E+T), \qquad (C28)$$

and it is used to compute the equilibrium

$$f_{i}^{eq} = \rho \exp \left[-\left(1 + \lambda_{0} + \left\{\lambda_{1,x}\xi_{ix} + \lambda_{1,y}\xi_{iy}\right\} + \left\{\lambda_{2,xx}\xi_{ix}^{2} + \lambda_{2,xy}\xi_{ix}\xi_{iy} + \lambda_{2,yy}\xi_{iy}^{2}\right\} + \left\{\lambda_{3,x\alpha\alpha}\xi_{ix}\xi_{i\alpha}^{2} + \lambda_{3,y\alpha\alpha}\xi_{iy}\xi_{i\alpha}^{2}\right\}\right) \right]. \quad (C29)$$

Several alternative formulations can be derived depending on the targeted physics, i.e., which error terms Δ_n and/or Δ_n^{tr} should be cancelled in Eq. (13). As an example, if diffusive fluxes are negligible in the energy equation but not in the momentum equation, one could rely on the set of *ten* constraints (C1)-(C10) so that only Δ_4^{tr} would be non-zero. One could further want to better fit the definition of "admissible" spaces which requires that the maximal order of constraints should always be even⁶⁶. This is done adding the constraint

$$G_{4,\alpha\alpha\beta\beta} = G_{4,xx\beta\beta} + G_{4,yy\beta\beta}$$

$$= \sum_{i} f_{i}^{eq} \xi_{i\alpha}^{2} \xi_{i\beta}^{2} - 2\rho [(E+2T)(u_{x}^{2} + u_{y}^{2}) + 2(E+T)T], \tag{C30}$$

to the set of either eight or ten constraints leading to 9- and 11-moment approaches [see Eqs. (15) and (17) respectively].

Appendix D: Preliminary study on the choice of lattice and number of constraints

To find a good trade off between accuracy, stability and efficiency, we followed the methodology introduced in our previous paper⁶⁴. The latter consists in evaluating the stability domain and accuracy of numerical EDFs for several lattices. This is done by computing macroscopic deviations of the numerical EDF moments with respect to the Mach number, and at a given reference temperature.

This aspect was investigated in a preliminary study for lattices composed of 9, 13, 17, 21, 25 (zero-one-three or "ZOT" formulation) and 49 discrete velocities respectively (see Fig. 10 and Tab. II for their reference temperature T_0). Deviations with respect to the Maxwellian moments are reported for a numerical EDF based on M=4 and 8 constraints in Fig. 11. Results show that the D2Q49 lattice is by far the most accurate velocity discretization, but it is also the most computationally expensive. Macroscopic deviations grow quickly with the Mach number for 9, 17 and 25 discrete velocities, whatever the number of constraints chosen. Regarding the D2Q13 and D2Q21 lattices, most errors remain below or close to the $\varepsilon=10\%$ threshold, especially with the 8-moment approach. In summary, the D2Q21 lattice is less accurate than the D2Q49 lattice, but it is far more efficient both in terms of simulation time and memory storage. In addition, it shares similar accuracy properties with the D2Q13 lattice while being more stable (the root-finding solver converges up to Ma ≈ 1.85 for the D2Q21 lattice). For all these reasons, coupling the D2Q21 lattice with the 8-moment approach seems to be a good trade off in terms of accuracy, stability and efficiency.

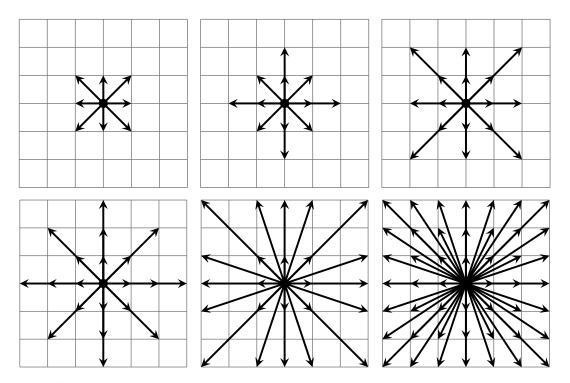


FIG. 10: Velocity discretizations considered in the preliminary study. From top left to bottom right: D2Q9, D2Q13, D2Q17, D2Q21, D2Q25ZOT and D2Q49. Data are compiled from the works^{73,127} and therein references.

Lattice	Q9	Q13	Q17	Q21	Q25ZOT	Q49
T_0	1/3	0.3744	0.3764	0.7	0.5865	0.6671

TABLE II: Reference temperatures T_0 obtained following instructions provided in our previous work⁶⁴.

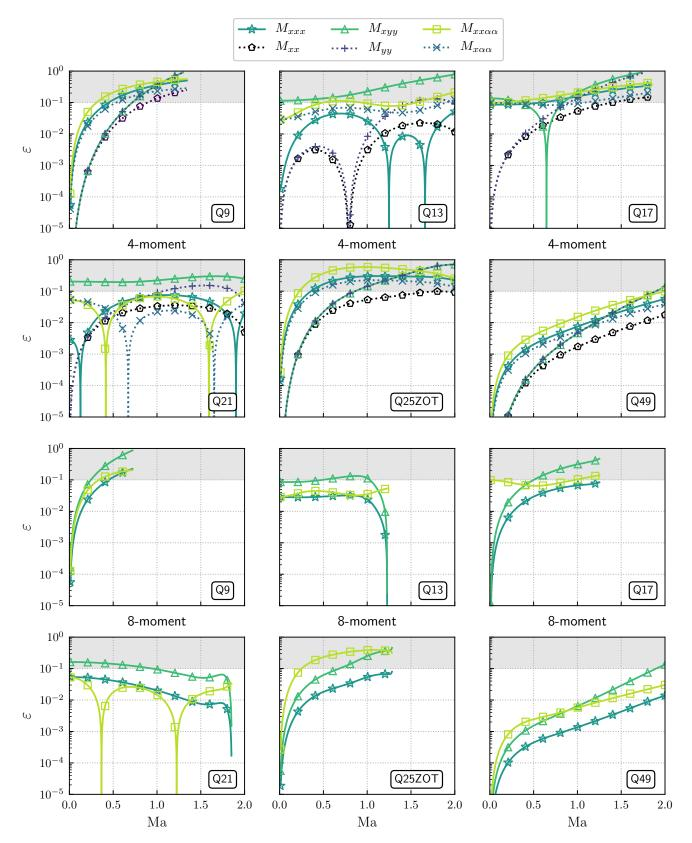


FIG. 11: Mach number impact on macroscopic errors ε for the 4-moment (top two rows) and 8-moment (bottom two rows) approaches. The flow propagates along the *x*-axis, and the grey zone starts at $\varepsilon = 10\%$. For the 8-moment approach, all secondand trace of third-order moments are enforced by the root-finding algorithm. Hence, corresponding errors are close to 10^{-15} (i.e., machine precision). For all configurations, $T = T_0$ with the reference temperature T_0 defined in Tab. II for each lattice.

Appendix E: Flexible Prandtl number extension

By relying on a single relaxation time approximation (32a), the present DDF-LBM is restricted to Pr = 1. This can be corrected by adopting more sophisticated collisions models, e.g., the ES-BGK² or Shakov's³ collision model. Both were introduced in the monatomic case, and extended to polyatomic gases by Andries et al.⁴ and Rykov⁵ respectively. In the following, we adopt Rykov's approach where we further suppose that collisions are elastic. This basically modifies the collision step (32a) as follows:

$$f_i^* = f_i^{eq} + \left(1 - \frac{1}{\tau_f}\right)(f_i - f_i^{eq}) + \left(\frac{1}{\tau_f} - \frac{1}{\tau_{\text{Pr}}}\right) \frac{q\alpha \overline{\xi}_{i\alpha}}{\rho C_p T^2} \left(\frac{\overline{\xi}_i^2}{2T} - C_p\right) f_i^{eq},\tag{E1}$$

$$g_{i}^{*} = g_{i}^{eq} + \left(1 - \frac{1}{\tau_{g}}\right)(g_{i} - g_{i}^{eq}) + \left(\frac{1}{\tau_{g}} - \frac{1}{\tau_{Pr}}\right) \frac{2q_{\alpha}\overline{\xi}_{i\alpha}}{\rho C_{p}} g_{i}^{eq}, \tag{E2}$$

with $\tau_f = \tau_g = 0.5 + v/T$, and $\tau_{Pr} = 0.5 + (v/Pr)/T$.

In order to extend the reconstruction of missing information at transition interfaces, one simply needs to replace the non-equilibrium contributions $h_i^{neq} = h_i - h_i^{eq}$ by $h_i^{(1),\text{CE}}$ or $h_i^{(1),\text{Grad}}$ with $h_i = f_i$, g_i . Interestingly, when the reconstruction step is applied to all cells of the simulation domain (at each time step), one ends up with an extended regularized collision model, whose properties will be investigated in a future paper.

- ¹P. Bhatnagar, E. Gross, and M. Krook, "A model for collision processes in gases. I. Small amplitude processes in charged and neutral one-component systems," Phys. Rev. **94**, 511–525 (1954).
- ²L. H. Holway, "New statistical models for kinetic theory: Methods of construction," Phys. Fluids **9**, 1658–1673 (1966).
- ³E. M. Shakhov, "Generalization of the Krook kinetic relaxation equation," Fluid Dyn. **3**, 95–96 (1968).
- ⁴P. Andries, P. Le Tallec, J.-P. Perlat, and B. Perthame, "The Gaussian-BGK model of Boltzmann equation with small Prandtl number," Eur. J. Mech. B/Fluids **19**, 813 830 (2000).
- ⁵V. A. Rykov, "A model kinetic equation for a gas with rotational degrees of freedom," Fluid Dyn. 10, 959–966 (1975).
- ⁶L. Mieussens, "A survey of deterministic solvers for rarefied flows (Invited)," AIP Conf. Proc. **1628**, 943–951 (2014).
- ⁷L. Mieussens, "Discrete velocity model and implicit scheme for the BGK equation equation of rarefied gas dynamics," Math. Models Methods Appl. Sci. **10**, 1121–1149 (2000).
- ⁸P. Le Tallec and J.-P. Perlat, "Numerical Analysis of Levermore's Moment System," Research Report RR-3124 (INRIA, 1997) projet M3N.
- ⁹P. Charrier, B. Dubroca, J.-L. Feugeas, and L. Mieussens, "Modèles à vitesses discrètes pour le calcul d'écoulements hors équilibre cinétique," C. R. Acad. Sci. Paris, Ser. I 326, 1347 1352 (1998).
- ¹⁰V. A. Titarev, "Efficient deterministic modelling of three-dimensional rarefied gas flows," Commun. Comput. Phys. 12, 162–192 (2012).
- ¹¹C. Baranger, J. Claudel, N. Hérouard, and L. Mieussens, "Locally refined discrete velocity grids for stationary rarefied flow simulations," J. Comput. Phys. 257, 572 593 (2014).
- ¹² V. Aristov, O. Ilyin, and O. Rogozin, "Kinetic multiscale scheme based on the discrete-velocity and lattice-Boltzmann methods," J. Comput. Sci. 40, 101064 (2020).
- ¹³F. Schornbaum and U. Rüde, "Massively parallel algorithms for the lattice Boltzmann method on nonuniform grids," SIAM J. Sci. Comput 38, C96– C126 (2016).
- ¹⁴X. Shan and X. He, "Discretization of the velocity space in the solution of the Boltzmann equation," Phys. Rev. Lett. **80**, 65–68 (1998).
- ¹⁵X. Shan, X.-F. Yuan, and H. Chen, "Kinetic theory representation of hydrodynamics: A way beyond the Navier–Stokes equation," J. Fluid Mech. 550, 413–441 (2006).
- ¹⁶Z. Guo and C. Shu, *Lattice Boltzmann Method and Its Applications in Engineering* (World Scientific, 2013).
- ¹⁷E. Manoha and B. Caruelle, "Summary of the LAGOON solutions from the benchmark problems for airframe noise computations-III workshop," in 21st AIAA/CEAS Aeroacoustics Conference (2015) p. 2846.
- ¹⁸M. F. Barad, J. G. Kocheemoolayil, and C. C. Kiris, ⁵Lattice Boltzmann and Navier-Stokes Cartesian CFD approaches for airframe noise predictions," in 23rd AIAA Computational Fluid Dynamics Conference.

- ¹⁹C. L. Rumsey, J. P. Slotnick, and A. J. Sclafani, "Overview and summary of the third aiaa high lift prediction workshop," J. Aircraft 56, 621–644 (2018).
- ²⁰Y. Hou, D. Angland, A. Sengissen, and A. Scotto, "Lattice-Boltzmann and navier-stokes simulations of the partially dressed, cavity-closed nose landing gear benchmark case," in 25th AIAA/CEAS Aeroacoustics Conference (2019) p. 2555.
- ²¹T. Krüger, H. Kusumaatmaja, A. Kuzmin, O. Shardt, G. Silva, and E. M. Viggen, *The Lattice Boltzmann Method: Principles and Practice* (Springer International Publishing, 2017).
- ²²S. Succi, The Lattice Boltzmann Equation: For Complex States of Flowing Matter (Oxford University Press, 2018).
- ²³M. Bauer, S. Eibl, C. Godenschwager, N. Kohl, M. Kuron, C. Rettinger, F. Schornbaum, C. Schwarzmeier, D. Thönnes, H. Köstler, and U. Rüde, "waLBerla: A block-structured high-performance framework for multiphysics simulations," Comput. Math. Appl. (2020), https://doi.org/10.1016/j.camwa.2020.01.007.
- ²⁴M. J. Krause, A. Kummerländer, S. J. Avis, H. Kusumaatmaja, D. Dapelo, F. Klemens, M. Gaedtke, N. Hafen, A. Mink, R. Trunk, J. E. Marquardt, M.-L. Maier, M. Haussmann, and S. Simonis, "OpenLB Open source lattice Boltzmann code," Comput. Math. Appl. (2020), https://doi.org/10.1016/j.camwa.2020.04.033.
- ²⁵J. Latt, O. Malaspinas, D. Kontaxakis, A. Parmigiani, D. Lagrava, F. Brogi, M. B. Belgacem, Y. Thorimbert, S. Leclaire, S. Li, F. Marson, J. Lemus, C. Kotsalos, R. Conradin, C. Coreixas, R. Petkantchin, F. Raynaud, J. Beny, and B. Chopard, "Palabos: Parallel lattice Boltzmann solver," Comput. Math. Appl. (2020), 10.1016/j.camwa.2020.03.022.
- ²⁶A. De Rosis, R. Huang, and C. Coreixas, "Universal formulation of central-moments-based lattice Boltzmann method with external forcing for the simulation of multiphysics phenomena," Phys. Fluids 31, 117102 (2019).
- ²⁷A. De Rosis and C. Coreixas, "Multiphysics flow simulations using D3Q19 lattice Boltzmann methods based on central moments," arXiv preprint arXiv:2010.01628 (2020).
- ²⁸C. Lin, A. Xu, G. Zhang, and Y. Li, "Double-distribution-function discrete Boltzmann model for combustion," Combust. Flame **164**, 137 151 (2016).
- ²⁹C. Lin and K. H. Luo, "Discrete Boltzmann modeling of unsteady reactive flows with nonequilibrium effects," Phys. Rev. E 99, 012142 (2019).
- ³⁰C. Lin, K. H. Luo, A. Xu, Y. Gan, and H. Lai, "MRT discrete Boltzmann modeling of multicomponent mixture with nonequilibrium effects," arXiv preprint arXiv:2002.02668 (2020), arXiv:2002.02668.
- ³¹Z. Guo, K. Xu, and R. Wang, "Discrete unified gas kinetic scheme for all Knudsen number flows: Low-speed isothermal case," Phys. Rev. E 88, 033305 (2013).
- ³²Z. Guo, R. Wang, and K. Xu, "Discrete unified gas kinetic scheme for all

- Knudsen number flows. II. Thermal compressible case," Phys. Rev. E 91, 033313 (2015).
- ³³B. Nadiga and D. Pullin, "A method for near-equilibrium discrete-velocity gas flows," J. Comput. Phys. 112, 162 – 172 (1994).
- ³⁴B. Nadiga, "An adaptive discrete-velocity model for the shallow water equations," J. Comput. Phys. **121**, 271 – 280 (1995).
- ³⁵B. Nadiga, "An euler solver based on locally adaptive discrete velocities," J. Stat. Phys. 81, 129–146 (1995).
- ³⁶J. Huang, F. Xu, M. Vallières, D. H. Feng, Y.-H. Qian, B. Fryxell, and M. R. Strayer, "A thermal LBGK model for large density and temperature differences," Int. J. Mod. Phys. C 08, 827–841 (1997).
- ³⁷C. Sun, "Lattice-Boltzmann models for high speed flows," Phys. Rev. E 58, 7283–7287 (1998).
- ³⁸C. Sun, "Adaptive lattice Boltzmann model for compressible flows: Viscous and conductive properties," Phys. Rev. E 61, 2645–2653 (2000).
- ³⁹C. Sun, "Simulations of compressible flows with strong shocks by an adaptive lattice Boltzmann model," J. Comput. Phys. 161, 70 84 (2000).
- ⁴⁰C. Sun and A. T. Hsu, "Three-dimensional lattice Boltzmann model for compressible flows," Phys. Rev. E 68, 016303 (2003).
- ⁴¹C. Sun and A. T. Hsu, "Multi-level lattice Boltzmann model on square lattice for compressible flows," Comput. Fluids 33, 1363 – 1385 (2004).
- ⁴²R. Zhang, X. Shan, and H. Chen, "Efficient kinetic method for fluid simulation beyond the Navier-Stokes equation," Phys. Rev. E 74, 046703 (2006).
- ⁴³S. A. Hosseini, C. Coreixas, N. Darabiha, and D. Thévenin, "Extensive analysis of the lattice Boltzmann method on shifted stencils," Phys. Rev. E 100, 063301 (2019).
- ⁴⁴I. Karlin and P. Asinari, "Factorization symmetry in the lattice Boltzmann method," Physica A 389, 1530 – 1548 (2010).
- ⁴⁵J. Von Neumann and A. W. Burks, *Theory of self-reproducing automata* (University of Illinois Press Urbana, 1996).
- ⁴⁶D. A. Wolf-Gladrow, Lattice-gas cellular automata and lattice Boltzmann models: an introduction (Springer, 2004).
- ⁴⁷C. Hirsch, Numerical computation of internal and external flows: The fundamentals of Computational Fluid Dynamics (Elsevier, 2007).
- ⁴⁸D. Wilde, A. Krämer, K. Küllmer, H. Foysi, and D. Reith, "Multistep lattice Boltzmann methods: Theory and applications," Int. J. Numer. Meth. Fluids 90, 156–169 (2019).
- ⁴⁹D. Ricot, S. Marié, P. Sagaut, and C. Bailly, "Lattice Boltzmann method with selective viscosity filter," J. Comput. Phys. 228, 4478 – 4490 (2009).
- ⁵⁰S. Marié, D. Ricot, and P. Sagaut, "Comparison between lattice Boltzmann method and Navier–Stokes high order schemes for computational aeroacoustics," J. Comput. Phys. 228, 1056 1070 (2009).
- ⁵¹P. Lallemand and L.-S. Luo, "Theory of the lattice Boltzmann method: Dispersion, dissipation, isotropy, galilean invariance, and stability," Phys. Rev. E 61, 6546–6562 (2000).
- ⁵²H. Xu and P. Sagaut, "Optimal low-dispersion low-dissipation LBM schemes for computational aeroacoustics," J. Comput. Phys. 230, 5353 5382 (2011).
- ⁵³H. Xu, O. Malaspinas, and P. Sagaut, "Sensitivity analysis and determination of free relaxation parameters for the weakly-compressible MRT-LBM schemes," J. Comput. Phys. 231, 7335 7367 (2012).
- ⁵⁴M. Chávez-Modena, E. Ferrer, and G. Rubio, "Improving the stability of multiple-relaxation lattice Boltzmann methods with central moments," Comput. Fluids 172, 397 – 409 (2018).
- ⁵⁵S. A. Hosseini, C. Coreixas, N. Darabiha, and D. Thévenin, "Stability of the lattice kinetic scheme and choice of the free relaxation parameter," Phys. Rev. E 99, 063305 (2019).
- ⁵⁶F. Dubois, T. Février, and B. Graille, "On the stability of a relative velocity lattice Boltzmann scheme for compressible Navier–Stokes equations," C. R. Mécanique 343, 599 610 (2015).
- ⁵⁷C. Coreixas, G. Wissocq, B. Chopard, and J. Latt, "Impact of collision models on the physical properties and the stability of lattice boltzmann methods," Phil. Trans. R. Soc. A 378, 20190397 (2020).
- ⁵⁸G. Wissocq, C. Coreixas, and J. Boussuge, "Linear stability of athermal regularized lattice Boltzmann methods," arXiv preprint arXiv:2006.07353 (2020), arXiv:2006.07353 [physics.comp-ph].
- ⁵⁹S. A. Hosseini, N. Darabiha, and D. Thévenin, "Compressibility in lattice boltzmann on standard stencils: effects of deviation from reference temperature," Phil. Trans. R. Soc. A 378, 20190399 (2020).

- ⁶⁰B. Dubroca and J.-L. Feugeas, "Etude théorique et numérique d'une hiérarchie de modèles aux moments pour le transfert radiatif," C. R. Acad. Sci. Paris, Ser. I 329, 915 920 (1999).
- ⁶¹L. Mieussens, "Discrete-velocity models and numerical schemes for the boltzmann-bgk equation in plane and axisymmetric geometries," J. Comput. Phys. 162, 429 – 466 (2000).
- ⁶²L. Mieussens and H. Struchtrup, "Numerical comparison of Bhatna-gar-Gross-Krook models with proper Prandtl number," Phys. Fluids 16, 2797–2813 (2004).
- ⁶³H. C. Öttinger, H. Struchtrup, and M. Torrilhon, "Formulation of moment equations for rarefied gases within two frameworks of non-equilibrium thermodynamics: RET and GENERIC," Philos. Trans. R. Soc. A 378, 20190174 (2020).
- ⁶⁴J. Latt, C. Coreixas, J. Beny, and A. Parmigiani, "Efficient supersonic flow simulations using lattice Boltzmann methods based on numerical equilibria," Phil. Trans. R. Soc. A 378 (2020), 10.1098/rsta.2019.0559.
- 65S. Chapman and T. Cowling, The Mathematical Theory of Non-uniform Gases: An Account of the Kinetic Theory of Viscosity, Thermal Conduction and Diffusion in Gases (Cambridge University Press, 1970).
- ⁶⁶C. D. Levermore, "Moment closure hierarchies for kinetic theories," J. Stat. Phys. 83, 1021–1065 (1996).
- ⁶⁷P. J. Kornreich and J. Scalo, "Supersonic lattice gases: Restoration of Galilean invariance by nonlinear resonance effects," Physica D **69**, 333 – 344 (1993).
- ⁶⁸GSL Library 2.6, "Multidimensional root-finding," (2020).
- ⁶⁹P. Rabinowitz, *Numerical methods for nonlinear algebraic equations*, 1st ed. (Routledge, 1970).
- ⁷⁰B. Dubroca and L. Mieussens, "A conservative and entropic discretevelocity model for rarefied polyatomic gases," ESAIM: Proceedings 10, 127–139 (2001).
- ⁷¹V. Titarev, "Conservative numerical methods for advanced model kinetic equations," in ECCOMAS CFD 2006: Proceedings of the European Conference on Computational Fluid Dynamics, Egmond aan Zee, The Netherlands, September 5-8, 2006 (2006).
- ⁷²X. Nie, X. Shan, and H. Chen, "Thermal lattice Boltzmann model for gases with internal degrees of freedom," Phys. Rev. E 77, 035701 (2008).
- ⁷³N. Frapolli, Entropic lattice Boltzmann models for thermal and compressible flows, Ph.D. thesis, ETH-Zürich (2017).
- ⁷⁴G. Di Staso, H. Clercx, S. Succi, and F. Toschi, "Dsmc-lbm mapping scheme for rarefied and non-rarefied gas flows," J. Comput. Sci. 17, 357 – 369 (2016), discrete Simulation of Fluid Dynamics 2015.
- ⁷⁵G. Di Staso, S. Srivastava, E. Arlemark, H. Clercx, and F. Toschi, "Hybrid lattice Boltzmann-direct simulation monte carlo approach for flows in three-dimensional geometries," Comput. Fluids 172, 492 509 (2018).
- ⁷⁶V. V. Aristov, O. V. Ilyin, and O. A. Rogozin, "Fluid-kinetic coupling of the BGK and lattice Boltzmann equations," in 7th European Conference for Aeronautics and Aerospace Sciences (EUCASS) (2017).
- ⁷⁷V. V. Aristov, O. V. Ilyin, and O. A. Rogozin, "A hybrid numerical scheme based on coupling discrete-velocities models for the BGK and LBGK equations," AIP Conf. Proc. 2132, 060007 (2019).
- ⁷⁸J. Meng, Y. Zhang, and X. Shan, "Multiscale lattice Boltzmann approach to modeling gas flows," Phys. Rev. E 83, 046701 (2011).
- ⁷⁹A. Dupuis and B. Chopard, "Theory and applications of an alternative lattice Boltzmann grid refinement algorithm," Phys. Rev. E 67, 066707 (2003).
- ⁸⁰D. Lagrava, O. Malaspinas, J. Latt, and B. Chopard, "Advances in multi-domain lattice Boltzmann grid refinement," J. Comput. Phys. 231, 4808 4822 (2012).
- ⁸¹F. Gendre, D. Ricot, G. Fritz, and P. Sagaut, "Grid refinement for aeroacoustics in the lattice Boltzmann method: A directional splitting approach," Phys. Rev. E 96, 023311 (2017).
- 82 T. Astoul, G. Wissocq, J. françois Boussuge, A. Sengissen, and P. Sagaut, "Lattice boltzmann method for computational aeroacoustics on non-uniform meshes: a direct grid coupling approach," arXiv preprint arXiv:2004.14887 (2020), arXiv:2004.14887 [physics.comp-ph].
- ⁸³I. D. Boyd, G. Chen, and G. V. Candler, "Predicting failure of the continuum fluid equations in transitional hypersonic flows," Phys. Fluids 7, 210–219 (1995).
- ⁸⁴S. Tiwari, "Coupling of the Boltzmann and Euler equations with automatic domain decomposition," J. Comput. Phys. 144, 710 – 726 (1998).

- 85 W.-L. Wang and I. D. Boyd, "Predicting continuum breakdown in hypersonic viscous flows," Physics of Fluids 15, 91–100 (2003).
- ⁸⁶D. A. Lockerby, J. M. Reese, and H. Struchtrup, "Switching criteria for hybrid rarefied gas flow solvers," Proceedings of the Royal Society A: Mathematical, Physical and Engineering Sciences 465, 1581–1598 (2009).
- ⁸⁷J. Meng, N. Dongari, J. M. Reese, and Y. Zhang, "Breakdown parameter for kinetic modeling of multiscale gas flows," Phys. Rev. E 89, 063305 (2014).
- ⁸⁸B. Dorschner, F. Bösch, and I. V. Karlin, "Particles on demand for kinetic theory," Phys. Rev. Lett. **121**, 130602 (2018).
- ⁸⁹ A. V. Zakirov, B. A. Korneev, V. D. Levchenko, and A. Y. Perepelkina, "On the conservativity of the particles-on-demand method for solution of the discrete Boltzmann equation," Keldysh Inst. Prepr., 1–19 (2019).
- ⁹⁰J. Latt and B. Chopard, "Lattice Boltzmann method with regularized pre-collision distribution functions," Math. Comput. Simul. 72, 165–168 (2006).
- ⁹¹H. Chen, R. Zhang, I. Staroselsky, and M. Jhon, "Recovery of full rotational invariance in lattice Boltzmann formulations for high Knudsen number flows," Physica A 362, 125–131 (2006).
- ⁹²A. Z. E. Zipunova, A. Perepelkina, "Regularization and the Particles-on-Demand method for the solution of the discrete Boltzmann equation," (2020), presented at DSFD 29.
- ⁹³ A. J. C. Ladd and R. Verberg, "Lattice-Boltzmann simulations of particle-fluid suspensions," J. Stat. Phys. **104**, 1191–1251 (2001).
- ⁹⁴O. Malaspinas, "Increasing stability and accuracy of the lattice Boltzmann scheme: Recursivity and regularization," arXiv preprint arXiv:1505.06900 (2015).
- ⁹⁵C. Coreixas, G. Wissocq, G. Puigt, J.-F. Boussuge, and P. Sagaut, "Recursive regularization step for high-order lattice Boltzmann methods," Phys. Rev. E **96**, 033306 (2017).
- ⁹⁶K. K. Mattila, P. C. Philippi, and L. A. Hegele Jr., "High-order regularization in lattice-Boltzmann equations," Phys. Fluids 29, 046103 (2017).
- ⁹⁷H. Grad, "On the kinetic theory of rarefied gases," Commun. Pure Appl. Math. 2, 331–407 (1949).
- ⁹⁸H. Grad, "Statistical mechanics, thermodynamics, and fluid dynamics of systems with an arbitrary number of integrals," Commun. Pure Appl. Math. 5, 455–494 (1952).
- ⁹⁹ A. Kogan, "Derivation of Grad's type equations and study of their relaxation properties by the method of maximization of entropy," J. Appl. Math. Mech. 29, 130 – 142 (1965).
- ¹⁰⁰P. A. Skordos, "Initial and boundary conditions for the lattice Boltzmann method," Phys. Rev. E 48, 4823–4842 (1993).
- ¹⁰¹J. Latt, B. Chopard, O. Malaspinas, M. Deville, and A. Michler, "Straight velocity boundaries in the lattice Boltzmann method," Phys. Rev. E 77, 056703 (2008).
- ¹⁰²B. Dorschner, S. Chikatamarla, F. Bösch, and I. Karlin, "Grad's approximation for moving and stationary walls in entropic lattice Boltzmann simulations," J. Comput. Phys. 295, 340 354 (2015).
- ¹⁰³E. Garnier, N. Adams, and P. Sagaut, *Large eddy simulation for compressible flows* (Springer Science & Business Media, 2009).
- ¹⁰⁴S. Pirozzoli, "Numerical methods for high-speed flows," Annu. Rev. Fluid Mech 43, 163–194 (2011).
- ¹⁰⁵A. Gorban and D. Packwood, "Enhancement of the stability of lattice Boltzmann methods by dissipation control," Physica A 414, 285 – 299 (2014).
- $^{106}\mathrm{X}$. Shan, "Central-moment-based galilean-invariant multiple-relaxation-

- time collision model," Phys. Rev. E 100, 043308 (2019).
- ¹⁰⁷F. Renard, Y. Feng, J.-F. Boussuge, and P. Sagaut, "Improved compressible hybrid lattice Boltzmann method on standard lattice for subsonic and supersonic flows," arXiv preprint arXiv:2002.03644 (2020), arXiv:2002.03644 [physics.flu-dyn].
- ¹⁰⁸D. Fabre, L. Jacquin, and J. Sesterhenn, "Linear interaction of a cylindrical entropy spot with a shock," Phys. Fluids 13, 2403–2422 (2001).
- 109 G. Farag, S. Zhao, T. Coratger, P. Boivin, G. Chiavassa, and P. Sagaut, "A pressure-based regularized lattice-boltzmann method for the simulation of compressible flows," Phys. Fluids 32, 066106 (2020).
- ¹¹⁰C. W. Schulz-Rinne, J. P. Collins, and H. M. Glaz, "Numerical solution of the Riemann problem for two-dimensional gas dynamics," SIAM Journal on Scientific Computing 14, 1394–1414 (1993).
- ¹¹¹P. D. Lax and X.-D. Liu, "Solution of two-dimensional Riemann problems of gas dynamics by positive schemes," SIAM J. Sci. Comput 19, 319–340 (1998).
- ¹¹²A. Kurganov and E. Tadmor, "Solution of two-dimensional Riemann problems for gas dynamics without Riemann problem solvers," Numer. Methods Partial Differ. Equ. 18, 584–608 (2002).
- ¹¹³G. A. Sod, "A survey of several finite difference methods for systems of nonlinear hyperbolic conservation laws," Journal of Computational Physics 27, 1–31 (1978).
- 114C. Coreixas, High-order extension of the recursive regularized lattice Boltzmann method, Ph.D. thesis, INP Toulouse (2018).
- ¹¹⁵D. Wilde, A. Krämer, D. Reith, and H. Foysi, "Semi-Lagrangian lattice Boltzmann method for compressible flows," Phys. Rev. E 101, 053306 (2020).
- ¹¹⁶C. Coreixas, B. Chopard, and J. Latt, "Comprehensive comparison of collision models in the lattice Boltzmann framework: Theoretical investigations," Phys. Rev. E 100, 033305 (2019).
- ¹¹⁷X. Li, Y. Shi, and X. Shan, "Temperature-scaled collision process for the high-order lattice Boltzmann model," Phys. Rev. E 100, 013301 (2019).
- ¹¹⁸J. D. Sterling and S. Chen, "Stability analysis of lattice Boltzmann methods," J. Comput. Phys. 123, 196 206 (1996).
- ¹¹⁹R. A. Worthing, J. Mozer, and G. Seeley, "Stability of lattice Boltzmann methods in hydrodynamic regimes," Phys. Rev. E 56, 2243–2253 (1997).
- ¹²⁰P. J. Dellar, "Nonhydrodynamic modes and a priori construction of shallow water lattice Boltzmann equations," Phys. Rev. E 65, 036309 (2002).
- ¹²¹R. Adhikari and S. Succi, "Duality in matrix lattice Boltzmann models," Phys. Rev. E 78, 066701 (2008).
- ¹²²S. A. Hosseini, N. Darabiha, D. Thévenin, and A. Eshghinejadfard, "Stability limits of the single relaxation-time advection—diffusion lattice Boltzmann scheme," Int. J. Mod. Phys. C 28, 1750141 (2017).
- ¹²³G. Wissocq, P. Sagaut, and J.-F. Boussuge, "An extended spectral analysis of the lattice Boltzmann method: modal interactions and stability issues," J. Comput. Phys. 380, 311 – 333 (2019).
- 124P.-A. Masset and G. Wissocq, "Linear hydrodynamics and stability of the discrete velocity boltzmann equations," J. Fluid Mech. 897, A29 (2020).
- ¹²⁵F. Renard, G. Wissocq, J. Boussuge, and P. Sagaut, "A linear stability analysis of compressible hybrid lattice Boltzmann methods," arXiv preprint arXiv:2006.08477 (2020), arXiv:2006.08477 [physics.comp-ph].
- ¹²⁶S. Le Bras, H. Deniau, C. Bogey, and G. Daviller, "Development of compressible large-eddy simulations combining high-order schemes and wall modeling," AIAA J. 55, 1152–1163 (2017).
- ¹²⁷P. C. Philippi, L. A. Hegele, L. O. E. dos Santos, and R. Surmas, "From the continuous to the lattice Boltzmann equation: The discretization problem and thermal models," Phys. Rev. E 73, 056702 (2006).