Kronecker CP Decomposition with Fast Multiplication for Compressing RNNs

Dingheng Wang*, Bijiao Wu*, Guangshe Zhao, Man Yao,

Hengnu Chen, Lei Deng, Member, IEEE, Tianyi Yan†, Guoqi Li†, Member, IEEE

Abstract—Recurrent neural networks (RNNs) are powerful in the tasks oriented to sequential data, such as natural language processing and video recognition. However, since the modern RNNs, including long-short term memory (LSTM) and gated recurrent unit (GRU) networks, have complex topologies and expensive space/computation complexity, compressing them becomes a hot and promising topic in recent years. Among plenty of compression methods, tensor decomposition, e.g., tensor train (TT), block term (BT), tensor ring (TR) and hierarchical Tucker (HT), appears to be the most amazing approach since a very high compression ratio might be obtained. Nevertheless, none of these tensor decomposition formats can provide both the space and computation efficiency. In this paper, we consider to compress RNNs based on a novel Kronecker CANDECOMP/PARAFAC (KCP) decomposition, which is derived from Kronecker tensor (KT) decomposition, by proposing two fast algorithms of multiplication between the input and the tensor-decomposed weight. According to our experiments based on UCF11, Youtube Celebrities Face and UCF50 datasets, it can be verified that the proposed KCP-RNNs have comparable performance of accuracy with those in other tensor-decomposed formats, and even $278,219 \times$ compression ratio could be obtained by the low rank KCP. More importantly, KCP-RNNs are efficient in both space and computation complexity compared with other tensor-decomposed ones under similar ranks. Besides, we find KCP has the best potential for parallel computing to accelerate the calculations in neural networks.

Index Terms—Kronecker Tensor Decomposition, Kronecker CP Decomposition, Fast Multiplication, Network Compression, Recurrent Neural Networks

I. INTRODUCTION

It is commonly believed that the recurrent neural network (RNN) is one of the most powerful instruments to deal with the data processing tasks that refer to sequential structures, such as language processing and video recognition. Among multiple variants of RNNs, long-short term memory (LSTM) [1] and gated recurrent unit (GRU) [2] are the two most widely used architectures nowadays, since they can avoid the intractable vanishing gradient problem [3]. However, both of these kinds

of RNNs have complex internal topologies. Making LSTM as an example, each of its units has 4 gated connections like [4]

$$y_{f} = \sigma(W_{f}x(t) + U_{f}h(t-1) + b_{f})$$

$$y_{i} = \sigma(W_{i}x(t) + U_{i}h(t-1) + b_{i})$$

$$y_{z} = \sigma(W_{z}x(t) + U_{z}h(t-1) + b_{z})$$

$$y_{o} = \sigma(W_{o}x(t) + U_{o}h(t-1) + b_{o})$$

$$c(t) = y_{f} \odot c(t-1) + y_{i} \odot y_{z}$$

$$h(t) = y_{o} \odot \sigma(c(t))$$

(1)

where $\boldsymbol{x}(t)$ is the input vector, $\boldsymbol{h}(t-1)$ denotes the status of previous time, $\boldsymbol{c}(t)$ represents the long time memory, \odot is the element-wise product, \boldsymbol{W}_{θ} , \boldsymbol{U}_{θ} , \boldsymbol{b}_{θ} , and \boldsymbol{y}_{θ} ($\theta \in \{f, i, z, o\}$) are respectively the input matrices, state matrices, biases and output vectors. Evidently, the volume of matrices in modern RNNs is the fountainhead of their considerable high space complexity. Therefore, many researchers have aimed their attention to compressing RNNs [5].

Commonly, there are four aspects can be concluded to compress RNNs [5]: 1) compact design which optimizes the redundant topologies in the architecture of RNNs, e.g., S-LSTM [6] and skip-connected RNN [7]; 2) quantizing data from highprecision value space to low-precision value space such as integer field \mathbb{N} [8]; 3) sparsification which prunes unimportant connections or neurons, e.g., H-LSTM [9]; and 4) tensor decomposition that transforms the weights to low rank tensor formats [10]. Among which, tensor decomposition performs significant superiority over other compression approaches when orienting to RNNs, since the extreme compression ratio, i.e., more than $10^5 \times [11]$ –[14], could be obtained. Furthermore, these results based on tensor decomposition [11]–[14] also inspire us that, tensor networks have demonstrated the superiority over traditional CANDECOMP/PARAFAC (CP) and Tucker decomposition due to the elimination of the curse of dimensionality [15].

To be specific, Tjandra et al. [16] first implemented tensor train (TT) decomposition [17] to compress RNNs, since TT has a relatively simple and regular data structure. After that, Yang et al. [11] followed them to compress LSTM & GRU and gained amazing compression ratio and accuracy on UCF11 [18] and Youtube Celebrities Face [19] datasets. Ye et al. [12] used block term (BT) decomposition [20] to replace TT and obtained better accuracy on UCF11, while the amount of calculations of BT is more serious since its high-ordered Tucker kernel tensors. Pan et al. [13] selected tensor ring (TR) decomposition [21] to achieve higher compression ratio and accuracy on UCF11 as well, but more computation complexity

^{*:} These authors contribute equally to this work.

D. Wang, B. Wu, G. Zhao and M. Yao are with School of Automation Science and Engineering, Faculty of Electronic and Information Engineering, Xi'an Jiaotong University, Xi'an, Shaanxi 710049, China.

H. Chen and G. Li are with Department of Precision Instrumentation, Center for Brain Inspired Computing Research and Beijing Innovation Center for Future Chip, Tsinghua University, Beijing 100084, China.

L. Deng is with University of California, Santa Barbara, CA93106, USA.

T. Yan is with School of Life Science, Beijing Institute of Technology, Beijing 100084, China.

^{†:} Corresponding authors, zhaogs@mail.xjtu.edu.cn, liguoqi@mail.tsing hua.edu.cn.

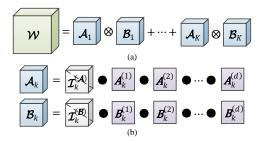


Figure 1: The (a) KT decomposition described in Equation (2) and (b) the derived KCP decomposition proposed in [24].

is inevitable because of more core tensors and ranks. Most recently, Yin et al. [14] and Wu et al. [22] applied relatively complex hierarchical Tucker (HT) decomposition [23] and acquired better accuracy than TT on UCF11, however, the computation complexity of their practices is also intractable because HT has a kind of complex binary tree structure. Reviewing these practices and their conclusions, it seems that in the aspects of accuracy and space complexity, the selection priority of tensor decomposition method is TT < BT < TR < HT, i.e., HT is the best to gain the most top accuracy and the minimum number of parameters while TT is the worst. However, only TT appears to be efficient in the practical computations due to its efficient sequenced contractions [10]. Scilicet, none of these tensor decomposition could satisfy us in both space and computation complexity.

In this paper, we consider Kronecker CANDE-COMP/PARAFAC (KCP) decomposition [24], which is derived from another classical tensor decomposition method, i.e., Kronecker tensor (KT) decomposition [25], to compress RNNs since its factor matrices are sparse and partitioned that might help to decrease both the space and computation complexity considerably. Generally, for a *d*th-order tensor $\mathcal{W} \in \mathbb{R}^{l_1 \times l_2 \times \cdots \times l_d}$, if its every mode can be factorized as $l_i = m_i n_i$ $(i \in \{1, 2, \dots, d\})$, then there exist K pairs of factor tensors $\mathcal{A}_k \in \mathbb{R}^{m_1 \times m_2 \times \cdots \times m_d}$ and $\boldsymbol{\mathcal{B}}_k \in \mathbb{R}^{n_1 \times n_2 \times \cdots \times n_d}$ that yield the KT format of $\boldsymbol{\mathcal{W}}$ like [25]

$$\boldsymbol{\mathcal{W}} = \sum_{k=1}^{K} \boldsymbol{\mathcal{A}}_k \otimes \boldsymbol{\mathcal{B}}_k$$
(2)

where \otimes denotes the Kronecker or tensor product, and K is termed as KT rank. Figure 1(a) illustrates the structure of KT decomposition vividly. The most important characteristic of KT is that it can be transformed into a new CP format, i.e., KCP, whose every factor matrix is actually a sparse partitioned matrix according to Lemma 2.1 in [24]. Concretely, both \mathcal{A}_k and \mathcal{B}_k could be further decomposed into the CP format as drawn in Figure 1(b), then these produced factor matrices can be concatenated together as the new factor matrices of CP format of \mathcal{W} . Except the conventional space efficiency, we realize that this KCP format with sparse partitioned factor matrices is very friendly to the efficient computation even the parallel computing. Moreover, according to our experiments on UCF11, Youtube Celebrities Face, and UCF50 datasets, our KCP-RNNs have the comparable performance of accuracy with other tensor-decomposed RNNs, and lead to the preferable efficiency in both space and computation.

The major merits of this work are shown below:

- We propose a novel KCP-RNN to compress traditional RNNs, and achieve competent performance compared with other published practices.
- We propose two algorithms based on several lemmas and theorems to accelerate the multiplication within KCP-RNNs.
- We discover that different tensor-decomposed RNNs have similar level in accuracy, but KCP-RNNs could take into account both the space and computation complexity.

The rest of this paper is organized as follows. Section II further discusses current tensor decomposition methods for compressing RNNs, emphasizes their limitation in computation. Section III introduces and proves some basic laws of KCP decomposition. Section IV introduces our methods based on KCP format. Section V verifies the effect of our methods and discovers that different tensor-decomposed RNNs have no evident differences in the final recognition scores. Section VI gives some further discussions about our methods and experiments. Section VII concludes this work.

To maintain the consistency of mathematical notation, we will use the bold lower case letter as the vector symbol (e.g. a), the bold upper case letter as the matrix symbol (e.g. A), and the calligraphic bold upper case letter as the tensor notation (e.g. A) in the following contents as well.

II. RELATED WORKS

By utilizing TT, Yang et al. [11] first gained extremely amazing compression ratio and accuracy which verified the potential of tensor-decomposed neural networks. Specifically, for a weight matrix $\boldsymbol{W} \in \mathbb{R}^{M \times N}$ with $M = \prod_{i=1}^{d} m_i$ and $N = \prod_{i=1}^{d} n_i$, it can be reshaped into the *d*th-order tensor \boldsymbol{W} which is as the same as that in Equation (2), and we have [10], [11], [17]

$$\mathcal{W} = \mathcal{G}_1 \bullet \mathcal{G}_2 \bullet \cdots \bullet \mathcal{G}_d \tag{3}$$

where any single $\mathcal{G}_i \in \mathbb{R}^{r_{i-1} \times m_i n_i \times r_i}$ is called the core tensor, all the r_i $(r_0 = r_d = 1)$ are termed as TT ranks, and the operator • is the contracted product or contraction. The corresponding input vector \boldsymbol{x} can also be tensorized into a *d*thorder tensor $\mathcal{X} \in \mathbb{R}^{m_1 \times m_2 \times \cdots \times m_d}$, which can be contracted with \mathcal{G}_i one by one so that the computation of this procedure is relatively efficient. Moreover, tensor network graph [26] shown in Figure 2(a) (limited in 4th-order for convenience) could express the structure of all the contractions distinctly, where each node denotes a single tensor, the connected lines represent the corresponding modes, and any line between two nodes could be contracted.

Pan et al. [13] utilized TR whose corresponding tensorizing approach appears to be the most special. For the weight tensor \mathcal{W} defined in Equation (2), TR generally regards it as the 2*d*th-order rather than *d*th-order tensor as

$$\mathcal{W} = \mathcal{G}_1 \bullet \mathcal{G}_2 \bullet \cdots \bullet \mathcal{G}_d \bullet \mathcal{G}_{d+1} \bullet \mathcal{G}_{d+2} \bullet \cdots \bullet \mathcal{G}_{d+d} \quad (4)$$

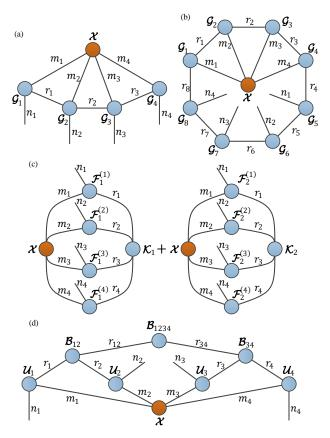


Figure 2: Tensor network graphs of multiplication between input $\mathcal{X} \in \mathbb{R}^{m_1 \times m_2 \times m_3 \times m_4}$ and weight $\mathcal{W} \in \mathbb{R}^{m_1 n_1 \times m_2 n_2 \times m_3 n_3 \times m_4 n_4}$ in (a) TT (b) TR (c) BT and (d) HT. Note that when the input \mathcal{X} is contracted, m_i and n_i in \mathcal{W} are two modes rather than a single mode $m_i n_i$, so matrices $F_p^{(i)}$ and U_i are drawn like tensors here. Besides, \mathcal{X} can link to all the other nodes only in TT format.

where $\mathcal{G}_i \in \mathbb{R}^{r_{i-1} \times m_i \times r_i} \& \mathcal{G}_{d+i} \in \mathbb{R}^{r_{d+i-1} \times n_i \times r_{d+i}}$ are core tensors, and all the $r_i \& r_{d+i}$ are TR ranks ($r_0 = r_{2d} \neq 1$ hence two paired ranks should be contracted at the last operation). Compared with TT, it is clear that TR is more finegrained so that higher compression ratio might be obtained. However, almost half of the core tensors can not be connected to the input \mathcal{X} directly according to Figure 2(b) so that the poor computation complexity is the impassable obstacle for TR.

Ye et al. [12] tried BT to replace TT to compress LSTMs and got better accuracy. For the same weight tensor \mathcal{W} in Equation (2), its BT format can be written as [12], [20]

$$\mathcal{W} = \sum_{p=1}^{P} \mathcal{K}_{p} \bullet \mathbf{F}_{p}^{(1)} \bullet \mathbf{F}_{p}^{(2)} \bullet \dots \bullet \mathbf{F}_{p}^{(d)}$$
(5)

where the right side of the equation is in fact a sum of PTucker-decomposed tensors, $\mathcal{K}_p \in \mathbb{R}^{r_1 \times r_2 \times \cdots \times r_d}$ is the kernel tensor of the *p*th Tucker, and $\mathbf{F}_p^{(i)} \in \mathbb{R}^{r_i \times m_i n_i}$ means the *i*th factor matrix of the *p*th Tucker. It is obvious that more computations should be considered during contracting with \mathcal{X} according to Figure 2(c), where \mathcal{X} has no direct connections to the kernel tensors \mathcal{K}_p .

HT is relatively the most complex tensor-decomposed format as there are multiple different approaches to split the modes of \mathcal{W} in Equation (2) [23]. Generally, both Yin et al. [14] and Wu et al. [22] selected the balanced binary tree to be the basis of HT format for the sake of simplicity, and the specific format is [22]

$$\mathcal{W} = U_1 \bullet \mathcal{B}_{12} \bullet U_2 \bullet \mathcal{B}_{1234} \bullet \cdots$$

$$\bullet U_{d/2} \bullet \mathcal{B}_{12\cdots d} \bullet U_{d/2+1} \bullet \cdots \bullet U_d$$
(6)

where each $U_i \in \mathbb{R}^{m_i n_i \times r_i}$ is called truncated matrix, $\mathcal{B}_{xy} \in \mathbb{R}^{r_x \times r_y \times r_{xy}}$ $(x \in \{1, 3, \dots, d-1, 12, 56, \dots\}$ & $y \in \{2, 4, \dots, d, 34, 78, \dots\}$) is termed as transfer tensor, and all these r_i, r_x, r_y and r_{xy} are HT ranks. Beyond all doubt, even the balanced HT is still complicated, and Figure 2(d) expressly illustrates the complex topology of the multiplication between \mathcal{X} and \mathcal{W} , where all the transfer tensors are not connected to \mathcal{X} so the most efficient inorder traversal can hardly surpass the computation speed of TT [22].

In a word, except TT, all the other tensor decomposition methods can not afford us a satisfying computation efficiency, while conversely TT is the most coarse-grained format which is difficult to provide an impressive compression ratio. On the other hand, there are no obvious variations of precision among different decomposition methods in theory [27], which have not been verified by the related works [11]–[14], [22] since their experimental details are not exactly the same. Hence, it is very significant to develop a novel tensor format to optimize both the space and computation complexity of RNNs, and study whether the accuracy of different tensor-decomposed RNNs have differences.

III. KCP DECOMPOSITION

In this section, we introduce the knowledge of KCP to reinforce the theoretical foundation of our methods, by first analysing some characteristics of KT, since the latter is the seed of KCP. Furthermore, as it is hard to find proofs for some important conclusions in the studies of predecessors [24], [25], we give our own ones here.

A. Restricted KT Decomposition

In fact, the most general KT format defined in Equation (2) is very flexible, since $l_i = m_i n_i$ might not be the unique factorization. For example, assume there is $m_i = a_i b_i$, we can force $l_i = a_i \times (b_i n_i)$ and apply this factorization to some parts of factor tensors, then \mathcal{A}_k and \mathcal{B}_k under the different value of k will have different shapes. Undoubtedly, this flexibility is unfriendly to practical applications. Therefore, we just consider the KT format whose m_i and n_i are unchanged for all k. We term this format as the *restricted KT decomposition* (*RKT*), and all the following descriptions of KT and KCP shall be based on RKT unless otherwise indicated.

For RNNs, weight matrices are in fact 2nd-order tensors, thus researchers always reshaped them into high-ordered tensors to achieve better compression ratio just like Equation (3), and this approach is known as *tensorizing* [10]. Obviously, in analogy with Equation (2), KT format inherently has the pathway of tensorizing. Therefore, for the weight matrix $W \in \mathbb{R}^{M \times N}$ defined in Equation (3), its KT format of tensorizing defined in Equation (2) can yield a rank-K factorization of W like [25]

$$\boldsymbol{W} = \sum_{k=1}^{K} \boldsymbol{a}_k \boldsymbol{b}_k^{\mathrm{T}}.$$
 (7)

where $a_k = \text{vec}(\mathcal{A}_k) \in \mathbb{R}^M$ and $b_k = \text{vec}(\mathcal{B}_k) \in \mathbb{R}^N$ are the vectorization of factor tensors. However, this equation defined in [25] is lack of proof so we will give our own here with the definition of multi-indices which is also helpful to the following other proofs.

Definition 1 (Multi-indices). For a dth-order tensor $\mathcal{A} \in \mathbb{R}^{n_1 \times n_2 \times \cdots \times n_d}$ whose entry has the indices $(\nu_1, \nu_2, \cdots, \nu_d)$, if its k ($k \in \{2, 3, \cdots, d\}$) modes n_{i+1} , n_{i+2} , \cdots , n_{i+k} ($i \in \{0, 1, \cdots, d-2\}$) are reshaped into a single mode m, i.e., $m = n_{i+1}n_{i+2} \cdots n_{i+k}$, the corresponding indices $(\nu_{i+1}, \nu_{i+2}, \cdots \nu_{i+k})$ will become $\mu = \overline{\nu_{i+1}\nu_{i+2}\cdots\nu_{i+k}}$ and $\mu \in \{0, 1, \cdots, m-1\}$, which is termed as multi-indices and can be calculated as [28]

$$\mu = \overline{\nu_{i+1}\nu_{i+2}\cdots\nu_{i+k}} = \nu_{i+1} + \nu_{i+2}n_{i+1} + \dots + \nu_{i+k}n_{i+1}\cdots n_{i+k-1}$$
(8)

in which we rule the value of index to begin at 0 for brevity.

Lemma 1 (Rank-K Factorization). If the dth-order tensor $\mathcal{W} \in \mathbb{R}^{m_1n_1 \times m_2n_2 \times \cdots \times m_dn_d}$ has the KT format defined in Equation (2), then its $(M \times N)$ matricization can be represented by Equation (7) with the constraints $M = \prod_{i=1}^d m_i$ and $N = \prod_{i=1}^d n_i$.

Proof. According to Equation (2), the entry of \mathcal{W} is

$$\mathcal{W}(\overline{\mu_1\nu_1}, \overline{\mu_2\nu_2}, \cdots, \overline{\mu_d\nu_d}) = \sum_{k=1}^{K} \mathcal{A}_k(\mu_1, \mu_2, \cdots, \mu_d) \mathcal{B}_k(\nu_1, \nu_2, \cdots, \nu_d)$$
(9)

where $\mu_i \in \{0, 1, \dots, m_i - 1\}$ and $\nu_i \in \{0, 1, \dots, n_i - 1\}$. When we reshape \mathcal{W} to the matrix \mathcal{W} , because of the constraints $M = \prod_{i=1}^d m_i$ and $N = \prod_{i=1}^d n_i$, we have

$$\mathcal{W}(\overline{\mu_1\nu_1},\cdots,\overline{\mu_d\nu_d}) = W(\overline{\mu_1\cdots\mu_d},\overline{\nu_1\cdots\nu_d}).$$
(10)

Similarly, if we stretch A_k and B_k into vectors a_k and b_k respectively, we have

$$\mathcal{A}_k(\mu_1, \mu_2, \cdots, \mu_d) = a_k(\overline{\mu_1 \mu_2 \cdots \mu_d})$$

$$\mathcal{B}_k(\nu_1, \nu_2, \cdots, \nu_d) = b_k(\overline{\nu_1 \nu_2 \cdots \nu_d}).$$
 (11)

Based on the simultaneous Equations (9), (10) and (11), there is

$$W(\overline{\mu_1\mu_2\cdots\mu_d},\overline{\nu_1\nu_2\cdots\nu_d})$$

$$=\sum_{k=1}^{K}a_k(\overline{\mu_1\mu_2\cdots\mu_d})b_k(\overline{\nu_1\nu_2\cdots\nu_d})$$
(12)

which can conclude this lemma.

The Lemma 1 can afford us at least two aspects of inspirations. One is that KT contains tensorizing approach which is necessary to compress weight matrices in terms of tensors. The other is that the KT rank K might determine the precision of decomposition to a great extent.

B. Bounds of KT Rank

Though the KT rank K of weight matrix W is important, finding a specific K is in fact an NP-hard problem since Equation (7) appears to be a 2nd-order CP format. The following lemma can give the explanation.

Lemma 2 (Solve K of W is NP-hard). For a known matrix W defined in Equation (7), to determine its KT rank K is NP-hard.

Proof. For any paired vectors, their spanned matrix is equivalent to their outer product, i.e.,

$$\boldsymbol{a}\boldsymbol{b}^{\mathrm{T}} = \boldsymbol{a} \circ \boldsymbol{b} \tag{13}$$

where \circ denotes the outer product. Therefore, each $a_k b_k^{\mathrm{T}}$ is a rank-1 2nd-order tensor (matrix), and Equation (7) is a standard CP decomposition of W. As solving the CP rank is NP-hard [29], this lemma is then proved.

Even so, we can still work out the bounds of KT rank to help to design our following KCP-RNNs. Inspired by the external Lemma 1 in [30], we give a lemma bellow to discuss the bounds of K.

Lemma 3 (Bounds of KT Rank). For a known matrix W defined in Equation (7), if it has the KT format defined in Equation (2), then the bounds of KT rank should be

$$R \le K \le C^{(\mathcal{W})} \tag{14}$$

where R is the matrix rank of W, $C^{(\widetilde{W})}$ is the CP rank of the (2d)th-order tensor $\widetilde{W} \in \mathbb{R}^{m_1 \times m_2 \times \cdots \times m_d \times n_1 \times n_2 \times \cdots \times n_d}$.

Proof. Firstly, there is

j

$$R = \operatorname{rank}(\boldsymbol{W}) = \operatorname{rank}\left(\sum_{k=1}^{K} \boldsymbol{a}_k \boldsymbol{b}_k^{\mathrm{T}}\right).$$
 (15)

Secondly, for the matrices $a_k b_k^{\mathrm{T}}$, we have

$$\operatorname{rank}\left(\sum_{k=1}^{K} \boldsymbol{a}_{k} \boldsymbol{b}_{k}^{\mathrm{T}}\right) \leq \operatorname{rank}(\boldsymbol{a}_{1} \boldsymbol{b}_{1}^{\mathrm{T}}) + \operatorname{rank}(\boldsymbol{a}_{2} \boldsymbol{b}_{2}^{\mathrm{T}}) + \cdots + \operatorname{rank}(\boldsymbol{a}_{K} \boldsymbol{b}_{K}^{\mathrm{T}}) = K.$$
(16)

Thirdly, in terms of Lemma 2, K is the CP rank of W, and W is in fact the matricization of \widetilde{W} rather than \mathcal{W} . According to Lemma 1 in [30], the CP rank of a tensor is always not less than the rank of its matricization. Therefore, we have

$$K \le C^{(\mathcal{W})}.\tag{17}$$

Finally, this lemma is established by combing (15), (16) and (17). \Box

Trace back to the BT decomposition defined in Equation (5), there should be $1 \leq P < C^{(\mathcal{W})}$, which hints that the KT rank K could be higher than the BT rank P since usually there are 1 < R and $C^{(\mathcal{W})} < C^{(\widetilde{\mathcal{W}})}$. This might imply that KT has more potential ability of parallel computing than BT.

C. From KT to KCP

Suppose the maximum m_i and n_i are m and n respectively, it is easy to conclude that the space complexity of Equation (7) should be

$$\mathcal{O}\left((m^d + n^d)K\right) \tag{18}$$

which is not very efficient since it still has exponential terms. Fortunately, Lemma 2.1 in [24] claims that if $a_k = \text{vec}(\mathcal{A}_k) \in \mathbb{R}^M$ and $b_k = \text{vec}(\mathcal{B}_k) \in \mathbb{R}^N$ could still be decomposed as the *d*th-order tensors in CP format, \mathcal{W} will become a sparse CP format, i.e., KCP, which can make the space complexity lower. However, the proof of this lemma is still lacked in [24], so we give our own proof below.

Theorem 1 (KCP). For the tensor \mathcal{W} in KT format defined in Equation (2), if its factor tensors \mathcal{A}_k and \mathcal{B}_k could be further decomposed in CP format like

$$\mathcal{A}_{k} = \mathcal{I}_{k}^{(\mathcal{A})} \bullet \mathbf{A}_{k}^{(1)} \bullet \mathbf{A}_{k}^{(2)} \bullet \cdots \bullet \mathbf{A}_{k}^{(d)}$$
$$\mathcal{B}_{k} = \mathcal{I}_{k}^{(\mathcal{B})} \bullet \mathbf{B}_{k}^{(1)} \bullet \mathbf{B}_{k}^{(2)} \bullet \cdots \bullet \mathbf{B}_{k}^{(d)}$$
(19)

where $\mathbf{A}_{k}^{(i)} \in \mathbb{R}^{m_{i} \times C_{k}^{(\mathcal{A})}}$, $\mathbf{B}_{k}^{(i)} \in \mathbb{R}^{n_{i} \times C_{k}^{(\mathcal{B})}}$, both $\mathcal{I}_{k}^{(\mathcal{A})}$ and $\mathcal{I}_{k}^{(\mathcal{B})}$ are superdiagonal tensors, $C_{k}^{(\mathcal{A})}$ and $C_{k}^{(\mathcal{B})}$ are the CP ranks of \mathcal{A}_{k} and \mathcal{B}_{k} respectively. Then \mathcal{W} could also be represented in CP format as

$$\boldsymbol{\mathcal{W}} = \boldsymbol{\mathcal{I}}^{(\boldsymbol{\mathcal{W}})} \bullet \boldsymbol{W}^{(1)} \bullet \boldsymbol{W}^{(2)} \bullet \cdots \bullet \boldsymbol{W}^{(d)}$$
(20)

where $\mathbf{W}^{(i)} \in \mathbb{R}^{m_i n_i \times C^{(\mathcal{W})}}$, and $C^{(\mathcal{W})} = \sum_{k=1}^{K} C_k^{(\mathcal{A})} C_k^{(\mathcal{B})}$ is the CP rank of \mathcal{W} . Besides, each $\mathbf{W}^{(i)}$ is a sparse partitioned matrix like

$$\boldsymbol{W}^{(i)} = \begin{bmatrix} \boldsymbol{A}_1^{(i)} \otimes \boldsymbol{B}_1^{(i)} & \boldsymbol{A}_2^{(i)} \otimes \boldsymbol{B}_2^{(i)} & \cdots & \boldsymbol{A}_K^{(i)} \otimes \boldsymbol{B}_K^{(i)} \end{bmatrix}.$$
(21)

Proof. The proof can be found in Appendix.

D. Space Complexity and Compression Ratio

Although CP is negative to deal with the curse of dimensionality [15], the KCP format defined in Theorem 1 has sparse and partitioned factor matrices because of the existence of Kronecker products, so the complexity of the superdiagonal kernel tensor $\mathcal{I}^{(W)}$ might be roughly ignored by assuming the nonzero entries from $\mathcal{I}^{(W)}$ can construct the vector $\mathbf{1}_{C(W)}$ [31]. If we suppose the maximum CP ranks of $C_k^{(\mathcal{A})}$ and $C_k^{(\mathcal{B})}$ are $C^{(\mathcal{A})}$ and $C^{(\mathcal{B})}$ respectively, the space complexity of Equation (20) is easy to be obtained as

$$\mathcal{O}\left(d(mC^{(\mathcal{A})} + nC^{(\mathcal{B})})K\right) \tag{22}$$

which no longer includes exponential terms compared with Equation (18). Naturally, the compression ratio of KCP should be

$$\Phi = \frac{(mn)^d}{d(mC^{(\mathcal{A})} + nC^{(\mathcal{B})})K}$$
(23)

which evidently reduces the space complexity of \mathcal{W} from the exponential to the polynomial level.

IV. RNNS IN KCP FORMAT

In this section, we first give two algorithms to deal with the multiplication between the input tensor \mathcal{X} and the weight tensor \mathcal{W} in KCP format, then discuss the superiority of KCP in the aspect of complexity, finally propose the KCP-RNNs based on LSTMs.

A. Fast Multiplication between Input and Weight

Since the normal vector-matrix multiplication is also contraction, the input tensor can compute with the factor matrices defined in Equation (20) one by one, and inspired by [12], making the kernel tensor as the last contracted one is better than coping its original location. Thus the multiplication between \mathcal{X} and \mathcal{W} in KCP format can be represented like

$$\mathcal{Y} = \mathcal{X} \bullet W^{(1)} \bullet W^{(2)} \bullet \dots \bullet W^{(d)} \bullet \mathcal{I}^{(\mathcal{W})}$$
(24)

where $\boldsymbol{\mathcal{Y}} \in \mathbb{R}^{n_1 \times n_2 \times \cdots \times n_d}$ is the output tensor that could be reshaped into $\boldsymbol{y} \in \mathbb{R}^N$. However, with the continuous contractions from left to right in Equation (24), every mode $C^{(\boldsymbol{\mathcal{W}})}$ is accumulated as only m_i is contracted each time, i.e., the mode $(C^{(\boldsymbol{\mathcal{W}})})^d$ shall be contracted at the last \bullet in Equation (24), and the corresponding computation complexity should be

$$\mathcal{O}\left(\left(d\max\{m,n\}^{d+1}+n^d\right)\left(C^{(\mathcal{A})}C^{(\mathcal{B})}K\right)^d\right)$$
(25)

which increases exponentially with the ranks.

Fortunately, the kernel tensor of CP is superdiagonal while that of Tucker is not, so we could contract every $C^{(\mathcal{W})}$ gradually during the procedure of Equation (24) without remarkable influence. Algorithm 1 describes our fast multiplication in detail, and Figure 3(a) illustrates this strategy vividly. Note that the kernel tensor $\mathcal{I}^{(\mathcal{W})}$ is resolved into each factor matrix, so the curse of dimensionality is solved to some extent.

Nevertheless, in theory, computation complexity of Algorithm 1 is not efficient enough, because the considerable accumulation of CP ranks $C^{(\mathcal{W})} = \sum_{k=1}^{K} C_k^{(\mathcal{A})} C_k^{(\mathcal{B})}$ might make the size of $W^{(i)}$ very large. Therefore, a more relaxed strategy, which breaks the barrier between contraction • and Kronecker product \otimes to let the input \mathcal{X} pass each $A_k^{(i)}$ and $B_k^{(i)}$ in sequence, should be taken into account. In detail, for $\mathcal{Y} = \mathcal{X} \bullet W^{(1)} \bullet W^{(2)}$ which shall be reprocessed to split the CP rank $C^{(\mathcal{W})}$, each $A_k^{(i)}$ and $B_k^{(i)}$ should be multiplied separately. This procedure could ensure the output \mathcal{Y} invariant according to the theorem below.

Theorem 2 (Relaxed Fast Multiplication). For the input $\mathcal{X} \in \mathbb{R}^{m_1 \times m_2}$ and the output $\mathcal{Y} = \mathcal{X} \bullet W^{(1)} \bullet W^{(2)}$ which is dealt with by Algorithm 1, \mathcal{Y} could also be obtained as

$$\boldsymbol{\mathcal{X}}_{k} = \left(\left(\left(\left(\boldsymbol{\mathcal{X}} \bullet \boldsymbol{A}_{k}^{(1)} \right) \otimes \boldsymbol{B}_{k}^{(1)} \right) \bullet \operatorname{vec}(\boldsymbol{A}_{k}^{(2)}) \right) \bullet \left(\boldsymbol{B}_{k}^{(2)} \right)^{\mathrm{T}} \right)$$
$$\boldsymbol{\mathcal{Y}} = \sum_{k} \boldsymbol{\mathcal{X}}_{k}.$$
(26)

Proof. The proof can be found in Appendix. \Box

It should be emphasized that Theorem 2 can only deal with $\mathcal{X} \bullet W^{(1)} \bullet W^{(2)}$. In other words, it cannot be naively extended

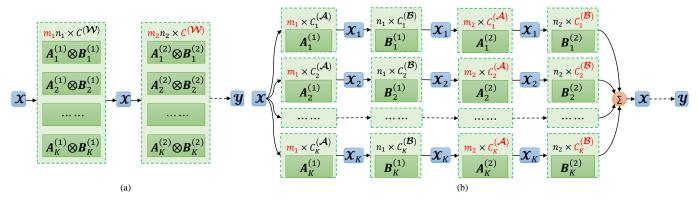


Figure 3: Multiplication between input and weight in KCP format according to (a) Algorithm 1 and (b) Algorithm 2. The modes drawn in red should be contracted.

Algorithm 1 Strict Fast Multiplication between Input and Weight in KCP Format.

Input:

Input data $\mathcal{X} \in \mathbb{R}^{m_1 \times m_2 \times \cdots \times m_d}$: KCP-weight \mathcal{W} defined in Equation (20). **Output:** Output data $\boldsymbol{\mathcal{Y}} \in \mathbb{R}^{n_1 \times n_2 \times \cdots \times n_d}$ in Equation (24). 1: for $i = 1 \longrightarrow d$ do
$$\begin{split} & \text{for } k = 1 \longrightarrow K \mathop{\rm do}_{}_{} \\ & \mathbf{D}_k^{(i)} \in \mathbb{R}^{m_i n_i \times C_k^{(\mathbf{A})} C_k^{(\mathbf{B})}} \longleftarrow \mathbf{A}_k^{(i)} \otimes \mathbf{B}_k^{(i)}; \end{split}$$
2: 3: end for 4: $\boldsymbol{W}^{(i)} \in \mathbb{R}^{m_i n_i \times C^{(\boldsymbol{w})}} \longleftarrow$ merge all $\boldsymbol{D}_k^{(i)}$ according to 5: Equation (21); if $i \mod 2 \neq 0$ then 6: $\begin{array}{l} \boldsymbol{\mathcal{X}}^{(i)} \in \mathbb{R}^{n_1 \cdots n_{i-1} m_{i+1} \cdots m_d \times m_i} \leftarrow \text{ reshape } \boldsymbol{\mathcal{X}}; \\ \boldsymbol{W}^{(i)} \in \mathbb{R}^{m_i \times n_i C^{(\boldsymbol{\mathcal{W}})}} \leftarrow \text{ reshape } \boldsymbol{W}^{(i)}; \\ \boldsymbol{\mathcal{X}} \in \mathbb{R}^{n_1 \cdots n_{i-1} m_{i+1} \cdots m_d \times n_i C^{(\boldsymbol{\mathcal{W}})}} \leftarrow \boldsymbol{\mathcal{X}}^{(i)} \bullet \boldsymbol{W}^{(i)}; \end{array}$ 7: 8: 9. else if $i \mod 2 = 0$ then 10: $\mathcal{X}^{(i)} \in \mathbb{R}^{n_1 \cdots n_{i-1} m_{i+1} \cdots m_d \times m_i C^{(\mathcal{W})}} \longleftarrow \text{ reshape } \mathcal{X};$ 11: $\boldsymbol{W}^{(i)} \in \mathbb{R}^{m_i C^{(\boldsymbol{w})} \times n_i} \leftarrow \text{reshape } \boldsymbol{W}^{(i)}; \\ \boldsymbol{\mathcal{X}} \in \mathbb{R}^{n_1 \cdots n_{i-1} m_{i+1} \cdots m_d \times n_i} \leftarrow \boldsymbol{\mathcal{X}}^{(i)} \bullet \boldsymbol{W}^{(i)}; \end{cases}$ 12: 13: end if 14: 15: end for 16: if d mode $2 \neq 0$ then $\boldsymbol{\mathcal{Y}} \longleftarrow \boldsymbol{\mathcal{X}} \bullet \boldsymbol{i}^{(\boldsymbol{\mathcal{W}})}$, vector $\boldsymbol{i}^{(\boldsymbol{\mathcal{W}})} \in \mathbb{R}^{C^{(\boldsymbol{\mathcal{W}})}}$ from $\boldsymbol{\mathcal{I}}^{(\boldsymbol{\mathcal{W}})}$ 17 should be contracted to remove the mode $C^{(\mathcal{W})}$; 18: else 19: $\mathcal{Y} \leftarrow \mathcal{X};$ 20: end if 21: return \mathcal{Y} .

to $\mathcal{X} \bullet W^{(1)} \bullet W^{(2)} \bullet W^{(3)} \bullet W^{(4)}$ and any longer case that d > 4, because there is no inherent contraction between $W^{(2)}$ and $W^{(3)}$ as shown in Figure 4(b). Accordingly, $\sum_k \mathcal{X}_k$ must be done when every even number of i is passed.

Specifically, Algorithm 2 describes the entire procedure of repeatedly using Theorem 2 to calculate $\mathcal{X} \bullet \mathcal{W}$, which can also be seen in Figure 3(b) vividly. Nevertheless, stacking K matrices $A_k^{(i)}$ or $B_k^{(i)}$ to a single one just like Equation (21)

Algorithm 2 Relaxed Fast Multiplication between Input and Weight in KCP Format (*d* is even).

Input: Input data $\mathcal{X} \in \mathbb{R}^{m_1 \times m_2 \times \cdots \times m_d}$: KCP-weight \mathcal{W} defined in Equation (20). **Output:** Output data $\boldsymbol{\mathcal{Y}} \in \mathbb{R}^{n_1 \times n_2 \times \cdots \times n_d}$ in Equation (24). 1: for $i = 1 \longrightarrow d$ do for $k = 1 \longrightarrow K$ do 2: if $i \mod 2 \neq 0$ then 3: $oldsymbol{\mathcal{X}}_k \longleftarrow oldsymbol{\mathcal{X}}$ 4: $\begin{aligned} & \boldsymbol{\mathcal{X}}_{k} \in \mathbb{R}^{n_{1} \cdots n_{i-1} m_{i+1} \cdots m_{d} \times m_{i}} \longleftarrow \text{ reshape } \boldsymbol{\mathcal{X}}_{k}; \\ & \boldsymbol{\mathcal{X}}_{k} \in \mathbb{R}^{n_{1} \cdots n_{i-1} m_{i+1} \cdots m_{d} \times C_{k}^{(\boldsymbol{\mathcal{A}})}} \longleftarrow \boldsymbol{\mathcal{X}}_{k} \bullet \boldsymbol{A}_{k}^{(i)}; \\ & \boldsymbol{\mathcal{X}}_{k, j} \in \mathbb{R}^{n_{1} \cdots n_{i-1} m_{i+1} \cdots m_{d} n_{i} \times C_{k}^{(\boldsymbol{\mathcal{A}})} C_{k}^{(\boldsymbol{\mathcal{B}})}} \longleftarrow \boldsymbol{\mathcal{X}}_{k} \otimes \end{aligned}$ 5: 6: 7: $m{B}_{k}^{(i)}$ else if $i \mod 2 = 0$ then $\mathcal{X}_k \in \mathbb{R}^{n_1 \cdots n_{i-1} m_{i+1} \cdots m_d \times C_k^{(\mathcal{B})} \times m_i C_k^{(\mathcal{A})}} \longleftarrow \text{re-}$ 8: 9: shape \mathcal{X}_k ; $\mathcal{X}_k \in \mathbb{R}^{n_1 \cdots n_{i-1}m_{i+1} \cdots m_d \times C_k^{(\mathcal{B})}} \longleftarrow \mathcal{X}_k \bullet$ vec $(\mathcal{A}_k^{(i)});$ 10: $oldsymbol{\mathcal{X}}_k \in \mathbb{R}^{n_1 \cdots n_{i-1} m_{i+1} \cdots m_d imes n_i} \longleftarrow oldsymbol{\mathcal{X}}_k ullet \left(oldsymbol{B}_k^{(i)}
ight)^1;$ 11: end if 12: end for 13: if $i \mod 2 = 0$ then 14: $\mathcal{X} \leftarrow \sum_k \mathcal{X}_k$ 15: 16: end if 17: end for 18: return $\mathcal{Y} \leftarrow \mathcal{X}$.

is not suggested, since $KC^{(\mathcal{A})} \cdot KC^{(\mathcal{B})}$ operations will be produced during the Kronecker product in Equation (26), contrarily, only $KC^{(\mathcal{A})}C^{(\mathcal{B})}$ operations are needed in Algorithm 2.

B. Computation Complexity

It is easy to work out that the whole computation complexity of Algorithm 1 should be

$$\mathcal{O}\left(d\max\{m,n\}^{d+1}C^{(\boldsymbol{\mathcal{A}})}C^{(\boldsymbol{\mathcal{B}})}K\right).$$
(27)

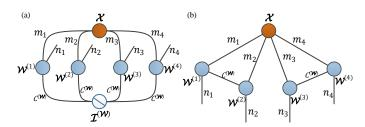


Figure 4: Tensor network graphs of multiplication between input and weight in KCP format under (a) naive strategy and (b) Algorithm 1.

This result is more efficient than Equation (25), and is very close to the computation complexity of the multiplication in TT format, which is about $\mathcal{O}\left(d\max\{m,n\}^{d+1}r^2\right)$ according to [10] where r is the maximum TT rank. The underlying reason from the other perspective is that Algorithm 1 allows the input \mathcal{X} to connect to all the factor matrices $W^{(i)}$ directly as shown in Figure 4. Thanks to the characteristic of CP, we could assume the nonzero superdiagonal line in $\mathcal{I}^{(\mathcal{W})}$ is $\mathbf{1}_{C(\mathcal{W})}$ [31] and can be resolved into each $W^{(i)}$, so that every $C^{(\mathcal{W})}$ could be contracted one by one to relax the curse of dimensionality of CP.

However, as we have already mentioned, the relaxed fast multiplication defined in Theorem 2 has more efficient computation complexity, since any accumulation of $C^{(\mathcal{A})}$ and $C^{(\mathcal{B})}$ is avoided. Therefore, Algorithm 2 is faster than Algorithm 1 under most circumstances at least in theory. The theorem below gives the specific computation complexity of Algorithm 2 and explains that its upper bound will not exceed Equation (27).

Theorem 3 (Relaxed Computation Complexity). *The computation complexity of Algorithm 2 should be*

$$\mathcal{O}\left(d\max\{m,n\}^d \left(\frac{1}{2}C^{(\mathcal{A})} + \frac{1}{2}C^{(\mathcal{B})} + C^{(\mathcal{A})}C^{(\mathcal{B})}\right)K\right),\tag{28}$$

whose upper bound is defined in Equation (27) which is the computation complexity of Algorithm 1.

Proof. The proof can be found in Appendix. \Box

Undoubtedly, the computation complexity of either Equation (27) or (28) is much lower than that in Equation (25). Still and all, because of the variant and elusive hardware/software environment, Algorithm 2 does not always run faster than Algorithm 1, particularly in Python framework. We suggest to choose the appropriate algorithm based on the physical truth.

Table I: Comparison of space and computation complexity among the weight matrix in Ori.(original), TT, BT, TR, HT and KCP format.

Forma	t Space	Computation
Ori.	$\mathcal{O}\left((mn)^d\right)$	$\mathcal{O}\left((mn)^d\right)$
TT	$\mathcal{O}\left((d-2)mnr^2+2mnr\right)$	$\mathcal{O}\left(d\max\{m,n\}^{d+1}r^2\right)$
BT	$\mathcal{O}\left((dmnr + r^d)P\right)$	$\mathcal{O}\left((d\max\{m,n\}^{d+1}+n^d)r^dP\right)$
TR	$\mathcal{O}\left(d(m+n)r^2\right)$	$\mathcal{O}\left(d(m^d+n^d)r^3\right)$
HT	$\mathcal{O}\left((d-1)r^3 + dmnr\right)$	$\mathcal{O}\left((2d-1)\max\{m,n\}^{d+1}r^{1+\log_2 d}\right)$
KCP	$\mathcal{O}\left(d(m+n)rK\right)$	$\mathcal{O}\left(\operatorname{dmax}\{m,n\}^{d}(r+r^{2})K\right)$

To highlight the possible superiority of KCP in the aspect of complexity, we make Table I to give the complete comparison of space and computation complexity among TT, BT, TR, HT and our KCP according to Equation (3), (5), (4), and (6), respectively. For expressing concisely, we denote $r = C^{\mathcal{A}} = C^{\mathcal{B}}$ for KCP. It is easy to realize that in Table I the complexity of KCP might be lower than other kinds of tensor decomposition, since there is no mn and r with high power in the space complexity of KCP, and no combination of $\max\{m, n\}^{d+1}$ and r with high power in the computation complexity of KCP.

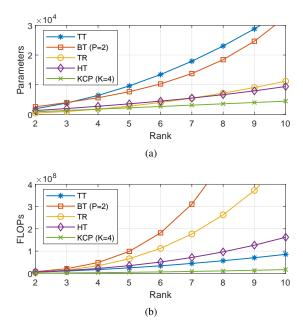


Figure 5: Variation curves of (a) parameters and (b) FLOPs in regard to ranks of TT, BT, TR, HT and KCP. For drawing easily, we let d = 4, m = 20, n = 8, and $r = C^{\mathcal{A}} = C^{\mathcal{B}}$.

For comparing more intuitively, we also display Figure 5 to check their trends of concrete parameters and FLOPs as the rank grows. Specifically, we assume P = 2 for BT according to [12] and K = 4 for KCP. Synthetically, both space and computation complexity of KCP are obviously more efficient than other tensor formats especially under high ranks. That is, our KCP takes making both space and computation complexity efficient in consideration.

C. KCP-RNN

Following the related works [11]–[14], in most cases only input matrices W_{θ} defined in Equation (1) are necessary to be compressed for tensor-decomposed RNNs. Thus, making Algorithm 1 as an example, the multiplication $W_{\theta}x(t)$ could be transformed into

$$\mathrm{KCP}(\boldsymbol{W}_{\theta}, \boldsymbol{x}(t)) = \boldsymbol{\mathcal{X}}(t) \bullet \boldsymbol{W}_{\theta}^{(1)} \bullet \boldsymbol{W}_{\theta}^{(2)} \bullet \cdots \bullet \boldsymbol{W}_{\theta}^{(d)} \quad (29)$$

which is similar to Equation (24) but the last unnecessary $\mathcal{I}^{(\mathcal{W})}$ is omitted because here we mainly consider Algorithm 1 and *d* is even. Note that $\text{KCP}(\mathbf{W}_{\theta}, \mathbf{x}(t))$ could also be computed under Algorithm 2 which is cumbersome to describe in formulation. Naturally, not only LSTMs, Equation (29) can also be used to compress GRUs.

Table II: Comparison of performance among tensor-decomposed LSTMs in original, TT, BT, TR, HT and KCP format based on UCF11 dataset. "Avg Acc" is the average accuracy of the last 100 epochs in our own experiments. "Parameters" records the parameters of the matrices W_{θ} , but "MFLOPs" represents the operations of the whole LSTM. Note that both the best and the second best indicators are highlighted.

Performance	Ori.	TT	BT	TR	HT	(4,4,2)-KCP	(4,2,2)-KCP
Top-1 Acc (Ours)	71.9	87.2	88.1	86.9	87.8	88.1	86.9
Avg Acc (Ours)	67.4	85.2	85.7	84.5	85.1	86.0	84.3
Parameters	58,982,400	11,904	10,496	6,300	4,992	4,736	2,624
Compression Ratio	-	$4,955 \times$	$5,620 \times$	$9,362 \times$	$11,815 \times$	12,454×	22,478×
MFLOPs	335.5	77.2	264.8	211.7	125.4	73.1	37.9

Table III: Comparison of performance among tensor-decomposed LSTMs in original, TT, BT, TR, HT and KCP format based on Youtube Celebrities Face dataset.

Performance	Ori.	TT	BT	TR	HT	(4,4,2)-KCP	(4,2,2)-KCP
Top-1 Acc (Ours)	75.4	86.4	84.3	86.6	86.6	85.3	85.3
Avg Acc (Ours)	70.8	85.0	83.0	85.5	85.9	83.8	83.9
Parameters	58,982,400	12,800	12,288	6,300	5,888	5,632	3,072
Compression Ratio	-	$4,608 \times$	$4,800 \times$	$9,362 \times$	$10,017 \times$	10,473×	19,200×
MFLOPs	355.5	130.8	480.7	211.7	227.2	122.4	63.1

Table IV: Comparison of performance among tensor-decomposed LSTMs in original, TT, BT, TR, HT and KCP format based on UCF50 dataset.

Performance	Ori.	TT	BT	TR	HT	(6,4,4)-KCP	(6,4,2)-KCP	(6,2,2)-KCP
Top-1 Acc (Ours)	66.9	86.6	87.1	86.2	84.4	87.1	87.1	85.9
Avg Acc (Ours)	65.4	85.0	85.2	84.5	82.2	85.4	85.3	84.1
Parameters	530,841,600	33,408	31,104	10,032	12,960	8,640	7,296	4,320
Compression Ratio	-	$15,890 \times$	$17,067 \times$	$52,915 \times$	$40,960 \times$	$61,440 \times$	72,758×	122,880×
MFLOPs	3312.6	417.7	3,588.6	419.1	609.4	336.8	252.0	191.8

V. EXPERIMENTS

This section verifies the efficiency of our KCP-RNNs on UCF11, Youtube Celebrities Face, and UCF50 datasets, which have already become the benchmarks to test tensordecomposed RNNs. All the experiments here are executed in TensorFlow. The KCP-RNNs follow the proposed Algorithm 1 since Algorithm 2 has poor running time on Python platform.

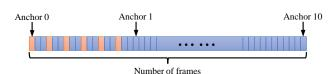


Figure 6: Uniformly segmented clips for sampling validation frames. The validation video is evenly divided into 10 clips, then from each clip, 6 frames are uniformly and discretely sampled.

A. Experiments on UCF11

All of the related tensor-decomposed works have tested their methods to compress LSTMs on UCF11 dataset [11]–[14], [22], so we mainly follow them to experiment our KCP-LSTM based on this dataset. Besides, most of the training settings are also the same with these existing works.

In detail, we resize each sampled video frame from $320 \times 240 \times 3$ to $160 \times 120 \times 3=57600$ as a vector, and in total 6 frames are sampled as an input data. Naturally, there are 6 units along the temporal direction in the KCP-LSTM, whose single hidden layer has 256 neurons. The tensorizing shapes of the input and output are respectively set as $8 \times 20 \times 20 \times 18$ and $4 \times 4 \times 4 \times 4$, which follow [11], [12]. Correspondingly, KCP ranks are set into two groups, one contains K = 4, $C^{(\mathcal{A})} = 4$, $C^{(\mathcal{B})} = 2$ (termed as (4,4,2)-KCP), the other is lighter with K = 4, $C^{(\mathcal{A})} = 2$, $C^{(\mathcal{B})} = 2$ (termed as (4,2,2)-KCP). We also select the Adam optimizer and set the initial learning rate as 0.001 [11]–[14]. The number of training epochs is 400, which is utilized by [12], [13] and better than traditional 100.

We also reproduce these former works in TT, BT, TR, and HT formats to make a comprehensive comparison. Except TR whose tensorizing and ranks are specific [13], [21], all these experiments utilize the shapes $8 \times 20 \times 20 \times 18$ and $4 \times 4 \times 4 \times 4$ with rank 4 mentioned above. Note that the experiments in [14] are made on the shape $8 \times 10 \times 10 \times 9 \times 8$ that is not considered

here for comparing conveniently and convincingly. We follow the related works to execute the 5-fold cross validation [11]– [14], where each validation sample is tested with 10 uniformly segmented clips [32], the strategy of which is explained in Figure 6 iconically.

The synthetic results are listed in Table II, in which it can be abstractly learned that there is no tangible evidence to reflect different tensor formats can cause significant differences in accuracy. Besides, TR, HT, and KCP get relatively much fewer parameters, while TT and KCP achieve faster calculation.

B. Experiments on Youtube Celebrities Face

Youtube Celebrities Face is also a commonly used dataset for tensor-decomposed RNNs [11], [14], so we try this to test our KCP-LSTM and other kinds of tensor-decomposed LSTMs as well. Most of the training settings including (4,4,2)- and (4,2,2)-KCP are also the same with those of UCF11 but a little differences, which include that, the input shape is tensorized as $4 \times 20 \times 20 \times 36$ following [11], and weight decay with 0.01 is applied for all the tensor-decomposed LSTMs.

Table III exhibits the results of these experiments, and it seems that the variant tensorizing shape of the input, i.e., from $8 \times 20 \times 20 \times 18$ to $4 \times 20 \times 20 \times 36$, is harmful to the tensor-decomposed LSTMs in BT and KCP formats. However, (4,2,2)-KCP can get significantly lower space and computation complexity than any other one.

C. Experiments on UCF50

UCF50 is a more complex dataset which could be regarded as the extension of UCF11, so we follow [22] to verify whether the similar experimental results can also be obtained on this dataset. We adopt a wider hidden layer, which has 2304 neurons, and the relatively balanced tensorizing shapes, i.e, $15 \times 16 \times 16 \times 15$ and $8 \times 6 \times 6 \times 8$ [22]. Specifically, for the reproduced LSTMs in TT, BT, and HT formats, most ranks are improved from 4 to 6 [11], [12], [14], while for TR, most ranks are enlarged from 5 to 6 [13]. With regard to KCP, in total 3 different formats with K = 6, i.e., (6,4,4)-, (6,4,2)- and (6,2,2)-KCP, are considered. Besides, since we realize that the wider hidden layer makes faster convergence, the random leftright flipping for training data augmentation is added here, and the upper number of epochs is limited at 200. All the other training settings are the same with those on Youtube Celebrities Face dataset.

According to the results recorded in Table IV, our KCP-LSTMs can still keep the competitive accuracy compared with other kinds of tensor-decomposed networks. Meanwhile, each specific KCP-LSTM has lower parameters and MFLOPs than any other kind of tensor-decomposed one.

VI. DISCUSSIONS

In this section, we discuss some characteristics of KCP format, particularly the weights sharing in LSTMs and the potential for parallel computing. The comparison with other correlative state-of-the-art practices will also be given.

A. Weights Sharing

Yang et al. [11] first realized that the weights sharing could be taken into account during compressing TT-LSTM, i.e., concatenate all the input matrices W_f , W_i , W_z , and W_o defined in Equation (1) to a larger matrix $W \in \mathbb{R}^{4M \times N}$ to compress as shown in Figure 7(a). Likewise, for KCP-LSTM, by consulting Equation (19) strictly, only $A_k^{(1)} \in \mathbb{R}^{m_1 \times C_k^{(\mathcal{A})}}$ is not shared since $A_k^{(1)}$ and $B_k^{(1)}$ are two separate matrices so that we can just concatenate $A_k^{(1)}$ generally. However, in practice we discover that just making $A_k^{(1)}$ independent is not enough, and considering both $A_k^{(1)}$ and $B_k^{(1)}$, i.e., $W^{(1)}$, to be unshared can make up the accuracy loss significantly as shown in Figure 8. The corresponding schematic diagram of our modified weights sharing of KCP-LSTM is illustrated in Figure 7(b), in which we have not drawn all $A_k^{(i)} \otimes B_k^{(i)}$ on account of the limitation of writing space.

The results of tensor-decomposed LSTMs with weights sharing on UCF11, Youtube Celebrities Face, and UCF50 datasets are displayed in Table V, VI, and VII, respectively. The compression ratio of each tensor-decomposed LSTM is evidently improved compared with Table II, III and IV. It is amazing that the compression ratio of (6,2,2)-KCP-LSTM, which could still maintain the accuracy, is about 2.8×10^5 times, and is extremely higher than any other kind of tensor decomposition.

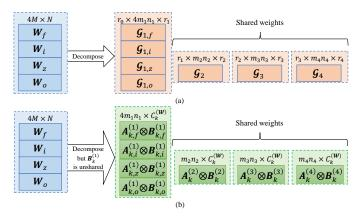


Figure 7: Schematic diagrams of weights sharing of (a) TT-LSTM and (b) KCP-LSTM. Note that there are in total K components for each factor matrix $\boldsymbol{W}^{(i)}$, but only the kth component is drawn here to delegate all.

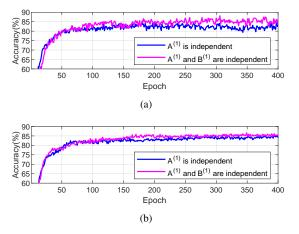


Figure 8: Learning curves of (4,4,2)-KCP-LSTMs under different weights sharing on (a) UCF11 and (b) Youtube Celebrities Face datasets.

B. Compression Effect

All of our experiments represent the compression effect of multiple tensor-decomposed LSTMs comprehensively. We find that it is arbitrary to claim which kind of tensor decomposition method is the best on preserving information by scanning Table II, III, IV, V, VI and VII. Specifically, as we mentioned in Section I, reviewing related works [11]–[14] might draw a conclusion that the level of superiority is TT < BT < TR < HT, which is perhaps misleading according to our own practices, where TT-LSTM with weights sharing even gets the best accuracy on UCF11. The experimental results also reflect that the lack of uniqueness of KT [25] has no significant influence on the compression effect of KCP-RNNs. Synthetically, KCP-LSTM has its particular advantages in both space and computation complexity at least for the standard applications without elaborate weights sharing.

Learning curves illustrated in Figure 9 further verify our opinion intuitively since the curves of different tensordecomposed formats are all very close. However, it seems that KCP-LSTM converges a bit slower sometimes, but its final level of accuracy has no significant difference compared with other tensor-decomposed LSTMs.

Table V: Comparison of performance among tensor-decomposed LSTMs in original, TT, BT, TR, HT and KCP format with weights sharing based on UCF11 dataset.

Performance	Ori.	TT	BT	TR	HT	(4,4,2)-KCP	(4,2,2)-KCP
Top-1 Acc (Ours)	71.9	88.4	85.3	86.6	86.0	88.1	85.0
Avg Acc (Ours)	67.4	86.2	83.1	84.4	83.7	85.2	82.4
Parameters	58,982,400	3,360	3,392	1,725	1,632	1,664	994
Compression Ratio	-	$17,554 \times$	$17,389 \times$	$34,193 \times$	36,141 ×	$35,446 \times$	59,338×
MFLOPs	335.5	37.1	100.6	118.9	49.1	52.6	27.2

Table VI: Comparison of performance among tensor-decomposed LSTMs in original, TT, BT, TR, HT and KCP format with weights sharing based on Youtube Celebrities Face dataset.

Performance	Ori.	TT	BT	TR	HT	(4,4,2)-KCP	(4,2,2)-KCP
Top-1 Acc (Ours)	75.4	86.1	84.8	87.2	86.4	86.6	86.4
Avg Acc (Ours)	70.8	85.0	83.4	85.6	85.0	85.3	84.4
Parameters	58,982,400	3,392	3,456	1,725	1,664	1,696	960
Compression Ratio	-	$17.389 \times$	$17.067 \times$	$34,193 \times$	35,446×	34,777×	61,440×
MFLOPs	355.5	50.5	154.5	118.9	74.6	81.6	41.9

Table VII: Comparison of performance among tensor-decomposed LSTMs in original, TT, BT, TR, HT and KCP format with weights sharing based on UCF50 dataset.

Performance	Ori.	TT	BT	TR	HT	(6,4,4)-KCP	(6,4,2)-KCP	(6,2,2)-KCP
Top-1 Acc (Ours)	66.9	86.7	86.3	86.4	87.5	87.0	86.6	86.7
Avg Acc (Ours)	65.4	85.0	84.2	84.5	85.8	85.1	85.0	85.5
Parameters	530,841,600	10,512	12,096	2,724	5,400	3,816	3,192	1,908
Compression Ratio	-	$50,499 \times$	43,886×	194,876×	$98,304 \times$	$139,109 \times$	166,304×	278,219×
MFLOPs	3312.6	250.8	1,092.3	293.7	297.8	257.8	210.1	169.3

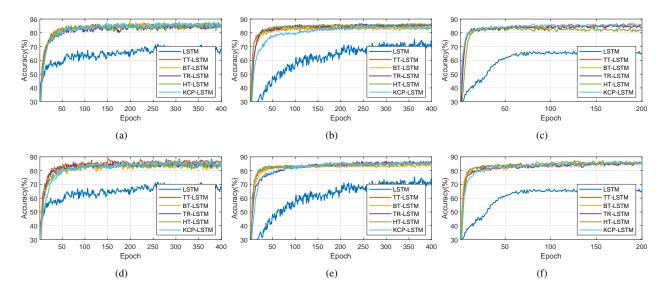


Figure 9: Learning curves of tensor-decomposed LSTMs on (a) UCF11, (b) Youtube Celebrities Face, and (c) UCF50 without weights sharing; on (d) UCF11, (e) Youtube Celebrities Face, and (f) UCF50 with weights sharing. Here we only show the (4,4,2)- and (6,4,4)-KCP-LSTM.

C. KT Rank

Combining with the inspiration from Lemma 1, we discover that KT rank K is more important than CP ranks $C^{\mathcal{A}}$ and $C^{\mathcal{B}}$. For example, it is easy to work out that the amount of parameters of (4,2,2)-KCP and (2,4,4)-KCP are the same, however, the former runs much better than the latter one as demonstrated in Figure 10(a) and (c). For relatively complex UCF50 dataset, the same phenomenon can be seen in Figure 10(e) by comparing (6,4,4)-KCP and (4,6,6)-KCP. This means that K makes more contribution to the expressive ability of KCP-LSTMs, and in comparison the number of parameters is the secondary, since the learning curves grouped in Figure 10(b), (d), and (f) are much closer separately. More importantly, with the same number of parameters, higher K brings more efficient computation complexity. According to Table II and III, the MFLOPs of (4,2,2)-KCP-LSTMs on UCF11 and Youtube Face Celebrities are 37.9 and 63.1 respectively, while those of (2,2,4)-KCP-LSTMs could be separately calculated as 60.9 and 109.1. Likewise, (6,4,4)-KCP-LSTM on UCF50 dataset has 336.8 MFLOPs recorded in Table IV, whereas the MFLOPs of (4,6,6)-KCP-LSTM are about 417.5.

D. Potential Parallel Computing

Since both BT and KCP have the form of sum, these two tensor decomposition methods become the most probable

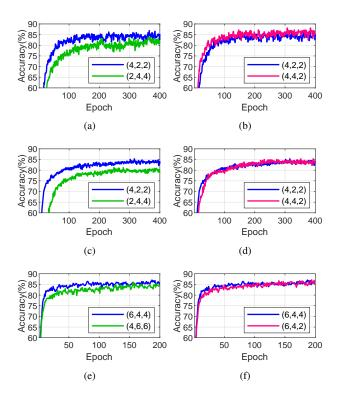


Figure 10: Learning curves of KCP-LSTMs with different KT rank but the same amounts of parameters, or the variant parameters under the same KT rank, on (a)(b) UCF11, (c)(d) Youtube Celebrities Face, and (e)(f) UCF50 datasets.

formats that could be dealt with concurrently. Lemma 3 hints that KCP has better potential for parallel computing than BT. Space complexity listed in Table I could give a more obvious explanation. Concretely, even if we do not consider the kernel tensor in BT, i.e., r^d is removed, for a fair comparison, there should be

$$\mathcal{O}\left(dmnrP\right) = \mathcal{O}\left(d(m+n)CK\right) \tag{30}$$

where $C = \max\{C^{(\mathcal{A})}, C^{(\mathcal{B})}\}$. Further, in practice, Tucker rank r is set as 4 [12] while CP rank C is also 4 in most of our experiments. Therefore, we have

$$K = \frac{mn}{m+n}P\tag{31}$$

in which $(mn)/(m+n) \ge 1$ resulting $K \ge P$, is usually established since $\min\{m, n\} \ge 2$ in tensorizing. For example, BT-LSTM in [12] has P = 2 on UCF11 dataset, while our KCP-LSTM has K = 4, and even if so KCP-LSTM still gets lower parameters according to Table II and V.

What needs to be emphasized is that, standard KCP format defined in Equation (20) should not be considered for parallel computing. Contrarily, directly using Equation (2) by substituting \mathcal{A}_k and \mathcal{B}_k with Equation (19) is the only choice. Nevertheless, the strategy of Algorithm 1 could still be transplanted into the procedure of the multiplication between \mathcal{X} and each $W_k^{(i)} = A_k^{(i)} \otimes B_k^{(i)}$ to gradually remove the CP ranks $C_k^{(\mathcal{W})} = C_k^{(\mathcal{A})} C_k^{(\mathcal{B})}$. If so, the ideal computation complexity will be further reduced from $\mathcal{O}\left(d\max\{m,n\}^{d+1}C^{(\mathcal{A})}C^{(\mathcal{B})}K\right)$ to

 $\mathcal{O}\left(\dim \{m, n\}^{d+1}C^{(\mathcal{A})}C^{(\mathcal{B})}\right)$ according to Equation (27). The intuitionistic description of the parallel computing in KCP format is exhibited in Figure 11, which is very similar to Figure 3(b), and both of them should carry out $\sum_k \mathcal{X}_k$ when the even number of *i* is passed because of the limitation of Theorem 2. Spontaneously, Algorithm 2 is also a natural choice for parallel computing.

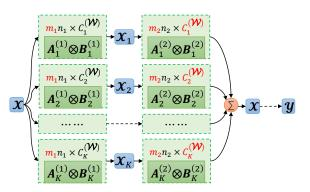


Figure 11: Parallel multiplication between input and weight in KCP format on the basis of Algorithm 1.

Here we use KCP-weights in our experiments on UCF11 and UCF50 datasets, i.e., $(8 \cdot 4) \times (20 \cdot 4) \times (20 \cdot 4) \times (18 \cdot 4)$ with K = 4 and $(15 \cdot 8) \times (16 \cdot 6) \times (16 \cdot 6) \times (15 \cdot 8)$ with K = 6, to design a simple simulation to test the power of parallel computing of KCP. We let the CP rank to be $C = C^{(\mathcal{A})} = C^{(\mathcal{B})}$ and set it from 2 to 100 to test their inference time of multiplications under serial and parallel strategies respectively, of which the former is referred to Figure 3(a) and the latter is consulted with Figure 11 by utilizing multiprocess. As demonstrated in Figure 12, it is clear that the parallel multiplication has obvious superiority over the normal serial algorithm, and this advantage is enlarging as the scale of rank grows.

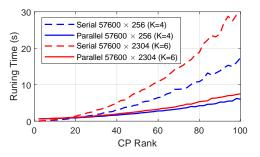


Figure 12: Serial vs parallel multiplication between input and weight in KCP format on the basis of Algorithm 1.

However, when the CP rank is relatively low, the superiority of parallel computing is missing. The reason is that the cost of building sub-processes might be heavier than the saved MFLOPs by parallel computing. To implement the full power of parallel computing of KCP, we deem that combining with the specific hardware architecture to minimize the cost of managing multi-process or multi-thread is necessary in future works.

E. Comparison with Typical Works

Finally, here we give a brief comparison between our results and other typical works in Table VIII to highlight the superiority of KCP-RNNs. Since most of our training settings follow the previous typical works [11]–[14], [22] that all utilized weights sharing, our results listed here are just copied from Table V, VI and VII. For fairness, the amount of parameters of the entire tensor-decomposed LSTMs is shown rather than only W_{θ} . Obviously, in most cases, performances of our KCP-LSTMs could be matched with those typical works, and further the RNNs in KCP format can give consideration to both efficient space and computation complexity. Note that we mainly focus on the practices using end-to-end training in view of our own experiments, but unfortunately, most of them on UCF50 need pre-training.

Table VIII: Comparing our experimental results with partial typical works on UCF11, Youtube Celebrities Face, and UCF50 datasets.

L. L	JCF11		
Method	Top-1 Acc	Parameters	MFLOPs
Visual Attention (2016) [33]	85.0	108M	-
TT-LSTM (2017) [11]	79.6	0.268M	37.1
TT-GRU (2017) [11]	81.3	0.203M	31.2
BT-LSTM (2018) [12]	85.3	0.268M	100.6
TR-LSTM (2019) [13]	86.9	0.267M	118.9
HT-LSTM (2020) [22]	79.7	7.4M	-
5th-order HT-LSTM (2020) [14]	87.2	0.266M	-
Ours (4,4,2)-KCP-LSTM	88.1	0.267M	52.6
Ours (4,2,2)-KCP-LSTM	85.0	0.266M	27.2
	Celebrities Fac	-	
Method	Top-1 Acc	MPs	MFLOPs
Multi-manifold (2015) [34]	78.5	0.1M	-
RRNN (2016) [35]	86.6	38M	381
TT-LSTM (2017) [11]	75.5	0.278M	50.5
TT-GRU (2017) [11]	80.0	0.212M	44.5
5th-order HT-LSTM (2020) [14]	88.1	0.275M	-
Ours (4,4,2)-KCP-LSTM	86.6	0.267M	81.6
Ours (4,2,2)-KCP-LSTM	86.4	0.266M	41.9
	JCF50		
Method	Top-1 Acc	MPs	MFLOPs
VGG-F (2017) [36]	78.0	74M	724
SDMA-TDD (2019) [37]	89.0	59M	-
Fusion Feature (2019) [38]	91.1	111M	-
HT-LSTM (2020) [22]	76.6	7.4M	-
Ours (6,4,4)-KCP-LSTM	87.0	5.4M	257.8
Ours (6,4,2)-KCP-LSTM	86.6	5.4M	210.1
Ours (6,2,2)-KCP-LSTM	86.7	5.4M	169.3

VII. CONCLUSIONS

This paper introduces a novel tensor-decomposed KCP-RNN, which is based on the knowledge of KT and KCP tensor decomposition. We also prove some important lemmas and theorems to consolidate corresponding theoretical foundations of KT and KCP. Our experiments on UCF11, Youtube Celebrities Face, and UCF50 datasets reveal that different kinds of tensor-decomposed RNNs do not have significant differences on accuracy no matter with or without weights sharing. This conclusion might correct the possible misleading opinion, i.e., each latter one is better than the former one among TT, BT, TR and HT, caused by pre-existing related works [12]–[14]. Nevertheless, our KCP-RNN has its own superiority that the multiplication in KCP format is good for not only lightweight space complexity, but also efficient computation complexity. Moreover, we discuss that KCP-RNN has the best potential for parallel computing, which is a promising point in future works.

Appendix

A. Proof of the Theorem 1

Proof. Above all, it is necessary to simplify the object of proof. Therefore, suppose this theorem is correct, according to the definition of CP, the contraction format defined in Equation (20) can also be represented as the sum of rank-1 tensors like

$$\boldsymbol{\mathcal{W}} = \sum_{c=1}^{C^{(\boldsymbol{\mathcal{W}})}} \boldsymbol{w}_c^{(1)} \circ \boldsymbol{w}_c^{(2)} \circ \dots \circ \boldsymbol{w}_c^{(d)}$$
(32)

where $w_c^{(i)} \in \mathbb{R}^{m_i n_i}$ comes from the *c*th column vector of $W^{(i)}$. If we stack all these $W^{(i)}$ as a matrix \overline{W} like

$$\overline{\boldsymbol{W}} = \begin{bmatrix} \boldsymbol{W}^{(1)} \\ \boldsymbol{W}^{(2)} \\ \vdots \\ \boldsymbol{W}^{(d)} \end{bmatrix}, \qquad (33)$$

then the *c*th rank-1 tensor $\boldsymbol{w}_c^{(1)} \circ \boldsymbol{w}_c^{(2)} \circ \cdots \circ \boldsymbol{w}_c^{(d)}$ from Equation (32) is composed by the entries of the *c*th column of $\overline{\boldsymbol{W}}$. Likewise, the first $C_1^{(\mathcal{A})}C_1^{(\mathcal{B})}$ rank-1 tensors on the right side of Equation (32) are made up of entries of the first $C_1^{(\mathcal{A})}C_1^{(\mathcal{B})}$ column vectors of $\overline{\boldsymbol{W}}$, and these column vectors can be manifested as

$$\overline{\boldsymbol{W}}[:,c_1] = \begin{bmatrix} \boldsymbol{A}_1^{(1)} \otimes \boldsymbol{B}_1^{(1)} \\ \boldsymbol{A}_1^{(2)} \otimes \boldsymbol{B}_1^{(2)} \\ \vdots \\ \boldsymbol{A}_1^{(d)} \otimes \boldsymbol{B}_1^{(d)} \end{bmatrix}$$
(34)

where $c_1 \in \{1, 2, \dots, C_1^{(\mathcal{A})} C_1^{(\mathcal{B})}\}$. As both Equation (32) and (2) are the format of summation for \mathcal{W} , there should be

$$\sum_{k=1}^{K} \boldsymbol{\mathcal{A}}_{k} \otimes \boldsymbol{\mathcal{B}}_{k} = \sum_{c=1}^{C^{(\boldsymbol{W})}} \boldsymbol{w}_{c}^{(1)} \circ \boldsymbol{w}_{c}^{(2)} \circ \cdots \circ \boldsymbol{w}_{c}^{(d)}.$$
(35)

Then according to (34) and (35), since $\overline{W}[:, c_1]$ only refers to k = 1, there should be

-

$$\mathbf{4}_1 \otimes \mathbf{\mathcal{B}}_1 = \sum_{c=1}^{C_1^{(\mathbf{A})} C_1^{(\mathbf{B})}} \boldsymbol{w}_c^{(1)} \circ \boldsymbol{w}_c^{(2)} \circ \cdots \circ \boldsymbol{w}_c^{(d)}.$$
(36)

Without loss of generality, k = 1 is enough since the similar result to Equation (36) could be obtained when $k \neq 1$ on the basis of linear superposition.

With this simplification of the theorem, we can assume K = 1 and just prove that

$$\begin{pmatrix} \mathcal{I}_{1}^{(\mathcal{A})} \bullet A_{1}^{(1)} \bullet \cdots \bullet A_{1}^{(d)} \end{pmatrix} \otimes \begin{pmatrix} \mathcal{I}_{1}^{(\mathcal{B})} \bullet B_{1}^{(1)} \bullet \cdots \bullet B_{1}^{(d)} \end{pmatrix}$$
$$= \sum_{c=1}^{C_{1}^{(\mathcal{A})} C_{1}^{(\mathcal{B})}} \boldsymbol{w}_{c}^{(1)} \circ \boldsymbol{w}_{c}^{(2)} \circ \cdots \circ \boldsymbol{w}_{c}^{(d)}.$$
(37)

Firstly, consider the left side of Equation (37), CP-tensors in contraction format can be rewritten in the sum of rank-1 tensors like

$$\left(\sum_{\gamma=1}^{C_1^{(\mathcal{A})}} \boldsymbol{a}_{\gamma}^{(1)} \circ \boldsymbol{a}_{\gamma}^{(2)} \circ \cdots \circ \boldsymbol{a}_{\gamma}^{(d)}\right) \otimes \left(\sum_{\tau=1}^{C_1^{(\mathcal{B})}} \boldsymbol{b}_{\tau}^{(1)} \circ \boldsymbol{b}_{\tau}^{(2)} \circ \cdots \circ \boldsymbol{b}_{\tau}^{(d)}\right)$$
(38)

where $a_{\gamma}^{(i)} \in \mathbb{R}^{m_i}$ and $b_{\tau}^{(i)} \in \mathbb{R}^{n_i}$. Assume the corresponding indices of m_i , n_i and $m_i n_i$ are, respectively, α_i , β_i and ω_i , combining (2) and (38), we have

$$\mathcal{W}(\omega_{1},\omega_{2},\cdots,\omega_{d}) = \mathcal{W}(\alpha_{1}\beta_{1},\alpha_{2}\beta_{2},\cdots,\alpha_{d}\beta_{d})$$

$$= \mathcal{A}(\alpha_{1},\alpha_{2},\cdots,\alpha_{d})\mathcal{B}(\beta_{1},\beta_{2},\cdots,\beta_{d})$$

$$= \left(\sum_{\gamma=1}^{C_{1}^{(\mathcal{A})}}a_{\gamma}^{(1)}(\alpha_{1})\cdots a_{\gamma}^{(d)}(\alpha_{d})\right)\left(\sum_{\tau=1}^{C_{1}^{(\mathcal{B})}}b_{\tau}^{(1)}(\beta_{1})\cdots b_{\tau}^{(d)}(\beta_{d})\right)$$

$$= \left(\sum_{\gamma=1}^{C_{1}^{(\mathcal{A})}}\left(\prod_{i=1}^{d}a_{\gamma}^{(i)}(\alpha_{i})\right)\right)\left(\sum_{\tau=1}^{C_{1}^{(\mathcal{B})}}\left(\prod_{i=1}^{d}b_{\tau}^{(i)}(\beta_{i})\right)\right)$$

$$= \sum_{\gamma=1}^{C_{1}^{(\mathcal{A})}}\sum_{\tau=1}^{C_{1}^{(\mathcal{B})}}\left(\prod_{i=1}^{d}a_{\gamma}^{(i)}(\alpha_{i})b_{\tau}^{(i)}(\beta_{i})\right).$$
(39)

Secondly, observe the right side of Equation (37), from \mathcal{W} to its CP format, we have

$$\mathcal{W}(\omega_{1}, \omega_{2}, \cdots, \omega_{d}) = \sum_{c=1}^{C_{1}^{(\mathcal{A})} C_{1}^{(\mathcal{B})}} w_{c}^{(1)}(\omega_{1}) w_{c}^{(2)}(\omega_{2}) \cdots w_{c}^{(d)}(\omega_{d}) = \sum_{c=1}^{C_{1}^{(\mathcal{A})} C_{1}^{(\mathcal{B})}} \left(\prod_{i=i}^{d} w_{c}^{(i)}(\omega_{i}) \right).$$
(40)

Define the *i*th sub-matrix in Equation (34) as $A_1^{(i)} \otimes B_1^{(i)} = D^{(i)} \in \mathbb{R}^{m_i n_i \times C_1^{(\mathcal{A})} C_1^{(\mathcal{B})}}$, then any single entry $w_c^{(i)}(\omega_i)$ in Equation (40) is actually the entry $D^{(i)}(\omega_i, c)$ because submatrices in Equation (34) are the factor matrices of CP when K = 1, i.e., $D^{(i)} = W^{(i)}$. So we have

$$w_c^{(i)}(\omega_i) = D^{(i)}(\omega_i, c) = D^{(i)}(\overline{\alpha_i \beta_i}, \overline{\gamma \tau})$$

= $A_1^{(i)}(\alpha_i, \gamma) B_1^{(i)}(\beta_i, \tau)$ (41)

where γ and τ are indices of $C_1^{(\mathcal{A})}$ and $C_1^{(\mathcal{B})}$ respectively. Similarly, if we rewrite Equation (19) to the sum of rank-1 tensors, just like $w_c^{(i)}(\omega_i) = D^{(i)}(\omega_i, c)$, we have

$$A_1^{(i)}(\alpha_i, \gamma) B_1^{(i)}(\beta_i, \tau) = a_{\gamma}^{(i)}(\alpha_i) b_{\tau}^{(i)}(\beta_i).$$
(42)

In accordance with simultaneous Equations (40), (41) and (42), we have

$$\mathcal{W}(\omega_{1}, \omega_{2}, \cdots, \omega_{d}) = \sum_{c=1}^{C_{1}^{(\mathcal{A})} C_{1}^{(\mathcal{B})}} \left(\prod_{i=i}^{d} w_{c}^{(i)}(\omega_{i}) \right)$$

$$= \sum_{\gamma=1}^{C_{1}^{(\mathcal{A})}} \sum_{\tau=1}^{C_{1}^{(\mathcal{B})}} \left(\prod_{i=i}^{d} a_{\gamma}^{(i)}(\alpha_{i}) b_{\tau}^{(i)}(\beta_{i}) \right).$$
(43)

Finally, according to Equation (39) and (43), Equation (37) is established, then this theorem is proved.

B. Proof of the Theorem 2

Proof. In the angle of entries, if we assume the indices of m_i , n_i , and $C^{(\mathcal{W})}$ are α_i , β_i , and c respectively, according to Algorithm 1, we could have

$$\mathcal{Y}(\beta_1, \beta_2) = \sum_{c=1}^{C^{(\mathcal{W})}} \sum_{\alpha_1=1}^{m_1} \sum_{\alpha_2=1}^{m_2} \mathcal{X}(\alpha_1, \alpha_2) W^{(1)}(\overline{\alpha_1 \beta_1}, c) W^{(2)}(\overline{\alpha_2 \beta_2}, c).$$

$$(44)$$

Meanwhile, if we assume the indices of $C_k^{(\mathcal{A})}$ and $C_k^{(\mathcal{B})}$ are separately γ_k and τ_k , Equation (26) could be represented as

$$\mathcal{Y}(\beta_{1},\beta_{2}) = \sum_{k=1}^{K} \sum_{\alpha_{1}=1}^{m_{1}} \sum_{\alpha_{2}=1}^{m_{2}} \sum_{\gamma_{k}=1}^{C_{k}^{(\boldsymbol{A})}} \sum_{\tau_{k}=1}^{C_{k}^{(\boldsymbol{B})}} \mathcal{X}(\alpha_{1},\alpha_{2}) A_{k}^{(1)}(\alpha_{1},\gamma_{k}) \qquad (45)$$
$$B_{k}^{(1)}(\beta_{1},\tau_{k}) A_{k}^{(2)}(\alpha_{2},\gamma_{k}) B_{k}^{(2)}(\beta_{2},\tau_{k}).$$

Naturally, we can just prove that the right sides of Equation (44) and (45) are equal.

According to Theorem 1, the column structure of $W^{(i)}$ defined in Equation (21) is

$$\underbrace{[\underbrace{\boldsymbol{A}_{1}^{(i)} \otimes \boldsymbol{B}_{1}^{(i)}}_{c_{1} \in [1, C_{1}^{(\boldsymbol{W})}]} \underbrace{\boldsymbol{A}_{2}^{(i)} \otimes \boldsymbol{B}_{2}^{(i)}}_{c_{2} \in [1, C_{2}^{(\boldsymbol{W})}]} \cdots \underbrace{\boldsymbol{A}_{K}^{(i)} \otimes \boldsymbol{B}_{K}^{(i)}}_{c_{K} \in [1, C_{K}^{(\boldsymbol{W})}]}$$
(46)

where c_k is the index of the local columns $C_k^{(\mathcal{A})} C_k^{(\mathcal{B})}$ which is represented as $C_k^{(\mathcal{W})}$ here, and we have $c_k = \overline{\gamma_k \tau_k}$. If we denote $\mathcal{D}_k^{(i)} = \mathcal{A}_k^{(i)} \otimes \mathcal{B}_k^{(i)}$ as shown in Algorithm 1, based on (46), the contraction of mode $C_1^{(\mathcal{W})}$ could be regarded as the contractions of modes $C_1^{(\mathcal{W})}$, $C_2^{(\mathcal{W})}$, ..., $C_k^{(\mathcal{W})}$. $C_{K}^{(\mathcal{W})}$. Hence, entries in the right side of Equation (44) could be further transformed as

$$\begin{split} \mathcal{Y}(\beta_{1},\beta_{2}) \\ &= \sum_{\alpha_{1}=1}^{m_{1}} \sum_{\alpha_{2}=1}^{m_{2}} \mathcal{X}(\alpha_{1},\alpha_{2}) \left(\sum_{c=1}^{C^{(\mathbf{W})}} W^{(1)}(\overline{\alpha_{1}\beta_{1}},c) W^{(2)}(\overline{\alpha_{2}\beta_{2}},c) \right) \\ &= \sum_{\alpha_{1}=1}^{m_{1}} \sum_{\alpha_{2}=1}^{m_{2}} \mathcal{X}(\alpha_{1},\alpha_{2}) \left(\sum_{c_{1}=1}^{C^{(\mathbf{W})}} D_{1}^{(1)}(\overline{\alpha_{1}\beta_{1}},c_{1}) D_{1}^{(2)}(\overline{\alpha_{2}\beta_{2}},c_{1}) \right) \\ &+ \sum_{c_{2}=1}^{C^{(\mathbf{W})}} D_{2}^{(1)}(\overline{\alpha_{1}\beta_{1}},c_{2}) D_{2}^{(2)}(\overline{\alpha_{2}\beta_{2}},c_{2}) + \dots + \\ \sum_{c_{2}=1}^{C^{(\mathbf{W})}} D_{K}^{(1)}(\overline{\alpha_{1}\beta_{1}},c_{K}) D_{K}^{(2)}(\overline{\alpha_{2}\beta_{2}},c_{K}) \right) \\ &= \sum_{\alpha_{1}=1}^{m_{1}} \sum_{\alpha_{2}=1}^{m_{2}} \mathcal{X}(\alpha_{1},\alpha_{2}) \sum_{k=1}^{K} \sum_{c_{k}=1}^{C^{(\mathbf{W})}} D_{k}^{(1)}(\overline{\alpha_{1}\beta_{1}},c_{k}) D_{k}^{(2)}(\overline{\alpha_{2}\beta_{2}},c_{k}) \\ &= \sum_{\alpha_{1}=1}^{m_{1}} \sum_{\alpha_{2}=1}^{m_{2}} \mathcal{X}(\alpha_{1},\alpha_{2}) \sum_{k=1}^{K} \sum_{\gamma_{k}=1}^{C^{(\mathbf{A})}} \sum_{\tau_{k}=1}^{C^{(\mathbf{B})}} D_{k}^{(1)}(\overline{\alpha_{1}\beta_{1}},\overline{\gamma_{k}\tau_{k}}) \\ D_{k}^{(2)}(\overline{\alpha_{2}\beta_{2}},\overline{\gamma_{k}\tau_{k}}) \end{split}$$

$$=\sum_{\alpha_{1}=1}^{m_{1}}\sum_{\alpha_{2}=1}^{m_{2}}\mathcal{X}(\alpha_{1},\alpha_{2})\sum_{k=1}^{K}\sum_{\gamma_{k}=1}^{C_{k}^{(\mathbf{A})}}\sum_{\tau_{k}=1}^{C_{k}^{(\mathbf{B})}}A_{k}^{(1)}(\alpha_{1},\gamma_{k})B_{k}^{(1)}(\beta_{1},\tau_{k})$$

$$A_{k}^{(2)}(\alpha_{2},\gamma_{k})B_{k}^{(2)}(\beta_{2},\tau_{k})$$

$$=\sum_{k=1}^{K}\sum_{\alpha_{1}=1}^{m_{1}}\sum_{\alpha_{2}=1}^{m_{2}}\sum_{\gamma_{k}=1}^{C_{k}^{(\mathbf{A})}}\sum_{\tau_{k}=1}^{C_{k}^{(\mathbf{B})}}\mathcal{X}(\alpha_{1},\alpha_{2})A_{k}^{(1)}(\alpha_{1},\gamma_{k})B_{k}^{(1)}(\beta_{1},\tau_{k})$$

$$A_{k}^{(2)}(\alpha_{2},\gamma_{k})B_{k}^{(2)}(\beta_{2},\tau_{k})$$
(47)

which can conclude this theorem by combining with Equation (45).

C. Proof of the Theorem 3

Proof. Firstly, according to Algorithm 2, there are totally 2d operations in single branch k, since d is even. Therefore, just considering i = 1 and i = 2 is enough to infer the whole computation complexity. As described in Algorithm 2 and intuitively shown in Figure 3(b), $C^{(\mathcal{A})}$ is introduced when $\mathcal{A}_{k}^{(1)}$ is passed, then $C^{(\mathcal{B})}$ is introduced by Kronecker product with $\mathcal{B}_{k}^{(1)}$, finally $C^{(\mathcal{A})}$ and $C^{(\mathcal{B})}$ are separately contracted during the following two operations. The separate computation complexity of these four steps are $\mathcal{O}(\max\{m,n\}^d C^{(\mathcal{A})})$, $\mathcal{O}(\max\{m,n\}^d C^{(\mathcal{A})} C^{(\mathcal{B})})$, $\mathcal{O}(\max\{m,n\}^d C^{(\mathcal{A})} C^{(\mathcal{B})})$, and $\mathcal{O}(\max\{m,n\}^d C^{(\mathcal{B})})$. Therefore, consider all the K branches, from i = 1 to i = 2, the computation complexity is

$$\mathcal{O}\left(\max\{m,n\}^d \left(C^{(\mathcal{A})} + C^{(\mathcal{B})} + 2C^{(\mathcal{A})}C^{(\mathcal{B})}\right)K\right).$$
(48)

Naturally, the whole corresponding computation complexity of Algorithm 2 should be

$$\mathcal{O}\left(d\max\{m,n\}^d \left(\frac{1}{2}C^{(\mathcal{A})} + \frac{1}{2}C^{(\mathcal{B})} + C^{(\mathcal{A})}C^{(\mathcal{B})}\right)K\right).$$
(49)

Secondly, for any meaningful tensorizing, there must be $\max\{m, n\} \ge 2$, which could result

$$(\max\{m,n\}-1)C^{(\mathcal{A})}C^{(\mathcal{B})} \ge C^{(\mathcal{A})}C^{(\mathcal{B})}.$$
 (50)

In addition, since $C^{(\mathcal{A})} \in \mathbb{N}_+$ and $C^{(\mathcal{B})} \in \mathbb{N}_+$, there always have

$$C^{(\mathcal{A})}C^{(\mathcal{B})} \ge \frac{1}{2} \left(C^{(\mathcal{A})} + C^{(\mathcal{B})} \right).$$
(51)

On the basis of Inequality (50) and (51), we could have

$$\max\{m, n\} C^{(\mathcal{A})} C^{(\mathcal{B})} \ge \frac{1}{2} C^{(\mathcal{A})} + \frac{1}{2} C^{(\mathcal{B})} + C^{(\mathcal{A})} C^{(\mathcal{B})},$$
(52)

which obviously implies that

$$\mathcal{O}\left(d\max\{m,n\}^{d+1}C^{(\boldsymbol{\mathcal{A}})}C^{(\boldsymbol{\mathcal{B}})}K\right) \geq \mathcal{O}\left(d\max\{m,n\}^{d}\left(\frac{1}{2}C^{(\boldsymbol{\mathcal{A}})}+\frac{1}{2}C^{(\boldsymbol{\mathcal{B}})}+C^{(\boldsymbol{\mathcal{A}})}C^{(\boldsymbol{\mathcal{B}})}\right)K\right).$$
(53)

ACKNOWLEDGMENT

This work was supported partially by National Key R&D Program of China (2018YEF0200200), and Beijing Academy of Artificial Intelligence (BAAI), and the Science and Technology Major Project of Guangzhou (202007030006), and the open project of Zhejiang Laboratory.

REFERENCES

- S. Hochreiter and J. Schmidhuber, "Long short-term memory," *Neural Computation*, vol. 9, no. 8, pp. 1735–1780, 1997.
- [2] K. Cho, B. van Merrienboer, C. Gulcehre, F. Bougares, H. Schwenk, and Y. Bengio, "Learning phrase representations using rnn encoder-decoder for statistical machine translation," in *Conference on Empirical Methods* in Natural Language Processing (EMNLP), 2014.
- [3] Y. Bengio, P. Simard, and P. Frasconi, "Learning long-term dependencies with gradient descent is difficult," *IEEE Transactions on Neural Networks*, vol. 5, no. 2, pp. 157–166, 1994.
- [4] K. Greff, R. K. Srivastava, J. Koutník, B. R. Steunebrink, and J. Schmidhuber, "LSTM: A search space odyssey," *IEEE Transactions on Neural Networks and Learning Systems*, vol. 28, no. 10, pp. 2222–2232, 2017.
- [5] L. Deng, G. Li, S. Han, L. Shi, and Y. Xie, "Model compression and hardware acceleration for neural networks: A comprehensive survey," *Proceedings of the IEEE*, vol. 108, no. 4, pp. 485–532, 2020.
- [6] Z. Wu and S. King, "Investigating gated recurrent networks for speech synthesis," in *IEEE International Conference on Acoustics, Speech and Signal Processing (ICASSP)*, 2016, pp. 5140–5144.
- [7] S. Zhang, Y. Wu, T. Che, Z. Lin, R. Memisevic, R. R. Salakhutdinov, and Y. Bengio, "Architectural complexity measures of recurrent neural networks," in *Proceedings of the 29th International Conference on Neural Information Processing Systems (NIPS)*, 2016, pp. 1822–1830.
- [8] I. Hubara, M. Courbariaux, D. Soudry, R. El-Yaniv, and Y. Bengio, "Quantized neural networks: Training neural networks with low precision weights and activations," *Journal of Machine Learning Research*, vol. 18, no. 187, pp. 1–30, 2018.
- [9] X. Dai, H. Yin, and N. K. Jha, "Grow and prune compact, fast, and accurate lstms," *IEEE Transactions on Computers*, vol. 69, no. 3, pp. 441–452, 2020.
- [10] A. Novikov, D. Podoprikhin, A. Osokin, and D. P. Vetrov, "Tensorizing neural networks," in *Proceedings of the 28th International Conference* on Neural Information Processing Systems (NIPS), 2015, pp. 442–450.
- [11] Y. Yang, D. Krompass, and V. Tresp, "Tensor-train recurrent neural networks for video classification," in *Proceedings of the 34th International Conference on Machine Learning (ICML)*, vol. 70, 2017, pp. 3891–3900.
- [12] J. Ye, L. Wang, G. Li, D. Chen, S. Zhe, X. Chu, and Z. Xu, "Learning compact recurrent neural networks with block-term tensor decomposition," in *IEEE Conference on Computer Vision and Pattern Recognition* (CVPR), June 2018, pp. 9378–9387.
- [13] Y. Pan, J. Xu, J. Ye, M. Wang, F. Wang, K. Bai, and Z. Xu, "Compressing recurrent neural networks with tensor ring decomposition for action recognization," in 33rd AAAI Conference on Artificial Intelligence, 2019.
- [14] M. Yin, S. Liao, X. Liu, X. Wang, and B. Yuan, "Compressing recurrent neural networks using hierarchical tucker tensor decomposition," *arXiv* preprint arXiv:2005.04366, 2020.
- [15] A. Cichocki, "Tensor networks for dimensionality reduction, big data and deep learning," in Advances in Data Analysis with Computational Intelligence Methods, ser. Studies in Computational Intelligence. Springer International Publishing AG, 2018, vol. 738, pp. 3–49.
- [16] A. Tjandra, S. Sakti, and S. Nakamura, "Compressing recurrent neural network with tensor train," in *International Joint Conference on Neural Networks (IJCNN)*, 2017, pp. 4451–4458.
- [17] I. Oseledets, "Tensor-train decomposition," SIAM Journal on Scientific Computing, vol. 33, no. 5, pp. 2295–2317, 2011.
- [18] J. Liu, J. Luo, and M. Shah, "Recognizing realistic actions from videos "in the wild"," in *IEEE Conference on Computer Vision and Pattern Recognition (CVPR)*, 2009, pp. 1996–2003.
- [19] M. Kim, S. Kumar, V. Pavlovic, and H. Rowley, "Face tracking and recognition with visual constraints in real-world videos," in *IEEE Conference on Computer Vision and Pattern Recognition (CVPR)*, 2008, pp. 1–8.
- [20] L. De Lathauwer, "Decompositions of a higher-order tensor in block terms — Part II: Definitions and uniqueness," *SIAM Journal on Matrix Analysis and Applications*, vol. 30, no. 3, pp. 1033–1066, 2008.
- [21] Q. Zhao, M. Sugiyama, L. Yuan, and A. Cichocki, "Learning efficient tensor representations with ring structure networks," in 6th International Conference on Learning Representations (ICLR), 2018.
- [22] B. Wu, D. Wang, G. Zhao, L. Deng, and G. Li, "Hybrid tensor decomposition in neural network compression," arXiv preprint arXiv:2006.15938, 2020.
- [23] L. Grasedyck, "Hierarchical singular value decomposition of tensors," SIAM Journal on Matrix Analysis and Applications, vol. 31, no. 4, p. 2029–2054, 2010.

- [24] A. H. Phan, A. Cichocki, P. Tichavský, R. Zdunek, and S. Lehky, "From basis components to complex structural patterns," in *IEEE International Conference on Acoustics, Speech and Signal Processing (ICASSP)*, 2013, pp. 3228–3232.
- [25] A. H. Phan, A. Cichocki, P. Tichavský, D. P. Mandic, and K. Matsuoka, "On revealing replicating structures in multiway data: A novel tensor decomposition approach," in *International Conference on Latent Variable Analysis and Signal Separation (LVA/ICA)*, 2012, pp. 297–305.
- [26] M. Espig, W. Hackbusch, S. Handschuh, and R. Schneider, "Optimization problems in contracted tensor networks," *Computing and Visualization in Science*, vol. 14, no. 6, p. 271–285, 2011.
- [27] A. Cichocki, N. Lee, I. Oseledets, A.-H. Phan, Q. Zhao, and D. P. Mandic, "Tensor networks for dimensionality reduction and large-scale optimization: Part 1 low-rank tensor decompositions," *Foundations and Trends® in Machine Learning*, vol. 9, no. 4-5, pp. 249–429, 2016.
- [28] S. V. Dolgov and D. V. Savostyanov, "Alternating minimal energy methods for linear systems in higher dimensions," *SIAM Journal on Scientific Computing*, vol. 36, no. 5, pp. A2248–A2271, 2014.
- [29] C. J. Hillar and L.-H. Lim, "Most tensor problems are NP-Hard," *Journal of the ACM*, vol. 60, no. 6, pp. 45.1–45.39, 2013.
- [30] V. Khrulkov, A. Novikov, and I. Oseledets, "Expressive power of recurrent neural networks," in 6th International Conference on Learning Representations (ICLR), 2018.
- [31] A. Phan, A. Cichocki, I. Oseledets, G. G. Calvi, S. Ahmadi-Asl, and D. P. Mandic, "Tensor networks for latent variable analysis: Higher order canonical polyadic decomposition," *IEEE Transactions on Neural Networks and Learning Systems*, vol. 31, no. 6, pp. 2174–2188, 2020.
- [32] G. Varol, I. Laptev, and C. Schmid, "Long-term temporal convolutions for action recognition," *IEEE Transactions on Pattern Analysis and Machine Intelligence*, vol. 40, no. 6, pp. 1510–1517, 2018.
- [33] S. Sharma, R. Kiros, and R. Salakhutdinov, "Action recognition using visual attention," in 4th International Conference on Learning Representations (ICLR), 2016.
- [34] J. Lu, G. Wang, W. Deng, P. Moulin, and J. Zhou, "Multi-manifold deep metric learning for image set classification," in *IEEE Conference* on Computer Vision and Pattern Recognition (CVPR), 2015, pp. 1137– 1145.
- [35] Y. Li, W. Zheng, and Z. Cui, "Recurrent regression for face recognition," arXiv preprint arXiv:1607.06999, 2016.
- [36] B. Banerjee and V. Murino, "Efficient pooling of image based cnn features for action recognition in videos," in *IEEE International Conference* on Acoustics, Speech and Signal Processing (ICASSP), 2017, pp. 2637– 2641.
- [37] Z. Xu, R. Hu, J. Chen, C. Chen, J. Jiang, J. Li, and H. Li, "Semisupervised discriminant multimanifold analysis for action recognition," *IEEE Transactions on Neural Networks and Learning Systems*, vol. 30, no. 10, pp. 2951–2962, 2019.
- [38] D. Wang, J. Yang, and Y. Zhou, "Human action recognition based on multi-mode spatial-temporal feature fusion," in 22th International Conference on Information Fusion (FUSION), 2019, pp. 1–7.