Hypothesis tests for structured rank correlation matrices

Samuel Perreault^{1,3*} Johanna G. Nešlehová² Thierry Duchesne³

¹Department of Statistical Sciences, University of Toronto

²Department of Mathematics and Statistics, McGill University

³Département de mathématiques et de statistique, Université Laval

November 25, 2021

Abstract

Joint modeling of a large number of variables often requires dimension reduction strategies that lead to structural assumptions of the underlying correlation matrix, such as equal pair-wise correlations within subsets of variables. The underlying correlation matrix is thus of interest for both model specification and model validation. In this paper, we develop tests of the hypothesis that the entries of the Kendall rank correlation matrix are linear combinations of a smaller number of parameters. The asymptotic behavior of the proposed test statistics is investigated both when the dimension is fixed and when it grows with the sample size. We pay special attention to the restricted hypothesis of partial exchangeability, which contains full exchangeability as a special case. We show that under partial exchangeability, the test statistics and their large-sample distributions simplify, which leads to computational advantages and better performance of the tests. We propose various scalable numerical strategies for implementation of the proposed procedures, investigate their behavior through simulations and power calculations under local alternatives, and demonstrate their use on a real dataset of mean sea levels at various geographical locations.

Keywords: block structure, Kendall's tau, exchangeability, structure learning.

^{*}The authors gratefully acknowledge the Natural Sciences and Engineering Research Council of Canada (RGPIN-2015-06801 for JGN and RGPIN-2016-05883 for TD); the Canadian Institute of Statistical Sciences; the Fonds de recherche du Québec – Nature et technologies; and the Institut de valorisation des données (PRF-2019-3055954398).

1 Introduction

Modeling the dependence between the components of a random vector $\mathbf{X} = (X_1, \ldots, X_d)$ is of central interest in multivariate statistics and in many applications. This task is particularly challenging when the dimension d is large; the model needs to be flexible, yet parsimonious and feasible to fit. This requires dimension reduction strategies that typically lead to structural assumptions or sparsity of the underlying correlation matrix. The form of the latter matrix is thus important, particularly for model specification and validation.

In this paper, we develop tests of the hypothesis that the entries of a correlation matrix are linear combinations of a small number of parameters, say L. To make the methodology broadly applicable, even in situations when the dependence is not Normal or when the marginal distributions are heavy-tailed, we focus on the matrix T of pair-wise Kendall's τ . The null hypothesis considered here can then be formulated as

$$H_0: \boldsymbol{\tau}_p = \boldsymbol{B}\boldsymbol{\beta} \quad \text{for some} \quad \boldsymbol{\beta} \in [-1, 1]^L,$$

$$\tag{1}$$

where τ_p is a p = d(d-1)/2 dimensional vectorization of the above-diagonal entries of Tand B is a known $p \times L$ matrix of rank L, where L < p. Suitable choices of B correspond to a wide variety of patterns. When B is the vector of ones, T is an equicorrelation matrix, which is core to, e.g., shrinkage techniques in genetics (Schäfer and Strimmer, 2005). When $B_{r\ell} = \mathbb{1}(\tau_{p,r} = \beta_{\ell})$ for all $r \in \{1, \ldots, p\}$ and $\ell \in \{1, \ldots, L\}$, τ_p possesses only L distinct entries and T has a block structure, which arises, e.g., in the block DECO model of Engle and Kelly (2012) or in partially exchangeable copula models considered by Perreault et al. (2019). Other choices of B can make T a Toeplitz matrix as in, e.g., AR models or in the shrinkage technique of Zhang et al. (2019), or a banded matrix ensuing, e.g., in ante-dependence models for longitudinal data, viz. Zimmerman and Núñez Antón (2010).

The fact that H_0 in (1) is more general than most existing proposals is an advantage in applications as complex correlation patterns are often observed. For example, tests of hypotheses that are more general than equicorrelation or partial exchangeability are required to find a suitable dependence model for sea level measurements considered herein.

The main contribution of this paper is the development of distribution-free tests of the general hypothesis in (1) for continuous random vectors. Such comprehensive methodology had so far been lacking, although special hypotheses concerning the entries of the Pearson or Spearman correlation matrices have received some attention in the literature. Under the assumption that \mathbf{X} is multivariate Normal, the hypothesis that the Pearson correlation matrix is an equicorrelation matrix was considered by several authors, see, e.g., Aitkin et al. (1968) and references therein; while Wang and Daniels (2014) test for a banded matrix. Gaißer and Schmid (2010) developed tests of the hypothesis that the Spearman rank correlation matrix is an equicorrelation matrix. This pattern is implied by pair-wise independence of the components of \mathbf{X} , but not vice versa. Still, off-diagonal entries of \mathbf{T} have been used as a basis of tests of independence, most recently in high-dimensional settings (Han et al., 2017; Mao, 2018; Leung and Drton, 2018).

In this paper, we propose two classes of statistics to test H_0 in (1) for any fixed matrix \boldsymbol{B} and examine their asymptotic properties under the null and under local alternatives. Gaussian approximations under H_0 in the high-dimensional setting rely on the results for U-statistics of Chen (2018) which utilize the bounds in Chernozhukov et al. (2017). Our results differ from those of Han et al. (2017), Leung and Drton (2018), and Drton et al. (2020) in that no distributional requirements on \boldsymbol{X} are made other than continuity of its margins; in particular, we do not assume Normality of \boldsymbol{X} or independence of its margins.

We further focus on the special case of (1) when B induces full or partial exchangeability coined by Perreault et al. (2019). The latter paper develops a learning algorithm to find the blocks of T, but does not consider testing H_0 in (1). Here, we find a suite of original results, such as analytic expressions for the eigenvalues of the variance matrix of the empirical estimator of τ_p , that simplify the test statistics and their null distributions under partial exchangeability, and lead to scalable numerical strategies for real data implementation.

The methodology developed here is particularly relevant for model specification, validation and structure learning. Indeed, T has a particular structure in many copula models, which are widely used to capture non-Normal dependence. Examples are certain vines (Czado, 2019), factors (Krupskii and Joe, 2015; Oh and Patton, 2017) or nested and hierarchical models (Mai and Scherer, 2012; Brechmann, 2014; Joe, 2015; Hofert et al., 2018). The literature on structure learning for these models is emerging. For example, algorithms are being developed for hierarchical Archimedean copulas, viz. (Okhrin et al., 2013; Segers and Uyttendaele, 2014; Górecki et al., 2016, 2017; Cossette et al., 2019) and references therein. The tests proposed here can serve as a basis for learning algorithms for more complex structures; first steps in this direction are made in Perreault (2020).

The paper is organized as follows. Section 2 contains results about the empirical estimator of τ_p in standard and high-dimensional asymptotic regimes. Section 3 introduces statistics to test H_0 in (1) while Section 4 treats the special case of partial exchangeability. Asymptotic properties of the tests under the null are derived in Section 5. The performance of the tests is assessed via an extensive simulation study summarized in Section 6; behavior under local alternatives is considered in Section 7. A data illustration is provided in Section 8 and Section 9 concludes. The online Supplementary Material contains proofs, auxiliary results, and details of all simulations and numerical implementations.

2 Preliminary considerations

2.1 Notation

Vectors in \mathbb{R}^p are denoted by bold symbols such as \boldsymbol{x} or \boldsymbol{y} , and operations between vectors, such as $\boldsymbol{x} + \boldsymbol{y}$, are understood as component-wise operations. Matrices are denoted by bold capital letters. Furthermore, $\mathbf{0}_p$ and $\mathbf{1}_p$ are zero and one vectors in \mathbb{R}^p , respectively; \boldsymbol{I}_p denotes the $p \times p$ identity matrix and \boldsymbol{J}_p stands for the $p \times p$ matrix of ones. For $\boldsymbol{v} \in \mathbb{R}^p$ and $c \in \mathbb{R}$, $c + \boldsymbol{v}$ means $c\mathbf{1}_p + \boldsymbol{v}$; similarly, for a $p \times p$ matrix \mathbf{M} and $c \in \mathbb{R}$, $c + \mathbf{M}$ means $c\boldsymbol{J}_p + \mathbf{M}$. For $\boldsymbol{x} \in \mathbb{R}^p$, the Euclidean and maximum norms are denoted by $\|\boldsymbol{x}\|_2 = \sqrt{\boldsymbol{x}^\top \boldsymbol{x}}$ and $\|\boldsymbol{x}\|_{\infty} = \max(|x_1|, \dots, |x_p|)$, respectively. Whenever possible, we use the same index notation for sets that appear often: $i, j \in \{1, \dots, d\}$; $r, s \in \{1, \dots, p\}$; $\nu, \eta \in \{1, \dots, n\}$.

Let $\boldsymbol{X} = (X_1, \ldots, X_d)^{\top}$ be a *d*-dimensional random vector with distribution function

F and continuous univariate margins F_i , $i \in \{1, \ldots, d\}$. From the work of Sklar (1959) it is known that there exists a unique copula C, i.e., a distribution function with standard uniform marginals, such that for all $x_1, \ldots, x_d \in \mathbb{R}$, $F(x_1, \ldots, x_d) = C\{F_1(x_1), \ldots, F_d(x_d)\}$. In fact, C is the distribution function of $U = (U_1, \ldots, U_d)$ with components $U_i = F_i(X_i)$, $i \in \{1, \ldots, d\}$, see, e.g., Nelsen (2006). For any $i \neq j \in \{1, \ldots, d\}$, C_{ij} denotes the distribution function of (U_i, U_j) , i.e., the copula of the distribution function F_{ij} of (X_i, X_j) .

For any $i \neq j \in \{1, \ldots, d\}$, Kendall's tau of the random pair (X_i, X_j) is defined as

$$\tau(X_i, X_j) = \mathbb{P}\{(X_i - X_i^*)(X_j - X_j^*) > 0\} - \mathbb{P}\{(X_i - X_i^*)(X_j - X_j^*) < 0\}$$

where X^* is an independent copy of X. In other words, $\tau(X_i, X_j)$ is the difference between the probabilities of concordance and discordance of (X_i, X_j) and (X_i^*, X_j^*) . Kendall's tau, going back to Kendall (1938) and Hoeffding (1947), is more robust and can better capture non-linear dependencies than Pearson correlation (McNeil et al., 2015). This is because it depends only on the copula, viz. $\tau(X_i, X_j) = -1 + 4 \mathbb{E} \{C_{ij}(U_i, U_j)\}$ (Nelsen, 2006).

Let T be the $d \times d$ matrix of Kendall's taus with $T_{ij} = \tau(X_i, X_j)$. Let also τ_p be the vector of length p = d(d-1)/2 obtained by stacking the entries above the main diagonal of T column-wise; for example when d = 4, $\tau_6 = (T_{12}, T_{13}, T_{23}, T_{14}, T_{24}, T_{34})$. Implicit in the definition of τ_p is a bijection ι from the indices of τ_p , $\{1, \ldots, p\}$, to those of T, $\{(i, j) : 1 \leq i < j \leq d\}$, defined so that for each $r \in \{1, \ldots, p\}, r \mapsto \iota(r) = (i_r, j_r)$, where

$$\binom{j_r - 1}{2} < r \leqslant \binom{j_r}{2}, \quad i_r = r - \binom{j_r - 1}{2}$$

$$\tag{2}$$

with the convention that $\binom{1}{2} = 0$. Note that the inverse of ι satisfies $\iota^{-1}(i_r, j_r) = i_r + \binom{j_r-1}{2}$ for all $r \in \{1, \ldots, p\}$. For this form of stacking, $\iota(r)$ does not depend on d, whenever $r \leq p$.

2.2 Estimation of Kendall's tau

Let $X_{\nu} = (X_{\nu 1}, \ldots, X_{\nu d}), \nu \in \{1, \ldots, n\}$, be a random sample from X, based on which we wish to make inference about the Kendall's tau matrix T of X. As is well-known, the entries of the empirical estimator \hat{T}_n of T are, for all $i \neq j \in \{1, \ldots, d\}, \hat{T}_{ij} =$

 $2\{n(n-1)\}^{-1} \sum_{1 \leq \nu < \eta \leq n} h_{ij}(\boldsymbol{X}_{\nu}, \boldsymbol{X}_{\eta}), \text{ where } h_{ij} : \mathbb{R}^{d} \times \mathbb{R}^{d} \to \mathbb{R} \text{ is given, for all } \boldsymbol{x}, \boldsymbol{y} \in \mathbb{R}^{d}, \text{ by } h_{ij}(\boldsymbol{x}, \boldsymbol{y}) = 2 \times \mathbb{1}\{(x_{i} - y_{i})(x_{j} - y_{j}) > 0\} - 1. \text{ In analogy to } \boldsymbol{\tau}_{p}, \text{ let } \hat{\boldsymbol{\tau}}_{np} \text{ be the vectorized version of the entries above the main diagonal of } \hat{\boldsymbol{T}}_{n}. \text{ For } h : \mathbb{R}^{d} \times \mathbb{R}^{d} \to \mathbb{R}^{p} \text{ such that } h = (h_{1}, \dots, h_{p})^{\top}, \text{ where for } r \in \{1, \dots, p\}, h_{r} = h_{i_{r}j_{r}} \text{ with } \iota(r) = (i_{r}, j_{r}), \text{ we have that } h = (h_{1}, \dots, h_{p})^{\top}.$

$$\hat{\boldsymbol{\tau}}_{np} = \frac{2}{n(n-1)} \sum_{1 \leq \nu < \eta \leq n} h(\boldsymbol{X}_{\nu}, \boldsymbol{X}_{\eta}).$$
(3)

From (3), $\hat{\tau}_{np}$ is a vector-valued U-statistic of order 2 and hence, for a fixed dimension d, it is an unbiased and asymptotically normal estimator of τ_p (Hoeffding, 1948; Cliff and Charlin, 1991; El Maache and Lepage, 2003; Genest et al., 2011). Specifically, as $n \to \infty$,

$$\sqrt{n}(\hat{\boldsymbol{\tau}}_{np} - \boldsymbol{\tau}_p) \rightsquigarrow \boldsymbol{Z}_p,$$
 (4)

where \rightsquigarrow denotes convergence in distribution and $\mathbf{Z}_p \sim \mathcal{N}_p(\mathbf{0}_p, \mathbf{\Sigma}_p)$. The proof of (4) uses the Hájek projection H_n of $\hat{\boldsymbol{\tau}}_{np} - \boldsymbol{\tau}_p$, i.e., the leading term of the Hoeffding decomposition,

$$H_n = \sum_{\nu=1}^n \mathbb{E}(\hat{\boldsymbol{\tau}}_{np} - \boldsymbol{\tau}_p | \boldsymbol{X}_{\nu}) = \frac{2}{n} \sum_{\nu=1}^n g(\boldsymbol{X}_{\nu}), \qquad (5)$$

where $g(\boldsymbol{x}) = \mathbb{E}\{h(\boldsymbol{x}, \boldsymbol{X})\} - \boldsymbol{\tau}_p$. Hence, for each $r \in \{1, \dots, p\}$, $g_r(\boldsymbol{x}) = 2\{F_{i_r j_r}(x_{i_r}, x_{j_r}) + \bar{F}_{i_r j_r}(x_{i_r}, x_{j_r})\} - 1 - \tau_r$, where $(i_r, j_r) = \iota(r)$ and $\bar{F}_{i_r j_r}$ denotes the survival function of $F_{i_r j_r}$. As is well known, $\sqrt{n}(\hat{\boldsymbol{\tau}}_{np} - \boldsymbol{\tau}_p - H_n) \to 0$ in probability (van der Vaart, 1998), so that (4) follows from the Central Limit Theorem and $\boldsymbol{\Sigma}_p = 4\text{cov}\{g(\boldsymbol{X})\}$. Expressions for the finite-sample covariance matrix $\boldsymbol{\Sigma}_{np}$ of $\hat{\boldsymbol{\tau}}_{np}$ are given in Genest et al. (2011).

When both $n \to \infty$ and $d \to \infty$, the asymptotic behavior of $\hat{\tau}_{np}$ can be derived from the following theorem, which is a slight extension of Theorem 2.1 of Chen (2018) and needed here later on. Its proof may be found in Appendix A in the Supplementary Material.

Theorem 2.1. Let P_p be a $p \times p$ matrix whose entries may depend on p but not on n. Assume that there exists a constant $\underline{b} \in (0, \infty)$ and a sequence (B_n) of real numbers possibly tending to infinity with $B_n \ge 1$ for all n, such that the following inequalities

(M.1) diag
$$(\boldsymbol{P}_p \boldsymbol{\Sigma}_p \boldsymbol{P}_p^{\top}) \ge \underline{b} \mathbf{1}_p,$$
 (M.2) $\max_{1 \le r \le p} \sum_{s=1}^{p} |\boldsymbol{P}_{rs}| \le B_r$

hold componentwise. Suppose also that there exists a constant $\bar{b} > 0$ independent of n and p with $\log p < \bar{b}n$. Then there exists a constant $\kappa(\underline{b}, \bar{b})$ independent of n and p such that

$$\sup_{E \in \mathcal{E}_p} \left| \mathbb{P}\{\sqrt{n} \boldsymbol{P}_p(\hat{\boldsymbol{\tau}}_{np} - \boldsymbol{\tau}_p) \in E\} - \mathbb{P}(\boldsymbol{Z}_p \in E) \right| \leqslant \kappa(\underline{b}, \overline{b}) \left\{ \frac{B_n^4 \log^7(np)}{n} \right\}^{1/6}, \quad (6)$$

where $\mathbf{Z}_p \sim \mathcal{N}_p(\mathbf{0}_p, \mathbf{P}_p \boldsymbol{\Sigma}_p \mathbf{P}_p^{\top})$ and \mathcal{E}_p is the set of all hyper-rectangles $\{[\mathbf{a}, \mathbf{b}] : \mathbf{a}, \mathbf{b} \in \overline{\mathbb{R}}^p\}$.

By Corollary 2.2 in Chen (2018) and the fact that the kernel h of $\hat{\tau}_{np}$ is bounded, it follows from the conditions of Theorem 2.1 that if there exists a constant $\underline{b} > 0$ as in Theorem 2.1 and a constant $\overline{b} > 0$ so that $B_n^4 \log^7(np) \leq \overline{b}n^{1-\lambda}$ for some $\lambda \in (0, 1)$, then there exists a constant $\kappa(\underline{b}, \overline{b}) > 0$ so that the rate in (6) is bounded above by $\kappa(\underline{b}, \overline{b}) \times n^{-\lambda/6}$. Although it is not known whether the rate in Eq. (6) is optimal, it is argued in Remark 1 in Chen (2018) that it seems unimprovable in n. Note also that when the components of Xare independent, Leung and Drton (2018) show that suitably scaled sums of U-statistics, including of $\hat{\tau}_{np}$, converge to a standard Normal as $n, d \to \infty$.

3 Test statistics

Let \boldsymbol{B} be some fixed, known $p \times L$ matrix of rank L, where L < p and consider testing the hypothesis H_0 in (1). With the Moore–Penrose pseudoinverse \boldsymbol{B}^+ of \boldsymbol{B} and

$$\mathcal{T}_p = \{ \boldsymbol{\theta} \in \mathbb{R}^p : \boldsymbol{\theta} = \boldsymbol{B}\boldsymbol{\beta}, \boldsymbol{\beta} \in [-1,1]^L \} = \{ \boldsymbol{\theta} \in \mathbb{R}^p : \boldsymbol{\theta} = \boldsymbol{B}\boldsymbol{B}^+\boldsymbol{\theta} \},\$$

the hypothesis to be tested can alternatively be formulated as $H_0: \tau_p \in \mathcal{T}_p$. To test H_0 , it is thus natural to focus on the distance between the empirical estimator $\hat{\tau}_{np}$ and \mathcal{T}_p . To this end, we endow \mathbb{R}^p with the Mahalanobis norm given, for any $\boldsymbol{x} \in \mathbb{R}^p$, by $\sqrt{\boldsymbol{x}^\top \boldsymbol{S}^{-1} \boldsymbol{x}}$ for some positive definite $p \times p$ matrix \boldsymbol{S} ; this norm is induced by the scalar product $\boldsymbol{x}^\top \boldsymbol{S}^{-1} \boldsymbol{y}$. Note that $\boldsymbol{x}^\top \boldsymbol{S}^{-1} \boldsymbol{x} = \|\boldsymbol{S}^{-1/2} \boldsymbol{x}\|_2^2$ where $\|\cdot\|_2$ denotes the Euclidean norm and $\boldsymbol{S}^{-1/2}$ is the inverse of the principal square root of \boldsymbol{S} . The latter is given by $\boldsymbol{S}^{1/2} = \boldsymbol{V} \boldsymbol{\Delta}^{1/2} \boldsymbol{V}^\top$, where the columns of \boldsymbol{V} are p orthonormal eigenvectors of \boldsymbol{S} and $\boldsymbol{\Delta} = \text{diag}(\boldsymbol{\lambda})$ is the

diagonal matrix of eigenvalues of \boldsymbol{S} so that for all $r \in \{1, \ldots, p\}$, the *r*-th column of \boldsymbol{V} is an eigenvector associated with λ_r . Also, $\boldsymbol{S}^{-1/2} = \boldsymbol{V} \boldsymbol{\Delta}^{-1/2} \boldsymbol{V}^{\top}$ is the unique symmetric and positive definite matrix such that $\boldsymbol{S}^{-1/2} \boldsymbol{S}^{-1/2} = \boldsymbol{S}^{-1}$ (Horn and Johnson, 2012, Thm. 7.2.6).

Because \mathcal{T}_p is a complete subspace of \mathbb{R}^p , the distance between $\hat{\tau}_{np}$ and \mathcal{T}_p equals the distance between $\hat{\tau}_{np}$ and its unique orthogonal projection on \mathcal{T}_p given by $\hat{\theta}_{np} = \arg \min_{\theta \in \mathcal{T}_p} (\hat{\tau}_{np} - \theta)^\top S^{-1} (\hat{\tau}_{np} - \theta)$. It is well known that $\hat{\theta}_{np} = \Gamma(S)\hat{\tau}_{np}$, where $\Gamma(S)$ is the projection matrix given by

$$\Gamma(\boldsymbol{S}) = \boldsymbol{B}(\boldsymbol{B}^{\top}\boldsymbol{S}^{-1}\boldsymbol{B})^{-1}\boldsymbol{B}^{\top}\boldsymbol{S}^{-1}.$$
(7)

The projection $\hat{\theta}_{np}$ can be viewed as a constrained estimator of τ_p under the null hypothesis. Because $\hat{\tau}_{np}$ and $\hat{\theta}_{np}$ are both consistent estimators of τ_p under H_0 , it makes sense to choose

$$E_{np} = \|\boldsymbol{S}^{-1/2}(\hat{\boldsymbol{\tau}}_{np} - \hat{\boldsymbol{\theta}}_{np})\|_{2}^{2} = (\hat{\boldsymbol{\tau}}_{np} - \hat{\boldsymbol{\theta}}_{np})^{\top} \boldsymbol{S}^{-1}(\hat{\boldsymbol{\tau}}_{np} - \hat{\boldsymbol{\theta}}_{np}).$$
(8)

to test H_0 . An alternative statistic, this time without a geometric interpretation, is

$$M_{np} = \|\boldsymbol{S}^{-1/2}(\hat{\boldsymbol{\tau}}_{np} - \hat{\boldsymbol{\theta}}_{np})\|_{\infty} = \max_{1 \leq r \leq p} \left| \{\boldsymbol{S}^{-1/2}(\hat{\boldsymbol{\tau}}_{np} - \hat{\boldsymbol{\theta}}_{np})\}_r \right|.$$
(9)

Suitable choices of S are the scaled identity matrix $(1/n)I_p$ or, in view of the asymptotic normality of $\hat{\tau}_{np}$, an estimator of Σ_p . The latter could be either the jackknife estimator

$$\hat{\boldsymbol{\Sigma}}_{np}^{\mathrm{J}} = \frac{4}{\{n(n-1)\}^2} \sum_{\nu=1}^{n} \sum_{\mu \neq \nu} \sum_{\xi \neq \nu} \{h(\boldsymbol{X}_{\nu}, \boldsymbol{X}_{\mu}) - \hat{\boldsymbol{\tau}}_{np}\} \{h(\boldsymbol{X}_{\nu}, \boldsymbol{X}_{\xi}) - \hat{\boldsymbol{\tau}}_{np}\}^{\mathsf{T}}, \quad (10)$$

of Chen (2018) or the plug-in estimator $\hat{\Sigma}_{np}^{P}$ of Genest et al. (2011). For convenience, details on these estimators are provided in Appendix D of the Supplementary Material.

Remark 3.1. The statistics (8) and (9) can be compared to the procedures $\mathcal{T}_{n,1}$, $\mathcal{T}_{n,2}$, $\mathcal{T}_{n,3}$, and $\mathcal{T}_{n,4}$ of Gaißer and Schmid (2010). Although these authors focus exclusively on Spearman's rho, their hypothesis that all pair-wise Spearman's rank correlations are equal is akin to H_0 with $\mathbf{B} = \mathbf{1}_p$. Their statistics $\mathcal{T}_{n,1}$ and $\mathcal{T}_{n,3}$ are not convenient here because they depend on the way the rank correlation matrix is vectorized. However, $\mathcal{T}_{n,2}$ is an analogue

of pE_{np} when $\mathbf{S} = (1/n)\mathbf{I}_p$, while $\mathcal{T}_{n,4}$ leads to $M'_{np} = \sqrt{n} \sup_{1 \leq r,s \leq p} |\hat{\tau}_{np,r} - \hat{\tau}_{np,s}|$, which, in contrast to M_{np} with $\mathbf{S} = (1/n)\mathbf{I}_p$, does not involve $\hat{\boldsymbol{\theta}}_{np}$. Now consider a variant of M_{np} in which $\hat{\boldsymbol{\theta}}_{np}$ is replaced by $\arg \min_{\boldsymbol{\theta} \in \mathcal{T}_p} \| \mathbf{S}^{-1/2} (\hat{\boldsymbol{\tau}}_{np} - \boldsymbol{\theta}) \|_{\infty}$. When $\mathbf{B} = \mathbf{1}_p$ and $\mathbf{S} = (1/n)\mathbf{I}_p$, this statistic becomes $M'_{np}/2$. However, the norm given for all $\mathbf{x} \in \mathbb{R}^p$ by $\| \mathbf{S}^{-1/2} \mathbf{x} \|_{\infty}$ is not induced by a scalar product. This means that the projection of $\hat{\boldsymbol{\tau}}_{np}$ on \mathcal{T}_p may be neither unique nor explicit unless in special cases. We thus refrain from pursuing this idea here.

4 Special case of partial exchangeability

4.1 Hypotheses of full and partial exchangeability

For structural learning in various copula models, T with a block structure is of particular interest because it can have substantially fewer distinct entries. Such a T arises, e.g., when the copula C of X is partially exchangeable. This notion goes back to Perreault et al. (2019) and is defined below for convenience.

Definition 4.1. A copula C is said to be partially exchangeable with respect to a partition $\mathcal{G} = \{\mathcal{G}_1, \ldots, \mathcal{G}_K\}$ of $\{1, \ldots, d\}$ with K < d, if for any $u_1, \ldots, u_d \in [0, 1]$, $C(u_1, \ldots, u_d) = C(u_{\pi(1)}, \ldots, u_{\pi(d)})$ for any permutation π of $1, \ldots, d$ such that for all $i \in \{1, \ldots, d\}$ and all $k \in \{1, \ldots, K\}$, $i \in \mathcal{G}_k$ if and only if $\pi(i) \in \mathcal{G}_k$. The set of all copulas that are partially exchangeable with respect to a given partition \mathcal{G} is denoted by $\mathcal{C}_{\mathcal{G}}$.

The reason why partial exchageability merits special attention in this paper is that when C is partially exchageable, Σ_{np} and Σ_p have a specific block structure; Proposition A.1 of Perreault et al. (2019) shows that Σ_{np} and Σ_p belong to the set of matrices $S_{\mathcal{G}}$ defined on p. 413 in Appendix A.2 of the latter paper. As we shall see shortly, this is important for the construction of hypothesis tests. Alongside H_0 , we thus consider the hypothesis of partial exchangeability with respect to a given partition \mathcal{G} , viz.

$$H_0^*: C \in \mathcal{C}_{\mathcal{G}}.\tag{11}$$

When H_0^* holds, \mathbf{T} contains only $L = K(K+1)/2 - \sum_{k=1}^{K} \mathbb{1}(|\mathcal{G}_k| = 1)$ distinct off-diagonal entries and H_0 holds with the so-called block membership matrix \mathbf{B} . The latter is defined on page 403 of Perreault et al. (2019); as explained in Section 2 therein, the entries of \mathbf{B} are either 0 or 1 and such that each row has exactly one non-zero entry.

The rest of this section considers the special case when C is fully exchangeable, as happens, e.g., for Archimedean and elliptical copulas with an equicorrelation matrix. Full exchangeability means that H_0^* holds with $\mathcal{G} = \{\{1, \ldots, d\}\}$. In this case, K = L = 1, $\mathbf{B} = \mathbf{1}_p$; furthermore, by Lemma C.2 in the Supplementary Material, $\mathcal{S}_{\mathcal{G}}$ reduces to the set of $p \times p$ matrices $\mathcal{A}_p = \{\mathcal{A}_p(s_0, s_1, s_2) : s_0, s_1, s_2 \in \mathbb{R}\}$, where for arbitrary $s_0, s_1, s_2 \in \mathbb{R}$, $\mathcal{A}_p(s_0, s_1, s_2)$ is defined as follows. For any $r, s \in \{1, \ldots, p\}$, let $(i_r, j_r) = \iota(r)$ and $(i_s, j_s) =$ $\iota(s)$, with ι as in (2). The (r, s)-th entry of $\mathcal{A}_p(s_0, s_1, s_2)$ is then given by

$$s_0 \times \mathbb{1}(|\mathcal{I}_{rs}| = 0) + s_1 \times \mathbb{1}(|\mathcal{I}_{rs}| = 1) + s_2 \times \mathbb{1}(|\mathcal{I}_{rs}| = 2), \quad \mathcal{I}_{rs} = \{i_r, j_r\} \cap \{i_s, j_s\}.$$
(12)

Because the matrices Σ_{np} and Σ_p are elements of \mathcal{A}_p under full exchangeability, we will need several results about the matrices in \mathcal{A}_p to develop tests of H_0^* . The first finding concerns their eigenvalues. Its proof may be found in Appendix B in the Supplementary Material, along with Remark B.1 which discusses the cases d = 2 and 3.

Proposition 4.1. Let $d \ge 4$ and $\mathbf{A}_p = \mathbf{A}_p(s_0, s_1, s_2)$ for some $s_2, s_1, s_0 \in \mathbb{R}$, as defined in Eq. (12). Then \mathbf{A}_p has three real eigenvalues given by $\delta_{1,d}(s_0, s_1, s_2) = s_2 + 2(d-2)s_1 + (p-2d+3)s_0, \ \delta_{2,d}(s_0, s_1, s_2) = s_2 + (d-4)s_1 - (d-3)s_0 \text{ and } \delta_3(s_0, s_1, s_2) = s_2 - 2s_1 + s_0,$ with respective geometric multiplicities 1, d-1 and p-d.

Remark 4.1. Note that depending on the values of s_0, s_1, s_2 , some (or all) of the eigenvalues $\delta_{1,d}$, $\delta_{2,d}$ and δ_3 may coincide. When this happens, the geometric multiplicities add up, because the eigenspaces are orthogonal; this follows from the proof of Proposition 4.1. Also apparent from the proof is that the eigenvectors do not depend on s_0, s_1, s_2 .

The next result concerns the inverses of the matrices in \mathcal{A}_p . Its proof, given in Appendix B of the Supplementary Material, relies on the findings of Perreault et al. (2019).

Proposition 4.2. Suppose that $\mathbf{A}_p = \mathbf{A}_p(s_0, s_1, s_2) \in \mathcal{A}_p$ is invertible. Then $\mathbf{A}_p^{-1} \in \mathcal{A}_p$, that is, there exist $t_0, t_1, t_2 \in \mathbb{R}$ such that $\mathbf{A}_p^{-1} = \mathbf{A}_p(t_0, t_1, t_2)$. The eigenvalues of \mathbf{A}_p^{-1} are given by $\delta_{\ell,d}(t_0, t_1, t_2) = 1/\delta_{\ell,d}(s_0, s_1, s_2)$ for $\ell \in \{1, 2\}$ and $\delta_3(t_0, t_1, t_2) = 1/\delta_3(s_0, s_1, s_2)$.

It follows directly from Proposition 4.2 that when C is exchangeable and Σ_p and Σ_{np} are invertible, the inverses of these matrices have the same block structure. Their entries generally depend on d and can be calculated from (12) and Propositions 4.1 and 4.2.

Finally, in order to treat the situation when $d \to \infty$, we now consider, for any fixed $s_0, s_1, s_2 \in \mathbb{R}$, the sequence of matrices $A_p(s_0, s_1, s_2)$ with p = d(d-1)/2, for $d = 2, 3, \ldots$. The next proposition gives the conditions under which each member of such a sequence is positive definite. The proof is in Appendix B in the Supplementary Material.

Proposition 4.3. Let $s_0, s_1, s_2 \in \mathbb{R}$, $d \ge 4$, p = d(d-1)/2 and $A_p = A_p(s_0, s_1, s_2)$. Then A_p is positive definite for all $d \ge 4$ if and only if $s_1 \ge s_0 \ge 0$ and $s_2 - s_1 > s_1 - s_0$.

From Proposition 4.3, a necessary (but not sufficient) condition for $A_p(s_0, s_1, s_2)$ to be positive definite for all $d \ge 4$ is that $s_2 > s_1 \ge s_0 \ge 0$. Moreover, the following holds.

Corollary 4.1. Let $d \ge 4$ and $s_0, s_1, s_2 \in \mathbb{R}$ be such that $s_1 \ge s_0 \ge 0$ and $s_2 - s_1 > s_1 - s_0$. Then the eigenvalues $\delta_{1,d}, \delta_{2,d}, \delta_3$ in Proposition 4.1 satisfy $\delta_{1,d} \ge \delta_{2,d} \ge \delta_3 \ge 0$.

4.2 Test statistics for testing H_0^*

The statistics in Eqs. (8) and (9) are suitable for testing H_0^* as well, given that under H_0^* , H_0 holds for the block membership matrix \boldsymbol{B} . However, for the purpose of testing H_0^* , it makes sense to pick $\boldsymbol{S} \in S_{\mathcal{G}}$. This is always the case when $\boldsymbol{S} = (1/n)\boldsymbol{I}_p$. As explained in Appendix D of the Supplementary Material, the plug-in or the jackknife estimators of $\boldsymbol{\Sigma}_{np}$ can be modified to lie in $\mathcal{S}_{\mathcal{G}}$ by suitable averaging of their entries; this leads to the socalled structured estimators $\bar{\boldsymbol{\Sigma}}_{np}^{\mathrm{J}}$ and $\bar{\boldsymbol{\Sigma}}_{np}^{\mathrm{P}}$. When \mathcal{G} is coarse, this can significantly improve estimation of $\boldsymbol{\Sigma}_{np}$; in the case of full exchangeability, we show in Proposition D.1 that $\bar{\boldsymbol{\Sigma}}_{np}^{\mathrm{J}} = \boldsymbol{A}_p(\hat{\sigma}_{n0}^{\mathrm{J}}, \hat{\sigma}_{n1}^{\mathrm{J}}, \hat{\sigma}_{n2}^{\mathrm{J}})$, where $\hat{\sigma}_{n0}^{\mathrm{J}}, \hat{\sigma}_{n1}^{\mathrm{J}}, \hat{\sigma}_{n2}^{\mathrm{J}}$ are explicit and easy to calculate.

Choosing $\mathbf{S} \in S_{\mathcal{G}}$ also leads to simplifications of the test statistics. First, the projection matrix in Eq. (7) becomes $\Gamma(\mathbf{S}) = \mathbf{B}\mathbf{B}^+$ and thus does not depend on \mathbf{S} (Perreault et al., 2019, Theorem 1). Further simplifications are possible in the case of full exchangeability. To see this, note first that $\mathbf{S} \in \mathcal{A}_p$ implies $\Gamma(\mathbf{S}) = \Gamma = (1/p)\mathbf{J}_p$ so that $\hat{\boldsymbol{\theta}}_{np} = \Gamma \hat{\boldsymbol{\tau}}_{np} = \bar{\tau}_{np} \mathbf{1}_p$, where $\bar{\tau}_{np} = (1/p)(\hat{\tau}_{np,1} + \ldots + \hat{\tau}_{np,p})$ is the average of the entries of $\hat{\boldsymbol{\tau}}_{np}$. Now introduce

$$\Gamma^* = A_p \left(-\frac{2}{(d-1)(d-2)}, \frac{d-3}{(d-1)(d-2)}, \frac{2}{d-1} \right)$$
(13)

and set $\hat{\theta}_{np}^* = \Gamma^* \hat{\tau}_{np}$. For each $r \in \{1, \ldots, p\}$, the *r*-th entry of $\hat{\theta}_{np}^*$ is related to the column means of \hat{T}_n . Indeed, set $(i_r, j_r) = \iota(r)$, where ι is as in Eq. (2) and let, for $i \in \{1, \ldots, d\}$,

$$\bar{T}_{ni} = \frac{1}{d-1} \sum_{r \in \mathcal{R}_i} \hat{\tau}_{np,r}, \quad \mathcal{R}_i = \{\iota^{-1}(i,j) : 1 \leqslant i < j\} \cup \{\iota^{-1}(j,i) : j < i \leqslant d\},$$
(14)

be the average of the off-diagonal entries of the *i*-th column of \hat{T}_n . Then

$$(d-2)\hat{\theta}_{np,r}^* = (d-1)(\bar{T}_{ni_r} + \bar{T}_{nj_r}) - d\bar{\tau}_{np}, \tag{15}$$

so that $\hat{\theta}_{np,r}^* \to \tau$ in probability under H_0^* as $n \to \infty$. More importantly, we can show that $(\hat{\tau}_{np} - \hat{\theta}_{np}^*)^{\top}(\hat{\theta}_{np}^* - \hat{\theta}_{np}) = 0$, which leads to the following result, proved in Appendix B. This finding makes the tests of H_0^* substantially easier computationally.

Proposition 4.4. Suppose that $d \ge 4$ and that $\mathbf{A}_p \in \mathcal{A}_p$ is positive definite with eigenvalues $\delta_{1,d}$, $\delta_{2,d}$, and δ_3 , as given in Proposition 4.1. Then the following hold.

(a)
$$\boldsymbol{A}_{p}^{-1/2}(\hat{\boldsymbol{\theta}}_{np}^{*}-\hat{\boldsymbol{\theta}}_{np}) = \delta_{2,d}^{-1/2}(\hat{\boldsymbol{\theta}}_{np}^{*}-\hat{\boldsymbol{\theta}}_{np}) \text{ and } \boldsymbol{A}_{p}^{-1/2}(\hat{\boldsymbol{\tau}}_{np}-\hat{\boldsymbol{\theta}}_{np}^{*}) = \delta_{3}^{-1/2}(\hat{\boldsymbol{\tau}}_{np}-\hat{\boldsymbol{\theta}}_{np}^{*}).$$

(b) $(\hat{\boldsymbol{\tau}}_{np}-\hat{\boldsymbol{\theta}}_{np})^{\top}\boldsymbol{A}_{p}^{-1}(\hat{\boldsymbol{\tau}}_{np}-\hat{\boldsymbol{\theta}}_{np}) = \delta_{3}^{-1}(\hat{\boldsymbol{\tau}}_{np}-\hat{\boldsymbol{\theta}}_{np}^{*})^{\top}(\hat{\boldsymbol{\tau}}_{np}-\hat{\boldsymbol{\theta}}_{np}^{*}) + \delta_{2,d}^{-1}(\hat{\boldsymbol{\theta}}_{np}^{*}-\hat{\boldsymbol{\theta}}_{np})^{\top}(\hat{\boldsymbol{\theta}}_{np}^{*}-\hat{\boldsymbol{\theta}}_{np}).$

5 Asymptotic null distributions of the test statistics

5.1 Fixed d, large n asymptotics

In this section, we derive the asymptotic null distributions of the test statistics in Eqs (8) and (9), and specify how they simplify under the restricted hypothesis H_0^* . We first consider

the case when the sample size n grows while the dimension d of X is fixed. All asymptotic results for this case are consequences of the asymptotic normality of $\hat{\tau}_{np}$ stated in Eq. (4). The first is the following theorem, proved in Appendix C in the Supplementary Material.

Theorem 5.1. Suppose that H_0 in (1) holds and that $n\mathbf{S}_{np}$ and \mathbf{P}_{np} converge in probability, as $n \to \infty$ to some $p \times p$ matrices \mathbf{S}_p and \mathbf{P}_p , respectively. Assume that \mathbf{S}_p is positive definite, and that for all n, \mathbf{S}_{np} is positive definite and $\mathbf{P}_{np}\boldsymbol{\tau}_p = \mathbf{0}_p$. Then, as $n \to \infty$, $\mathbf{S}_{np}^{-1/2}\mathbf{P}_{np}\hat{\boldsymbol{\tau}}_{np} \rightsquigarrow \mathbf{Z}_p$, where $\mathbf{Z}_p \sim N_p(\mathbf{0}_p, \mathbf{S}_p^{\dagger})$ with $\mathbf{S}_p^{\dagger} = \mathbf{S}_p^{-1/2}\mathbf{P}_p\boldsymbol{\Sigma}_p\mathbf{P}_p^{\top}\mathbf{S}_p^{-1/2}$. Furthermore,

$$\|\boldsymbol{S}_{np}^{-1/2}\boldsymbol{P}_{np}\hat{\boldsymbol{\tau}}_{np}\|_{2}^{2} \rightsquigarrow \sum_{k=1}^{m} \lambda_{k}\chi_{\upsilon_{k}}^{2} \quad and \quad \|\boldsymbol{S}_{np}^{-1/2}\boldsymbol{P}_{np}\hat{\boldsymbol{\tau}}_{np}\|_{\infty} \rightsquigarrow \|\boldsymbol{Z}_{p}\|_{\infty}$$
(16)

as $n \to \infty$, where λ_k is the k-th of the m distinct non-zero eigenvalues of S_p^{\dagger} and v_k is the geometric multiplicity of λ_k .

Let us now focus on the Euclidean statistic E_{np} of Eq. (8). If $\mathbf{S} = \mathbf{S}_{np}$, the latter statistic can be expressed as $E_{np} = \|\mathbf{S}_{np}^{-1/2} \mathbf{P}_{np} \hat{\boldsymbol{\tau}}_{np}\|_2^2$ for $\mathbf{P}_{np} = \mathbf{I}_p - \Gamma(\mathbf{S}_{np})$. When $n\mathbf{S}_{np}$ is a consistent estimator of $\boldsymbol{\Sigma}_p$, \mathbf{S}_p^{\dagger} in Theorem 5.1 is idempotent. The mixture of chi-square distributions in Eq. (16) thus reduces to a single chi-square distribution. If $\mathbf{S} = (1/n)\mathbf{I}_p$, then neither $\hat{\boldsymbol{\theta}}_{np}$ nor E_{np} require the estimation of $\boldsymbol{\Sigma}_{np}$. The price to pay is that the asymptotic distribution of E_{np} under H_0 does not simplify to a single chi-square distribution, but rather to a mixture of chi-squares whose weights do depend on $\boldsymbol{\Sigma}_p$. This is formally recorded below and proved in Appendix C in the Supplementary Material.

Proposition 5.1. Assume that H_0 in (1) holds and consider E_{np} in Eq. (8). Then $E_{np} \rightsquigarrow ||\mathbf{Z}_p||_2^2$ as $n \to \infty$, where $\mathbf{Z}_p \sim \mathcal{N}_p(\mathbf{0}_p, \mathbf{S}_p^{\dagger})$, whenever one of the following assumptions hold.

- (a) $S_{np} = \hat{\Sigma}_{np}$, where $n\hat{\Sigma}_{np}$ is a consistent estimator of Σ_p . In this case, $S_p^{\dagger} = I_p \Sigma_p^{-1/2}\Gamma(\Sigma_p)\Sigma_p^{1/2}$, where $\Gamma(\Sigma_p)$ is given by Eq. (7), and $\|Z_p\|_2^2 \sim \chi_{p-L}^2$.
- (b) $S_{np} = (1/n)I_p$. In this case, $S_p^{\dagger} = (I_p BB^+)\Sigma_p(I_p BB^+)$ and $||Z_p||_2^2 \sim \sum_{k=1}^m \lambda_k \chi_{v_k}^2$, where λ_k is the k-th of the m distinct non-zero eigenvalues of $\Sigma_p(I_p BB^+)$ and v_k is the geometric multiplicity of λ_k .

In the special case of full exchangeability, the coefficients λ_k and the degrees of freedom v_k can be computed explicitly. This leads to the following corollary to Proposition 5.1 (b), proved in Appendix C in the Supplementary Material.

Corollary 5.1. When H_0^* in (11) holds with $\mathcal{G} = \{\{1, \ldots, d\}\}$ and $\mathbf{S} = (1/n)\mathbf{I}_p$ in Eq. (8), then $E_{np} \rightsquigarrow \delta_3 \chi_{p-d}^2 + \delta_{2,d} \chi_{d-1}^2$, where δ_3 and $\delta_{2,d}$ are the eigenvalues of Σ_p given in Proposition 4.1.

We next derive the asymptotic behavior of the supremum norm statistic M_{np} . Similarly to E_{np} , if $\mathbf{S} = \mathbf{S}_{np}$, $M_{np} = \|\mathbf{S}_{np}^{-1/2} \mathbf{P}_{np} \hat{\boldsymbol{\tau}}_{np}\|_{\infty}$ with $\mathbf{P}_{np} = \mathbf{I}_p - \Gamma(\mathbf{S}_{np})$. The two choices of \mathbf{S} lead to the following result, proved in Appendix C in the Supplementary Material.

Proposition 5.2. Assume that H_0 in (1) holds and consider M_{np} in Eq. (9). Then $M_{np} \rightsquigarrow \|\boldsymbol{Z}_p\|_{\infty}$ as $n \to \infty$, where $\boldsymbol{Z}_p \sim \mathcal{N}_p(\boldsymbol{0}_p, \boldsymbol{S}_p^{\dagger})$, whenever one of the following assumptions hold.

- (a) $S_{np} = \hat{\Sigma}_{np}$, where $n\hat{\Sigma}_{np}$ is a consistent estimator of Σ_p . In this case, $S_p^{\dagger} = I_p \Sigma_p^{-1/2} \Gamma(\Sigma_p) \Sigma_p^{1/2}$, where $\Gamma(\Sigma_p)$ is given by Eq. (7).
- (b) $S_{np} = (1/n)I_p$. In this case, $S_p^{\dagger} = (I_p BB^+)\Sigma_p(I_p BB^+)$.

Partial and full exchangeability lead to simplifications which are recorded below and which follow directly from Lemma B.6 of Perreault et al. (2019).

Corollary 5.2. Under the assumptions of Proposition 5.2 (a) and when H_0^* in (11) holds, one has that $S_p^{\dagger} = I_p - BB^+$. When additionally $\mathcal{G} = \{\{1, \ldots, d\}\}, S_p^{\dagger} = I_p - (1/p)J_p$.

5.2 High-dimensional asymptotics

As we saw in Section 5.1, the test statistic M_{np} in Eq. (9) with $\mathbf{S} = (1/n)\mathbf{I}_p$ can be expressed as $\|\sqrt{n}\mathbf{P}_p(\hat{\tau}_{np}-\boldsymbol{\tau}_p)\|_{\infty}$ where $\mathbf{P}_p = \mathbf{I}_p - \mathbf{B}\mathbf{B}^+$. This form is convenient because the asymptotic behavior under H_0 when both n and d tend to infinity follows from Theorem 2.1, as we now show. The corollary below follows directly from the latter theorem and parallels Corollary 2.2 of Chen (2018).

Corollary 5.3. Assume that H_0 in (1) holds and consider M_{np} in Eq. (9) with $\mathbf{S} = (1/n)\mathbf{I}_p$. Further let $\mathbf{P}_p = \mathbf{I}_p - \mathbf{B}\mathbf{B}^+$ and suppose that there exist constants $\underline{b}, \overline{b} > 0$, $B_n = c \ge 1$ and $\lambda \in (0,1)$ such that (M.1) and (M.2) in Theorem 2.1 hold and that $\log^7(np) \le \overline{b}n^{1-\lambda}$. Then $\sup_{E \in \mathcal{E}_1} |\mathbb{P}(M_{np} \in E) - \mathbb{P}(||\mathbf{Z}_p||_{\infty} \in E)| \le \kappa(\underline{b}, \overline{b})n^{-\lambda/6}$, where $\mathbf{Z}_p \sim \mathcal{N}_p(\mathbf{0}_p, \mathbf{P}_p \boldsymbol{\Sigma}_p \mathbf{P}_p)$ and \mathcal{E}_1 is the set of all intervals $[a, b], a, b \in \overline{\mathbb{R}}$.

Specific choices of \boldsymbol{B} lead to situations in which the conditions (M.1) or (M.2) or both always hold. This is detailed in the following two propositions, which are proved in Appendix C in the Supplementary Material. We shall begin with (M.2), which is easier because it only pertains to the entries of \boldsymbol{P}_p .

Proposition 5.3. Let $P_p = I_p - BB^+$. Assume that there exist 0 < a < c such that for all $r \in \{1, \ldots, p\}$ and $\ell \in \{1, \ldots, L\}$, $|B_{r\ell}| \in \{0\} \cup [a, c]$. Further suppose that B has exactly one non-zero entry per row. Then for all $r \in \{1, \ldots, p\}$, $1 \leq \sum_{s=1}^p |P_{rs}| < 1 + (c/a)^2$. In particular, (M.2) holds with $B_n = 1 + (c/a)^2$.

Proposition 5.3 implies that (M.2) holds with $B_n = 2$ when testing H_0^* because each of the rows of the block membership matrix **B** has exactly one non-zero entry equal to 1.

The validity of (M.1) is more difficult to verify because it depends not only on the entries of \mathbf{P}_p , but also on the covariance matrix $\mathbf{\Sigma}_p$. Interestingly, assuming that $\mathbf{\Sigma}_p$ is positive definite does not guarantee (M.1). For example, take d = 3 and consider \mathbf{B} to be the 3×2 matrix with columns $(1,0,0)^{\top}$ and $(0,1,1)^{\top}$. The orthogonal projection $\mathbf{P}_3 = \mathbf{I}_3 - \mathbf{B}\mathbf{B}^+$ has zeros in its first row, so that $(\mathbf{P}_3\mathbf{\Sigma}_3\mathbf{P}_3^{\top})_{11} = \mathbf{0}_3^{\top}\mathbf{\Sigma}_3\mathbf{0}_3 = 0$ irrespectively of $\mathbf{\Sigma}_3$ and (M.1) is never fulfilled. However, the validity of (M.1) can be checked more easily when testing H_0^* with $\mathcal{G} = \{\{1, \ldots, d\}\}$ because then $\mathbf{\Sigma}_p \in \mathcal{A}_p$. This leads to the following result.

Proposition 5.4. Suppose that H_0^* in (11) holds with $\mathcal{G} = \{\{1, \ldots, d\}\}$. Let $\boldsymbol{\sigma} = (\sigma_0, \sigma_1, \sigma_2)$ be such that $\boldsymbol{\Sigma}_p = \boldsymbol{A}_p(\boldsymbol{\sigma})$ and let $\delta_{1,d}(\boldsymbol{\sigma})$ be an eigenvalue of $\boldsymbol{\Sigma}_p$ as in Proposition 4.1. Set $\boldsymbol{P}_p = \boldsymbol{I}_p - \boldsymbol{B}\boldsymbol{B}^+ = \boldsymbol{I}_p - (1/p)\boldsymbol{J}_p$. Then diag $(\boldsymbol{P}_p\boldsymbol{\Sigma}_p\boldsymbol{P}_p) = \{\sigma_2 - (1/p)\delta_{1,d}(\boldsymbol{\sigma})\}\boldsymbol{1}_p \ge (2/3)(\sigma_2 - \sigma_1)\boldsymbol{1}_p$. If $\boldsymbol{\Sigma}_p$ is positive definite for all $d \ge 4$, (M.1) holds with $\underline{b} = (2/3)(\sigma_2 - \sigma_1) > 0$.

6 Simulation study

6.1 Study design

We now study the power and size of the tests presented in this paper in finite samples. To carry out the procedures, three user-specific choices first need to be made: the type of the statistic (either E_{np} or M_{np}); the matrix S (either $(1/n)I_p$ or $\hat{\Sigma}_{np}$); and the estimator $\hat{\Sigma}_{np}$ of Σ_{np} . For the latter, we consider $\hat{\Sigma}_{np}^{\rm P}$ or $\hat{\Sigma}_{np}^{\rm J}$ when testing H_0 and $\bar{\Sigma}_{np}^{\rm P}$ or $\bar{\Sigma}_{np}^{\rm J}$ when testing H_0^* ; see Sections 3 and 4.2 and Appendix D in the Supplementary Material for details. In dimensions $d \ge 50$, only the jackknife estimators $\hat{\Sigma}_{np}^{\rm J}$ and $\bar{\Sigma}_{np}^{\rm J}$ are used. We approximate the *p*-values using the asymptotic results in Section 5, relying either on Monte Carlo draws from the limiting distribution when needed or on the bootstrap method of Chen (2018). Full details are given in Appendix E.1 in the Supplementary Material; the number of replicates is set to N = 5000. All tests are at the 5% level and executed on random samples of size $n \in \{50, 100, 150, 250\}$ and varied dimensions. All simulation results are reported in Appendix E.2 in the Supplementary Material; the number of simulation runs is either 1000 or 2500 as indicated therein. Here we provide a summary of the key findings.

6.2 Size investigations

To investigate the size of the tests, we pick $\tau \in \{0, .3, .6\}$ and set

$$\boldsymbol{T} = (1 - \tau)\boldsymbol{I}_d + \tau \boldsymbol{J}_d,\tag{17}$$

so that H_0 and H_0^* hold with $\mathbf{B} = \mathbf{1}_p$ and $\mathcal{G} = \{\{1, \ldots, d\}\}$, respectively; this allows us to compare the performance of all the tests developed herein. The copula under the null is taken to be Normal, Student t_4 , Gumbel, or Clayton with Kendall's tau matrix \mathbf{T} ; in each case, there is a one-to-one correspondence between the copula parameter and τ .

Tables E.1–E.4 display rejection rates of the tests of H_0 based on E_{np} or M_{np} for various choices of \boldsymbol{S} and $\hat{\boldsymbol{\Sigma}}_{np}$. The results are similar for all dependence structures considered. First, we can conclude that when $\boldsymbol{S} = \hat{\boldsymbol{\Sigma}}_{np}$, the tests are excessively liberal with increasing

d and decreasing n whatever the test statistics, the estimator of Σ_{np} , and the value of τ . The observed levels can reach up to 100% already for d = 15; they only get close to 5% when d = 5 and n = 250. Due to this poor behavior, we discard these tests henceforth. When $\mathbf{S} = (1/n)\mathbf{I}_p$, the tests become increasingly conservative with increasing d; for any fixed d, the levels worsen with increasing τ and improve with increasing n. The choice of estimator has only a minor effect, although the jackknife estimator leads to slightly more conservative tests. Interestingly, for any given sample size, the observed size drops to 0 much more quickly with increasing d when the statistic E_{np} is used.

When testing H_0^* , using structured estimators of Σ_{np} improves the results considerably; viz. Tables E.13–E.16. All tests now hold the level reasonably well when M_{np} is used, and this across all values of d and τ . Increasing d and τ still leads to conservative tests when E_{np} is used, and slightly more so when $\mathbf{S} = \hat{\Sigma}_{np}$, but far less so compared to Tables E.1–E.4. The most striking difference is that observed sizes are now acceptable when $\mathbf{S} = \hat{\Sigma}_{np}$.

Finally, we investigate the size of the tests when T has the block structure given by

$$\boldsymbol{T} = (\boldsymbol{C}_{k\ell})_{1 \leqslant k, \ell \leqslant 3},\tag{18}$$

where, for any $k \neq \ell \in \{1, 2, 3\}$, $C_{k\ell} = C_{\ell k}^{\top}$ are $d_k \times d_\ell$ matrices with all entries equal to $c_{k\ell}$, while the diagonal blocks C_{kk} are $d_k \times d_k$ matrices of the form described in Eq. (17) with $\tau = c_{kk}$, $k \in \{1, 2, 3\}$. We set $c_{k\ell} = .4 - (.15)|k - \ell|$ for all $k, \ell \in \{1, 2, 3\}$. Such a matrix T satisfies H_0^* with $\mathcal{G} = \{\{1, \ldots, d_1\}, \{d_1 + 1, \ldots, d_1 + d_2\}, \{d_1 + d_2 + 1, \ldots, d\}\}$ and hence also H_0 with \mathcal{B} being the block membership matrix described in Section 4.1. We consider balanced blocks with $d_1 = d_2 = d_3 = d/3$ as well as unbalanced blocks with $d_1 = d_2 = d_3 = d/3$ as well as unbalanced blocks with $d_1 = d_2/2 = d_3/3 = d/6$. The results, reported in Tables E.33–E.34 and E.37–E.38, lead to broadly similar conclusions as when T is as in Eq. (17).

6.3 Power study

To assess the power of the tests, we consider departures T_{Δ} from T in Eq. (17) with entries

(a)
$$(\mathbf{T}_{\Delta})_{ij} = \mathbf{T}_{ij} + \Delta \times \mathbb{1}\{(i,j) = (1,2)\}$$
 (b) $(\mathbf{T}_{\Delta})_{ij} = \mathbf{T}_{ij} + \Delta \times \mathbb{1}\{1 \notin \{i,j\}\}$ (19)

which are termed single (a) and column (b) departures. The distribution of X under the alternative is Normal or Student t_4 with a correlation matrix specified by T_{Δ} (McNeil et al., 2015, Proposition 7.43), or a nested Archimedean copula with two nesting levels and two child copulas which are either Clayton or Gumbel (Hofert and Pham, 2013).

The first study examines the power of the tests of H_0 with $B = \mathbf{1}_p$ based on E_{np} or M_{np} with $\mathbf{S} = (1/n)\mathbf{I}_p$ and various estimators of Σ_{np} ; $\mathbf{S} = \hat{\Sigma}_{np}$ is excluded since the tests do not hold the level, viz. Section 6.2. The results for $\Delta \in \{0.1, 0.2\}$ and single and column departures are reported in Tables E.5–E.12. Regardless of the dependence structure, the power of each test increases with n, τ , and Δ , and decreases with d. The drop in power with increasing d is greater when E_{np} is used; for example, the test based on E_{np} and the jackknife estimator has no power at all when d = 100 for all sample sizes. The lack of power of the tests based on E_{np} for large d resonates with their observed size of nearly 0; see Tables E.1–E.4. The tests based on M_{np} suffer much less from the curse of dimensionality; the estimated power when the jackknife estimator is used is close to 100%when $\tau = 0.6, \Delta \ge 0.1$ and $n \ge 150$. The effect of the estimator of Σ_{np} seems to be minor; the jackknife estimator leads to slightly smaller power but is more feasible computationally. Furthermore, column departures are easier to detect than single departures for the same value of Δ . Finally, the tests based on M_{np} have higher power than the tests based on E_{np} to detect single departures, but column departures are often better detected by a test based on E_{np} in small dimensions. These observations are illustrated in the top row of Figure 1, which compares the power of the tests based on E_{np} and M_{np} as a function of d for single (left panel) and column (right panel) departures when $n = 100, \tau = 0.3, \Delta = 0.1$, and $\hat{\Sigma}_{np} = \hat{\Sigma}_{np}^{\mathrm{J}}$. It transpires from the same figure that the power generally depends on the underlying copula, with power being the largest when the copula is Normal and smallest when it is t_4 or Clayton; this is also true for other values of n, τ , and Δ .

The second study investigates tests of H_0^* with $\mathcal{G} = \{\{1, \ldots, d\}\}$. The results, reported in Tables E.17–E.32, now include the tests with $\mathbf{S} = \hat{\mathbf{\Sigma}}_{np}$ since they hold their level well. Irrespective of the underlying copula, we can again conclude that the power of all tests increases with n, τ , and Δ , decreases with d, and that column departures are easier to

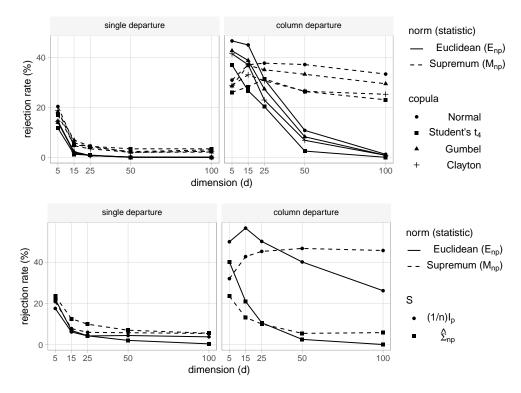


Figure 1: Observed rejection rates for single and column departures of the tests based on E_{np} and M_{np} as a function of d when n = 100, $\tau = 0.3$, $\Delta = 0.1$, and the jackknife estimator of Σ_{np} is used. The top row pertains to tests of H_0 with $\boldsymbol{B} = \mathbf{1}_p$ for various copula models; the bottom row corresponds to tests of H_0^* with $\mathcal{G} = \{\{1, \ldots, d\}\}$ for the Normal distribution and various choices of \boldsymbol{S} .

detect than single departures. The drop in power when d increases is again much greater for E_{np} compared to M_{np} . The preferred choice of S depends on the alternative: $S = (1/n)I_p$ leads to higher power to detect column departures, particularly for larger values of d. In contrast, $S = \hat{\Sigma}_{np}$ is slightly preferable for single departures, especially when $d \leq 25$ and $\tau \geq 0.3$. The choice of the estimator $\hat{\Sigma}_{np}$ has a minor effect overall. Compared to E_{np}, M_{np} has slightly better power to detect single departures in small dimensions, and substantially higher power to identify column departures in high dimensions. Power also depends on the distribution of X in a similar way as when testing H_0 , albeit less so. Some of these

observations are highlighted in the bottom row of Figure 1, which shows observed rejection rates as a function of d for various choices of test statistics and S when X is Normal.

The final study considers single departure alternatives with $\Delta = 0.1$ for the case when \boldsymbol{T} has the more elaborate block structure (18) with parameters as in Section 6.2. The results for the tests of H_0 and H_0^* are summarized in Tables E.35–E.36 and E.39–E.40, respectively. Again, power increases with n and decreases with d, and is higher when \boldsymbol{X} is Normal than when it is t_4 . Specific to this study is the observation that single departures are easier to detect in the unbalanced than in the balanced block design. Interestingly, when testing H_0^* , $\boldsymbol{S} = \hat{\boldsymbol{\Sigma}}_{np}$ leads to more powerful tests than $\boldsymbol{S} = (1/n)\boldsymbol{I}_p$ this time.

7 Power under local alternatives

Since the margins of X are continuous, there are no ties in the sample almost surely. Hence,

$$\sqrt{n}(\hat{\tau}_{np} - \tau_p) = \frac{2}{n} \sum_{\nu=1}^{n} g^*(U_{\nu}) + o_P(1)$$
(20)

where $U_{\nu} = (F_1(X_{\nu 1}), \dots, F_d(X_{\nu d}))$ is distributed as the copula C of X and $g^* = (g_1^*, \dots, g_p^*)$ with $g_r^*(u) = 2\{C_{i_r j_r}(u_{i_r}, u_{j_r}) + \overline{C}_{i_r j_r}(u_{i_r}, u_{j_r})\} - 1 - \tau_r$, where $\overline{C}_{i_r j_r}$ denotes the survival function of $C_{i_r j_r}$. This means that we only need to consider local copula alternatives.

Assumption 7.1. Suppose that $\mathcal{C} = \{C_{\vartheta}, \vartheta \in \Theta \subseteq \mathbb{R}^k\}$ is a family of d-dimensional copulas with Lebesgue densities $c_{\vartheta}, \vartheta \in \Theta$. Suppose that Θ is an open subset of \mathbb{R}^k . Assume that \mathcal{C} is differentiable at $\vartheta \in \Theta$ in quadratic mean, that is, there exists a measurable function $\dot{\ell}_{\vartheta} = (\dot{\ell}_{\vartheta 1}, \ldots, \dot{\ell}_{\vartheta k})$ so that as $\mathbf{h} \in \mathbb{R}^k$ tends to $\mathbf{0}$,

$$\int_0^1 \cdots \int_0^1 \left\{ \sqrt{c_{\vartheta+h}(\boldsymbol{u})} - \sqrt{c_{\vartheta}(\boldsymbol{u})} - \frac{1}{2} \boldsymbol{h}^\top \dot{\ell}_{\vartheta}(\boldsymbol{u}) \sqrt{c_{\vartheta}(\boldsymbol{u})} \right\}^2 du_1 \cdots du_d = o(\|\boldsymbol{h}\|^2).$$

Under Assumption 7.1, an analogue of Theorem 5.1 holds under local alternatives.

Theorem 7.1. Suppose that C is a family of copulas that satisfies Assumption 7.1. Consider the null $H_0: \vartheta = \vartheta_0$ and the sequence of local alternatives $H_{1n}: \vartheta = \vartheta_0 + h_n/\sqrt{n}$

where $\mathbf{h}_n \to \mathbf{h}$ as $n \to \infty$. Suppose that under H_0 , $n\mathbf{S}_{np}$ and \mathbf{P}_{np} converge in probability, as $n \to \infty$ to some $p \times p$ matrices \mathbf{S}_p and \mathbf{P}_p , respectively. Assume that \mathbf{S}_p is positive definite, and that for all n, \mathbf{S}_{np} is positive definite and $\mathbf{P}_{np}\boldsymbol{\tau}_p = \mathbf{0}_p$. Then under H_{1n} , $\mathbf{S}_{np}^{-1/2}\mathbf{P}_{np}\hat{\boldsymbol{\tau}}_{np} \rightsquigarrow \mathbf{Z}_p$ as $n \to \infty$, where $\mathbf{Z}_p \sim \mathcal{N}_p(\boldsymbol{\zeta}_h, \mathbf{S}_p^{\dagger})$ with $\mathbf{S}_p^{\dagger} = \mathbf{S}_p^{-1/2}\mathbf{P}_p\boldsymbol{\Sigma}_p\mathbf{P}_p^{\top}\mathbf{S}_p^{-1/2}$ and $\boldsymbol{\zeta}_h = \mathbf{S}_p^{-1/2}\mathbf{P}_p\mathbf{a}$, where for each $r \in \{1, \ldots, p\}$, $a_r = E\{2g_r^*(\mathbf{U})\mathbf{h}^{\top}\dot{\ell}_{\vartheta_0}(\mathbf{U})\}$ with $\mathbf{U} \sim C_{\vartheta_0}$.

The proof of Theorem 7.1 relies on Le Cam's Third Lemma and may be found in Appendix F in the Supplementary Material. As in Section 5.1, Theorem 7.1 implies that under H_{1n} and Assumptions (a) or (b) in Propositions 5.1 and 5.2, $E_{np} \rightsquigarrow ||\mathbf{Z}_p||_2^2$ and $M_{np} \rightsquigarrow$ $||\mathbf{Z}_p||_{\infty}$ as $n \to \infty$, respectively, where $\mathbf{Z}_p \sim \mathcal{N}_p(\mathbf{a}, \mathbf{S}_p^{\dagger})$. However, the distribution of $||\mathbf{Z}_p||_2^2$ is no longer chi-square or a mixture thereof but has a rather complicated representation in terms of independent Normal variables (Provost and Mathai, 1992, Eq. (4.1.2)).

The distributions of the test statistics under local alternatives allow us to calculate asymptotic power curves. To illustrate, we consider a special case of the full exchangeability hypothesis and assume that all entries of $\boldsymbol{\tau}$ are equal to a given τ_0 . We further focus on the Normal and Student t_4 families whose parameters are smooth functions of $\boldsymbol{\tau}$. This allows us to consider local alternatives of the form $\boldsymbol{\tau} + \boldsymbol{h}/\sqrt{n}$ with $\boldsymbol{h} = \Delta \mathbf{e}$, where $\Delta > 0$ and for $r \in \{1, \ldots, p\}$, \mathbf{e}_r equals $\mathbb{1}\{(i_r, j_r) = (1, 2)\}$ for single and $\mathbb{1}(1 \notin \{i_r, j_r\})$ for column departures in Eq. (19), respectively. Detailed calculations of the drift \boldsymbol{a} for these copula families may be found in Appendix F.2 in the Supplementary Material. The resulting asymptotic power curves when $\tau_0 = 0.3$ are shown in Figure 2. For dimensions $d \in$ $\{5, 25\}$, the plots lead to similar conclusions as the simulation study: The power of the tests generally worsens with d; M_{np} is preferable for single departures while E_{np} performs better for column departures; $\boldsymbol{S} = (1/n)\boldsymbol{I}_p$ and $\boldsymbol{S} = \hat{\boldsymbol{\Sigma}}_{np}$ leads to higher power for column and single departures, respectively, whatever the test statistic. It can also be seen that power is generally larger when the copula family is Normal compared to Student t_4 .

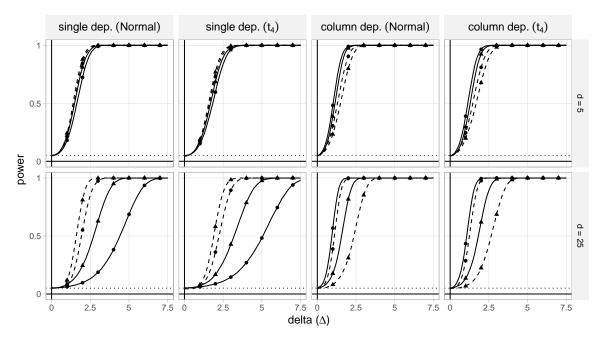


Figure 2: Asymptotic power curves of the tests based on E_{np} (full) and M_{np} (dashed) for the Normal and Student t_4 copula alternatives with single and column departures when $\tau_0 = 0.3$. The choice of \boldsymbol{S} is $(1/n)\boldsymbol{I}_p$ (circles) or $\hat{\boldsymbol{\Sigma}}_{np}$ (triangles) and d is set to either 5 (top row) or 25 (bottom row).

8 Application

8.1 Data description and preprocessing

We used the methodology developed in this paper to analyze the dependence between average sea levels measured in the month of February at d = 18 different coastal stations from 1954 to 2018, inclusively (n = 65). All stations are located in the continental United States, except for one in Hawaii, two in Alaska, two in Canada and one in Panama. The data were retrieved on March 2, 2020 from the Permanent Service for Mean Sea Level (Holgate et al., 2013; PSMSL, 2020). The station names, as given in the original dataset, are listed in Appendix G in the Supplementary Material.

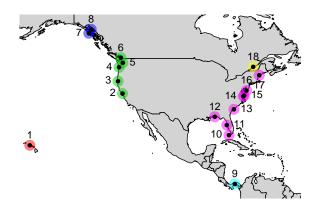


Figure 3: Location and indexation of the d = 18 coastal stations. The colours indicate hypothesized clusters.

Figure 3 displays the 18 stations. By looking at the map, it seems reasonable to believe that sea levels at certain stations are related and that geographical proximity plays a role. Accounting for this spatial dependence is of interest in the context of flood insurance, for example. In order to evaluate the financial risk associated with floods, an insurer needs to model not only the probability of such events occurring at specific locations, but also how likely it is that many of these locations will be flooded simultaneously. In countries like Canada, where the private sector has been offering homeowners flood insurance products for less than a decade (IBC, 2015), flood data are rare and insurers usually rely on modeling water flows or water levels as a first step in estimating the financial risk underlying these products. A common approach consists of using such models to generate synthetic water levels from which the financial losses are then estimated. As the number of locations considered can be large, it often appears convenient to use, e.g., factor models, or similar constructions from which it is relatively simple to generate synthetic observations. Such models however require the factor structure as input. The tests developed here are useful for identifying and validating such a structure, as we now illustrate.

Figure 3 shows six clusters of stations grouped by the geographical region in which they are located. All stations in the same cluster are highlighted with the same colour: $\mathcal{G}_1 = \{1\}$,

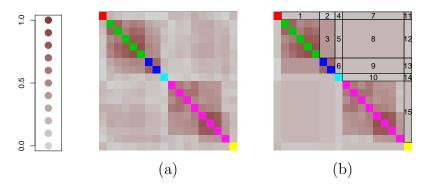


Figure 4: Matrix of empirical Kendall's tau (a) and its block structured equivalent (b). The diagonal entries of the matrices are such that they match the colour of the station they refer to in Figure 3. The indexation indicates the column of \boldsymbol{B} that encodes the constraints associated to each block.

 $\mathcal{G}_2 = \{2, \ldots, 6\}, \ \mathcal{G}_3 = \{7, 8\}, \ \mathcal{G}_4 = \{9\}, \ \mathcal{G}_5 = \{10, \ldots, 17\} \text{ and } \mathcal{G}_6 = \{18\}.$ Station #18 forms a single cluster because it is not located on the Atlantic coast but in the delta of the Saint Lawrence river. The left panel of Figure 4 displays the matrix of empirical Kendall's taus; the diagonal entries are highlighted with the same colour as the stations in Figure 3. The above clusters seem to induce a block structure, which may be exploited when building a joint model in order to reduce its dimensionality, such as a factor model, for example.

Because the measurements at many stations show a monotone trend in time, a phenomenon widely attributed to global warming (Oppenheimer et al., 2019), the data were preprocessed as explained in Appendix G in the Supplementary Material. The methodology developed in this paper was then applied to regression residuals; although these are not i.i.d, the work of Côté et al. (2019) shows that the asymptotic results derived here in the fixed d setting still apply to residuals from regression models with Normal errors.

8.2 Application of the proposed methodology

To show how the proposed tests can help point towards a suitable block structure of the population matrix T of Kendall's taus, we tested three hypotheses. The first is H_0^* with

 $\mathcal{G} = \{\mathcal{G}_1, \ldots, \mathcal{G}_6\}$. This hypothesis of partial exchangeability of the underlying copula induces the following block structure in T: there are six diagonal blocks, three of which are of size 1, and 15 off-diagonal blocks, shown in the right panel of Figure 4. This means that under H_0^* , T contains only 18 distinct entries off the main diagonal, which is considerably less than the total number p = d(d-1)/2 = 153 of pair-wise Kendall's taus. This reduction in the number of parameters is tempting. However, when testing H_0^* with any of the tests proposed in this paper, the hypothesis is rejected with a *p*-value of at most 10^{-10} . The hypothesis of partial exchangeability with the above clusters thus seems to be too strong.

The left panel of Figure 4 suggests why H_0^* may not be adequate: the diagonal blocks corresponding to clusters \mathcal{G}_2 and \mathcal{G}_5 do not seem to be homogeneous. It is here that the more general hypothesis H_0 may be useful. For example, we may wish to test that the entries in each of the diagonal blocks induced by the partition \mathcal{G} are distinct, giving 10+1+28=39 possibly distinct values, while the entries in each of the off-diagonal blocks are the same, giving 15 additional possibly distinct values. Under this assumption, the number of parameters in T is reduced from 153 to 54. This hypothesis can be formulated as H_0 in (1) with $\mathbf{B} \in \{0,1\}^{p \times L}$ with L = 54 and p = 153, which has exactly one entry equal to 1 in each row. The exact form of \mathbf{B} is reported in the Supplementary Material; for example, its first column has entries $B_{r1} = \mathbb{1}\{(i_r, j_r) \in \mathcal{G}_1 \times \mathcal{G}_2\}$ for $r \in \{1, \ldots, p\}$. Note that under H_0 , there are only 12 blocks with more than one entry, and the tests focus on these blocks only; the remaining 42 blocks have one entry each and their contribution to any of the test statistics considered here is 0.

To test H_0 with the above \boldsymbol{B} , we discarded the option $\boldsymbol{S} = \hat{\boldsymbol{\Sigma}}_{np}$, because the resulting tests may not hold their level, as discussed in Section 6.2. In order to assess the reliability of the tests using $\boldsymbol{S} = (1/n)\boldsymbol{I}_p$, we generated 2500 i.i.d. samples of size n = 65 from the 18-dimensional Normal distribution whose matrix of Kendall's taus is the matrix version $\hat{\boldsymbol{\Theta}}_{np}$ of $\hat{\boldsymbol{\theta}}_{np} = \boldsymbol{B}\boldsymbol{B}^{\dagger}\hat{\boldsymbol{\tau}}_{np}$. The matrix $\hat{\boldsymbol{\Theta}}_{np}$ is displayed in the right panel of Figure 4. We then tested the hypothesis H_0 with this same \boldsymbol{B} , at significance level $\alpha = 0.05$. For E_{np} and M_{np} , we obtained sizes of 4.3% and 4.5%, respectively, when using $\hat{\boldsymbol{\Sigma}}_{np} = \hat{\boldsymbol{\Sigma}}_{np}^{\mathrm{P}}$, and 3% and 3.2%, respectively, when using $\hat{\boldsymbol{\Sigma}}_{np} = \hat{\boldsymbol{\Sigma}}_{np}^{\mathrm{J}}$. As these observed sizes are acceptable, we

proceeded with applying the tests based on E_{np} and M_{np} , respectively, with $\mathbf{S} = (1/n)\mathbf{I}_p$ and $\hat{\boldsymbol{\Sigma}}_{np} = \hat{\boldsymbol{\Sigma}}_{np}^{\text{P}}$. The *p*-values were 10.7% and 32.9% when E_{np} and M_{np} were used, respectively. In either case H_0 is not rejected at the 5% level and hence the data provide no evidence against this particular block structure. Exploiting the latter structure leads to the smoother estimator $\hat{\boldsymbol{\Theta}}_{np}$ of \boldsymbol{T} shown in the right panel of Figure 4, which is likely more efficient than $\hat{\boldsymbol{T}}$ as suggested by the simulations in Perreault et al. (2019).

Finally, the formulation of the hypothesis in Eq. (1) is sufficiently broad so that it can be used to test hypotheses about any submatrix of T individually. For example, we may wish to test whether the entries in block #3 in the right panel of Figure 4 are the same. The matrix B that is suited for this purpose is again reported in the Supplementary Material. Interestingly, the *p*-values of the tests based on E_{np} and M_{np} , respectively, with $S = (1/n)I_p$ and $\hat{\Sigma}_{np} = \hat{\Sigma}_{np}^p$, are 0.3% and 0.4%, respectively. This reveals some differences in dependence between stations #7 and #8 located in Alaska, and stations #2-#6 located further south along the Pacific coast. This may be because cluster \mathcal{G}_2 is too heterogenous and could be divided, or because the clusters \mathcal{G}_2 and \mathcal{G}_3 should be merged into one group. Even more interestingly, perhaps, testing individual blocks one at the time may lead to more powerful procedures. We conjecture this because the tests proposed here lose their power with increasing d, as revealed by the simulation study in Section 6.3. However, proceeding this way would require adjustments for multiple testing and a careful balance between d and the number of individual tests; this is left for future work.

9 Discussion

We have provided a suite of new procedures to test a wide class of hypotheses about the structure of Kendall correlation matrices. We have also worked out expressions that are easier to compute for a specific subset of these hypotheses. While rigorous theoretical investigations have shown that several combinations of test statistics, variance estimators and p-value approximations lead to asymptotically valid inferences, even in high dimension, simulations and empirical implementation have suggested the following practical guidelines.

First, even though their asymptotic distribution under the null is more complex, tests based on the statistics E_{np} and M_{np} computed with $\mathbf{S} = (1/n)\mathbf{I}_p$ with jackknife p-value approximation tend to better hold their size while exhibiting good power. They are also easier to implement computationally for large d. Hence, we would recommend this combination as the most adequate procedure for testing H_0 among all methods that we have investigated. Second, if the more restricted null hypothesis H_0^* is of interest, then in this case the use of the structured $\mathbf{S} = \hat{\Sigma}_{np}$ also has good size and power properties, and the choice of the test statistic to use should therefore be driven by the departure from the null that one is trying to detect, with a preference for M_{np} for applications in higher dimensions.

We have illustrated that the proposed tests can be used to induce some parsimony in a correlation matrix estimator or to rule out some potential parametric modeling avenues for the dependence structure. In future work, we intend to use these tests as the core ingredients of complex correlation structure learning algorithms.

It may be of interest to extend the methodology proposed here to other pair-wise rankbased measures of association, e.g., Spearman's rho. Apart from describing and estimating Σ_{np} , this would however require new high-dimensional asymptotic results for *U*-statistics of higher order, or for more general rank statistics; of interest in this regard may be the theory developed, e.g., in Leung and Drton (2018) and Drton et al. (2020).

Supplementary Material

Appendices A–C contain the proofs of the results in Sections 2–5. Appendix D discusses the estimators $\hat{\Sigma}_{np}^{\rm P}$ and $\hat{\Sigma}_{np}^{\rm J}$ of Σ_{np} , as well as their structured equivalent $\bar{\Sigma}_{np}^{\rm P}$ and $\bar{\Sigma}_{np}^{\rm J}$. Appendix E.1 contains details about the p-value approximations used in the simulation study of Section 6, while Appendix E.2 provides the empirical results of this latter study. Appendices F and G provide additional details for Sections 7 and 8, respectively.

References

- Aitkin, M. A., W. C. Nelson, and K. H. Reinfurt (1968). Tests for correlation matrices. Biometrika 55, 327–334.
- Brechmann, E. C. (2014). Hierarchical Kendall copulas: Properties and inference. <u>Can. J.</u> <u>Stat.</u> <u>42</u>, 78–108.
- Chen, X. (2018). Gaussian and bootstrap approximations for high-dimensional U-statistics and their applications. Ann. Statist. 46, 642–678.
- Chernozhukov, V., D. Chetverikov, and K. Kato (2017). Central limit theorems and bootstrap in high dimensions. Ann. Probab. 45, 2309–2352.
- Cliff, N. and V. Charlin (1991). Variances and covariances of Kendall's tau and their estimation. Multivar. Behav. Res. 26, 693–707.
- Cossette, H., S.-P. Gadoury, E. Marceau, and C. Y. Robert (2019). Composite likelihood estimation method for hierarchical Archimedean copulas defined with multivariate compound distributions. J. Multivar. Anal. 172, 59–83.
- Côté, M.-P., C. Genest, and M. Omelka (2019). Rank-based inference tools for copula regression, with property and casualty insurance applications. <u>Insur. Math. Econ.</u> <u>89</u>, 1–15.
- Czado, C. (2019). Analyzing Dependent Data with Vine Copulas. Switzerland: Springer.
- Drton, M., F. Han, and H. Shi (2020). High-dimensional consistent independence testing with maxima of rank correlations. Ann. Statist. 48, 3206–3227.
- El Maache, H. and Y. Lepage (2003). Spearman's rho and Kendall's tau for multivariate data sets. In <u>Mathematical statistics and applications</u>: Festschrift for Constance van Eeden, Volume 42, pp. 113–130. Beachwood, OH: Institute of Mathematical Statistics.
- Engle, R. and B. Kelly (2012). Dynamic equicorrelation. J. Bus. Econom. Statist. <u>30</u>, 212–228.
- Gaißer, S. and F. Schmid (2010). On testing equality of pairwise rank correlations in a

multivariate random vector. J. Multivar. Anal. 101, 2598–2615.

- Genest, C., J. Nešlehová, and N. Ben Ghorbal (2011). Estimators based on Kendall's tau in multivariate copula models. Aust. N. Z. J. Stat. 53, 157–177.
- Górecki, J., M. Hofert, and M. Holeňa (2016). An approach to structure determination and estimation of hierarchical Archimedean copulas and its application to bayesian classification. J. Intell. Inf. Syst. 46, 21–59.
- Górecki, J., M. Hofert, and M. Holeňa (2017). Kendall's tau and agglomerative clustering for structure determination of hierarchical Archimedean copulas. <u>Depend. Model.</u> <u>5</u>, 75–87.
- Han, F., S. Chen, and H. Liu (2017). Distribution-free tests of independence in high dimensions. Biometrika 104(4), 813–828.
- Hoeffding, W. (1947). On the distribution of the rank correlation coefficient τ when the variates are not independent. Biometrika 34, 183–196.
- Hoeffding, W. (1948). A class of statistics with asymptotically normal distribution. <u>Ann.</u> Math. Statist. 19, 293–325.
- Hofert, M., R. Huser, and A. Prasad (2018). Hierarchical Archimax copulas. <u>J. Multivar</u>. Anal. 167, 195–211.
- Hofert, M. and D. Pham (2013). Densities of nested archimedean copulas. <u>J. Multivar</u>. Anal. 118, 37–52.
- Holgate, S. J., A. Matthews, P. L. Woodworth, L. J. Rickards, M. E. Tamisiea, E. Bradshaw, P. R. Foden, K. M. Gordon, S. Jevrejeva, and J. Pugh (2013). New data systems and products at the permanent service for mean sea level. J. Coast. Res. 29, 493–504.
- Horn, R. A. and C. R. Johnson (2012). <u>Matrix Analysis</u> (2nd ed.). Cambridge University Press.
- Insurance Bureau of Canada (IBC) (2015). The financial management of flood risk. Available at http://assets.ibc.ca/Documents/Natural%20Disasters/The_ Financial_Management_of_Flood_Risk.pdf.

- Joe, H. (2015). Dependence Modeling With Copulas. CRC Press, Boca Raton, FL.
- Kendall, M. G. (1938). A new measure of rank correlation. Biometrika 30, 81–93.
- Krupskii, P. and H. Joe (2015). Structured factor copula models: Theory, inference and computation. J. Multivar. Anal. 138, 53–73.
- Leung, D. and M. Drton (2018). Testing independence in high dimensions with sums of rank correlations. Ann. Statist. 46, 280–307.
- Mai, J.-F. and M. Scherer (2012). H-extendible copulas. J. Multivar. Anal. 110, 151–160.
- Mao, G. (2018). Testing independence in high dimensions using Kendall's tau. <u>Comput.</u> Statist. Data Anal. 117, 128–137.
- McNeil, A. J., R. Frey, and P. Embrechts (2015). <u>Quantitative risk management</u> (Revised ed.). Princeton University Press, Princeton, NJ.
- Nelsen, R. B. (2006). An Introduction to Copulas (2nd ed.). New York: Springer.
- Oh, D. H. and A. J. Patton (2017). Modeling Dependence in High Dimensions with Factor Copulas. J. Bus. Econom. Statist. 35, 139–154.
- Okhrin, O., Y. Okhrin, and W. Schmid (2013). On the structure and estimation of hierarchical Archimedean copulas. J. Econom. 173, 189–204.
- Oppenheimer, M. et al. (2019). Sea level rise and implications for low-lying islands, coasts and communities. In <u>IPCC Special Report on the Ocean and Cryosphere in a Changing Climate [H.-O. Pörtner, D.C. Roberts, V. Masson-Delmotte, P. Zhai, M. Tignor, E. Poloczanska, K. Mintenbeck, A. Alegría, M. Nicolai, A. Okem, J. Petzold, B. Rama, N.M. Weyer (eds.)]. In press.
 </u>
- Permanent Service for Mean Sea Level (PSMSL) (2020). Tide gauge data. Retrieved 02 Mar 2020 from http://www.psmsl.org/data/obtaining/.
- Perreault, S. (2020). <u>Structures de corrélation partiellement échangeables</u>. Ph. D. thesis, Université Laval.
- Perreault, S., T. Duchesne, and J. G. Nešlehová (2019). Detection of block-exchangeable structure in large-scale correlation matrices. J. Multivar. Anal. 169, 400–422.

- Provost, S. B. and A. M. Mathai (1992). <u>Quadratic Forms in Random Variables : Theory</u> and Applications. New York: Marcel Dekker.
- Schäfer, J. and K. Strimmer (2005). A shrinkage approach to large-scale covariance matrix estimation and implications for functional genomics. <u>Stat. Appl. Genet. Mol. Biol.</u> <u>4</u>, Article 32.
- Segers, J. and N. Uyttendaele (2014). Nonparametric estimation of the tree structure of a nested archimedean copula. Comput. Statist. Data Anal. 72, 190–204.
- Sklar, A. (1959). Fonction de répartition dont les marges sont données. <u>Publications de</u> l'Institut de Statistique de l'Université de Paris 8, 229–231.
- van der Vaart, A. W. (1998). <u>Asymptotic Statistics</u>. Cambridge: Cambridge University Press.
- Wang, Y. and M. Daniels (2014). Computationally efficient banding of large covariance matrices for ordered data and connections to banding the inverse cholesky factor. <u>J.</u> Multivar. Anal. 130, 21–26.
- Zhang, B., J. Zhou, and J. Li (2019). Improved shrinkage estimators of covariance matrices with Toeplitz-structured targets in small sample scenarios. <u>IEEE Access</u> <u>7</u>, 116785– 116798.
- Zimmerman, D. L. and V. A. Núñez Antón (2010). <u>Antedependence models for longitudinal</u> data, Volume 112. CRC Press, Boca Raton, FL.

Hypothesis tests for structured rank correlation matrices (Supplementary Material)

Description

The following material supplements the content of the main text. Appendices A, B and C contain the proofs of the results in Sections 2, 4, and 5, respectively. Appendix D includes details about the estimators $\hat{\Sigma}_{np}^{\rm P}$ and $\hat{\Sigma}_{np}^{\rm J}$ of Σ_{np} , as well as their structured equivalent $\bar{\Sigma}_{np}^{\rm P}$ and $\bar{\Sigma}_{np}^{\rm J}$; in particular, it contains a new result that eases the estimation of $\bar{\Sigma}_{np}^{\rm J}$ (Proposition D.1). Appendix E provides details about the numerical approximations of *p*-values for the tests considered in the main paper and gives results of all simulation studies that were carried out. Appendix F contains the proof of Theorem 7.1 and examples of asymptotic power curve calculations for the Normal and t_4 copula models. Appendix G provides additional details about the data application in Section 8. Relevant code pertaining to the simulation study and the data application can be found on GitHub at https://github.com/samperochkin/testing-tau.

Contents

1	Introduction	2	
2	Preliminary considerations	4	
	2.1 Notation \ldots	4	
	2.2 Estimation of Kendall's tau	5	
3	Test statistics	7	
4	Special case of partial exchangeability	9	
	4.1 Hypotheses of full and partial exchangeability	9	
	4.2 Test statistics for testing H_0^*	11	
5	Asymptotic null distributions of the test statistics	12	
	5.1 Fixed d , large n asymptotics	12	
	5.2 High-dimensional asymptotics	14	
6	Simulation study	16	
	6.1 Study design	16	
	6.2 Size investigations	16	
	6.3 Power study	17	
7	Power under local alternatives	20	
8	Application	22	
	8.1 Data description and preprocessing	22	
	8.2 Application of the proposed methodology	24	
9	Discussion		
A	Proofs from Section 2	35	

	A.1	Proof of Theorem 2.1	35
в	Pro	ofs from Section 4	37
	B.1	Proof of Proposition 4.1	37
	B.2	Proof of Proposition 4.2	41
	B.3	Proof of Proposition 4.3	41
	B.4	Auxiliary lemmas	42
	B.5	Proof of Proposition 4.4	44
С	Pro	ofs from Section 5	45
	C.1	Proof of Theorem 5.1	46
	C.2	Proof of Proposition 5.1	46
	C.3	Proof of Corollary 5.1	47
	C.4	Proof of Proposition 5.2	49
	C.5	Proof of Proposition 5.3	49
	C.6	Proof of Proposition 5.4	49
D	\mathbf{Esti}	imation of the covariance matrix of Kendall's tau	51
E	Sim	ulation study	55
	E.1	Numerical approximations of p-values	55
	E.2	Simulation study results	57
		E.2.1 Equicorrelation and exchangeability	57
		E.2.2 Block equicorrelation and block exchangeability	92
F	Add	litional material for Section 7	100
	F.1	Proof of Theorem 7.1	100
	F.2	Examples	101
G	Add	litional material for Section 8	103

A Proofs from Section 2

A.1 Proof of Theorem 2.1

First observe that, for any $r \in \{1, \ldots, p\}$ and $\boldsymbol{x}, \boldsymbol{y} \in \mathbb{R}^d$,

$$\{\boldsymbol{P}_{p}\hat{\boldsymbol{\tau}}_{np}\}_{r} = \frac{2}{n(n-1)}\sum_{1 \leq \nu < \eta \leq n} h_{r}'(\boldsymbol{X}_{\nu}, \boldsymbol{X}_{\eta}), \qquad h_{r}'(\boldsymbol{x}, \boldsymbol{y}) = \sum_{s=1}^{p} P_{rs} h_{s}(\boldsymbol{x}, \boldsymbol{y})$$

where $h(\boldsymbol{x}, \boldsymbol{y})$ is as in Eq. (3). This representation makes it clear that $\boldsymbol{P}_p(\hat{\boldsymbol{\tau}}_{np} - \boldsymbol{\tau}_p)$ is a centered U-statistic with Hájek projection H'_n given, for any $\boldsymbol{x} \in \mathbb{R}^p$, by

$$H'_n = rac{2}{n}\sum_{r=1}^n g'(\boldsymbol{x}_r), \qquad g'(\boldsymbol{x}) = \mathbb{E}\{h'(\boldsymbol{x},\boldsymbol{X})\} - \boldsymbol{P}_p \boldsymbol{\tau}_p = \boldsymbol{P}_p g(\boldsymbol{x}),$$

where $g(\boldsymbol{x})$ is as in Eq. (5). Let \boldsymbol{X}' be an independent copy of \boldsymbol{X} . For a real-valued random variable Y and the function $\psi_1(z) = \exp(z) - 1$, denote by $||Y||_{\psi_1}$ the Orlicz norm of Y, viz. $||Y||_{\psi_1} = \inf \{c > 0 : \mathbb{E}\{\exp(|Y|/c)\} \leq 2\}$. For all n, set $B'_n = (2B_n)^2$. The result follows from Theorem 2.1 of Chen (2018), provided that (M.2) in Theorem 2.1 in the main text implies that

$$\max_{1 \le k \le p} \mathbb{E}\{|h'_k(\boldsymbol{X}, \boldsymbol{X}') - (\boldsymbol{P}_p \boldsymbol{\tau}_p)_k|^{2+\ell}\} \le (B'_n)^{\ell}, \quad \ell \in \{1, 2\},$$
(A.1)

$$\max_{1 \leq k \leq p} \|h'_k(\boldsymbol{X}, \boldsymbol{X}') - (\boldsymbol{P}_p \boldsymbol{\tau}_p)_k\|_{\psi_1} \leq B'_n$$
(A.2)

both hold. These inequalities correspond to conditions (M.2) and (E.1) of Chen (2018), respectively, and will be shown in turn. First note that for all $r \in \{1, \ldots, p\}$ and $\boldsymbol{x}, \boldsymbol{y} \in \mathbb{R}^p$, $|h_r(\boldsymbol{x}, \boldsymbol{y}) - \tau_r| \leq 2$. This implies that, for all $r \in \{1, \ldots, p\}$ and $\ell \in \{1, 2\}$,

$$\mathbb{E}\{|h_r'(\boldsymbol{X},\boldsymbol{X}') - (\boldsymbol{P}_p\boldsymbol{\tau}_p)_r|^{2+\ell}\} \leqslant \mathbb{E}\left\{\left(\sum_{s=1}^p |P_{rs}| |h_s(\boldsymbol{X},\boldsymbol{X}') - \tau_s|\right)^{2+\ell}\right\} \leqslant \left(2\sum_{s=1}^p |P_{rs}|\right)^{2+\ell}.$$

The last expression is at most $(B'_n)^{\ell}$, establishing the inequality (A.1). To show that inequality (A.2) holds, fix an arbitrary $r \in \{1, \ldots, p\}$ and set $c = 4 \sum_{s=1}^{p} |P_{rs}|$. Then

$$\mathbb{E}\left[\exp\left\{c^{-1}|h'_r(\boldsymbol{X},\boldsymbol{X}')-(\boldsymbol{P}_p\boldsymbol{\tau}_p)_r|\right\}\right]\leqslant e^{1/2}<2,$$

so that $\|h'_r(\boldsymbol{X}, \boldsymbol{X}') - (\boldsymbol{P}_p \boldsymbol{\tau}_p)_r\|_{\psi_1} \leq 4 \sum_{s=1}^p |P_{rs}| \leq 4B_n \leq B'_n$, since $B_n \geq 1$ by assumption.

B Proofs from Section 4

B.1 Proof of Proposition 4.1

For the proof of Proposition 4.1, introduce, for $k \in \{1, \ldots, d\}$ and $a_2 \neq b_2 \neq 0$ the vector \boldsymbol{v}^k of length p with components given, for all $r \in \{1, \ldots, p\}$, by

$$v_r^k = a_2 \mathbb{1}\{k \in (i_r, j_r)\} + b_2 \mathbb{1}\{k \notin (i_r, j_r)\},\tag{B.1}$$

where $(i_r, j_r) = \iota(r)$ is as defined in (2). Furthermore, for $1 \leq i < j \leq d$ and $a_3 \neq b_3 \neq c_3 \neq 0$, let \boldsymbol{v}^{ij} be the vector of length p with components given, for all $r \in \{1, \ldots, p\}$, by

$$v_r^{ij} = a_3 \mathbb{1}\{|(i_r, j_r) \cap (i, j)| = 2\} + b_3 \mathbb{1}\{|(i_r, j_r) \cap (i, j)| = 1\} + c_3 \mathbb{1}\{|(i_r, j_r) \cap (i, j)| = 0\}.$$
(B.2)

As a preliminary step, note the following auxiliary Lemma.

Lemma B.1. For arbitrary $k \in \{1, \ldots, d\}$ and $1 \leq i < j \leq d$, let \mathbf{v}^k be as in (B.1) with $b_2 \neq 0$ and $a_2 = -\{(d-2)/2\}b_2$. Let also \mathbf{v}^{ij} be as in (B.2) with $c_3 \neq 0$, $a_3 = \{(d-2)(d-3)/2\}c_3$ and $b_3 = -\{(d-3)/2\}c_3$. Then the vectors $\mathbf{1}_p$, \mathbf{v}^k and \mathbf{v}^{ij} are orthogonal.

PROOF OF LEMMA B.1. Clearly, v^k is orthogonal to $\mathbf{1}_p$ since

$$\sum_{r=1}^{p} v_r^k = a_2(d-1) + b_2\{p - (d-1)\} = \frac{d-1}{2}\{2a_2 + b_2(d-2)\} = 0.$$

Similarly, \boldsymbol{v}^{ij} is orthogonal to $\mathbf{1}_p$, because

$$\sum_{r=1}^{p} v_r^{ij} = a_3 + 2(d-2)b_3 + \frac{c_3(d-2)(d-3)}{2} = 0.$$

It remains to show that \boldsymbol{v}^{ij} is orthogonal to \boldsymbol{v}^k . Indeed, if $k \notin \{i, j\}$,

$$\sum_{r=1}^{p} v_r^{ij} v_r^k = a_3 b_2 + 2(d-3)b_3 b_2 + 2b_3 a_2 + (d-3)c_3 a_2 + \frac{(d-3)(d-4)}{2}c_3 b_2$$
$$= c_3 b_2 \left\{ \frac{(d-2)(d-3)}{2} - (d-3)^2 + \frac{(d-3)(d-4)}{2} \right\} = 0,$$

while if $k \in \{i, j\}$,

$$\sum_{r=1}^{p} v_r^{ij} v_r^k = a_3 a_2 + (d-2)b_3 a_2 + (d-2)b_3 b_2 + \frac{(d-2)(d-3)}{2}c_3 b_2$$
$$= c_3 b_2 \left\{ -\frac{(d-2)^2(d-3)}{4} + \frac{(d-2)^2(d-3)}{4} - \frac{(d-2)(d-3)}{2} + \frac{(d-2)(d-3)}{2} \right\} = 0.$$

This concludes the proof of Lemma B.1.

PROOF OF PROPOSITION 4.1. For $r, s \in \{1, \ldots, p\}$, let $c(r, s) = |\{i_r, j_r\} \cap \{i_s, j_s\}|$. With this notation, the eigenequations take the form

$$0 = [(\boldsymbol{A}_p - \delta \boldsymbol{I}_p) \boldsymbol{v}]_r = (s_2 - \delta) v_r + s_1 \left(\sum_{\substack{s=1\\c(r,s)=1}}^p v_s\right) + s_0 \left(\sum_{\substack{s=1\\c(r,s)=0}}^p v_s\right), \quad r = 1, \dots, p.$$
(B.3)

First eigenvalue. From (B.3), one can easily derive that $\boldsymbol{v} = \mathbf{1}_p$ is an eigenvector of \boldsymbol{A}_p with the corresponding eigenvalue $\delta_{1,d}(s_0, s_1, s_2) = s_2 + 2(d-2)s_1 + (p-2d+3)s_0$. Consequently, the geometric multiplicity of $\delta_{1,p}$ is at least 1.

Second eigenvalue. Next, let, for $k \in \{1, \ldots, d\}$ and $a_2 \neq b_2 \neq 0$ the vector \boldsymbol{v}^k be as in (B.1). Evaluating (B.3) for $\boldsymbol{v} = \boldsymbol{v}^k$ reduces the set of equations to the following two, depending on whether $k \in \{i_r, j_r\}$ or not:

$$0 = (s_2 - \delta)a_2 + s_1(d - 2)(a_2 + b_2) + s_0\{p - 2(d - 2) - 1\}b_2$$

$$0 = (s_2 - \delta)b_2 + s_1\{2a_2 + 2(d - 3)b_2\} + s_0\{(d - 3)a_2 + (p - 3d + 6)b_2\}$$

These equations may be rewritten as

$$0 = \{s_2 + (d-4)s_1 - (d-3)s_0 - \delta\}a_2 + (1/2)\{2a_2 + (d-2)b_2\}\{2s_1 + (d-3)s_0\}\$$

$$0 = \{s_2 + (d-4)s_1 - (d-3)s_0 - \delta\}b_2 + (1/2)\{2a_2 + (d-2)b_2\}\{2s_1 + (d-3)s_0\}.$$

Consequently, $\delta = \delta_{2,d}(s_0, s_1, s_2) = s_2 + (d-4)s_1 - (d-3)s_0$, $a_2 = -\{(d-2)/2\}b_2$, and an arbitrary $b_2 \neq 0$ are possible solutions of the above equations. This implies that

 $\delta_{2,d}$ is an eigenvalue of A_p and that for each $k \in \{1, \ldots, d\}$, v^k defined in (B.1) with $a_2 = -\{(d-2)/2\}b_2$ is an eigenvector corresponding to $\delta_{2,d}$.

To determine the geometric multiplicity of $\delta_{2,d}$, it suffices to pick an arbitrary $b_2 \neq 0$, set $a_2 = -\{(d-2)/2\}b_2$ and consider \mathbf{v}^k , $k \in \{1, \ldots, d\}$ as in (B.1), all with the same coefficients a_2, b_2 . Because $\sum_{k=1}^d \mathbf{v}^k = \mathbf{0}_p$, these vectors are linearly dependent. However, it turns out that $\mathbf{v}^1, \ldots, \mathbf{v}^{d-1}$ are linearly independent, i.e., that for any $w_1, \ldots, w_{d-1} \in \mathbb{R}$, $\sum_{k=1}^{d-1} w_k \mathbf{v}^k = \mathbf{0}_p$ implies that $w_1 = \ldots = w_{d-1} = 0$. To show this, let $\bar{w} = \sum_{k=1}^{d-1} w_k$ and note that for each $r \in \{1, \ldots, p\}$,

$$\sum_{k=1}^{d-1} w_k v_r^k = a_2(w_{i_r} + w_{j_r}) + b_2(\bar{w} - w_{i_r} - w_{j_r})$$

Hence for any $i_1 \neq i_2 \neq i_3 \in \{1, \ldots, d-1\}$, we have that $a_2(w_{i_1}+w_{i_2})+b_2(\bar{w}-w_{i_1}-w_{i_2})=0$ and $a_2(w_{i_1}+w_{i_3})+b_2(\bar{w}-w_{i_1}-w_{i_3})=0$. Subtracting these two equations from one another gives that $(b_2-a_2)(w_{i_3}-w_{i_2})=0$. Because $a_2 \neq b_2$, this implies that $w_{i_2}=w_{i_3}$. Because i_1, i_2, i_3 were arbitrary, $w_1 = \ldots = w_{d-1} = w$ for some $w \in \mathbb{R}$. However, the components of the vector $\sum_{k=1}^{d-1} w v^k$ are all equal to $w\{2a_2+b_2(d-3)\}$. Since $a_2 = -\{(d-2)/2\}b_2$, this term is zero if and only if w = 0. The geometric multiplicity of $\delta_{2,d}$ is thus at least d-1.

Third eigenvalue. For $1 \le i < j \le d$, and $a_3 \ne b_3 \ne c_3 \ne 0$, let \boldsymbol{v}^{ij} be as in (B.2).

Setting $\boldsymbol{v} = \boldsymbol{v}^{ij}$ in (B.3) leads to the equations

$$0 = (s_2 - \delta)a_3 + 2s_1(d - 2)b_3 + s_0(p - 2d + 3)c_3$$

$$0 = (s_2 - \delta)b_3 + s_1\{a_3 + (d - 2)b_3 + (d - 3)c_3\} + s_0\{(d - 3)b_3 + (p - 3d + 6)c_3\}$$

$$0 = (s_2 - \delta)c_3 + s_1\{4b_3 + 2(d - 4)c_3\} + s_0\{a_3 + 2(d - 4)b_3 + (p - 4d + 10)c_3\},$$

which may be rewritten as

$$0 = (s_2 - 2s_1 + s_0 - \delta)a_3 + \{a_3 + b_3(d - 2)\}(2s_1 - s_0) + (1/2)\{2b_3 + c_3(d - 3)\}(d - 2)s_0$$

$$0 = (s_2 - 2s_1 + s_0 - \delta)b_3 + \{a_3 + b_3(d - 2)\}s_1 + (1/2)\{2b_3 + c_3(d - 3)\}\{2s_1 + (d - 4)s_0\}$$

$$0 = (s_2 - 2s_1 + s_0 - \delta)c_3 + \{a_3 + b_3(d - 2)\}s_0 + (1/2)\{2b_3 + c_3(d - 3)\}\{4s_1 + (d - 6)s_0\}.$$

Obviously, setting $\delta = \delta_3 = s_2 - 2s_1 + s_0$, $a_3 = \{(d-2)(d-3)/2\}c_3$, $b_3 = -\{(d-3)/2\}c_3$, and $c_3 \neq 0$ arbitrary solves these equations. Consequently, δ_3 is an eigenvalue of \mathbf{A}_p and for any $1 \leq i < j \leq d$, \mathbf{v}^{ij} in (B.2) with $a_3 = \{(d-2)(d-3)/2\}c_3$ and $b_3 = -\{(d-3)/2\}c_3$ and an arbitrary $c_3 \neq 0$ is its eigenvector.

To determine the geometric multiplicity of δ_3 , let $b_2 = -(d-1)/(d-2)$, $c_3 = d/(d-2)$, and set $a_2 = -\{(d-2)/2\}b_2$, $a_3 = \{(d-2)(d-3)/2\}c_3$ and $b_3 = -\{(d-3)/2\}c_3$. For $k \in \{1, \ldots, d\}$, let \boldsymbol{v}^k be as in (B.1), all with the same above coefficients a_2, b_2 . Also, for $1 \leq i < j \leq d$, let \boldsymbol{v}^{ij} be as in (B.2), again all with the same above coefficients a_3, b_3, c_3 . Set $\boldsymbol{V}_1 = \boldsymbol{J}_p$, and let \boldsymbol{V}_2 and \boldsymbol{V}_3 be $p \times p$ matrices with r-th column equal to $\boldsymbol{v}^{i_r} + \boldsymbol{v}^{j_r}$ and $\boldsymbol{v}^{i_r j_r}$, respectively. It is easy to see that $\boldsymbol{V}_1 = \boldsymbol{A}_p(1, 1, 1)$, as well as

$$\mathbf{V}_2 = \mathbf{A}_p(2b_2, b_2 + a_2, 2a_2) = \mathbf{A}_p(-2(d-1)/(d-2), (d-4)(d-1)/(d-2), (d-1))$$
(B.4)

$$V_3 = A_p(c_3, b_3, a_3) = A_p(d/(d-2), -d(d-3)/\{2(d-2)\}, d(d-3)/2).$$
(B.5)

Hence, $V_1 + V_2 + V_3 = A_p(0, 0, p) = pI_p$. From Lemma B.1, the intersection of the column spaces of V_{ℓ} and V_q is $\mathbf{0}_p$ for any $1 \leq \ell < q \leq 3$. Because the matrices are symmetric, the same holds for the row spaces. Furthermore, the ranks of V_1 and V_2 equal 1 and d - 1, respectively; the latter follows from the above discussion of the geometric multiplicity of $\delta_{2,d}$. Because the rank of $V_1 + V_2 + V_3$ is obviously p, Theorem 2 in Marsaglia (1964) implies that the rank of V_3 is p - d. Because the column vectors of V_3 are eigenvectors corresponding to δ_3 , this means that the geometric multiplicity of δ_3 is at least p - d.

Because the geometric multiplicies of $\delta_{1,d}$, $\delta_{2,d}$, and δ_3 are at least 1, d-1 and p-d, respectively, they must in fact be equal to 1, d-1 and p-d, respectively, and equal to the respective algebraic multiplicities. Finally, note that it can happen that some (or all) of the eigenvalues $\delta_{1,d}$, $\delta_{2,d}$ or δ_3 coincide. If this is the case, the geometric multiplicities of the eigenvalues that are equal simply add up because the eigenspaces of $\delta_{1,d}$, $\delta_{2,d}$ and δ_3 are always orthogonal by Lemma B.1.

Remark B.1. Although the proof of Proposition 4.1 assumes $d \ge 4$, the case d = 3 can be worked out separately and turns out to be analogous, while the case d = 2 is

degenerate because p = 1 and \mathbf{A}_1 is a scalar. When d = 3, p = 3 and there is no $r, s \in \{1, \ldots, p\}$ such that $|\{i_r, j_r\} \cap \{i_s, j_s\}| = 0$, so that s_0 does not appear in \mathbf{A}_3 . In fact, $\mathbf{A}_3 = s_1 \mathbf{J}_3 + (s_2 - s_1) \mathbf{I}_3$ and it easily follows that the eigenvalues are $\delta_{1,3} = s_2 + 2s_1$ and $\delta_{2,3} = s_2 - s_1$. The respective eigenspaces are spanned by the vectors $\mathbf{1}_3$, and (1, -1/2, -1/2), (-1/2, 1, -1/2), (-1/2, -1/2, 1). Hence, the geometric as well as algebraic multiplicities of $\delta_{1,3}$ and $\delta_{2,3}$ are 1 and 2, respectively.

B.2 Proof of Proposition 4.2

Use again the fact that the set \mathcal{A}_p is the same as $\mathcal{S}_{\mathcal{G}}$ in Appendix A.2 of Perreault et al. (2019) when $\mathcal{G} = \{\{1, \ldots, d\}\}$. The claim that $\mathbf{A}_p^{-1} \in \mathcal{A}_p$ is thus an immediate consequence of Proposition A.2 therein. For the well-known relationship between the eigenvalues of \mathbf{A}_p and \mathbf{A}_p^{-1} see, e.g., Lemma 21.1.3 in Harville (1997).

B.3 Proof of Proposition 4.3

In view of Proposition 4.1 it suffices to show that $\delta_{\ell,d}(s_0, s_1, s_2) > 0$ for all $\ell \in \{1, 2, 3\}$ and $d \ge 2$ if and only if $s_1 \ge s_0 \ge 0$ and $s_2 - s_1 > s_1 - s_0$.

First suppose that $\delta_{\ell,d}(s_0, s_1, s_2) > 0$ for all $\ell \in \{1, 2, 3\}$ and $d \ge 2$. Then $\delta_3(s_0, s_1, s_2) = s_2 - 2s_1 + s_0 > 0$ implies that $s_2 - s_1 > s_1 - s_0$. Furthermore, note that as $d \to \infty$, $\delta_{1,d}(s_0, s_1, s_2)/p \to s_0$ so that $s_0 \ge 0$ as otherwise $\delta_{1,d}(s_0, s_1, s_2) < 0$ for all $d \ge d_1$ for some sufficiently large d_1 . Similarly, observe that as $d \to \infty$, $\delta_{2,d}(s_0, s_1, s_2)/d \to s_1 - s_0$ which implies that $s_1 \ge s_0$ as otherwise $\delta_{2,d}(s_0, s_1, s_2) < 0$ for all $d \ge d_2$ for some sufficiently large d_2 .

Conversely, assume that $s_1 \ge s_0 \ge 0$ and $s_2 - s_1 > s_1 - s_0$. Clearly, this implies that $s_2 > s_1 \ge s_0 \ge 0$ and also that $\delta_3(s_0, s_1, s_2) = s_2 - 2s_1 + s_0 > 0$ for any $d \ge 2$. For d = 2, one thus has that $\delta_{1,2}(s_0, s_1, s_2) = s_2 > 0$ while $\delta_{2,2}(s_0, s_1, s_2) = \delta_3(s_0, s_1, s_2) = s_2 - 2s_1 + s_0 > 0$. It remains to show that for an arbitrary fixed $d \ge 3$, $\delta_{1,d}(s_0, s_1, s_2) > 0$ and $\delta_{2,d}(s_0, s_1, s_2) > 0$. To this end, observe first that $\delta_{1,d}(s_0, s_1, s_2) - \delta_{2,d}(s_0, s_1, s_2) = ds_1 + \{d(d-3)/2\}s_0 \ge 0$. The claim thus follows from the fact that $\delta_{2,d}(s_0, s_1, s_2) = (s_2 - s_1) + (d - 3)(s_1 - s_0) \ge ds_1 + (d - 3)(s_1 - s_0) \ge ds_2 + ds_2 + ds_2 + ds_2 + ds_2 + ds_3 +$

 $s_2 - s_1 > 0.$

B.4 Auxiliary lemmas

Lemma B.2. Suppose that $d \ge 4$. Then $\Gamma^* - \Gamma = (1/p)V_2$ and $I_p - \Gamma^* = (1/p)V_3$, where V_2 and V_3 are as in Eqs (B.4) and (B.5), respectively.

PROOF OF LEMMA B.2. Note that $\Gamma = A_p(1, 1, 1)/p$ and that Γ^* , V_2 and V_3 are in \mathcal{A}_p as well, with entries given in Eqns (13), (B.4) and (B.5) respectively. The result follows from direct calculations, exploiting the identities $A_p(a) + A_p(b) = A_p(a + b)$ and $A_p(a)/c = A_p(a/c), a, b \in \mathbb{R}^3, c \in \mathbb{R}$.

Lemma B.3. Suppose that $d \ge 4$ and let \mathbf{B}^* be a $p \times d$ matrix with entries $\mathbf{B}_{rk}^* = \mathbb{1}\{k \in \{i_r, j_r\}, (i_r, j_r) = \iota(r)\}$ for $r \in \{1, \ldots, p\}$ and $k \in \{1, \ldots, d\}$. Then the following hold.

(a) $\Gamma^* = B^*(B^*)^+$, where $(B^*)^+$ is the Moore-Penrose generalized inverse of B^* given by

$$(\boldsymbol{B}^*)^+ = \frac{1}{d-2} (\boldsymbol{B}^*)^\top - \frac{1}{(d-1)(d-2)} \boldsymbol{J}_{d \times p},$$
(B.6)

where $J_{d \times p}$ denotes the $d \times p$ matrix of ones.

(b) $(I_p - \Gamma^*)(\Gamma^* - \Gamma) = \mathbf{0}_{p \times p}$, where $\mathbf{0}_{p \times p}$ is the $p \times p$ matrix of zeros.

PROOF OF LEMMA B.3. To show, in part (a), that $\Gamma^* = B^*(B^*)^+$ with $(B^*)^+$ as in Eq. (B.6), first write

$$\Gamma^* = B^* (B^*)^+ = \frac{1}{d-2} B^* (B^*)^\top - \frac{1}{(d-1)(d-2)} B^* J_{d \times p}.$$

Because $J_{d\times p}$ is a matrix of ones and B^* has only two non-zero entries in any given row, the latter term simplifies to $\{(d-1)(d-2)\}^{-1}B^*J_{d\times p} = 2\{(d-1)(d-2)\}^{-1}J_p,$ and is thus in \mathcal{A}_p since $J_p = \mathcal{A}_p(1,1,1)$. Also, note that for all $r,s \in \{1,\ldots,p\}$ the (r,s)-th entry of $B^*(B^*)^{\top}$ is given by $\{B^*(B^*)^{\top}\}_{rs} = |\{i_r, j_r\} \cap \{i_s, j_s\}|$, and thus that $\{1/(d-2)\}\mathbf{B}^*(\mathbf{B}^*)^{\top} = \{1/(d-2)\}\mathbf{A}_p(0,1,2).$ Using the identities stated in the proof of Lemma B.2, we then get that

$$\boldsymbol{\Gamma}^* = \frac{1}{d-2} \boldsymbol{A}_p(0,1,2) - \frac{2}{(d-1)(d-2)} \boldsymbol{A}_p(1,1,1) = \boldsymbol{A}_p(c,b,a), \quad (B.7)$$

where a = 2/(d-1), $b = (d-3)/\{(d-1)(d-2)\}$ and $c = -2/\{(d-1)(d-2)\}$, as required.

To show that the matrix $(\mathbf{B}^*)^+$ is indeed the Moore-Penrose pseudoinverse of \mathbf{B}^* , we need to show that $\mathbf{B}^*(\mathbf{B}^*)^+\mathbf{B}^* = \mathbf{B}^*$, $(\mathbf{B}^*)^+\mathbf{B}^*(\mathbf{B}^*)^+ = (\mathbf{B}^*)^+$ and that both $\mathbf{B}^*(\mathbf{B}^*)^+$ and $(\mathbf{B}^*)^+\mathbf{B}^*$ are symmetric.

To verify that $B^*(B^*)^+B^* = B^*$, multiply Eq. (B.6) on each side by B^* to get

$$B^{*}(B^{*})^{+}B^{*} = \frac{1}{d-2}B^{*}\left\{R_{1} - \frac{1}{d-1}R_{2}\right\}, \qquad R_{1} = (B^{*})^{\top}B^{*}, \ R_{2} = J_{d \times p}B^{*}.$$

Direct calculations show that the $d \times d$ matrix \mathbf{R}_1 has entries given by, for all $k, \ell \in \{1, \ldots, d\}$,

$$\{\mathbf{R}_1\}_{k\ell} = \sum_{r=1}^p \mathbb{1}(k \in \{i_r, j_r\}) \times \mathbb{1}(\ell \in \{i_r, j_r\}) = (d-1)\mathbb{1}(k=\ell) + \mathbb{1}(k \neq \ell),$$

so that $\mathbf{R}_1 = \mathbf{J}_d + (d-2)\mathbf{I}_d$. Also note that $\mathbf{R}_2 = (d-1)\mathbf{J}_d$, since \mathbf{B}^* has exactly d-1 non-zero entries on any given column. Consequently, the sum $\mathbf{R}_1 - (d-1)^{-1}\mathbf{R}_2$ simplifies to

$$\mathbf{R}_1 - (d-1)^{-1}\mathbf{R}_2 = \mathbf{J}_d + (d-2)\mathbf{I}_d - \mathbf{J}_d = (d-2)\mathbf{I}_d.$$

To verify that $(\boldsymbol{B}^*)^+ \boldsymbol{B}^* (\boldsymbol{B}^*)^+ = (\boldsymbol{B}^*)^+$, first note that

$$(\boldsymbol{B}^*)^+ \boldsymbol{B}^* (\boldsymbol{B}^*)^+ = \frac{1}{d-2} \left\{ \boldsymbol{R}_3 - \frac{1}{d-1} \boldsymbol{R}_4 \right\}, \qquad \boldsymbol{R}_3 = (\boldsymbol{B}^*)^\top \boldsymbol{\Gamma}^*, \ \boldsymbol{R}_4 = \boldsymbol{J}_{d \times p} \boldsymbol{\Gamma}^*.$$

Because the entries in each column of Γ^* sum up to 1, $\mathbf{R}_4 = \mathbf{J}_{d \times p}$. A direct calculation gives that for all $k \in \{1, \ldots, d\}, r \in \{1, \ldots, p\}$, and a, b, c as in Eq. (B.7), $\{\mathbf{R}_3\}_{kr} = a + (d-2)b =$ 1 if $k \in \{i_r, j_r\}$ and $\{\mathbf{R}_3\}_{kr} = 2b + (d-3)c = 0$ otherwise. Hence $\mathbf{R}_3 = (\mathbf{B}^*)^{\top}$.

The symmetry of $\mathbf{B}^*(\mathbf{B}^*)^+$ and $(\mathbf{B}^*)^+\mathbf{B}^*$ is immediate from the fact that $\mathbf{B}^*(\mathbf{B}^*)^+ = \Gamma^*$ and $(\mathbf{B}^*)^+\mathbf{B}^* = (d-2)^{-1}\{(\mathbf{B}^*)^\top\mathbf{B}^* - \mathbf{J}_d\}.$

To show part (b), we have from Lemma B.2 that $(I_p - \Gamma^*)(\Gamma^* - \Gamma) = (1/p^2)V_3V_2$. However, V_2 and V_3 are symmetric matrices whose columns are orthogonal by Lemma B.1. This completes the proof.

B.5 Proof of Proposition 4.4

First note that when $d \ge 4$, then $\hat{\theta}_{np}^*$ with entries given in Eq. (15) satisfies

$$(\hat{\boldsymbol{\tau}}_{np} - \hat{\boldsymbol{\theta}}_{np}^*)^{\top} (\hat{\boldsymbol{\theta}}_{np}^* - \hat{\boldsymbol{\theta}}_{np}) = 0.$$
(B.8)

This is an immediate consequence of part (b) of Lemma B.3.

Next, recall that $A_p^{-1/2}$ is given by $A_p^{-1/2} = V \Delta^{-1/2} V^{\top}$, where $\Delta^{-1/2}$ is a diagonal matrix whose entries are the inverse square root of the eigenvalues of A_p , and V is the matrix of orthonormal eigenvectors of A_p , and hence $VV^{\top} = I_p$. Hence V is also the matrix of orthonormal eigenvectors of $A_p^{-1/2}$ and the diagonal entries of $\Delta^{-1/2}$ are the corresponding eigenvalues.

To prove (a), recall from Lemma B.2 that $\hat{\theta}_{np}^* - \hat{\theta}_{np} = (1/p)V_2\hat{\tau}_{np}$. Because each column of V_2 is a sum of two eigenvectors of $A_p^{-1/2}$ associated to $\delta_{2,d}^{-1/2}$, we have that

$$\boldsymbol{A}_{p}^{-1/2}(\hat{\boldsymbol{\theta}}_{np}^{*}-\hat{\boldsymbol{\theta}}_{np})=(1/p)\boldsymbol{A}_{p}^{-1/2}\boldsymbol{V}_{2}\hat{\boldsymbol{\tau}}_{np}=(1/p)\delta_{2,d}^{-1/2}\boldsymbol{V}_{2}\hat{\boldsymbol{\tau}}_{np}=\delta_{2,d}^{-1/2}(\hat{\boldsymbol{\theta}}_{np}^{*}-\hat{\boldsymbol{\theta}}_{np})$$

as was to be shown.

To show part (b), note first that from Lemma B.2, $\hat{\boldsymbol{\tau}}_{np} - \hat{\boldsymbol{\theta}}_{np}^* = (1/p)\boldsymbol{V}_3\hat{\boldsymbol{\tau}}_{np}$, where the column vectors of \boldsymbol{V}_3 are eigenvectors of $\boldsymbol{A}_p^{-1/2}$ corresponding to $\delta_3^{-1/2}$. Hence $\boldsymbol{A}_p^{-1/2}(\hat{\boldsymbol{\tau}}_{np} - \hat{\boldsymbol{\theta}}_{np}^*) = \delta_3^{-1/2}(\hat{\boldsymbol{\tau}}_{np} - \hat{\boldsymbol{\theta}}_{np}^*)$, which, combined with part (a) and Eq. (B.8), proves the claim. \Box

C Proofs from Section 5

The following auxiliary result is needed for the proofs of Theorem 5.1 and Proposition 5.2.

Lemma C.1. Consider a $p \times p$ positive definite matrix S_p and a $p \times p$ matrix P_p of rank ρ . Let $S_p^{\dagger} = S_p^{-1/2} P_p \Sigma_p P_p^{\top} S_p^{-1/2}$ and $S_p^{\ddagger} = \Sigma_p^{1/2} P_p^{\top} S_p^{-1} P_p \Sigma_p^{1/2}$, where Σ_p is a $p \times p$ positive definite and symmetric matrix. Then the following statements hold.

- (a) S_{p}^{\dagger} and S_{p}^{\dagger} share the same eigenvalues and they are of rank ρ .
- (b) If $\mathbf{S}_p = \mathbf{\Sigma}_p$ and $\mathbf{P}_p = \mathbf{I}_p \Gamma(\mathbf{\Sigma}_p)$ with Γ is as in Eq. (7), then $\mathbf{S}_p^{\dagger} = \mathbf{S}_p^{\dagger} = \mathbf{I}_p \mathbf{\Sigma}_p^{-1/2}\Gamma(\mathbf{\Sigma}_p)\mathbf{\Sigma}_p^{1/2}$. Furthermore, \mathbf{S}_p^{\dagger} is idempotent and of rank p L.

PROOF OF LEMMA C.1. (a) First write $S_p^{\dagger} = RR^{\top}$ and $S_p^{\ddagger} = R^{\top}R$, where $R = S_p^{-1/2}P_p\Sigma_p^{1/2}$ is a $p \times p$ matrix. From Theorem 21.10.1 in (Harville, 1997) it then follows that S_p^{\dagger} and S_p^{\ddagger} have the same eigenvalues and consequently the same rank. To show that rank $(S_p^{\dagger}) = \rho$, first recall that rank $(R^{\top}R) = \operatorname{rank}(R)$ for any matrix R (Harville, 1997, Cor. 7.4.5), so that rank $(S_p^{\dagger}) = \operatorname{rank}(S_p^{-1/2}P_p\Sigma_p^{1/2})$. By Eq. (5.2) in Section 17.5 and Theorem 17.5.1 in Harville (1997), we have that

$$\operatorname{rank}(\boldsymbol{S}_{p}^{-1/2}\boldsymbol{P}_{p}\boldsymbol{\Sigma}_{p}^{1/2}) \leqslant \min\{\operatorname{rank}(\boldsymbol{S}_{p}^{-1/2}), \operatorname{rank}(\boldsymbol{P}_{p}), \operatorname{rank}(\boldsymbol{\Sigma}_{p}^{1/2})\} = \rho$$
(C.1)

as well as

$$\operatorname{rank}(\boldsymbol{S}_{p}^{-1/2}\boldsymbol{P}_{p}\boldsymbol{\Sigma}_{p}^{1/2}) \geqslant \operatorname{rank}(\boldsymbol{S}_{p}^{-1/2}\boldsymbol{P}_{p}) + \operatorname{rank}(\boldsymbol{P}_{p}\boldsymbol{\Sigma}_{p}^{1/2}) - \operatorname{rank}(\boldsymbol{P}_{p}), \quad (C.2)$$

where, by Corollary 17.5.2 of Harville (1997),

$$\operatorname{rank}(\boldsymbol{S}_p^{-1/2}\boldsymbol{P}_p) = \operatorname{rank}(\boldsymbol{P}_p\boldsymbol{\Sigma}_p^{1/2}) = \operatorname{rank}(\boldsymbol{P}_p) = \rho.$$

Combining Eqs. (C.1) and (C.2) then gives that $\operatorname{rank}(\boldsymbol{S}_p^{-1/2}\boldsymbol{P}_p\boldsymbol{\Sigma}_p^{1/2}) = \rho$.

(b) By construction, $\Gamma(\Sigma_p)$, which is a function of \boldsymbol{B} of Eq. (1), is idempotent and of rank equal to rank(\boldsymbol{B}) = L. In particular, this means that rank(\boldsymbol{P}_p) = p - L (Harville, 1997, Lemma 18.4.2) and thus, by part (a), that rank($\boldsymbol{S}_p^{\dagger}$) = p - L. Direct calculations show that $\boldsymbol{S}_p^{\dagger} = \boldsymbol{S}_p^{\dagger} = \boldsymbol{I}_p - \boldsymbol{\Sigma}_p^{-1/2} \Gamma(\boldsymbol{\Sigma}_p) \boldsymbol{\Sigma}_p^{1/2}$ and that $\boldsymbol{\Sigma}_p^{-1/2} \Gamma(\boldsymbol{\Sigma}_p) \boldsymbol{\Sigma}_p^{1/2}$ is symmetric and idempotent.

C.1 Proof of Theorem 5.1

First note that $\sqrt{n} \mathbf{P}_{np} \hat{\boldsymbol{\tau}}_{np} = \sqrt{n} \mathbf{P}_{np} (\hat{\boldsymbol{\tau}}_{np} - \boldsymbol{\tau}_p)$ by assumption. Also note that the mapping $\mathbf{A} \mapsto \mathbf{A}^{-1}$ is continuous for non-singular matrices (Stewart, 1969) and the mapping $\mathbf{A} \mapsto \mathbf{A}^{1/2}$ is continuous on the set of positive definite matrices (Horn and Johnson, 1985, Eq. (7.2.13), exercise 18, p. 411). Consequently, the mapping $\mathbf{A} \mapsto \mathbf{A}^{-1/2}$ is continuous on the set of positive definite matrices. Hence, by the Continuous Mapping Theorem, $\{n\mathbf{S}_{np}\}^{-1/2}$ converges in probability to $\mathbf{S}_p^{-1/2}$. Furthermore, Eq. (4) combined with Slutsky's Lemma yields that

$$\boldsymbol{S}_{np}^{-1/2}\boldsymbol{P}_{np}\hat{\boldsymbol{\tau}}_{np} = (n\boldsymbol{S}_{np})^{-1/2}\boldsymbol{P}_{np}\sqrt{n}(\hat{\boldsymbol{\tau}}_{np} - \boldsymbol{\tau}_p) \rightsquigarrow \boldsymbol{S}_p^{-1/2}\boldsymbol{P}_p\boldsymbol{Z}_p^*,$$

where $\mathbf{Z}_p^* \sim \mathcal{N}_p(\mathbf{0}_p, \mathbf{\Sigma}_p)$. Let $\mathbf{Z}_p = \mathbf{S}_p^{-1/2} \mathbf{P}_p \mathbf{Z}_p^*$. Then $\mathbf{Z}_p \sim \mathcal{N}_p(\mathbf{0}_p, \mathbf{S}_p^{\dagger})$. Another application of the Continuous Mapping Theorem gives that $E_{np} \rightsquigarrow \|\mathbf{Z}_p\|_2^2$ and $M_{np} \rightsquigarrow \|\mathbf{Z}_p\|_{\infty}$ as $n \to \infty$. The representation of $\|\mathbf{Z}_p\|_2^2$ as a weighted sum of χ^2 distributions is wellknown. For example, in Representation 3.1a.1 of Chapter 3 of Provost and Mathai (1992), the weights are given by the eigenvalues of $\mathbf{S}_p^{\dagger} = \mathbf{\Sigma}_p^{1/2} \mathbf{P}_p^{\top} \mathbf{S}_p^{-1} \mathbf{P}_p \mathbf{\Sigma}_p^{1/2}$. By part (a) of Lemma C.1, \mathbf{S}_p^{\dagger} and \mathbf{S}_p^{\dagger} have the same eigenvalues.

C.2 Proof of Proposition 5.1

To prove part (a), let $\mathbf{P}_{np} = \mathbf{I}_p - \Gamma(\hat{\mathbf{\Sigma}}_{np})$ and note that the mapping Γ involves only inversions, transpositions and matrix multiplications, and is thus continuous. By the definition of $\Gamma(\hat{\mathbf{\Sigma}}_{np})$, given in Eq. (7), we have that $\Gamma(\hat{\mathbf{\Sigma}}_{np}) = \Gamma(n\hat{\mathbf{\Sigma}}_{np})$, and so the Continuous Mapping Theorem implies that $\Gamma(\hat{\mathbf{\Sigma}}_{np})$ converges in probability to $\Gamma(\mathbf{\Sigma}_p)$ as $n \to \infty$. Consequently, \mathbf{P}_{np} converges in probability to the matrix $\mathbf{P}_p = \mathbf{I}_p - \Gamma(\mathbf{\Sigma}_p)$ as $n \to \infty$. Because $\Gamma(\hat{\mathbf{\Sigma}}_{np})\boldsymbol{\tau}_p \in \mathcal{T}_p$ by construction and given that $\boldsymbol{\tau}_p \in \mathcal{T}_p$ under H_0 , we have that $\mathbf{P}_{np}\boldsymbol{\tau}_p = \mathbf{0}_p$. The main claim thus follows from Theorem 5.1.

From Lemma C.1 (b), S_p^{\dagger} is idempotent and of rank p - L. Consequently, all its eigenvalues are in $\{0, 1\}$ with exactly p - L of them equal to one, see, e.g., Theorem 21.8.2 in Harville (1997).

To prove part (b), note that $\Gamma(\mathbf{I}_p) = \Gamma\{(1/n)\mathbf{I}_p\} = \mathbf{B}\mathbf{B}^+$, which is symmetric and idempotent. A direct application of Theorem 5.1 with $\mathbf{P}_{np} = \mathbf{P}_p = \mathbf{I}_p - \mathbf{B}\mathbf{B}^+$ and $n\mathbf{S}_{np} =$ $\mathbf{S}_p = \mathbf{I}_p$ implies that $E_{np} \rightsquigarrow \sum_{k=1}^m \lambda_k \chi_{v_k}^2$, where λ_k is the *k*th distinct eigenvalue of $\mathbf{S}_p^{\dagger} =$ $(\mathbf{I}_p - \mathbf{B}\mathbf{B}^+) \Sigma_p(\mathbf{I}_p - \mathbf{B}\mathbf{B}^+)$. To see that \mathbf{S}_p^{\dagger} and $\Sigma_p(\mathbf{I}_p - \mathbf{B}\mathbf{B}^+)$ share the same eigenvalues, let $\mathbf{R}_1 = (\mathbf{I}_p - \mathbf{B}\mathbf{B}^+)$ and $\mathbf{R}_2 = \Sigma_p(\mathbf{I}_p - \mathbf{B}\mathbf{B}^+)$ and recall from Theorem 21.10.1 in Harville (1997) that the products $\mathbf{S}_p^{\dagger} = \mathbf{R}_1\mathbf{R}_2$ and $\mathbf{R}_2\mathbf{R}_1 = \Sigma_p(\mathbf{I}_p - \mathbf{B}\mathbf{B}^+)$ have the same eigenvalues.

C.3 Proof of Corollary 5.1

Lemma C.2. Assume that H_0^* holds with $\mathcal{G} = \{\{1, \ldots, d\}\}$. Then Σ_p and Σ_{np} are elements of \mathcal{A}_p . Furthermore, $\Sigma_p = \mathcal{A}_p(\sigma_0, \sigma_1, \sigma_2)$ and $\Sigma_{np} = \mathcal{A}_p(\sigma_{0n}, \sigma_{1n}, \sigma_{2n})$ where for each $\ell \in \{0, 1, 2\}$,

$$\sigma_{\ell} = 16(\vartheta_{1,\ell} + \vartheta_{2,\ell} + \vartheta_{3,\ell} + \vartheta_{4,\ell}) - 4(\beta + 1)^2$$

$$\sigma_{\ell n} = \frac{16}{n(n-1)} \left\{ (n-2)(\vartheta_{1,\ell} + \vartheta_{2,\ell} + \vartheta_{3,\ell} + \vartheta_{4,\ell}) + \vartheta_{5,\ell} + \vartheta_{6,\ell} \right\} - \frac{2(2n-3)}{n(n-1)}(\beta + 1)^2$$

In the above, $\beta = \tau_1 = \ldots = \tau_p$ and the expressions for $\vartheta_{1,\ell}, \ldots, \vartheta_{6,\ell}$ for $\ell \in \{1, 2, 3\}$ are given in Eqs. (C.3)–(C.5) below.

PROOF OF LEMMA C.2. Observe that the set \mathcal{A}_p is in fact the same as $\mathcal{S}_{\mathcal{G}}$ in Appendix A.2 of Perreault et al. (2019) when $\mathcal{G} = \{\{1, \ldots, d\}\}$. The claim that $\Sigma_p, \Sigma_{np} \in \mathcal{A}_p$ thus follows at once from Proposition A.1 in the latter paper. The values of σ_ℓ and $\sigma_{\ell n}$ for $\ell \in \{0, 1, 2\}$ may be calculated from the formulas in Genest et al. (2011) (see also Eqns. (A.1)–(A.3) in Perreault et al. (2019)). To this end, suppose that $U \sim C$ and for any $A \subset \{1, \ldots, d\}$, let $C_{|A|}$ be the distribution function of $(U_i : i \in A)$. Note that because C is exchangeable, $C_{|A|}$ indeed only depends on the cardinality of A. Now fix some arbitrary $r, s \in \{1, \ldots, p\}$ and let $\iota(r) = (i_1, j_1)$ and $\iota(s) = (i_2, j_2)$. Suppose also that $|\{i_1, j_1\} \cap \{i_2, j_2\}| = \ell$ for some $\ell \in \{0, 1, 2\}$. From Eqs. (A.1) and (A.3) in Perreault et al. (2019), the (r, s)-th entry of Σ_p and Σ_{np} is given by σ_ℓ and $\sigma_{\ell n}$, respectively, where

$$\sigma_{\ell} = 16(\vartheta_{1,\ell} + \vartheta_{2,\ell} + \vartheta_{3,\ell} + \vartheta_{4,\ell}) - 4(\beta + 1)^2$$

$$\sigma_{\ell n} = \frac{16}{n(n-1)} \left\{ (n-2)(\vartheta_{1,\ell} + \vartheta_{2,\ell} + \vartheta_{3,\ell} + \vartheta_{4,\ell}) + \vartheta_{5,\ell} + \vartheta_{6,\ell} \right\} - \frac{2(2n-3)}{n(n-1)}(\beta + 1)^2$$

as claimed. From Genest et al. (2011), the coefficients appearing in these expressions may be calculated as follows. When $\ell = 0$, one necessarily has that $d \ge 4$, so that

$$\begin{split} \vartheta_{1,0} &= \mathbf{E}\{C_2(U_1, U_2)C_2(U_3, U_4)\}, \quad \vartheta_{2,0} = \mathbf{E}\{\bar{C}_2(U_1, U_2)C_2(U_3, U_4)\}, \\ \vartheta_{3,0} &= \mathbf{E}\{C_2(U_1, U_2)\bar{C}_2(U_3, U_4)\}, \quad \vartheta_{4,0} = \mathbf{E}\{\bar{C}_2(U_1, U_2)\bar{C}_2(U_3, U_4)\}, \\ \vartheta_{5,0} &= \mathbf{E}\{C_4(U_1, U_2, U_3, U_4)\}, \quad \vartheta_{6,0} = \mathbf{E}\{\tilde{C}_4(U_1, U_2, U_3, U_4)\}, \end{split}$$
(C.3)

and \bar{C}_2 denotes the survival function corresponding to C_2 , while $\tilde{C}_4 = C_2 - 2C_3 + C_4$. When $\ell = 1$, then it must hold that $d \ge 3$. In this case,

$$\begin{split} \vartheta_{1,1} &= \mathbf{E}\{C_2(U_1, U_2)C_2(U_2, U_3)\}, \quad \vartheta_{2,1} = \mathbf{E}\{\bar{C}_2(U_1, U_2)C_2(U_2, U_3)\}, \\ \vartheta_{3,1} &= \mathbf{E}\{C_2(U_1, U_2)\bar{C}_2(U_2, U_3)\}, \quad \vartheta_{4,1} = \mathbf{E}\{\bar{C}_2(U_1, U_2)\bar{C}_2(U_2, U_3)\}, \\ \vartheta_{5,1} &= \mathbf{E}\{C_3(U_1, U_2, U_3)\}, \quad \vartheta_{6,1} = 0. \end{split}$$
(C.4)

Finally, when $\ell = 2, d \ge 2$ and

$$\begin{split} \vartheta_{1,2} &= \mathbf{E}\{C_2(U_1, U_2)C_2(U_1, U_2)\}, \quad \vartheta_{2,2} = \mathbf{E}\{\bar{C}_2(U_1, U_2)C_2(U_1, U_2)\}, \\ \vartheta_{3,2} &= \mathbf{E}\{C_2(U_1, U_2)\bar{C}_2(U_1, U_2)\}, \quad \vartheta_{4,2} = \mathbf{E}\{\bar{C}_2(U_1, U_2)\bar{C}_2(U_1, U_2)\}, \\ \vartheta_{5,2} &= \mathbf{E}\{C_2(U_1, U_2)\}, \quad \vartheta_{6,2} = 0. \end{split}$$
(C.5)

This concludes the proof.

PROOF OF COROLLARY 5.1. By Lemma C.2, $\Sigma_p = S_p(\sigma_0, \sigma_1, \sigma_2)$. Furthermore, under full exchangeability, $BB^+ = J_p/p$. Hence $\Sigma_p(I_p - BB^+) = S_p(t_0, t_1, t_3)$, where for $k \in$ $\{0, 1, 2\}, t_k = \sigma_k - (1/p)\{\sigma_2 + \sigma_1 2(d-2) + \sigma_0(p-2d+3)\}$. By Proposition 4.1, the eigenvalues of $\Sigma_p(I_p - BB^+)$ are $\delta_{1,d}(t_0, t_1, t_2) = 0$, $\delta_{2,d}(t_0, t_1, t_2) = \delta_{2,d}$, and $\delta_3(t_0, t_1, t_2) = \delta_3$, where $\delta_{2,d}$, and δ_3 are eigenvalues of Σ_p with geometric multiplicities d-1 and p-d, respectively. The claim then follows at once from Proposition 5.1.

C.4 Proof of Proposition 5.2

For (a), note that, as argued in the proof of Proposition 5.1, the conditions for applying Theorem 5.1 are satisfied. By Lemma C.1 (b), S_p^{\dagger} simplifies to $S_p^{\dagger} = I_p - \Sigma_p^{-1/2} \Gamma(\Sigma_p) \Sigma_p^{1/2}$. Part (b) follows directly from Theorem 5.1 with $P_{np} = P_p = I_p - BB^+$ and $nS_{np} = S_p = I_p$.

C.5 Proof of Proposition 5.3

Fix an arbitrary $r \in \{1, \ldots, p\}$ and let $\ell \in \{1, \ldots, L\}$ be such that $B_{r\ell} \neq 0$. Also let ζ_{ℓ} be the number of non-zero entries on the ℓ -th column of \boldsymbol{B} , viz. $\zeta_{\ell} = \sum_{s=1}^{p} \mathbb{1}(B_{s\ell} \neq 0)$. Recall that $\boldsymbol{B}\boldsymbol{B}^{+} = \Gamma(\boldsymbol{I}_{p}) = \boldsymbol{B}(\boldsymbol{B}^{\top}\boldsymbol{B})^{-1}\boldsymbol{B}^{\top}$ and note that since \boldsymbol{B} possesses a single non-zero element per row, $(\boldsymbol{B}^{\top}\boldsymbol{B})^{-1}$ is a $L \times L$ diagonal matrix with ℓ -th diagonal element given by γ_{ℓ}^{-1} , where

$$\gamma_{\ell} = (\boldsymbol{B}^{\top}\boldsymbol{B})_{\ell\ell} = \sum_{s=1}^{p} B_{s\ell}^{2} \ge \zeta_{\ell} a^{2}$$

Consequently, for all $s \in \{1, ..., p\}$, $|(BB^+)_{rs}| = |B_{r\ell}||B_{s\ell}|\gamma_{\ell}^{-1} \leq c^2/(a^2\zeta_{\ell}) \ \mathbb{1}(B_{s\ell} \neq 0)$. Hence,

$$\sum_{s=1}^{p} |P_{rs}| \leq 1 + \sum_{s=1}^{p} |(\boldsymbol{B}\boldsymbol{B}^{+})_{rs}| \leq 1 + (c/a)^{2} \zeta_{\ell}^{-1} \sum_{s=1}^{p} \mathbb{1}(B_{s\ell} \neq 0) = 1 + (c/a)^{2},$$

which proves the claim.

C.6 Proof of Proposition 5.4

From the proof of Proposition 4.1, $(1/p)\mathbf{1}_p$ is an eigenvector of Σ_p associated to $\delta_{1,d}(\boldsymbol{\sigma})$. Thus $P_p\Sigma_pP_p = \Sigma_p - (1/p)J_p\Sigma_p - (1/p)\Sigma_pJ_p + (1/p)^2J_p\Sigma_pJ_p = \Sigma_p - (1/p)\delta_{1,d}(\boldsymbol{\sigma})J_p$. In particular, all diagonal entries of $P_p\Sigma_pP_p$ are equal to $\sigma_2 - (1/p)\delta_{1,d}(\boldsymbol{\sigma})$.

When d = 3, Remark 4.1 implies that $\delta_{1,3} = \sigma_2 + 2\sigma_1$ and hence $\sigma_2 - (1/3)\delta_{1,3}(\boldsymbol{\sigma}) = (2/3)(\sigma_2 - \sigma_1)$. When $d \ge 4$, Proposition 4.1 yields that $(1/p)\delta_{1,d}(\boldsymbol{\sigma}) = (1/p)\{\sigma_2 - \sigma_1 + (2d-3)(\sigma_1 - \sigma_0)\} + \sigma_0$. Proposition 4.3 implies that $\sigma_2 - \sigma_1 > \sigma_1 - \sigma_0 \ge 0$ and $\sigma_0 \ge 0$.

Since (2d-3)/p is monotone decreasing in d whenever $d \ge 3$, we have that $\sigma_2 - (1/p)\delta_{1,d} \ge (2/3)(\sigma_2 - \sigma_1)$. The latter expression is strictly positive by Proposition 4.3.

D Estimation of the covariance matrix of Kendall's tau

In this section, we present various estimators of Σ_{np} . The first option is the plug-in estimator of Ben Ghorbal et al. (2009), denoted here by $\hat{\Sigma}_{np}^{\rm P}$, which is also described in the Appendix of Perreault et al. (2019). Therein, it is explained that as $n \to \infty$, $n\hat{\Sigma}_{np}^{\rm P} \to \Sigma_p$ in probability. The second option is a modified version of the jackknife estimator in (10), which is constructed so that $n^2(n-1)/(n-2)^2\hat{\Sigma}_{np}^{\rm J}$ is the jackknife estimator of Σ_{np} , see Eq. (18) in Chen (2018). Note also that $n\hat{\Sigma}_{np}^{\rm J}$ is the estimator in Eq. (19) in the latter paper, as well as the estimator in Eq. (2.6) in Rublík (2016). The fact that $n\hat{\Sigma}_{np}^{\rm J}$ converges in probability to Σ_p as $n \to \infty$ follows directly from Theorem 6 in Arvesen (1969) concerning the consistency of the jackknife variance estimator for U-statistics, as in the proof of Theorem 2.1 in Rublík (2016).

When testing the more restricted hypothesis H_0^* of partial exchangeability, we can use constrained estimators of Σ_{np} that are in $\mathcal{S}_{\mathcal{G}}$. One such, referred here as $\bar{\Sigma}_{np}^{\mathrm{P}}$, is a variant of the plug-in estimator $\hat{\Sigma}_{np}^{\mathrm{P}}$ and denoted $\tilde{\Sigma}$ in Appendix A.3 of Perreault et al. (2019). As argued therein, $n\bar{\Sigma}_{np}^{\mathrm{P}} \to \Sigma_p$ as $n \to \infty$ in probability under the hypothesis of partial exchangeability. Alternatively, we can also use a structured version $\bar{\Sigma}_{np}^{\mathrm{J}}$ of $\hat{\Sigma}_{np}^{\mathrm{J}}$ obtained by averaging out its entries over the blocks inherent to $\mathcal{S}_{\mathcal{G}}$, described in Appendix A.2 of Perreault et al. (2019). Under H_0^* , we again have that $n\bar{\Sigma}_{np}^{\mathrm{J}} \to \Sigma_p$ as $n \to \infty$ in probability.

In the special case of full exchangeability, the calculation of $\bar{\Sigma}_{np}^{\text{J}}$ simplifies, as we now explain. This is advantageous computationally, particularly when d is large. Because $\bar{\Sigma}_{np}^{\text{J}} \in \mathcal{A}_p$ by construction, its calculation reduces to that of the vector $\hat{\sigma}_n^{\text{J}} = (\hat{\sigma}_{0n}^{\text{J}}, \hat{\sigma}_{1n}^{\text{J}}, \hat{\sigma}_{2n}^{\text{J}})$ for which $\bar{\Sigma}_{np}^{\text{J}} = \mathcal{A}_p(\hat{\sigma}_n^{\text{J}})$.

To this end, introduce, for each $\nu \in \{1, \ldots, n\}$,

$$\hat{\boldsymbol{\tau}}_{np}^{(\nu)} = \frac{1}{n-1} \sum_{\substack{\eta=1\\\eta\neq\nu}}^{n} h(\boldsymbol{X}_{\nu}, \boldsymbol{X}_{\eta}),$$

so that from Eq. (10), $\hat{\Sigma}_{np}^{\text{J}} = (4/n^2) \sum_{\nu=1}^{n} (\hat{\tau}_{np}^{(\nu)} - \hat{\tau}_{np}) (\hat{\tau}_{np}^{(\nu)} - \hat{\tau}_{np})^{\top}$. From Eq. (12), $\hat{\sigma}_{n2}^{\text{J}}$ is

obtained by averaging all diagonal entries of $\hat{\Sigma}_{np}^{\mathrm{J}}$, viz.

$$\hat{\sigma}_{n2}^{\rm J} = \frac{4}{pn^2} \sum_{\nu=1}^{n} (\hat{\tau}_{np}^{(\nu)} - \hat{\tau}_{np})^{\top} (\hat{\tau}_{np}^{(\nu)} - \hat{\tau}_{np}).$$
(D.1)

In order to calculate $\hat{\sigma}_{n0}^{J}$ and $\hat{\sigma}_{n1}^{J}$, let us first define the following two intermediate quantities

$$\hat{\zeta}_0 = \frac{4}{n^2} \sum_{\nu=1}^n (\bar{\tau}_{np}^{(\nu)} - \bar{\tau}_{np})^2, \qquad \hat{\zeta}_1 = \frac{4}{dn^2} \sum_{i=1}^d \sum_{\nu=1}^n (\bar{T}_{ni}^{(\nu)} - \bar{T}_{ni})^2, \tag{D.2}$$

where for $\nu \in \{1, \ldots, n\}$, $i \in \{1, \ldots, d\}$ and \mathcal{R}_i as in Eq. (14),

$$\bar{\tau}_{np}^{(\nu)} = (1/p) \mathbf{1}_p^{\top} \hat{\boldsymbol{\tau}}_{np}^{(\nu)}, \qquad \bar{T}_{ni}^{(\nu)} = \frac{1}{d-1} \sum_{r \in \mathcal{R}_i} \hat{\tau}_{np,r}^{(\nu)}, \qquad \bar{T}_{ni} = \frac{1}{d-1} \sum_{r \in \mathcal{R}_i} \hat{\tau}_{np,r}.$$

The following proposition provides formulas for $\hat{\sigma}_{n0}^{J}$ and $\hat{\sigma}_{n1}^{J}$ that depend on $\hat{\sigma}_{n2}$, $\hat{\zeta}_{0}$ and $\hat{\zeta}_{1}$ only.

Proposition D.1. Let $\hat{\sigma}_{n2}^{\text{J}}$ be as in Eq. (D.1) and $\hat{\sigma}_{n0}^{\text{J}}$, $\hat{\sigma}_{n1}^{\text{J}}$ be such that

$$\hat{\sigma}_{n0}^{\rm J} = \frac{p\hat{\zeta}_0 - 2(d-1)\hat{\zeta}_1 + \hat{\sigma}_{n2}^{\rm J}}{p - 2d + 3} \qquad and \qquad \hat{\sigma}_{n1}^{\rm J} = \frac{(d-1)\hat{\zeta}_1 - \hat{\sigma}_{n2}^{\rm J}}{d - 2}$$

Then for $\hat{\boldsymbol{\sigma}}_{np}^{\mathrm{J}} = (\hat{\sigma}_{n0}^{\mathrm{J}}, \hat{\sigma}_{n1}^{\mathrm{J}}, \hat{\sigma}_{n2}^{\mathrm{J}})$ it holds that $\bar{\boldsymbol{\Sigma}}_{np}^{\mathrm{J}} = \boldsymbol{A}_{p}(\hat{\boldsymbol{\sigma}}_{np}^{\mathrm{J}})$.

By Proposition D.1 and the consistency of $\hat{\Sigma}_{np}^{\text{J}}$, it follows that $n\hat{\sigma}_{np}^{\text{J}}$ is a consistent estimator of $\boldsymbol{\sigma}$ as $n \to \infty$, where $\boldsymbol{\sigma}$ is such that $\boldsymbol{\Sigma}_p = \boldsymbol{A}_p(\boldsymbol{\sigma})$.

Remark D.1. In finite-samples, and in particular when n is small, it can happen that $\hat{\Sigma}_{np} \in {\{\hat{\Sigma}_{np}^{P}, \hat{\Sigma}_{np}^{J}\}}$ fails to be positive (semi)definite. When $\hat{\Sigma}_{np}$ is positive semidefinite, as is always the case with $\hat{\Sigma}_{np}^{J}$ for example, we use the Moore-Penrose pseudoinverses $\hat{\Sigma}_{np}^{+}$ and $(\hat{\Sigma}_{np}^{1/2})^{+}$ instead of $\hat{\Sigma}_{np}^{-1}$ and $\hat{\Sigma}_{np}^{-1/2}$, respectively. When the estimate of Σ_{p} fails to be positive semidefinite, as is sometimes the case with $\hat{\Sigma}_{np}^{P}$, we apply the eigenvalue method discussed by Rousseeuw and Molenberghs (1993), i.e., we replace the negative eigenvalues of $\hat{\Sigma}_{np}^{P}$ by zero, so that the resulting matrix is positive semidefinite.

PROOF OF PROPOSITION D.1. Note that for each $r, s \in \{1, \ldots, p\}, \hat{\Sigma}_{rs}^{\mathrm{J}} = (4/n^2) \sum_{\nu=1}^{n} (\hat{\tau}_{nr}^{(\nu)} - \hat{\tau}_{nr})(\hat{\tau}_{ns}^{(\nu)} - \hat{\tau}_{ns})$. From Eq. (D.2),

$$\hat{\zeta}_1 = \frac{4}{dn^2} \sum_{i=1}^d \sum_{\nu=1}^n (\bar{T}_{ni}^{(\nu)} - \bar{T}_{ni})^2 = \frac{1}{d(d-1)^2} \sum_{i=1}^d \sum_{r,s\in\mathcal{R}_i} \hat{\Sigma}_{rs}^{\mathsf{J}} = \frac{1}{d(d-1)^2} \sum_{i=1}^d \left(\sum_{r\in\mathcal{R}_i} \hat{\Sigma}_{rr}^{\mathsf{J}} + \sum_{r,s\in\mathcal{R}_i, r\neq s} \hat{\Sigma}_{rs}^{\mathsf{J}} \right).$$

Now for any fixed $r \in \{1, \ldots, p\}$, $\iota(r) = (i_r, j_r)$ and hence $r \in \mathcal{R}_{i_r}$, $r \in \mathcal{R}_{j_r}$, while $r \neq \mathcal{R}_i$ for all $i \notin \{i_r, j_r\}$. This implies that

$$\frac{1}{d(d-1)^2} \sum_{i=1}^d \sum_{r \in \mathcal{R}_i} \hat{\Sigma}_{rr}^{\mathbf{J}} = \frac{2p}{d(d-1)^2} \hat{\sigma}_{n2}^{\mathbf{J}} = \frac{1}{d-1} \hat{\sigma}_{n2}^{\mathbf{J}}.$$

Furthermore, for any fixed $r \neq s \in \{1, \ldots, p\}$, set $\iota(r) = (i_r, j_r)$ and $\iota(s) = (i_s, j_s)$. Then $|\{i_r, j_r\} \cup \{i_s, j_s\}| = 1$ if and only if $r, s \in \mathcal{R}_i$ for $i \in \{i_r, j_r\} \cup \{i_s, j_s\}$ and $r, s \notin \mathcal{R}_i$ otherwise. Hence,

$$\frac{1}{d(d-1)^2} \sum_{i=1}^d \sum_{r,s \in \mathcal{R}_i, r \neq s} \hat{\Sigma}_{rs}^{\mathsf{J}} = \frac{d(d-1)(d-2)}{d(d-1)^2} \hat{\sigma}_{n1}^{\mathsf{J}} = \frac{(d-2)}{(d-1)} \hat{\sigma}_{n1}^{\mathsf{J}}$$

Put together, $\hat{\zeta}_1 = \{\hat{\sigma}_{n2}^{\mathrm{J}} + (d-2)\hat{\sigma}_{n1}^{\mathrm{J}}\}/(d-1)$ so that

$$\hat{\sigma}_{n1}^{\rm J} = \frac{(d-1)\hat{\zeta}_1 - \hat{\sigma}_{n2}^{\rm J}}{d-2}.$$
 (D.3)

From Eq. (D.2) one also has that

$$\hat{\zeta}_{0} = \frac{4}{n^{2}} \sum_{\nu=1}^{n} (\bar{\tau}_{np}^{(\nu)} - \bar{\tau}_{np})^{2} = \frac{1}{p^{2}} \sum_{r,s=1}^{p} \hat{\Sigma}_{rs}^{J} = \frac{1}{p^{2}} \{ p \hat{\sigma}_{n2}^{J} + d(d-1)(d-2)\hat{\sigma}_{n1}^{J} + p(p-2d+3)\hat{\sigma}_{n0}^{J} \}$$
$$= \frac{1}{p} \{ \hat{\sigma}_{n2}^{J} + 2(d-2)\hat{\sigma}_{n1}^{J} + (p-2d+3)\hat{\sigma}_{n0}^{J} \}.$$

Substituting the value of $\hat{\sigma}_{n1}^{\rm J}$ given in (D.3) into the latter equation leads to

$$\hat{\zeta}_0 = \frac{\hat{\sigma}_{n2}^{\mathrm{J}}}{p} + \frac{4(d-2)}{d(d-1)} \left(\frac{(d-1)\hat{\zeta}_1 - \hat{\sigma}_{n2}^{\mathrm{J}}}{d-2} \right) + \frac{p-2d+3}{p} \hat{\sigma}_{n0}^{\mathrm{J}} = \frac{-\hat{\sigma}_{n2}^{\mathrm{J}}}{p} + \frac{4\hat{\zeta}_1}{d} + \frac{p-2d+3}{p} \hat{\sigma}_{n0}^{\mathrm{J}},$$

and solving for $\hat{\sigma}_{n0}^{\rm J}$ gives

$$\hat{\sigma}_{n0}^{\rm J} = \frac{p}{p - 2d + 3} \left(\hat{\zeta}_0 - \frac{4\hat{\zeta}_1}{d} + \frac{\hat{\sigma}_{n2}^{\rm J}}{p} \right) = \frac{p\hat{\zeta}_0 - 2(d - 1)\hat{\zeta}_1 + \hat{\sigma}_{n2}^{\rm J}}{p - 2d + 3},$$

as claimed.

E Simulation study

E.1 Numerical approximations of p-values

In this section, we explain how the asymptotic results from Section 5 are used to calculate approximate *p*-values for the tests proposed in Section 3. In what follows, $\hat{\Sigma}_{np}$ denotes a generic estimator of Σ_p which is assumed to be positive definite and such that $n\hat{\Sigma}_{np}$ converges elementwise in probability to Σ_p as $n \to \infty$; various estimators of Σ_p are described in Appendix D.

For a given $\mathbf{S} \in \{(1/n)\mathbf{I}_p, \hat{\mathbf{\Sigma}}_{np}\}$, let $\Gamma = \Gamma(\mathbf{S})$ be as in Eq. (7) and $\mathbf{Z}_p^{(1)}, \ldots, \mathbf{Z}_p^{(N)}$ be i.i.d. with distribution $\mathcal{N}(\mathbf{0}_p, \mathbf{S}_{np}^{\dagger})$, where $\mathbf{S}_{np}^{\dagger} = \mathbf{S}^{-1/2}(\mathbf{I}_p - \Gamma)\hat{\mathbf{\Sigma}}_{np}(\mathbf{I}_p - \Gamma)\mathbf{S}^{-1/2}$. In view of Propositions 5.1 and 5.2, we compute approximate p-values for the tests based on E_{np} in Eq. (8) via

$$\hat{\alpha} = \begin{cases} \mathbb{P}(\chi_{p-L}^2 > E_{np}) & \text{if } \boldsymbol{S} = \hat{\boldsymbol{\Sigma}}_{np}, \\ \frac{1}{N} \sum_{\ell=1}^N \mathbb{1}\left\{ \|\boldsymbol{Z}_p^{(\ell)}\|_2^2 > E_{np} \right\} & \text{if } \boldsymbol{S} = (1/n)\boldsymbol{I}_p. \end{cases}$$
(E.1)

Approximate *p*-values for tests based on M_{np} in Eq. (9) are calculated by

$$\hat{\alpha} = \frac{1}{N} \sum_{\ell=1}^{N} \mathbb{1} \left\{ \| \boldsymbol{Z}_{p}^{(\ell)} \|_{\infty} > M_{np} \right\}.$$
(E.2)

To generate the i.i.d. replicates $Z_p^{(1)}, \ldots, Z_p^{(N)}$, we proceed as follows. Whenever the dimension d < 50, we draw these directly from the Normal distribution. This strategy becomes computationally infeasible for large values of d, because the dimension of $\hat{\Sigma}_{np}$ increases at a rate of $O(d^4)$. When $d \ge 50$, Σ_p is estimated by the jackknife estimators $\hat{\Sigma}_{np}^{J}$ in Eq. (10) (under H_0) and its structured version $\bar{\Sigma}_{np}^{J}$ (under H_0^*). We explain next how the explicit calculation of these jackknife estimators can be avoided altogether.

When tests of H_0 are used with the statistics based on $\mathbf{S} = (1/n)\mathbf{I}_p$ and Σ_p is estimated by $\hat{\Sigma}_{np}^{\text{J}}$ to obtain $\mathbf{S}_{np}^{\dagger}$, drawing i.i.d. observations from $\mathcal{N}(\mathbf{0}_p, \mathbf{S}_{np}^{\dagger})$ is equivalent to employing the Gaussian multiplier bootstrap developed in Section 3.3 of Chen (2018). This is because $(\mathbf{I}_p - \mathbf{B}\mathbf{B}^+)\hat{\tau}_{np}$ is a U-statistic with kernel $(\mathbf{I}_p - \mathbf{B}\mathbf{B}^+)h$, as can be seen from the proof of

Theorem 2.1. The replicates $Z_p^{(1)}, \ldots, Z_p^{(N)}$ are thus of the form

$$\boldsymbol{Z}_{p}^{(\ell)} = \frac{2(\boldsymbol{I}_{p} - \boldsymbol{B}\boldsymbol{B}^{+})}{\sqrt{n}(n-1)} \sum_{\nu=1}^{n} \left\{ \sum_{\eta \neq \nu} h(\boldsymbol{X}_{\nu}, \boldsymbol{X}_{\eta}) - \hat{\boldsymbol{\tau}}_{np} \right\} \boldsymbol{w}_{\nu}^{(\ell)}, \tag{E.3}$$

where $\boldsymbol{w}^{(\ell)} = (w_1^{(\ell)}, \ldots, w_n^{(\ell)}), \ \ell \in \{1, \ldots, N\}$ are i.i.d. $\mathcal{N}_n(\boldsymbol{0}_n, \boldsymbol{I}_n)$ vectors. From Theorem 3.6 of Chen (2018), it follows that when M_{np} in Eq. (9) is used with $\boldsymbol{S} = (1/n)\boldsymbol{I}_p$, then under H_0 and assuming that there exist constants $\underline{b}, \overline{b} > 0, \ B_n = c \ge 1$ and $\gamma \in (0, 1)$ such that (M.1), (M.2) and $c^2 \log^7(np) \le n^{1-\gamma}$ hold, there exists a constant $\kappa(\underline{b}) > 0$ such that

$$\sup_{\alpha \in (0,1)} |\mathbb{P}\{M_{np} \leqslant q_{\alpha}^{\mathrm{J}}\} - \alpha| \leqslant \kappa(\underline{b}) \times n^{-\gamma/6},$$

where q_{α}^{J} is the conditional α th quantile of $\|\boldsymbol{Z}_p\|_{\infty}$ given the data, where \boldsymbol{Z}_p is as on the right-hand side of Eq. (E.3) with $\boldsymbol{w}^{(\ell)} \equiv \boldsymbol{w} \sim \mathcal{N}_n(\boldsymbol{0}_n, \boldsymbol{I}_n)$.

When testing H_0^* with $\mathcal{G} = \{\{1, \ldots, d\}\}$ (full exchangeability) when $d \ge 50$, we make direct use of the estimator $\hat{\sigma}_{np}^{\mathrm{J}}$ defined in Appendix D, for which $\bar{\Sigma}_{np}^{\mathrm{J}} = A_p(\hat{\sigma}_{np}^{\mathrm{J}})$ with $A_p(\cdot)$ as in Eq. (12). Propositions 4.1 and 4.4 allows us compute the statistics E_{np} and M_{np} with $\mathbf{S} \in \{(1/n)\mathbf{I}_p, \hat{\Sigma}_{np}\}$ directly by using merely the eigenvalues of $\bar{\Sigma}_{np}^{\mathrm{J}}$. To implement the *p*-value approximations in Eqs. (E.1) and (E.2) in a computationally feasible way, we proceed as follows. First, (E.1) can be used directly when E_{np} is combined with $\mathbf{S} =$ $\hat{\Sigma}_{np} = \bar{\Sigma}_{np}^{\mathrm{J}}$. Secondly, for the test based on E_{np} with $\mathbf{S} = (1/n)\mathbf{I}_p$, we follow Corrolary 5.1 and replace $\|\mathbf{Z}_p^{(\ell)}\|_2^2$ in (E.1) by $\delta_3(\hat{\sigma}_{np}^{\mathrm{J}})Y_1^{(\ell)} + \delta_{2,d}(\hat{\sigma}_{np}^{\mathrm{J}})Y_2^{(\ell)}$ for each $\ell \in \{1, \ldots, N\}$; here, $Y_1^{(\ell)} \sim \chi_{p-d}^2$ and $Y_2^{(\ell)} \sim \chi_{d-1}^2$, $\ell \in \{1, \ldots, N\}$, are mutually independent and $\delta_{2,d}$ and δ_3 are as in Proposition 4.1. Third, for the tests based on M_{np} with $\hat{\Sigma}_{np}$, we simply set $\mathbf{Z}_p^{(\ell)} = \mathbf{Y}_p^{(\ell)} - \mathbf{1}_p \bar{Y}^{(\ell)}$, where $\bar{Y}^{(\ell)} = (1/p) \sum_{r=1}^p Y_{p,r}^{(\ell)}$ and $\mathbf{Y}_p^{(\ell)} \sim \mathcal{N}_p(\mathbf{0}_p, \mathbf{I}_p)$. Finally, for the tests based on M_{np} with $\mathbf{S} = \mathbf{I}_p$, observe that $\mathbf{S}_{np}^{\dagger}$ simplifies to $(\mathbf{I}_p - \mathbf{\Gamma}) \bar{\Sigma}_{np}^{\mathtt{J}}$ by Lemma B.6 in Perreault et al. (2019); furthermore, $\mathbf{\Gamma} = \mathbf{BB}^+ = (1/p)\mathbf{J}_p$. We can thus generate $\mathbf{Z}_p^{(\ell)}$, $\ell \in \{1, \ldots, N\}$, in Eq. (E.2) using the following proposition, whose proof is straightforward and hence omitted.

Proposition E.1. Let $d \ge 4$, $\Gamma = (1/p)J_p$, Γ^* be as in Eq. (13) and A_p be a positive semidefinite matrix in A_p with at most three distinct eigenvalues $\delta_{1,d}$, $\delta_{2,d}$ and δ_3 , as defined in Proposition 4.1. Also let $W_r \sim \mathcal{N}(0,1)$, $r = 1, \ldots, p$, be independent random variables and define, for $i = 1, \ldots, d$,

$$\bar{W} = \frac{1}{p} \sum_{r=1}^{p} W_r \quad and \quad \bar{W}^{(i)} = \frac{1}{d-1} \sum_{r \in \mathcal{R}_i} W_r, \quad where \ \mathcal{R}_i = \{s : i \in \{i_s, j_s\}, \ (i_s, j_s) = \iota(s)\}.$$

Then, the random vector $\mathbf{Y}_p^{(1)} = (Y_1^{(1)}, \dots, Y_p^{(1)})$ whose r-th component, $r \in \{1, \dots, p\}$, is given by

$$Y_r^{(1)} = \delta_{2,d}^{1/2} \left\{ W_r - \frac{d-1}{d-2} (\bar{W}^{(i_r)} + \bar{W}^{(j_r)}) + \frac{d}{d-2} \bar{W} \right\}$$

is such that $\mathbf{Y}_p^{(1)} \sim \mathcal{N}_p\{\mathbf{0}_p, (\mathbf{I}_p - \mathbf{\Gamma}^*)\mathbf{A}_p\}$. Similarly, the random vector $\mathbf{Y}_p^{(2)} = (Y_1^{(2)}, \dots, Y_p^{(2)})$ whose r-th component, $r \in \{1, \dots, p\}$, is given by

$$Y_r^{(2)} = \delta_3^{1/2} \left\{ \frac{d-1}{d-2} (\bar{W}^{(i_r)} + \bar{W}^{(j_r)}) - \frac{2(d-1)}{d-2} \bar{W} \right\}$$

is such that $\boldsymbol{Y}_p^{(2)} \sim \mathcal{N}_p(\boldsymbol{0}_p, (\boldsymbol{\Gamma}^* - \boldsymbol{\Gamma})\boldsymbol{A}_p)$. Furthermore, $\boldsymbol{Y}_p^{(1)} + \boldsymbol{Y}_p^{(2)} \sim \mathcal{N}_p\{\boldsymbol{0}_p, (\boldsymbol{I}_p - \boldsymbol{\Gamma})\boldsymbol{A}_p\}$.

E.2 Simulation study results

The tables in this section contain the simulation results. The simulations involve samples from generated Normal, t_4 (Student t with 4 degrees of freedom), Gumbel and Clayton copulas. Unless otherwise stated, the entries of the tables for the Normal copula are based on 2500 samples, while the entries of the tables for the three other copulas are based on 1000 samples. All tests were performed at the nominal 5% level and Monte Carlo/bootstrap methods used 5000 replicates.

E.2.1 Equicorrelation and exchangeability

For this part of the simulation study, we consider the null hypotheses of equicorrelation $(H_0 \text{ with } \boldsymbol{B} = \boldsymbol{1}_p)$ and of full exchangeability $(H_0^* \text{ with } \mathcal{G} = \{\{1, \ldots, d\}\})$. We evaluate

the performance of our tests on samples generated from the Normal, t_4 , Gumbel, and Clayton copulas. The null and alternative distributions are described in (17) and (19), respectively; nested Archimedean copulas are used as alternatives in the case of the Gumbel and Clayton copulas. We considered $n \in \{50, 100, 150, 250\}, d \in \{5, 15, 25, 50, 100\}$; the copula parameter corresponds to $\tau \in \{0, 0.3, 0.6\}$ (excluding $\tau = 0$ for the Clayton as independence is already included in the Normal model).

The following tables report the results of the simulation study for the tests of H_0 with $B = \mathbf{1}_p$.

- Tables E.1–E.4: estimated sizes for the tests of H_0 using $\boldsymbol{S} = (1/n)\boldsymbol{I}_p$ and $\boldsymbol{S} = \hat{\boldsymbol{\Sigma}}_{np}$.
- Tables E.5–E.8: estimated rejection rates of tests of H_0 using $\boldsymbol{S} = (1/n)\boldsymbol{I}_p$; single and column departures, $\Delta = 0.1$.
- Tables E.9–E.12: estimated rejection rates of tests of H_0 using $\boldsymbol{S} = (1/n)\boldsymbol{I}_p$; single and column departures, $\Delta = 0.2$.

The following tables report the results for the tests of H_0^* with $\mathcal{G} = \{\{1, \ldots, d\}\}$.

- Tables E.13–E.16: estimated sizes for the tests of H_0^* using $\boldsymbol{S} = (1/n)\boldsymbol{I}_p, \hat{\boldsymbol{\Sigma}}_{np}$.
- Tables E.17–E.20: estimated rejection rates of tests of H_0^* using $\boldsymbol{S} = (1/n)\boldsymbol{I}_p$ and $\boldsymbol{S} = \hat{\boldsymbol{\Sigma}}_{np}$; single departures, $\Delta = 0.1$.

single departures, Δ o.i.

• Tables E.21–E.24: estimated rejection rates of tests of H_0^* using $\boldsymbol{S} = (1/n)\boldsymbol{I}_p$ and $\boldsymbol{S} = \hat{\boldsymbol{\Sigma}}_{np};$

single departures, $\Delta = 0.2$.

• Tables E.25–E.28: estimated rejection rates of tests of H_0^* using $\boldsymbol{S} = (1/n)\boldsymbol{I}_p$ and $\boldsymbol{S} = \hat{\boldsymbol{\Sigma}}_{np};$

column departures, $\Delta = 0.1$.

• Tables E.29–E.32: estimated rejection rates of tests of H_0^* using $\boldsymbol{S} = (1/n)\boldsymbol{I}_p$ and $\boldsymbol{S} = \hat{\boldsymbol{\Sigma}}_{np}$;

column departures, $\Delta = 0.2$.

Table E.1: Estimated sizes (in %) for the tests of H_0 with $\mathbf{B} = \mathbf{1}_p$ performed at the nominal level 5%. Each entry is based on 2500 samples of size n in dimension d drawn from a Normal copula with Kendall's tau matrix \mathbf{T} is as in Eq. (17).

				E_{np}	with $S =$	${f \hat{\Sigma}}_{np}$				
			$\tau = 0$			$\tau = 0.3$	5	7	- = 0.6	
$\mathbf{\hat{\Sigma}}_{np}$	d n	50	150	250	50	150	250	50	150	250
$\hat{\mathbf{\Sigma}}_{np}^{ ext{P}}$	$5 \\ 15$	39.5	13.4 *100	$\begin{array}{c} 10.1\\ 99.3\end{array}$	34.6	12.8	9.1 98.8	*34.6	10.3	7.2 97.8
$\mathbf{\hat{\Sigma}}_{np}^{\mathrm{J}}$	515	30.2	$\begin{array}{c} 12 \\ 100 \end{array}$	$9.4 \\ 99$	21.7	11 100	$8.2 \\ 97$	13.8	$\begin{array}{c} 6.7 \\ 100 \end{array}$	5.8 87.6
				M_{np}	with $S =$	$\hat{\mathbf{\Sigma}}_{np}$				
			$\tau = 0$			$\tau = 0.3$	5	7	- = 0.6	
$\mathbf{\hat{\Sigma}}_{np}$	d n	50	150	250	50	150	250	50	150	250
$\hat{\mathbf{\Sigma}}_{np}^{ ext{P}}$	$5 \\ 15$	31.1	10.4 *100	9.1 81.2	29.6	10.1	8 68.6	*28.9	9.4	$6.8 \\ 59.9$
$\mathbf{\hat{\Sigma}}_{np}^{\mathrm{J}}$	515	24	$9.6 \\ 99.9$	8.4 77.5	18.2	$9.2 \\ 98.2$	$7.3 \\ 59.2$	11	$6.9 \\ 92$	$5.8 \\ 39$
				E_{np} w	ith $\boldsymbol{S} = ($	$1/n)I_p$				
			$\tau = 0$,	$\tau = 0.3$	5	τ	- = 0.6	
$\mathbf{\hat{\Sigma}}_{np}$	d n	50	100	150	50	100	150	50	100	150
	5	5.4	5.3	6.1	5	4.1	5.4	4.2	4	4.6
$\hat{\mathbf{\Sigma}}_{np}^{ ext{P}}$	$\frac{15}{25}$	$\begin{array}{c} 0.4 \\ 0 \end{array}$	$\begin{array}{c} 1.8 \\ 0.2 \end{array}$	$\begin{array}{c} 1.9 \\ 0.4 \end{array}$	$\begin{array}{c} 1.5 \\ 0.6 \end{array}$	$2.9 \\ 1.1$	$3.3 \\ 2.5$	$\begin{array}{c} 1.4 \\ 0.3 \end{array}$	$\begin{array}{c} 2.9 \\ 0.7 \end{array}$	$3.4 \\ 1.7$
$\mathbf{\hat{\Sigma}}_{np}^{\mathrm{J}}$	5 15 25 50 100	$3.2 \\ 0.1 \\ 0 \\ 0 \\ 0 \\ 0$	$\begin{array}{c} 4\\ 0.7\\ 0\\ 0\\ 0\\ 0\end{array}$	$5.3 \\ 1.2 \\ 0.2 \\ 0 \\ 0 \\ 0$	$2.7 \\ 0.6 \\ 0.3 \\ 0 \\ 0$	$3.4 \\ 1.4 \\ 0.4 \\ 0 \\ 0 \\ 0$	$ \begin{array}{c} 4.3 \\ 2.4 \\ 2 \\ 0.4 \\ 0 \end{array} $	$egin{array}{c} 1.3 \\ 0.2 \\ 0 \\ 0 \\ 0 \\ 0 \end{array}$	$2.3 \\ 1.4 \\ 0.3 \\ 0 \\ 0$	$3.2 \\ 1.7 \\ 0.7 \\ 0.1 \\ 0$
				M_{np} w	ith $\boldsymbol{S} = ($	$1/n)I_p$				
			$\tau = 0$			$\tau = 0.3$	5	7	- = 0.6	
${f \hat{\Sigma}}_{np}$	d n	50	100	150	50	100	150	50	100	150
$\hat{\mathbf{\Sigma}}_{np}^{ ext{P}}$	5 15 25	$7.2 \\ 3.7 \\ 2.1$	5.4 5 4.2	$5.4 \\ 5.2 \\ 4.1$	$6.5 \\ 3.6 \\ 3.7$	$5.6 \\ 5 \\ 3.1$	$5.7 \\ 4.4 \\ 4.6$	$5.7 \\ 2.9 \\ 1.9$	$6.1 \\ 3.5 \\ 2.4$	$5\\5\\4$
$\mathbf{\hat{\Sigma}}_{np}^{\mathrm{J}}$	$5 \\ 15 \\ 25 \\ 50 \\ 100$	5.2 2.6 1.5 1.4 1	$ \begin{array}{r} 4.4 \\ 3.8 \\ 3.6 \\ 2.6 \\ 1.8 \end{array} $	$5 \\ 4.6 \\ 3.6 \\ 3.4 \\ 2.3$	3.7 2.4 2.4 60.8 1.6	$ \begin{array}{r} 4.4 \\ 3.7 \\ 2.4 \\ 2.4 \\ 2.6 \\ \end{array} $	5 3.7 3.8 3.6 3.3	$2.5 \\ 1.4 \\ 1.1 \\ 0.8 \\ 0.2$	$\begin{array}{c} 4 \\ 2 \\ 1.7 \\ 1 \\ 1.4 \end{array}$	3.8 3.1 3 2 1.5

Statistics: E_{np} Euclidean norm-based statistic defined in Eq. (8); M_{np} supremum norm-based statistic defined in Eq. (9). Estimators: $\hat{\Sigma}_{np}^{\rm P}$ plug-in estimator; $\hat{\Sigma}_{np}^{\rm J}$ jackknife estimator. *The results marked by an asterisk were computed on at least 2000 simulations; the simulations for which \boldsymbol{S} was not positive definite were discarded. Blank entries correspond to cases where \boldsymbol{S} was positive definite less than 1% of the times. In all other cases, \boldsymbol{S} was always positive definite.

Table E.2: Estimated sizes (in %) for the tests of H_0 with $\mathbf{B} = \mathbf{1}_p$ performed at the nominal level 5%. Each entry is based on 1000 samples of size n in dimension d drawn from a t_4 copula with Kendall's tau matrix \mathbf{T} is as in Eq. (17).

				E_{np}	with $S =$	$= \mathbf{\hat{\Sigma}}_{np}$				
			$\tau = 0$			$\tau = 0.3$	}	1	$\tau = 0.6$	
$\mathbf{\hat{\Sigma}}_{np}$	d n	50	150	250	50	150	250	50	150	250
${oldsymbol{\hat{\Sigma}}_{np}^{ ext{P}}}$	$5 \\ 15$	38.5	14.2	$9.7 \\ 100$	39.7	15.6	9.3 99.8	*37.4	11.7	$8.8 \\ 99.2$
${f \hat{\Sigma}}_{np}^{ m J}$	515	30.9	$\begin{array}{c} 12.8 \\ 100 \end{array}$	$9.5 \\ 100$	29.2	$\begin{array}{c} 14.2 \\ 100 \end{array}$	$8.6 \\ 99.4$	15.8	9.1 100	$8.1 \\ 95.3$
				M_{np}	with $S =$	$= {f \hat{\Sigma}}_{np}$				
			$\tau = 0$			$\tau = 0.3$	3		r = 0.6	
$\hat{\mathbf{\Sigma}}_{np}$	d n	50	150	250	50	150	250	50	150	250
$\mathbf{\hat{\Sigma}}_{np}^{ ext{P}}$	$5 \\ 15$	30.9	11.5	$9.3 \\ 91$	34.3	14.7	$\begin{array}{c} 8.4\\ 80.1 \end{array}$	*30.2	11.6	$7.8 \\ 65.6$
$\mathbf{\hat{\Sigma}}_{np}^{\mathrm{J}}$	515	24.4	$\begin{array}{c} 10.4 \\ 100 \end{array}$	8.9 88.3	24.6	$\begin{array}{c} 12.7\\ 99.8\end{array}$	$7.9 \\71.4$	13.5	$8.6 \\ 95.2$	$6.5 \\ 41.4$
				E_{np} w	with $\boldsymbol{S}=($	$(1/n)I_p$)			
			$\tau = 0$			$\tau = 0.3$	3	2	$\tau = 0.6$	
$\mathbf{\hat{\Sigma}}_{np}$	d n	50	100	150	50	100	150	50	100	150
$\hat{\mathbf{\Sigma}}_{np}^{ ext{P}}$	$5 \\ 15 \\ 25$	$5.9 \\ 0.1 \\ 0$	$\begin{array}{c} 6\\ 0.2\\ 0\end{array}$	$4.8 \\ 1.1 \\ 0$	$4.8 \\ 0.4 \\ 0.2$	$3.9 \\ 1.2 \\ 0.7$	$5.7 \\ 1.9 \\ 1.5$	$3.9 \\ 0.6 \\ 0.1$	$3.8 \\ 1.2 \\ 0.7$	$3.3 \\ 1.7 \\ 0.7$
${f \hat{\Sigma}}_{np}^{ m J}$	$5 \\ 15 \\ 25 \\ 50 \\ 100$	$3.4 \\ 0 \\ 0 \\ 0 \\ 0 \\ 0 \\ 0$	$4.9 \\ 0.1 \\ 0 \\ 0 \\ 0 \\ 0$	$4.2 \\ 0.3 \\ 0 \\ 0 \\ 0 \\ 0$	$\begin{array}{c} 3\\ 0.2\\ 0\\ 0\\ 0\\ 0\\ 0\end{array}$	$3.3 \\ 0.6 \\ 0.4 \\ 0 \\ 0 \\ 0$	$4.6 \\ 0.9 \\ 0.9 \\ 0.1 \\ 0$	$1.6 \\ 0.1 \\ 0.1 \\ 0 \\ 0 \\ 0 \\ 0$	$2.5 \\ 0.6 \\ 0.2 \\ 0.1 \\ 0$	$2.8 \\ 1.1 \\ 0.2 \\ 0 \\ 0$
					with $S = 0$					
			$\tau = 0$			$\tau = 0.3$		1	$\tau = 0.6$	
$\hat{\mathbf{\Sigma}}_{np}$	d n	50	100	150	50	100	150	50	100	150
$\hat{\mathbf{\Sigma}}_{np}^{ ext{P}}$	5 15 25	$6.2 \\ 4.2 \\ 2.8$	7.1 5.9 4	$5.5 \\ 6 \\ 4.3$	$7.1 \\ 4.1 \\ 2.3$	$5.2 \\ 4.6 \\ 4.3$	$6.6 \\ 4.4 \\ 4.1$	$5.7 \\ 3.4 \\ 2.5$	3 2.7 2.9	$5.3 \\ 3.2 \\ 3.6$
$\hat{\mathbf{\Sigma}}_{np}^{\mathrm{J}}$	5 15 25 50 100	$ \begin{array}{r} 4.3 \\ 3.2 \\ 2.3 \\ 1.5 \\ 1 \end{array} $	$6.4 \\ 5.2 \\ 3.4 \\ 3.5 \\ 2$	$ \begin{array}{r} 4.4 \\ 5.2 \\ 3.8 \\ 4 \\ 3.7 \end{array} $	4.5 3.1 1.9 62 .3 1.8	$ \begin{array}{r} 4.4 \\ 2.9 \\ 3.1 \\ 3.1 \\ 2.7 \\ \end{array} $	$5.8 \\ 4.1 \\ 3.6 \\ 4.2 \\ 2.4$	$2.8 \\ 2.1 \\ 1 \\ 1.1 \\ 0.3$	$2.1 \\ 1.6 \\ 1.9 \\ 2.3 \\ 1.6$	$ \begin{array}{r} 4.7\\ 2.4\\ 2.9\\ 3.6\\ 2.1 \end{array} $

Statistics: E_{np} Euclidean norm-based statistic defined in Eq. (8); M_{np} supremum norm-based statistic defined in Eq. (9). Estimators: $\hat{\Sigma}_{np}^{\rm P}$ plug-in estimator; $\hat{\Sigma}_{np}^{\rm J}$ jackknife estimator. *The results marked by an asterisk were computed on 994 simulations; the simulations for which \boldsymbol{S} was not positive definite were discarded. Blank entries correspond to cases where \boldsymbol{S} was positive definite less than 65% of the times. In all other cases, \boldsymbol{S} was always positive definite.

Table E.3: Estimated sizes (in %) for the tests of H_0 with $\mathbf{B} = \mathbf{1}_p$ performed at the nominal level 5%. Each entry is based on 1000 samples of size n in dimension d drawn from a Gumbel copula with Kendall's tau matrix \mathbf{T} is as in Eq. (17).

				E_{np} v	with $oldsymbol{S}=$	$\mathbf{\hat{\Sigma}}_{np}$				
			$\tau = 0$			$\tau = 0.3$	5	1	$\tau = 0.6$	
$\mathbf{\hat{\Sigma}}_{np}$	d n	50	150	250	50	150	250	50	150	250
$\mathbf{\hat{\Sigma}}_{np}^{ ext{P}}$	$5 \\ 15$	39.1	14.8 *100	8.2 99.2	36.9	13.5	$7.4 \\98.5$	*36.4	8	10 98.1
$\mathbf{\hat{\Sigma}}_{np}^{\mathrm{J}}$	515	30	$\begin{array}{c} 13.4 \\ 100 \end{array}$	$7.4 \\98.8$	22.9	$\begin{array}{c} 11.7 \\ 100 \end{array}$	$6.6 \\ 97.2$	15.4	$5.3 \\ 99.9$	8.1 89.3
				M_{np}	with $oldsymbol{S}=$	$\hat{\mathbf{\Sigma}}_{np}$				
			$\tau = 0$			$\tau = 0.3$	5	1	$\tau = 0.6$	
$\mathbf{\hat{\Sigma}}_{np}$	d n	50	150	250	50	150	250	50	150	250
${oldsymbol{\hat{\Sigma}}_{np}^{ ext{P}}}$	$5 \\ 15$	31	10.1 *99.9	$6.8 \\79.1$	28.4	11.1	$5.3 \\ 64.7$	*29.6	9.5	8 54.4
$\mathbf{\hat{\Sigma}}_{np}^{\mathrm{J}}$	515	22.5	$9.2 \\ 99.7$	$6.2 \\ 75$	19.1	$9.9 \\ 96.4$	$4.8 \\ 53.6$	13	$7.2 \\ 89.4$	$6.4 \\ 34.2$
				E_{np} wi	th $\boldsymbol{S} = ($	$1/n) I_p$				
			$\tau = 0$			$\tau = 0.3$	5	1	$\tau = 0.6$	
$\mathbf{\hat{\Sigma}}_{np}$	d n	50	100	150	50	100	150	50	100	150
	5	4.8	5.7	5.2	5.4	5.6	4.3	5.6	4.3	3.9
$\mathbf{\hat{\Sigma}}_{np}^{ ext{P}}$	$15 \\ 25$	$\begin{array}{c} 0.4 \\ 0 \end{array}$	$\begin{array}{c} 1.7 \\ 0 \end{array}$	$\begin{array}{c} 2.4 \\ 0.5 \end{array}$	$1 \\ 0.4$	$3 \\ 0.2$	$\frac{3}{1}$	$\begin{array}{c} 1.2 \\ 0 \end{array}$	$1.7 \\ 1.3$	4.1
$\hat{\mathbf{\Sigma}}_{np}^{ ext{J}}$	$5 \\ 15 \\ 25$	$3.1 \\ 0.1 \\ 0$	$\begin{array}{c} 4.1 \\ 0.9 \\ 0 \end{array}$	$4.5 \\ 1.9 \\ 0.4$	$3.7 \\ 0.2 \\ 0.2$	$4.4 \\ 1.8 \\ 0$	$3.7 \\ 1.8 \\ 0.8$	3 0 0	$3 \\ 0.8 \\ 0.5$	2.1 0.6
Σ_{np}	$\frac{25}{50}$ 100	0 0 0	0 0	0.4 0 0	0.2 0 0	0.1	0.8 0 0	0 0 0	0.5 0 0	0.0 0.3 (
				M_{np} wi	ith $\boldsymbol{S} = ($	$(1/n)I_p$				
			$\tau = 0$			$\tau = 0.3$	5	1	$\tau = 0.6$	
$\mathbf{\hat{\Sigma}}_{np}$	d n	50	100	150	50	100	150	50	100	150
$\hat{\mathbf{\Sigma}}_{np}^{ ext{P}}$	5 15 25	$5.4 \\ 3.9 \\ 2.3$	$6.1 \\ 5.3 \\ 3.9$	$5.1 \\ 4.3 \\ 4.4$	$6.9 \\ 3.7 \\ 3.3$	$7.5 \\ 4.3 \\ 5.3$	4.9 6.1 3.8	$6.9 \\ 4.1 \\ 2.4$	$5.6 \\ 3.8 \\ 2.5$	4.4 4.8 3.2
${oldsymbol{\hat{\Sigma}}}_{np}^{\mathrm{J}}$	5 15 25	3.6 2.3 2	$4.7 \\ 4.2 \\ 3 \\ 3$	4.5 3.9 3.8	4.7 2.5 2.3	6.4 3.4 4.3	$\begin{array}{c} 3.8\\ 4.6\\ 3\\ \end{array}$	$4.6 \\ 1.8 \\ 1.7 \\ $	$4.2 \\ 2.5 \\ 1.6 \\ $	3.4 2.3
	$\begin{array}{c} 50 \\ 100 \end{array}$	$2.1 \\ 0.4$	$2.6 \\ 2$	$3.2 \\ 1.8$	62.3 1.3	$\frac{3.3}{2}$	$3.2 \\ 2.9$	$\begin{array}{c} 0.6 \\ 0.5 \end{array}$	$2.3 \\ 1.8$	$1.9 \\ 2.2$

Statistics: E_{np} Euclidean norm-based statistic defined in Eq. (8); M_{np} supremum norm-based statistic defined in Eq. (9). Estimators: $\hat{\Sigma}_{np}^{\rm P}$ plug-in estimator; $\hat{\Sigma}_{np}^{\rm J}$ jackknife estimator. *The results marked by an asterisk were computed on at least 802 simulations; the simulations for which \boldsymbol{S} was not positive definite were discarded. Blank entries correspond to cases where \boldsymbol{S} was positive definite less than 1% of the times. In all other cases, \boldsymbol{S} was always positive definite.

Table E.4: Estimated sizes (in %) for the tests of H_0 with $\mathbf{B} = \mathbf{1}_p$ performed at the nominal level 5%. Each entry is based on 1000 samples of size n in dimension d drawn from a Clayton copula with Kendall's tau matrix \mathbf{T} is as in Eq. (17).

				E_{n_1}	, with $oldsymbol{S}$	$= \hat{\mathbf{\Sigma}}_{np}$				
			$\tau = 0$			$\tau = 0.3$;	1	r = 0.6	
${f \hat{\Sigma}}_{np}$	d n	50	150	250	50	150	250	50	150	250
$\hat{\mathbf{\Sigma}}_{np}^{ ext{P}}$	515				33.1	11	8 98.9	*30.9	9.8	$8 \\ 95.1$
$\mathbf{\hat{\Sigma}}_{np}^{\mathrm{J}}$	$5 \\ 15$				20.9	8.6 100	$6.6 \\97.3$	12.4	$\begin{array}{c} 6.9 \\ 100 \end{array}$	$\begin{array}{c} 6.8\\ 81.3\end{array}$
				M_n	$_p$ with $old S$	$= {oldsymbol{\hat{\Sigma}}}_{np}$				
			$\tau = 0$)		$\tau = 0.3$	5	1	r = 0.6	
$\hat{\mathbf{\Sigma}}_{np}$	d n	50	150	250	50	150	250	50	150	250
$\mathbf{\hat{\Sigma}}_{np}^{ ext{P}}$	5 15				26.9	9.9	8 68.6	*27.3	8.8	$7.1 \\ 45.5$
$\mathbf{\hat{\Sigma}}_{np}^{\mathrm{J}}$	$5 \\ 15$				18.3	$8.6 \\98.2$	$7 \\ 59.6$	12.2	$6.8 \\ 85.2$	$5.9 \\ 27.1$
				E_{np}	with $oldsymbol{S}=$	(1/n)	I_p			
			$\tau = 0$		$\tau = 0.3$			1	r = 0.6	
$\mathbf{\hat{\Sigma}}_{np}$	d n	50	100	150	50	100	150	50	100	150
$\hat{\mathbf{\Sigma}}_{np}^{ ext{P}}$	$5 \\ 15 \\ 25$				$4.2 \\ 1.5 \\ 0.6$	$5.5 \\ 2.8 \\ 1.5$	$3.3 \\ 3.4 \\ 1.1$	$3.1 \\ 1.2 \\ 0.4$	$4.1 \\ 2.9 \\ 1.1$	4.2 3.3 2.3
$\hat{\mathbf{\Sigma}}_{np}^{\mathrm{J}}$	5 15 25 50 100				2.8 0.7 0.1 0 0	$4.2 \\ 1.5 \\ 0.9 \\ 0.3 \\ 0$	$2.9 \\ 2.3 \\ 0.8 \\ 0.1 \\ 0$	$1.4 \\ 0.3 \\ 0.1 \\ 0 \\ 0$	$2.7 \\ 1.7 \\ 0.2 \\ 0.2 \\ 0$	$3.5 \\ 2 \\ 1.6 \\ 0.1 \\ 0$
				M_{np}	with $S =$	= (1/n).	I_p			
			$\tau = 0$)		$\tau = 0.3$	}	1	r = 0.6	
$\mathbf{\hat{\Sigma}}_{np}$	d n	50	100	150	50	100	150	50	100	150
${oldsymbol{\hat{\Sigma}}_{np}^{ ext{P}}}$	$5 \\ 15 \\ 25$				$6.1 \\ 3.3 \\ 3.6$	5.8 4.3 4.1	$4.1 \\ 3.7 \\ 3.6$	$5.5 \\ 2.5 \\ 1.7$	$5.4 \\ 3.8 \\ 3.3$	$5.2 \\ 3.9 \\ 4.1$
$\hat{\mathbf{\Sigma}}_{np}^{\mathrm{J}}$	5 15 25 50 100				3.8 1.7 2.8 63 1.3	5.2 3.6 3.5 2.4 2.4	$3.5 \\ 3.3 \\ 2.9 \\ 3.4 \\ 4.2$	$2.6 \\ 1.5 \\ 1.1 \\ 0.9 \\ 0.8$	$ \begin{array}{r} 4.7 \\ 2.6 \\ 2.4 \\ 2.5 \\ 1.5 \\ \end{array} $	$ \begin{array}{r} 4 \\ 3.1 \\ 3.7 \\ 2.3 \\ 1.8 \\ \end{array} $

Statistics: E_{np} Euclidean norm-based statistic defined in Eq. (8); M_{np} supremum norm-based statistic defined in Eq. (9). Estimators: $\hat{\Sigma}_{np}^{\rm P}$ plug-in estimator; $\hat{\Sigma}_{np}^{\rm J}$ jackknife estimator. *The results marked by an asterisk were computed on 999 simulations; the simulations for which \boldsymbol{S} was not positive definite were discarded. Blank entries (whenever $\tau \neq 0$) correspond to cases where \boldsymbol{S} was positive definite less than 1% of the times. In all other cases, \boldsymbol{S} was always positive definite.

Table E.5: Estimated rejection rates (in %) of tests of H_0 with $\boldsymbol{B} = \mathbf{1}_p$ and $\boldsymbol{S} = (1/n)\boldsymbol{I}_p$, performed at nominal level 5%. Each entry is based on 2500 $n \times d$ datasets drawn from a Normal copula with Kendall's tau matrix \boldsymbol{T}_{Δ} in Eq. (19) (a, single dep.) or (b, column dep.) with $\Delta = 0.1$; \boldsymbol{T} is as in Eq. (17).

$\frac{\mathbf{I}_{np}}{E_{np}}$ with $\mathbf{S} = (1/n)\mathbf{I}_p$ for single departure	res ($\Delta = 0.1$)
$\tau = 0 \qquad \qquad \tau = 0.3$	$\tau = 0.6$
$\hat{\mathbf{\Sigma}}_{np}$ $d n$ 50 100 150 50 100	150 50 100 150
	26.5 22.6 53.8 77.6
$\hat{\boldsymbol{\Sigma}}_{np}^{\mathrm{P}}$ 15 1 2.2 3.9 1.8 4	4.9 1.7 5.4 10
25 0 0.2 0.4 0.4 1.4	2.6 0.4 1.9 3.9
	23.8 11.1 43.6 72.8
15 0.4 1.2 2.1 0.8 1.7	3.4 0.4 2.6 5.8
$\hat{\Sigma}_{np}^{\text{J}}$ 25 0 0 0.2 0.1 0.6	$\begin{array}{cccccccccccccccccccccccccccccccccccc$
$\begin{array}{cccccccccccccccccccccccccccccccccccc$	$\begin{array}{cccccccccccccccccccccccccccccccccccc$
M_{np} with $\boldsymbol{S} = (1/n)\boldsymbol{I}_p$ for single departu	
	34.2 32.8 72.2 90.3
F	3.8 5.3 33.2 $68.27.4 2.4 21.2 52.7$
25 2.7 4.4 6.7 3.2 5	7.4 2.4 21.2 52.7
5 7.8 11.4 18.8 9.1 20.3	32 21.7 67.4 88.1
	1.4 2.6 26.9 63
$\hat{\boldsymbol{\Sigma}}_{np}^{\text{J}}$ 25 2.2 3.3 6.1 2.2 4.1	6.1 1.4 17 48
$\begin{array}{cccccccccccccccccccccccccccccccccccc$	4.4 0.8 6.2 27.8
	4 0.6 2.4 14.2
E_{np} with $\boldsymbol{S} = (1/n)\boldsymbol{I}_p$ for column departu	$\operatorname{ires} \left(\Delta = 0.1 \right)$
$\underline{\tau = 0} \qquad \underline{\tau = 0.3}$	$\tau = 0.6$
$\hat{\boldsymbol{\Sigma}}_{np} d n \qquad 50 100 150 \qquad 50 100$	150 50 100 150
	68.462.393.599.4
$\hat{\boldsymbol{\Sigma}}_{np}^{\mathrm{P}}$ 15 7.6 34.8 60 17 52.5	74 54.5 96.1 99.8
25 2.2 18.6 45 9.2 38 6	34.4 37 92.2 99.6
	55.749.59199.2
15 4.5 27.8 54.3 11.1 44.9 7	70.3 41 93.4 99.7
F	58.4 24 86.7 99.4 59.4 59.4 59.9 51.1
$\begin{array}{cccccccccccccccccccccccccccccccccccc$	$\begin{array}{cccccccccccccccccccccccccccccccccccc$
$\frac{100 0 0 0.3 0 1.2}{M_{np} \text{ with } \boldsymbol{S} = (1/n)\boldsymbol{I}_p \text{ for column departure}}$	
$\tau = 0 \qquad \tau = 0.3$	$\frac{1}{\tau = 0.6}$
^	$\frac{7 = 0.0}{150}$
	$\begin{array}{cccccccccccccccccccccccccccccccccccc$
	$\begin{array}{cccccccccccccccccccccccccccccccccccc$
5 10.6 17.6 28.5 13.7 30.9 4	17.5 33.8 76 94
	60.2 42 90.7 99.2
	60.4 42.3 91.1 99.5
$\hat{\boldsymbol{\Sigma}}_{np}^{\mathrm{J}}$ 25 7 20.8 36 13.4 37.6 6	10.4 42.0 31.1 33.0
50 4.3 16.4 36.4 10.8 37.1 6	$\begin{array}{cccccccccccccccccccccccccccccccccccc$

Statistics: E_{np} Euclidean norm-based statistic defined in Eq. (8); M_{np} supremum norm-based statistic defined in Eq. (9). Estimators: $\hat{\Sigma}_{np}^{P}$ plug-in estimator; $\hat{\Sigma}_{np}^{J}$ jackknife estimator.

Table E.6: Estimated rejection rates (in %) of tests of H_0 with $\boldsymbol{B} = \mathbf{1}_p$ and $\boldsymbol{S} = (1/n)\boldsymbol{I}_p$, performed at nominal level 5%. Each entry is based on 1000 $n \times d$ datasets drawn from a t_4 copula with Kendall's tau matrix \boldsymbol{T}_{Δ} in Eq. (19) (a, single dep.) or (b, column dep.) with $\Delta = 0.1$; \boldsymbol{T} is as in Eq. (17).

		E_{np} wit	h S =	$(1/n)\boldsymbol{I}_{p}$, for single	e depar	tures (Δ	= 0.1		
			$\tau = 0$			$\tau = 0.3$	5		$\tau = 0.6$;
$\mathbf{\hat{\Sigma}}_{np}$	d n	50	100	150	50	100	150	50	100	150
	5	8.4	9.4	13.5	8.7	14.1	18.9	13.4	34.2	61.8
$\mathbf{\hat{\Sigma}}_{np}^{ ext{P}}$	15	0.1	0.7	1.6	1.2	2.3	3.6	0.8	1.8	5.2
	25	0	0	0	0.8	1.1	1	0.2	0.9	1.1
	5	5	7.7	11.9	5.8	11.7	17	6.7	27.4	57
^ T	15	0	0.5	1.1	0.5	1.2	3.1	0.1	1.5	3.8
$\mathbf{\hat{\Sigma}}_{np}^{\mathrm{J}}$	25	0	0	0	0.4	0.9	0.8	0	0.3	0.6
	50	0	0	0	0	0	0	0	0	0
	100	0	0	0	0	0	0	0	0	0
		M_{np} wi	th $S =$	$(1/n)I_{1}$, for singl	e depar	tures (Δ	h = 0.1)		
A D	5	10.1	12.1	17.5	10.6	18.8	29.8	24.1	55.3	81.1
$\mathbf{\hat{\Sigma}}_{np}^{ ext{P}}$	15	4.8	7.6	8.2	3.8	6.2	10.8	4.3	17.8	43.9
	25	3.9	4.9	4.9	3.8	5.1	7.2	3.5	8.8	30
	5	7.8	10.9	15.6	7.9	17	28.1	17.5	49.4	78.4
	15	3.5	5.9	7.1	2.5	4.9	9.6	2.5	14	40.1
$\mathbf{\hat{\Sigma}}_{np}^{\mathrm{J}}$	25	2.8	4.3	4.4	2.7	4.4	6.2	2.5	6.8	27.1
	50	1.4	2.4	3.3	1.1	3.4	4.5	0.9	2.1	10.4
	100	0.7	1.6	3	1.7	3.4	3.7	0.7	1.9	5.1
		E_{np} with	n $oldsymbol{S}=($	$(1/n) \boldsymbol{I}_p$	for colum	n depa	rtures (2	$\Delta = 0.1)$		
			$\tau = 0$			$\tau = 0.3$	5		$\tau = 0.6$;
$\hat{\mathbf{\Sigma}}_{np}$	d n	50	100	150	50	100	150	50	100	150
	5	11.4	24.9	37.4	18.2	39.6	56.1	48.8	86	96.4
$\hat{\mathbf{\Sigma}}_{np}^{ ext{P}}$	15	4.3	20	42.1	10.7	33	57	38.5	84.5	98.4
	25	1.6	7.8	28.2	4.5	24.1	43.7	17.3	72.1	94.9
	5	8.5	22.4	35	13.5	36.9	53.7	39.1	83.8	95.7
A T	15	2.7	15.6	38.4	7	26.6	51.2	27.9	78.3	97.4
$\mathbf{\hat{\Sigma}}_{np}^{\mathrm{J}}$	25	0.9	6	24.7	3.4	20.3	40.3	10.4	66.2	93.4
	50	0	0.3	2.5	0.2	2.5	16.2	1.4	31.2	76.7
	100	0	0	0	0	0	1.5	0	5.2	31.3
		M_{np} with	$\mathbf{h} \ \boldsymbol{S} = 0$	$(1/n)\boldsymbol{I}_p$	for colum	ın depa	rtures (4	$\Delta = 0.1)$		
			$\tau = 0$			$\tau = 0.3$	}		$\tau = 0.6$;
${f \hat{\Sigma}}_{np}$	d n	50	100	150	50	100	150	50	100	150
	5	10.7	18.7	23.7	GG .7	29.3	36.9	38.7	71.6	87.8
$\mathbf{\hat{\Sigma}}_{np}^{ ext{P}}$	15	8.5	19.3	31	16.6	31.4	51.3	43.1	83	97
-	25	7.4	18.1	30.8	12.7	34.5	53	35.3	80.6	97.2
	5	8.7	16.6	22.7	11.7	26	34.7	28.3	65.3	85.2
	15	6.6	16.7	28.1	13.6	28.2	48.3	35.6	79	95.6
$\hat{\mathbf{\Sigma}}_{np}^{\mathrm{J}}$	25	6	16.3	28.2	10.2	31.3	51.1	29.2	77.4	96.9
·r	50	4.3	13.1	23.4	10	26.3	47.4	25.7	78.1	97.5
	100	3.1	9.6	21.9	7.3	23	45.3	24.2	74.2	95.1

Statistics: E_{np} Euclidean norm-based statistic defined in Eq. (8); M_{np} supremum norm-based statistic defined in Eq. (9). Estimators: $\hat{\Sigma}_{np}^{P}$ plug-in estimator; $\hat{\Sigma}_{np}^{J}$ jackknife estimator.

Table E.7: Estimated rejection rates (in %) of tests of H_0 with $\boldsymbol{B} = \mathbf{1}_p$ and $\boldsymbol{S} = (1/n)\boldsymbol{I}_p$, performed at nominal level 5%. Each entry is based on 1000 $n \times d$ datasets drawn from a Gumbel copula with Kendall's tau matrix \boldsymbol{T}_{Δ} in Eq. (19) (a, single dep.) or (b, column dep.) with $\Delta = 0.1$; \boldsymbol{T} is as in Eq. (17).

		E_{np} wit	th $S =$	(1/n)I	p for single	e depar	tures (Δ	= 0.1)		
			$\tau = 0$			$\tau = 0.3$	3		$\tau = 0.6$;
${f \hat{\Sigma}}_{np}$	d n	50	100	150	50	100	150	50	100	150
	5	7.4	13.1	16.6	10.9	16.5	24.4	16.8	41.2	67.7
$\mathbf{\hat{\Sigma}}_{np}^{ ext{P}}$	15	0.5	3	3.8	1	3.8	4.8	1	5.1	7.1
	25	0	0.2	0.8	0.1	1.2	1.7	0.6	0.8	2.9
	5	5.4	10.3	15.1	6.3	13.9	22.3	8.8	33.3	63.1
Ω	15	0.2	1.5	2	0.3	2.2	3.1	0.2	3.2	4.3
$\mathbf{\hat{\Sigma}}_{np}^{\mathrm{J}}$	$\frac{25}{50}$	$\begin{array}{c} 0\\ 0\end{array}$	0.1	$\begin{array}{c} 0.4 \\ 0 \end{array}$	0	$\begin{array}{c} 0.7 \\ 0 \end{array}$	0.9	$\begin{array}{c} 0.1 \\ 0 \end{array}$	$\begin{array}{c} 0.2 \\ 0 \end{array}$	1.4
	100	0	0 0	0	0 0	0	$\begin{array}{c} 0\\ 0\end{array}$	0	0	$\begin{array}{c} 0.3 \\ 0 \end{array}$
	100				p for single				0	
	5	10	15.6	19.8	13.1	21.3	33.4	29.9	63.3	85
$\mathbf{\hat{\Sigma}}_{np}^{ ext{P}}$	15	4.1	8.1	11	3.3	8.5	13.3	4.8	22.7	55.9
-np	25	2.8	4.9	7	3.3	5.2	9.8	2	11.5	35.7
	5	6.8	13.3	18.4	9.6	18.2	31.1	19.6	57.1	82.3
	15	2.8	6.1	9.4	2	6.9	11.1	2.5	17.6	50.7
$\mathbf{\hat{\Sigma}}_{np}^{\mathrm{J}}$	25	2.3	4	6	2.2	4.4	8.8	1.2	9.1	32.4
np	50	1.7	2.5	3.2	1.6	2	4.8	0.7	3.2	15
	100	0.6	1.7	3.3	1	2.1	3.4	0.5	1.6	7.8
		E_{np} with	n $oldsymbol{S}=($	$(1/n)I_p$	for colum	n depa	rtures (4	$\Delta = 0.1)$		
			$\tau = 0$			$\tau = 0.3$	3		au = 0.6	5
$\hat{\mathbf{\Sigma}}_{np}$	d n	50	100	150	50	100	150	50	100	150
	5	16.5	31.4	49.7	22.8	45.9	62.6	51.7	87.2	97.4
$\mathbf{\hat{\Sigma}}_{np}^{ ext{P}}$	15	9.8	33.1	59.6	14	46.1	69.1	44.9	85.7	98.1
	25	2.4	19.6	48.1	5.4	33.2	59.4	27.1	79.7	96.8
	5	12.7	28.4	47	17.7	42.6	60.6	40.8	83	96.9
^ 1	15	6.8	27.1	54.4	8.6	38.7	65.4	32.4	80.2	97.1
$\mathbf{\hat{\Sigma}}_{np}^{\mathrm{J}}$	25	1.5	16.2	42.6	3.4	27.3	53.9	17.6	73.8	95.7
	50 100	0.2	2.4	14.7	0.3	8.2	27.2	2.5	44.3	82.2
	100	0 M with	0	$\frac{0.7}{(1/n)I}$	0 for colum	0.8	5.6	$\frac{0.1}{\Lambda = 0.1}$	11.9	49.7
		Winp with	$\frac{1}{\tau} = 0$	(1/ <i>n</i>) 1 _p		$\tau = 0.3$			$\tau = 0.6$	
$\hat{\mathbf{\Sigma}}_{np}$	d n	50	100	150	50	$\frac{7 - 0.0}{100}$, 150	50	$\frac{7 = 0.0}{100}$, 150
np	5	16	22.1	35.5		32.4	42.1	40.1	74.1	89.6
$\hat{\mathbf{\Sigma}}_{np}^{ ext{P}}$	$\frac{5}{15}$	$10 \\ 12.1$	22.1 25.8	$35.5 \\ 40.4$	60.1 14.7	$\frac{52.4}{41.2}$	42.1 60.3	40.1 45	74.1 82.2	$\begin{array}{c} 89.0\\ 96.3\end{array}$
-np		12.1 10.2	23.8 23.4	$40.4 \\ 41.3$	14.7	38.6	61.5	36.7	80.2	90.3 97.5
	25	10.2								
	$\frac{25}{5}$	11.8	19.3	32.7	14.3	28.5	39.2	26.8	67.1	87.3
			19.3 23.2	32.7 38.1	$\begin{array}{c} 14.3 \\ 10.4 \end{array}$	$28.5 \\ 36.8$	$39.2 \\ 57.4$	$26.8 \\ 35.7$	$67.1 \\ 77.9$	$87.3 \\ 95.4$
${\hat{\Sigma}}_{np}^{ m J}$	5	11.8	$23.2 \\ 21.5$							
$\hat{\mathbf{\Sigma}}_{np}^{\mathrm{J}}$	$\frac{5}{15}$	11.8 9.1	23.2	38.1	10.4	36.8	57.4	35.7	77.9	95.4

Statistics: E_{np} Euclidean norm-based statistic defined in Eq. (8); M_{np} supremum norm-based statistic defined in Eq. (9). Estimators: $\hat{\Sigma}_{np}^{P}$ plug-in estimator; $\hat{\Sigma}_{np}^{J}$ jackknife estimator.

Table E.8: Estimated rejection rates (in %) of tests of H_0 with $\boldsymbol{B} = \mathbf{1}_p$ and $\boldsymbol{S} = (1/n)\boldsymbol{I}_p$, performed at nominal level 5%. Each entry is based on 1000 $n \times d$ datasets drawn from a Clayton copula with Kendall's tau matrix \boldsymbol{T}_{Δ} in Eq. (19) (a, single dep.) or (b, column dep.) with $\Delta = 0.1$; \boldsymbol{T} is as in Eq. (17).

	E_{np} with $\boldsymbol{S} = (1/n)\boldsymbol{I}_p$ for single departures ($\Delta = 0.1$)									
			$\tau = 0$			$\tau = 0.3$;		$\tau = 0.6$	3
$\mathbf{\hat{\Sigma}}_{np}$	d n	50	100	150	50	100	150	50	100	150
	5				10	17.1	22.4	18.7	42.3	64.3
$\mathbf{\hat{\Sigma}}_{np}^{ ext{P}}$	15				2.2	3.1	5.5	1.9	5.2	7.2
	25				0.2	1.2	1.5	0.7	1	2.9
	5				7.1	14.4	19.9	11.6	36.1	60.5
A -	15				1.1	2.2	3.9	0.5	3.1	4.1
$\mathbf{\hat{\Sigma}}_{np}^{\mathrm{J}}$	25				0	0.7	1	0.2	0.6	1.2
	50				0	0.1	0.2	0	0	1
	100				0	0	0	0	0	0
		M_{np} wi	th $S =$	(1/n)I	$_{p}$ for sing	gle dep	artures	$(\Delta = 0.1)$		
• •	5				11.6	21.2	31.1	29.4	62.3	82.6
$\mathbf{\hat{\Sigma}}_{np}^{ ext{P}}$	15				3.5	6.4	13.8	4.4	22.5	51.4
	25				2.3	3.9	6	2.5	12.1	31.9
	5				8.6	18.8	28.9	20.4	56	80.5
	15				2.5	4.6	12.6	2.6	17.4	47.1
$\mathbf{\hat{\Sigma}}_{np}^{\mathrm{J}}$	25				2	3.4	5.5	1.4	10.2	28.4
	50				1.3	2	3.7	1.2	3.3	13.2
	100				1.1	2.4	2.4	0.7	2.5	7.7
		E_{np} wit	h $S =$	$(1/n)I_p$	for colu	mn dep	artures	$(\Delta = 0.1$)	
			$\tau = 0$			$\tau = 0.3$; 		$\tau = 0.6$	3
$\hat{\mathbf{\Sigma}}_{np}$	d n	50	100	150	50	100	150	50	100	150
	5				24.4	45.3	63.9	53.7	88.2	97.7
$\mathbf{\hat{\Sigma}}_{np}^{ ext{P}}$	15				14.4	43.5	64.8	43.2	86.9	98.2
	25				6.2	27.9	54.7	27.6	79.5	95.7
	5				19.6	41.4	62	43.9	84.7	96.8
	15				9.4	37	60.5	30.2	81.3	97.2
$\mathbf{\hat{\Sigma}}_{np}^{\mathrm{J}}$	25				3.9	22.9	50	17.6	71.2	94.8
	50				0.3	6.8	23.1	2.2	42.6	82.6
	100				0.1	0.8	5.5	0	12.5	51
		M_{np} wit	h $S =$	$(1/n)\boldsymbol{I}_p$	for colu	mn dep	partures	s ($\Delta = 0.1$)	
			$\tau = 0$			$\tau = 0.3$	5		au = 0.6	3
$\hat{\mathbf{\Sigma}}_{np}$	d n	50	100	150	50	100	150	50	100	150
					1 0.7 8	33.9	47.1	43.1	71.8	90.1
^ D	5				-0.6	00.0				
$\mathbf{\hat{\Sigma}}_{np}^{ ext{P}}$	15				15.4	36.3	55.6	41.5	82.6	95.6
$\mathbf{\Sigma}_{np}^{ extsf{P}}$								$41.5 \\ 38.7$	82.6 82.6	$95.6 \\ 96.7$
$\mathbf{\Sigma}_{np}^{ extsf{P}}$	15				15.4	36.3	55.6			
	$ \begin{array}{r} 15 \\ 25 \\ 5 \\ 15 \\ \end{array} $				$\begin{array}{c} 15.4\\ 13.1 \end{array}$	$36.3 \\ 33.7$	$55.6 \\ 54.1$	38.7	82.6	96.7
$oldsymbol{\Sigma}_{np}^{ extsf{P}}$ $oldsymbol{\hat{\Sigma}}_{np}^{ extsf{J}}$	$ \begin{array}{r} 15 \\ 25 \\ \overline{} \\ 5 \\ 15 \\ 25 \\ \end{array} $				$ \begin{array}{r} 15.4 \\ 13.1 \\ 14.7 \\ 11.8 \\ 10.6 \\ \end{array} $	36.3 33.7 28.7 33 30.6	$55.6 \\ 54.1 \\ 44.8 \\ 52.1 \\ 50.9 \\$	38.7 31.3 31.5 31.3	82.6 65.7 78.7 79.6	96.7 88.4 94.9 95.9
	$ \begin{array}{r} 15 \\ 25 \\ 5 \\ 15 \\ \end{array} $				15.4 13.1 14.7 11.8	36.3 33.7 28.7 33	55.6 54.1 44.8 52.1	38.7 31.3 31.5	82.6 65.7 78.7	96.7 88.4 94.9

Statistics: E_{np} Euclidean norm-based statistic defined in Eq. (8); M_{np} supremum norm-based statistic defined in Eq. (9). Estimators: $\hat{\Sigma}_{np}^{P}$ plug-in estimator; $\hat{\Sigma}_{np}^{J}$ jackknife estimator.

Table E.9: Estimated rejection rates (in %) of tests of H_0 with $\boldsymbol{B} = \mathbf{1}_p$ and $\boldsymbol{S} = (1/n)\boldsymbol{I}_p$, performed at nominal level 5%. Each entry is based on 2500 $n \times d$ datasets drawn from a Normal copula with Kendall's tau matrix \boldsymbol{T}_{Δ} in Eq. (19) (a, single dep.) or (b, column dep.) with $\Delta = 0.2$; \boldsymbol{T} is as in Eq. (17).

		E_{np} wit	h S =	(1/n)I	p for single	e depar	tures (2	$\Delta = 0.2)$		
			$\tau = 0$			$\tau = 0.3$	3		$\tau = 0.6$;
$\mathbf{\hat{\Sigma}}_{np}$	d n	50	100	150	50	100	150	50	100	150
	5	21.2	44.7	66.1	34.8	72.5	92.8	91	100	100
$\mathbf{\hat{\Sigma}}_{np}^{ ext{P}}$	15	1.1	5.1	13.4	2.6	8.8	17	4.2	32.5	73.8
	25	0	0.4	1	0.4	2.5	5.8	0.6	6	15.1
	5	17.3	41	64.1	25.9	68	91.4	80.1	99.9	100
	15	0.6	2.6	9.5	1	5.2	11.8	0.8	17	58.8
$\mathbf{\hat{\Sigma}}_{np}^{\mathrm{J}}$	25	0	0.2	0.4	0.1	1.3	3.8	0	2.4	9.4
	50	0	0	0	0	0	0.4	0	0	0.5
	100	0	0	0	0	0	0	0	0	0
		M_{np} wi	th $S =$	(1/n)	\int_{p} for singl	e depar	tures ($\Delta = 0.2)$		
^ D	5	27.7	56.2	77.7	51.4	87.7	98.7	98.5	100	100
$\mathbf{\hat{\Sigma}}_{np}^{ ext{P}}$	15	9.3	33	59	15.6	60.4	89.6	84.4	100	100
	25	5.5	22.2	45.6	7.1	46.2	81.2	63.6	100	100
	5	23.1	53.3	76	42.8	85.9	98.3	97.1	100	100
	15	6.8	30.2	56.8	12	56.5	88	76.5	100	100
$\mathbf{\hat{\Sigma}}_{np}^{\mathrm{J}}$	25	4.5	20.3	43.6	5.6	43.1	79.6	53.6	100	100
	50	1.7	12.4	32.6	2.8	25.9	64.3	19.4	99.5	100
	100	0.8	5.8	19.3	1.6	13.2	45.5	4.6	97.6	100
		E_{np} with	n $oldsymbol{S}=($	$(1/n)\boldsymbol{I}_p$	for colum	n depa	rtures ($\Delta = 0.2)$		
			$\tau = 0$			$\tau = 0.3$	}		$\tau = 0.6$;
$\hat{\mathbf{\Sigma}}_{np}$	d n	50	100	150	50	100	150	50	100	150
	5	55.2	85.8	97	80.8	98.3	99.9	100	100	100
$\mathbf{\hat{\Sigma}}_{np}^{ ext{P}}$	15	55.8	95.1	99.7	80.2	99.6	100	99.9	100	100
	25	38.4	90.6	99.6	69.7	98.9	100	99.6	100	100
	5	49.4	83.9	96.6	75	98	99.9	99.8	100	100
	15	47.1	93.2	99.6	72.7	99.2	100	99.5	100	100
$\mathbf{\hat{\Sigma}}_{np}^{\mathrm{J}}$	25	31.4	87.9	99.4	59.8	98.4	100	99.1	100	100
	50	5.8	64.6	95.9	26.5	92.2	99.6	94	100	100
	100	0.2	19.8	72.4	4.5	67.2	97.4	66.6	100	100
		M_{np} wit		$(1/n)I_p$, for colum			$\Delta = 0.2)$		
			$\tau = 0$			$\tau = 0.3$	j		$\tau = 0.6$)
$\hat{\mathbf{\Sigma}}_{np}$	d n	50	100	150	50	100	150	50	100	150
^ 5	5	40.3	69.3	86.8	68^{66}	94.1	99.1	99.1	100	100
$\mathbf{\hat{\Sigma}}_{np}^{ ext{P}}$	15	50.5	87.2	97.7	76.6	99	100	99.8	100	100
	25	50.5	89	99	77	98.9	100	99.8	100	100
	5	34.3	65.8	85.7	57	92.3	98.7	97.6	100	100
	15	45.4	84.8	97.4	71.3	98.6	100	99.6	100	100
$\mathbf{\hat{\Sigma}}_{np}^{\mathrm{J}}$	25	45.9	87.5	99	72.9	98.8	100	99.6	100	100
	50	43.3	88.6	98.9	67.9	99	100	99.6	100	100
	100	35.6	87.1	98.2	66.3	98.2	100	99.5	100	100

Statistics: E_{np} Euclidean norm-based statistic defined in Eq. (8); M_{np} supremum norm-based statistic defined in Eq. (9). Estimators: $\hat{\Sigma}_{np}^{P}$ plug-in estimator; $\hat{\Sigma}_{np}^{J}$ jackknife estimator.

Table E.10: Estimated rejection rates (in %) of tests of H_0 with $\boldsymbol{B} = \mathbf{1}_p$ and $\boldsymbol{S} = (1/n)\boldsymbol{I}_p$, performed at nominal level 5%. Each entry is based on 1000 $n \times d$ datasets drawn from a t_4 copula with Kendall's tau matrix \boldsymbol{T}_{Δ} in Eq. (19) (a, single dep.) or (b, column dep.) with $\Delta = 0.2$; \boldsymbol{T} is as in Eq. (17).

		E_{np} wit	h S =	$(1/n)\boldsymbol{I}_{p}$, for single	e depar	tures (Δ	= 0.2		
			$\tau = 0$			$\tau = 0.3$	5		$\tau = 0.6$	6
$\mathbf{\hat{\Sigma}}_{np}$	d n	50	100	150	50	100	150	50	100	150
	5	17	34.8	52.5	24.3	55.2	81.6	76.8	99.8	100
$\mathbf{\hat{\Sigma}}_{np}^{ ext{P}}$	15	0.8	2.2	6.1	1.2	4.7	10.9	1.9	12.9	35.3
	25	0	0	0.6	0.1	1.3	2.3	0.5	1	5.1
	5	12.5	32	49.9	18.8	52.1	79.5	63.2	99.7	100
^ 1	15	0.2	1.1	4.2	0.5	2.8	8.8	0.7	6.8	26.8
$\mathbf{\hat{\Sigma}}_{np}^{\mathrm{J}}$	25	0	0	0.3	0	0.7	2	0.1	0.4	3
	50	0	0	0	0	0	0.2	0	0	0.2
	100	0	0	0	0	0	0	0	0	0
		M_{np} wi	th $S =$	$(1/n)I_{1}$, for singl	e depar	tures (Δ	A = 0.2)		
• •	5	23.4	44	65	39.4	75.2	93.8	94.7	100	100
$\mathbf{\hat{\Sigma}}_{np}^{ ext{P}}$	15	7.9	24.4	46	11.2	44.7	76.7	58	99.7	100
	25	5.2	14.6	34.7	5.7	27.6	65	31.6	98.3	100
	5	20.7	41.8	63.9	32.8	72.1	93.3	91.7	100	100
	15	6.5	22.5	43.6	7.7	40	74.7	48.8	99.6	100
$\mathbf{\hat{\Sigma}}_{np}^{\mathrm{J}}$	25	4.4	13.7	33.2	4.7	25.6	63.2	24	97.9	100
1	50	2.1	8.2	21.9	2	13.5	41.9	6.3	90	99.8
	100	1.8	4.6	14.2	2.1	7.1	28.4	1.2	75.9	99.8
		E_{np} with	n $oldsymbol{S}=($	$1/n) I_p$	for colum	n depa	rtures (\angle	$\Delta = 0.2)$		
			$\tau = 0$			$\tau = 0.3$	5		$\tau = 0.6$	5
${f \hat{\Sigma}}_{np}$	d n	50	100	150	50	100	150	50	100	150
	5	46.8	80.5	92.6	67.8	94.8	99.5	99.5	100	100
$\mathbf{\hat{\Sigma}}_{np}^{ ext{P}}$	15	42.4	86.3	97	65.8	96.7	99.8	98.8	100	100
	25	24.1	79.8	97.5	48.5	93.3	99.7	96.8	100	100
	5	43.7	78.7	91.7	62.2	94.2	99.5	98.6	100	100
	15	35.9	83.3	96.8	58.8	95.7	99.8	98.3	100	100
$\mathbf{\hat{\Sigma}}_{np}^{\mathrm{J}}$	25	18.3	76.6	96.9	42.1	91.6	99.6	95.4	100	100
	50	1.6	38.1	85.5	12.5	75.2	96.1	78.2	100	100
	100	0	4.6	36.1	0.9	33.4	80.4	39.2	99.7	100
		M_{np} with	h $S = 0$	$(1/n)\boldsymbol{I}_p$	for colum	ın depa	rtures (2	$\Delta = 0.2)$		
			$\tau = 0$			$\tau = 0.3$	5		$\tau = 0.6$;
$\hat{\mathbf{\Sigma}}_{np}$	d n	50	100	150	50	100	150	50	100	150
	5	36	61.3	77.5	69 .9	84.6	96.3	97.3	100	100
$\hat{\mathbf{\Sigma}}_{np}^{ ext{P}}$	15	46	79.8	93.3	66	95.9	99.7	98.7	100	100
•	25	45.2	82.1	96.9	69.3	94.7	99.6	98.7	100	100
	5	31	58.7	76.5	47.5	82.2	95.3	94.2	100	100
	15	39.7	77.2	93	59.9	95	99.6	98.2	100	100
$\mathbf{\hat{\Sigma}}_{np}^{\mathrm{J}}$	25	41.2	80.8	96.6	65.1	94.3	99.6	98	100	100
·•P	50	37.7	79.5	96.6	58.9	96.3	99.6	98.3	100	100
	50	01.1	10.0	00.0	00.0	00.0	00.0	00.0	100	

Statistics: E_{np} Euclidean norm-based statistic defined in Eq. (8); M_{np} supremum norm-based statistic defined in Eq. (9). Estimators: $\hat{\Sigma}_{np}^{P}$ plug-in estimator; $\hat{\Sigma}_{np}^{J}$ jackknife estimator.

Table E.11: Estimated rejection rates (in %) of tests of H_0 with $\boldsymbol{B} = \mathbf{1}_p$ and $\boldsymbol{S} = (1/n)\boldsymbol{I}_p$, performed at nominal level 5%. Each entry is based on 1000 $n \times d$ datasets drawn from a Gumbel copula with Kendall's tau matrix \boldsymbol{T}_{Δ} in Eq. (19) (a, single dep.) or (b, column dep.) with $\Delta = 0.2$; \boldsymbol{T} is as in Eq. (17).

		E_{np} wit	th $S =$	$(1/n)\mathbf{I}$	$_p$ for single	e depar	tures ($\Delta = 0.2)$		
			$\tau = 0$			$\tau = 0.3$	}		$\tau = 0.6$	<u>;</u>
$\mathbf{\hat{\Sigma}}_{np}$	d n	50	100	150	50	100	150	50	100	150
	5	22.2	46.2	67.7	32.9	70.3	89.8	84	99.8	100
$\mathbf{\hat{\Sigma}}_{np}^{ ext{P}}$	15	1.3	7	14.9	3.1	6.5	16.4	3.6	20.6	48.3
-	25	0	0.4	1.6	0.1	1.6	4.3	0.9	3.2	9.7
	5	17.1	41.9	64.2	24.3	64.5	88.5	70.8	99.7	100
	15	0.2	3.5	10.1	1.3	2.9	11.3	0.8	11.7	35.7
$\mathbf{\hat{\Sigma}}_{np}^{\mathrm{J}}$	25	0	0.1	0.9	0.1	0.6	2.7	0	1.7	5.9
	50	0	0	0	0	0	0.1	0	0.1	0.5
	100	0	0	0	0	0	0	0	0	0
		M_{np} wi	th $S =$	$(1/n)\mathbf{I}$	\int_{p} for singl	e depar	tures ($\Delta = 0.2)$		
A D	5	29.1	55.7	78.4	49.1	85.8	96.8	96.7	100	100
$\mathbf{\hat{\Sigma}}_{np}^{ ext{P}}$	15	10.4	33.5	59.7	16.6	57.3	89.5	71.6	100	100
	25	7.3	25.3	44.8	6.9	44.7	78.4	38.5	99.7	100
	5	24.5	53.4	77.2	41.6	83.7	95.9	94.7	100	100
	15	7.2	31.1	58	12.2	53.6	88.3	61.3	99.9	100
$\mathbf{\hat{\Sigma}}_{np}^{\mathrm{J}}$	25	6.4	23.9	43.2	4.5	42.2	77	30.7	99.6	100
	50	1.7	11.2	29.8	2.9	25.1	64.7	7.4	95.6	99.8
	100	1.3	6.4	23	1.6	14.2	46	1.3	85.3	99.9
		E_{np} with	h $oldsymbol{S}=($	$(1/n)I_p$	for colum	n depa	rtures	$(\Delta = 0.2)$		
			$\tau = 0$			$\tau = 0.3$	3		$\tau = 0.6$	3
$\mathbf{\hat{\Sigma}}_{np}$	d n	50	100	150	50	100	150	50	100	150
	5	49.6	84.9	94.8	73.5	97.2	100	99.6	100	100
$\hat{\mathbf{\Sigma}}_{np}^{ ext{P}}$	15	52.4	94.8	99.3	73.6	98.2	100	99.3	100	100
	25	36	89.5	99	60	97.2	99.8	99.4	100	100
	5	43.9	83.5	94.2	68.5	97	100	99.4	100	100
	15	44.7	92.6	99.3	65.5	97.8	100	98.5	100	100
$\mathbf{\hat{\Sigma}}_{np}^{\mathrm{J}}$	25	30.3	87.3	98.8	51.5	96.4	99.7	97.7	100	100
	50	7.7	66.2	94.9	22.2	83.5	99	85.5	100	100
	100	0.5	21.6	71.4	3.1	53.2	92.8	52.2	99.9	100
		M_{np} wit	h $S =$	$(1/n)\boldsymbol{I}_{p}$, for colum	ın depa	rtures	$(\Delta = 0.2)$		
			$\tau = 0$			au = 0.3	3		$\tau = 0.6$	<u>.</u>
$\mathbf{\hat{\Sigma}}_{np}$	d n	50	100	150	50	100	150	50	100	150
	5	38.4	69.2	83.6	7 9.1	91	98.8	97.2	100	100
$\mathbf{\hat{\Sigma}}_{np}^{ ext{P}}$	15	48.3	87.1	96.5	71.6	97.4	99.9	99.4	100	100
•	25	48.1	87.7	97.9	72.1	98	99.9	99.6	100	100
	5	32.3	65.8	82.1	51	89.1	98.2	94.6	100	100
	15	43.1	84.5	95.8	66.9	96.7	99.9	98.8	100	100
$\mathbf{\hat{\Sigma}}_{np}^{\mathrm{J}}$	25	44.2	85.6	97.7	68.8	97.6	99.9	99.2	100	100
	50	40.1	87.6	98.9	60.3	96.5	99.7	98	100	100
	100	40.2	86.3	98.1	56.5	97.2	99.9	97.1	100	100

Statistics: E_{np} Euclidean norm-based statistic defined in Eq. (8); M_{np} supremum norm-based statistic defined in Eq. (9). Estimators: $\hat{\Sigma}_{np}^{P}$ plug-in estimator; $\hat{\Sigma}_{np}^{J}$ jackknife estimator.

Table E.12: Estimated rejection rates (in %) of tests of H_0 with $\boldsymbol{B} = \mathbf{1}_p$ and $\boldsymbol{S} = (1/n)\boldsymbol{I}_p$, performed at nominal level 5%. Each entry is based on 1000 $n \times d$ datasets drawn from a Clayton copula with Kendall's tau matrix \boldsymbol{T}_{Δ} in Eq. (19) (a, single dep.) or (b, column dep.) with $\Delta = 0.2$; \boldsymbol{T} is as in Eq. (17).

		E_{np} wi	th $S =$	(1/n)I	\int_p for sing	gle depa	artures	$(\Delta = 0.2)$		
			$\tau = 0$			$\tau = 0.3$	8		$\tau = 0.6$;
$\mathbf{\hat{\Sigma}}_{np}$	d n	50	100	150	50	100	150	50	100	150
	5				29.1	67.2	88.3	82.2	99.6	100
$\mathbf{\hat{\Sigma}}_{np}^{ ext{P}}$	15				3	7.8	12.5	4.3	18	38.1
	25				0.6	2.9	4.4	1	4.1	9.5
	5				20.7	62.2	86.2	70.2	99.6	100
	15				1.1	5.3	9.8	1.4	9.4	28.6
$\mathbf{\hat{\Sigma}}_{np}^{\mathrm{J}}$	25				0.4	1.7	2.9	0.2	2	5.4
	50				0	0	0.4	0	0	0.5
	100				0	0	0	0	0	0.1
		M_{np} wi	th \boldsymbol{S} =	(1/n)	I_p for sing	gle dep	artures	$(\Delta = 0.2)$		
^ D	5				42.6	82.8	95.9	96	99.9	100
$\mathbf{\hat{\Sigma}}_{np}^{ ext{P}}$	15				12.4	55.1	84.7	66.1	99.8	100
	25				6.8	42.1	74.3	35.5	98.9	99.9
	5				35.3	81.4	95.4	92.6	99.9	100
	15				9.7	51.2	83.1	57.9	99.7	100
$\mathbf{\hat{\Sigma}}_{np}^{\mathrm{J}}$	25				5.5	38.9	73.1	27.7	98.5	99.9
	50				2.4	18.3	51.7	6.7	93.4	100
	100				1.6	10.1	37.8	1.3	80.6	99.9
		E_{np} wit	h $S =$	$(1/n)\boldsymbol{I}_p$, for colu	mn dep	oartures	$\Delta = 0.2$)	
			$\tau = 0$			$\tau = 0.3$	3		au = 0.6	i
$\hat{\mathbf{\Sigma}}_{np}$	d n	50	100	150	50	100	150	50	100	150
	5				75.2	97.4	99.8	99.5	100	100
$\mathbf{\hat{\Sigma}}_{np}^{ ext{P}}$	15				72.9	98.1	99.9	99.9	100	100
	25				58.5	97.9	100	98.5	100	100
	5				70.1	97.2	99.8	99.2	100	100
	15				65.4	97.3	99.9	99.4	100	100
$\mathbf{\hat{\Sigma}}_{np}^{\mathrm{J}}$	25				49.2	97	99.8	96.6	100	100
	50				19.5	84.6	99.1	85.1	100	100
	100				3.4	49.9	94.5	47.9	99.8	100
		M_{np} wit	h $S =$	$(1/n)I_{n}$	p for colu	mn dep	partures	s ($\Delta = 0.2$)	
			$\tau = 0$			$\tau = 0.3$	3		au = 0.6	;
$\hat{\mathbf{\Sigma}}_{np}$	d n	50	100	150	50	100	150	50	100	150
	5				6 Ø. [7	91.2	98.2	97.6	100	100
$\mathbf{\hat{\Sigma}}_{np}^{ ext{P}}$	15				70.1	95.9	99.9	99.4	100	100
	25				66.8	97.4	99.7	99.4	100	100
	5				52.5	88.9	97.9	95.1	100	100
	15				63.4	94.8	99.9	98.7	100	100
$\mathbf{\hat{\Sigma}}_{np}^{\mathrm{J}}$	25				62.5	97.2	99.7	98.9	100	100
	50				56.3	95.9	100	97.9	100	100
	$\begin{array}{c} 50 \\ 100 \end{array}$				54.3	95.6	99.7	97.3	100	100

Statistics: E_{np} Euclidean norm-based statistic defined in Eq. (8); M_{np} supremum norm-based statistic defined in Eq. (9). Estimators: $\hat{\Sigma}_{np}^{P}$ plug-in estimator; $\hat{\Sigma}_{np}^{J}$ jackknife estimator.

				E_{np} w	with $oldsymbol{S}=$	${f \hat{\Sigma}}_{np}$					
		$\tau = 0$				$\tau = 0.3$			$\tau = 0.6$		
$\mathbf{\hat{\Sigma}}_{np}$	d n	50	100	150	50	100	150	50	100	150	
	5	3.3	4.2	5.2	3.2	4.1	4.9	2.6	3.6	4	
$ar{\mathbf{\Sigma}}_{np}^{ ext{P}}$	15	4.4	4.8	4.1	3.5	4.6	4.4	3.8	4.6	4	
	25	4.2	4.4	4.8	3.8	4.5	5.2	4.7	4	4.4	
$ar{oldsymbol{\Sigma}}_{np}^{\mathrm{J}}$	5	5.4	5.3	6	4.7	5.2	5.6	2.7	3.6	3.9	
	15	5.3	5.3	4.4	2.8	4.2	4.1	1.2	1.8	2.3	
	25	5	4.6	4.8	1.9	2.8	3.6	0.1	0.5	1.8	
	50	4.3	4.4	3.9	0.7	1	2.6	0	0.1	0.3	
	100	2.9	3.6	4.1	0	0.3	0.9	0	0	(
				M_{np} v	with $oldsymbol{S}=$	$\mathbf{\hat{\Sigma}}_{np}$					
$ar{\mathbf{\Sigma}}_{np}^{ ext{P}}$	5	4.4	4	4.7	3.6	4.5	5	3.4	4.7	4.3	
	15	3.7	4.6	4.9	4.5	5.1	4.8	5.5	4.7	5.2	
	25	3.1	4.6	4.3	5	4.3	4.5	5.7	5.4	5.4	
$ar{\mathbf{\Sigma}}_{np}^{\mathrm{J}}$	5	5.7	4.8	5	4.5	4.9	5.4	3	4.3	4.	
	15	3.7	4.7	5	3.6	4.6	4.2	3	3.2	4.3	
	25	2.9	4.4	4.3	3.6	3.9	3.8	2.4	3.4	3.3	
	50	3	3.1	3.4	3.5	4	4.3	2.5	4	2	
	100	2.4	3.5	4.4	4.8	4.3	5.4	4.2	4.9	4.'	
			j	E_{np} wit	$\mathbf{h} \ \boldsymbol{S} = (\mathbf{s})$	$1/n) I_p$					
		$\tau = 0$				$\tau = 0.3$			$\tau = 0.6$		
$\mathbf{\hat{\Sigma}}_{np}$	d n	50	100	150	50	100	150	50	100	150	
$ar{\mathbf{\Sigma}}_{np}^{ ext{P}}$	5	3.5	4.4	5.6	3.2	3.6	4.7	2.8	3.6	4.5	
	15	4.4	5	4.2	3.5	4.8	4.7	3.6	4	4.5	
	25	4.4	4.4	4.8	3.2	4.5	5.1	3.8	3.2	4.	
$ar{\mathbf{\Sigma}}_{np}^{\mathrm{J}}$	5	5.4	5.2	6.2	4.6	4.2	5.3	2.6	3.2	2	
	15	5.4	5.3	4.3	4.1	4.9	4.7	1.9	3.2	3.	
	25	4.9	4.6	4.9	3.4	4.4	5	1.5	1.4	:	
	50	4.4	4.3	4.1	3	2.9	3.8	0.6	2	2.2	
	100	2.9	3.7	4.2	2.5	3.4	4.1	0.4	0.7	1.3	
			1	M_{np} with	th $\boldsymbol{S} = ($	$1/n) I_p$)				
		$\tau = 0$				$\tau = 0.3$			$\tau = 0.6$		
$\hat{\mathbf{\Sigma}}_{np}$	d n	50	100	150	50	100	150	50	100	150	
$ar{\mathbf{\Sigma}}_{np}^{ ext{P}}$	5	4.4	4.1	4.7	3.8	4.3	5.2	4	4.9	4.	
	15	3.6	4.7	5.1	-4.4	5.4	4.4	5	4.6	5.0	
	25	2.9	4.7	4.2	72.2	4	5.2	5.6	5.1	5.4	
$ar{\mathbf{\Sigma}}_{np}^{\mathrm{J}}$	5	5.4	4.6	5.2	4.3	4.8	5.1	3.3	4.4	4.5	
	15	3.7	4.8	4.8	4	5	4.5	3	3.4	4.0	
	25	2.9	4.6	4.4	4.6	3.6	5	3.2	3.4	4.5	
	50	3	3.4	3.8	5.1	4.6	4.8	4.2	4	4.8	
				4.6						4.8	

Table E.13: Estimated sizes (in %) for the tests of H_0^* with $\mathcal{G} = \{\{1, \ldots, d\}\}$ performed at the nominal level 5%. Each entry is based on 2500 samples of size n in dimension d drawn from a Normal copula with Kendall's tau matrix T is as in Eq. (17).

Statistics: E_{np} Euclidean norm-based statistic defined in Eq. (8); M_{np} supremum norm-based statistic defined in Eq. (9). Estimators: $\bar{\Sigma}_{np}^{P}$ structured plug-in estimator; $\bar{\Sigma}_{np}^{J}$ structured jack-knife estimator.

 E_{np} with $\boldsymbol{S} = \hat{\boldsymbol{\Sigma}}_{np}$ $\tau = 0$ $\tau = 0.3$ $\tau = 0.6$ $\hat{\mathbf{\Sigma}}_{np}$ 15050100150100d|n50100 5015054.24.73.45.54.1 3.64.43.73.5 $ar{\mathbf{\Sigma}}_{np}^{ ext{P}}$ 153.43.84.83.95.75.43.34.24.9253.34.64.54.25.24.44.43.43.356.57.14.964.75.53.83.54.9155.24.65.85.91.72.63.44 5.5 $ar{\mathbf{\Sigma}}_{np}^{\mathrm{J}}$ 251.96.56.15.94.34.94.30.92.1507.66.52.70 1.34.44.54.50.52.210012.666.21.42.40.10 0.1 M_{np} with $\boldsymbol{S} = \hat{\boldsymbol{\Sigma}}_{np}$ 5.94.33.353.445.94.23.24 $ar{\mathbf{\Sigma}}_{np}^{ ext{P}}$ 153.65.454 3.53.74.43.84.8252.93.74.13.354.64.83.73.1556.44.94.44.75.94 2.84.2154.15.65.54.13.63.92.93.24.1 $ar{\Sigma}_{np}^{\mathrm{J}}$ 253.13.94.23.24.93 2.93.83.2503.23.94.53.94.54.65.23.351002.42.976.48.3 6.15.13 5.7 E_{np} with $\boldsymbol{S} = (1/n)\boldsymbol{I}_p$ $\tau = 0$ $\tau = 0.3$ $\tau = 0.6$ $\hat{\Sigma}_{np}$ d|n15050100501001505010015054.24.13.95.43.65.63.53.73.3 $ar{\mathbf{\Sigma}}_{np}^{ ext{P}}$ 153.43.753.54 4.33.64.14.1254.93.343.44.94.23.74.34.556.36.755.54.35.94.14.33.61554.95.75.24.552.93.83.6 $ar{\mathbf{\Sigma}}_{np}^{\mathrm{J}}$ 256.465.74.44.44.73 3.64 507.74.66.6 4.95.84.81.93.83.510012.86 6.34.94.66.21.22.92.5 M_{np} with $\boldsymbol{S} = (1/n)\boldsymbol{I}_p$ $\tau = 0$ $\tau = 0.3$ $\tau = 0.6$ $\hat{\mathbf{\Sigma}}_{np}$ 150100150d|n50100 501001505053.93.55.84.1 4.15.63.42.55.1 $ar{\mathbf{\Sigma}}_{np}^{ ext{P}}$ 153.55.45.254.44.45.63.64.2 $73_{8.3}$ 254.22.93.95.14.55.95.24.553.72.44.84.66.64.45.14.4 $\mathbf{6}$ 153.85.55.65.14.44.84.13 3.7 $ar{\Sigma}^{\mathrm{J}}_{np}$ 253.95.24.23 4.63.44.54.34.4 503.33.94.45.26.3 $\mathbf{6}$ 6.76.54.21002.22.92.88.7 6.16.38.8 7.97.5

Table E.14: Estimated sizes (in %) for the tests of H_0^* with $\mathcal{G} = \{\{1, \ldots, d\}\}$ performed at the nominal level 5%. Each entry is based on 1000 samples of size n in dimension d drawn from a t_4 copula with Kendall's tau matrix T is as in Eq. (17).

Statistics: E_{np} Euclidean norm-based statistic defined in Eq. (8); M_{np} supremum norm-based statistic defined in Eq. (9). Estimators: $\bar{\Sigma}_{np}^{P}$ structured plug-in estimator; $\bar{\Sigma}_{np}^{J}$ structured jack-knife estimator.

				E_{np} v	with $old S$ =	$\hat{\mathbf{\Sigma}}_{np}$				
			$\tau = 0$			au = 0.3	3	1	$\tau = 0.6$	6
$\mathbf{\hat{\Sigma}}_{np}$	d n	50	100	150	50	100	150	50	100	15(
	5	3.1	4.3	4.6	3.1	4.1	4.3	4.2	3.2	2.8
$ar{\mathbf{\Sigma}}_{np}^{ ext{P}}$	15	3.8	5.1	4.4	3.5	3.6	4.7	5.1	4.2	5.1
	25	3.7	4.7	5.5	4.2	3.4	3.1	4.3	3.7	ļ
	5	4.8	5.8	5.3	5.1	5	5.1	4.4	3.2	
	15	4.5	5.5	5	3.4	3	4.2	1.6	1.9	3.2
$ar{\mathbf{\Sigma}}_{np}^{\mathrm{J}}$	25	4.2	4.9	5.6	2.6	2.7	2.8	0.4	0.7	1.9
	50	2.9	5.4	5.1	1.5	2.1	2.8	0	0	0.3
	100	2.5	3.9	2.6	0.1	0.6	1.3	0	0	(
				M_{np} v	with $oldsymbol{S}$ =	$\hat{\mathbf{\Sigma}}_{np}$				
	5	3.4	4.6	4.3	3.7	7	4.1	5.3	4.1	4.0
$ar{\mathbf{\Sigma}}_{np}^{ ext{P}}$	15	3.7	5	4.2	5.6	5.2	5.5	4.8	5.1	4.
	25	3.1	4.2	4.7	5	5.6	3.9	5.7	5.3	5.
	5	4.1	5.3	4.9	4.6	6.9	4.5	4.8	4	4.4
	15	3.9	5.2	4.1	5.1	4.9	5.4	2.5	4.2	3.4
$ar{\mathbf{\Sigma}}^{\mathrm{J}}_{np}$	25	2.9	4.2	4.4	4.4	5.3	3.6	3.1	2.8	3.9
	50	2.8	4	4.9	3.4	4.1	4.4	5.4	4.2	4.5
	100	2.9	3.3	3.5	5.9	5.4	4.8	10.1	7.5	7.
				E_{np} wi	th $\boldsymbol{S}=($	$(1/n)I_{1}$	p			
			$\tau = 0$			$\tau = 0.3$	3		$\tau = 0.6$	5
$\mathbf{\hat{\Sigma}}_{np}$	d n	50	100	150	50	100	150	50	100	15
	5	3.3	4.2	4.4	4.1	4.8	4.2	4.9	3.9	3.5
$ar{\mathbf{\Sigma}}_{np}^{ ext{P}}$	15	3.8	5.2	4.8	2.9	4.7	5.2	4.2	3.6	5.5
	25	3.6	4.6	5.6	4.4	4.1	3.6	3.9	5.1	3.
	5	4.8	5.7	5	5.2	5.6	4.4	4.9	4.1	3.
	15	4.6	5.5	5.1	3.4	4.9	5.2	3.4	2.9	4.
$ar{\mathbf{\Sigma}}^{\mathrm{J}}_{np}$	25	3.9	4.9	5.6	4.4	3.7	3.4	1.9	3.8	2.
-	50	3.1	5.4	5	2.1	2.4	4.5	0.9	2	1.'
	100	2.9	3.9	2.8	1.9	3	4	0.8	1.8	2.4
				M_{np} wi	th $S =$	(1/n)I	p			
			$\tau = 0$			$\tau = 0.3$	3		r = 0.6	i -
$\hat{\mathbf{\Sigma}}_{np}$	d n	50	100	150	50	100	150	50	100	150
	5	3.5	4.7	4.2	4.4	6.5	4	5.2	4.8	4.3
$ar{\mathbf{\Sigma}}_{np}^{ ext{P}}$	15	3.8	5.3	4.1	5	4.3	5.7	7.1	5.3	5.9
-	25	3.2	4.2	4.6	764.2	6.4	4	6.4	5.7	ļ
	5	4	5.1	4.9	5.3	6.8	4	5.2	4.7	4.5
	15	3.7	5	4.1	4.3	4.1	5.9	5.3	4.6	5.4
$ar{\mathbf{\Sigma}}_{np}^{\mathrm{J}}$	25	3.2	4.3	4.6	5.6	6.4	4.1	4.8	4.4	4.8
	50	2.9	4	4.8	4.9	4.5	4.5	5.4	6.1	4.2
	100	2.9	3.3	4.1	6.6	3.9	5.6	8.6	9.4	7.8

Table E.15: Estimated sizes (in %) for the tests of H_0^* with $\mathcal{G} = \{\{1, \ldots, d\}\}$ performed at the nominal level 5%. Each entry is based on 1000 samples of size n in dimension d drawn from a Gumbel copula with Kendall's tau matrix T is as in Eq. (17).

Statistics: E_{np} Euclidean norm-based statistic defined in Eq. (8); M_{np} supremum norm-based statistic defined in Eq. (9). Estimators: $\bar{\Sigma}_{np}^{P}$ structured plug-in estimator; $\bar{\Sigma}_{np}^{J}$ structured jack-knife estimator.

 E_{np} with $\boldsymbol{S} = \hat{\boldsymbol{\Sigma}}_{np}$ $\tau = 0$ $\tau = 0.3$ $\tau = 0.6$ $\mathbf{\hat{\Sigma}}_{np}$ 5010015050100 15050100150d|n $\mathbf{5}$ 3.23.73.82.64.43.8 $ar{\mathbf{\Sigma}}_{np}^{ ext{P}}$ 4.1 153.84.664.83.72554.14.44.35.843.7 $\mathbf{5}$ 4.55.64.22.93.92.13.54.45.51.9151.5 $ar{\mathbf{\Sigma}}_{np}^{\mathrm{J}}$ 2.80.61.2253.33.81.4501.1 2.30 0 0.41.71.20 0 1000.30.40 M_{np} with S = $\hat{\mathbf{\Sigma}}_{np}$ 53.14.43.94.24.54 $ar{\mathbf{\Sigma}}_{np}^{ ext{P}}$ 153.34.94.14.14.43.8255.24.64.36.95.55.6 $\mathbf{5}$ 4.35.24 3.64.33.9152.94.63.72.73.53.1 $ar{\mathbf{\Sigma}}_{np}^{\mathrm{J}}$ 254.24.14.13.13.84.7504.24.65.94.66.44.51007.54.26.9108.6 6.9 E_{np} with $\boldsymbol{S} = (1/n)\boldsymbol{I}_p$ $\tau = 0$ $\tau = 0.3$ $\tau = 0.6$ $\mathbf{\hat{\Sigma}}_{np}$ d|n501001505010015050100150 $\mathbf{2}$ $\mathbf{5}$ 3.23.74.34.73.1 $ar{\mathbf{\Sigma}}_{np}^{ ext{P}}$ 153.74.65.23.44 4.75.44.24254.43.73.82.73.854.15.53.14 154.94.75.22.73.54.6 $ar{\mathbf{\Sigma}}_{np}^{\mathrm{J}}$ 256.24.33.62.92.63.4503.64 4.71.63.14.61003.84.14.90.92.12.8 M_{np} with $\boldsymbol{S} = (1/n)\boldsymbol{I}_p$ $\tau = 0$ $\tau = 0.3$ $\tau = 0.6$ $\mathbf{\hat{\Sigma}}_{np}$ 150100d|n501005010015050150 $\mathbf{5}$ 4.93.55.23.43.34.3 $ar{\mathbf{\Sigma}}_{np}^{ ext{P}}$ 153.7 4.53.54.75.55.275.8 255.34.86.35.3 $\mathbf{6}$ 54.35.53.14.94.1 3.83.7154.63.83.64.84.7 $ar{\mathbf{\Sigma}}_{np}^{\mathrm{J}}$ 255.75.24.64.15.54.7506.86.35.66.65.66.51009.75.56.29.29.27.2

Table E.16: Estimated sizes (in %) for the tests of H_0^* with $\mathcal{G} = \{\{1, \ldots, d\}\}$ performed at the nominal level 5%. Each entry is based on 1000 samples of size n in dimension d drawn from a Clayton copula with Kendall's tau matrix T is as in Eq. (17).

Statistics: E_{np} Euclidean norm-based statistic defined in Eq. (8); M_{np} supremum norm-based statistic defined in Eq. (9). Estimators: $\bar{\Sigma}_{np}^{P}$ structured plug-in estimator; $\bar{\Sigma}_{np}^{J}$ structured jack-knife estimator.

Table E.17: Estimated rejection rates (in %) of tests of H_0^* with $\mathcal{G} = \{\{1, \ldots, d\}\}$ performed at nominal level 5%. Each entry is based on 2500 $n \times d$ datasets drawn from a Normal copula with Kendall's tau matrix T_{Δ} in Eq. (19) (i) with $\Delta = 0.1$; T is as in Eq. (17).

		E_{np} v	with $oldsymbol{S}$	$= {f \hat{\Sigma}}_{np}$	for single	depart	ures (Δ	= 0.1		
			$\tau = 0$			$\tau = 0.3$	}		$\tau = 0.6$	<u>;</u>
$\mathbf{\hat{\Sigma}}_{np}$	d n	50	100	150	50	100	150	50	100	150
	5	6.6	9.2	16.1	7.6	19.4	30.5	22.9	63.6	87.4
$ar{\mathbf{\Sigma}}_{np}^{ ext{P}}$	15	5.2	6.2	7.4	6.2	7.9	12.2	10	24.7	43.8
	25	4.7	5.8	5.8	4.5	6.2	9.1	7.6	15.1	27.2
	5	9.9	11	17.8	11	22	32.5	22.9	62.6	87
	15	6.7	6.7	8	4.8	7	11.2	2.8	13.9	33.4
$ar{\mathbf{\Sigma}}_{np}^{\mathrm{J}}$	25	5.4	6.1	5.8	2.6	4.3	7.2	0.4	4.4	13.6
	50	3.9	4.8	4.9	0.9	2.1	3.1	0	0.4	1.8
	100	3.4	3	4.3	0.1	0.4	1.1	0	0	0
		M_{np}	with $oldsymbol{S}$	$= \hat{\mathbf{\Sigma}}_{np}$	for single	depart	ures (Δ	= 0.1)		
	5	6.8	10.6	18.2	9.4	21.9	36	30.7	76.8	93.6
$ar{\mathbf{\Sigma}}_{np}^{ ext{P}}$	15	4.3	6.5	8.5	6	13.6	23.4	21.8	67.8	91.2
	25	3.7	4.9	6.8	5.3	11	17.8	19	61.7	89.3
	5	8.8	11.8	19.3	10.8	23.6	37.4	29	75.6	93.3
	15	4.4	6.6	8.6	5.1	12.6	22.6	15.8	62.2	89.2
$ar{\mathbf{\Sigma}}_{np}^{\mathrm{J}}$	25	3.5	4.6	6.8	4	10	17	12.7	56.7	87.7
1	50	2.6	4.7	5.5	4	7	13	10.8	43.8	82.6
	100	2.3	3.8	4.3	4.2	5.6	9.9	8.2	37.7	74
		E_{np} wi	th $S =$	(1/n)	I_p for singl	le depa	rtures ($\Delta = 0.1)$		
			$\tau = 0$			$\tau = 0.3$	3		$\tau = 0.6$	5
$\mathbf{\hat{\Sigma}}_{np}$	d n	50	$\tau = 0$ 100	150	50	$\tau = 0.3$ 100	3 150	50	$\tau = 0.6$ 100	5 150
	$\frac{d n}{5}$	50 7.1		150 16.6						
$\hat{oldsymbol{\Sigma}}_{np}$ $ar{oldsymbol{\Sigma}}_{np}^{ ext{P}}$			100		50	100	150	50	100	150
	5	7.1	100 9.4	16.6	50 7.4	100 16.1	150 25.3	50 18.5	100 51.4	150 76.8
	5 15	$7.1 \\ 5.5$	100 9.4 6.2	$16.6 \\ 7.4$	50 7.4 4.2	100 16.1 5.8	150 25.3 6.5	50 18.5 5.6	100 51.4 7.9	150 76.8 12.8
$ar{oldsymbol{\Sigma}}_{np}^{ ext{P}}$	5 15 25	$7.1 \\ 5.5 \\ 4.8$	$ \begin{array}{r} 100 \\ 9.4 \\ 6.2 \\ 6 \end{array} $	$16.6 \\ 7.4 \\ 5.8$	50 7.4 4.2 4	$ \begin{array}{r} 100 \\ 16.1 \\ 5.8 \\ 4.6 \end{array} $	150 25.3 6.5 5.2		$ \begin{array}{r} 100 \\ 51.4 \\ 7.9 \\ 6.3 \end{array} $	150 76.8 12.8 7.5
	5 15 25 5	$7.1 \\ 5.5 \\ 4.8 \\ 9.4$	$ \begin{array}{r} 100 \\ 9.4 \\ 6.2 \\ 6 \\ 10.9 \end{array} $	16.6 7.4 5.8 17.7	50 7.4 4.2 4 9.6	100 16.1 5.8 4.6 17.6	150 25.3 6.5 5.2 26.2	50 18.5 5.6 4.3 17.1	100 51.4 7.9 6.3 49.2	150 76.8 12.8 7.5 75.8
$ar{oldsymbol{\Sigma}}_{np}^{ ext{P}}$	$5 \\ 15 \\ 25 \\ 5 \\ 15 \\ 25 \\ 50 \\ 50 \\ $	$7.1 \\ 5.5 \\ 4.8 \\ 9.4 \\ 6.7 \\ 5.4 \\ 4.1 \\$	$ \begin{array}{r} 100\\ 9.4\\ 6.2\\ 6\\ 10.9\\ 6.9\\ 6.1\\ 4.6\\ \end{array} $	$ \begin{array}{r} 16.6 \\ 7.4 \\ 5.8 \\ 17.7 \\ 7.8 \\ 6 \\ 4.7 \\ \end{array} $	50 7.4 4.2 4 9.6 4.7	$ \begin{array}{r} 100\\ 16.1\\ 5.8\\ 4.6\\ 17.6\\ 6.2\\ 4.3\\ 4.5\\ \end{array} $	$ \begin{array}{r} 150 \\ 25.3 \\ 6.5 \\ 5.2 \\ 26.2 \\ 6.7 \\ 5 \\ 3.8 \\ \end{array} $		100 51.4 7.9 6.3 49.2 5.6 4 1.7	150 76.8 12.8 7.5 75.8 10.2
$ar{oldsymbol{\Sigma}}_{np}^{ ext{P}}$	$5 \\ 15 \\ 25 \\ - \\ 5 \\ 15 \\ 25 \\ - \\ 25 \\ - \\ - \\ - \\ - \\ - \\ - \\ - \\ - \\ - \\ $	$7.1 \\ 5.5 \\ 4.8 \\ 9.4 \\ 6.7 \\ 5.4 \\ $	$ \begin{array}{r} 100 \\ 9.4 \\ 6.2 \\ 6 \\ 10.9 \\ 6.9 \\ 6.1 \\ \end{array} $	$ \begin{array}{r} 16.6 \\ 7.4 \\ 5.8 \\ 17.7 \\ 7.8 \\ 6 \end{array} $	50 7.4 4.2 4 9.6 4.7 4.1	100 16.1 5.8 4.6 17.6 6.2 4.3	$ \begin{array}{r} 150 \\ 25.3 \\ 6.5 \\ 5.2 \\ 26.2 \\ 6.7 \\ 5 \end{array} $	50 18.5 5.6 4.3 17.1 3.1 1.8	100 51.4 7.9 6.3 49.2 5.6 4	150 76.8 12.8 7.5 75.8 10.2 5
$ar{oldsymbol{\Sigma}}_{np}^{ ext{P}}$	$5 \\ 15 \\ 25 \\ 5 \\ 15 \\ 25 \\ 50 \\ 50 \\ $	$7.1 \\ 5.5 \\ 4.8 \\ 9.4 \\ 6.7 \\ 5.4 \\ 4.1 \\ 3.5 \\ $	$ \begin{array}{r} 100\\ 9.4\\ 6.2\\ 6\\ 10.9\\ 6.9\\ 6.1\\ 4.6\\ 3.1\\ \end{array} $	$ \begin{array}{r} 16.6 \\ 7.4 \\ 5.8 \\ 17.7 \\ 7.8 \\ 6 \\ 4.7 \\ 4.4 \\ \end{array} $	50 7.4 4.2 4 9.6 4.7 4.1 3.6 $ $	$ \begin{array}{r} 100\\ 16.1\\ 5.8\\ 4.6\\ 17.6\\ 6.2\\ 4.3\\ 4.5\\ 3.8\\ \end{array} $	$ \begin{array}{r} 150\\ 25.3\\ 6.5\\ 5.2\\ 26.2\\ 6.7\\ 5\\ 3.8\\ 3.2\\ \end{array} $		100 51.4 7.9 6.3 49.2 5.6 4 1.7	150 76.8 12.8 7.5 75.8 10.2 5 2.4
$ar{oldsymbol{\Sigma}}_{np}^{ ext{P}}$	$5 \\ 15 \\ 25 \\ 5 \\ 15 \\ 25 \\ 50 \\ 50 \\ $	$7.1 \\ 5.5 \\ 4.8 \\ 9.4 \\ 6.7 \\ 5.4 \\ 4.1 \\ 3.5 \\ $	$ \begin{array}{r} 100\\ 9.4\\ 6.2\\ 6\\ 10.9\\ 6.9\\ 6.1\\ 4.6\\ 3.1\\ \end{array} $	$16.6 \\ 7.4 \\ 5.8 \\ 17.7 \\ 7.8 \\ 6 \\ 4.7 \\ 4.4 \\ (1/n).$	50 7.4 4.2 4 9.6 4.7 4.1 3.6 2.4 $ $	$ \begin{array}{r} 100\\ 16.1\\ 5.8\\ 4.6\\ 17.6\\ 6.2\\ 4.3\\ 4.5\\ 3.8\\ \end{array} $	150 25.3 6.5 5.2 26.2 6.7 5 3.8 3.2 rtures (100 51.4 7.9 6.3 49.2 5.6 4 1.7	$ \begin{array}{r} 150 \\ 76.8 \\ 12.8 \\ 7.5 \\ 75.8 \\ 10.2 \\ 5 \\ 2.4 \\ 1.9 \\ \end{array} $
$ar{oldsymbol{\Sigma}}_{np}^{ ext{P}}$	$5 \\ 15 \\ 25 \\ 5 \\ 15 \\ 25 \\ 50 \\ 50 \\ $	$7.1 \\ 5.5 \\ 4.8 \\ 9.4 \\ 6.7 \\ 5.4 \\ 4.1 \\ 3.5 \\ $	$ \begin{array}{r} 100 \\ 9.4 \\ 6.2 \\ 6 \\ 10.9 \\ 6.9 \\ 6.1 \\ 4.6 \\ 3.1 \\ \text{ith } S = \end{array} $	$16.6 \\ 7.4 \\ 5.8 \\ 17.7 \\ 7.8 \\ 6 \\ 4.7 \\ 4.4 \\ (1/n).$	50 7.4 4.2 4 9.6 4.7 4.1 3.6 2.4 $ $	$ \begin{array}{r} 100 \\ 16.1 \\ 5.8 \\ 4.6 \\ 17.6 \\ 6.2 \\ 4.3 \\ 4.5 \\ 3.8 \\ le depa $	150 25.3 6.5 5.2 26.2 6.7 5 3.8 3.2 rtures ($ \begin{array}{r} 100 \\ 51.4 \\ 7.9 \\ 6.3 \\ 49.2 \\ 5.6 \\ 4 \\ 1.7 \\ 0.9 \\ \end{array} $	$ \begin{array}{r} 150 \\ 76.8 \\ 12.8 \\ 7.5 \\ 75.8 \\ 10.2 \\ 5 \\ 2.4 \\ 1.9 \\ \end{array} $
$ar{oldsymbol{\Sigma}}_{np}^{ ext{P}}$ $ar{oldsymbol{\Sigma}}_{np}^{ ext{J}}$	5 15 25 5 15 25 50 100 100	7.1 5.5 4.8 9.4 6.7 5.4 4.1 3.5 M_{np} wi	$ \begin{array}{r} 100 \\ 9.4 \\ 6.2 \\ 6 \\ 10.9 \\ 6.9 \\ 6.1 \\ 4.6 \\ 3.1 \\ \text{ith } \mathbf{S} = \\ \overline{\tau = 0} \end{array} $	$ \begin{array}{c} 16.6 \\ 7.4 \\ 5.8 \\ 17.7 \\ 7.8 \\ 6 \\ 4.7 \\ 4.4 \\ \hline (1/n) \\ \end{array} $		$ \begin{array}{r} 100 \\ 16.1 \\ 5.8 \\ 4.6 \\ 17.6 \\ 6.2 \\ 4.3 \\ 4.5 \\ 3.8 \\ le depa \\ \tau = 0.3 \end{array} $	150 25.3 6.5 5.2 26.2 6.7 5 3.8 3.2 rtures ($ \begin{array}{r} 100 \\ 51.4 \\ 7.9 \\ 6.3 \\ 49.2 \\ 5.6 \\ 4 \\ 1.7 \\ 0.9 \\ \tau = 0.6 \end{array} $	150 76.8 12.8 7.5 75.8 10.2 5 2.4 1.9
$ar{oldsymbol{\Sigma}}_{np}^{ ext{P}}$ $ar{oldsymbol{\Sigma}}_{np}^{ ext{J}}$	5 15 25 5 15 25 5 15 25 50 100 d n	$7.1 \\ 5.5 \\ 4.8 \\ 9.4 \\ 6.7 \\ 5.4 \\ 4.1 \\ 3.5 \\ M_{np} $ wi	$ \begin{array}{r} 100 \\ 9.4 \\ 6.2 \\ 6 \\ 10.9 \\ 6.9 \\ 6.1 \\ 4.6 \\ 3.1 \\ \text{ith } \mathbf{S} = \\ \overline{\tau = 0} \\ 100 \end{array} $	$ \begin{array}{r} 16.6 \\ 7.4 \\ 5.8 \\ 17.7 \\ 7.8 \\ 6 \\ 4.7 \\ 4.4 \\ \hline (1/n) \\ \hline 150 \\ \end{array} $		$ \begin{array}{r} 100 \\ 16.1 \\ 5.8 \\ 4.6 \\ 17.6 \\ 6.2 \\ 4.3 \\ 4.5 \\ 3.8 \\ le depa \\ \tau = 0.3 \\ 100 \end{array} $	$ \begin{array}{r} 150 \\ 25.3 \\ 6.5 \\ 5.2 \\ 26.2 \\ 6.7 \\ 5 \\ 3.8 \\ 3.2 \\ rtures (3 \\ 150 \\ \end{array} $		$ \begin{array}{r} 100 \\ 51.4 \\ 7.9 \\ 6.3 \\ 49.2 \\ 5.6 \\ 4 \\ 1.7 \\ 0.9 \\ \hline \tau = 0.6 \\ 100 \end{array} $	150 76.8 12.8 7.5 75.8 10.2 5 2.4 1.9
$ar{\mathbf{\Sigma}}_{np}^{ ext{P}}$	$5 \\ 15 \\ 25 \\ 5 \\ 15 \\ 25 \\ 50 \\ 100 \\ d n \\ 5$	$7.1 \\ 5.5 \\ 4.8 \\ 9.4 \\ 6.7 \\ 5.4 \\ 4.1 \\ 3.5 \\ M_{np} $ with the set of th	$ \begin{array}{r} 100 \\ 9.4 \\ 6.2 \\ 6 \\ 10.9 \\ 6.9 \\ 6.1 \\ 4.6 \\ 3.1 \\ \hline 14.6 \\ 3.1 \\ \hline \tau = 0 \\ 100 \\ 10.8 \\ \end{array} $	$ \begin{array}{c} 16.6 \\ 7.4 \\ 5.8 \\ 17.7 \\ 7.8 \\ 6 \\ 4.7 \\ 4.4 \\ \hline (1/n) \\ \hline 150 \\ 18.3 \\ \end{array} $		$ \begin{array}{r} 100 \\ 16.1 \\ 5.8 \\ 4.6 \\ 17.6 \\ 6.2 \\ 4.3 \\ 4.5 \\ 3.8 \\ le depa \\ \tau = 0.3 \\ 100 \\ 20.2 \end{array} $	150 25.3 6.5 5.2 26.2 6.7 5 3.2 rtures (3 150 31.9		$ \begin{array}{r} 100 \\ 51.4 \\ 7.9 \\ 6.3 \\ 49.2 \\ 5.6 \\ 4 \\ 1.7 \\ 0.9 \\ \hline \tau = 0.6 \\ 100 \\ 69.8 \\ \end{array} $	150 76.8 12.8 7.5 75.8 10.2 5 2.4 1.9 5 150 89.4
$ar{oldsymbol{\Sigma}}_{np}^{ ext{P}}$ $ar{oldsymbol{\Sigma}}_{np}^{ ext{J}}$	5 15 25 5 15 25 50 100 $ d n 5 15 15 $	$7.1 \\ 5.5 \\ 4.8 \\ 9.4 \\ 6.7 \\ 5.4 \\ 4.1 \\ 3.5 \\ M_{np} \text{ with } $	$ \begin{array}{r} 100 \\ 9.4 \\ 6.2 \\ 6 \\ 10.9 \\ 6.9 \\ 6.1 \\ 4.6 \\ 3.1 \\ \hline th S = \\ \overline{\tau = 0} \\ 100 \\ 10.8 \\ 6.6 \\ \end{array} $	$ \begin{array}{c} 16.6 \\ 7.4 \\ 5.8 \\ 17.7 \\ 7.8 \\ 6 \\ 4.7 \\ 4.4 \\ \hline (1/n) \\ \hline 150 \\ 18.3 \\ 8.6 \\ \end{array} $		$ \begin{array}{r} 100 \\ 16.1 \\ 5.8 \\ 4.6 \\ 17.6 \\ 6.2 \\ 4.3 \\ 4.5 \\ 3.8 \\ \hline 1e depa \\ \tau = 0.3 \\ 100 \\ 20.2 \\ 8 \end{array} $	150 25.3 6.5 5.2 26.2 6.7 5 3.8 3.2 rtures (3 150 31.9 13.7		$ \begin{array}{r} 100 \\ 51.4 \\ 7.9 \\ 6.3 \\ 49.2 \\ 5.6 \\ 4 \\ 1.7 \\ 0.9 \\ \hline \tau = 0.6 \\ 100 \\ 69.8 \\ 36.4 \\ \end{array} $	150 76.8 12.8 7.5 75.8 10.2 5 2.4 1.9 5 150 89.4 70
$ar{oldsymbol{\Sigma}}_{np}^{ ext{P}}$ $ar{oldsymbol{\Sigma}}_{np}^{ ext{J}}$ $ar{oldsymbol{\Sigma}}_{np}$ $ar{oldsymbol{\Sigma}}_{np}^{ ext{P}}$	$5 \\ 15 \\ 25 \\ 5 \\ 15 \\ 25 \\ 50 \\ 100 \\ \\ \\ d n \\ \\ 5 \\ 15 \\ 25 \\ 5 \\ 15 \\ 15 \\ \\ 15 \\ \\ 15 \\ 15$	7.1 5.5 4.8 9.4 6.7 5.4 4.1 3.5 $M_{np} \text{ with } 50$ 7 4.4 3.5 8.6 4.6	$ \begin{array}{r} 100 \\ 9.4 \\ 6.2 \\ 6 \\ 10.9 \\ 6.9 \\ 6.1 \\ 4.6 \\ 3.1 \\ \hline th S = \\ \hline \tau = 0 \\ \hline 100 \\ 10.8 \\ 6.6 \\ 4.7 \\ \end{array} $	$ \begin{array}{c} 16.6 \\ 7.4 \\ 5.8 \\ 17.7 \\ 7.8 \\ 6 \\ 4.7 \\ 4.4 \\ \hline (1/n) \\ \hline 150 \\ 18.3 \\ 8.6 \\ 6.8 \\ \end{array} $		$ \begin{array}{r} 100 \\ 16.1 \\ 5.8 \\ 4.6 \\ 17.6 \\ 6.2 \\ 4.3 \\ 4.5 \\ 3.8 \\ le depa \\ \tau = 0.3 \\ 100 \\ 20.2 \\ 8 \\ 6.4 \\ \end{array} $	150 25.3 6.5 5.2 26.2 6.7 5 3.8 3.2 rtures (3 150 31.9 13.7 8.5		$ \begin{array}{r} 100 \\ 51.4 \\ 7.9 \\ 6.3 \\ 49.2 \\ 5.6 \\ 4 \\ 1.7 \\ 0.9 \\ \end{array} $ $ \begin{array}{r} \tau = 0.6 \\ 100 \\ 69.8 \\ 36.4 \\ 28.5 \\ \end{array} $	150 76.8 12.8 7.5 75.8 10.2 5 2.4 1.9 5 150 89.4 70 58.8
$ar{oldsymbol{\Sigma}}_{np}^{ ext{P}}$ $ar{oldsymbol{\Sigma}}_{np}^{ ext{J}}$	$ \begin{array}{r} 5 \\ 15 \\ 25 \\ 5 \\ 15 \\ 25 \\ 50 \\ 100 \\ \\ \\ d n \\ 5 \\ 15 \\ 25 \\ 5 \\ 5 \\ 5 $	7.1 5.5 4.8 9.4 6.7 5.4 4.1 3.5 $M_{np} \text{ with } 50$ 7 4.4 3.5 8.6	$ \begin{array}{r} 100 \\ 9.4 \\ 6.2 \\ 6 \\ 10.9 \\ 6.9 \\ 6.1 \\ 4.6 \\ 3.1 \\ \hline th S = \\ \hline \tau = 0 \\ \hline 100 \\ 10.8 \\ 6.6 \\ 4.7 \\ 12 \end{array} $	$ \begin{array}{c} 16.6 \\ 7.4 \\ 5.8 \\ 17.7 \\ 7.8 \\ 6 \\ 4.7 \\ 4.4 \\ (1/n) \\ \hline 150 \\ 18.3 \\ 8.6 \\ 6.8 \\ 18.9 \\ \end{array} $		$ \begin{array}{r} 100 \\ 16.1 \\ 5.8 \\ 4.6 \\ 17.6 \\ 6.2 \\ 4.3 \\ 4.5 \\ 3.8 \\ le depa \\ \tau = 0.3 \\ 100 \\ 20.2 \\ 8 \\ 6.4 \\ 20.9 \\ \end{array} $	150 25.3 6.5 5.2 26.2 6.7 5 3.8 3.2 rtures (3 150 31.9 13.7 8.5 32.6		$ \begin{array}{r} 100 \\ 51.4 \\ 7.9 \\ 6.3 \\ 49.2 \\ 5.6 \\ 4 \\ 1.7 \\ 0.9 \\ \end{array} $ $ \begin{array}{r} \tau = 0.6 \\ 100 \\ 69.8 \\ 36.4 \\ 28.5 \\ 68.2 \\ \end{array} $	150 76.8 12.8 7.5 75.8 10.2 5 2.4 1.9 5 150 89.4 70 58.8 88.9
$ar{oldsymbol{\Sigma}}_{np}^{ ext{P}} \ ar{oldsymbol{\Sigma}}_{np}^{ ext{J}} \ ar{oldsymbol{\Sigma}}_{np}^{ ext{J}} \ ar{oldsymbol{\Sigma}}_{np}^{ ext{P}} \ ar{oldsymbol{\Sigma}}_{np}^{ ext{P}}$	$5 \\ 15 \\ 25 \\ 5 \\ 15 \\ 25 \\ 50 \\ 100 \\ \\ \\ d n \\ \\ 5 \\ 15 \\ 25 \\ 5 \\ 15 \\ 15 \\ \\ 15 \\ \\ 15 \\ 15$	7.1 5.5 4.8 9.4 6.7 5.4 4.1 3.5 $M_{np} \text{ with } 50$ 7 4.4 3.5 8.6 4.6	$ \begin{array}{r} 100 \\ 9.4 \\ 6.2 \\ 6 \\ 10.9 \\ 6.9 \\ 6.1 \\ 4.6 \\ 3.1 \\ \hline 1 \\ th S = \\ \overline{\tau = 0} \\ \hline 100 \\ 10.8 \\ 6.6 \\ 4.7 \\ 12 \\ 6.6 \\ \end{array} $	$ \begin{array}{c} 16.6 \\ 7.4 \\ 5.8 \\ 17.7 \\ 7.8 \\ 6 \\ 4.7 \\ 4.4 \\ (1/n) \\ \hline 150 \\ 18.3 \\ 8.6 \\ 6.8 \\ 18.9 \\ 8.7 \\ \end{array} $		$ \begin{array}{r} 100 \\ 16.1 \\ 5.8 \\ 4.6 \\ 17.6 \\ 6.2 \\ 4.3 \\ 4.5 \\ 3.8 \\ e depa \\ \tau = 0.3 \\ 100 \\ 20.2 \\ 8 \\ 6.4 \\ 20.9 \\ 7.8 \\ \end{array} $	150 25.3 6.5 5.2 26.2 6.7 5 3.8 3.2 rtures (3 150 31.9 13.7 8.5 32.6 13.2		$\begin{array}{c} 100\\ \hline 51.4\\ 7.9\\ 6.3\\ 49.2\\ 5.6\\ 4\\ 1.7\\ 0.9\\ \hline \\ \tau = 0.6\\ \hline 100\\ \hline 69.8\\ 36.4\\ 28.5\\ \hline 68.2\\ 32.1\\ \end{array}$	150 76.8 12.8 7.5 75.8 10.2 5 2.4 1.9 5 150 89.4 70 58.8 88.9 67.3

Statistics: E_{np} Euclidean norm-based statistic defined in Eq. (8); M_{np} supremum norm-based statistic defined in Eq. (9). Estimators: $\bar{\Sigma}_{np}^{P}$ structured plug-in estimator; $\bar{\Sigma}_{np}^{J}$ structured jack-knife estimator.

Table E.18: Estimated rejection rates (in %) of tests of H_0^* with $\mathcal{G} = \{\{1, \ldots, d\}\}$ performed at nominal level 5%. Each entry is based on 1000 $n \times d$ datasets drawn from a t_4 copula with Kendall's tau matrix T_{Δ} in Eq. (19) (i) with $\Delta = 0.1$; T is as in Eq. (17).

		E_{np} w	with $oldsymbol{S}$ =	$= \hat{\mathbf{\Sigma}}_{np} \; \mathrm{f}$	or single o	lepartu	$\operatorname{tres}(\Delta$	= 0.1)		
			$\tau = 0$			$\tau = 0.3$	5		$\tau = 0.6$;
${f \hat{\Sigma}}_{np}$	d n	50	100	150	50	100	150	50	100	150
	5	5.9	8.1	12.6	7.6	15.4	24.2	16.3	46.9	73.5
$ar{\mathbf{\Sigma}}_{np}^{ ext{P}}$	15	5.2	4.4	6	4.1	6.5	9.6	9.1	17.1	30.8
	25	3.4	5	5.2	4.7	7.2	6.9	6.1	11.5	18.8
	5	9.4	10.5	15	10.3	17.3	26.4	17.6	48.6	73.5
	15	7.3	6.6	7.2	4.7	6.6	9.8	4.8	11.8	25.4
$ar{\mathbf{\Sigma}}_{np}^{\mathrm{J}}$	25	6.6	5.8	6.5	5.1	7	6.5	1.6	5.2	11
	50 100	6.6	8.5	6.3	3.2	4.2	4.7	0.2	0.7	2.5
	100	14.1	8.4	8	1	1.8	3.6	0	0.1	0.3
		M_{np} v	with \boldsymbol{S}	$= \hat{\Sigma}_{np}$ f	for single	departu	$\operatorname{tres} (\Delta$	= 0.1)		
- D	5	5.8	10	15.1	6.4	18.1	30.7	20.9	58.6	83.7
$ar{\mathbf{\Sigma}}_{np}^{ ext{P}}$	15	3.8	6.2	7.4	5.2	8.6	15	14.9	45.4	76.3
	25	3.7	4.6	4.7	5	8.8	12.9	12.7	39.7	68.1
	5	8.4	11.1	16.2	8.9	19.2	32	21	58.4	84.1
- 1	15	4.2	6.5	7.5	5.1	8.7	14.7	12.6	43.1	74.6
$ar{\mathbf{\Sigma}}_{np}^{\mathrm{J}}$	25	3.9	4.7	4.9	5.1	8.4	12.6	8.7	37	66.5
	50	2.6	5.4	4.8	4.2	7.7	10.1	8.4	30	61
	100	2.2	3.1	4	6.2	4.5	6.2	10.5	24.1	52.4
		E_{np} wit	$\mathbf{h} \ \boldsymbol{S} =$	$(1/n)\boldsymbol{I}_p$	for single	e depar	tures (\angle	$\Delta = 0.1)$		
								,		
			$\tau = 0$			$\tau = 0.3$	}		$\tau = 0.6$;
$\hat{\mathbf{\Sigma}}_{np}$	d n	50	$\tau = 0$ 100	150	50		150		au = 0.6	150
	5	50 6.7				$\tau = 0.3$				
$rac{\hat{oldsymbol{\Sigma}}_{np}}{ar{oldsymbol{\Sigma}}_{np}^{ ext{P}}}$	5 15	$6.7 \\ 5.8$	100 8.5 4.4	150 12.8 6.4	50 6.7 3.6	$ au = 0.3$ $ \frac{100}{ ext{13.5}}$	150 18.3 5.7	50 11.8 4.3	100 34.8 6.5	150 62.5 9.6
	5	6.7	100 8.5	150 12.8	50 6.7	$\tau = 0.3$ 100 13.5	150 18.3	50 11.8	100 34.8	150 62.5
	5 15	$6.7 \\ 5.8$	100 8.5 4.4	150 12.8 6.4	50 6.7 3.6	$ au = 0.3$ $ \frac{100}{ ext{13.5}}$	150 18.3 5.7	50 11.8 4.3	100 34.8 6.5	150 62.5 9.6
$ar{oldsymbol{\Sigma}}_{np}^{ ext{P}}$	$5 \\ 15 \\ 25 \\ 5 \\ 15$	$ \begin{array}{r} 6.7 \\ 5.8 \\ 3.5 \\ 9.7 \\ 7.7 \\ \end{array} $	100 8.5 4.4 5 10.6 6.2	150 12.8 6.4 5.3 14.3 6.9 $ 6.9 $	$50 \\ 6.7 \\ 3.6 \\ 5.2 \\ 9.8 \\ 4.8 \\$	$\tau = 0.3$ 100 13.5 4.4 6.2 16.2 5.3	150 18.3 5.7 6 20.9 6.2		$ 100 \\ 34.8 \\ 6.5 \\ 5.2 \\ 34.6 \\ 5.7 \\ $	150 62.5 9.6 6.9 62.6 9.1
	$5 \\ 15 \\ 25 \\ 5 \\ 15 \\ 25 \\ 25$	$ \begin{array}{r} 6.7 \\ 5.8 \\ 3.5 \\ 9.7 \\ 7.7 \\ 6.6 \\ \end{array} $	$ \begin{array}{r} 100 \\ 8.5 \\ 4.4 \\ 5 \\ 10.6 \\ 6.2 \\ 5.8 \\ \end{array} $	150 12.8 6.4 5.3 14.3 6.9 6.8	50 6.7 3.6 5.2 9.8 4.8 6.2	$ \tau = 0.3 100 13.5 4.4 6.2 16.2 5.3 6.8 $	150 18.3 5.7 6 20.9 6.2 6.5	50 11.8 4.3 3.6 13.5 3.7 2.2	100 34.8 6.5 5.2 34.6 5.7 4.3	$ \begin{array}{c} 150\\ 62.5\\ 9.6\\ 6.9\\ 62.6\\ 9.1\\ 5.6\\ \end{array} $
$ar{oldsymbol{\Sigma}}_{np}^{ ext{P}}$	$5 \\ 15 \\ 25 \\ 5 \\ 15 \\ 25 \\ 50 \\ 50 \\ $	$ \begin{array}{c} 6.7 \\ 5.8 \\ 3.5 \\ 9.7 \\ 7.7 \\ 6.6 \\ 6.6 \\ \end{array} $	100 8.5 4.4 5 10.6 6.2 5.8 8.4	$ \begin{array}{r} 150 \\ 12.8 \\ 6.4 \\ 5.3 \\ 14.3 \\ 6.9 \\ 6.8 \\ 6.1 \\ \end{array} $	$50 \\ 6.7 \\ 3.6 \\ 5.2 \\ 9.8 \\ 4.8 \\ 6.2 \\ 4.7 \\ 0.4 \\$	$ \tau = 0.3 100 13.5 4.4 6.2 16.2 5.3 6.8 3.9 $	150 18.3 5.7 6 20.9 6.2 6.5 6.1 $ 6.1 $	50 11.8 4.3 3.6 13.5 3.7 2.2 1.8	$ \begin{array}{r} 100 \\ 34.8 \\ 6.5 \\ 5.2 \\ 34.6 \\ 5.7 \\ 4.3 \\ 2.1 \\ \end{array} $	$ \begin{array}{c} 150\\ 62.5\\ 9.6\\ 6.9\\ 62.6\\ 9.1\\ 5.6\\ 3.8\\ \end{array} $
$ar{oldsymbol{\Sigma}}_{np}^{ ext{P}}$	$5 \\ 15 \\ 25 \\ 5 \\ 15 \\ 25 \\ 25$	$ \begin{array}{c} 6.7 \\ 5.8 \\ 3.5 \\ 9.7 \\ 7.7 \\ 6.6 \\ 6.6 \\ 14.4 \\ \end{array} $	$ \begin{array}{r} 100 \\ 8.5 \\ 4.4 \\ 5 \\ 10.6 \\ 6.2 \\ 5.8 \\ 8.4 \\ 8.4 \\ 8.4 \\ \end{array} $	$ \begin{array}{r} 150 \\ 12.8 \\ 6.4 \\ 5.3 \\ 14.3 \\ 6.9 \\ 6.8 \\ 6.1 \\ 8 \end{array} $	$50 \\ 6.7 \\ 3.6 \\ 5.2 \\ 9.8 \\ 4.8 \\ 6.2 \\ 4.7 \\ 4.2 \\ 0.4 \\$	$\begin{aligned} \tau &= 0.3\\ \hline 100\\ 13.5\\ 4.4\\ 6.2\\ \hline 16.2\\ 5.3\\ 6.8\\ 3.9\\ 3.9\\ \hline 3.9 \end{aligned}$	$ \begin{array}{r} 150 \\ 18.3 \\ 5.7 \\ 6 \\ 20.9 \\ 6.2 \\ 6.5 \\ 6.1 \\ 6 \\ \end{array} $		100 34.8 6.5 5.2 34.6 5.7 4.3	$ \begin{array}{c} 150\\ 62.5\\ 9.6\\ 6.9\\ 62.6\\ 9.1\\ 5.6\\ \end{array} $
$ar{oldsymbol{\Sigma}}_{np}^{ ext{P}}$	$5 \\ 15 \\ 25 \\ 5 \\ 15 \\ 25 \\ 50 \\ 50 \\ $	$ \begin{array}{c} 6.7 \\ 5.8 \\ 3.5 \\ 9.7 \\ 7.7 \\ 6.6 \\ 6.6 \\ 14.4 \\ \end{array} $	$ \begin{array}{r} 100 \\ 8.5 \\ 4.4 \\ 5 \\ 10.6 \\ 6.2 \\ 5.8 \\ 8.4 \\ 8.4 \\ 8.4 \\ th S = \end{array} $	$ \begin{array}{r} 150 \\ 12.8 \\ 6.4 \\ 5.3 \\ 14.3 \\ 6.9 \\ 6.8 \\ 6.1 \\ 8 \end{array} $	50 6.7 3.6 5.2 9.8 4.8 6.2 4.7 4.2 o for single	$\tau = 0.3$ 100 13.5 4.4 6.2 16.2 5.3 6.8 3.9 3.9 e depar	150 18.3 5.7 6 20.9 6.2 6.5 6.1 6 tures (2		$ \begin{array}{r} 100\\ 34.8\\ 6.5\\ 5.2\\ 34.6\\ 5.7\\ 4.3\\ 2.1\\ 2.8\\ \end{array} $	$ \begin{array}{c} 150\\ 62.5\\ 9.6\\ 6.9\\ 62.6\\ 9.1\\ 5.6\\ 3.8\\ 3.2\\ \end{array} $
$ar{oldsymbol{\Sigma}}_{np}^{ ext{P}}$ $ar{oldsymbol{\Sigma}}_{np}^{ ext{J}}$	5 15 25 5 15 25 50 100	$ \begin{array}{c} 6.7 \\ 5.8 \\ 3.5 \\ 9.7 \\ 7.7 \\ 6.6 \\ 6.6 \\ 14.4 \\ M_{np} \text{ with} \end{array} $	$ \begin{array}{r} 100 \\ 8.5 \\ 4.4 \\ 5 \\ 10.6 \\ 6.2 \\ 5.8 \\ 8.4 \\ 8.4 \\ 8.4 \\ th S = \\ \tau = 0 \end{array} $	$ \begin{array}{r} 150 \\ 12.8 \\ 6.4 \\ 5.3 \\ 14.3 \\ 6.9 \\ 6.8 \\ 6.1 \\ 8 \\ (1/n)I_{I_{I_{I_{I_{I_{I_{I_{I_{I_{I_{I_{I_{I$	50 6.7 3.6 5.2 9.8 4.8 6.2 4.7 4.2 , for single	$\tau = 0.3$ 100 13.5 4.4 6.2 16.2 5.3 6.8 3.9 3.9 e depar $\tau = 0.3$	150 18.3 5.7 6 20.9 6.2 6.5 6.1 6 tures (2		$ \begin{array}{r} 100 \\ 34.8 \\ 6.5 \\ 5.2 \\ 34.6 \\ 5.7 \\ 4.3 \\ 2.1 \\ 2.8 \\ \tau = 0.6 \end{array} $	150 62.5 9.6 6.9 62.6 9.1 5.6 3.8 3.2
$ar{oldsymbol{\Sigma}}_{np}^{ ext{P}}$	$ \frac{5}{15} \\ \frac{25}{5} \\ \frac{15}{25} \\ \frac{25}{50} \\ 100 $	$ \begin{array}{r} 6.7 \\ 5.8 \\ 3.5 \\ 9.7 \\ 7.7 \\ 6.6 \\ 6.6 \\ 14.4 \\ M_{np} \text{ with} \\ \hline 50 \\ \end{array} $	$ \begin{array}{r} 100 \\ 8.5 \\ 4.4 \\ 5 \\ 10.6 \\ 6.2 \\ 5.8 \\ 8.4 \\ 8.4 \\ th S = \\ \tau = 0 \\ 100 \end{array} $	$ \begin{array}{r} 150 \\ 12.8 \\ 6.4 \\ 5.3 \\ 14.3 \\ 6.9 \\ 6.8 \\ 6.1 \\ 8 \\ (1/n)I_{I} \end{array} $	50 6.7 3.6 5.2 9.8 4.8 6.2 4.7 4.2 0 for single 50	$\begin{aligned} \tau &= 0.3 \\ \hline 100 \\ 13.5 \\ 4.4 \\ 6.2 \\ \hline 16.2 \\ 5.3 \\ 6.8 \\ 3.9 \\ 3.9 \\ \hline 3.9 \\ e \text{ depar} \\ \tau &= 0.3 \\ \hline 100 \end{aligned}$	$ \begin{array}{r} 150 \\ 18.3 \\ 5.7 \\ 6 \\ 20.9 \\ 6.2 \\ 6.5 \\ 6.1 \\ 6 \\ \hline ctures (2 \\ 3 \\ 150 \\ \hline 150 \\ 150 \\ 150 \\ 150 \\ 150 \\ 150 \\ 150 \\ 150 \\ 150 \\ 150 \\ 150 \\ 150 \\ 150 \\ 150 \\ 150 \\ 150 \\ 150 \\ $		$ \begin{array}{r} 100 \\ 34.8 \\ 6.5 \\ 5.2 \\ 34.6 \\ 5.7 \\ 4.3 \\ 2.1 \\ 2.8 \\ \hline \tau = 0.6 \\ 100 \end{array} $	150 62.5 9.6 6.9 62.6 9.1 5.6 3.8 3.2 5 150
$ar{oldsymbol{\Sigma}}_{np}^{ ext{P}}$ $ar{oldsymbol{\Sigma}}_{np}^{ ext{J}}$ $ar{oldsymbol{\Sigma}}_{np}$	5 15 25 5 15 25 5 15 25 50 100 $d n$ 5	$ \begin{array}{r} 6.7 \\ 5.8 \\ 3.5 \\ 9.7 \\ 7.7 \\ 6.6 \\ 6.6 \\ 14.4 \\ M_{np} \text{ wir} \\ \hline 50 \\ 6.2 \\ \end{array} $	$ \begin{array}{r} 100 \\ 8.5 \\ 4.4 \\ 5 \\ 10.6 \\ 6.2 \\ 5.8 \\ 8.4 \\ 8.4 \\ th S = \\ \tau = 0 \\ 100 \\ 100 \\ $	$ \begin{array}{r} 150 \\ 12.8 \\ 6.4 \\ 5.3 \\ 14.3 \\ 6.9 \\ 6.8 \\ 6.1 \\ 8 \\ (1/n)I_{I_{p}} \\ \hline 150 \\ 15.2 \\ \hline 15.2 \end{array} $	50 6.7 3.6 5.2 9.8 4.8 6.2 4.7 4.2 0, for single 50 6.4	$\tau = 0.3$ 100 13.5 4.4 6.2 16.2 5.3 6.8 3.9 3.9 e depar $\tau = 0.3$ 100 16.2	$ \begin{array}{r} 150 \\ 18.3 \\ 5.7 \\ 6 \\ 20.9 \\ 6.2 \\ 6.5 \\ 6.1 \\ 6 \\ \hline ctures (2 \\ 3 \\ 150 \\ 28.1 \\ \end{array} $		$ \begin{array}{r} 100 \\ 34.8 \\ 6.5 \\ 5.2 \\ 34.6 \\ 5.7 \\ 4.3 \\ 2.1 \\ 2.8 \\ \hline \tau = 0.6 \\ 100 \\ 51.1 \end{array} $	150 62.5 9.6 6.9 62.6 9.1 5.6 3.8 3.2 5 150 78.7
$ar{oldsymbol{\Sigma}}_{np}^{ ext{P}}$ $ar{oldsymbol{\Sigma}}_{np}^{ ext{J}}$	$ \begin{array}{r} 5 \\ 15 \\ 25 \\ 5 \\ 15 \\ 25 \\ 50 \\ 100 \\ \\ d n \\ 5 \\ 100 \\ 10 \\ 10 \\ 10 \\ 15 \\ 15 \\ 15 \\ 15 \\ 15 \\ 15 \\ 15 \\ 15 \\ 15 \\ 15 \\ 15 \\ 15 \\ 15 \\ 15 \\ 15 \\ 100 \\ 15 \\ 15 \\ $	$ \begin{array}{r} 6.7 \\ 5.8 \\ 3.5 \\ 9.7 \\ 7.7 \\ 6.6 \\ 6.6 \\ 14.4 \\ M_{np} \text{ with} \\ \hline 50 \\ 6.2 \\ 3.9 \\ \end{array} $	$ \begin{array}{r} 100 \\ \hline 8.5 \\ 4.4 \\ 5 \\ \hline 10.6 \\ 6.2 \\ 5.8 \\ 8.4 \\ 8.4 \\ \hline th S = \\ \hline \tau = 0 \\ 100 \\ 10.7 \\ 6.6 \\ \end{array} $	$ \begin{array}{r} 150 \\ 12.8 \\ 6.4 \\ 5.3 \\ 14.3 \\ 6.9 \\ 6.8 \\ 6.1 \\ 8 \\ (1/n) I_{r} \\ 150 \\ 15.2 \\ 7.5 \\ 7.5 \\ \end{array} $		$\tau = 0.3$ 100 13.5 4.4 6.2 16.2 5.3 6.8 3.9 3.9 e depar $\tau = 0.3$ 100 16.2 5.8	$ \begin{array}{r} 150 \\ 18.3 \\ 5.7 \\ 6 \\ 20.9 \\ 6.2 \\ 6.5 \\ 6.1 \\ 6 \\ \hline ctures (2 \\ 3 \\ 150 \\ 28.1 \\ 10.6 \\ \end{array} $		$ \begin{array}{r} 100 \\ 34.8 \\ 6.5 \\ 5.2 \\ 34.6 \\ 5.7 \\ 4.3 \\ 2.1 \\ 2.8 \\ \hline \tau = 0.6 \\ 100 \\ 51.1 \\ 21.6 \\ \end{array} $	150 62.5 9.6 6.9 62.6 9.1 5.6 3.8 3.2 5 150 78.7 46
$ar{oldsymbol{\Sigma}}_{np}^{ ext{P}}$ $ar{oldsymbol{\Sigma}}_{np}^{ ext{J}}$ $ar{oldsymbol{\Sigma}}_{np}$	$ \begin{array}{r} 5 \\ 15 \\ 25 \\ 5 \\ 15 \\ 25 \\ 50 \\ 100 \\ \\ d n \\ 5 \\ 15 \\ 25 \\ $	$ \begin{array}{r} 6.7 \\ 5.8 \\ 3.5 \\ 9.7 \\ 7.7 \\ 6.6 \\ 6.6 \\ 14.4 \\ M_{np} \text{ wir} \\ \hline 50 \\ 6.2 \\ 3.9 \\ 3.5 \\ \end{array} $	$ \begin{array}{r} 100 \\ 8.5 \\ 4.4 \\ 5 \\ \hline 10.6 \\ 6.2 \\ 5.8 \\ 8.4 \\ 8.4 \\ \hline th S = \\ \hline $	$ \begin{array}{r} 150 \\ 12.8 \\ 6.4 \\ 5.3 \\ 14.3 \\ 6.9 \\ 6.8 \\ 6.1 \\ 8 \\ (1/n) I_{t} \\ 150 \\ 15.2 \\ 7.5 \\ 4.8 \\ \end{array} $		$\begin{aligned} \tau &= 0.3\\ \hline 100\\ 13.5\\ 4.4\\ 6.2\\ \hline 16.2\\ 5.3\\ 6.8\\ 3.9\\ 3.9\\ \hline e \ depar\\ \tau &= 0.3\\ \hline 100\\ \hline 16.2\\ 5.8\\ 5.6 \end{aligned}$	$ \begin{array}{r} 150 \\ 18.3 \\ 5.7 \\ 6 \\ 20.9 \\ 6.2 \\ 6.5 \\ 6.1 \\ 6 \\ \hline tures (2 \\ \hline 150 \\ 28.1 \\ 10.6 \\ 8.2 \\ \end{array} $		$ \begin{array}{r} 100 \\ 34.8 \\ 6.5 \\ 5.2 \\ 34.6 \\ 5.7 \\ 4.3 \\ 2.1 \\ 2.8 \\ \tau = 0.6 \\ 100 \\ 51.1 \\ 21.6 \\ 14.3 \\ \end{array} $	$ \begin{array}{c} 150\\ 62.5\\ 9.6\\ 6.9\\ 62.6\\ 9.1\\ 5.6\\ 3.8\\ 3.2\\ \hline 150\\ 78.7\\ 46\\ 36.1\\ \end{array} $
$ar{oldsymbol{\Sigma}}_{np}^{ ext{P}}$ $ar{oldsymbol{\Sigma}}_{np}^{ ext{J}}$ $ar{oldsymbol{\Sigma}}_{np}$	$ \begin{array}{r} 5 \\ 15 \\ 25 \\ 5 \\ 15 \\ 25 \\ 50 \\ 100 \\ \\ d n \\ 5 \\ 15 \\ 25 \\ 5 \\ $	$ \begin{array}{r} 6.7 \\ 5.8 \\ 3.5 \\ 9.7 \\ 7.7 \\ 6.6 \\ 6.6 \\ 14.4 \\ M_{np} \text{ with} \\ \hline 50 \\ 6.2 \\ 3.9 \\ 3.5 \\ 7.9 \\ \end{array} $	$ \begin{array}{c} 100\\ 8.5\\ 4.4\\ 5\\ 10.6\\ 6.2\\ 5.8\\ 8.4\\ 8.4\\ th S = \\ \tau = 0\\ 100\\ 10.7\\ 6.6\\ 4.5\\ 11.1\\ \end{array} $	$\begin{array}{c} 150 \\ 12.8 \\ 6.4 \\ 5.3 \\ 14.3 \\ 6.9 \\ 6.8 \\ 6.1 \\ 8 \\ (1/n) I_{t} \\ \hline 150 \\ 15.2 \\ 7.5 \\ 4.8 \\ 16.1 \\ \end{array}$		$\begin{aligned} \tau &= 0.3\\ \hline 100\\ \hline 13.5\\ 4.4\\ 6.2\\ \hline 16.2\\ 5.3\\ 6.8\\ 3.9\\ 3.9\\ \hline e \ depar\\ \tau &= 0.3\\ \hline 100\\ \hline 16.2\\ 5.8\\ 5.6\\ \hline 17.4 \end{aligned}$	$ \begin{array}{r} 150 \\ 18.3 \\ 5.7 \\ 6 \\ 20.9 \\ 6.2 \\ 6.5 \\ 6.1 \\ 6 \\ \hline 6 \\ \hline tures (2 \\ \hline 3 \\ \hline 150 \\ 28.1 \\ 10.6 \\ 8.2 \\ 28.8 \\ \end{array} $		$ \begin{array}{r} 100 \\ 34.8 \\ 6.5 \\ 5.2 \\ 34.6 \\ 5.7 \\ 4.3 \\ 2.1 \\ 2.8 \\ \hline \tau = 0.6 \\ 100 \\ 51.1 \\ 21.6 \\ 14.3 \\ 50.1 \\ \end{array} $	150 62.5 9.6 6.9 62.6 9.1 5.6 3.8 3.2 5 150 78.7 46 36.1 79.1
$ar{ar{\Sigma}}_{np}^{ ext{P}}$ $ar{ar{\Sigma}}_{np}^{ ext{J}}$ $ar{ar{\Sigma}}_{np}^{ ext{J}}$ $ar{ar{\Sigma}}_{np}$ $ar{ar{\Sigma}}_{np}$	$ \begin{array}{r} 5 \\ 5 \\ 15 \\ 25 \\ 5 \\ 15 \\ 25 \\ 50 \\ 100 \\ \\ d n \\ 5 \\ 15 \\ 25 \\ 5 \\ 15 \\ 15 \\ 25 \\ 5 \\ 15 \\ 25 \\ 5 \\ 15 \\ 25 \\ 5 \\ 15 \\ 25 \\ 25 \\ 5 \\ 15 \\ 25 \\ 5 \\ 15 \\ 25 \\ 25 \\ 5 \\ 15 \\ 25 \\ 5 \\ 15 \\ 25 \\ 5 \\ 15 \\ 15 \\ 25 \\ 5 \\ 10 \\ 10$	$ \begin{array}{r} 6.7\\ 5.8\\ 3.5\\ 9.7\\ 7.7\\ 6.6\\ 6.6\\ 14.4\\ \hline M_{np} \text{ wir}\\ \hline 50\\ 6.2\\ 3.9\\ 3.5\\ \hline 7.9\\ 4.3\\ \end{array} $	$ \begin{array}{r} 100 \\ \hline 8.5 \\ 4.4 \\ 5 \\ \hline 10.6 \\ 6.2 \\ 5.8 \\ 8.4 \\ 8.4 \\ \hline th S = \\ \tau = 0 \\ \hline 100 \\ 10.7 \\ 6.6 \\ 4.5 \\ 11.1 \\ 6.9 \\ \end{array} $	$\begin{array}{c} 150 \\ 12.8 \\ 6.4 \\ 5.3 \\ 14.3 \\ 6.9 \\ 6.8 \\ 6.1 \\ 8 \\ (1/n) I_{t} \\ \hline 150 \\ 15.2 \\ 7.5 \\ 4.8 \\ 16.1 \\ 7.6 \\ \end{array}$		$\begin{aligned} \tau &= 0.3\\ \hline 100\\ \hline 13.5\\ 4.4\\ 6.2\\ \hline 16.2\\ 5.3\\ 6.8\\ 3.9\\ 3.9\\ \hline e \ depar\\ \tau &= 0.3\\ \hline 100\\ \hline 16.2\\ 5.8\\ 5.6\\ \hline 17.4\\ 6.2 \end{aligned}$	$ \begin{array}{r} 150 \\ 18.3 \\ 5.7 \\ 6 \\ 20.9 \\ 6.2 \\ 6.5 \\ 6.1 \\ 6 \\ \hline 6 \\ \hline 20.9 \\ 6.2 \\ 6.2 \\ 6.2 \\ 6.2 \\ 6.3 \\ 6 \\ \hline 20.9 \\ 6.2 \\ 6.2 \\ 6.2 \\ 6.2 \\ 6.5 \\ 6.1 \\ 6 \\ \hline 20.9 \\ 6.2 \\ 6.2 \\ 6.2 \\ 6.5 \\ 6.1 \\ 6 \\ \hline 20.9 \\ 6.2 \\ 6.2 \\ 6.2 \\ 6.2 \\ 6.2 \\ 6.2 \\ 6.2 \\ 6.2 \\ 6.2 \\ 6.2 \\ 6.2 \\ 6.2 \\ 6.2 \\ 6.2 \\ 6.5 \\ 6.1 \\ 6 \\ 6 \\ 2 \\ 28.8 \\ 10.8 \\ \end{array} $	$\begin{array}{r} \hline \\ \hline 50 \\ \hline \\ 11.8 \\ 4.3 \\ 3.6 \\ \hline \\ 13.5 \\ 3.7 \\ 2.2 \\ 1.8 \\ 1.2 \\ \hline \\ \Delta = 0.1) \\ \hline \\ \hline \\ \Delta = 0.1) \\ \hline \\ \hline \\ \hline \\ 50 \\ \hline \\ 18.2 \\ 7.2 \\ 7.9 \\ \hline \\ 19.3 \\ 5.7 \\ \end{array}$	$ \begin{array}{r} 100 \\ 34.8 \\ 6.5 \\ 5.2 \\ 34.6 \\ 5.7 \\ 4.3 \\ 2.1 \\ 2.8 \\ \hline \tau = 0.6 \\ 100 \\ 51.1 \\ 21.6 \\ 14.3 \\ 50.1 \\ 20.3 \\ \end{array} $	$ \begin{array}{r} 150\\ 62.5\\ 9.6\\ 6.9\\ 62.6\\ 9.1\\ 5.6\\ 3.8\\ 3.2\\ \hline 150\\ 78.7\\ 46\\ 36.1\\ 79.1\\ 45.3\\ \end{array} $
$ar{oldsymbol{\Sigma}}_{np}^{ ext{P}}$ $ar{oldsymbol{\Sigma}}_{np}^{ ext{J}}$ $ar{oldsymbol{\Sigma}}_{np}$	$\begin{array}{c} 5\\ 15\\ 25\\ \hline 5\\ 15\\ 25\\ 50\\ 100\\ \hline \\ \\ \\ \\ \\ \\ \\ \\ \\ \\ \\ \\ \\ \\ \\ \\ \\ $	$ \begin{array}{r} 6.7 \\ 5.8 \\ 3.5 \\ 9.7 \\ 7.7 \\ 6.6 \\ 6.6 \\ 14.4 \\ M_{np} \text{ wir} \\ \hline 50 \\ 6.2 \\ 3.9 \\ 3.5 \\ 7.9 \\ 4.3 \\ 4 \\ \end{array} $	$ \begin{array}{r} 100 \\ \hline 8.5 \\ 4.4 \\ 5 \\ \hline 10.6 \\ 6.2 \\ 5.8 \\ 8.4 \\ 8.4 \\ \hline th S = \\ \hline \tau = 0 \\ \hline 100 \\ 10.7 \\ 6.6 \\ 4.5 \\ 11.1 \\ 6.9 \\ 4.8 \\ \end{array} $	$\begin{array}{c} 150\\ \hline 12.8\\ 6.4\\ 5.3\\ \hline 14.3\\ 6.9\\ 6.8\\ 6.1\\ 8\\ \hline (1/n) I_{t}\\ \hline 150\\ \hline 15.2\\ 7.5\\ 4.8\\ \hline 16.1\\ 7.6\\ 4.8\\ \hline \end{array}$		$\begin{aligned} \tau &= 0.3\\ \hline 100\\ \hline 13.5\\ 4.4\\ 6.2\\ \hline 16.2\\ 5.3\\ 6.8\\ 3.9\\ 3.9\\ \hline x &= 0.3\\ \hline 100\\ \hline 16.2\\ 5.8\\ 5.6\\ \hline 17.4\\ 6.2\\ 5.7\\ \end{aligned}$	$ \begin{array}{r} 150 \\ 18.3 \\ 5.7 \\ 6 \\ 20.9 \\ 6.2 \\ 6.5 \\ 6.1 \\ 6 \\ \hline 6 \\ \hline 20.9 \\ 6.2 \\ 6.2 \\ 6.2 \\ 6.2 \\ 6.3 \\ 6 \\ \hline 20.9 \\ 6.2 \\ 6.2 \\ 6.2 \\ 6.2 \\ 6.5 \\ 6.1 \\ 6 \\ \hline 20.9 \\ 6.2 \\ 6.2 \\ 6.2 \\ 6.5 \\ 6.1 \\ 6 \\ \hline 20.9 \\ 6.2 \\ 6.2 \\ 6.2 \\ 6.2 \\ 6 \\ 20.9 \\ 6.2 \\ 6.2 \\ 6.2 \\ 6.2 \\ 6 \\ 6 \\ 2 \\ 28.8 \\ 10.8 \\ 8 \\ 8 \end{array} $	$\begin{array}{c} \hline \\ \hline 50 \\ \hline \\ 11.8 \\ 4.3 \\ 3.6 \\ \hline \\ 13.5 \\ 3.7 \\ 2.2 \\ 1.8 \\ 1.2 \\ \hline \\ \Delta = 0.1) \\ \hline \\ \hline \\ \Delta = 0.1) \\ \hline \\ \hline \\ \hline \\ 50 \\ \hline \\ 18.2 \\ 7.2 \\ 7.9 \\ \hline \\ 19.3 \\ 5.7 \\ 6.2 \\ \hline \end{array}$	$ \begin{array}{r} 100 \\ 34.8 \\ 6.5 \\ 5.2 \\ 34.6 \\ 5.7 \\ 4.3 \\ 2.1 \\ 2.8 \\ \hline \tau = 0.6 \\ \hline 100 \\ 51.1 \\ 21.6 \\ 14.3 \\ 50.1 \\ 20.3 \\ 12.2 \\ \end{array} $	$\begin{array}{c} 150\\ 62.5\\ 9.6\\ 6.9\\ 62.6\\ 9.1\\ 5.6\\ 3.8\\ 3.2\\ \hline \end{array}$
$ar{ar{\Sigma}}_{np}^{ ext{P}}$ $ar{ar{\Sigma}}_{np}^{ ext{J}}$ $ar{ar{\Sigma}}_{np}^{ ext{J}}$ $ar{ar{\Sigma}}_{np}$ $ar{ar{\Sigma}}_{np}$	$ \begin{array}{r} 5 \\ 5 \\ 15 \\ 25 \\ 5 \\ 15 \\ 25 \\ 50 \\ 100 \\ \\ d n \\ 5 \\ 15 \\ 25 \\ 5 \\ 15 \\ 15 \\ 25 \\ 5 \\ 15 \\ 25 \\ 5 \\ 15 \\ 25 \\ 5 \\ 15 \\ 25 \\ 25 \\ 5 \\ 15 \\ 25 \\ 5 \\ 15 \\ 25 \\ 25 \\ 5 \\ 15 \\ 25 \\ 5 \\ 15 \\ 25 \\ 5 \\ 15 \\ 15 \\ 25 \\ 5 \\ 10 \\ 10$	$ \begin{array}{r} 6.7\\ 5.8\\ 3.5\\ 9.7\\ 7.7\\ 6.6\\ 6.6\\ 14.4\\ \hline M_{np} \text{ wir}\\ \hline 50\\ 6.2\\ 3.9\\ 3.5\\ \hline 7.9\\ 4.3\\ \end{array} $	$ \begin{array}{r} 100 \\ \hline 8.5 \\ 4.4 \\ 5 \\ \hline 10.6 \\ 6.2 \\ 5.8 \\ 8.4 \\ 8.4 \\ \hline th S = \\ \tau = 0 \\ \hline 100 \\ 10.7 \\ 6.6 \\ 4.5 \\ 11.1 \\ 6.9 \\ \end{array} $	$\begin{array}{c} 150 \\ 12.8 \\ 6.4 \\ 5.3 \\ 14.3 \\ 6.9 \\ 6.8 \\ 6.1 \\ 8 \\ (1/n) I_{t} \\ \hline 150 \\ 15.2 \\ 7.5 \\ 4.8 \\ 16.1 \\ 7.6 \\ \end{array}$		$\begin{aligned} \tau &= 0.3\\ \hline 100\\ \hline 13.5\\ 4.4\\ 6.2\\ \hline 16.2\\ 5.3\\ 6.8\\ 3.9\\ 3.9\\ \hline e \ depar\\ \tau &= 0.3\\ \hline 100\\ \hline 16.2\\ 5.8\\ 5.6\\ \hline 17.4\\ 6.2 \end{aligned}$	$ \begin{array}{r} 150 \\ 18.3 \\ 5.7 \\ 6 \\ 20.9 \\ 6.2 \\ 6.5 \\ 6.1 \\ 6 \\ \hline 6 \\ \hline 20.9 \\ 6.2 \\ 7.2 \\ 7.2 \\ 7.$	$\begin{array}{r} \hline \\ \hline 50 \\ \hline \\ 11.8 \\ 4.3 \\ 3.6 \\ \hline \\ 13.5 \\ 3.7 \\ 2.2 \\ 1.8 \\ 1.2 \\ \hline \\ \Delta = 0.1) \\ \hline \\ \hline \\ \Delta = 0.1) \\ \hline \\ \hline \\ \hline \\ 50 \\ \hline \\ 18.2 \\ 7.2 \\ 7.9 \\ \hline \\ 19.3 \\ 5.7 \\ \end{array}$	$ \begin{array}{r} 100 \\ 34.8 \\ 6.5 \\ 5.2 \\ 34.6 \\ 5.7 \\ 4.3 \\ 2.1 \\ 2.8 \\ \hline \tau = 0.6 \\ \hline 100 \\ 51.1 \\ 21.6 \\ 14.3 \\ 50.1 \\ 20.3 \\ \end{array} $	$ \begin{array}{r} 150\\ 62.5\\ 9.6\\ 6.9\\ 62.6\\ 9.1\\ 5.6\\ 3.8\\ 3.2\\ \hline 150\\ 78.7\\ 46\\ 36.1\\ 79.1\\ 45.3\\ \end{array} $

Statistics: E_{np} Euclidean norm-based statistic defined in Eq. (8); M_{np} supremum norm-based statistic defined in Eq. (9). Estimators: $\bar{\Sigma}_{np}^{P}$ structured plug-in estimator; $\bar{\Sigma}_{np}^{J}$ structured jack-knife estimator.

Table E.19: Estimated rejection rates (in %) of tests of H_0^* with $\mathcal{G} = \{\{1, \ldots, d\}\}$ performed at nominal level 5%. Each entry is based on 1000 $n \times d$ datasets drawn from a Gumbel copula with Kendall's tau matrix T_{Δ} in Eq. (19) (i) with $\Delta = 0.1$; T is as in Eq. (17).

		E_{np} v	with $old S$	$= \hat{\Sigma}_{np}$	for single	depart	ures (Δ	= 0.1		
			$\tau = 0$			$\tau = 0.3$	}		$\tau = 0.6$)
$\mathbf{\hat{\Sigma}}_{np}$	d n	50	100	150	50	100	150	50	100	150
	5	4.6	10.6	15.3	8.1	17.9	28	18.3	53	80
$ar{\mathbf{\Sigma}}_{np}^{ ext{P}}$	15	4.7	6.7	7.6	4.3	8.1	11.8	9.2	23	38.1
	25	4.5	5.4	6.7	5.8	5.4	9.1	6.7	14.1	25
	5	7.1	13.2	16.7	11.4	19.7	29.7	19.1	53.1	80.1
	15	6.5	7.5	7.9	3.7	7.7	11.3	3.8	15.1	32.8
$ar{\mathbf{\Sigma}}_{np}^{\mathrm{J}}$	25	5.2	5.4	6.7	3.2	4	7.6	0.5	5.3	13.3
	50	4.3	5.6	4.6	0.5	3.1	4.2	0	0.7	2.2
	100	4.1	4.3	4.1	0.3	0.7	1.4	0	0	0
		M_{np}	with $oldsymbol{S}$	$= {oldsymbol{\hat{\Sigma}}}_{np}$	for single	depart	ures (Δ	$\Delta = 0.1)$		
=P	5	5.9	12.3	18	9.2	20.1	34.9	26.6	65.6	88.6
$ar{\mathbf{\Sigma}}_{np}^{ ext{P}}$	15	4	7	10.7	5	12.2	20.7	20.5	59.3	85.2
	25	3.4	5.2	7.5	4.5	10.1	18.3	20.4	54.9	80.7
	5	7.5	13.8	19.4	11.1	21.1	35.7	26.2	65.1	88.6
	15	4.1	7	10.7	4.4	10.8	20.4	15.6	54.9	83.8
$ar{\mathbf{\Sigma}}_{np}^{\mathrm{J}}$	25	3.4	5.1	7.2	3.6	9.2	17.8	14.9	49.8	78.7
	50	3	5.4	4.1	4.5	6.7	12.2	12	43	72.4
	100	2	3.3	4.8	5.4	5.4	9.6	16	38.2	68.2
		E_{np} wi	th $S =$	$(1/n)\mathbf{I}$	p_p for singl	e depa	rtures ($\Delta = 0.1)$		
			$\tau = 0$			- 0.5	,		- 06	•
			, ,			$\tau = 0.3$)		$\tau = 0.6$)
$\mathbf{\hat{\Sigma}}_{np}$	d n	50	100	150	50	$\tau = 0.3$ 100	150	50	$\tau = 0.0$ 100	150
	$\frac{d n}{5}$	50 5.4								
$rac{{oldsymbol{\hat{\Sigma}}_{np}}}{oldsymbol{ar{\Sigma}}_{np}^{ ext{P}}}$			100	150	50	100	150	50	100	150
	5	5.4	100 10.9	150 15.9	50 7.8	100 14.7	150 24.1	50 14.1	100 40.7	150 67.3
	5 15	5.4 4.9	100 10.9 6.8	150 15.9 7.7	50 7.8 3.3	100 14.7 6.3	150 24.1 6.9	50 14.1 5.1	100 40.7 7.7	150 67.3 10.2
$ar{oldsymbol{\Sigma}}_{np}^{ ext{P}}$	$5 \\ 15 \\ 25 \\ 5 \\ 15$	$5.4 \\ 4.9 \\ 4.6 \\ 6.9 \\ 6.3$	100 10.9 6.8 5.4 12.9 7.3	150 15.9 7.7 6.8 16.8 8.2	50 7.8 3.3 3.4 10 3.7	100 14.7 6.3 4.6 16.6 6.2 $ 6.2 $	150 24.1 6.9 6.7		$ \begin{array}{r} 100 \\ 40.7 \\ 7.7 \\ 3.9 \\ 40.1 \\ 6.6 \\ \end{array} $	150 67.3 10.2 7.1 66.9 9.6
	$5 \\ 15 \\ 25 \\ - \\ 5 \\ 15 \\ 25 \\ - \\ 25 \\ - \\ - \\ - \\ - \\ - \\ - \\ - \\ - \\ - \\ $	$5.4 \\ 4.9 \\ 4.6 \\ 6.9 \\ 6.3 \\ 5.2 \\$	100 10.9 6.8 5.4 12.9 7.3 5.7	150 15.9 7.7 6.8 16.8 8.2 6.8	50 7.8 3.3 3.4 10 3.7 3.3	100 14.7 6.3 4.6 16.6 6.2 4.7	150 24.1 6.9 6.7 24.6 7 6.5	50 14.1 5.1 5.7 14.4 3.7 3.8	$ \begin{array}{r} 100 \\ 40.7 \\ 7.7 \\ 3.9 \\ 40.1 \\ 6.6 \\ 2.9 \\ \end{array} $	150 67.3 10.2 7.1 66.9 9.6 5.4
$ar{oldsymbol{\Sigma}}_{np}^{ ext{P}}$	$5 \\ 15 \\ 25 \\ 5 \\ 15 \\ 25 \\ 50 \\ 50 \\ $	$5.4 \\ 4.9 \\ 4.6 \\ 6.9 \\ 6.3 \\ 5.2 \\ 4.6 \\ $	$ \begin{array}{r} 100 \\ 10.9 \\ 6.8 \\ 5.4 \\ 12.9 \\ 7.3 \\ 5.7 \\ 5.6 \\ \end{array} $	150 15.9 7.7 6.8 16.8 8.2 6.8 4.1 $ 4.1 $	50 7.8 3.3 3.4 10 3.7 3.3 2.7	$ \begin{array}{r} 100\\ 14.7\\ 6.3\\ 4.6\\ 16.6\\ 6.2\\ 4.7\\ 3.4\\ \end{array} $	150 24.1 6.9 6.7 24.6 7 6.5 4.7		$ \begin{array}{r} 100\\ 40.7\\ 7.7\\ 3.9\\ 40.1\\ 6.6\\ 2.9\\ 3.2\\ \end{array} $	150 67.3 10.2 7.1 66.9 9.6 5.4 3.5
$ar{oldsymbol{\Sigma}}_{np}^{ ext{P}}$	$5 \\ 15 \\ 25 \\ - \\ 5 \\ 15 \\ 25 \\ - \\ 25 \\ - \\ - \\ - \\ - \\ - \\ - \\ - \\ - \\ - \\ $	$5.4 \\ 4.9 \\ 4.6 \\ 6.9 \\ 6.3 \\ 5.2 \\ 4.6 \\ 4.2 \\ $	$ \begin{array}{r} 100 \\ 10.9 \\ 6.8 \\ 5.4 \\ 12.9 \\ 7.3 \\ 5.7 \\ 5.6 \\ 4.3 \\ \end{array} $	150 15.9 7.7 6.8 16.8 8.2 6.8 4.1 4.1	$ 50 7.8 3.3 3.4 10 3.7 3.3 2.7 2.5 } $	$ \begin{array}{r} 100\\ 14.7\\ 6.3\\ 4.6\\ 16.6\\ 6.2\\ 4.7\\ 3.4\\ 2.9\\ \end{array} $	$ \begin{array}{r} 150\\ 24.1\\ 6.9\\ 6.7\\ 24.6\\ 7\\ 6.5\\ 4.7\\ 3.1\\ \end{array} $		$ \begin{array}{r} 100 \\ 40.7 \\ 7.7 \\ 3.9 \\ 40.1 \\ 6.6 \\ 2.9 \\ \end{array} $	150 67.3 10.2 7.1 66.9 9.6 5.4
$ar{oldsymbol{\Sigma}}_{np}^{ ext{P}}$	$5 \\ 15 \\ 25 \\ 5 \\ 15 \\ 25 \\ 50 \\ 50 \\ $	$5.4 \\ 4.9 \\ 4.6 \\ 6.9 \\ 6.3 \\ 5.2 \\ 4.6 \\ 4.2 \\ $	$ \begin{array}{r} 100 \\ 10.9 \\ 6.8 \\ 5.4 \\ 12.9 \\ 7.3 \\ 5.7 \\ 5.6 \\ 4.3 \\ \end{array} $	150 15.9 7.7 6.8 16.8 8.2 6.8 4.1 4.1	50 7.8 3.3 3.4 10 3.7 3.3 2.7	$ \begin{array}{r} 100\\ 14.7\\ 6.3\\ 4.6\\ 16.6\\ 6.2\\ 4.7\\ 3.4\\ 2.9\\ \end{array} $	$ \begin{array}{r} 150\\ 24.1\\ 6.9\\ 6.7\\ 24.6\\ 7\\ 6.5\\ 4.7\\ 3.1\\ \end{array} $		$ \begin{array}{r} 100\\ 40.7\\ 7.7\\ 3.9\\ 40.1\\ 6.6\\ 2.9\\ 3.2\\ \end{array} $	150 67.3 10.2 7.1 66.9 9.6 5.4 3.5
$ar{oldsymbol{\Sigma}}_{np}^{ ext{P}}$	$5 \\ 15 \\ 25 \\ 5 \\ 15 \\ 25 \\ 50 \\ 50 \\ $	$5.4 \\ 4.9 \\ 4.6 \\ 6.9 \\ 6.3 \\ 5.2 \\ 4.6 \\ 4.2 \\ $	$ \begin{array}{r} 100 \\ 10.9 \\ 6.8 \\ 5.4 \\ 12.9 \\ 7.3 \\ 5.7 \\ 5.6 \\ 4.3 \\ \end{array} $	$ \begin{array}{c} 150\\ 15.9\\ 7.7\\ 6.8\\ 16.8\\ 8.2\\ 6.8\\ 4.1\\ 4.1\\ 4.1\\ (1/n)I \end{array} $		$ \begin{array}{r} 100\\ 14.7\\ 6.3\\ 4.6\\ 16.6\\ 6.2\\ 4.7\\ 3.4\\ 2.9\\ \end{array} $	150 24.1 6.9 6.7 24.6 7 6.5 4.7 3.1 rtures ($ \begin{array}{r} 100\\ 40.7\\ 7.7\\ 3.9\\ 40.1\\ 6.6\\ 2.9\\ 3.2\\ \end{array} $	$ \begin{array}{r} 150 \\ 67.3 \\ 10.2 \\ 7.1 \\ 66.9 \\ 9.6 \\ 5.4 \\ 3.5 \\ 2.5 \\ \end{array} $
$ar{oldsymbol{\Sigma}}_{np}^{ ext{P}}$	$5 \\ 15 \\ 25 \\ 5 \\ 15 \\ 25 \\ 50 \\ 50 \\ $	$5.4 \\ 4.9 \\ 4.6 \\ 6.9 \\ 6.3 \\ 5.2 \\ 4.6 \\ 4.2 \\ $	$ \begin{array}{r} 100\\ 10.9\\ 6.8\\ 5.4\\ 12.9\\ 7.3\\ 5.7\\ 5.6\\ 4.3\\ \text{ith } S = \end{array} $	$ \begin{array}{c} 150\\ 15.9\\ 7.7\\ 6.8\\ 16.8\\ 8.2\\ 6.8\\ 4.1\\ 4.1\\ 4.1\\ (1/n)I \end{array} $		$ \begin{array}{r} 100 \\ 14.7 \\ 6.3 \\ 4.6 \\ 16.6 \\ 6.2 \\ 4.7 \\ 3.4 \\ 2.9 \\ \text{le depa} \end{array} $	150 24.1 6.9 6.7 24.6 7 6.5 4.7 3.1 rtures ($ \begin{array}{c} 100\\ 40.7\\ 7.7\\ 3.9\\ 40.1\\ 6.6\\ 2.9\\ 3.2\\ 2\\ \end{array} $	$ \begin{array}{r} 150 \\ 67.3 \\ 10.2 \\ 7.1 \\ 66.9 \\ 9.6 \\ 5.4 \\ 3.5 \\ 2.5 \\ \end{array} $
$ar{oldsymbol{\Sigma}}_{np}^{ ext{P}}$ $ar{oldsymbol{\Sigma}}_{np}^{ ext{J}}$	$5 \\ 15 \\ 25 \\ 5 \\ 15 \\ 25 \\ 50 \\ 100 \\ d n \\ 5$	$5.4 \\ 4.9 \\ 4.6 \\ 6.9 \\ 6.3 \\ 5.2 \\ 4.6 \\ 4.2 \\ M_{np} \text{ with } $	$ \begin{array}{r} 100 \\ 10.9 \\ 6.8 \\ 5.4 \\ 12.9 \\ 7.3 \\ 5.7 \\ 5.6 \\ 4.3 \\ \text{ith } \mathbf{S} = \\ \tau = 0 \end{array} $	150 15.9 7.7 6.8 16.8 8.2 6.8 4.1 4.1 $(1/n)I$		$ \begin{array}{r} 100 \\ 14.7 \\ 6.3 \\ 4.6 \\ 16.6 \\ 6.2 \\ 4.7 \\ 3.4 \\ 2.9 \\ le depa \\ \tau = 0.3 \end{array} $	150 24.1 6.9 6.7 24.6 7 6.5 4.7 3.1 rtures (3		$ \begin{array}{r} 100 \\ 40.7 \\ 7.7 \\ 3.9 \\ 40.1 \\ 6.6 \\ 2.9 \\ 3.2 \\ 2 \\ \tau = 0.6 \\ \end{array} $	150 67.3 10.2 7.1 66.9 9.6 5.4 3.5 2.5
$ar{\mathbf{\Sigma}}_{np}^{ ext{P}}$ $ar{\mathbf{\Sigma}}_{np}^{ ext{J}}$	5 15 25 5 15 25 50 100 d n	$5.4 \\ 4.9 \\ 4.6 \\ 6.9 \\ 6.3 \\ 5.2 \\ 4.6 \\ 4.2 \\ M_{np} \text{ with } \\ 50 \\ $	$ \begin{array}{r} 100 \\ 10.9 \\ 6.8 \\ 5.4 \\ 12.9 \\ 7.3 \\ 5.7 \\ 5.6 \\ 4.3 \\ \text{ith } \mathbf{S} = \\ \overline{\tau = 0} \\ 100 \\ \end{array} $	$ \begin{array}{r} 150\\ 15.9\\ 7.7\\ 6.8\\ 16.8\\ 8.2\\ 6.8\\ 4.1\\ 4.1\\ \hline (1/n)I\\ \hline 150\\ \end{array} $		$ \begin{array}{r} 100 \\ 14.7 \\ 6.3 \\ 4.6 \\ 16.6 \\ 6.2 \\ 4.7 \\ 3.4 \\ 2.9 \\ le depa \\ \tau = 0.3 \\ 100 \end{array} $	$ \begin{array}{r} 150 \\ 24.1 \\ 6.9 \\ 6.7 \\ 24.6 \\ 7 \\ 6.5 \\ 4.7 \\ 3.1 \\ rtures (3 \\ 150 \\ \end{array} $		$ \begin{array}{r} 100 \\ 40.7 \\ 7.7 \\ 3.9 \\ 40.1 \\ 6.6 \\ 2.9 \\ 3.2 \\ 2 \\ \hline \tau = 0.6 \\ 100 \end{array} $	150 67.3 10.2 7.1 66.9 9.6 5.4 3.5 2.5 3 150
$ar{oldsymbol{\Sigma}}_{np}^{ ext{P}}$ $ar{oldsymbol{\Sigma}}_{np}^{ ext{J}}$	$5 \\ 15 \\ 25 \\ 5 \\ 15 \\ 25 \\ 50 \\ 100 \\ d n \\ 5$	$5.4 \\ 4.9 \\ 4.6 \\ 6.9 \\ 6.3 \\ 5.2 \\ 4.6 \\ 4.2 \\ M_{np} $ with the set of th	$ \begin{array}{r} 100 \\ 10.9 \\ 6.8 \\ 5.4 \\ 12.9 \\ 7.3 \\ 5.7 \\ 5.6 \\ 4.3 \\ \hline th S = \\ \overline{\tau = 0} \\ 100 \\ 12.9 \\ \end{array} $	150 15.9 7.7 6.8 16.8 8.2 6.8 4.1 4.1 (1/n) I 150 18.4		$ \begin{array}{r} 100 \\ 14.7 \\ 6.3 \\ 4.6 \\ 16.6 \\ 6.2 \\ 4.7 \\ 3.4 \\ 2.9 \\ le depa \\ \tau = 0.3 \\ 100 \\ 18.3 \end{array} $	$ \begin{array}{r} 150 \\ 24.1 \\ 6.9 \\ 6.7 \\ 24.6 \\ 7 \\ 6.5 \\ 4.7 \\ 3.1 \\ rtures (3 \\ 150 \\ 31.8 \\ 31.8 $		$ \begin{array}{r} 100 \\ 40.7 \\ 7.7 \\ 3.9 \\ 40.1 \\ 6.6 \\ 2.9 \\ 3.2 \\ 2 \\ \hline \tau = 0.6 \\ 100 \\ 59.7 \\ \end{array} $	150 67.3 10.2 7.1 66.9 9.6 5.4 3.5 2.5 3 3 3 150 83.7
$ar{oldsymbol{\Sigma}}_{np}^{ ext{P}}$ $ar{oldsymbol{\Sigma}}_{np}^{ ext{J}}$	$ \begin{array}{r} 5 \\ 15 \\ 25 \\ 5 \\ 15 \\ 25 \\ 50 \\ 100 \\ \\ d n \\ 5 \\ 15 \\ 15 \\ 15 \\ \end{array} $	$5.4 \\ 4.9 \\ 4.6 \\ 6.9 \\ 6.3 \\ 5.2 \\ 4.6 \\ 4.2 \\ M_{np} \text{ with } \\ 50 \\ 6.2 \\ 3.9 \\ $	$ \begin{array}{r} 100 \\ 10.9 \\ 6.8 \\ 5.4 \\ 12.9 \\ 7.3 \\ 5.7 \\ 5.6 \\ 4.3 \\ \text{ith } \mathbf{S} = \\ \overline{\tau = 0} \\ 100 \\ 12.9 \\ 7.2 \\ \end{array} $	$ \begin{array}{r} 150 \\ 15.9 \\ 7.7 \\ 6.8 \\ 8.2 \\ 6.8 \\ 4.1 \\ 4.1 \\ \hline 150 \\ 150 \\ 18.4 \\ 10.4 \\ \end{array} $		$ \begin{array}{r} 100 \\ 14.7 \\ 6.3 \\ 4.6 \\ 16.6 \\ 6.2 \\ 4.7 \\ 3.4 \\ 2.9 \\ le depa \\ \tau = 0.3 \\ 100 \\ 18.3 \\ 8.9 \\ 7 \\ 19 \\ \end{array} $	150 24.1 6.9 6.7 24.6 7 6.5 4.7 3.1 rtures (3 150 31.8 10.5 32.1		$ \begin{array}{r} 100 \\ 40.7 \\ 7.7 \\ 3.9 \\ 40.1 \\ 6.6 \\ 2.9 \\ 3.2 \\ 2 \\ \hline \tau = 0.6 \\ 100 \\ 59.7 \\ 27.6 \\ \end{array} $	150 67.3 10.2 7.1 66.9 9.6 5.4 3.5 2.5 3 150 83.7 59.6
$ar{oldsymbol{\Sigma}}_{np}^{ ext{P}}$ $ar{oldsymbol{\Sigma}}_{np}^{ ext{J}}$ $ar{oldsymbol{\Sigma}}_{np}$ $ar{oldsymbol{\Sigma}}_{np}$	$5 \\ 15 \\ 25 \\ 5 \\ 15 \\ 25 \\ 50 \\ 100 \\ \\ d n \\ 5 \\ 15 \\ 25 \\ 5 \\ 15 \\ 15 \\ 15 \\ 15 \\$	5.4 4.9 4.6 6.9 6.3 5.2 4.6 4.2 M_{np} with the set of the se	$ \begin{array}{r} 100 \\ 10.9 \\ 6.8 \\ 5.4 \\ 12.9 \\ 7.3 \\ 5.7 \\ 5.6 \\ 4.3 \\ \text{ith } S = \\ \hline \tau = 0 \\ \hline 100 \\ 12.9 \\ 7.2 \\ 5.2 \\ \end{array} $	$ \begin{array}{r} 150 \\ 15.9 \\ 7.7 \\ 6.8 \\ 8.2 \\ 6.8 \\ 4.1 \\ 4.1 \\ 4.1 \\ \hline (1/n) I \\ \hline 150 \\ 18.4 \\ 10.4 \\ 7.4 \\ \hline 7.4 \\ \hline \end{array} $		$ \begin{array}{r} 100 \\ 14.7 \\ 6.3 \\ 4.6 \\ 16.6 \\ 6.2 \\ 4.7 \\ 3.4 \\ 2.9 \\ le depa \\ \tau = 0.3 \\ 100 \\ 18.3 \\ 8.9 \\ 7 \\ 7 \end{array} $	$ \begin{array}{r} 150 \\ 24.1 \\ 6.9 \\ 6.7 \\ 24.6 \\ 7 \\ 6.5 \\ 4.7 \\ 3.1 \\ rtures (3 \\ 150 \\ 31.8 \\ 13.8 \\ 10.5 \\ \hline 31.8 \\ 10.5 \\ 10.5 \\ $		$ \begin{array}{r} 100 \\ 40.7 \\ 7.7 \\ 3.9 \\ 40.1 \\ 6.6 \\ 2.9 \\ 3.2 \\ 2 \\ \hline \tau = 0.6 \\ 100 \\ \overline{59.7} \\ 27.6 \\ 18.4 \\ \end{array} $	$ \begin{array}{r} 150 \\ 67.3 \\ 10.2 \\ 7.1 \\ 66.9 \\ 9.6 \\ 5.4 \\ 3.5 \\ 2.5 \\ \hline 5.4 \\ 3.5 \\ 2.5 \\ \hline 5 \\ 150 \\ 83.7 \\ 59.6 \\ 43.7 \\ \hline 43.7 \\ \hline $
$ar{oldsymbol{\Sigma}}_{np}^{ ext{P}}$ $ar{oldsymbol{\Sigma}}_{np}^{ ext{J}}$	$5 \\ 15 \\ 25 \\ 5 \\ 15 \\ 25 \\ 50 \\ 100 \\ \\ d n \\ 5 \\ 15 \\ 25 \\ 5 \\ 15 \\ 25 \\ 5 \\ 15 \\ 25 \\ \\ 25 \\ \\ 15 \\ 25 \\ \\ 25 \\ \\ 15 \\ 25 \\ 25 \\ \\ 25 \\ 2$	5.4 4.9 4.6 6.9 6.3 5.2 4.6 4.2 M_{np} with the second secon	$ \begin{array}{r} 100 \\ 10.9 \\ 6.8 \\ 5.4 \\ 12.9 \\ 7.3 \\ 5.7 \\ 5.6 \\ 4.3 \\ \hline th S = \\ \hline \tau = 0 \\ \hline 100 \\ 12.9 \\ 7.2 \\ 5.2 \\ 14.1 \\ \end{array} $	$ \begin{array}{r} 150 \\ 15.9 \\ 7.7 \\ 6.8 \\ 8.2 \\ 6.8 \\ 4.1 \\ 150 \\ 18.4 \\ 10.4 \\ 7.4 \\ 18.9 \\ 18.9 \\ 10.0 \\ 7.4 \\ 18.9 \\ 7.4 \\$		$ \begin{array}{r} 100 \\ 14.7 \\ 6.3 \\ 4.6 \\ 16.6 \\ 6.2 \\ 4.7 \\ 3.4 \\ 2.9 \\ le depa \\ \tau = 0.3 \\ 100 \\ 18.3 \\ 8.9 \\ 7 \\ 19 \\ \end{array} $	150 24.1 6.9 6.7 24.6 7 6.5 4.7 3.1 rtures (3 150 31.8 10.5 32.1		$ \begin{array}{r} 100 \\ 40.7 \\ 7.7 \\ 3.9 \\ 40.1 \\ 6.6 \\ 2.9 \\ 3.2 \\ 2 \\ \hline \tau = 0.6 \\ \hline 100 \\ 59.7 \\ 27.6 \\ 18.4 \\ 58.7 \\ \end{array} $	$ \begin{array}{r} 150\\ 67.3\\ 10.2\\ 7.1\\ 66.9\\ 9.6\\ 5.4\\ 3.5\\ 2.5\\ \hline 150\\ 83.7\\ 59.6\\ 43.7\\ 82.8\\ 57.1\\ 40\\ \end{array} $
$ar{oldsymbol{\Sigma}}_{np}^{ ext{P}}$ $ar{oldsymbol{\Sigma}}_{np}^{ ext{J}}$ $ar{oldsymbol{\Sigma}}_{np}$ $ar{oldsymbol{\Sigma}}_{np}$	$5 \\ 15 \\ 25 \\ 5 \\ 15 \\ 25 \\ 50 \\ 100 \\ \\ d n \\ 5 \\ 15 \\ 25 \\ 5 \\ 15 \\ 15 \\ 15 \\ 15 \\$	5.4 4.9 4.6 6.9 6.3 5.2 4.6 4.2 M_{np} with the set of the se	$ \begin{array}{r} 100 \\ 10.9 \\ 6.8 \\ 5.4 \\ 12.9 \\ 7.3 \\ 5.7 \\ 5.6 \\ 4.3 \\ \text{ith } S = \\ \overline{\tau = 0} \\ 100 \\ 12.9 \\ 7.2 \\ 5.2 \\ 14.1 \\ 7 \end{array} $	$ \begin{array}{r} 150 \\ 15.9 \\ 7.7 \\ 6.8 \\ 8.2 \\ 6.8 \\ 4.1 \\ 150 \\ 18.4 \\ 10.4 \\ 7.4 \\ 18.9 \\ 10.8 \\ 10.$		$ \begin{array}{r} 100 \\ 14.7 \\ 6.3 \\ 4.6 \\ 16.6 \\ 6.2 \\ 4.7 \\ 3.4 \\ 2.9 \\ 1e \ depa \\ \overline{\tau = 0.3} \\ \hline \tau = 0.3 \\ 100 \\ 18.3 \\ 8.9 \\ 7 \\ 19 \\ 8.5 \\ \end{array} $	150 24.1 6.9 6.7 24.6 7 6.5 4.7 3.1 rtures (3 150 31.8 13.8 10.5 32.1 13.6	$\begin{array}{c} \hline 50 \\ \hline 14.1 \\ 5.1 \\ 5.7 \\ \hline 14.4 \\ 3.7 \\ 3.8 \\ 1.3 \\ 0.4 \\ \hline (\Delta = 0.1) \\ \hline \\ \hline \\ \hline \\ \hline \\ \hline \\ 23.2 \\ 8.3 \\ 8.2 \\ \hline \\ 21.6 \\ 6.3 \\ \hline \end{array}$	$ \begin{array}{r} 100 \\ 40.7 \\ 7.7 \\ 3.9 \\ 40.1 \\ 6.6 \\ 2.9 \\ 3.2 \\ 2 \\ \hline \tau = 0.6 \\ \hline 100 \\ 59.7 \\ 27.6 \\ 18.4 \\ 58.7 \\ 24.7 \\ \end{array} $	$\begin{array}{c} 150 \\ 67.3 \\ 10.2 \\ 7.1 \\ 66.9 \\ 9.6 \\ 5.4 \\ 3.5 \\ 2.5 \\ \hline \\ 3.5 \\ 2.5 \\ \hline \\ 83.7 \\ 59.6 \\ 43.7 \\ 59.6 \\ 43.7 \\ 82.8 \\ 57.1 \\ \end{array}$

Statistics: E_{np} Euclidean norm-based statistic defined in Eq. (8); M_{np} supremum norm-based statistic defined in Eq. (9). Estimators: $\bar{\Sigma}_{np}^{P}$ structured plug-in estimator; $\bar{\Sigma}_{np}^{J}$ structured jack-knife estimator.

Table E.20: Estimated rejection rates (in %) of tests of H_0^* with $\mathcal{G} = \{\{1, \ldots, d\}\}$ performed at nominal level 5%. Each entry is based on 1000 $n \times d$ datasets drawn from a Clayton copula with Kendall's tau matrix T_{Δ} in Eq. (19) (i) with $\Delta = 0.1$; T is as in Eq. (17).

		E_{np} v	with $oldsymbol{S}$	$= \hat{\Sigma}_{np}$	for single	e depar	tures (4	$\Delta = 0.1)$		
			$\tau = 0$			$\tau = 0.3$			$\tau = 0.6$;
${f \hat{\Sigma}}_{np}$	d n	50	100	150	50	100	150	50	100	150
	5				8.8	19.1	26	19.8	54.7	79.8
$ar{\mathbf{\Sigma}}_{np}^{ ext{P}}$	15				6.4	9.5	12.5	10	24.3	41.1
	25				5.8	7.9	7.5	6.3	15.6	23.7
	5				11.3	21.8	27.8	21.4	54.6	79.7
- 1	15				5.3	8.5	11.7	4.2	18	33.1
$ar{\mathbf{\Sigma}}_{np}^{\mathrm{J}}$	25				4	6.2	6.7	0.7	5.9	13.6
	50 100				1.4	1.8	3.7	0	0.5	2.8
	100				0.3	0.9	1.8	0	0	0.2
		M_{np} v	with S	$=\hat{\mathbf{\Sigma}}_{np}$	for single	e depar	tures (.	$\Delta = 0.1)$		
ə P	5				8.7	20.3	32.1	26.2	67	87.1
$ar{\mathbf{\Sigma}}_{np}^{ ext{P}}$	15				6.2	10.5	24	21.5	60.1	87.2
	$\frac{25}{}$				4.8	11.1	18.5	20.3	56.1	81.2
	5				10.3	21.3	33.1	26.3	66.5	86.8
- 1	15				5.6	9.8	23.5	15.5	57.2	85.8
$ar{\mathbf{\Sigma}}_{np}^{\mathrm{J}}$	25				3.4	10.4	16.8	14.7	52.5	79.8
	50				4.8	7.7	11.4	12.2	42.3	72.5
	100				5.8	7.7	9.4	13.6	35.8	69.7
		E_{np} wit	th $S =$	$(1/n)\boldsymbol{I}$	_p for sing	gle depa	artures	$(\Delta = 0.1)$		
			$\tau = 0$			$\tau = 0.3$	3		$\tau = 0.6$	5
Ŝ										
$\hat{\mathbf{\Sigma}}_{np}$	d n	50	100	150	50	100	150	50	100	150
	5	50	100	150	8	16	150 20.6	16.5	41.4	64.4
$ar{oldsymbol{\Sigma}}_{np}^{ ext{P}}$	5 15	50	100	150	8 5	$16 \\ 5.5$	20.6 7.6	16.5 4.9	41.4 8.7	64.4 9.9
	5	50	100	150	8	16	20.6	16.5	41.4	64.4
	5 15 25 5	50	100	150		$ \begin{array}{r} 16 \\ 5.5 \\ 4.1 \\ 17.8 \\ \end{array} $	$20.6 \\ 7.6 \\ 4.7 \\ 22.5$	16.5 4.9 4.4 17	41.4 8.7 5.2 41.4	64.4 9.9 6.9 63.9
$ar{oldsymbol{\Sigma}}_{np}^{ ext{P}}$	$5 \\ 15 \\ 25 \\ 5 \\ 15$	50	100	150		$ \begin{array}{r} 16 \\ 5.5 \\ 4.1 \\ 17.8 \\ 6.2 \\ \end{array} $	$20.6 \\ 7.6 \\ 4.7 \\ 22.5 \\ 7.5 \\ 7.5 \\ 1000$	$ 16.5 \\ 4.9 \\ 4.4 \\ 17 \\ 4.2 $	$ \begin{array}{r} 41.4 \\ 8.7 \\ 5.2 \\ 41.4 \\ 8.3 \\ \end{array} $	64.4 9.9 6.9 63.9 9
	$5 \\ 15 \\ 25 \\ 5 \\ 15 \\ 25 \\ 25$	50	100	150		$ \begin{array}{r} 16 \\ 5.5 \\ 4.1 \\ 17.8 \\ 6.2 \\ 4.2 \\ 4.2 \end{array} $	$20.6 \\ 7.6 \\ 4.7 \\ 22.5 \\ 7.5 \\ 4.9 \\$	$ \begin{array}{r} 16.5 \\ 4.9 \\ 4.4 \\ 17 \\ 4.2 \\ 3.4 \\ \end{array} $	$ \begin{array}{r} 41.4 \\ 8.7 \\ 5.2 \\ 41.4 \\ 8.3 \\ 4.5 \\ \end{array} $	$ \begin{array}{r} 64.4 \\ 9.9 \\ 6.9 \\ 63.9 \\ 9 \\ 5.7 \\ \end{array} $
$ar{oldsymbol{\Sigma}}_{np}^{ ext{P}}$	$5 \\ 15 \\ 25 \\ -5 \\ 15 \\ 25 \\ 50 \\ -$	50	100	150	$ \begin{array}{r} 8 \\ 5 \\ 4.7 \\ 10.4 \\ 5.6 \\ 5.3 \\ 4.5 \\ \end{array} $	$ \begin{array}{r} 16 \\ 5.5 \\ 4.1 \\ 17.8 \\ 6.2 \\ 4.2 \\ 4.8 \\ 4.8 \\ \end{array} $	$20.6 \\ 7.6 \\ 4.7 \\ 22.5 \\ 7.5 \\ 4.9 \\ 4.1 \\ $	$ \begin{array}{r} 16.5 \\ 4.9 \\ 4.4 \\ 17 \\ 4.2 \\ 3.4 \\ 1.8 \\ \end{array} $	$ \begin{array}{r} 41.4 \\ 8.7 \\ 5.2 \\ 41.4 \\ 8.3 \\ 4.5 \\ 2.8 \\ \end{array} $	$ \begin{array}{r} 64.4 \\ 9.9 \\ 6.9 \\ 63.9 \\ 9 \\ 5.7 \\ 5 \end{array} $
$ar{oldsymbol{\Sigma}}_{np}^{ ext{P}}$	$5 \\ 15 \\ 25 \\ 5 \\ 15 \\ 25 \\ 25$				$ \begin{array}{r} 8 \\ 5 \\ 4.7 \\ 10.4 \\ 5.6 \\ 5.3 \\ 4.5 \\ 3.9 \\ \end{array} $	$ \begin{array}{r} 16 \\ 5.5 \\ 4.1 \\ 17.8 \\ 6.2 \\ 4.2 \\ 4.8 \\ 4 \\ \end{array} $	$20.6 \\ 7.6 \\ 4.7 \\ 22.5 \\ 7.5 \\ 4.9 \\ 4.1 \\ 4.9 \\ $	$ \begin{array}{r} 16.5 \\ 4.9 \\ 4.4 \\ 17 \\ 4.2 \\ 3.4 \\ 1.8 \\ 1.1 \\ \end{array} $	$ \begin{array}{r} 41.4 \\ 8.7 \\ 5.2 \\ 41.4 \\ 8.3 \\ 4.5 \\ 2.8 \\ 3.2 \\ \end{array} $	$ \begin{array}{r} 64.4 \\ 9.9 \\ 6.9 \\ 63.9 \\ 9 \\ 5.7 \\ \end{array} $
$ar{oldsymbol{\Sigma}}_{np}^{ ext{P}}$	$5 \\ 15 \\ 25 \\ -5 \\ 15 \\ 25 \\ 50 \\ -$: (1/n) 1		$ \begin{array}{r} 16 \\ 5.5 \\ 4.1 \\ 17.8 \\ 6.2 \\ 4.2 \\ 4.8 \\ 4 \\ \end{array} $	20.6 7.6 4.7 22.5 7.5 4.9 4.1 4.9 artures	$\begin{array}{c} 16.5 \\ 4.9 \\ 4.4 \\ 17 \\ 4.2 \\ 3.4 \\ 1.8 \\ 1.1 \\ (\Delta=0.1) \end{array}$	$ \begin{array}{r} 41.4 \\ 8.7 \\ 5.2 \\ 41.4 \\ 8.3 \\ 4.5 \\ 2.8 \\ 3.2 \\ \end{array} $	$ \begin{array}{r} 64.4 \\ 9.9 \\ 6.9 \\ \hline 63.9 \\ 9 \\ 5.7 \\ 5 \\ 2.7 \\ \end{array} $
$ar{oldsymbol{\Sigma}}_{np}^{ ext{P}}$	$5 \\ 15 \\ 25 \\ -5 \\ 15 \\ 25 \\ 50 \\ -$		th S =	: (1/n) 1		$ \begin{array}{r} 16\\ 5.5\\ 4.1\\ 17.8\\ 6.2\\ 4.2\\ 4.8\\ 4\\ \end{array} $ gle dep	20.6 7.6 4.7 22.5 7.5 4.9 4.1 4.9 artures	$\begin{array}{c} 16.5 \\ 4.9 \\ 4.4 \\ 17 \\ 4.2 \\ 3.4 \\ 1.8 \\ 1.1 \\ (\Delta=0.1) \end{array}$	$\begin{array}{c} 41.4\\ 8.7\\ 5.2\\ 41.4\\ 8.3\\ 4.5\\ 2.8\\ 3.2\\ \end{array}$	$ \begin{array}{r} 64.4 \\ 9.9 \\ 6.9 \\ \hline 63.9 \\ 9 \\ 5.7 \\ 5 \\ 2.7 \\ \end{array} $
$ar{ar{\Sigma}}_{np}^{ ext{P}}$	$ \begin{array}{c} 5 \\ 15 \\ 25 \\ 5 \\ 15 \\ 25 \\ 50 \\ 100 \\ \\ d n \\ d n \end{array} $	M _{np} wi	$ h m{S} = \ au = 0$	- (1/n) I	$ \begin{array}{r} 8 \\ 5 \\ $	$ \begin{array}{c} 16 \\ 5.5 \\ 4.1 \\ 17.8 \\ 6.2 \\ 4.2 \\ 4.8 \\ 4 \\ \hline gle dep \\ \tau = 0.3 \\ 100 \\ \end{array} $	$20.6 \\ 7.6 \\ 4.7 \\ 22.5 \\ 7.5 \\ 4.9 \\ 4.1 \\ 4.9 \\ artures \\ 3 \\ 150 \\ \hline$	$\begin{array}{c} 16.5 \\ 4.9 \\ 4.4 \\ \hline 17 \\ 4.2 \\ 3.4 \\ 1.8 \\ 1.1 \\ (\Delta = 0.1) \\ \hline 50 \end{array}$	$ \begin{array}{r} 41.4 \\ 8.7 \\ 5.2 \\ 41.4 \\ 8.3 \\ 4.5 \\ 2.8 \\ 3.2 \\ \hline \tau = 0.6 \\ 100 \\ \end{array} $	64.4 9.9 6.9 63.9 9 5.7 5 2.7 5 2.7
$ar{ar{\Sigma}}^{ ext{P}}_{np}$ $ar{ar{\Sigma}}^{ ext{J}}_{np}$ $ar{ar{\Sigma}}^{ ext{J}}_{np}$	5 15 25 5 15 25 50 100 $ d n 5 $	M _{np} wi	$ h m{S} = \ au = 0$	- (1/n) I	$ \begin{array}{r} 8 \\ 5 \\ $	$ \begin{array}{r} 16\\ 5.5\\ 4.1\\ 17.8\\ 6.2\\ 4.2\\ 4.8\\ 4\\ \hline \\ gle dep\\ \tau = 0.3\\ 100\\ 18.8\\ \end{array} $	$20.6 \\ 7.6 \\ 4.7 \\ 22.5 \\ 7.5 \\ 4.9 \\ 4.1 \\ 4.9 \\ artures \\ 3 \\ \hline 150 \\ 29 \\ \hline$	$\begin{array}{c} 16.5 \\ 4.9 \\ 4.4 \\ 17 \\ 4.2 \\ 3.4 \\ 1.8 \\ 1.1 \\ (\Delta = 0.1) \\ \hline 50 \\ 22.5 \end{array}$	$ \begin{array}{r} 41.4 \\ 8.7 \\ 5.2 \\ 41.4 \\ 8.3 \\ 4.5 \\ 2.8 \\ 3.2 \\ \hline \tau = 0.6 \\ 100 \\ 58.1 \\ \end{array} $	64.4 9.9 6.9 63.9 9 5.7 5 2.7 5 2.7 5 150 81.6
$ar{ar{\Sigma}}_{np}^{ ext{P}}$	$ \begin{array}{c} 5 \\ 15 \\ 25 \\ 5 \\ 15 \\ 25 \\ 50 \\ 100 \\ \\ d n \\ d n \end{array} $	M _{np} wi	$ h m{S} = \ au = 0$	- (1/n) I	$ \begin{array}{r} 8 \\ 5 \\ $	$ \begin{array}{c} 16 \\ 5.5 \\ 4.1 \\ 17.8 \\ 6.2 \\ 4.2 \\ 4.8 \\ 4 \\ \hline gle dep \\ \tau = 0.3 \\ 100 \\ \end{array} $	$20.6 \\ 7.6 \\ 4.7 \\ 22.5 \\ 7.5 \\ 4.9 \\ 4.1 \\ 4.9 \\ artures \\ 3 \\ 150 \\ \hline$	$\begin{array}{c} 16.5 \\ 4.9 \\ 4.4 \\ \hline 17 \\ 4.2 \\ 3.4 \\ 1.8 \\ 1.1 \\ (\Delta = 0.1) \\ \hline 50 \end{array}$	$ \begin{array}{r} 41.4 \\ 8.7 \\ 5.2 \\ 41.4 \\ 8.3 \\ 4.5 \\ 2.8 \\ 3.2 \\ \hline \tau = 0.6 \\ 100 \\ \end{array} $	64.4 9.9 6.9 63.9 9 5.7 5 2.7 5 2.7
$ar{ar{\Sigma}}^{ ext{P}}_{np}$ $ar{ar{\Sigma}}^{ ext{J}}_{np}$ $ar{ar{\Sigma}}^{ ext{J}}_{np}$	$ \begin{array}{r} 5 \\ 15 \\ 25 \\ 5 \\ 15 \\ 25 \\ 50 \\ 100 \\ \\ d n \\ 5 \\ 15 \\ 15 \\ \end{array} $	M _{np} wi	$ h m{S} = \ au = 0$	- (1/n) I	$ \begin{array}{r} 8 \\ 5 \\ $	$ \begin{array}{c} 16\\ 5.5\\ 4.1\\ 17.8\\ 6.2\\ 4.2\\ 4.2\\ 4.8\\ 4\\ \hline \ $	$20.6 \\ 7.6 \\ 4.7 \\ 22.5 \\ 7.5 \\ 4.9 \\ 4.1 \\ 4.9 \\ artures \\ 3 \\ \hline 150 \\ 29 \\ 14.6 \\ \hline$	$\begin{array}{c} 16.5 \\ 4.9 \\ 4.4 \\ 17 \\ 4.2 \\ 3.4 \\ 1.8 \\ 1.1 \\ (\Delta = 0.1) \\ \hline 50 \\ 22.5 \\ 8 \end{array}$	$ \begin{array}{r} 41.4 \\ 8.7 \\ 5.2 \\ 41.4 \\ 8.3 \\ 4.5 \\ 2.8 \\ 3.2 \\ \hline \tau = 0.6 \\ 100 \\ \overline{58.1} \\ 26.1 \\ \end{array} $	$ \begin{array}{r} 64.4 \\ 9.9 \\ 6.9 \\ \hline 63.9 \\ 9 \\ 5.7 \\ 5 \\ 2.7 \\ \hline 5 \\ 150 \\ 81.6 \\ 54 \\ \end{array} $
$ar{ar{\Sigma}}_{np}^{ ext{P}}$ $ar{ar{\Sigma}}_{np}^{ ext{J}}$ $ar{ar{\Sigma}}_{np}^{ ext{J}}$ $ar{ar{\Sigma}}_{np}$	$ \begin{array}{r} 5 \\ 15 \\ 25 \\ 5 \\ 15 \\ 25 \\ 50 \\ 100 \\ \\ d n \\ 5 \\ 15 \\ 25 \\ 25 \\ 5 \\ 15 \\ 25 \\ 5 \\ 15 \\ 25 \\ 5 \\ 15 \\ 25 \\ 5 \\ 15 \\ 25 \\ 25 \\ 5 \\ 15 \\ 25 \\ 5 \\ 15 \\ 25 \\ 25 \\ 5 \\ 15 \\ 25 \\ 5 \\ 15 \\ 25 \\ 5 \\ 15 \\ 15 \\ 25 \\ 15 \\ $	M _{np} wi	$ h m{S} = \ au = 0$	- (1/n) I	$ \begin{array}{r} 8 \\ 5 \\ 4.7 \\ \hline 10.4 \\ 5.6 \\ 5.3 \\ 4.5 \\ 3.9 \\ \hline p \text{ for sing} \\ \hline 50 \\ 7.7 \\ 4.6 \\ 79 \\ \end{array} $	$ \begin{array}{r} 16\\5.5\\4.1\\17.8\\6.2\\4.2\\4.8\\4\\\end{array} $ gle dep $ \overline{\tau = 0.3}\\100\\18.8\\7.1\\5.2\\\end{array} $	$20.6 \\ 7.6 \\ 4.7 \\ 22.5 \\ 7.5 \\ 4.9 \\ 4.1 \\ 4.9 \\ artures \\ 3 \\ \hline 150 \\ \hline 29 \\ 14.6 \\ 7.1 \\ \hline $	$\begin{array}{c} 16.5 \\ 4.9 \\ 4.4 \\ \hline 17 \\ 4.2 \\ 3.4 \\ 1.8 \\ 1.1 \\ (\Delta = 0.1) \\ \hline 50 \\ 22.5 \\ 8 \\ 7.2 \end{array}$	$41.4 \\ 8.7 \\ 5.2 \\ 41.4 \\ 8.3 \\ 4.5 \\ 2.8 \\ 3.2 \\ \tau = 0.6 \\ 100 \\ 58.1 \\ 26.1 \\ 19 \\ 19 \\ 19 \\ 100 \\$	64.4 9.9 63.9 9 5.7 5 2.7 5 150 81.6 54 37.5
$ar{ar{\Sigma}}^{ ext{P}}_{np}$ $ar{ar{\Sigma}}^{ ext{J}}_{np}$ $ar{ar{\Sigma}}^{ ext{J}}_{np}$	$5 \\ 15 \\ 25 \\ 5 \\ 15 \\ 25 \\ 50 \\ 100 \\ \\ d n \\ \\ 5 \\ 15 \\ 25 \\ 5 \\ 15 \\ 25 \\ \\ 25 \\ \\ 25 \\ \\ 25 \\ \\ $	M _{np} wi	$ h m{S} = \ au = 0$	- (1/n) I	$ \begin{array}{r} $	$ \begin{array}{c} 16\\ 5.5\\ 4.1\\ 17.8\\ 6.2\\ 4.2\\ 4.8\\ 4\\ \hline \ $	$20.6 \\ 7.6 \\ 4.7 \\ 22.5 \\ 7.5 \\ 4.9 \\ 4.1 \\ 4.9 \\ artures \\ 3 \\ \hline 150 \\ \hline 29 \\ 14.6 \\ 7.1 \\ 29.8 \\ 14.8 \\ 6.8 \\ \hline \end{array}$	$\begin{array}{c} 16.5 \\ 4.9 \\ 4.4 \\ 17 \\ 4.2 \\ 3.4 \\ 1.8 \\ 1.1 \\ (\Delta = 0.1) \\ \hline \\ 50 \\ 22.5 \\ 8 \\ 7.2 \\ 22.4 \\ 5.8 \\ 4.9 \\ \end{array}$	$41.4 \\ 8.7 \\ 5.2 \\ 41.4 \\ 8.3 \\ 4.5 \\ 2.8 \\ 3.2 \\ \tau = 0.6 \\ 100 \\ 58.1 \\ 26.1 \\ 19 \\ 57.2 \\ 24.3 \\ 16.5 \\ 16.5 \\ 100 \\$	$\begin{array}{c} 64.4\\ 9.9\\ 6.9\\ \hline \\ 63.9\\ 9\\ 5.7\\ 5\\ 2.7\\ \hline \\ 150\\ \hline \\ 81.6\\ 54\\ 37.5\\ \hline \\ 81.1\\ 51.9\\ 35.1\\ \hline \end{array}$
$ar{ar{\Sigma}}_{np}^{ ext{P}}$ $ar{ar{\Sigma}}_{np}^{ ext{J}}$ $ar{ar{\Sigma}}_{np}^{ ext{J}}$ $ar{ar{\Sigma}}_{np}$	$ \begin{array}{r} 5 \\ 15 \\ 25 \\ 5 \\ 15 \\ 25 \\ 50 \\ 100 \\ \\ d n \\ 5 \\ 15 \\ 25 \\ 25 \\ 5 \\ 15 \\ 25 \\ 5 \\ 15 \\ 25 \\ 5 \\ 15 \\ 25 \\ 5 \\ 15 \\ 25 \\ 25 \\ 5 \\ 15 \\ 25 \\ 5 \\ 15 \\ 25 \\ 25 \\ 5 \\ 15 \\ 25 \\ 5 \\ 15 \\ 25 \\ 5 \\ 15 \\ 15 \\ 25 \\ 15 \\ $	M _{np} wi	$ h m{S} = \ au = 0$	- (1/n) I	$ \begin{array}{r} 8\\5\\4.7\\10.4\\5.6\\5.3\\4.5\\3.9\\\hline\\\hline\\p \text{ for sing}\\\hline\\\phantom\\\phantom\\\hline\\\hline\\\hline\\\hline\\\hline\\\hline\\\hline\\\hline\\\hline\\\hline\\\hline\\\hline\\\hline\\\hline\\\hline\\\hline\\\hline\\\hline\\\hline\\\phantom\\\hline\phantom\\\phantom\phantom\\\phantom\phantom\\\phantom\phantom\\\phantom\phantom\\\phantom\phantom\\\phantom\phantom\\\phantom\phantom\\\phantom\phantom\phantom\phantom\phantom\\\phantom\phantom\\\phantom$	$\begin{array}{c} 16\\ 5.5\\ 4.1\\ \hline 17.8\\ 6.2\\ 4.2\\ 4.8\\ 4\\ \hline \end{array}$ gle dep $\tau=0.3\\ \hline 100\\ \hline 18.8\\ 7.1\\ 5.2\\ \hline 19.9\\ 6.9\\ \hline \end{array}$	$20.6 \\ 7.6 \\ 4.7 \\ 22.5 \\ 7.5 \\ 4.9 \\ 4.1 \\ 4.9 \\ artures \\ 3 \\ \hline 150 \\ \hline 29 \\ 14.6 \\ 7.1 \\ 29.8 \\ 14.8 \\ \hline 14.8 \\ \hline $	$\begin{array}{c} 16.5 \\ 4.9 \\ 4.4 \\ \hline 17 \\ 4.2 \\ 3.4 \\ 1.8 \\ 1.1 \\ \hline (\Delta = 0.1) \\ \hline 50 \\ \hline 22.5 \\ 8 \\ 7.2 \\ \hline 22.4 \\ 5.8 \end{array}$	$41.4 \\ 8.7 \\ 5.2 \\ 41.4 \\ 8.3 \\ 4.5 \\ 2.8 \\ 3.2 \\ \tau = 0.6 \\ 100 \\ 58.1 \\ 26.1 \\ 19 \\ 57.2 \\ 24.3 \\ $	$ \begin{array}{r} 64.4 \\ 9.9 \\ 6.9 \\ \hline 63.9 \\ 9 \\ 5.7 \\ 5 \\ 2.7 \\ \hline 5 \\ 150 \\ 81.6 \\ 54 \\ 37.5 \\ 81.1 \\ 51.9 \\ \end{array} $

Statistics: E_{np} Euclidean norm-based statistic defined in Eq. (8); M_{np} supremum norm-based statistic defined in Eq. (9). Estimators: $\bar{\Sigma}_{np}^{P}$ structured plug-in estimator; $\bar{\Sigma}_{np}^{J}$ structured jack-knife estimator.

		E_{np} w	with $oldsymbol{S}$:	$= \hat{\Sigma}_{np}$ f	or single o	departu	$(\Delta =$	= 0.2)		
			$\tau = 0$			$\tau = 0.3$			$\tau = 0.6$	5
$\mathbf{\hat{\Sigma}}_{np}$	d n	50	100	150	50	100	150	50	100	15
	5	16.8	41.5	64.8	34.4	78.2	95.6	94.8	100	10
$ar{\mathbf{\Sigma}}_{np}^{ ext{P}}$	15	7.7	13.8	21.7	12.7	31.6	55.5	48	95.7	10
	25	5.8	9.5	12.5	8.5	19	34	28.3	76.6	96.
	5	21.9	45.6	67	40.8	80.2	96	94.2	100	10
_	15	10.2	14.7	22.7	10.4	28.9	53.2	25.1	91.2	99
$ar{\mathbf{\Sigma}}_{np}^{\mathrm{J}}$	25	6.6	9.8	12.8	4.9	14	28.4	4.4	52	90
	50	5.4	6.6	7	1.2	3.8	7.6	0	3.6	25
	100	3.6	4.1	4.8	0.1	0.8	2.1	0	0	0
		M_{np} v	with $oldsymbol{S}$	$= {oldsymbol{\hat{\Sigma}}}_{np}$ f	for single	departu	ures (Δ =	= 0.2)		
	5	20.8	52.5	75.1	46.9	88.4	98.7	98.7	100	10
$ar{\mathbf{\Sigma}}_{np}^{ ext{P}}$	15	9	32.3	58.3	31.8	80	97.3	97.7	100	10
•	25	6.6	22.8	46.2	26.2	76.6	96	96.4	100	10
	5	24.6	54.4	76.2	50.6	89	98.7	98.7	100	10
	15	9.1	32.3	58.1	28.9	79.2	97	96.4	100	10
$ar{\mathbf{\Sigma}}_{np}^{\mathrm{J}}$	25	6.3	23.2	46.1	23.3	74.8	95.6	93.8	100	1(
np	50	3.9	15	34.5	19.1	67.3	92.5	88.8	100	1(
	100	2.8	9.2	22.8	13.1	57.7	88.7	81.5	100	10
		E_{np} wit	h $\boldsymbol{S} =$	$(1/n)\boldsymbol{I}_p$	for single	e depar	tures (Δ	= 0.2		
			$\tau = 0$			$\tau = 0.3$			$\tau = 0.6$;
$\mathbf{\hat{\Sigma}}_{np}$	d n	50	100	150	50	100	150	50	100	15
	5	17.6	42.2	64.3	29.6	70.4	92.4	88.8	100	10
$ar{\mathbf{\Sigma}}_{np}^{ ext{P}}$	15	8.1	13.7	21.7	5.9	13.2	20.9	12.7	43.3	80
•	25	5.8	9.6	12.5	4.4	8.2	10.7	6.8	16.9	26
	5	21.4	45	66.2	33.3	71.6	92.6	87	99.9	10
	15	10	14.9	22.5	6.3	13.2	20.8	6.6	34.3	7
$ar{\mathbf{\Sigma}}^{\mathrm{J}}_{np}$	25	6.8	9.9	12.6	4.4	8	10.4	2.7	10.2	20
-	50	5.2	6.4	6.8	3.4	4.4	6.9	0.8	3	5
	100	3.4	4	4.7	2.2	3.2	4.4	0.2	0.9	
		M_{np} wi	th $\boldsymbol{S} =$	$(1/n)I_{I}$, for singl	e depar	tures (Δ	= 0.2		
			$\tau = 0$			$\tau = 0.3$		_	$\tau = 0.6$;
$\mathbf{\hat{\Sigma}}_{np}$	d n	50	100	150	50	100	150	50	100	15
	5	21.6	52.7	75.4	43.4	86.1	98.3	97.7	100	10
$ar{\mathbf{\Sigma}}_{np}^{ ext{P}}$	15	8.8	32.4	58.2	17	60.8	89.9	90	100	10
· · r	25	6.6	23.2	46.1	80.3	49.6	82.4	80	100	10
	5	24.6	54.3	76.5	45.3	86.4	98.4	97.6	100	10
	15	9.1	32.3	58.1	16.3	60.2	89.7	84.9	100	10
$ar{\mathbf{\Sigma}}_{np}^{\mathrm{J}}$	25	6.4	23.3	45.9	10	48.3	81.9	71.8	100	10
·*P	50	4	14.8	34.5	7.9	32.7	69.3	46.8	99.8	10
			-	-						

Table E.21: Estimated rejection rates (in %) of tests of H_0^* with $\mathcal{G} = \{\{1, \ldots, d\}\}$ performed at nominal level 5%. Each entry is based on 2500 $n \times d$ datasets drawn from a Normal copula with Kendall's tau matrix T_{Δ} in Eq. (19) (i) with $\Delta = 0.2$; T is as in Eq. (17).

Statistics: E_{np} Euclidean norm-based statistic defined in Eq. (8); M_{np} supremum norm-based statistic defined in Eq. (9). Estimators: $\bar{\Sigma}_{np}^{P}$ structured plug-in estimator; $\bar{\Sigma}_{np}^{J}$ structured jack-knife estimator.

Table E.22: Estimated rejection rates (in %) of tests of H_0^* with $\mathcal{G} = \{\{1, \ldots, d\}\}$ performed at nominal level 5%. Each entry is based on 1000 $n \times d$ datasets drawn from a t_4 copula with Kendall's tau matrix T_{Δ} in Eq. (19) (i) with $\Delta = 0.2$; T is as in Eq. (17).

		E_{np} w	with $oldsymbol{S}$ =	$= {oldsymbol{\hat{\Sigma}}}_{np}$ i	for single o	departu	ures (Δ	= 0.2)		
			$\tau = 0$			$\tau = 0.3$	5		$\tau = 0.6$	5
$\mathbf{\hat{\Sigma}}_{np}$	d n	50	100	150	50	100	150	50	100	150
	5	12.7	32.8	50.5	25.3	65.2	88.1	84.7	100	100
$ar{\mathbf{\Sigma}}_{np}^{ ext{P}}$	15	6.5	10.4	15.9	10.8	23.3	41.8	33	83.9	98.6
	25	5.1	7.8	10.2	5.8	13.3	24.1	18.9	55.6	84.5
	5	19.6	37.1	53.4	32.1	68.9	89.4	86.5	100	100
₹J	15 25	8.9	12.1	17.7	11.9	24.6	42.1	22.1	78.2	98.4 77.4
$ar{\mathbf{\Sigma}}_{np}^{\mathrm{J}}$	$\frac{25}{50}$	$\begin{array}{c} 8.5\\ 8.4\end{array}$	$\begin{array}{c} 10\\ 9.5 \end{array}$	$11.7 \\ 9$	$5.6 \\ 4.5$	$12.7 \\ 6.4$	$23.5 \\ 9.2$	$7.2 \\ 0.5$	$\begin{array}{c} 40.9 \\ 6.2 \end{array}$	$77.4 \\ 20.4$
	100	13.8	9.9	9.3	4.5	3.7	4.8	0.1	0.2	1.9
		M_{np} v	with $oldsymbol{S}$	$= \hat{\mathbf{\Sigma}}_{np}$	for single	departi	1 res (Δ	= 0.2)		
	5	18.7	40.2	63	34.8	76	95.9	94.7	100	100
$ar{\mathbf{\Sigma}}_{np}^{ ext{P}}$	15	6.9	23	44.2	20.3	65.5	91.1	88.4	100	100
1	25	5	14.8	34.6	17.8	56.9	87.8	87.3	99.8	100
	5	21.5	42.3	64.7	39	77.9	96.3	94.9	100	100
	15	7.7	23.5	44.4	20.5	64.8	91.1	86.1	100	100
$ar{\mathbf{\Sigma}}_{np}^{\mathrm{J}}$	25	5.5	15.2	34.6	16.8	56.8	87.7	84.2	99.8	100
	50	2.8	8.9	23.1	10.4	47.7	80.3	71.9	100	100
	100	1.6	7.4	14.4	10.1	38.5	71.3	65.9	99.3	100
		E_{np} wit	th $S =$	$(1/n)I_n$, for single	e depar	tures (Δ	$\Delta = 0.2)$		
			$\tau = 0$			$\tau = 0.3$	5		$\tau = 0.6$;
$\hat{\mathbf{\Sigma}}_{np}$	d n	50	$\tau = 0$ 100	150	50	$ au = 0.3 \\ 100$	150	50	$\tau = 0.6$ 100	5 150
	$\frac{d n}{5}$	50		150 51.4				50 76		
$rac{\hat{oldsymbol{\Sigma}}_{np}}{ar{oldsymbol{\Sigma}}_{np}^{ ext{P}}}$	5 15	13 6.2	100 33.3 10.4	$51.4 \\ 15.2$		100 54.3 10.6	150 81.1 17.4	76 10.5	100 99.8 26.2	150 100 55.4
	5	13	100 33.3	51.4	50 21.1	100 54.3	150 81.1	76	100 99.8	150 100
	5 15 25 5	$ 13 \\ 6.2 \\ 5.5 \\ 19.3 $	100 33.3 10.4 7.7 36.7	51.4 15.2 10.2 53.3		$ \begin{array}{r} 100 \\ 54.3 \\ 10.6 \\ 7.5 \\ 57.6 \end{array} $	150 81.1 17.4 8.5 81.9	76 10.5 6 77	100 99.8 26.2 11.6 99.8	150 100 55.4 18.9 100
$ar{oldsymbol{\Sigma}}_{np}^{ ext{P}}$	$5 \\ 15 \\ 25 \\ 5 \\ 15$	$ \begin{array}{r} 13 \\ 6.2 \\ 5.5 \\ 19.3 \\ 8.8 \\ \end{array} $	100 33.3 10.4 7.7 36.7 12	$51.4 \\ 15.2 \\ 10.2 \\ 53.3 \\ 17.4$		100 54.3 10.6 7.5 57.6 11.9	150 81.1 17.4 8.5 81.9 18.5	76 10.5 6 77 8.1	100 99.8 26.2 11.6 99.8 23.2	150 100 55.4 18.9 100 52.3
	$5 \\ 15 \\ 25 \\ 5 \\ 15 \\ 25 \\ 25$	$ \begin{array}{r} 13 \\ 6.2 \\ 5.5 \\ 19.3 \\ 8.8 \\ 8.3 \\ \end{array} $	100 33.3 10.4 7.7 36.7 12 10	$51.4 \\ 15.2 \\ 10.2 \\ 53.3 \\ 17.4 \\ 11.6 \\$		100 54.3 10.6 7.5 57.6 11.9 8.6	150 81.1 17.4 8.5 81.9 18.5 9.3	$ \begin{array}{r} 76 \\ 10.5 \\ 6 \\ 77 \\ 8.1 \\ 4.4 \end{array} $	100 99.8 26.2 11.6 99.8 23.2 9.6	150 100 55.4 18.9 100 52.3 15.3
$ar{oldsymbol{\Sigma}}_{np}^{ ext{P}}$	$5 \\ 15 \\ 25 \\ 5 \\ 15 \\ 25 \\ 50 \\ 50 \\ $	13 6.2 5.5 19.3 8.8 8.3 8.2	$ \begin{array}{r} 100 \\ 33.3 \\ 10.4 \\ 7.7 \\ 36.7 \\ 12 \\ 10 \\ 9.6 \\ \end{array} $	$51.4 \\ 15.2 \\ 10.2 \\ 53.3 \\ 17.4 \\ 11.6 \\ 8.8 \\$		100 54.3 10.6 7.5 57.6 11.9 8.6 4.4	150 81.1 17.4 8.5 81.9 18.5 9.3 4.9	$ \begin{array}{r} 76\\ 10.5\\ 6\\ 77\\ 8.1\\ 4.4\\ 1.8\\ \end{array} $	100 99.8 26.2 11.6 99.8 23.2 9.6 5.7	$ 150 100 55.4 18.9 100 52.3 15.3 5.9 } $
$ar{oldsymbol{\Sigma}}_{np}^{ ext{P}}$	$5 \\ 15 \\ 25 \\ 5 \\ 15 \\ 25 \\ 25$	$ \begin{array}{r} 13 \\ 6.2 \\ 5.5 \\ 19.3 \\ 8.8 \\ 8.3 \\ 8.2 \\ 13.1 \\ \end{array} $	$ \begin{array}{r} 100 \\ 33.3 \\ 10.4 \\ 7.7 \\ 36.7 \\ 12 \\ 10 \\ 9.6 \\ 9.9 \\ \end{array} $	$51.4 \\ 15.2 \\ 10.2 \\ 53.3 \\ 17.4 \\ 11.6 \\ 8.8 \\ 9.1 \\ $		$ \begin{array}{r} 100 \\ 54.3 \\ 10.6 \\ 7.5 \\ 57.6 \\ 11.9 \\ 8.6 \\ 4.4 \\ 4.7 \\ \end{array} $	150 81.1 17.4 8.5 81.9 18.5 9.3 4.9 4.1	$ \begin{array}{r} 76\\ 10.5\\ 6\\ 77\\ 8.1\\ 4.4\\ 1.8\\ 0.6\\ \end{array} $	100 99.8 26.2 11.6 99.8 23.2 9.6	150 100 55.4 18.9 100 52.3 15.3
$ar{oldsymbol{\Sigma}}_{np}^{ ext{P}}$	$5 \\ 15 \\ 25 \\ 5 \\ 15 \\ 25 \\ 50 \\ 50 \\ $	$ \begin{array}{r} 13 \\ 6.2 \\ 5.5 \\ 19.3 \\ 8.8 \\ 8.3 \\ 8.2 \\ 13.1 \\ \end{array} $	$ \begin{array}{r} 100 \\ 33.3 \\ 10.4 \\ 7.7 \\ 36.7 \\ 12 \\ 10 \\ 9.6 \\ 9.9 \\ \end{array} $	$51.4 \\ 15.2 \\ 10.2 \\ 53.3 \\ 17.4 \\ 11.6 \\ 8.8 \\ 9.1 \\ $		$ \begin{array}{r} 100 \\ 54.3 \\ 10.6 \\ 7.5 \\ 57.6 \\ 11.9 \\ 8.6 \\ 4.4 \\ 4.7 \\ e \ depar \end{array} $	150 81.1 17.4 8.5 81.9 18.5 9.3 4.9 4.1 *tures (.	$ \begin{array}{r} 76\\ 10.5\\ 6\\ 77\\ 8.1\\ 4.4\\ 1.8\\ 0.6\\ \end{array} $	100 99.8 26.2 11.6 99.8 23.2 9.6 5.7	$ \begin{array}{r} 150 \\ 100 \\ 55.4 \\ 18.9 \\ 100 \\ 52.3 \\ 15.3 \\ 5.9 \\ 3.8 \\ \end{array} $
$ar{oldsymbol{\Sigma}}_{np}^{ ext{P}}$	$5 \\ 15 \\ 25 \\ 5 \\ 15 \\ 25 \\ 50 \\ 50 \\ $	$ \begin{array}{r} 13 \\ 6.2 \\ 5.5 \\ 19.3 \\ 8.8 \\ 8.3 \\ 8.2 \\ 13.1 \\ \end{array} $	$ \begin{array}{r} 100\\ 33.3\\ 10.4\\ 7.7\\ 36.7\\ 12\\ 10\\ 9.6\\ 9.9\\ \text{th } S = \end{array} $	$51.4 \\ 15.2 \\ 10.2 \\ 53.3 \\ 17.4 \\ 11.6 \\ 8.8 \\ 9.1 \\ $		$ \begin{array}{r} 100 \\ 54.3 \\ 10.6 \\ 7.5 \\ 57.6 \\ 11.9 \\ 8.6 \\ 4.4 \\ 4.7 \\ \end{array} $	150 81.1 17.4 8.5 81.9 18.5 9.3 4.9 4.1 *tures (.	$ \begin{array}{r} 76\\ 10.5\\ 6\\ 77\\ 8.1\\ 4.4\\ 1.8\\ 0.6\\ \end{array} $	100 99.8 26.2 11.6 99.8 23.2 9.6 5.7 1.7	$ \begin{array}{r} 150 \\ 100 \\ 55.4 \\ 18.9 \\ 100 \\ 52.3 \\ 15.3 \\ 5.9 \\ 3.8 \\ \end{array} $
$ar{oldsymbol{\Sigma}}_{np}^{ ext{P}}$ $ar{oldsymbol{\Sigma}}_{np}^{ ext{J}}$	5 15 25 5 15 25 50 100	$ \begin{array}{c} 13\\ 6.2\\ 5.5\\ 19.3\\ 8.8\\ 8.3\\ 8.2\\ 13.1\\ M_{np} \text{ wir}\\ -50\\ \end{array} $	$ \begin{array}{c} 100\\ 33.3\\ 10.4\\ 7.7\\ 36.7\\ 12\\ 10\\ 9.6\\ 9.9\\ \begin{array}{c} \end{array} $ th $S = \\ \tau = 0\\ 100\\ \end{array} $	$51.4 \\ 15.2 \\ 10.2 \\ 53.3 \\ 17.4 \\ 11.6 \\ 8.8 \\ 9.1 \\ (1/n)I_{1} \\ 150$		$ \begin{array}{r} 100 \\ 54.3 \\ 10.6 \\ 7.5 \\ 57.6 \\ 11.9 \\ 8.6 \\ 4.4 \\ 4.7 \\ e \ depar \\ au = 0.3 \\ 100 \end{array} $	150 81.1 17.4 8.5 81.9 18.5 9.3 4.9 4.1 rtures ($\begin{array}{c} 76\\ 10.5\\ 6\\ \hline 77\\ 8.1\\ 4.4\\ 1.8\\ 0.6\\ \hline \Delta=0.2)\\ \end{array}$	$\begin{array}{c} 100\\ 99.8\\ 26.2\\ 11.6\\ 99.8\\ 23.2\\ 9.6\\ 5.7\\ 1.7\\ \tau=0.6\end{array}$	150 100 55.4 18.9 100 52.3 15.3 5.9 3.8
$ar{ar{\Sigma}}_{np}^{ ext{P}}$ $ar{ar{\Sigma}}_{np}^{ ext{J}}$ $ar{ar{\Sigma}}_{np}^{ ext{J}}$	$ \begin{array}{c} 5 \\ 15 \\ 25 \\ 5 \\ 15 \\ 25 \\ 50 \\ 100 \\ \\ d n \\ \end{array} $	$ \begin{array}{c} 13\\ 6.2\\ 5.5\\ 19.3\\ 8.8\\ 8.3\\ 8.2\\ 13.1\\ M_{np} \text{ with} $	$ \begin{array}{r} 100 \\ 33.3 \\ 10.4 \\ 7.7 \\ 36.7 \\ 12 \\ 10 \\ 9.6 \\ 9.9 \\ \text{th } \mathbf{S} = \\ \tau = 0 \end{array} $	$51.4 \\ 15.2 \\ 10.2 \\ 53.3 \\ 17.4 \\ 11.6 \\ 8.8 \\ 9.1 \\ (1/n)I_{2}$		$ \begin{array}{r} 100 \\ 54.3 \\ 10.6 \\ 7.5 \\ 57.6 \\ 11.9 \\ 8.6 \\ 4.4 \\ 4.7 \\ e \ depan \\ \tau = 0.3 \end{array} $	150 81.1 17.4 8.5 81.9 18.5 9.3 4.9 4.1 rtures ($ \begin{array}{r} 76 \\ 10.5 \\ 6 \\ 77 \\ 8.1 \\ 4.4 \\ 1.8 \\ 0.6 \\ \Delta = 0.2) \\ \hline 50 \end{array} $	$\begin{array}{c} 100\\ 99.8\\ 26.2\\ 11.6\\ 99.8\\ 23.2\\ 9.6\\ 5.7\\ 1.7\\ \hline \tau=0.6\\ 100\\ \end{array}$	150 100 55.4 18.9 100 52.3 15.3 5.9 3.8 5 150
$ar{oldsymbol{\Sigma}}_{np}^{ ext{P}}$ $ar{oldsymbol{\Sigma}}_{np}^{ ext{J}}$	$5 \\ 15 \\ 25 \\ 5 \\ 15 \\ 25 \\ 50 \\ 100 \\ d n \\ 5$	$ \begin{array}{r} 13 \\ 6.2 \\ 5.5 \\ 19.3 \\ 8.8 \\ 8.3 \\ 8.2 \\ 13.1 \\ M_{np} \text{ with} \\ \hline 50 \\ 18.8 \\ \end{array} $	$ \begin{array}{r} 100 \\ 33.3 \\ 10.4 \\ 7.7 \\ 36.7 \\ 12 \\ 10 \\ 9.6 \\ 9.9 \\ \end{array} $ th $S = \frac{\tau = 0}{\tau = 0}$ $ \begin{array}{r} 100 \\ 40 \end{array} $	$51.4 \\ 15.2 \\ 10.2 \\ 53.3 \\ 17.4 \\ 11.6 \\ 8.8 \\ 9.1 \\ (1/n)I_{j} \\ 150 \\ 63.1 \\ $		$ \begin{array}{r} 100 \\ 54.3 \\ 10.6 \\ 7.5 \\ 57.6 \\ 11.9 \\ 8.6 \\ 4.4 \\ 4.7 \\ e \ depan \\ \tau = 0.3 \\ 100 \\ 72 \end{array} $	150 81.1 17.4 8.5 81.9 18.5 9.3 4.9 4.1 *tures ($ \begin{array}{r} 76 \\ 10.5 \\ 6 \\ 77 \\ 8.1 \\ 4.4 \\ 1.8 \\ 0.6 \\ \Delta = 0.2) \\ \hline 50 \\ 92.8 \end{array} $	$\begin{array}{c} 100\\ 99.8\\ 26.2\\ 11.6\\ 99.8\\ 23.2\\ 9.6\\ 5.7\\ 1.7\\ \hline \tau=0.6\\ 100\\ 100\\ \end{array}$	150 100 55.4 18.9 100 52.3 15.3 5.9 3.8 5 150 100
$ar{ar{\Sigma}}_{np}^{ ext{P}}$ $ar{ar{\Sigma}}_{np}^{ ext{J}}$ $ar{ar{\Sigma}}_{np}^{ ext{J}}$	$5 \\ 15 \\ 25 \\ 5 \\ 15 \\ 25 \\ 50 \\ 100 \\ d n \\ 5 \\ 15 \\ 15 \\ d n \\ b n \\$	$ \begin{array}{r} 13 \\ 6.2 \\ 5.5 \\ 19.3 \\ 8.8 \\ 8.3 \\ 8.2 \\ 13.1 \\ M_{np} \text{ with} \\ \hline 50 \\ 18.8 \\ 6.9 \\ \end{array} $	$ \begin{array}{r} 100 \\ 33.3 \\ 10.4 \\ 7.7 \\ 36.7 \\ 12 \\ 10 \\ 9.6 \\ 9.9 \\ th S = \\ \hline \tau = 0 \\ \hline 100 \\ 40 \\ 22.8 \\ 14.9 \\ 42.1 \end{array} $	$51.4 \\ 15.2 \\ 10.2 \\ 53.3 \\ 17.4 \\ 11.6 \\ 8.8 \\ 9.1 \\ (1/n)I_{2} \\ (1/n)I_{3} \\ 150 \\ 63.1 \\ 44 \\ 150 \\ 63.1 \\ 44 \\ 150 \\ 10$		$ \begin{array}{r} 100 \\ 54.3 \\ 10.6 \\ 7.5 \\ 57.6 \\ 11.9 \\ 8.6 \\ 4.4 \\ 4.7 \\ e \ depan \\ \tau = 0.3 \\ 100 \\ 72 \\ 45.5 \\ \end{array} $	150 81.1 17.4 8.5 81.9 18.5 9.3 4.9 4.1 ttures (3 150 92.9 76.3	$ \begin{array}{r} 76 \\ 10.5 \\ 6 \\ 77 \\ 8.1 \\ 4.4 \\ 1.8 \\ 0.6 \\ \Delta = 0.2) \\ \hline 50 \\ 92.8 \\ 68.6 \\ \end{array} $	$\begin{array}{c} 100\\ 99.8\\ 26.2\\ 11.6\\ 99.8\\ 23.2\\ 9.6\\ 5.7\\ 1.7\\ \hline \tau=0.6\\ 100\\ 100\\ 99.9 \end{array}$	150 100 55.4 18.9 100 52.3 15.3 5.9 3.8 5 150 100 100 100
$ar{ar{\Sigma}}^{ ext{P}}_{np}$ $ar{ar{\Sigma}}^{ ext{J}}_{np}$ $ar{ar{\Sigma}}^{ ext{J}}_{np}$ $ar{ar{\Sigma}}^{ ext{D}}_{np}$	$ \begin{array}{r} 5 \\ 5 \\ 25 \\ 5 \\ 25 \\ 50 \\ 100 \\ \\ d n \\ 5 \\ 15 \\ 25 \\ 5 \\ 15 \\ 5 \\ 15 \\ 25 \\ 5 \\ 15 \\ 15 \\ 25 \\ 5 \\ 15 \\ 15 \\ 25 \\ 5 \\ 15 \\ 3 \\ 10 \\ 1$	$ \begin{array}{r} 13 \\ 6.2 \\ 5.5 \\ 19.3 \\ 8.8 \\ 8.3 \\ 8.2 \\ 13.1 \\ M_{np} \text{ wir} \\ \hline 50 \\ 18.8 \\ 6.9 \\ 4.8 \\ \end{array} $	$ \begin{array}{r} 100 \\ 33.3 \\ 10.4 \\ 7.7 \\ 36.7 \\ 12 \\ 10 \\ 9.6 \\ 9.9 \\ \text{th } S = \\ \hline \tau = 0 \\ \hline 100 \\ 40 \\ 22.8 \\ 14.9 \\ \end{array} $	$51.4 \\ 15.2 \\ 10.2 \\ 53.3 \\ 17.4 \\ 11.6 \\ 8.8 \\ 9.1 \\ (1/n)I \\ 150 \\ 63.1 \\ 44 \\ 34.6 \\ 150 \\ 100 \\ $		$ \begin{array}{r} 100 \\ 54.3 \\ 10.6 \\ 7.5 \\ 57.6 \\ 11.9 \\ 8.6 \\ 4.4 \\ 4.7 \\ e \ depar \\ \tau = 0.3 \\ 100 \\ 72 \\ 45.5 \\ 29.9 \\ \end{array} $	150 81.1 17.4 8.5 81.9 18.5 9.3 4.9 4.1 etures ($ \begin{array}{r} 76 \\ 10.5 \\ 6 \\ 77 \\ 8.1 \\ 4.4 \\ 1.8 \\ 0.6 \\ \Delta = 0.2) \\ \hline 50 \\ 92.8 \\ 68.6 \\ 53.5 \\ \end{array} $	$\begin{array}{c} 100\\ 99.8\\ 26.2\\ 11.6\\ 99.8\\ 23.2\\ 9.6\\ 5.7\\ 1.7\\ \hline \\ \tau=0.6\\ 100\\ 99.9\\ 99.1\\ \end{array}$	150 100 55.4 18.9 100 52.3 15.3 5.9 3.8 5 150 100 100 100 100 100 100 100 100 100 100 100 100 100
$ar{ar{\Sigma}}_{np}^{ ext{P}}$ $ar{ar{\Sigma}}_{np}^{ ext{J}}$ $ar{ar{\Sigma}}_{np}^{ ext{J}}$	$ \begin{array}{r} 5 \\ 5 \\ 25 \\ 5 \\ 25 \\ 50 \\ 100 \\ \\ d n \\ 5 \\ 15 \\ 25 \\ 3 \\ 15 \\ 25 \\ 3 \\ 15 \\ 25 \\ 3 \\ 15 \\ 25 \\ 3 \\ 15 \\ 25 \\ 15 \\ 15 \\ 25 \\ 15 \\ 15 \\ $	$ \begin{array}{c} 13\\ 6.2\\ 5.5\\ 19.3\\ 8.8\\ 8.3\\ 8.2\\ 13.1\\ M_{np} \text{ with}\\ \hline 50\\ 18.8\\ 6.9\\ 4.8\\ 21.5\\ 7.5\\ 5.3\\ \end{array} $	$ \begin{array}{c} 100\\ 33.3\\ 10.4\\ 7.7\\ 36.7\\ 12\\ 10\\ 9.6\\ 9.9\\ \end{array} $ th $S = \tau = 0$ $ \begin{array}{c} \tau = 0\\ 100\\ 40\\ 22.8\\ 14.9\\ 42.1\\ 23.1\\ 15\\ \end{array} $	$51.4 \\ 15.2 \\ 10.2 \\ 53.3 \\ 17.4 \\ 11.6 \\ 8.8 \\ 9.1 \\ (1/n)I_{2} \\ (1/n)I_{3} \\ 150 \\ 63.1 \\ 44 \\ 34.6 \\ 63.9 \\ 44.6 \\ 34.5 \\ \end{cases}$		$\begin{array}{c} 100\\ 54.3\\ 10.6\\ 7.5\\ 57.6\\ 11.9\\ 8.6\\ 4.4\\ 4.7\\ e \ depar\\ \tau=0.3\\ 100\\ \hline 72\\ 45.5\\ 29.9\\ \hline 73.3\\ 45.2\\ 29.3\\ \end{array}$	150 81.1 17.4 8.5 81.9 18.5 9.3 4.9 4.1 ctures (3 150 92.9 76.3 67.3 93.3 76.2 66.8	$\begin{array}{c} 76\\ 10.5\\ 6\\ \hline\\ 77\\ 8.1\\ 4.4\\ 1.8\\ 0.6\\ \hline\\ \Delta = 0.2)\\ \hline\\ \hline\\ 50\\ \hline\\ 92.8\\ 68.6\\ 53.5\\ \hline\\ 92.6\\ 63.5\\ 45.1\\ \hline\end{array}$	$\begin{array}{c} 100\\ 99.8\\ 26.2\\ 11.6\\ 99.8\\ 23.2\\ 9.6\\ 5.7\\ 1.7\\ \hline \\ \tau=0.6\\ 100\\ 99.9\\ 99.1\\ 100\\ 99.8\\ 99\end{array}$	150 100 55.4 18.9 100 52.3 15.3 5.9 3.8 5 150 100 100 100 100 100 100 100 100 100 100 100 100 100 100 100
$ar{ar{\Sigma}}^{ ext{P}}_{np}$ $ar{ar{\Sigma}}^{ ext{J}}_{np}$ $ar{ar{\Sigma}}^{ ext{J}}_{np}$ $ar{ar{\Sigma}}^{ ext{D}}_{np}$	$ \begin{array}{r} 5 \\ 5 \\ 25 \\ 5 \\ 25 \\ 50 \\ 100 \\ \\ d n \\ 5 \\ 15 \\ 25 \\ 5 \\ 15 \\ 5 \\ 15 \\ 25 \\ 5 \\ 15 \\ 15 \\ 25 \\ 5 \\ 15 \\ 15 \\ 25 \\ 5 \\ 15 \\ 3 \\ 10 \\ 1$	$ \begin{array}{r} 13 \\ 6.2 \\ 5.5 \\ 19.3 \\ 8.8 \\ 8.3 \\ 8.2 \\ 13.1 \\ \overline{M_{np} \text{ wir}} \\ \hline 50 \\ 18.8 \\ 6.9 \\ 4.8 \\ 21.5 \\ 7.5 \\ \end{array} $	$ \begin{array}{r} 100\\ 33.3\\ 10.4\\ 7.7\\ 36.7\\ 12\\ 10\\ 9.6\\ 9.9\\ \end{array} $ th $S = \tau = 0$ $ \begin{array}{r} \tau = 0\\ 100\\ 22.8\\ 14.9\\ 42.1\\ 23.1\\ \end{array} $	$51.4 \\ 15.2 \\ 10.2 \\ 53.3 \\ 17.4 \\ 11.6 \\ 8.8 \\ 9.1 \\ (1/n) I_{j} \\ 150 \\ 63.1 \\ 44 \\ 34.6 \\ 63.9 \\ 44.6 \\ $		$\begin{array}{c} 100\\ 54.3\\ 10.6\\ 7.5\\ 57.6\\ 11.9\\ 8.6\\ 4.4\\ 4.7\\ e \ depar\\ \tau=0.3\\ 100\\ \hline 72\\ 45.5\\ 29.9\\ \hline 73.3\\ 45.2\\ \end{array}$	150 81.1 17.4 8.5 81.9 18.5 9.3 4.9 4.1 etures ($\begin{array}{c} 76\\ 10.5\\ 6\\ \hline \\ 77\\ 8.1\\ 4.4\\ 1.8\\ 0.6\\ \hline \\ \Delta = 0.2)\\ \hline \\ \hline \\ 50\\ \hline \\ 92.8\\ 68.6\\ 53.5\\ \hline \\ 92.6\\ 63.5\\ \hline \end{array}$	$\begin{array}{c} 100\\ 99.8\\ 26.2\\ 11.6\\ 99.8\\ 23.2\\ 9.6\\ 5.7\\ 1.7\\ \hline \\ \tau=0.6\\ 100\\ 99.9\\ 99.1\\ 100\\ 99.8\\ \end{array}$	150 100 55.4 18.9 100 52.3 15.3 5.9 3.8 5 150 100 100 100 100 100 100 100 100 100 100 100 100 100

Statistics: E_{np} Euclidean norm-based statistic defined in Eq. (8); M_{np} supremum norm-based statistic defined in Eq. (9). Estimators: $\bar{\Sigma}_{np}^{P}$ structured plug-in estimator; $\bar{\Sigma}_{np}^{J}$ structured jack-knife estimator.

Table E.23: Estimated rejection rates (in %) of tests of H_0^* with $\mathcal{G} = \{\{1, \ldots, d\}\}$ performed at nominal level 5%. Each entry is based on 1000 $n \times d$ datasets drawn from a Gumbel copula with Kendall's tau matrix T_{Δ} in Eq. (19) (i) with $\Delta = 0.2$; T is as in Eq. (17).

		E_{np} v	with $oldsymbol{S}$:	$= {oldsymbol{\hat{\Sigma}}}_{np}$:	for single o	departu	tres (Δ	= 0.2)		
			$\tau = 0$			$\tau = 0.3$	5		$\tau = 0.6$;
$\mathbf{\hat{\Sigma}}_{np}$	d n	50	100	150	50	100	150	50	100	150
	5	16	42.8	64.9	30.7	73.4	91.4	89.2	100	100
$ar{\mathbf{\Sigma}}_{np}^{ ext{P}}$	15 25	7.1	15.5	22.5	12.7	27.7	50.8	46.9	93.3 70.4	99.6 02.7
	25	5.8	9.1	10.6	9	16.7	27.4	24.1	70.4	92.7
	5 15	22 10.1	47.5	67.4	36.5	75.3 26.6	92.3	89.7	100	100
$ar{\mathbf{\Sigma}}_{np}^{\mathrm{J}}$	$\frac{15}{25}$	$\begin{array}{c} 10.1 \\ 6.7 \end{array}$	$\begin{array}{c} 16.7 \\ 9.5 \end{array}$	$23.6 \\ 10.7$	$12.1 \\ 6.2$	$26.6 \\ 13.4$	$49.5 \\ 24.7$	$28.8 \\ 5$	$\frac{88.7}{49.2}$	$99.2 \\ 85.9$
Δ_{np}	$\frac{20}{50}$	5.4	5.3	8.4	1.7	4.6	10.4	0.2	5.3	28.1
	100	4.2	3.7	4.2	0.2	0.9	2.5	0	0	0.6
		M_{np} v	with $oldsymbol{S}$	$= \hat{\mathbf{\Sigma}}_{np}$	for single	departı	1 res (Δ	= 0.2)		
	5	22.3	52.6	76.4	43.8	84.3	96.8	97	100	100
$ar{\mathbf{\Sigma}}_{np}^{ ext{P}}$	15	9.6	32.2	58.8	29.6	72.3	96	93.6	100	100
	25	8.4	26.1	45.3	22.6	69.3	92.3	90.9	100	100
	5	25.3	54.2	78.4	46.6	85.1	97.4	96.8	100	100
	15	10.2	32.9	58.9	27.9	71.4	95.9	92.1	100	100
$ar{\mathbf{\Sigma}}_{np}^{\mathrm{J}}$	25	8.2	26.2	45.1	21.2	67.7	92	87.1	100	100
	50	4.3	17.1	34.9	16	58.9	87.1	82.7	99.9	100
	100	2.4	10.6	26.6	13.6	50.8	81.6	72.7	99.9	100
		E_{np} wit	th $S =$	$(1/n)I_{1}$	$_p$ for single	e depar	tures (.	$\Delta = 0.2)$		
			$\tau = 0$			$\tau = 0.3$	}		$\tau = 0.6$	j
$\hat{\mathbf{\Sigma}}_{np}$	d n	50	$\tau = 0$ 100	150	50	$ au = 0.3 \\ 100$	150	50	$\tau = 0.6$ 100	5 150
	5	50 17.3		150 66				50 81.5		
${\hat{\Sigma}_{np}} \over {ar{\Sigma}_{np}^{ m P}}$	5 15	$17.3 \\ 7.4$	100 43 15.5	$66 \\ 22.5$	50 28.4 8	100 68.3 13.5	150 89 23.9	81.5 11.9	100 99.8 32.7	150 100 59.1
	5	17.3	100 43	66	50 28.4	100 68.3	150 89	81.5	100 99.8	150 100
	5 15 25 5	17.3 7.4 5.7 22.3	$ \begin{array}{r} 100 \\ 43 \\ 15.5 \\ 8.9 \\ 46.4 \end{array} $	66 22.5 10.6 67.5		100 68.3 13.5 7.7 70.8	150 89 23.9 11.3 90	81.5 11.9 4.6 81	100 99.8 32.7 11.5 99.8	150 100 59.1 20.1 100
$ar{oldsymbol{\Sigma}}_{np}^{ ext{P}}$	$5 \\ 15 \\ 25 \\ 5 \\ 15$	$ \begin{array}{r} 17.3 \\ 7.4 \\ 5.7 \\ 22.3 \\ 9.5 \\ \end{array} $	$ \begin{array}{r} 100 \\ 43 \\ 15.5 \\ 8.9 \\ 46.4 \\ 16.4 \end{array} $	66 22.5 10.6 67.5 23		100 68.3 13.5 7.7 70.8 13.4	150 89 23.9 11.3 90 23.7	81.5 11.9 4.6 81 9.1	100 99.8 32.7 11.5 99.8 28.1	150 100 59.1 20.1 100 55.5
	$5 \\ 15 \\ 25 \\ 5 \\ 15 \\ 25 \\ 25$	$ 17.3 \\ 7.4 \\ 5.7 \\ 22.3 \\ 9.5 \\ 6.6 \\ $	100 43 15.5 8.9 46.4 16.4 9.4	$ \begin{array}{r} 66\\ 22.5\\ 10.6\\ 67.5\\ 23\\ 10.5\\ \end{array} $	50 28.4 8 4.3 32.7 9 3.8	100 68.3 13.5 7.7 70.8 13.4 7.2	150 89 23.9 11.3 90 23.7 10.7	81.5 11.9 4.6 81 9.1 3.4	100 99.8 32.7 11.5 99.8 28.1 7.7	150 100 59.1 20.1 100 55.5 17.2
$ar{oldsymbol{\Sigma}}_{np}^{ ext{P}}$	$5 \\ 15 \\ 25 \\ 5 \\ 15 \\ 25 \\ 50 \\ 50$	$ 17.3 \\ 7.4 \\ 5.7 \\ 22.3 \\ 9.5 \\ 6.6 \\ 5.3 \\ $	$ \begin{array}{r} 100 \\ 43 \\ 15.5 \\ 8.9 \\ 46.4 \\ 16.4 \\ 9.4 \\ 5.3 \\ \end{array} $	$\begin{array}{r} 66\\ 22.5\\ 10.6\\ 67.5\\ 23\\ 10.5\\ 8.4\\ \end{array}$		$ \begin{array}{r} 100 \\ 68.3 \\ 13.5 \\ 7.7 \\ 70.8 \\ 13.4 \\ 7.2 \\ 4 \end{array} $	150 89 23.9 11.3 90 23.7 10.7 4.8	81.5 11.9 4.6 81 9.1 3.4 1.9	100 99.8 32.7 11.5 99.8 28.1 7.7 3.2	150 100 59.1 20.1 100 55.5 17.2 6.1
$ar{oldsymbol{\Sigma}}_{np}^{ ext{P}}$	$5 \\ 15 \\ 25 \\ 5 \\ 15 \\ 25 \\ 25$	$ \begin{array}{r} 17.3 \\ 7.4 \\ 5.7 \\ 22.3 \\ 9.5 \\ 6.6 \\ 5.3 \\ 4.3 \\ \end{array} $	$ \begin{array}{r} 100\\ 43\\ 15.5\\ 8.9\\ 46.4\\ 16.4\\ 9.4\\ 5.3\\ 3.9\\ \end{array} $	$\begin{array}{r} 66\\ 22.5\\ 10.6\\ 67.5\\ 23\\ 10.5\\ 8.4\\ 4.2\\ \end{array}$	50 28.4 8 4.3 32.7 9 3.8	$ \begin{array}{r} 100\\ 68.3\\ 13.5\\ 7.7\\ 70.8\\ 13.4\\ 7.2\\ 4\\ 3\end{array} $	150 89 23.9 11.3 90 23.7 10.7 4.8 4.2	$81.5 \\ 11.9 \\ 4.6 \\ 81 \\ 9.1 \\ 3.4 \\ 1.9 \\ 0.9 \\ 0.9$	100 99.8 32.7 11.5 99.8 28.1 7.7	150 100 59.1 20.1 100 55.5 17.2
$ar{oldsymbol{\Sigma}}_{np}^{ ext{P}}$	$5 \\ 15 \\ 25 \\ 5 \\ 15 \\ 25 \\ 50 \\ 50$	$ \begin{array}{r} 17.3 \\ 7.4 \\ 5.7 \\ 22.3 \\ 9.5 \\ 6.6 \\ 5.3 \\ 4.3 \\ \end{array} $	$ \begin{array}{r} 100\\ 43\\ 15.5\\ 8.9\\ 46.4\\ 16.4\\ 9.4\\ 5.3\\ 3.9\\ \end{array} $	$\begin{array}{r} 66\\ 22.5\\ 10.6\\ 67.5\\ 23\\ 10.5\\ 8.4\\ 4.2\\ \end{array}$		$ \begin{array}{r} 100\\ 68.3\\ 13.5\\ 7.7\\ 70.8\\ 13.4\\ 7.2\\ 4\\ 3\end{array} $	150 89 23.9 11.3 90 23.7 10.7 4.8 4.2 etures ($81.5 \\ 11.9 \\ 4.6 \\ 81 \\ 9.1 \\ 3.4 \\ 1.9 \\ 0.9 \\ 0.9$	100 99.8 32.7 11.5 99.8 28.1 7.7 3.2	$ \begin{array}{r} 150 \\ 100 \\ 59.1 \\ 20.1 \\ 100 \\ 55.5 \\ 17.2 \\ 6.1 \\ 2.9 \\ \end{array} $
$ar{oldsymbol{\Sigma}}_{np}^{ ext{P}}$	$5 \\ 15 \\ 25 \\ 5 \\ 15 \\ 25 \\ 50 \\ 50$	$ \begin{array}{r} 17.3 \\ 7.4 \\ 5.7 \\ 22.3 \\ 9.5 \\ 6.6 \\ 5.3 \\ 4.3 \\ \end{array} $	$ \begin{array}{r} 100 \\ 43 \\ 15.5 \\ 8.9 \\ 46.4 \\ 16.4 \\ 9.4 \\ 5.3 \\ 3.9 \\ \text{th } \mathbf{S} = \end{array} $	$\begin{array}{r} 66\\ 22.5\\ 10.6\\ 67.5\\ 23\\ 10.5\\ 8.4\\ 4.2\\ \end{array}$		$ \begin{array}{r} 100 \\ 68.3 \\ 13.5 \\ 7.7 \\ 70.8 \\ 13.4 \\ 7.2 \\ 4 \\ 3 \\ e \ depar \\ e \ depar \\ $	150 89 23.9 11.3 90 23.7 10.7 4.8 4.2 etures ($81.5 \\ 11.9 \\ 4.6 \\ 81 \\ 9.1 \\ 3.4 \\ 1.9 \\ 0.9 \\ 0.9$	100 99.8 32.7 11.5 99.8 28.1 7.7 3.2 1.9	$ \begin{array}{r} 150 \\ 100 \\ 59.1 \\ 20.1 \\ 100 \\ 55.5 \\ 17.2 \\ 6.1 \\ 2.9 \\ \end{array} $
$ar{oldsymbol{\Sigma}}_{np}^{ ext{P}}$	5 15 25 5 15 25 50 100	$ \begin{array}{c} 17.3 \\ 7.4 \\ 5.7 \\ 22.3 \\ 9.5 \\ 6.6 \\ 5.3 \\ 4.3 \\ M_{np} \text{ with } \end{array} $	$ \begin{array}{r} 100 \\ 43 \\ 15.5 \\ 8.9 \\ 46.4 \\ 16.4 \\ 9.4 \\ 5.3 \\ 3.9 \\ th S = \\ \tau = 0 \end{array} $	$\begin{array}{c} 66\\ 22.5\\ 10.6\\ 67.5\\ 23\\ 10.5\\ 8.4\\ 4.2\\ \hline (1/n) I \end{array}$		$ \begin{array}{r} 100 \\ 68.3 \\ 13.5 \\ 7.7 \\ 70.8 \\ 13.4 \\ 7.2 \\ 4 \\ 3 \\ e \ depan \\ $	150 89 23.9 11.3 90 23.7 10.7 4.8 4.2 "tures ($\begin{array}{c} 81.5\\ 11.9\\ 4.6\\ \hline \\ 81\\ 9.1\\ 3.4\\ 1.9\\ 0.9\\ \hline \Delta=0.2)\\ \end{array}$	$ \begin{array}{r} 100\\ 99.8\\ 32.7\\ 11.5\\ 99.8\\ 28.1\\ 7.7\\ 3.2\\ 1.9\\ \tau=0.6 \end{array} $	150 100 59.1 20.1 100 55.5 17.2 6.1 2.9
$ar{oldsymbol{\Sigma}}_{np}^{ ext{P}}$ $ar{oldsymbol{\Sigma}}_{np}^{ ext{J}}$ $ar{oldsymbol{\Sigma}}_{np}$	$ \frac{5}{15} \\ \frac{15}{25} \\ \frac{5}{50} \\ 100 $	$ \begin{array}{r} 17.3 \\ 7.4 \\ 5.7 \\ 22.3 \\ 9.5 \\ 6.6 \\ 5.3 \\ 4.3 \\ M_{np} \text{ wit} \\ \hline 50 \\ \end{array} $	$ \begin{array}{r} 100 \\ 43 \\ 15.5 \\ 8.9 \\ 46.4 \\ 16.4 \\ 9.4 \\ 5.3 \\ 3.9 \\ th S = \\ \tau = 0 \\ 100 \end{array} $	$ \begin{array}{r} 66\\ 22.5\\ 10.6\\ 67.5\\ 23\\ 10.5\\ 8.4\\ 4.2\\ (1/n)I\\ 150\\ \end{array} $		$ \begin{array}{r} 100 \\ 68.3 \\ 13.5 \\ 7.7 \\ 70.8 \\ 13.4 \\ 7.2 \\ 4 \\ 3 \\ e \ depar \\ $	$ \begin{array}{r} 150 \\ 89 \\ 23.9 \\ 11.3 \\ 90 \\ 23.7 \\ 10.7 \\ 4.8 \\ 4.2 \\ \hline tures (3 \\ 150 \\ \hline 150 \\ \end{array} $	$ \begin{array}{r} 81.5 \\ 11.9 \\ 4.6 \\ \hline 81 \\ 9.1 \\ 3.4 \\ 1.9 \\ 0.9 \\ \hline \Delta = 0.2) \\ \hline 50 \\ \end{array} $	$ \begin{array}{r} 100\\ 99.8\\ 32.7\\ 11.5\\ 99.8\\ 28.1\\ 7.7\\ 3.2\\ 1.9\\ \hline \tau = 0.6\\ 100\\ \end{array} $	150 100 59.1 20.1 100 55.5 17.2 6.1 2.9 3 150
$ar{oldsymbol{\Sigma}}_{np}^{ ext{P}}$	$5 \\ 15 \\ 25 \\ 5 \\ 15 \\ 25 \\ 50 \\ 100 \\ d n \\ 5$	$ \begin{array}{r} 17.3 \\ 7.4 \\ 5.7 \\ 22.3 \\ 9.5 \\ 6.6 \\ 5.3 \\ 4.3 \\ \hline M_{np} \text{ wit} \\ \hline 50 \\ 23 \\ \end{array} $	$ \begin{array}{r} 100 \\ 43 \\ 15.5 \\ 8.9 \\ 46.4 \\ 16.4 \\ 9.4 \\ 5.3 \\ 3.9 \\ th S = \\ \tau = 0 \\ 100 \\ 53.2 \end{array} $	$ \begin{array}{r} 66\\ 22.5\\ 10.6\\ 67.5\\ 23\\ 10.5\\ 8.4\\ 4.2\\ (1/n)I\\ \hline 150\\ 76.5\\ \end{array} $		$ \begin{array}{r} 100 \\ 68.3 \\ 13.5 \\ 7.7 \\ 70.8 \\ 13.4 \\ 7.2 \\ 4 \\ 3 \\ e \ depan \\ $	$ \begin{array}{r} 150 \\ 89 \\ 23.9 \\ 11.3 \\ 90 \\ 23.7 \\ 10.7 \\ 4.8 \\ 4.2 \\ \hline tures (\\ 3 \\ 150 \\ 96 \\ \hline 96 \\ \hline 150 \\ 96 \\ 150 \\ 70 \\ 150 \\ 70 \\ 7$	$ \begin{array}{r} $	$ \begin{array}{r} 100\\ 99.8\\ 32.7\\ 11.5\\ 99.8\\ 28.1\\ 7.7\\ 3.2\\ 1.9\\ \hline \tau = 0.6\\ 100\\ 100\\ \end{array} $	150 100 59.1 20.1 100 55.5 17.2 6.1 2.9 5 150 100
$ar{oldsymbol{\Sigma}}_{np}^{ ext{P}}$ $ar{oldsymbol{\Sigma}}_{np}^{ ext{J}}$ $ar{oldsymbol{\Sigma}}_{np}$	$5 \\ 15 \\ 25 \\ 5 \\ 15 \\ 25 \\ 50 \\ 100 \\ d n \\ 5 \\ 15 \\ 15$	$ \begin{array}{r} 17.3 \\ 7.4 \\ 5.7 \\ 22.3 \\ 9.5 \\ 6.6 \\ 5.3 \\ 4.3 \\ \hline M_{np} \text{ wit} \\ \hline 50 \\ 23 \\ 9.8 \\ \end{array} $	$ \begin{array}{r} 100 \\ 43 \\ 15.5 \\ 8.9 \\ 46.4 \\ 16.4 \\ 9.4 \\ 5.3 \\ 3.9 \\ th S = \\ \tau = 0 \\ 100 \\ 53.2 \\ 32.7 \\ \end{array} $	$ \begin{array}{r} 66\\ 22.5\\ 10.6\\ 67.5\\ 23\\ 10.5\\ 8.4\\ 4.2\\ (1/n)I\\ \hline 150\\ 76.5\\ 58.9\\ \end{array} $		$ \begin{array}{r} 100 \\ 68.3 \\ 13.5 \\ 7.7 \\ 70.8 \\ 13.4 \\ 7.2 \\ 4 \\ 3 \\ e \ depai \\ \tau = 0.3 \\ 100 \\ 83.8 \\ 57.4 \\ \end{array} $	150 89 23.9 11.3 90 23.7 10.7 4.8 4.2 "tures (150 96 89.9		$\begin{array}{c} 100\\ 99.8\\ 32.7\\ 11.5\\ 99.8\\ 28.1\\ 7.7\\ 3.2\\ 1.9\\ \hline \tau=0.6\\ 100\\ 100\\ 100\\ \end{array}$	150 100 59.1 20.1 100 55.5 17.2 6.1 2.9 5 150 100 100 100
$ar{ar{\Sigma}}_{np}^{ ext{P}}$ $ar{ar{\Sigma}}_{np}^{ ext{J}}$ $ar{ar{\Sigma}}_{np}^{ ext{J}}$ $ar{ar{\Sigma}}_{np}$ $ar{ar{\Sigma}}_{np}$	$ \begin{array}{r} 5 \\ 15 \\ 25 \\ 5 \\ 15 \\ 25 \\ 50 \\ 100 \\ \\ \\ d n \\ 5 \\ 15 \\ 25 \\ 5 \\ 15 \\ 15 \\ 25 \\ 5 \\ 10 \\ 10 \\ 10 \\ 10 \\$	$ \begin{array}{r} 17.3 \\ 7.4 \\ 5.7 \\ 22.3 \\ 9.5 \\ 6.6 \\ 5.3 \\ 4.3 \\ \hline M_{np} \text{ wir} \\ \hline 50 \\ 23 \\ 9.8 \\ 8 \\ 25.7 \\ 10.2 \\ \end{array} $	$ \begin{array}{r} 100\\ 43\\ 15.5\\ 8.9\\ 46.4\\ 16.4\\ 9.4\\ 5.3\\ 3.9\\ \text{th } S = \\ \tau = 0\\ \hline \tau = 0\\ 100\\ 53.2\\ 32.7\\ 25.9\\ 54.4\\ 32.8\\ \end{array} $	$\begin{array}{r} 66\\ 22.5\\ 10.6\\ 67.5\\ 23\\ 10.5\\ 8.4\\ 4.2\\ (1/n)I\\ \hline \\ (1/n)I\\ \hline \\ 150\\ \hline \\ 76.5\\ 58.9\\ 45.6\\ \hline \\ 77.5\\ 58.9\end{array}$		$\begin{array}{c} 100\\ \hline 68.3\\ 13.5\\ 7.7\\ \hline 70.8\\ 13.4\\ 7.2\\ 4\\ 3\\ \hline e \ depan\\ \hline \tau = 0.3\\ \hline 100\\ \hline 83.8\\ 57.4\\ 47.4\\ \hline 84.4\\ 56.7\\ \end{array}$	$ \begin{array}{r} 150 \\ $		$\begin{array}{c} 100\\ 99.8\\ 32.7\\ 11.5\\ 99.8\\ 28.1\\ 7.7\\ 3.2\\ 1.9\\ \hline \tau=0.6\\ 100\\ 100\\ 99.8\\ \end{array}$	150 100 59.1 20.1 100 55.5 17.2 6.1 2.9 5 150 100 100 100 100 100 100 100 100 100 100 100 100 100
$ar{oldsymbol{\Sigma}}_{np}^{ ext{P}}$ $ar{oldsymbol{\Sigma}}_{np}^{ ext{J}}$ $ar{oldsymbol{\Sigma}}_{np}$	$ \begin{array}{r} 5 \\ 5 \\ 25 \\ 5 \\ 25 \\ 50 \\ 100 \\ \\ d n \\ 5 \\ 15 \\ 25 \\ 3 \\ 15 \\ 25 \\ 3 \\ 15 \\ 25 \\ 25 \\ 15 \\ 25 \\ 25 \\ 15 \\ 25 \\ 15 \\ 25 \\ 15 \\ 25 \\ 15 \\ 25 \\ 15 \\ 15 \\ 25 \\ 1$	$ \begin{array}{r} 17.3 \\ 7.4 \\ 5.7 \\ 22.3 \\ 9.5 \\ 6.6 \\ 5.3 \\ 4.3 \\ \hline M_{np} \text{ wit} \\ \hline 50 \\ 23 \\ 9.8 \\ 8 \\ 25.7 \\ 10.2 \\ 7.8 \\ \end{array} $	$ \begin{array}{r} 100\\ 43\\ 15.5\\ 8.9\\ 46.4\\ 16.4\\ 9.4\\ 5.3\\ 3.9\\ \text{th } S = \\ \tau = 0\\ \hline \tau = 0\\ 100\\ 53.2\\ 32.7\\ 25.9\\ 54.4\\ 32.8\\ 25.9\\ \end{array} $	$\begin{array}{r} 66\\ 22.5\\ 10.6\\ 67.5\\ 23\\ 10.5\\ 8.4\\ 4.2\\ (1/n)I\\ \hline \\ (1/n)I\\ \hline \\ 150\\ \hline \\ 76.5\\ 58.9\\ 45.6\\ \hline \\ 77.5\\ 58.9\\ 44.9\\ \hline \end{array}$		$\begin{array}{c} 100\\ \hline 68.3\\ 13.5\\ 7.7\\ \hline 70.8\\ 13.4\\ 7.2\\ 4\\ 3\\ \hline e \ depan\\ \hline \tau = 0.3\\ \hline 100\\ \hline 83.8\\ 57.4\\ 47.4\\ \hline 84.4\\ 56.7\\ 46.4\\ \end{array}$	$\begin{array}{r} 150\\ \\ 89\\ 23.9\\ 11.3\\ 90\\ 23.7\\ 10.7\\ 4.8\\ 4.2\\ \end{array}$		$\begin{array}{c} 100\\ 99.8\\ 32.7\\ 11.5\\ 99.8\\ 28.1\\ 7.7\\ 3.2\\ 1.9\\ \hline \tau=0.6\\ 100\\ 100\\ 99.8\\ 100\\ 100\\ 99.8\\ \end{array}$	150 100 59.1 20.1 100 55.5 17.2 6.1 2.9 3 150 100 100 100 100 100 100 100 100 100 100 100 100 100 100 100
$ar{ar{\Sigma}}_{np}^{ ext{P}}$ $ar{ar{\Sigma}}_{np}^{ ext{J}}$ $ar{ar{\Sigma}}_{np}^{ ext{J}}$ $ar{ar{\Sigma}}_{np}$ $ar{ar{\Sigma}}_{np}$	$ \begin{array}{r} 5 \\ 15 \\ 25 \\ 5 \\ 15 \\ 25 \\ 50 \\ 100 \\ \\ \\ d n \\ 5 \\ 15 \\ 25 \\ 5 \\ 15 \\ 15 \\ 25 \\ 5 \\ 10 \\ 10 \\ 10 \\ 10 \\$	$ \begin{array}{r} 17.3 \\ 7.4 \\ 5.7 \\ 22.3 \\ 9.5 \\ 6.6 \\ 5.3 \\ 4.3 \\ \hline M_{np} \text{ wir} \\ \hline 50 \\ 23 \\ 9.8 \\ 8 \\ 25.7 \\ 10.2 \\ \end{array} $	$ \begin{array}{r} 100\\ 43\\ 15.5\\ 8.9\\ 46.4\\ 16.4\\ 9.4\\ 5.3\\ 3.9\\ \text{th } S = \\ \tau = 0\\ \hline \tau = 0\\ 100\\ 53.2\\ 32.7\\ 25.9\\ 54.4\\ 32.8\\ \end{array} $	$\begin{array}{r} 66\\ 22.5\\ 10.6\\ 67.5\\ 23\\ 10.5\\ 8.4\\ 4.2\\ (1/n)I\\ \hline \\ (1/n)I\\ \hline \\ 150\\ \hline \\ 76.5\\ 58.9\\ 45.6\\ \hline \\ 77.5\\ 58.9\end{array}$		$\begin{array}{c} 100\\ \hline 68.3\\ 13.5\\ 7.7\\ \hline 70.8\\ 13.4\\ 7.2\\ 4\\ 3\\ \hline e \ depan\\ \hline \tau = 0.3\\ \hline 100\\ \hline 83.8\\ 57.4\\ 47.4\\ \hline 84.4\\ 56.7\\ \end{array}$	150 89 23.9 11.3 90 23.7 10.7 4.8 4.2 etures (5 150 96 89.9 80 96.3 89.7		$\begin{array}{c} 100\\ 99.8\\ 32.7\\ 11.5\\ 99.8\\ 28.1\\ 7.7\\ 3.2\\ 1.9\\ \hline \tau=0.6\\ 100\\ 100\\ 99.8\\ 100\\ 100\\ 100\\ 100\\ 100\\ \end{array}$	150 100 59.1 20.1 100 55.5 17.2 6.1 2.9 5 150 100 100 100 100 100 100 100 100 100 100 100 100 100

Statistics: E_{np} Euclidean norm-based statistic defined in Eq. (8); M_{np} supremum norm-based statistic defined in Eq. (9). Estimators: $\bar{\Sigma}_{np}^{P}$ structured plug-in estimator; $\bar{\Sigma}_{np}^{J}$ structured jack-knife estimator.

Table E.24: Estimated rejection rates (in %) of tests of H_0^* with $\mathcal{G} = \{\{1, \ldots, d\}\}$ performed at nominal level 5%. Each entry is based on 1000 $n \times d$ datasets drawn from a Clayton copula with Kendall's tau matrix T_{Δ} in Eq. (19) (i) with $\Delta = 0.2$; T is as in Eq. (17).

		E_{np} v	with $oldsymbol{S}$	$= \hat{\Sigma}_{np}$	for single	e depar	tures (4	$\Delta = 0.2)$		
			$\tau = 0$	-		$\tau = 0.3$,	$\tau = 0.6$	3
${f \hat{\Sigma}}_{np}$	d n	50	100	150	50	100	150	50	100	150
	5				28.2	73.8	92.1	88.8	99.8	100
$ar{\mathbf{\Sigma}}_{np}^{ ext{P}}$	15				12.3	30.1	50.9	46.3	92.4	99.9
	25				7.3	17.6	27.7	26.8	67.8	93.5
	5				34.3	76.6	92.7	89.9	99.8	100
	15				11	27.9	49.7	26.4	87	99.8
$ar{\mathbf{\Sigma}}_{np}^{\mathrm{J}}$	25				4.8	13.9	25.4	7.5	47.1	86
	50				1.7	5.2	9.4	0.2	5.7	25.1
	100				0.1	1.5	2.1	0	0	0.8
		M_{np}	with $oldsymbol{S}$	$= {oldsymbol{\hat{\Sigma}}}_{np}$	for single	e depar	tures (.	$\Delta = 0.2)$		
— D	5				38.8	83.6	96.7	95.6	99.9	100
$ar{\mathbf{\Sigma}}_{np}^{ ext{P}}$	15				28.7	78.1	95	94.4	100	100
	25				25.2	73.9	94.2	90.9	99.9	100
	5				42.2	84.3	96.9	95.4	99.9	100
- 1	15				27.3	76.8	94.8	92.5	100	100
$ar{\mathbf{\Sigma}}_{np}^{\mathrm{J}}$	25				22.9	71.3	94	88.2	99.9	100
	50				18.3	60.6	89.9	78.8	99.9	100
	100				15.9	52.4	83.6	73.7	100	100
		E_{np} wi	th $S =$	(1/n)	$\int_p \text{ for } \sin \theta$	gle depa	artures	$(\Delta = 0.2)$		
			$\tau = 0$			$\tau = 0.3$	3		$\tau = 0.6$	3
$\hat{\mathbf{\Sigma}}_{np}$	d n	50	100	150	50	100	150	50	100	150
- D	5				24	65.7	87.1	80.2	99.7	100
$ar{\mathbf{\Sigma}}_{np}^{ ext{P}}$	15				6.1	11.6	16.4	10.2	28.1	46.6
	25				4.3	8	8.9	5.5	12.2	16.6
	5				28.8	67.6	88.2	80.7	99.7	100
- 1	15				6.8	12.3	17.3	8.1	24.3	44.3
$ar{\mathbf{\Sigma}}_{np}^{\mathrm{J}}$	25				4.8	8.5	9	4.2	9.3	13.6
	50				5	5	5.1	1.3	4.3	5.9
	100				2.9	5	4.7	0.6	3.2	3.8
		M_{np} wi						$(\Delta = 0.2)$		
			$\tau = 0$			$\tau = 0.3$	3		$\tau = 0.6$	3
$\hat{\mathbf{\Sigma}}_{np}$	d n	50	100	150	50	100	150	50	100	150
	5				34	81.2	95.5	94	99.9	100
$ar{\mathbf{\Sigma}}_{np}^{ ext{P}}$	15				13.3	55.7	85	74.6	99.8	100
Δ_{np}					-X -			55.3	00.2	100
Δ_{np}	25				1 8 37	45.9	76.5	55.5	99.2	100
Δ_{np}					37.4	45.9 81.9	76.5 95.6	93.4	99.2 99.9	100
	$\frac{25}{5}$						95.6 84.4			
$ar{\Sigma}_{np}^{\mathrm{J}}$	$ \begin{array}{r} 25 \\ 5 \\ 15 \\ 25 \end{array} $				$37.4 \\ 13.3 \\ 9.8$	81.9	$95.6 \\ 84.4 \\ 76.1$	93.4	99.9	100 100 100
	$\frac{25}{5}$				$37.4 \\ 13.3$	81.9 54.9	95.6 84.4	93.4 70.2	99.9 99.8	100 100

Statistics: E_{np} Euclidean norm-based statistic defined in Eq. (8); M_{np} supremum norm-based statistic defined in Eq. (9). Estimators: $\bar{\Sigma}_{np}^{P}$ structured plug-in estimator; $\bar{\Sigma}_{np}^{J}$ structured jack-knife estimator.

Table E.25: Estimated rejection rates (in %) of tests of H_0^* with $\mathcal{G} = \{\{1, \ldots, d\}\}$ performed at nominal level 5%. Each entry is based on 2500 $n \times d$ datasets drawn from a Normal copula with Kendall's tau matrix T_{Δ} in Eq. (19) (i) with $\Delta = 0.1$; T is as in Eq. (17).

		E_{np} w	ith $S =$	$\hat{\mathbf{\Sigma}}_{np}$ fo	or column	depart	ures (Δ	= 0.1)		
			$\tau = 0$			$\tau = 0.3$	5		$\tau = 0.6$;
$\mathbf{\hat{\Sigma}}_{np}$	d n	50	100	150	50	100	150	50	100	150
	5	10.8	23.6	37.2	14.4	36.2	55.6	42.4	86	97.6
$ar{\mathbf{\Sigma}}_{np}^{ ext{P}}$	15	9.5	21.6	35	9.8	22.9	38.6	29.1	73.9	93.2
	25	7.4	14.6	21.8	7.3	14.8	24	19.6	55.4	81.6
	5	15.6	27.5	40.5	18.9	40.1	58.4	44.1	86.3	97.7
	15	11.5	24.3	37.6	7.6	21	37.6	13.2	63.4	90.5
$ar{\mathbf{\Sigma}}_{np}^{\mathrm{J}}$	25	7.7	15.1	22.7	3.1	10.6	19.5	1.5	28.1	68.5
	50	4.2	7.4	12	0.4	2.6	6.2	0	0.7	10.7
	100	2.2	3.1	5.7	0	0.1	0.8	0	0	0.1
		M_{np} w	with S =	$= \hat{\Sigma}_{np}$ f	or column	depart	sures (Δ	$\Delta = 0.1)$		
ə P	5	8.1	14	23.5	9.4	20.4	34.6	22.9	55.6	80.8
$ar{\mathbf{\Sigma}}_{np}^{ ext{P}}$	15	6	11.5	17.7	7.8	13.5	22.2	19.4	48	72.4
	25	5.7	8.3	11.4	7.1	11.1	15.2	14.9	35.1	57.8
	5	11	16.9	26.5	11.4	23.6	37.8	25.6	62.2	85.6
	15	6.2	12	18.3	6.8	13.2	22.2	13.7	46	73.4
$ar{\mathbf{\Sigma}}_{np}^{\mathrm{J}}$	25	5.7	8.3	11.7	5.4	10.1	14.4	8.5	29	55
	50	4.3	5.4	7.9	4.2	5.5	7.6	3.2	14.3	27.3
	100	3.5	5.2	5.6	4.9	5.9	6.4	3.3	6.6	12.2
					a 1	1		(1 0 1)		
		E_{np} with	$\mathbf{h} \ \mathbf{S} = ($	$(1/n)I_p$	for colum	in depa	rtures ($\Delta = 0.1)$		
		E_{np} with	$\mathbf{h} \ \mathbf{S} = (\mathbf{I} \mathbf{S})$ $\tau = 0$	$(1/n)I_p$	for colum	in depa $\tau = 0.3$			$\tau = 0.6$;
$\hat{\mathbf{\Sigma}}_{np}$	d n	E_{np} with -50		$\frac{(1/n)I_p}{150}$	for colum				$\tau = 0.6$ 100	150
	d n 5		$\tau = 0$			$\tau = 0.3$	}			
$rac{\hat{oldsymbol{\Sigma}}_{np}}{ar{oldsymbol{\Sigma}}_{np}^{ ext{P}}}$	5 15	50	$\tau = 0$ 100	150	50	$\tau = 0.3$ 100	150 66.8 76.2	50	100	150
	5	50	au = 0 100 27.4	150 42.6	50 20.2	$ au = 0.3 \\ 100 \\ 48.1 \\ au = 0.3 \\ au$	150 66.8	50	100 92.8	150 99.4
	5 15	50 13.7 18.5	au = 0 100 27.4 44.4	150 42.6 66.4	50 20.2 24.1	au = 0.3 100 48.1 56.9	150 66.8 76.2	50 57.4 68.5	100 92.8 97.4	150 99.4 99.8
$ar{oldsymbol{\Sigma}}_{np}^{ ext{P}}$	5 15 25	50 13.7 18.5 19.8	au = 0 100 27.4 44.4 44.5	150 42.6 66.4 65.8		$\tau = 0.3$ 100 48.1 56.9 51.8	150 66.8 76.2 72.6	50 57.4 68.5 66.6	100 92.8 97.4 96.4	150 99.4 99.8 99.9
	5 15 25 5 15 25	50 13.7 18.5 19.8 16.9 21.8 21.8	$\begin{aligned} \tau &= 0 \\ 100 \\ 27.4 \\ 44.4 \\ 44.5 \\ 30.3 \\ 46.5 \\ 45.7 \end{aligned}$	150 42.6 66.4 65.8 44.8 67.2 66.3		$\tau = 0.3$ 100 48.1 56.9 51.8 49.9 56.5 50.1	150 66.8 76.2 72.6 68.2 76 71.9		100 92.8 97.4 96.4 92.4	150 99.4 99.8 99.9 99.3
$ar{oldsymbol{\Sigma}}_{np}^{ ext{P}}$	$5 \\ 15 \\ 25 \\ 5 \\ 15 \\ 25 \\ 50 \\$	50 13.7 18.5 19.8 16.9 21.8 21.8 21.8 18.4	$\begin{aligned} \tau &= 0 \\ 100 \\ 27.4 \\ 44.4 \\ 44.5 \\ 30.3 \\ 46.5 \\ 45.7 \\ 41.1 \end{aligned}$	$ \begin{array}{r} 150 \\ 42.6 \\ 66.4 \\ 65.8 \\ 44.8 \\ 67.2 \\ 66.3 \\ 62.5 \\ \end{array} $		$\tau = 0.3$ 100 48.1 56.9 51.8 49.9 56.5 50.1 40.1	3 150 66.8 76.2 72.6 68.2 76 71.9 62.6		100 92.8 97.4 96.4 92.4 96 93.8 88	150 99.4 99.8 99.9 99.3 99.8 99.6 99.1
$ar{oldsymbol{\Sigma}}_{np}^{ ext{P}}$	5 15 25 5 15 25	50 13.7 18.5 19.8 16.9 21.8 21.8	$\begin{aligned} \tau &= 0 \\ 100 \\ 27.4 \\ 44.4 \\ 44.5 \\ 30.3 \\ 46.5 \\ 45.7 \end{aligned}$	150 42.6 66.4 65.8 44.8 67.2 66.3		$\tau = 0.3$ 100 48.1 56.9 51.8 49.9 56.5 50.1	150 66.8 76.2 72.6 68.2 76 71.9		100 92.8 97.4 96.4 92.4 96 93.8	150 99.4 99.8 99.9 99.3 99.8 99.6
$ar{oldsymbol{\Sigma}}_{np}^{ ext{P}}$	$5 \\ 15 \\ 25 \\ 5 \\ 15 \\ 25 \\ 50 \\$		$\begin{aligned} \tau &= 0 \\ 100 \\ 27.4 \\ 44.4 \\ 44.5 \\ 30.3 \\ 46.5 \\ 45.7 \\ 41.1 \\ 30.7 \end{aligned}$	150 42.6 66.4 65.8 44.8 67.2 66.3 62.5 52.2		$\tau = 0.3$ 100 48.1 56.9 51.8 49.9 56.5 50.1 40.1 26.2	150 66.8 76.2 72.6 68.2 76 71.9 62.6 44.7		100 92.8 97.4 96.4 92.4 93.8 88 68.4	150 99.4 99.8 99.9 99.3 99.8 99.6 99.1 95.1
$ar{oldsymbol{\Sigma}}_{np}^{ ext{P}}$	$5 \\ 15 \\ 25 \\ 5 \\ 15 \\ 25 \\ 50 \\$		$\begin{aligned} \tau &= 0 \\ 100 \\ 27.4 \\ 44.4 \\ 44.5 \\ 30.3 \\ 46.5 \\ 45.7 \\ 41.1 \\ 30.7 \end{aligned}$	150 42.6 66.4 65.8 44.8 67.2 66.3 62.5 52.2	50 20.2 24.1 23.2 23.4 24 21.4 13.9 8 5 for colum	$\tau = 0.3$ 100 48.1 56.9 51.8 49.9 56.5 50.1 40.1 26.2	150 66.8 76.2 72.6 68.2 76 71.9 62.6 44.7 rtures		100 92.8 97.4 96.4 92.4 96 93.8 88	150 99.4 99.8 99.9 99.3 99.8 99.6 99.1 95.1
$ar{oldsymbol{\Sigma}}_{np}^{ ext{P}}$	$5 \\ 15 \\ 25 \\ 5 \\ 15 \\ 25 \\ 50 \\ 100 \\ d n$		$\begin{aligned} \tau &= 0 \\ \hline 100 \\ 27.4 \\ 44.4 \\ 44.5 \\ \hline 30.3 \\ 46.5 \\ 45.7 \\ 41.1 \\ 30.7 \\ \hline \mathbf{h} \ \mathbf{S} = 0 \end{aligned}$	150 42.6 66.4 65.8 44.8 67.2 66.3 62.5 52.2	50 20.2 24.1 23.2 23.4 24 21.4 13.9 8 5 for colum	$\tau = 0.3$ 100 48.1 56.9 51.8 49.9 56.5 50.1 40.1 26.2 in depa	150 66.8 76.2 72.6 68.2 76 71.9 62.6 44.7 rtures		100 92.8 97.4 96.4 92.4 93.8 88 68.4	150 99.4 99.8 99.9 99.3 99.8 99.6 99.1 95.1
$ar{ar{\Sigma}}_{np}^{ ext{P}}$ $ar{ar{\Sigma}}_{np}^{ ext{J}}$ $ar{ar{\Sigma}}_{np}^{ ext{J}}$	$5 \\ 15 \\ 25 \\ 5 \\ 15 \\ 25 \\ 50 \\ 100 \\ d n \\ 5$		$\begin{aligned} \tau &= 0 \\ \hline 100 \\ 27.4 \\ 44.4 \\ 44.5 \\ \hline 30.3 \\ 46.5 \\ 45.7 \\ 41.1 \\ 30.7 \\ \hline h \ \mathbf{S} &= 0 \end{aligned}$	$ \begin{array}{r} 150 \\ 42.6 \\ 66.4 \\ 65.8 \\ 44.8 \\ 67.2 \\ 66.3 \\ 62.5 \\ 52.2 \\ (1/n) I_p \end{array} $	50 20.2 24.1 23.2 23.4 24 21.4 13.9 8 for colum	$\tau = 0.3$ 100 48.1 56.9 51.8 49.9 56.5 50.1 40.1 26.2 m depa $\tau = 0.3$	150 66.8 76.2 72.6 68.2 76 71.9 62.6 44.7 artures		$ \begin{array}{r} 100 \\ 92.8 \\ 97.4 \\ 96.4 \\ 92.4 \\ 96 \\ 93.8 \\ 88 \\ 68.4 \\ \tau = 0.6 \end{array} $	150 99.4 99.8 99.9 99.3 99.8 99.6 99.1 95.1
$ar{oldsymbol{\Sigma}}_{np}^{ ext{P}}$ $ar{oldsymbol{\Sigma}}_{np}^{ ext{J}}$	$5 \\ 15 \\ 25 \\ 5 \\ 15 \\ 25 \\ 50 \\ 100 \\ d n$		$\begin{aligned} \tau &= 0 \\ \hline 100 \\ 27.4 \\ 44.4 \\ 44.5 \\ \hline 30.3 \\ 46.5 \\ 45.7 \\ 41.1 \\ 30.7 \\ \hline h \ \mathbf{S} &= 0 \\ \hline \tau &= 0 \\ \hline 100 \end{aligned}$	$ \begin{array}{r} 150 \\ 42.6 \\ 66.4 \\ 65.8 \\ 44.8 \\ 67.2 \\ 66.3 \\ 62.5 \\ 52.2 \\ (1/n)I_p \\ 150 \end{array} $		$\tau = 0.3$ 100 48.1 56.9 51.8 49.9 56.5 50.1 40.1 26.2 in depa $\tau = 0.3$ 100	150 66.8 76.2 72.6 68.2 76 71.9 62.6 44.7 strures 150		$ \begin{array}{r} 100 \\ 92.8 \\ 97.4 \\ 96.4 \\ 92.4 \\ 96 \\ 93.8 \\ 88 \\ 68.4 \\ \tau = 0.6 \\ 100 \end{array} $	150 99.4 99.8 99.9 99.3 99.4 99.5 99.1 95.1 5 150
$ar{ar{\Sigma}}_{np}^{ ext{P}}$ $ar{ar{\Sigma}}_{np}^{ ext{J}}$ $ar{ar{\Sigma}}_{np}^{ ext{J}}$	$5 \\ 15 \\ 25 \\ 5 \\ 15 \\ 25 \\ 50 \\ 100 \\ d n \\ 5$		$\begin{aligned} \tau &= 0 \\ \hline 100 \\ 27.4 \\ 44.4 \\ 44.5 \\ \hline 30.3 \\ 46.5 \\ 45.7 \\ 41.1 \\ 30.7 \\ \hline h \ \mathbf{S} &= 0 \\ \hline \tau &= 0 \\ \hline 100 \\ \hline 15.9 \end{aligned}$	$ \begin{array}{r} 150 \\ 42.6 \\ 66.4 \\ 65.8 \\ 44.8 \\ 67.2 \\ 66.3 \\ 62.5 \\ 52.2 \\ (1/n) I_{p} \\ \hline 150 \\ 26.8 \\ \end{array} $	$ \frac{-50}{50} 20.2 24.1 23.2 23.4 24 21.4 13.9 8 for colum 50 12 $	$\tau = 0.3$ 100 48.1 56.9 51.8 49.9 56.5 50.1 40.1 26.2 m depa $\tau = 0.3$ 100 29.3	150 66.8 76.2 72.6 68.2 76 71.9 62.6 44.7 <td></td> <td>$\begin{array}{r} 100 \\ 92.8 \\ 97.4 \\ 96.4 \\ 92.4 \\ 96 \\ 93.8 \\ 88 \\ 68.4 \\ \hline \tau = 0.6 \\ 100 \\ 76.6 \\ \end{array}$</td> <td>150 99.4 99.8 99.9 99.3 99.4 99.5 99.6 99.1 95.1 5 150 94</td>		$ \begin{array}{r} 100 \\ 92.8 \\ 97.4 \\ 96.4 \\ 92.4 \\ 96 \\ 93.8 \\ 88 \\ 68.4 \\ \hline \tau = 0.6 \\ 100 \\ 76.6 \\ \end{array} $	150 99.4 99.8 99.9 99.3 99.4 99.5 99.6 99.1 95.1 5 150 94
$ar{ar{\Sigma}}_{np}^{ ext{P}}$ $ar{ar{\Sigma}}_{np}^{ ext{J}}$ $ar{ar{\Sigma}}_{np}^{ ext{J}}$	$5 \\ 15 \\ 25 \\ 5 \\ 15 \\ 25 \\ 50 \\ 100 \\ d n \\ 5 \\ 15 \\ 15 \\ d n \\$		$\begin{aligned} \tau &= 0 \\ \hline 100 \\ 27.4 \\ 44.4 \\ 44.5 \\ \hline 30.3 \\ 46.5 \\ 45.7 \\ 41.1 \\ 30.7 \\ \hline h \ \mathbf{S} &= 0 \\ \hline \tau &= 0 \\ \hline 100 \\ \hline 15.9 \\ 24.2 \\ 23.9 \\ \hline 18.2 \end{aligned}$	$\begin{array}{c} 150\\ \hline 150\\ 42.6\\ 66.4\\ 65.8\\ 44.8\\ 67.2\\ 66.3\\ 62.5\\ 52.2\\ \hline (1/n) I_p\\ \hline 150\\ \hline 26.8\\ 37.3\\ 38.8\\ \hline 28.5\\ \end{array}$		$\begin{aligned} \tau &= 0.3\\ \hline 100\\ \hline 48.1\\ 56.9\\ 51.8\\ \hline 49.9\\ 56.5\\ 50.1\\ 40.1\\ 26.2\\ \hline m \ depa\\ \hline \tau &= 0.3\\ \hline 100\\ \hline 29.3\\ \hline 43\\ 47.1\\ \hline 32 \end{aligned}$	150 66.8 76.2 72.6 68.2 76 71.9 62.6 44.7		$ \begin{array}{r} 100 \\ 92.8 \\ 97.4 \\ 96.4 \\ 92.4 \\ 96 \\ 93.8 \\ 88 \\ 68.4 \\ \hline \tau = 0.6 \\ 100 \\ 76.6 \\ 95.3 \\ \end{array} $	150 99.4 99.8 99.9 99.3 99.4 99.5
$ar{ar{\Sigma}}_{np}^{ ext{P}}$ $ar{ar{\Sigma}}_{np}^{ ext{J}}$ $ar{ar{\Sigma}}_{np}^{ ext{J}}$ $ar{ar{\Sigma}}_{np}$ $ar{ar{\Sigma}}_{np}$	$ \begin{array}{r} 5 \\ 15 \\ 25 \\ 5 \\ 15 \\ 25 \\ 50 \\ 100 \\ \\ d n \\ 5 \\ 15 \\ 25 \\ 25 \\ \hline \\ 25 \\ 7 \\ $		$\begin{array}{c} \tau = 0 \\ \hline 100 \\ 27.4 \\ 44.4 \\ 44.5 \\ \hline 30.3 \\ 46.5 \\ 45.7 \\ 41.1 \\ 30.7 \\ \hline t = 0 \\ \hline \tau = 0 \\ \hline 100 \\ \hline 15.9 \\ 24.2 \\ 23.9 \\ \hline 18.2 \\ 25 \end{array}$	$ \begin{array}{r} 150 \\ 42.6 \\ 66.4 \\ 65.8 \\ 44.8 \\ 67.2 \\ 66.3 \\ 62.5 \\ 52.2 \\ (1/n) I_p \\ \hline 150 \\ 26.8 \\ 37.3 \\ 38.8 \\ \end{array} $		$\tau = 0.3$ 100 48.1 56.9 51.8 49.9 56.5 50.1 40.1 26.2 m depa $\tau = 0.3$ 100 29.3 43 47.1	150 66.8 76.2 72.6 68.2 76 71.9 62.6 44.7 attribute 150 45.7 64.8 67		$ \begin{array}{r} 100 \\ 92.8 \\ 97.4 \\ 96.4 \\ 93.8 \\ 88 \\ 68.4 \\ \hline \tau = 0.6 \\ \hline 100 \\ 76.6 \\ 95.3 \\ 96.4 \\ \end{array} $	150 99.4 99.8 99.9 99.3 99.4 99.5 99.6 99.1 95.1 5 150 94 99.5 99.8
$ar{ar{\Sigma}}_{np}^{ ext{P}}$ $ar{ar{\Sigma}}_{np}^{ ext{J}}$ $ar{ar{\Sigma}}_{np}^{ ext{J}}$	$ \begin{array}{r} 5 \\ 15 \\ 25 \\ 5 \\ 15 \\ 25 \\ 50 \\ 100 \\ \\ d n \\ 5 \\ 15 \\ 25 \\ 3 \\ 15 \\ 25 \\ 15 \\ 25 \\ 15 \\ 25 \\ 15 \\ 25 \\ 15 \\ 25 \\ 10 \\ $		$\begin{aligned} \tau &= 0 \\ \hline 100 \\ \hline 27.4 \\ 44.4 \\ 44.5 \\ \hline 30.3 \\ 46.5 \\ 45.7 \\ 41.1 \\ 30.7 \\ \hline t = 0 \\ \hline \tau &= 0 \\ \hline 100 \\ \hline 15.9 \\ 24.2 \\ 23.9 \\ \hline 18.2 \\ 25 \\ 24.2 \end{aligned}$	$\begin{array}{c} 150\\ \hline 150\\ \hline 42.6\\ 66.4\\ 65.8\\ \hline 44.8\\ 67.2\\ 66.3\\ 62.5\\ 52.2\\ \hline (1/n) I_p\\ \hline 150\\ \hline 26.8\\ 37.3\\ 38.8\\ \hline 28.5\\ 38.6\\ 39.2\\ \end{array}$	$\begin{array}{r} \hline \\ 50 \\ \hline \\ 20.2 \\ 24.1 \\ 23.2 \\ \hline \\ 23.4 \\ 24 \\ 21.4 \\ 13.9 \\ 8 \\ \hline \\ 6 \\ for \ colum \\ \hline \\ \hline \\ 50 \\ \hline \\ 12 \\ 20.8 \\ \$ 4.1 \\ \hline \\ 15.3 \\ 20.4 \\ 22.4 \\ \hline \end{array}$	$\begin{aligned} \tau &= 0.3\\ \hline 100\\ \hline 48.1\\ 56.9\\ 51.8\\ \hline 49.9\\ 56.5\\ 50.1\\ 40.1\\ 26.2\\ \hline m \ depa\\ \hline \tau &= 0.3\\ \hline 100\\ \hline 29.3\\ 43\\ 47.1\\ \hline 32\\ 42.7\\ 45.2 \end{aligned}$	150 66.8 76.2 72.6 68.2 76 71.9 62.6 44.7 strures 150 45.7 64.8 67 48.1 64.7 66.2		$\begin{array}{c} 100\\ 92.8\\ 97.4\\ 96.4\\ 92.4\\ 96\\ 93.8\\ 88\\ 68.4\\ \hline \tau=0.6\\ \hline 100\\ \hline 76.6\\ 95.3\\ 96.4\\ \hline 77.8\\ 93.6\\ 94.8\\ \end{array}$	150 99.4 99.8 99.9 99.3 99.4 99.5 99.1 95.1 5 150 94 99.4 99.5 99.8 94.4 99.7
$ar{ar{\Sigma}}_{np}^{ ext{P}}$ $ar{ar{\Sigma}}_{np}^{ ext{J}}$ $ar{ar{\Sigma}}_{np}^{ ext{J}}$ $ar{ar{\Sigma}}_{np}$ $ar{ar{\Sigma}}_{np}$	$ \begin{array}{r} 5 \\ 15 \\ 25 \\ 5 \\ 15 \\ 25 \\ 50 \\ 100 \\ \\ d n \\ 5 \\ 15 \\ 25 \\ 5 \\ 15 \\ 25 \\ 5 \\ 15 \\ 15 \\ 25 \\ 5 \\ 15 \\ 15 \\ 25 \\ 25 \\ 5 \\ 15 \\ 25 \\ 5 \\ 15 \\ 25 \\ 5 \\ 15 \\ 15 \\ 25 \\ 5 \\ 1$		$\begin{array}{c} \tau = 0 \\ \hline 100 \\ 27.4 \\ 44.4 \\ 44.5 \\ \hline 30.3 \\ 46.5 \\ 45.7 \\ 41.1 \\ 30.7 \\ \hline t = 0 \\ \hline \tau = 0 \\ \hline 100 \\ \hline 15.9 \\ 24.2 \\ 23.9 \\ \hline 18.2 \\ 25 \end{array}$	$\begin{array}{c} 150\\ \hline 150\\ \hline 42.6\\ 66.4\\ 65.8\\ \hline 44.8\\ 67.2\\ 66.3\\ 62.5\\ 52.2\\ \hline (1/n) I_p\\ \hline 150\\ \hline 26.8\\ 37.3\\ 38.8\\ \hline 28.5\\ 38.6\\ \hline \end{array}$	$ {50} 20.2 24.1 23.2 23.4 24 21.4 13.9 8 for colum 50 12 20.8 \$4.1 15.3 20.4 $	$\begin{aligned} \tau &= 0.3\\ \hline 100\\ \hline 48.1\\ 56.9\\ 51.8\\ \hline 49.9\\ 56.5\\ 50.1\\ 40.1\\ 26.2\\ \hline \text{m depa}\\ \hline \tau &= 0.3\\ \hline 100\\ \hline 29.3\\ 43\\ 47.1\\ \hline 32\\ 42.7 \end{aligned}$	150 66.8 76.2 72.6 68.2 76 71.9 62.6 44.7 attriation 150 44.7 3 150 45.7 64.8 67 48.1 64.7		$\begin{array}{c} 100\\ 92.8\\ 97.4\\ 96.4\\ 92.4\\ 96\\ 93.8\\ 88\\ 68.4\\ \hline \tau = 0.6\\ \hline 100\\ \hline 76.6\\ 95.3\\ 96.4\\ \hline 77.8\\ 93.6\\ \end{array}$	150 99.4 99.8 99.9 99.3 99.4 99.5 99.1 95.1 5 150 94.4 99.4 99.4

Statistics: E_{np} Euclidean norm-based statistic defined in Eq. (8); M_{np} supremum norm-based statistic defined in Eq. (9). Estimators: $\bar{\Sigma}_{np}^{P}$ structured plug-in estimator; $\bar{\Sigma}_{np}^{J}$ structured jack-knife estimator.

Table E.26: Estimated rejection rates (in %) of tests of H_0^* with $\mathcal{G} = \{\{1, \ldots, d\}\}$ performed at nominal level 5%. Each entry is based on 1000 $n \times d$ datasets drawn from a t_4 copula with Kendall's tau matrix T_{Δ} in Eq. (19) (i) with $\Delta = 0.1$; T is as in Eq. (17).

		E_{np} w	ith $S =$	$\hat{\mathbf{\Sigma}}_{np}$ f	or column	depart	ures (Δ	= 0.1)		
			$\tau = 0$			$\tau = 0.3$	3		$\tau = 0.6$;
$\mathbf{\hat{\Sigma}}_{np}$	d n	50	100	150	50	100	150	50	100	150
	5	7.4	20.3	30.5	10.3	29.7	42.5	33.4	76.8	92.3
$ar{\mathbf{\Sigma}}_{np}^{ ext{P}}$	15	7.9	16.7	29.2	9	17.7	29.2	23.6	58.5	82
	25	7.3	11.4	20.7	5.9	12.5	17.4	12.5	40.2	64.7
	5	12.5	23.6	34.8	15.6	34.2	45.8	38.7	78.6	92.9
≂J	15 25	13.4	20.1	32.6	9.9 5 9	17.9	29.8	14.3	53.1	80.3
$ar{\mathbf{\Sigma}}_{np}^{\mathrm{J}}$	$25 \\ 50$	$\frac{10.9}{8}$	$\begin{array}{c} 14.9 \\ 9.8 \end{array}$	$22.5 \\ 15.2$	$5.2 \\ 1.6$	$11.6 \\ 5$	$\begin{array}{c} 16.6 \\ 8.4 \end{array}$	2.1 0.1	$24.6 \\ 2.7$	$54 \\ 12.1$
	100	10.1	$\frac{9.8}{7.8}$	8.3	0.4	1.4	2.6	0.1	$0.1^{2.7}$	0.3
					for column					
	5	5.4	13	16.6	7.9	18.2	24.5	18.8	46.8	66.6
$ar{\mathbf{\Sigma}}_{np}^{ ext{P}}$	15	6.1	9.8	11.8	7.6	10.2 10.7	24.0 18	15.0 15.2	40.8 35	56.6
-np	25	4.2	7.6	9.5	5.1	10.4	11.2	11.2	27.1	42.2
	5	9	16.1	20.1	10.6	21.6	27.6	21.7	53.8	73.1
	15	7.4	10.1	13.6	7.3	10.9	18.6	12.3	34	57.2
$ar{\mathbf{\Sigma}}_{np}^{\mathrm{J}}$	25	4.4	8.4	9.6	4.3	10.3	11	6.9	23.9	40.8
np	50	4.2	5.1	7.8	5.5	6.6	5.5	5.4	12.8	19.9
	100	2.5	3.7	5.7	7.9	5.2	6	10.6	7.7	9.9
		E_{np} with	h $oldsymbol{S}=($	$(1/n) I_p$	for colum	n depa	rtures ($\Delta = 0.1)$		
			0			0.9			0.0	
			$\tau = 0$			$\tau = 0.3$	5		$\tau = 0.6$	j
${f \hat{\Sigma}}_{np}$	d n	50	$\tau = 0$ 100	150	50	$\tau = 0.3$ 100	150	50	$\frac{\tau = 0.6}{100}$	5 150
	$\frac{d n}{5}$	50 8.9		150 36.1						
$rac{\hat{oldsymbol{\Sigma}}_{np}}{ar{oldsymbol{\Sigma}}_{np}^{ ext{P}}}$			100 23.8 34.5		50 15 22.2	100	150	50	100	150
	5	8.9	100 23.8	36.1	50 15	100 38.7	150 55.3	50 47	100 85.9	150 96.4
	5 15	8.9 16.3	100 23.8 34.5	$36.1 \\ 54.6$	50 15 22.2	100 38.7 42.9	150 55.3 63.4	50 47 58.9	100 85.9 90.9	150 96.4 99
$ar{oldsymbol{\Sigma}}_{np}^{ ext{P}}$	$5 \\ 15 \\ 25 \\ 5 \\ 15$	8.9 16.3 17.8 12.8 19.8	100 23.8 34.5 36 25.1 36.6	36.1 54.6 58 38.5 57.3	50 15 22.2 17.5 19.6 25.1	$ \begin{array}{r} 100 \\ 38.7 \\ 42.9 \\ 42 \\ 40.9 \\ 44.3 \\ \end{array} $	150 55.3 63.4 59.3 57 64.5		100 85.9 90.9 88.8 86.3 89.9	150 96.4 99 98.2 96.4 98.9
	$5 \\ 15 \\ 25 \\ 5 \\ 15 \\ 25 \\ 25$	8.9 16.3 17.8 12.8 19.8 22.4	$ \begin{array}{r} 100 \\ 23.8 \\ 34.5 \\ 36 \\ 25.1 \\ 36.6 \\ 40.3 \\ \end{array} $	$\begin{array}{r} 36.1 \\ 54.6 \\ 58 \\ 38.5 \\ 57.3 \\ 61.2 \end{array}$	$ \begin{array}{r} 50 \\ 15 \\ 22.2 \\ 17.5 \\ 19.6 \\ 25.1 \\ 20 \\ 20 $	100 38.7 42.9 42 40.9 44.3 42.9 42.9	150 55.3 63.4 59.3 57 64.5 59.6		100 85.9 90.9 88.8 86.3 89.9 86.4	150 96.4 99 98.2 96.4 98.9 97.8
$ar{oldsymbol{\Sigma}}_{np}^{ ext{P}}$	$5 \\ 15 \\ 25 \\ 5 \\ 15 \\ 25 \\ 50 \\ 50$	8.9 16.3 17.8 12.8 19.8 22.4 18.6	$ \begin{array}{r} 100\\ 23.8\\ 34.5\\ 36\\ 25.1\\ 36.6\\ 40.3\\ 37\\ \end{array} $	$\begin{array}{r} 36.1 \\ 54.6 \\ 58 \\ 38.5 \\ 57.3 \\ 61.2 \\ 55.3 \\ \end{array}$	$ \begin{array}{r} 50 \\ 15 \\ 22.2 \\ 17.5 \\ 19.6 \\ 25.1 \\ 20 \\ 15.5 \\ \end{array} $	$ \begin{array}{r} 100 \\ 38.7 \\ 42.9 \\ 42 \\ 40.9 \\ 44.3 \\ 42.9 \\ 33.9 \\ \end{array} $	150 55.3 63.4 59.3 57 64.5 59.6 53.3		100 85.9 90.9 88.8 86.3 89.9 86.4 77.8	150 96.4 99 98.2 96.4 98.9 97.8 95.1
$ar{oldsymbol{\Sigma}}_{np}^{ ext{P}}$	$5 \\ 15 \\ 25 \\ 5 \\ 15 \\ 25 \\ 25$	$8.9 \\ 16.3 \\ 17.8 \\ 12.8 \\ 19.8 \\ 22.4 \\ 18.6 \\ 18.2 \\ 18.2 \\ 10.1 \\ 1$	$ \begin{array}{r} 100\\ 23.8\\ 34.5\\ 36\\ 25.1\\ 36.6\\ 40.3\\ 37\\ 31.2\\ \end{array} $	$\begin{array}{r} 36.1 \\ 54.6 \\ 58 \\ 38.5 \\ 57.3 \\ 61.2 \\ 55.3 \\ 48.1 \end{array}$		$ \begin{array}{r} 100\\ 38.7\\ 42.9\\ 42\\ 40.9\\ 44.3\\ 42.9\\ 33.9\\ 24.2\\ \end{array} $	$ \begin{array}{r} 150 \\ 55.3 \\ 63.4 \\ 59.3 \\ 57 \\ 64.5 \\ 59.6 \\ 53.3 \\ 37 \\ \end{array} $		100 85.9 90.9 88.8 86.3 89.9 86.4	150 96.4 99 98.2 96.4 98.9 97.8
$ar{oldsymbol{\Sigma}}_{np}^{ ext{P}}$	$5 \\ 15 \\ 25 \\ 5 \\ 15 \\ 25 \\ 50 \\ 50$	$8.9 \\ 16.3 \\ 17.8 \\ 12.8 \\ 19.8 \\ 22.4 \\ 18.6 \\ 18.2 \\ 18.2 \\ 10.1 \\ 1$	$ \begin{array}{r} 100\\ 23.8\\ 34.5\\ 36\\ 25.1\\ 36.6\\ 40.3\\ 37\\ 31.2\\ \mathbf{h} \mathbf{S} = 0 \end{array} $	$\begin{array}{r} 36.1 \\ 54.6 \\ 58 \\ 38.5 \\ 57.3 \\ 61.2 \\ 55.3 \\ 48.1 \end{array}$	50 15 22.2 17.5 19.6 25.1 20 15.5 10.3 , for colum	100 38.7 42.9 42 40.9 44.3 42.9 33.9 24.2 an depa	150 55.3 63.4 59.3 57 64.5 59.6 53.3 37 wrtures (100 85.9 90.9 88.8 86.3 89.9 86.4 77.8 61.2	150 96.4 99 98.2 96.4 98.9 97.8 95.1 86.1
$ar{oldsymbol{\Sigma}}_{np}^{ ext{P}}$ $ar{oldsymbol{\Sigma}}_{np}^{ ext{J}}$	5 15 25 5 15 25 50 100	$ \begin{array}{c} 8.9\\ 16.3\\ 17.8\\ 12.8\\ 19.8\\ 22.4\\ 18.6\\ 18.2\\ M_{np} \text{ wit} \end{array} $	$ \begin{array}{r} 100 \\ 23.8 \\ 34.5 \\ 36 \\ 25.1 \\ 36.6 \\ 40.3 \\ 37 \\ 31.2 \\ \mathbf{h} \ \mathbf{S} = 0 \\ \tau = 0 \end{array} $	$\begin{array}{c} 36.1 \\ 54.6 \\ 58 \\ \hline 38.5 \\ 57.3 \\ 61.2 \\ 55.3 \\ 48.1 \\ \hline (1/n) I_p \end{array}$	50 15 22.2 17.5 19.6 25.1 20 15.5 10.3 • for colum	$ \begin{array}{r} 100 \\ 38.7 \\ 42.9 \\ 42 \\ 40.9 \\ 44.3 \\ 42.9 \\ 33.9 \\ 24.2 \\ an depa \\ \tau = 0.3 \end{array} $	150 55.3 63.4 59.3 57 64.5 59.6 53.3 37 wrtures ($\begin{array}{c} \hline 50 \\ \hline 47 \\ 58.9 \\ 49.8 \\ \hline 49 \\ 54.3 \\ 40.9 \\ 27 \\ 14.8 \\ \hline (\Delta = 0.1) \\ \hline \end{array}$	$ \begin{array}{r} 100 \\ 85.9 \\ 90.9 \\ 88.8 \\ 86.3 \\ 89.9 \\ 86.4 \\ 77.8 \\ 61.2 \\ \tau = 0.6 \end{array} $	150 96.4 99 98.2 96.4 98.9 97.8 95.1 86.1
$ar{oldsymbol{\Sigma}}_{np}^{ ext{P}}$	$5 \\ 15 \\ 25 \\ 5 \\ 15 \\ 25 \\ 50 \\ 100 \\ d n$	$ \begin{array}{r} 8.9\\ 16.3\\ 17.8\\ 12.8\\ 19.8\\ 22.4\\ 18.6\\ 18.2\\ M_{np} \text{ wit}\\ \hline 50\\ \end{array} $	$ \begin{array}{r} 100 \\ 23.8 \\ 34.5 \\ 36 \\ 25.1 \\ 36.6 \\ 40.3 \\ 37 \\ 31.2 \\ \mathbf{h} \ \mathbf{S} = 0 \\ \hline \tau = 0 \\ 100 \\ \end{array} $	$ \begin{array}{r} 36.1 \\ 54.6 \\ 58 \\ 38.5 \\ 57.3 \\ 61.2 \\ 55.3 \\ 48.1 \\ (1/n)I_{p} \\ \hline 150 \\ \end{array} $	50 15 22.2 17.5 19.6 25.1 20 15.5 10.3 • for colum 50	$ \begin{array}{r} 100 \\ 38.7 \\ 42.9 \\ 42 \\ 40.9 \\ 44.3 \\ 42.9 \\ 33.9 \\ 24.2 \\ \text{in depa} \\ \tau = 0.3 \\ \overline{100} \end{array} $	150 55.3 63.4 59.3 57 64.5 59.6 53.3 37 artures (3 150		$ \begin{array}{r} 100 \\ 85.9 \\ 90.9 \\ 88.8 \\ 86.3 \\ 89.9 \\ 86.4 \\ 77.8 \\ 61.2 \\ \hline \tau = 0.6 \\ 100 \end{array} $	150 96.4 99 98.2 96.4 98.9 97.8 95.1 86.1 3 5 150
$ar{oldsymbol{\Sigma}}_{np}^{ ext{P}}$ $ar{oldsymbol{\Sigma}}_{np}^{ ext{J}}$ $ar{oldsymbol{\Sigma}}_{np}$	5 15 25 5 15 25 50 100 d n 5	$ \begin{array}{r} 8.9 \\ 16.3 \\ 17.8 \\ 12.8 \\ 19.8 \\ 22.4 \\ 18.6 \\ 18.2 \\ \hline M_{np} \text{ wit} \\ \hline 50 \\ 6.3 $	$ \begin{array}{r} 100 \\ 23.8 \\ 34.5 \\ 36 \\ 25.1 \\ 36.6 \\ 40.3 \\ 37 \\ 31.2 \\ h S = 0 \\ \hline \tau = 0 \\ 100 \\ 14.7 \end{array} $	$ \begin{array}{r} 36.1 \\ 54.6 \\ 58 \\ 38.5 \\ 57.3 \\ 61.2 \\ 55.3 \\ 48.1 \\ \hline (1/n)I_{p} \\ \hline 150 \\ 20.7 \end{array} $		$ \begin{array}{r} 100 \\ 38.7 \\ 42.9 \\ 42 \\ 40.9 \\ 44.3 \\ 42.9 \\ 33.9 \\ 24.2 \\ 10 \ depa \\ \tau = 0.3 \\ 100 \\ 23.2 \\ \end{array} $	150 55.3 63.4 59.3 57 64.5 59.6 53.3 37 wrtures (3 150 33.3		$ \begin{array}{r} 100 \\ 85.9 \\ 90.9 \\ 88.8 \\ 86.3 \\ 89.9 \\ 86.4 \\ 77.8 \\ 61.2 \\ \hline \tau = 0.6 \\ 100 \\ 64 \end{array} $	150 96.4 99 98.2 96.4 98.9 97.8 95.1 86.1 5 150 85.3
$ar{oldsymbol{\Sigma}}_{np}^{ ext{P}}$ $ar{oldsymbol{\Sigma}}_{np}^{ ext{J}}$	5 15 25 5 15 25 50 100 d n 5 15	$ \begin{array}{r} 8.9 \\ 16.3 \\ 17.8 \\ 12.8 \\ 19.8 \\ 22.4 \\ 18.6 \\ 18.2 \\ M_{np} \text{ wit} \\ \underline{ 50} \\ 6.3 \\ 7.2 \\ 7.2 $	$ \begin{array}{r} 100 \\ \hline 23.8 \\ 34.5 \\ 36 \\ \hline 25.1 \\ 36.6 \\ 40.3 \\ 37 \\ 31.2 \\ \hline \mathbf{h} \mathbf{S} = 0 \\ \hline \tau = 0 \\ \hline 100 \\ \hline 14.7 \\ 17.3 \\ \end{array} $	$ \begin{array}{r} 36.1 \\ 54.6 \\ 58 \\ 38.5 \\ 57.3 \\ 61.2 \\ 55.3 \\ 48.1 \\ (1/n)I_p \\ \hline 150 \\ 20.7 \\ 28.5 \\ \end{array} $		$ \begin{array}{r} 100 \\ 38.7 \\ 42.9 \\ 42 \\ 40.9 \\ 44.3 \\ 42.9 \\ 33.9 \\ 24.2 \\ \text{in depa} \\ \tau = 0.3 \\ 100 \\ 23.2 \\ 32.6 \\ \end{array} $	150 55.3 63.4 59.3 57 64.5 59.6 53.3 37 artures (3 150 33.3 51.8		$ \begin{array}{r} 100 \\ 85.9 \\ 90.9 \\ 88.8 \\ 86.3 \\ 89.9 \\ 86.4 \\ 77.8 \\ 61.2 \\ \hline \tau = 0.6 \\ 100 \\ 64 \\ 87 \end{array} $	150 96.4 99 98.2 96.4 98.9 97.8 95.1 86.1 5 150 85.3 97.6
$ar{oldsymbol{\Sigma}}_{np}^{ ext{P}}$ $ar{oldsymbol{\Sigma}}_{np}^{ ext{J}}$ $ar{oldsymbol{\Sigma}}_{np}$	$5 \\ 15 \\ 25 \\ 5 \\ 15 \\ 25 \\ 50 \\ 100 \\ d n \\ 5 \\ 15 \\ 25 \\ 25 \\ d n \\ $	$ \begin{array}{r} 8.9 \\ 16.3 \\ 17.8 \\ 12.8 \\ 19.8 \\ 22.4 \\ 18.6 \\ 18.2 \\ \end{array} $ $ \begin{array}{r} M_{np} \text{ wit} \\ \hline 50 \\ 6.3 \\ 7.2 \\ 7.1 \\ \end{array} $	$ \begin{array}{r} 100 \\ 23.8 \\ 34.5 \\ 36 \\ 25.1 \\ 36.6 \\ 40.3 \\ 37 \\ 31.2 \\ h S = 0 \\ \hline \tau = 0 \\ \hline \tau = 0 \\ \hline 100 \\ 14.7 \\ 17.3 \\ 17.5 \\ \end{array} $	$\begin{array}{r} 36.1 \\ 54.6 \\ 58 \\ 38.5 \\ 57.3 \\ 61.2 \\ 55.3 \\ 48.1 \\ (1/n) I_p \\ \hline \\ 150 \\ \hline \\ 20.7 \\ 28.5 \\ 29.9 \\ \end{array}$		$ \begin{array}{r} 100 \\ 38.7 \\ 42.9 \\ 42.9 \\ 44.3 \\ 42.9 \\ 33.9 \\ 24.2 \\ an depa \\ \tau = 0.3 \\ 100 \\ 23.2 \\ 32.6 \\ 38.7 \\ \end{array} $	150 55.3 63.4 59.3 57 64.5 59.6 53.3 37 artures (33.3 51.8 56.3		$ \begin{array}{r} 100 \\ 85.9 \\ 90.9 \\ 88.8 \\ 86.3 \\ 89.9 \\ 86.4 \\ 77.8 \\ 61.2 \\ \hline \tau = 0.6 \\ 100 \\ \hline 64 \\ 87 \\ 87.6 \\ \end{array} $	150 96.4 99 98.2 96.4 98.9 97.8 95.1 86.1 5 150 85.3 97.6 98.4
$ar{oldsymbol{\Sigma}}_{np}^{ ext{P}}$ $ar{oldsymbol{\Sigma}}_{np}^{ ext{J}}$ $ar{oldsymbol{\Sigma}}_{np}$	$ \begin{array}{r} 5 \\ 5 \\ 15 \\ 25 \\ 5 \\ 15 \\ 25 \\ 50 \\ 100 \\ \\ d n \\ 5 \\ 15 \\ 25 \\ 5 \\ $	$ \begin{array}{r} 8.9 \\ 16.3 \\ 17.8 \\ 12.8 \\ 19.8 \\ 22.4 \\ 18.6 \\ 18.2 \\ \hline M_{np} \text{ wit} \\ \hline 50 \\ 6.3 \\ 7.2 \\ 7.1 \\ 9.4 \\ \end{array} $	$ \begin{array}{r} 100 \\ 23.8 \\ 34.5 \\ 36 \\ 25.1 \\ 36.6 \\ 40.3 \\ 37 \\ 31.2 \\ h S = 0 \\ \hline \tau = 0 \\ \hline \tau = 0 \\ 100 \\ 14.7 \\ 17.3 \\ 17.5 \\ 17.2 \\ \end{array} $	$\begin{array}{r} 36.1 \\ 54.6 \\ 58 \\ 38.5 \\ 57.3 \\ 61.2 \\ 55.3 \\ 48.1 \\ (1/n) I_p \\ \hline \\ 150 \\ \hline \\ 20.7 \\ 28.5 \\ 29.9 \\ \hline \\ 22.8 \end{array}$		$ \begin{array}{r} 100 \\ 38.7 \\ 42.9 \\ 42.9 \\ 44.3 \\ 42.9 \\ 33.9 \\ 24.2 \\ m depa \\ \tau = 0.3 \\ 100 \\ 23.2 \\ 32.6 \\ 38.7 \\ 26.5 \\ \end{array} $	150 55.3 63.4 59.3 57 64.5 59.6 53.3 37 urtures (33.3 51.8 56.3 35.8	$\begin{array}{r} \hline 50 \\ \hline 50 \\ \hline 47 \\ 58.9 \\ 49.8 \\ \hline 49 \\ 54.3 \\ 40.9 \\ 27 \\ 14.8 \\ \hline (\Delta = 0.1) \\ \hline 50 \\ \hline 27.7 \\ 55.4 \\ 54.4 \\ \hline 32.4 \\ \hline \end{array}$	$ \begin{array}{r} 100 \\ 85.9 \\ 90.9 \\ 88.8 \\ 86.3 \\ 89.9 \\ 86.4 \\ 77.8 \\ 61.2 \\ \hline \tau = 0.6 \\ 100 \\ \hline 4 \\ 87 \\ 87.6 \\ 66.9 \\ \end{array} $	150 96.4 99 98.2 96.4 98.9 97.8 95.1 86.1 5 150 85.3 97.6 98.4 86.3
$ar{ar{\Sigma}}^{ ext{P}}_{np}$ $ar{ar{\Sigma}}^{ ext{J}}_{np}$ $ar{ar{\Sigma}}^{ ext{J}}_{np}$ $ar{ar{\Sigma}}^{ ext{D}}_{np}$	$ \begin{array}{r} 5 \\ 5 \\ 15 \\ 25 \\ 5 \\ 15 \\ 25 \\ 50 \\ 100 \\ \\ d n \\ 5 \\ 15 \\ 25 \\ 5 \\ 15 \\ 25 \\ 5 \\ 15 \\ 15 \\ 25 \\ 5 \\ 15 \\ 15 \\ 25 \\ 5 \\ 15 \\ 15 \\ 25 \\ 5 \\ 15 \\ 15 \\ 25 \\ 5 \\ 15 \\ 25 \\ 5 \\ 15 \\ 25 \\ 5 \\ 15 \\ 25 \\ 5 \\ 15 \\ 25 \\ 5 \\ 15 \\ 25 \\ 5 \\ 15 \\ 25 \\ 5 \\ 15 \\ 25 \\ 5 \\ 15 \\ 25 \\ 5 \\ 15 \\ 25 \\ 5 \\ 15 \\ 25 \\ 5 \\ 15 \\ 25 \\ 5 \\ 15 \\ 25 \\ 5 \\ 15 \\ 25 \\ 5 \\ 15 \\ 25 \\ 5 \\ 15 \\ 25 \\ 5 \\ 15 \\ 25 \\ 5 \\ 15 \\ 25 \\ 5 \\ 15 \\ 15 \\ 15 \\ 15 \\ 15 \\ 15 \\ 15 \\ 15 \\ 15 \\ 15 \\ 15 \\ 15 \\ 15 \\ 15 \\ 15 \\ 10 \\ $	$ \begin{array}{r} 8.9\\ 16.3\\ 17.8\\ 12.8\\ 19.8\\ 22.4\\ 18.6\\ 18.2\\ \hline M_{np} \text{ wit}\\ \hline 50\\ 6.3\\ 7.2\\ 7.1\\ 9.4\\ 8.6\\ \end{array} $	$\begin{array}{c} 100\\ \hline 23.8\\ 34.5\\ 36\\ \hline 25.1\\ 36.6\\ 40.3\\ 37\\ 31.2\\ \hline \mathbf{h} \ \boldsymbol{S} = 0\\ \hline \tau = 0\\ \hline 100\\ \hline 14.7\\ 17.3\\ 17.5\\ \hline 17.2\\ 18.4\\ \hline \end{array}$	$\begin{array}{r} 36.1 \\ 54.6 \\ 58 \\ 38.5 \\ 57.3 \\ 61.2 \\ 55.3 \\ 48.1 \\ (1/n) I_p \\ \hline \\ 150 \\ \hline \\ 20.7 \\ 28.5 \\ 29.9 \\ \hline \\ 22.8 \\ 30.4 \\ \end{array}$		$\begin{array}{r} 100\\ \hline 38.7\\ 42.9\\ 42\\ \hline 40.9\\ 44.3\\ 42.9\\ 33.9\\ 24.2\\ \hline m \ depa\\ \hline \tau = 0.3\\ \hline 100\\ \hline 23.2\\ 32.6\\ 38.7\\ \hline 26.5\\ 33.5\\ \end{array}$	150 55.3 63.4 59.3 57 64.5 59.6 53.3 37 urtures (3 150 33.3 51.8 56.3 35.8 52.3	$\begin{array}{r} \hline 50 \\ \hline 50 \\ \hline 47 \\ 58.9 \\ 49.8 \\ \hline 49 \\ 54.3 \\ 40.9 \\ 27 \\ 14.8 \\ \hline (\Delta = 0.1) \\ \hline 50 \\ \hline 27.7 \\ 55.4 \\ 54.4 \\ \hline 32.4 \\ 50.9 \\ \hline \end{array}$	$\begin{array}{c} 100\\ 85.9\\ 90.9\\ 88.8\\ 86.3\\ 89.9\\ 86.4\\ 77.8\\ 61.2\\ \hline \tau=0.6\\ 100\\ 64\\ 87\\ 87.6\\ 66.9\\ 85.8\\ \end{array}$	150 96.4 99 98.2 96.4 98.9 97.8 95.1 86.1 3 150 85.3 97.6 98.4 86.3 97.4
$ar{oldsymbol{\Sigma}}_{np}^{ ext{P}}$ $ar{oldsymbol{\Sigma}}_{np}^{ ext{J}}$ $ar{oldsymbol{\Sigma}}_{np}$	$5 \\ 15 \\ 25 \\ 5 \\ 15 \\ 25 \\ 50 \\ 100 \\ d n \\ 5 \\ 15 \\ 25 \\ 5 \\ 15 \\ 25 \\ 5 \\ 15 \\ 25 \\ 2$	$ \begin{array}{r} 8.9\\ 16.3\\ 17.8\\ 12.8\\ 19.8\\ 22.4\\ 18.6\\ 18.2\\ \hline M_{np} \text{ wit}\\ \hline 50\\ 6.3\\ 7.2\\ 7.1\\ 9.4\\ 8.6\\ 8.1\\ \end{array} $	$\begin{array}{c} 100\\ \hline 23.8\\ 34.5\\ 36\\ \hline 25.1\\ 36.6\\ 40.3\\ 37\\ 31.2\\ \hline \mathbf{h} \ \boldsymbol{S} = 0\\ \hline \tau = 0\\ \hline 100\\ \hline 14.7\\ 17.3\\ 17.5\\ \hline 17.2\\ 18.4\\ 18.5\\ \hline \end{array}$	$\begin{array}{r} 36.1 \\ 54.6 \\ 58 \\ 38.5 \\ 57.3 \\ 61.2 \\ 55.3 \\ 48.1 \\ (1/n) I_p \\ \hline \\ 150 \\ \hline \\ 20.7 \\ 28.5 \\ 29.9 \\ \hline \\ 22.8 \\ 30.4 \\ 31.3 \\ \end{array}$	$\begin{array}{r} \hline 50 \\ \hline 50 \\ \hline 15 \\ 22.2 \\ 17.5 \\ \hline 19.6 \\ 25.1 \\ 20 \\ 15.5 \\ 10.3 \\ \hline 0 \\ for \ colum \\ \hline 50 \\ \hline 10.7 \\ 18.2 \\ 85_{18} \\ \hline 12.5 \\ 18.9 \\ 18.1 \\ \hline \end{array}$	$\begin{array}{c} 100\\ \hline 38.7\\ 42.9\\ 42\\ \hline 40.9\\ 44.3\\ 42.9\\ 33.9\\ 24.2\\ \hline m \ depa\\ \hline \tau = 0.3\\ \hline 100\\ \hline 23.2\\ 32.6\\ 38.7\\ \hline 26.5\\ 33.5\\ 38.6\\ \end{array}$	150 55.3 63.4 59.3 57 64.5 59.6 53.3 37 artures (3 150 33.3 51.8 56.3 35.8 52.3 56.5	$\begin{array}{r} \hline 50 \\ \hline 50 \\ \hline 47 \\ 58.9 \\ 49.8 \\ \hline 49 \\ 54.3 \\ 40.9 \\ 27 \\ 14.8 \\ \hline (\Delta = 0.1) \\ \hline 50 \\ \hline 27.7 \\ 55.4 \\ 54.4 \\ \hline 32.4 \\ 50.9 \\ 48.2 \\ \hline \end{array}$	$\begin{array}{c} 100\\ 85.9\\ 90.9\\ 88.8\\ 86.3\\ 89.9\\ 86.4\\ 77.8\\ 61.2\\ \hline \tau=0.6\\ 100\\ 64\\ 87\\ 87.6\\ \hline 66.9\\ 85.8\\ 86.4\\ \end{array}$	150 96.4 99 98.2 96.4 98.9 97.8 95.1 86.1 3 150 85.3 97.6 98.4 86.3 97.4 98.3
$ar{ar{\Sigma}}^{ ext{P}}_{np}$ $ar{ar{\Sigma}}^{ ext{J}}_{np}$ $ar{ar{\Sigma}}^{ ext{J}}_{np}$ $ar{ar{\Sigma}}^{ ext{D}}_{np}$	$ \begin{array}{r} 5 \\ 5 \\ 15 \\ 25 \\ 5 \\ 15 \\ 25 \\ 50 \\ 100 \\ \\ d n \\ 5 \\ 15 \\ 25 \\ 5 \\ 15 \\ 25 \\ 5 \\ 15 \\ 15 \\ 25 \\ 5 \\ 15 \\ 15 \\ 25 \\ 5 \\ 15 \\ 15 \\ 25 \\ 5 \\ 15 \\ 15 \\ 25 \\ 5 \\ 15 \\ 25 \\ 5 \\ 15 \\ 25 \\ 5 \\ 15 \\ 25 \\ 5 \\ 15 \\ 25 \\ 5 \\ 15 \\ 25 \\ 5 \\ 15 \\ 25 \\ 5 \\ 15 \\ 25 \\ 5 \\ 15 \\ 25 \\ 5 \\ 15 \\ 25 \\ 5 \\ 15 \\ 25 \\ 5 \\ 15 \\ 25 \\ 5 \\ 15 \\ 25 \\ 5 \\ 15 \\ 25 \\ 5 \\ 15 \\ 25 \\ 5 \\ 15 \\ 25 \\ 5 \\ 15 \\ 25 \\ 5 \\ 15 \\ 25 \\ 5 \\ 15 \\ 15 \\ 15 \\ 15 \\ 15 \\ 15 \\ 15 \\ 15 \\ 15 \\ 15 \\ 15 \\ 15 \\ 15 \\ 15 \\ 15 \\ 10 \\ $	$ \begin{array}{r} 8.9\\ 16.3\\ 17.8\\ 12.8\\ 19.8\\ 22.4\\ 18.6\\ 18.2\\ \hline M_{np} \text{ wit}\\ \hline 50\\ 6.3\\ 7.2\\ 7.1\\ 9.4\\ 8.6\\ \end{array} $	$\begin{array}{c} 100\\ \hline 23.8\\ 34.5\\ 36\\ \hline 25.1\\ 36.6\\ 40.3\\ 37\\ 31.2\\ \hline \mathbf{h} \ \boldsymbol{S} = 0\\ \hline \tau = 0\\ \hline 100\\ \hline 14.7\\ 17.3\\ 17.5\\ \hline 17.2\\ 18.4\\ \hline \end{array}$	$\begin{array}{r} 36.1 \\ 54.6 \\ 58 \\ 38.5 \\ 57.3 \\ 61.2 \\ 55.3 \\ 48.1 \\ (1/n) I_p \\ \hline \\ 150 \\ \hline \\ 20.7 \\ 28.5 \\ 29.9 \\ \hline \\ 22.8 \\ 30.4 \\ \end{array}$		$\begin{array}{r} 100\\ \hline 38.7\\ 42.9\\ 42\\ \hline 40.9\\ 44.3\\ 42.9\\ 33.9\\ 24.2\\ \hline m \ depa\\ \hline \tau = 0.3\\ \hline 100\\ \hline 23.2\\ 32.6\\ 38.7\\ \hline 26.5\\ 33.5\\ \end{array}$	150 55.3 63.4 59.3 57 64.5 59.6 53.3 37 urtures (3 150 33.3 51.8 56.3 35.8 52.3	$\begin{array}{r} \hline 50 \\ \hline 50 \\ \hline 47 \\ 58.9 \\ 49.8 \\ \hline 49 \\ 54.3 \\ 40.9 \\ 27 \\ 14.8 \\ \hline (\Delta = 0.1) \\ \hline 50 \\ \hline 27.7 \\ 55.4 \\ 54.4 \\ \hline 32.4 \\ 50.9 \\ \hline \end{array}$	$\begin{array}{c} 100\\ 85.9\\ 90.9\\ 88.8\\ 86.3\\ 89.9\\ 86.4\\ 77.8\\ 61.2\\ \hline \tau=0.6\\ 100\\ 64\\ 87\\ 87.6\\ 66.9\\ 85.8\\ \end{array}$	150 96.4 99 98.2 96.4 98.9 97.8 95.1 86.1 3 150 85.3 97.6 98.4 86.3 97.4

Statistics: E_{np} Euclidean norm-based statistic defined in Eq. (8); M_{np} supremum norm-based statistic defined in Eq. (9). Estimators: $\bar{\Sigma}_{np}^{P}$ structured plug-in estimator; $\bar{\Sigma}_{np}^{J}$ structured jack-knife estimator.

Table E.27: Estimated rejection rates (in %) of tests of H_0^* with $\mathcal{G} = \{\{1, \ldots, d\}\}$ performed at nominal level 5%. Each entry is based on 1000 $n \times d$ datasets drawn from a Gumbel copula with Kendall's tau matrix T_{Δ} in Eq. (19) (i) with $\Delta = 0.1$; T is as in Eq. (17).

		E_{np} w	ith $S =$	$\hat{\mathbf{\Sigma}}_{np}$ for	or column	depart	ures (Δ	= 0.1)		
			$\tau = 0$			$\tau = 0.3$			$\tau = 0.6$	3
$\mathbf{\hat{\Sigma}}_{np}$	d n	50	100	150	50	100	150	50	100	150
	5	11.1	23.5	41.7	12.8	35.4	49.2	32.9	74.2	93.8
$ar{\mathbf{\Sigma}}_{np}^{ ext{P}}$	15	12.5	23.2	41.2	7.8	23.3	36.2	21.2	53.1	77.4
	25	9.5	17.9	33.6	6.3	14.5	24.3	13	38.3	59.4
	5	16.7	28	44.7	16.9	38	51.9	36.3	75.5	94.6
	15 05	14.6	26	43.9	7.2	22	35.8	9.5	44.3	73.2
$ar{\mathbf{\Sigma}}_{np}^{\mathrm{J}}$	25 50	10.6	18.8	35	2.3	11.5	21.3	1.3	18	44.7
	$\begin{array}{c} 50 \\ 100 \end{array}$	$4.2 \\ 1.8$	$12.9 \\ 4.6$	$\begin{array}{c} 20.9 \\ 9.5 \end{array}$	$\begin{array}{c} 0.6 \\ 0 \end{array}$	$\begin{array}{c} 2.4 \\ 0.4 \end{array}$	6 1.4	$\begin{array}{c} 0\\ 0\end{array}$	$\begin{array}{c} 0.4 \\ 0 \end{array}$	4.8
	100				or column					
	٣							-	40.0	67.0
$ar{\mathbf{\Sigma}}_{np}^{ ext{P}}$	$\frac{5}{15}$	8.7 6.4	15.9	27.3	9.3 6.5	18.9	26 21.7	16 14 5	46.6	67.9
Σ_{np}	$\frac{15}{25}$	$6.4 \\ 5.1$	$\begin{array}{c} 13.9\\ 9.8 \end{array}$	$21.9 \\ 13.9$	$\begin{array}{c} 6.5 \\ 4.9 \end{array}$	$\begin{array}{c} 13.4 \\ 10.1 \end{array}$	$21.7 \\ 12.8$	$14.5 \\ 12.3$	$32.5 \\ 23.8$	$51.5 \\ 38.7$
	5	12.2	18.3	30.8	11.5	22.5	29.8	18.1	50.8	74.4
₹J	15 05	6.9	14.6	23.5	5.4	13.2	22.4	10.2	31.1	51.2
$ar{\mathbf{\Sigma}}_{np}^{\mathrm{J}}$	25 50	5.4 5.2	10.5	14.2	3.6	9 5 0	12.2	7.1	19.4	36.3
	$\begin{array}{c} 50 \\ 100 \end{array}$	$5.2 \\ 3.3$	$6.1 \\ 4.9$	$\frac{8.2}{4.5}$	$\begin{array}{c} 4.1 \\ 6.3 \end{array}$	$\begin{array}{c} 5.8 \\ 5.8 \end{array}$	$\begin{array}{c} 6.4 \\ 6.1 \end{array}$	$\begin{array}{c} 6.3 \\ 7.7 \end{array}$	$\begin{array}{c} 10.5 \\ 9.9 \end{array}$	$\begin{array}{c} 17.1 \\ 10.5 \end{array}$
	100								3.3	10.0
		E_{np} with	n $S = ($	$(1/n)I_p$	for colum	n depa	rtures ($\Delta = 0.1)$		
			$\tau = 0$			$\tau = 0.3$			$\tau = 0.6$	3
$\hat{\mathbf{\Sigma}}_{np}$	d n	50	$\tau = 0$ 100	150	50	$ au = 0.3 \\ 100$	150	50	$\tau = 0.6$ 100	3 150
	$\frac{d n}{5}$	50 13.4		150 48.3			150 61.8			
$\hat{\mathbf{\Sigma}}_{np}$ $ar{\mathbf{\Sigma}}_{np}^{ ext{P}}$	5 15	$13.4 \\ 22.6$	100 29.5 43.1	48.3 66.8	50 19.6 22.6	100 44.4 52.9	150 61.8 73.4	50 49 55.9	100 86.5 88.8	150 97.4 98.7
	5	13.4	100 29.5	48.3	50 19.6	100 44.4	150 61.8	50 49	100 86.5	150 97.4
	5 15 25 5	13.4 22.6 24.3 17.4	100 29.5 43.1 45.7 32.1	48.3 66.8 70.8 50.1	50 19.6 22.6 20.3 23.1	100 44.4 52.9	150 61.8 73.4 71.2 62.7	50 49 55.9	100 86.5 88.8 88 86.4	150 97.4 98.7 98.3 97.3
$ar{oldsymbol{\Sigma}}_{np}^{ ext{P}}$	$5 \\ 15 \\ 25 \\ 5 \\ 15$	13.4 22.6 24.3 17.4 24.6	100 29.5 43.1 45.7 32.1 45.2	48.3 66.8 70.8 50.1 67.9	50 19.6 22.6 20.3 23.1 23.3	100 44.4 52.9 49.5 45.9 53.2	150 61.8 73.4 71.2 62.7 73.2	50 49 55.9 52.4 49.5 51.8	100 86.5 88.8 88 86.4 87.3	150 97.4 98.7 98.3 97.3 98.5
	$5 \\ 15 \\ 25 \\ 5 \\ 15 \\ 25 \\ 25$	$ \begin{array}{r} 13.4\\ 22.6\\ 24.3\\ 17.4\\ 24.6\\ 25.5\\ \end{array} $	100 29.5 43.1 45.7 32.1 45.2 46.2	48.3 66.8 70.8 50.1 67.9 71.1	50 19.6 22.6 20.3 23.1 23.3 19	$ \begin{array}{r} 100 \\ 44.4 \\ 52.9 \\ 49.5 \\ 45.9 \\ 53.2 \\ 49.4 \\ \end{array} $	150 61.8 73.4 71.2 62.7 73.2 70.8	50 49 55.9 52.4 49.5 51.8 43	100 86.5 88.8 88 86.4 87.3 85.3	150 97.4 98.7 98.3 97.3 98.5 97.7
$ar{oldsymbol{\Sigma}}_{np}^{ ext{P}}$	$5 \\ 15 \\ 25 \\ 5 \\ 15 \\ 25 \\ 50 \\ 50 \\ $	$ \begin{array}{r} 13.4 \\ 22.6 \\ 24.3 \\ 17.4 \\ 24.6 \\ 25.5 \\ 18 \\ \end{array} $	$ \begin{array}{r} 100 \\ 29.5 \\ 43.1 \\ 45.7 \\ 32.1 \\ 45.2 \\ 46.2 \\ 49 \\ \end{array} $	$\begin{array}{r} 48.3 \\ 66.8 \\ 70.8 \\ \hline 50.1 \\ 67.9 \\ 71.1 \\ 67.4 \end{array}$		100 44.4 52.9 49.5 45.9 53.2 49.4 38.2	150 61.8 73.4 71.2 62.7 73.2 70.8 59.1		100 86.5 88.8 88 86.4 87.3 85.3 73.5	150 97.4 98.7 98.3 97.3 98.5 97.7 94.5
$ar{oldsymbol{\Sigma}}_{np}^{ ext{P}}$	$5 \\ 15 \\ 25 \\ 5 \\ 15 \\ 25 \\ 25$	$ \begin{array}{r} 13.4\\ 22.6\\ 24.3\\ 17.4\\ 24.6\\ 25.5\\ 18\\ 16.1\\ \end{array} $	$ \begin{array}{r} 100\\ 29.5\\ 43.1\\ 45.7\\ 32.1\\ 45.2\\ 46.2\\ 49\\ 39.6\\ \end{array} $	$\begin{array}{r} 48.3 \\ 66.8 \\ 70.8 \\ 50.1 \\ 67.9 \\ 71.1 \\ 67.4 \\ 65.1 \end{array}$		100 44.4 52.9 49.5 45.9 53.2 49.4 38.2 27.4	$ \begin{array}{r} 150\\ 61.8\\ 73.4\\ 71.2\\ 62.7\\ 73.2\\ 70.8\\ 59.1\\ 44.7\\ \end{array} $		100 86.5 88.8 88 86.4 87.3 85.3	150 97.4 98.7 98.3 97.3 98.5 97.7
$ar{oldsymbol{\Sigma}}_{np}^{ ext{P}}$	$5 \\ 15 \\ 25 \\ 5 \\ 15 \\ 25 \\ 50 \\ 50 \\ $	$ \begin{array}{r} 13.4\\ 22.6\\ 24.3\\ 17.4\\ 24.6\\ 25.5\\ 18\\ 16.1\\ \end{array} $	$ \begin{array}{c} 100\\ 29.5\\ 43.1\\ 45.7\\ 32.1\\ 45.2\\ 46.2\\ 49\\ 39.6\\ \mathbf{h} \ \mathbf{S} = 0 \end{array} $	$\begin{array}{r} 48.3 \\ 66.8 \\ 70.8 \\ 50.1 \\ 67.9 \\ 71.1 \\ 67.4 \\ 65.1 \end{array}$	50 19.6 22.6 20.3 23.1 23.3 19 14.1 8.5 for colum	100 44.4 52.9 49.5 45.9 53.2 49.4 38.2 27.4 un depa	150 61.8 73.4 71.2 62.7 73.2 70.8 59.1 44.7 rtures (100 86.5 88.8 88 86.4 87.3 85.3 73.5 56.7	150 97.4 98.7 98.3 97.3 98.5 97.7 94.5 84.4
$ar{oldsymbol{\Sigma}}_{np}^{ ext{P}}$ $ar{oldsymbol{\Sigma}}_{np}^{ ext{J}}$	$5 \\ 15 \\ 25 \\ 5 \\ 15 \\ 25 \\ 50 \\ 50 \\ $	$ \begin{array}{r} 13.4\\ 22.6\\ 24.3\\ 17.4\\ 24.6\\ 25.5\\ 18\\ 16.1\\ \end{array} $	$ \begin{array}{r} 100\\ 29.5\\ 43.1\\ 45.7\\ 32.1\\ 45.2\\ 46.2\\ 49\\ 39.6\\ \end{array} $	$\begin{array}{r} 48.3 \\ 66.8 \\ 70.8 \\ 50.1 \\ 67.9 \\ 71.1 \\ 67.4 \\ 65.1 \end{array}$	50 19.6 22.6 20.3 23.1 23.3 19 14.1 8.5 for colum	100 44.4 52.9 49.5 45.9 53.2 49.4 38.2 27.4	150 61.8 73.4 71.2 62.7 73.2 70.8 59.1 44.7 rtures (100 86.5 88.8 88 86.4 87.3 85.3 73.5	150 97.4 98.7 98.3 97.3 98.5 97.7 94.5 84.4
$ar{oldsymbol{\Sigma}}_{np}^{ ext{P}}$	$5 \\ 15 \\ 25 \\ 5 \\ 15 \\ 25 \\ 50 \\ 50 \\ $	$ \begin{array}{r} 13.4\\ 22.6\\ 24.3\\ 17.4\\ 24.6\\ 25.5\\ 18\\ 16.1\\ \end{array} $	100 29.5 43.1 45.7 32.1 45.2 46.2 49 39.6 h $S = 0$	$\begin{array}{r} 48.3 \\ 66.8 \\ 70.8 \\ 50.1 \\ 67.9 \\ 71.1 \\ 67.4 \\ 65.1 \end{array}$	50 19.6 22.6 20.3 23.1 23.3 19 14.1 8.5 for colum	100 44.4 52.9 49.5 45.9 53.2 49.4 38.2 27.4 un depa	150 61.8 73.4 71.2 62.7 73.2 70.8 59.1 44.7 rtures (100 86.5 88.8 88 86.4 87.3 85.3 73.5 56.7	150 97.4 98.7 98.3 97.3 98.5 97.7 94.5 84.4
$ar{ar{\Sigma}}_{np}^{ ext{P}}$ $ar{ar{\Sigma}}_{np}^{ ext{J}}$ $ar{ar{\Sigma}}_{np}^{ ext{J}}$	$5 \\ 15 \\ 25 \\ 5 \\ 15 \\ 25 \\ 50 \\ 100 \\ d n \\ 5$	$ \begin{array}{c} 13.4 \\ 22.6 \\ 24.3 \\ 17.4 \\ 24.6 \\ 25.5 \\ 18 \\ 16.1 \\ M_{np} \text{ wit} \\ \end{array} $	$ \begin{array}{r} 100 \\ 29.5 \\ 43.1 \\ 45.7 \\ 32.1 \\ 45.2 \\ 46.2 \\ 49 \\ 39.6 \\ \mathbf{h} \ \mathbf{S} = 0 \\ \hline \tau = 0 \\ 100 \\ 18.5 \\ \end{array} $	$ \begin{array}{r} 48.3 \\ 66.8 \\ 70.8 \\ 50.1 \\ 67.9 \\ 71.1 \\ 67.4 \\ 65.1 \\ \hline (1/n) I_p \\ \hline 150 \\ 30.6 \\ \end{array} $		$ \begin{array}{r} 100 \\ 44.4 \\ 52.9 \\ 49.5 \\ 45.9 \\ 53.2 \\ 49.4 \\ 38.2 \\ 27.4 \\ an depa \\ \tau = 0.3 \\ 100 \\ 26.9 \\ \end{array} $	150 61.8 73.4 71.2 62.7 73.2 70.8 59.1 44.7 rtures (150 37.6		$ \begin{array}{r} 100 \\ 86.5 \\ 88.8 \\ 88 \\ 88 \\ 85.3 \\ 73.5 \\ 56.7 \\ \tau = 0.6 \end{array} $	150 97.4 98.7 98.3 97.3 98.5 97.7 94.5 84.4
$ar{oldsymbol{\Sigma}}_{np}^{ ext{P}}$ $ar{oldsymbol{\Sigma}}_{np}^{ ext{J}}$	$5 \\ 15 \\ 25 \\ 5 \\ 15 \\ 25 \\ 50 \\ 100 \\ d n \\ 5 \\ 15 \\ 15$	$ \begin{array}{r} 13.4 \\ 22.6 \\ 24.3 \\ 17.4 \\ 24.6 \\ 25.5 \\ 18 \\ 16.1 \\ M_{np} \text{ with} \\ \end{array} $	$\begin{array}{c} 100\\ \hline 29.5\\ 43.1\\ 45.7\\ \hline 32.1\\ 45.2\\ 46.2\\ 49\\ \hline 39.6\\ \hline \tau=0\\ \hline 100\\ \hline 18.5\\ 25.4\\ \end{array}$	$ \begin{array}{r} 48.3 \\ 66.8 \\ 70.8 \\ 50.1 \\ 67.9 \\ 71.1 \\ 67.4 \\ 65.1 \\ (1/n) I_p \\ \hline 150 \\ 30.6 \\ 39.9 \\ \end{array} $		$\begin{array}{c} 100\\ 44.4\\ 52.9\\ 49.5\\ 45.9\\ 53.2\\ 49.4\\ 38.2\\ 27.4\\ \text{in depa}\\ \tau=0.3\\ 100\\ 26.9\\ 42.6\\ \end{array}$	150 61.8 73.4 71.2 62.7 73.2 70.8 59.1 44.7 rtures (150 37.6 60.9		$ \begin{array}{r} 100 \\ 86.5 \\ 88.8 \\ 88 \\ 86.4 \\ 87.3 \\ 85.3 \\ 73.5 \\ 56.7 \\ \hline \tau = 0.6 \\ 100 \\ 66.7 \\ 85.3 \\ \end{array} $	150 97.4 98.7 98.3 97.3 98.5 97.7 94.5 84.4 5 150 86.6 97.2
$ar{ar{\Sigma}}_{np}^{ ext{P}}$ $ar{ar{\Sigma}}_{np}^{ ext{J}}$ $ar{ar{\Sigma}}_{np}^{ ext{J}}$	$ \begin{array}{r} 5 \\ 15 \\ 25 \\ 5 \\ 15 \\ 25 \\ 50 \\ 100 \\ \\ d n \\ 5 \\ 15 \\ 25 \\ 25 \\ \end{array} $	$ \begin{array}{r} 13.4 \\ 22.6 \\ 24.3 \\ 17.4 \\ 24.6 \\ 25.5 \\ 18 \\ 16.1 \\ M_{np} \text{ with} \\ 50 \\ 9.7 \end{array} $	$ \begin{array}{r} 100 \\ 29.5 \\ 43.1 \\ 45.7 \\ 32.1 \\ 45.2 \\ 46.2 \\ 49 \\ 39.6 \\ \mathbf{h} \ \mathbf{S} = 0 \\ \hline \tau = 0 \\ 100 \\ 18.5 \\ \end{array} $	$ \begin{array}{r} 48.3 \\ 66.8 \\ 70.8 \\ 50.1 \\ 67.9 \\ 71.1 \\ 67.4 \\ 65.1 \\ \hline (1/n) I_p \\ \hline 150 \\ 30.6 \\ \end{array} $		$ \begin{array}{r} 100 \\ 44.4 \\ 52.9 \\ 49.5 \\ 45.9 \\ 53.2 \\ 49.4 \\ 38.2 \\ 27.4 \\ an depa \\ \tau = 0.3 \\ 100 \\ 26.9 \\ \end{array} $	$\begin{array}{c} 150 \\ \hline 61.8 \\ 73.4 \\ 71.2 \\ \hline 62.7 \\ 73.2 \\ 70.8 \\ 59.1 \\ 44.7 \\ \hline 150 \\ \hline 37.6 \\ 60.9 \\ 65.3 \\ \hline \end{array}$		$ \begin{array}{r} 100 \\ 86.5 \\ 88.8 \\ 88 \\ 86.4 \\ 87.3 \\ 85.3 \\ 73.5 \\ 56.7 \\ \hline \tau = 0.6 \\ 100 \\ 66.7 \\ \end{array} $	150 97.4 98.7 98.3 97.3 98.5 97.7 94.5 84.4 5 150 86.6
$ar{ar{\Sigma}}_{np}^{ ext{P}}$ $ar{ar{\Sigma}}_{np}^{ ext{J}}$ $ar{ar{\Sigma}}_{np}^{ ext{J}}$	$ \begin{array}{r} 5 \\ 15 \\ 25 \\ 5 \\ 15 \\ 25 \\ 50 \\ 100 \\ \\ \\ d n \\ 5 \\ 15 \\ 25 \\ 5 \\ 5 \\ 5 $	$ \begin{array}{r} 13.4 \\ 22.6 \\ 24.3 \\ 17.4 \\ 24.6 \\ 25.5 \\ 18 \\ 16.1 \\ M_{np} \text{ with} \\ \end{array} $	$\begin{array}{c} 100\\ \hline 29.5\\ 43.1\\ 45.7\\ \hline 32.1\\ 45.2\\ 46.2\\ 49\\ \hline 39.6\\ \hline \mathbf{h} \ \mathbf{S}=0\\ \hline \tau=0\\ \hline 100\\ \hline 18.5\\ 25.4\\ 24.9\\ \hline 20.1\\ \hline \end{array}$	$\begin{array}{c} 48.3\\ 66.8\\ 70.8\\ \hline 50.1\\ 67.9\\ 71.1\\ 67.4\\ 65.1\\ \hline (1/n) I_p\\ \hline \hline 150\\ \hline 30.6\\ 39.9\\ 42.7\\ \hline 33\\ \end{array}$		$\begin{array}{c} 100\\ \hline 44.4\\ 52.9\\ 49.5\\ \hline 49.5\\ \hline 45.9\\ 53.2\\ 49.4\\ 38.2\\ 27.4\\ \hline m \ depa\\ \hline \tau = 0.3\\ \hline 100\\ \hline 26.9\\ 42.6\\ 43.4\\ \hline 30\\ \end{array}$	$\begin{array}{c} 150\\ \hline 61.8\\ 73.4\\ 71.2\\ \hline 62.7\\ 73.2\\ 70.8\\ 59.1\\ 44.7\\ \hline 44.7\\ \hline 150\\ \hline 37.6\\ 60.9\\ 65.3\\ \hline 40.8\\ \hline \end{array}$		$ \begin{array}{r} 100 \\ 86.5 \\ 88.8 \\ 88 \\ 86.4 \\ 87.3 \\ 85.3 \\ 73.5 \\ 56.7 \\ \hline \tau = 0.6 \\ 100 \\ 66.7 \\ 85.3 \\ 88.1 \\ 68.8 \\ \end{array} $	150 97.4 98.7 98.3 97.3 98.5 97.7 94.5 84.4 5 150 86.6 97.2
$ar{ar{\Sigma}}_{np}^{ ext{P}}$ $ar{ar{\Sigma}}_{np}^{ ext{J}}$ $ar{ar{\Sigma}}_{np}^{ ext{J}}$ $ar{ar{\Sigma}}_{np}$ $ar{ar{\Sigma}}_{np}$	$ \begin{array}{r} 5 \\ 15 \\ 25 \\ 5 \\ 15 \\ 25 \\ 50 \\ 100 \\ \\ \\ d n \\ 5 \\ 15 \\ 25 \\ 5 \\ 100 \\ 100 \\ $	$ \begin{array}{r} 13.4 \\ 22.6 \\ 24.3 \\ 17.4 \\ 24.6 \\ 25.5 \\ 18 \\ 16.1 \\ \overline{M_{np} \text{ with}} \\ \hline 50 \\ 9.7 \\ 12.6 \\ 12.9 \\ 12.7 \\ 13.4 \\ \end{array} $	$\begin{array}{c} 100\\ \hline 29.5\\ 43.1\\ 45.7\\ \hline 32.1\\ 45.2\\ 46.2\\ 49\\ \hline 39.6\\ \hline \tau=0\\ \hline \tau=0\\ \hline 100\\ \hline 18.5\\ 25.4\\ 24.9\\ \hline 20.1\\ 26\\ \end{array}$	$\begin{array}{r} 48.3\\ 66.8\\ 70.8\\ \hline 50.1\\ 67.9\\ 71.1\\ 67.4\\ 65.1\\ \hline (1/n) I_p\\ \hline \hline \\ 150\\ \hline \\ 30.6\\ 39.9\\ 42.7\\ \hline \\ 33\\ 40.7\\ \end{array}$		$\begin{array}{c} 100\\ \hline 44.4\\ 52.9\\ 49.5\\ \hline 49.5\\ \hline 49.4\\ 38.2\\ 27.4\\ \mbox{in depa}\\ \hline \tau = 0.3\\ \hline 100\\ \hline 26.9\\ 42.6\\ 43.4\\ \hline 30\\ 42.8\\ \end{array}$	150 61.8 73.4 71.2 62.7 73.2 70.8 59.1 44.7 rtures (150 37.6 60.9 65.3 40.8 61.6		$ \begin{array}{r} 100 \\ 86.5 \\ 88.8 \\ 88 \\ 88 \\ 86.4 \\ 87.3 \\ 85.3 \\ 73.5 \\ 56.7 \\ \hline \tau = 0.6 \\ 100 \\ \hline 66.7 \\ 85.3 \\ 88.1 \\ \end{array} $	150 97.4 98.7 98.3 97.3 98.5 97.7 94.5 84.4 5 150 86.6 97.2 98.7
$ar{ar{\Sigma}}_{np}^{ ext{P}}$ $ar{ar{\Sigma}}_{np}^{ ext{J}}$ $ar{ar{\Sigma}}_{np}^{ ext{J}}$	$ \begin{array}{r} 5 \\ 15 \\ 25 \\ 5 \\ 15 \\ 25 \\ 50 \\ 100 \\ \\ d n \\ 5 \\ 15 \\ 25 \\ 3 \\ 15 \\ 25 \\ 15 \\ 25 \\ 15 \\ 25 \\ 15 \\ 25 \\ 15 \\ 25 \\ 10 \\ $	$ \begin{array}{r} 13.4\\ 22.6\\ 24.3\\ 17.4\\ 24.6\\ 25.5\\ 18\\ 16.1\\ \hline \\ M_{np} \text{ witt}\\ \hline \\ 50\\ 9.7\\ 12.6\\ 12.9\\ 12.7\\ 13.4\\ 13.2\\ \end{array} $	$\begin{array}{c} 100\\ \hline 29.5\\ 43.1\\ 45.7\\ \hline 32.1\\ 45.2\\ 46.2\\ 49\\ \hline 39.6\\ \hline \tau=0\\ \hline \tau=0\\ \hline 100\\ \hline 18.5\\ 25.4\\ 24.9\\ \hline 20.1\\ 26\\ 25.2\\ \end{array}$	$\begin{array}{r} 48.3\\ 66.8\\ 70.8\\ \hline 50.1\\ 67.9\\ 71.1\\ 67.4\\ 65.1\\ \hline (1/n) I_p\\ \hline \\ \hline \\ 150\\ \hline \\ 30.6\\ 39.9\\ 42.7\\ \hline \\ 33\\ 40.7\\ 42.6\\ \hline \end{array}$	$\begin{array}{r} \hline 50 \\ \hline 19.6 \\ 22.6 \\ 20.3 \\ \hline 23.1 \\ 23.3 \\ 19 \\ 14.1 \\ 8.5 \\ \hline 60 \\ colum \\ \hline 50 \\ \hline 12.2 \\ 17 \\ \$ 6.7 \\ \hline 16.1 \\ 17.5 \\ 19.1 \\ \hline \end{array}$	$\begin{array}{c} 100\\ \hline 44.4\\ 52.9\\ 49.5\\ \hline 45.9\\ 53.2\\ 49.4\\ 38.2\\ 27.4\\ \mbox{in depa}\\ \hline \tau=0.3\\ \hline 100\\ \hline 26.9\\ 42.6\\ 43.4\\ \hline 30\\ 42.8\\ 43.6\\ \end{array}$	150 61.8 73.4 71.2 62.7 73.2 70.8 59.1 44.7 rtures (150 37.6 60.9 65.3 40.8 61.6 64.7		$\begin{array}{c} 100\\ 86.5\\ 88.8\\ 88\\ 88\\ 86.4\\ 87.3\\ 85.3\\ 73.5\\ 56.7\\ \hline \tau = 0.6\\ 100\\ 66.7\\ 85.3\\ 88.1\\ 68.8\\ 83.9\\ 85.4\\ \end{array}$	150 97.4 98.7 98.3 97.3 98.5 97.7 94.5 84.4 5 150 86.6 97.2 98.7 87.8 96.7 98.1
$ar{ar{\Sigma}}_{np}^{ ext{P}}$ $ar{ar{\Sigma}}_{np}^{ ext{J}}$ $ar{ar{\Sigma}}_{np}^{ ext{J}}$ $ar{ar{\Sigma}}_{np}$ $ar{ar{\Sigma}}_{np}$	$ \begin{array}{r} 5 \\ 15 \\ 25 \\ 5 \\ 15 \\ 25 \\ 50 \\ 100 \\ \\ \\ d n \\ 5 \\ 15 \\ 25 \\ 5 \\ 100 \\ 100 \\ $	$ \begin{array}{r} 13.4 \\ 22.6 \\ 24.3 \\ 17.4 \\ 24.6 \\ 25.5 \\ 18 \\ 16.1 \\ \overline{M_{np} \text{ with}} \\ \hline 50 \\ 9.7 \\ 12.6 \\ 12.9 \\ 12.7 \\ 13.4 \\ \end{array} $	$\begin{array}{c} 100\\ \hline 29.5\\ 43.1\\ 45.7\\ \hline 32.1\\ 45.2\\ 46.2\\ 49\\ \hline 39.6\\ \hline \tau=0\\ \hline \tau=0\\ \hline 100\\ \hline 18.5\\ 25.4\\ 24.9\\ \hline 20.1\\ 26\\ \end{array}$	$\begin{array}{r} 48.3\\ 66.8\\ 70.8\\ \hline 50.1\\ 67.9\\ 71.1\\ 67.4\\ 65.1\\ \hline (1/n) I_p\\ \hline \hline \\ 150\\ \hline \\ 30.6\\ 39.9\\ 42.7\\ \hline \\ 33\\ 40.7\\ \end{array}$		$\begin{array}{c} 100\\ \hline 44.4\\ 52.9\\ 49.5\\ \hline 49.5\\ \hline 49.4\\ 38.2\\ 27.4\\ \mbox{in depa}\\ \hline \tau = 0.3\\ \hline 100\\ \hline 26.9\\ 42.6\\ 43.4\\ \hline 30\\ 42.8\\ \end{array}$	150 61.8 73.4 71.2 62.7 73.2 70.8 59.1 44.7 rtures (150 37.6 60.9 65.3 40.8 61.6		$\begin{array}{c} 100\\ 86.5\\ 88.8\\ 88\\ 88\\ 86.4\\ 87.3\\ 85.3\\ 73.5\\ 56.7\\ \hline \tau = 0.6\\ 100\\ \hline 66.7\\ 85.3\\ 88.1\\ \hline 68.8\\ 83.9\\ \end{array}$	150 97.4 98.7 98.3 97.3 98.5 97.7 94.5 84.4 5 150 86.6 97.2 98.7 87.8 96.7

Statistics: E_{np} Euclidean norm-based statistic defined in Eq. (8); M_{np} supremum norm-based statistic defined in Eq. (9). Estimators: $\bar{\Sigma}_{np}^{P}$ structured plug-in estimator; $\bar{\Sigma}_{np}^{J}$ structured jack-knife estimator.

Table E.28: Estimated rejection rates (in %) of tests of H_0^* with $\mathcal{G} = \{\{1, \ldots, d\}\}$ performed at nominal level 5%. Each entry is based on 1000 $n \times d$ datasets drawn from a Clayton copula with Kendall's tau matrix T_{Δ} in Eq. (19) (i) with $\Delta = 0.1$; T is as in Eq. (17).

$\begin{array}{c ccccccccccccccccccccccccccccccccccc$	<i>E_{np}</i> with $\boldsymbol{S} = \hat{\boldsymbol{\Sigma}}_{np}$ for column departures ($\Delta = 0.1$) $\tau = 0$ $\tau = 0.3$ $\tau = 0.6$												
$\hat{\Sigma}_{np} d n = 50 100 150 = 50 100 150 = 50$	= 0.6												
	100 150												
	73.2 93.2												
1	52.4 78.9												
25 7.5 12.5 17.6 13.8	37 58												
5 19.3 35 53.4 37.8 7	75.6 94												
	14.4 75.7												
·-r	17.5 44.2												
50 0.7 2.8 5.9 0	0.5 6.5												
100 0 0.5 0.9 0	0 0												
M_{np} with $\boldsymbol{S} = \hat{\boldsymbol{\Sigma}}_{np}$ for column departures ($\Delta = 0.1$)													
5 9.7 18.9 30.5 17.2	43 68.5												
lip .	31.4 53.4												
25 6.4 10.5 11.1 12.2	23 37												
5 13.4 21.9 33.6 21.6	49 74.8												
	30.8 53.7												
$\bar{\boldsymbol{\Sigma}}_{np}^{\mathrm{J}}$ 25 4.5 9.6 10.4 6.9 2	20.1 34.8												
50 5.1 5.2 7.9 5.2	9.8 16												
100 9.1 7.5 6.6 8.8	9.8 10.2												
E_{np} with $\boldsymbol{S} = (1/n)\boldsymbol{I}_p$ for column departures ($\Delta = 0.1$)													
	= 0.6												
$\hat{\mathbf{\Sigma}}_{np}$ $d n$ 50 100 150 50 100 150 50	100 150												
	86.5 97.5												
•	39.5 98.5												
25 19.5 42.7 62.6 51.7 8	88.1 97.9												
5 24.5 45.3 64.2 51.1 8	86.9 97.3												
	88.2 98.3												
np -	84.7 97.4												
	75.5 95.5												
100 8.7 21.6 36.2 14.9 5	54.7 84.7												
M_{np} with $\boldsymbol{S} = (1/n)\boldsymbol{I}_p$ for column departures ($\Delta = 0.1$)													
$\tau = 0 \qquad \tau = 0.3 \qquad \tau =$	= 0.6												
	100 150												
$\hat{\boldsymbol{\Sigma}}_{np} d n 50 100 150 50 100 150 50$	63.4 87.2												
5 12.5 26.6 41.9 29.3 6													
$\begin{array}{cccccccccccccccccccccccccccccccccccc$	35.6 96												
$ \begin{array}{c ccccccccccccccccccccccccccccccccccc$	85.6 96 97.2 97												
$ \begin{array}{c ccccccccccccccccccccccccccccccccccc$	87.5 97.2												
$ \bar{\boldsymbol{\Sigma}}_{np}^{\rm P} \begin{array}{cccccccccccccccccccccccccccccccccccc$													
$ \begin{array}{c ccccccccccccccccccccccccccccccccccc$	37.5 97.2 36.8 88.8												
$ \begin{array}{c ccccccccccccccccccccccccccccccccccc$	37.5 97.2 36.8 88.8 34.1 95.8												

Statistics: E_{np} Euclidean norm-based statistic defined in Eq. (8); M_{np} supremum norm-based statistic defined in Eq. (9). Estimators: $\bar{\Sigma}_{np}^{P}$ structured plug-in estimator; $\bar{\Sigma}_{np}^{J}$ structured jack-knife estimator.

Table E.29: Estimated rejection rates (in %) of tests of H_0^* with $\mathcal{G} = \{\{1, \ldots, d\}\}$ performed at nominal level 5%. Each entry is based on 2500 $n \times d$ datasets drawn from a Normal copula with Kendall's tau matrix T_{Δ} in Eq. (19) (i) with $\Delta = 0.2$; T is as in Eq. (17).

		E_{np} w	ith \boldsymbol{S} =	$\hat{\mathbf{\Sigma}}_{np}$ fo	or column	depart	ures (Δ	= 0.2)		
			$\tau = 0$			$\tau = 0.3$;		$\tau = 0.6$;
$oldsymbol{\hat{\Sigma}}_{np}$	d n	50	100	150	50	100	150	50	100	150
	5	38.3	77.3	94.3	62.6	95.8	99.6	99	100	100
$ar{\mathbf{\Sigma}}_{np}^{ ext{P}}$	15	30.2	72.3	92.2	46.9	90.5	99.2	97.8	100	100
	25	21.4	52.1	81.8	32	76.6	95.8	93.2	100	100
	5	49.3	81	95	69.8	97.1	99.6	99.4	100	100
- T	15	37.1	76.8	93.7	44.8	91	99.2	95.2	100	100
$ar{\mathbf{\Sigma}}_{np}^{\mathrm{J}}$	25	21.6	54.4	83.6	18.9	71.4	95.2	70.9	100	100
	50 100	6.1	22.7	44.3	1.2	22.3	59.3	3.2	91.1	100
	100	0.8	4.7	10.8	0	0.4	6.1	0	1.2	60.9
		M_{np} w	ith S =	$= \hat{\Sigma}_{np}$ for	or column	depart	ures (Δ	= 0.2)		
5 P	5	21	48.1	72.3	30.4	71.6	92.6	70.3	99.8	100
$ar{\mathbf{\Sigma}}_{np}^{ ext{P}}$	15	18.1	44.1	66.5	32.2	69.5	89.5	83.3	100	100
	25	14	33.2	52.6	24.4	55.6	80.2	80	99.8	100
	5	31	58.5	80.4	45.6	82.6	95.9	91.2	100	100
- T	15	22.2	50.3	72.2	34.2	74.1	92	89.1	100	100
$ar{\mathbf{\Sigma}}_{np}^{\mathrm{J}}$	25	14.9	36	57.6	23.2	57.6	83.5	78.7	100	100
	50	8.4	19.8	32.6	12.3	33.7	58.4	52.5	97.8	100
	100	7.3	9.5	16.4	7.2	16.7	31.5	20.2	84.4	99.2
		E_{np} with	h $oldsymbol{S}=($	$(1/n)\boldsymbol{I}_p$	for colum	n depa	rtures (.	$\Delta = 0.2)$		
-										
			$\tau = 0$			$\tau = 0.3$	}		au = 0.6	;
$\hat{\mathbf{\Sigma}}_{np}$	d n	50	$\tau = 0$ 100	150	50	$ au = 0.3 \\ 100$	150	50	au = 0.6 100	150
	5	49.7	100 84.4	96.6	50 76.7	100 98.1			100 100	150 100
$\hat{\mathbf{\Sigma}}_{np}$ $ar{\mathbf{\Sigma}}_{np}^{ ext{P}}$	5 15	49.7 66.9	100 84.4 96.4	96.6 99.8	50 76.7 85.4	100 98.1 99.7	150 99.9 100	50 99.9 100	100 100 100	150 100 100
	5	49.7	100 84.4	96.6	50 76.7	100 98.1	150 99.9	50 99.9	100 100	150 100
	5 15 25 5	49.7 66.9 66.9 55.1	100 84.4 96.4 96.1 85.8	96.6 99.8 99.8 97	50 76.7 85.4 85 79.5	100 98.1 99.7 99.6 98.3	150 99.9 100 100 99.9	50 99.9 100 100 99.9	100 100 100 100 100	150 100 100 100 100
$ar{oldsymbol{\Sigma}}_{np}^{ ext{P}}$	$5 \\ 15 \\ 25 \\ 5 \\ 15$	49.7 66.9 66.9 55.1 69.8	100 84.4 96.4 96.1 85.8 96.7	96.6 99.8 99.8 97 99.8	50 76.7 85.4 85 79.5 84.7	100 98.1 99.7 99.6 98.3 99.7	150 99.9 100 100 99.9 100	50 99.9 100 100 99.9 99.9	100 100 100 100 100 100	150 100 100 100 100 100
	$5 \\ 15 \\ 25 \\ 5 \\ 15 \\ 25 \\ 25$	49.7 66.9 66.9 55.1 69.8 69.2	100 84.4 96.4 96.1 85.8 96.7 96.4	96.6 99.8 99.8 99.8 97 99.8 99.8	50 76.7 85.4 85 79.5 84.7 82.9	100 98.1 99.7 99.6 98.3 99.7 99.6	150 99.9 100 100 99.9 100 100	50 99.9 100 100 99.9 99.9 99.9	100 100 100 100 100 100 100	150 100 100 100 100 100 100
$ar{oldsymbol{\Sigma}}_{np}^{ ext{P}}$	$5 \\ 15 \\ 25 \\ 5 \\ 15 \\ 25 \\ 50 \\ 50$	49.7 66.9 66.9 55.1 69.8 69.2 60.6	100 84.4 96.4 96.1 85.8 96.7 96.4 94.9	96.6 99.8 99.8 97 99.8 99.8 99.8 99.7	50 76.7 85.4 85 79.5 84.7 82.9 71.4	100 98.1 99.7 99.6 98.3 99.7 99.6 98.2	150 99.9 100 100 99.9 100 100 100	50 99.9 100 100 99.9 99.9 99.9 99.9 99.7	100 100 100 100 100 100 100 100	150 100
$ar{oldsymbol{\Sigma}}_{np}^{ ext{P}}$	$5 \\ 15 \\ 25 \\ 5 \\ 15 \\ 25 \\ 25$	$\begin{array}{r} 49.7\\ 66.9\\ 66.9\\ 55.1\\ 69.8\\ 69.2\\ 60.6\\ 47.6\end{array}$	100 84.4 96.4 96.1 85.8 96.7 96.4 94.9 87.4	96.6 99.8 99.8 97 99.8 99.8 99.8 99.7 98.6		100 98.1 99.7 99.6 98.3 99.7 99.6 98.2 95.3	150 99.9 100 100 99.9 100 100 100 99.7	50 99.9 100 100 99.9 99.9 99.9 99.9 99.7 97.3	100 100 100 100 100 100 100	150 100 100 100 100 100 100
$ar{oldsymbol{\Sigma}}_{np}^{ ext{P}}$	$5 \\ 15 \\ 25 \\ 5 \\ 15 \\ 25 \\ 50 \\ 50$	$\begin{array}{r} 49.7\\ 66.9\\ 66.9\\ 55.1\\ 69.8\\ 69.2\\ 60.6\\ 47.6\end{array}$	100 84.4 96.4 96.1 85.8 96.7 96.4 94.9 87.4 h $S = 0$	96.6 99.8 99.8 97 99.8 99.8 99.8 99.7 98.6	50 76.7 85.4 85 79.5 84.7 82.9 71.4 53.1 for colum	100 98.1 99.7 99.6 98.3 99.7 99.6 98.2 95.3 m depa	150 99.9 100 100 99.9 100 100 99.9 100 100 100 99.7 rtures (100 100 100 100 100 100 100 100	150 100 100 100 100 100 100 100
$ar{oldsymbol{\Sigma}}_{np}^{ ext{P}}$	$5 \\ 15 \\ 25 \\ 5 \\ 15 \\ 25 \\ 50 \\ 50 \\ $	$\begin{array}{r} 49.7\\ 66.9\\ 66.9\\ 55.1\\ 69.8\\ 69.2\\ 60.6\\ 47.6\end{array}$	100 84.4 96.4 96.1 85.8 96.7 96.4 94.9 87.4	96.6 99.8 99.8 97 99.8 99.8 99.8 99.7 98.6	50 76.7 85.4 85 79.5 84.7 82.9 71.4 53.1 for colum	100 98.1 99.7 99.6 98.3 99.7 99.6 98.2 95.3	150 99.9 100 100 99.9 100 100 99.9 100 100 100 99.7 rtures (100 100 100 100 100 100 100 100	150 100 100 100 100 100 100 100
$ar{oldsymbol{\Sigma}}_{np}^{ ext{P}}$	$\frac{5}{15}$ $\frac{15}{25}$ $\frac{15}{25}$ $\frac{15}{25}$ $\frac{50}{100}$ d n	$\begin{array}{r} 49.7\\ 66.9\\ 66.9\\ 55.1\\ 69.8\\ 69.2\\ 60.6\\ 47.6\end{array}$	100 84.4 96.4 96.1 85.8 96.7 96.4 94.9 87.4 h $S = 0$	96.6 99.8 99.8 97 99.8 99.8 99.8 99.7 98.6	50 76.7 85.4 85 79.5 84.7 82.9 71.4 53.1 for colum	100 98.1 99.7 99.6 98.3 99.7 99.6 98.2 95.3 m depa	150 99.9 100 100 99.9 100 100 99.9 100 100 100 99.7 rtures (100 100 100 100 100 100 100 100	150 100 100 100 100 100 100 100
$ar{oldsymbol{\Sigma}}_{np}^{ ext{P}}$ $ar{oldsymbol{\Sigma}}_{np}^{ ext{J}}$ $ar{oldsymbol{\Sigma}}_{np}$	5 15 25 5 15 25 50 100 d n 5	$ \begin{array}{r} 49.7 \\ 66.9 \\ 55.1 \\ 69.8 \\ 69.2 \\ 60.6 \\ 47.6 \\ \hline M_{np} \text{ wit} \\ \hline 50 \\ 27.5 \\ \end{array} $	$ \begin{array}{r} 100 \\ 84.4 \\ 96.4 \\ 96.1 \\ 85.8 \\ 96.7 \\ 96.4 \\ 94.9 \\ 87.4 \\ h S = 0 \\ \tau = 0 \\ 100 \\ 60.9 \\ \end{array} $	$96.699.899.899.899.899.899.798.6(1/n)I_p15083$		$\begin{array}{c} 100\\ 98.1\\ 99.7\\ 99.6\\ 98.3\\ 99.7\\ 99.6\\ 98.2\\ 95.3\\ \text{in depa}\\ \tau=0.3\\ 100\\ 90.2 \end{array}$	150 99.9 100 99.9 100 99.9 100 100 99.7 artures (150 98.4		$ \begin{array}{r} 100 \\ 100 \\ 100 \\ 100 \\ 100 \\ 100 \\ 100 \\ 100 \\ \hline \tau = 0.6 \\ 100 \\ 100 \end{array} $	150 100 100 100 100 100 100 100
$ar{oldsymbol{\Sigma}}_{np}^{ ext{P}}$ $ar{oldsymbol{\Sigma}}_{np}^{ ext{J}}$	$5 \\ 15 \\ 25 \\ 5 \\ 15 \\ 25 \\ 50 \\ 100 \\ d n \\ 5 \\ 15 \\ 15 \\ d n \\$	$ \begin{array}{r} 49.7 \\ 66.9 \\ 65.1 \\ 69.8 \\ 69.2 \\ 60.6 \\ 47.6 \\ M_{np} \text{ wit} \\ \hline 50 \\ 27.5 \\ 50 \\ \end{array} $	$\begin{array}{c} 100\\ \hline 84.4\\ 96.4\\ 96.1\\ \hline 85.8\\ 96.7\\ 96.4\\ 94.9\\ 87.4\\ \hline r=0\\ \hline 100\\ \hline 60.9\\ 86.5\\ \hline \end{array}$	$\begin{array}{c} 96.6\\ 99.8\\ 99.8\\ 99.8\\ 99.8\\ 99.8\\ 99.7\\ 98.6\\ \hline (1/n) I_p\\ \hline \hline 150\\ \hline 83\\ 97.6\\ \hline \end{array}$		$\begin{array}{c} 100\\ 98.1\\ 99.7\\ 99.6\\ 98.3\\ 99.7\\ 99.6\\ 98.2\\ 95.3\\ \text{un depa}\\ \tau=0.3\\ 100\\ 90.2\\ 99.2\\ \end{array}$	150 99.9 100 99.9 100 99.9 100 100 99.7 artures (150 98.4 100		$ \begin{array}{r} 100 \\ 100 \\ 100 \\ 100 \\ 100 \\ 100 \\ 100 \\ 100 \\ \hline \tau = 0.6 \\ 100 \\ 100 \\ 100 \\ 100 \end{array} $	150 100 100 100 100 100 100 100
$ar{ar{\Sigma}}_{np}^{ ext{P}}$ $ar{ar{\Sigma}}_{np}^{ ext{J}}$ $ar{ar{\Sigma}}_{np}^{ ext{J}}$	5 15 25 5 15 25 50 100 d n 5	$ \begin{array}{r} 49.7 \\ 66.9 \\ 55.1 \\ 69.8 \\ 69.2 \\ 60.6 \\ 47.6 \\ \hline M_{np} \text{ wit} \\ \hline 50 \\ 27.5 \\ \end{array} $	$ \begin{array}{r} 100 \\ 84.4 \\ 96.4 \\ 96.1 \\ 85.8 \\ 96.7 \\ 96.4 \\ 94.9 \\ 87.4 \\ h S = 0 \\ \tau = 0 \\ 100 \\ 60.9 \\ \end{array} $	$96.699.899.899.899.899.899.798.6(1/n)I_p15083$		$\begin{array}{c} 100\\ 98.1\\ 99.7\\ 99.6\\ 98.3\\ 99.7\\ 99.6\\ 98.2\\ 95.3\\ \text{in depa}\\ \tau=0.3\\ 100\\ 90.2\\ \end{array}$	150 99.9 100 99.9 100 99.9 100 100 99.7 artures (150 98.4		$ \begin{array}{r} 100 \\ 100 \\ 100 \\ 100 \\ 100 \\ 100 \\ 100 \\ 100 \\ \hline \tau = 0.6 \\ 100 \\ 100 \end{array} $	150 100 100 100 100 100 100 100
$ar{oldsymbol{\Sigma}}_{np}^{ ext{P}}$ $ar{oldsymbol{\Sigma}}_{np}^{ ext{J}}$ $ar{oldsymbol{\Sigma}}_{np}$	$ \begin{array}{r} 5 \\ 15 \\ 25 \\ 5 \\ 15 \\ 25 \\ 50 \\ 100 \\ \\ d n \\ 5 \\ 15 \\ 25 \\ 5 \\ $	$ \begin{array}{r} 49.7 \\ 66.9 \\ 65.1 \\ 69.8 \\ 69.2 \\ 60.6 \\ 47.6 \\ \hline M_{np} \text{ wit} \\ \hline 50 \\ 27.5 \\ 50 \\ 55 \\ 35.6 \\ \end{array} $	$\begin{array}{c} 100\\ \hline 84.4\\ 96.4\\ 96.1\\ \hline 85.8\\ 96.7\\ 96.4\\ 94.9\\ 87.4\\ \hline h \ \boldsymbol{S}=0\\ \hline \tau=0\\ \hline 100\\ \hline 60.9\\ 86.5\\ 89.6\\ \hline 66.8\\ \hline \end{array}$	$\begin{array}{c} 96.6\\ 99.8\\ 99.8\\ 99.8\\ 99.8\\ 99.8\\ 99.7\\ 98.6\\ \hline (1/n) I_p\\ \hline \hline 150\\ \hline 83\\ 97.6\\ \hline \end{array}$		$\begin{array}{c} 100\\ 98.1\\ 99.7\\ 99.6\\ 98.3\\ 99.7\\ 99.6\\ 98.2\\ 95.3\\ \text{un depa}\\ \tau=0.3\\ 100\\ 90.2\\ 99.2\\ \end{array}$	150 99.9 100 99.9 100 99.9 100 100 99.7 artures (150 98.4 100	$\begin{tabular}{ c c c c c }\hline\hline & 50 \\ \hline & 50 \\ \hline & 99.9 \\ 99.9 \\ 99.9 \\ 99.9 \\ 99.7 \\ 97.3 \\ \hline & \Delta = 0.2) \\ \hline & \\ & \\$	$ \begin{array}{r} 100 \\ 100 \\ 100 \\ 100 \\ 100 \\ 100 \\ 100 \\ 100 \\ \hline \tau = 0.6 \\ 100 \\ 100 \\ 100 \\ 100 \end{array} $	150 100 100 100 100 100 100 100
$ar{ar{\Sigma}}_{np}^{ ext{P}}$ $ar{ar{\Sigma}}_{np}^{ ext{J}}$ $ar{ar{\Sigma}}_{np}^{ ext{J}}$ $ar{ar{\Sigma}}_{np}$ $ar{ar{\Sigma}}_{np}$	$ \begin{array}{r} 5 \\ 15 \\ 25 \\ 5 \\ 15 \\ 25 \\ 50 \\ 100 \\ \\ d n \\ 5 \\ 15 \\ 25 \\ 5 \\ 15 \\ 15 \\ 25 \\ 5 \\ 15 \\ 15 \\ 15 \\ 25 \\ 5 \\ 15 \\ 15 \\ 25 \\ 5 \\ 15 \\ 15 \\ 25 \\ 5 \\ 15 \\ 15 \\ 25 \\ 5 \\ 15 \\ 25 \\ 5 \\ 15 \\ 25 \\ 5 \\ 15 \\ 25 \\ 5 \\ 15 \\ 25 \\ 5 \\ 15 \\ 25 \\ 5 \\ 15 \\ 25 \\ 5 \\ 15 \\ 25 \\ 5 \\ 15 \\ 25 \\ 5 \\ 15 \\ 25 \\ 5 \\ 15 \\ 25 \\ 5 \\ 15 \\ 25 \\ 5 \\ 15 \\ 25 \\ 5 \\ 15 \\ 25 \\ 5 \\ 15 \\ 25 \\ 5 \\ 15 \\ 25 \\ 5 \\ 15 \\ 25 \\ 5 \\ 15 \\ 25 \\ 5 \\ 15 \\ 25 \\ 5 \\ 15 \\ 15 \\ 25 \\ 5 \\ 15 \\ 25 \\ 5 \\ 15 \\ 15 \\ 15 \\ 100 \\ $	$ \begin{array}{r} 49.7 \\ 66.9 \\ 65.1 \\ 69.8 \\ 69.2 \\ 60.6 \\ 47.6 \\ M_{np} \text{ wit} \\ \hline 50 \\ 27.5 \\ 50 \\ 55 \\ 35.6 \\ 52.6 \\ \end{array} $	$\begin{array}{c} 100\\ \hline 84.4\\ 96.4\\ 96.1\\ \hline 85.8\\ 96.7\\ 96.4\\ 94.9\\ 87.4\\ \hline t = 0\\ \hline \tau = 0\\ \hline 100\\ \hline 60.9\\ 86.5\\ 89.6\\ \hline 66.8\\ 87.4\\ \end{array}$	$\begin{array}{c} 96.6\\ 99.8\\ 99.8\\ 99.8\\ 99.8\\ 99.7\\ 98.6\\ \hline (1/n) I_p\\ \hline 150\\ \hline 83\\ 97.6\\ 99.1\\ \hline 85.9\\ 97.8\\ \end{array}$		$\begin{array}{c} 100\\ 98.1\\ 99.7\\ 99.6\\ 98.3\\ 99.7\\ 99.6\\ 98.2\\ 95.3\\ \text{m depa}\\ \tau=0.3\\ 100\\ 90.2\\ 99.2\\ 99.4\\ 93.1\\ 99.2\\ \end{array}$	150 99.9 100 100 99.9 100 100 99.7 artures (150 98.4 100 100 98.9 100	$\begin{tabular}{ c c c c c }\hline\hlinec 50 \\\hlinec 50 \\\hlinec 99.9 \\\hlinec 99.9 \\\hlinec 99.9 \\\hlinec 99.9 \\\hlinec 99.9 \\\hlinec 99.7 \\\hlinec 99.8 \\\hlinec 99.8 \\\hlinee 99.8 \\\hlinee 99.8 \\\hlinee 99.8 \\\hlinee 99.8 \\\hlinee 99.9 \\\hlinec $	$ \begin{array}{r} 100 \\ 10 \\ 10 \\ 10 \\ 10 \\ 10 \\ $	150 100 100 100 100 100 100 100
$ar{oldsymbol{\Sigma}}_{np}^{ ext{P}}$ $ar{oldsymbol{\Sigma}}_{np}^{ ext{J}}$ $ar{oldsymbol{\Sigma}}_{np}$	$ \begin{array}{r} 5 \\ 5 \\ 25 \\ 5 \\ 25 \\ 50 \\ 100 \\ \\ d n \\ 5 \\ 15 \\ 25 \\ 3 \\ 15 \\ 25 \\ 15 \\ 25 \\ 15 \\ 25 \\ 15 \\ 25 \\ 15 \\ 25 \\ 15 \\ 25 \\ 15 \\ 25 \\ 15 \\ 25 \\ 15 \\ 25 \\ 15 \\ 25 \\ 15 \\ 25 \\ 15 \\ 25 \\ 15 \\ 25 \\ 15 \\ 25 \\ 15 \\ 25 \\ 15 \\ 25 \\ 15 \\ 25 \\ 25 \\ 15 \\ 25 \\ 25 \\ 15 \\ 25 \\ 25 \\ 15 \\ 25 \\ 25 \\ 15 \\ 25 \\ 25 \\ 15 \\ 25 \\ 15 \\ 15 \\ 25 \\ 15 \\ 15 \\ 25 \\ 15 \\ 15 \\ 25 \\ 15 \\ 15 \\ 25 \\ 15 \\ 15 \\ 25 \\ 15 \\ 15 \\ 25 \\ 15 \\ 15 \\ 25 \\ 15 \\ 15 \\ 25 \\ 15 \\ 15 \\$	$ \begin{array}{r} 49.7 \\ 66.9 \\ 65.1 \\ 69.8 \\ 69.2 \\ 60.6 \\ 47.6 \\ M_{np} \text{ wit} \\ \hline \end{array} $ $ \begin{array}{r} 50 \\ 27.5 \\ 50 \\ 55 \\ 35.6 \\ 52.6 \\ 55.7 \\ \end{array} $	$\begin{array}{c} 100\\ \hline 84.4\\ 96.4\\ 96.1\\ \hline 85.8\\ 96.7\\ 96.4\\ 94.9\\ 87.4\\ \hline t = 0\\ \hline \tau = 0\\ \hline 100\\ \hline 60.9\\ 86.5\\ 89.6\\ \hline 66.8\\ 87.4\\ 90\\ \end{array}$	$\begin{array}{c} 96.6\\ 99.8\\ 99.8\\ 99.8\\ 99.8\\ 99.7\\ 98.6\\ (1/n) I_p\\ \hline \\ 150\\ \hline \\ 83\\ 97.6\\ 99.1\\ \hline \\ 85.9\\ 97.8\\ 99.1\\ \hline \end{array}$		$\begin{array}{c} 100\\ \hline 98.1\\ 99.7\\ 99.6\\ \hline 98.3\\ 99.7\\ 99.6\\ 98.2\\ 95.3\\ \hline m \ depa\\ \hline \tau = 0.3\\ \hline 100\\ 90.2\\ 99.2\\ 99.4\\ \hline 93.1\\ 99.2\\ 99.4\\ \end{array}$	150 99.9 100 99.9 100 99.7 rtures (150 98.4 100 98.9 100 100	$\begin{tabular}{ c c c c c }\hline\hline\hline\\\hline\\\hline\\\hline\\\hline\\\hline\\\hline\\\hline\\\hline\\\hline\\\hline\\\hline\\\hline\\\hline\\\hline\\\hline\\\hline\\\hline\\$	$ \begin{array}{r} 100 \\ 10 \\ 10 \\ 10 \\ 10 \\ 10 \\ $	150 100 100 100 100 100 100 100
$ar{ar{\Sigma}}_{np}^{ ext{P}}$ $ar{ar{\Sigma}}_{np}^{ ext{J}}$ $ar{ar{\Sigma}}_{np}^{ ext{J}}$ $ar{ar{\Sigma}}_{np}$ $ar{ar{\Sigma}}_{np}$	$ \begin{array}{r} 5 \\ 15 \\ 25 \\ 5 \\ 15 \\ 25 \\ 50 \\ 100 \\ \\ d n \\ 5 \\ 15 \\ 25 \\ 5 \\ 15 \\ 15 \\ 25 \\ 5 \\ 15 \\ 15 \\ 15 \\ 25 \\ 5 \\ 15 \\ 15 \\ 25 \\ 5 \\ 15 \\ 15 \\ 25 \\ 5 \\ 15 \\ 15 \\ 25 \\ 5 \\ 15 \\ 25 \\ 5 \\ 15 \\ 25 \\ 5 \\ 15 \\ 25 \\ 5 \\ 15 \\ 25 \\ 5 \\ 15 \\ 25 \\ 5 \\ 15 \\ 25 \\ 5 \\ 15 \\ 25 \\ 5 \\ 15 \\ 25 \\ 5 \\ 15 \\ 25 \\ 5 \\ 15 \\ 25 \\ 5 \\ 15 \\ 25 \\ 5 \\ 15 \\ 25 \\ 5 \\ 15 \\ 25 \\ 5 \\ 15 \\ 25 \\ 5 \\ 15 \\ 25 \\ 5 \\ 15 \\ 25 \\ 5 \\ 15 \\ 25 \\ 5 \\ 15 \\ 25 \\ 5 \\ 15 \\ 15 \\ 25 \\ 5 \\ 15 \\ 25 \\ 5 \\ 15 \\ 15 \\ 15 \\ 100 \\ $	$ \begin{array}{r} 49.7 \\ 66.9 \\ 65.1 \\ 69.8 \\ 69.2 \\ 60.6 \\ 47.6 \\ M_{np} \text{ wit} \\ \hline 50 \\ 27.5 \\ 50 \\ 55 \\ 35.6 \\ 52.6 \\ \end{array} $	$\begin{array}{c} 100\\ \hline 84.4\\ 96.4\\ 96.1\\ \hline 85.8\\ 96.7\\ 96.4\\ 94.9\\ 87.4\\ \hline t = 0\\ \hline \tau = 0\\ \hline 100\\ \hline 60.9\\ 86.5\\ 89.6\\ \hline 66.8\\ 87.4\\ \end{array}$	$\begin{array}{c} 96.6\\ 99.8\\ 99.8\\ 99.8\\ 99.8\\ 99.7\\ 98.6\\ \hline (1/n) I_p\\ \hline 150\\ \hline 83\\ 97.6\\ 99.1\\ \hline 85.9\\ 97.8\\ \hline \end{array}$		$\begin{array}{c} 100\\ 98.1\\ 99.7\\ 99.6\\ 98.3\\ 99.7\\ 99.6\\ 98.2\\ 95.3\\ \text{m depa}\\ \tau=0.3\\ 100\\ 90.2\\ 99.2\\ 99.4\\ 93.1\\ 99.2\\ \end{array}$	150 99.9 100 100 99.9 100 100 99.7 artures (150 98.4 100 100 98.9 100	$\begin{tabular}{ c c c c c }\hline\hlinec 50 \\\hlinec 50 \\\hlinec 99.9 \\\hlinec 99.9 \\\hlinec 99.9 \\\hlinec 99.9 \\\hlinec 99.9 \\\hlinec 99.7 \\\hlinec 99.8 \\\hlinec 99.8 \\\hlinee 99.8 \\\hlinee 99.8 \\\hlinee 99.8 \\\hlinee 99.8 \\\hlinee 99.9 \\\hlinec $	$ \begin{array}{r} 100 \\ 10 \\ 10 \\ 10 \\ 10 \\ 10 \\ $	150 100 100 100 100 100 100 100

Statistics: E_{np} Euclidean norm-based statistic defined in Eq. (8); M_{np} supremum norm-based statistic defined in Eq. (9). Estimators: $\bar{\Sigma}_{np}^{P}$ structured plug-in estimator; $\bar{\Sigma}_{np}^{J}$ structured jack-knife estimator.

Table E.30: Estimated rejection rates (in %) of tests of H_0^* with $\mathcal{G} = \{\{1, \ldots, d\}\}$ performed at nominal level 5%. Each entry is based on 1000 $n \times d$ datasets drawn from a t_4 copula with Kendall's tau matrix T_{Δ} in Eq. (19) (i) with $\Delta = 0.2$; T is as in Eq. (17).

		E_{np} w	ith \boldsymbol{S} =	$\hat{\mathbf{\Sigma}}_{np}$ for	or column	depart	ures (Δ	= 0.2)		
			$\tau = 0$			$\tau = 0.3$	5		$\tau = 0.6$;
$\mathbf{\hat{\Sigma}}_{np}$	d n	50	100	150	50	100	150	50	100	150
	5	33.3	71.6	87.7	49.2	89.4	98.8	97.1	100	100
$ar{\mathbf{\Sigma}}_{np}^{ ext{P}}$	15	25.9	60.1	84.1	37.9	79.9	95.3	94.1	100	100
	25	16	42.9	68.2	23.5	62.8	87.7	84.8	99.9	100
	5	44.4	76.7	89.6	59.4	91.2	99	97.8	100	100
- 1	15	36.6	67	87.5	40.9	83.1	95.9	90.4	100	100
$ar{\mathbf{\Sigma}}_{np}^{\mathrm{J}}$	25	22.8	48.7	73.9	19.3	61.2	87.9	63.5	99.9	100
	50	10.9	24.8	40.3	5	25	52.6	4.8	85.9	99.6
	100	5.7	10.9	15.7	0.3	3.9	10.2	0	3.8	58.6
		M_{np} w	with $S =$	$= \hat{\Sigma}_{np}$ f	or column	depart	ures (Δ	$\lambda = 0.2)$		
= P	5	17.4	41.4	60.7	24.8	60.1	85.2	60.5	99	100
$ar{\mathbf{\Sigma}}_{np}^{ ext{P}}$	15	16.7	34.5	53.4	26.8	56.2	77.1	73.6	99.3	100
	25	12.8	25.9	42.1	19	43.5	64.2	69.2	98.3	100
	5	27.6	52	69.6	38	70.6	90.2	83.9	99.9	100
- 1	15	19.8	40.9	60.2	28.7	62.1	81.3	79.5	99.8	100
$ar{\mathbf{\Sigma}}_{np}^{\mathrm{J}}$	25	14.3	29.3	46.5	18.9	45.7	66.4	68.5	99.1	100
	50	7.8	14.7	27.5	11.9	26.7	41.2	45.4	93.8	99.4
	100	6	10.8	11.7	9.9	14.1	20.4	20.5	70	93.7
		E_{np} with	$\mathbf{h} \ \boldsymbol{S} = ($	$(1/n)\boldsymbol{I}_p$	for colum	n depa	rtures ($\Delta = 0.2)$		
			$\tau = 0$			$\tau = 0.3$	8		au = 0.6	;
$\hat{\mathbf{\Sigma}}_{np}$	d n	50	$\tau = 0$ 100	150	50	$\tau = 0.3$ 100	150	50	$\tau = 0.6$ 100	150
	5	50 43.1		150 92						
$rac{\hat{\mathbf{\Sigma}}_{np}}{ar{\mathbf{\Sigma}}_{np}^{ ext{P}}}$	5 15	43.1 62.3	100 78.7 90.5	92 98.6	50 64.1 77.3	100 94.7 97.8	150 99.5 99.9	50 99.4 99.8	100 100 100	150 100 100
	5	43.1	100 78.7	92	50 64.1	100 94.7	150 99.5	50 99.4	100 100	150 100
	5 15 25 5	43.1 62.3 58.2 48.6	100 78.7 90.5 92.7 81.5	92 98.6 98.9 93.1	50 64.1 77.3 76.6 69.8	100 94.7 97.8 97 95.1	150 99.5 99.9 99.8 99.5	50 99.4 99.8 99.8 99.4	100 100 100 100 100	150 100 100 100 100
$ar{oldsymbol{\Sigma}}_{np}^{ ext{P}}$	$5 \\ 15 \\ 25 \\ 5 \\ 15$	43.1 62.3 58.2 48.6 67.3	100 78.7 90.5 92.7 81.5 91.4	92 98.6 98.9 93.1 99	50 64.1 77.3 76.6 69.8 78.7	100 94.7 97.8 97 95.1 98	150 99.5 99.9 99.8 99.5 99.9	50 99.4 99.8 99.8 99.4 99.4 99.8	100 100 100 100 100 100	150 100 100 100 100 100
	$5 \\ 15 \\ 25 \\ 5 \\ 15 \\ 25 \\ 25$	$ \begin{array}{r} 43.1 \\ 62.3 \\ 58.2 \\ 48.6 \\ 67.3 \\ 64.3 \\ \end{array} $	100 78.7 90.5 92.7 81.5 91.4 94	92 98.6 98.9 93.1 99 99.3	50 64.1 77.3 76.6 69.8 78.7 76.5	100 94.7 97.8 97 95.1 98 96.9	150 99.5 99.9 99.8 99.5 99.9 99.8	50 99.4 99.8 99.8 99.4 99.4 99.4	100 100 100 100 100 100 100	150 100 100 100 100 100 100
$ar{oldsymbol{\Sigma}}_{np}^{ ext{P}}$	$5 \\ 15 \\ 25 \\ 5 \\ 15 \\ 25 \\ 50 \\ 50 \\ $	43.1 62.3 58.2 48.6 67.3 64.3 57.5	100 78.7 90.5 92.7 81.5 91.4 94 89.1	92 98.6 98.9 93.1 99 99.3 98.3	50 64.1 77.3 76.6 69.8 78.7 76.5 65.9	$ \begin{array}{r} 100 \\ 94.7 \\ 97.8 \\ 97 \\ 95.1 \\ 98 \\ 96.9 \\ 95.3 \\ \end{array} $	150 99.5 99.9 99.8 99.5 99.9 99.8 99.8 99.8	50 99.4 99.8 99.8 99.4 99.4 99.4 98.6	100 100 100 100 100 100 100 100	150 100
$ar{oldsymbol{\Sigma}}_{np}^{ ext{P}}$	$5 \\ 15 \\ 25 \\ 5 \\ 15 \\ 25 \\ 25$	$\begin{array}{r} 43.1 \\ 62.3 \\ 58.2 \\ 48.6 \\ 67.3 \\ 64.3 \\ 57.5 \\ 47.6 \end{array}$	$ \begin{array}{r} 100 \\ 78.7 \\ 90.5 \\ 92.7 \\ 81.5 \\ 91.4 \\ 94 \\ 89.1 \\ 83.8 \\ \end{array} $	92 98.6 98.9 93.1 99 99.3 98.3 96.6		100 94.7 97.8 97 95.1 98 96.9 95.3 90.8	150 99.5 99.9 99.8 99.5 99.9 99.8 99.8 99.8	50 99.4 99.8 99.8 99.4 99.4 99.4 98.6 94.7	100 100 100 100 100 100 100	150 100 100 100 100 100 100
$ar{oldsymbol{\Sigma}}_{np}^{ ext{P}}$	$5 \\ 15 \\ 25 \\ 5 \\ 15 \\ 25 \\ 50 \\ 50 \\ $	$\begin{array}{r} 43.1 \\ 62.3 \\ 58.2 \\ 48.6 \\ 67.3 \\ 64.3 \\ 57.5 \\ 47.6 \end{array}$	$100 \\ 78.7 \\ 90.5 \\ 92.7 \\ 81.5 \\ 91.4 \\ 94 \\ 89.1 \\ 83.8 \\ h S = 1$	92 98.6 98.9 93.1 99 99.3 98.3 96.6	50 64.1 77.3 76.6 69.8 78.7 76.5 65.9 52.1 for colum	100 94.7 97.8 97 95.1 98 96.9 95.3 90.8 un depa	150 99.5 99.9 99.8 99.5 99.9 99.8 99.8 99.8		100 100 100 100 100 100 100 100	150 100 100 100 100 100 100 100
$ar{oldsymbol{\Sigma}}_{np}^{ ext{P}}$	5 15 25 5 15 25 50 100	$\begin{array}{r} 43.1 \\ 62.3 \\ 58.2 \\ 48.6 \\ 67.3 \\ 64.3 \\ 57.5 \\ 47.6 \end{array}$	$ \begin{array}{r} 100 \\ 78.7 \\ 90.5 \\ 92.7 \\ 81.5 \\ 91.4 \\ 94 \\ 89.1 \\ 83.8 \\ \end{array} $	92 98.6 98.9 93.1 99 99.3 98.3 96.6	50 64.1 77.3 76.6 69.8 78.7 76.5 65.9 52.1 for colum	100 94.7 97.8 97 95.1 98 96.9 95.3 90.8	150 99.5 99.9 99.8 99.5 99.9 99.8 99.8 99.8		100 100 100 100 100 100 100 100	150 100 100 100 100 100 100 100
$ar{oldsymbol{\Sigma}}_{np}^{ ext{P}}$	$5 \\ 15 \\ 25 \\ 5 \\ 15 \\ 25 \\ 50 \\ 100 \\ d n$	$ \begin{array}{r} 43.1 \\ 62.3 \\ 58.2 \\ 48.6 \\ 67.3 \\ 64.3 \\ 57.5 \\ 47.6 \\ M_{np} \text{ wit} \\ \hline 50 \\ \end{array} $	$ \begin{array}{r} 100 \\ 78.7 \\ 90.5 \\ 92.7 \\ 81.5 \\ 91.4 \\ 94 \\ 89.1 \\ 83.8 \\ h \mathbf{S} = 0 \\ \hline \tau = 0 \\ 100 \end{array} $	$92 98.6 98.9 93.1 99 99.3 98.3 96.6 (1/n)I_p150$		$ \begin{array}{r} 100 \\ 94.7 \\ 97.8 \\ 97 \\ 95.1 \\ 98 \\ 96.9 \\ 95.3 \\ 90.8 \\ \text{in depa} \\ \tau = 0.3 \\ 100 \\ \end{array} $	150 99.5 99.8 99.5 99.9 99.8 99.2 artures (150		100 100 100 100 100 100 100 100	150 100 100 100 100 100 100 100
$ar{oldsymbol{\Sigma}}_{np}^{ ext{P}}$ $ar{oldsymbol{\Sigma}}_{np}^{ ext{J}}$ $ar{oldsymbol{\Sigma}}_{np}$	$5 \\ 15 \\ 25 \\ 5 \\ 15 \\ 25 \\ 50 \\ 100 \\ d n \\ 5$	$ \begin{array}{r} 43.1 \\ 62.3 \\ 58.2 \\ 48.6 \\ 67.3 \\ 64.3 \\ 57.5 \\ 47.6 \\ M_{np} \text{ wit} \\ \hline 50 \\ 23.4 \\ \end{array} $	$\begin{array}{c} 100 \\ \hline 78.7 \\ 90.5 \\ 92.7 \\ \hline 81.5 \\ 91.4 \\ 94 \\ 89.1 \\ 83.8 \\ \hline h \ \boldsymbol{S} = 0 \\ \hline \tau = 0 \\ \hline 100 \\ \hline 52.9 \end{array}$	$92 98.6 98.9 93.1 99 99.3 98.3 96.6 (1/n)I_p15072.9$		$\begin{array}{c} 100\\ 94.7\\ 97.8\\ 97\\ 95.1\\ 98\\ 96.9\\ 95.3\\ 90.8\\ \text{in depa}\\ \tau=0.3\\ 100\\ 78.5\\ \end{array}$	150 99.5 99.8 99.5 99.9 99.8 99.8 99.2 rtures (150 93.9		$ \begin{array}{r} 100 \\ 100 \\ 100 \\ 100 \\ 100 \\ 100 \\ 100 \\ 100 \\ \hline \tau = 0.6 \\ 100 \\ 100 \end{array} $	150 100 100 100 100 100 100 100
$ar{oldsymbol{\Sigma}}_{np}^{ ext{P}}$	$5 \\ 15 \\ 25 \\ 5 \\ 15 \\ 25 \\ 50 \\ 100 \\ d n \\ 5 \\ 15 \\ 15 \\ d n \\$	$ \begin{array}{r} 43.1\\62.3\\58.2\\48.6\\67.3\\64.3\\57.5\\47.6\\M_{np} \text{ wit}\\\hline\\50\\23.4\\42.6\end{array} $	$\begin{array}{c} 100 \\ \hline 78.7 \\ 90.5 \\ 92.7 \\ \hline 81.5 \\ 91.4 \\ 94 \\ 89.1 \\ 83.8 \\ \hline r = 0 \\ \hline \tau = 0 \\ \hline 100 \\ \hline 52.9 \\ 78 \end{array}$	$92 98.6 98.9 93.1 99 99.3 98.3 96.6 (1/n)I_p15072.993.2$		$\begin{array}{c} 100\\ 94.7\\ 97.8\\ 97\\ 95.1\\ 98\\ 96.9\\ 95.3\\ 90.8\\ \text{in depa}\\ \tau=0.3\\ 100\\ 78.5\\ 96.1\\ \end{array}$	150 99.5 99.8 99.5 99.9 99.8 99.8 99.2 rtures (150 93.9 93.9 93.9		$ \begin{array}{r} 100 \\ 100 \\ 100 \\ 100 \\ 100 \\ 100 \\ 100 \\ 100 \\ \hline \tau = 0.6 \\ 100 \\ 100 \\ 100 \\ 100 \end{array} $	150 100 100 100 100 100 100 100
$ar{oldsymbol{\Sigma}}_{np}^{ ext{P}}$ $ar{oldsymbol{\Sigma}}_{np}^{ ext{J}}$ $ar{oldsymbol{\Sigma}}_{np}$	$5 \\ 15 \\ 25 \\ 5 \\ 15 \\ 25 \\ 50 \\ 100 \\ d n \\ 5$	$ \begin{array}{r} 43.1 \\ 62.3 \\ 58.2 \\ 48.6 \\ 67.3 \\ 64.3 \\ 57.5 \\ 47.6 \\ M_{np} \text{ wit} \\ \hline 50 \\ 23.4 \\ \end{array} $	$\begin{array}{c} 100 \\ \hline 78.7 \\ 90.5 \\ 92.7 \\ \hline 81.5 \\ 91.4 \\ 94 \\ 89.1 \\ 83.8 \\ \hline h \ \boldsymbol{S} = 0 \\ \hline \tau = 0 \\ \hline 100 \\ \hline 52.9 \end{array}$	$92 98.6 98.9 93.1 99 99.3 98.3 96.6 (1/n)I_p15072.9$		$\begin{array}{c} 100\\ 94.7\\ 97.8\\ 97\\ 95.1\\ 98\\ 96.9\\ 95.3\\ 90.8\\ \text{in depa}\\ \tau=0.3\\ 100\\ 78.5 \end{array}$	150 99.5 99.8 99.5 99.9 99.8 99.8 99.2 rtures (150 93.9		$ \begin{array}{r} 100 \\ 100 \\ 100 \\ 100 \\ 100 \\ 100 \\ 100 \\ 100 \\ \hline \tau = 0.6 \\ 100 \\ 100 \end{array} $	150 100 100 100 100 100 100 100
$ar{oldsymbol{\Sigma}}_{np}^{ ext{P}}$ $ar{oldsymbol{\Sigma}}_{np}^{ ext{J}}$ $ar{oldsymbol{\Sigma}}_{np}$	$ \begin{array}{r} 5 \\ 5 \\ 15 \\ 25 \\ 5 \\ 15 \\ 25 \\ 50 \\ 100 \\ \\ d n \\ 5 \\ 15 \\ 25 \\ 5 \\ $	$ \begin{array}{r} 43.1 \\ 62.3 \\ 58.2 \\ 48.6 \\ 67.3 \\ 64.3 \\ 57.5 \\ 47.6 \\ \hline M_{np} \text{ wit} \\ \hline \hline 23.4 \\ 42.6 \\ 46.6 \\ 32 \end{array} $	$\begin{array}{c} 100 \\ \hline 78.7 \\ 90.5 \\ 92.7 \\ \hline 81.5 \\ 91.4 \\ 94 \\ 89.1 \\ 83.8 \\ \hline s3.8 \\ \hline \tau = 0 \\ \hline \tau = 0 \\ \hline 100 \\ \hline 52.9 \\ 78 \\ 83 \\ \hline 59.4 \\ \hline \end{array}$	$92 98.6 98.9 93.1 99 99.3 96.6 (1/n)I_p15072.993.29776.2$		$\begin{array}{c} 100\\ 94.7\\ 97.8\\ 97\\ 95.1\\ 98\\ 96.9\\ 95.3\\ 90.8\\ \text{m depa}\\ \tau=0.3\\ 100\\ 78.5\\ 96.1\\ 96.1\\ 83.3\\ \end{array}$	150 99.5 99.8 99.5 99.9 99.8 99.8 99.2 rtures (150 93.9 93.9 93.9		$ \begin{array}{r} 100 \\ 100 \\ 100 \\ 100 \\ 100 \\ 100 \\ 100 \\ 100 \\ \hline \tau = 0.6 \\ 100 \\ 100 \\ 100 \\ 100 \end{array} $	150 100 100 100 100 100 100 100
$ar{ar{\Sigma}}_{np}^{ ext{P}}$ $ar{ar{\Sigma}}_{np}^{ ext{J}}$ $ar{ar{\Sigma}}_{np}^{ ext{J}}$ $ar{ar{\Sigma}}_{np}$ $ar{ar{\Sigma}}_{np}$	$5 \\ 15 \\ 25 \\ 5 \\ 15 \\ 25 \\ 50 \\ 100 \\ d n \\ 6 \\ 15 \\ 25 \\ 5 \\ 15 \\ 15 \\ 15 \\ 15 \\ 15 $	$ \begin{array}{r} 43.1 \\ 62.3 \\ 58.2 \\ 48.6 \\ 67.3 \\ 64.3 \\ 57.5 \\ 47.6 \\ \overline{M_{np} \text{ wit}} \\ \hline \hline 23.4 \\ 42.6 \\ 46.6 \\ 32 \\ 46.9 \\ \end{array} $	$\begin{array}{c} 100\\ \hline 100\\ \hline 78.7\\ 90.5\\ 92.7\\ \hline 81.5\\ 91.4\\ 94\\ 89.1\\ \hline 83.8\\ \hline b \ {\pmb S}=0\\ \hline \tau=0\\ \hline 100\\ \hline 52.9\\ 78\\ 83\\ \hline 59.4\\ 79.3\\ \hline \end{array}$	$\begin{array}{c} 92\\ 98.6\\ 98.9\\ 93.1\\ 99\\ 99.3\\ 96.6\\ (1/n) I_p\\ \hline \\ 150\\ \hline \\ 72.9\\ 93.2\\ 97\\ \hline \\ 76.2\\ 93.2\\ 93.2\\ \end{array}$		$\begin{array}{c} 100\\ 94.7\\ 97.8\\ 97\\ 95.1\\ 98\\ 96.9\\ 95.3\\ 90.8\\ \text{m depa}\\ \tau=0.3\\ 100\\ 78.5\\ 96.1\\ 96.1\\ 83.3\\ 96.4\\ \end{array}$	150 99.5 99.8 99.5 99.9 99.8 99.2 artures (150 93.9 99.7 99.7 99.7 99.8 99.7 99.7 99.8		$ \begin{array}{r} 100 \\ 10 \\ 10 \\ 10 \\ 10 \\ 10 \\ $	150 100 100 100 100 100 100 100
$ar{oldsymbol{\Sigma}}_{np}^{ ext{P}}$ $ar{oldsymbol{\Sigma}}_{np}^{ ext{J}}$ $ar{oldsymbol{\Sigma}}_{np}$	$5 \\ 15 \\ 25 \\ 5 \\ 15 \\ 25 \\ 50 \\ 100 \\ d n \\ 5 \\ 15 \\ 25 \\ 5 \\ 15 \\ 25 \\ 25 \\ content of the set $	$ \begin{array}{r} 43.1 \\ 62.3 \\ 58.2 \\ 48.6 \\ 67.3 \\ 64.3 \\ 57.5 \\ 47.6 \\ \hline M_{np} \text{ wit} \\ \hline \hline 23.4 \\ 42.6 \\ 46.6 \\ 32 \\ 46.9 \\ 49.7 \\ \end{array} $	$\begin{array}{c} 100\\ \hline 100\\ \hline 78.7\\ 90.5\\ 92.7\\ \hline 81.5\\ 91.4\\ 94\\ 89.1\\ \hline 83.8\\ \hline r=0\\ \hline \tau=0\\ \hline 100\\ \hline 52.9\\ 78\\ 83\\ \hline 59.4\\ 79.3\\ 83.8\\ \hline \end{array}$	$\begin{array}{c} 92\\ 98.6\\ 98.9\\ 93.1\\ 99\\ 99.3\\ 96.6\\ (1/n) I_p\\ \hline \\ 150\\ \hline \\ 72.9\\ 93.2\\ 97\\ \hline \\ 76.2\\ 93.2\\ 97.3\\ \end{array}$		$\begin{array}{c} 100\\ 94.7\\ 97.8\\ 97\\ 95.1\\ 98\\ 96.9\\ 95.3\\ 90.8\\ \text{in depa}\\ \tau=0.3\\ \hline 100\\ 78.5\\ 96.1\\ 96.1\\ 83.3\\ 96.4\\ 96.3\\ \end{array}$	150 99.5 99.8 99.5 99.8 99.5 99.8 99.2 rtures (150 93.9 99.7 99.7 99.7 99.8 99.7 99.7 99.8 99.7 99.7 99.7 99.7 99.8 99.7		$ \begin{array}{r} 100 \\ 10 \\ 10 \\ 10 \\ 10 \\ 10 \\ $	150 100 100 100 100 100 100 100
$ar{ar{\Sigma}}_{np}^{ ext{P}}$ $ar{ar{\Sigma}}_{np}^{ ext{J}}$ $ar{ar{\Sigma}}_{np}^{ ext{J}}$ $ar{ar{\Sigma}}_{np}$ $ar{ar{\Sigma}}_{np}$	$5 \\ 15 \\ 25 \\ 5 \\ 15 \\ 25 \\ 50 \\ 100 \\ d n \\ 6 \\ 15 \\ 25 \\ 5 \\ 15 \\ 15 \\ 15 \\ 15 \\ 15 $	$ \begin{array}{r} 43.1 \\ 62.3 \\ 58.2 \\ 48.6 \\ 67.3 \\ 64.3 \\ 57.5 \\ 47.6 \\ \overline{M_{np} \text{ wit}} \\ \hline \hline 23.4 \\ 42.6 \\ 46.6 \\ 32 \\ 46.9 \\ \end{array} $	$\begin{array}{c} 100\\ \hline 100\\ \hline 78.7\\ 90.5\\ 92.7\\ \hline 81.5\\ 91.4\\ 94\\ 89.1\\ \hline 83.8\\ \hline b \ {\pmb S}=0\\ \hline \tau=0\\ \hline 100\\ \hline 52.9\\ 78\\ 83\\ \hline 59.4\\ 79.3\\ \hline \end{array}$	$\begin{array}{c} 92\\ 98.6\\ 98.9\\ 93.1\\ 99\\ 99.3\\ 96.6\\ (1/n) I_p\\ \hline \\ 150\\ \hline \\ 72.9\\ 93.2\\ 97\\ \hline \\ 76.2\\ 93.2\\ 93.2\\ \end{array}$		$\begin{array}{c} 100\\ 94.7\\ 97.8\\ 97\\ 95.1\\ 98\\ 96.9\\ 95.3\\ 90.8\\ \text{m depa}\\ \tau=0.3\\ 100\\ 78.5\\ 96.1\\ 96.1\\ 83.3\\ 96.4\\ \end{array}$	150 99.5 99.8 99.5 99.9 99.8 99.2 artures (150 93.9 99.7 99.7 99.7 99.8 99.7 99.7 99.8		$ \begin{array}{r} 100 \\ 10 \\ 10 \\ 10 \\ 10 \\ 10 \\ $	150 100 100 100 100 100 100 100

Statistics: E_{np} Euclidean norm-based statistic defined in Eq. (8); M_{np} supremum norm-based statistic defined in Eq. (9). Estimators: $\bar{\Sigma}_{np}^{P}$ structured plug-in estimator; $\bar{\Sigma}_{np}^{J}$ structured jack-knife estimator.

Table E.31: Estimated rejection rates (in %) of tests of H_0^* with $\mathcal{G} = \{\{1, \ldots, d\}\}$ performed at nominal level 5%. Each entry is based on 1000 $n \times d$ datasets drawn from a Gumbel copula with Kendall's tau matrix T_{Δ} in Eq. (19) (i) with $\Delta = 0.2$; T is as in Eq. (17).

		E_{np} w	ith \boldsymbol{S} =	$\hat{\mathbf{\Sigma}}_{np}$ for	or column	depart	ures (Δ	= 0.2)		
			$\tau = 0$			$\tau = 0.3$			$\tau = 0.6$;
$oldsymbol{\hat{\Sigma}}_{np}$	d n	50	100	150	50	100	150	50	100	150
	5	34.7	76.5	92	53.3	93.7	99.6	97.5	100	100
$ar{\mathbf{\Sigma}}_{np}^{ ext{P}}$	15	33.2	76.5	94.2	39.4	85.3	97.3	91.7	100	100
	25	24.5	63	85.3	30.5	68.8	90.9	83.7	99.9	100
	5	44	81.2	93	63.2	94.9	99.7	98.7	100	100
- 1	15	42.7	80.7	95	40.2	86.2	97.8	87.2	100	100
$ar{\mathbf{\Sigma}}_{np}^{\mathrm{J}}$	25	26.8	66.8	87.1	20.6	65.2	90.4	49.6	99.7	100
	50	9.7	35.9	58.6	1.6	18	49.8	0.8	66.2	99.3
	100	1.8	9.6	22.3	0	0.5	5	0	0	17.4
		M_{np} w	with $S =$	$= \hat{\Sigma}_{np}$ f	or column	depart	ures (Δ	$\lambda = 0.2)$		
= P	5	18.6	47.1	68.7	27.7	68.7	88.6	61.2	98.9	100
$ar{\mathbf{\Sigma}}_{np}^{ ext{P}}$	15	19.8	42.5	67.9	25.8	59.8	81.1	72.9	99.4	100
	25	14	36.6	57.3	21.6	45.4	72.6	65	98.5	100
	5	28.6	57.7	76.8	38.8	79	93.4	83.1	99.9	100
- 1	15	24.2	49.6	74.8	29.4	64.8	86.1	78.4	99.7	100
$ar{\mathbf{\Sigma}}_{np}^{\mathrm{J}}$	25	16.1	40.3	62.2	20.9	48.1	75.5	62.8	99	100
	50	8.8	21.5	34.5	11.7	24.9	44.4	35.7	89.2	99.2
	100	5	7.8	19.5	10.3	13.4	21.9	14.3	61.2	91.9
		E_{np} with	h $oldsymbol{S}=($	$(1/n) \boldsymbol{I}_p$	for colum	n depa	rtures ($\Delta = 0.2)$		
			$\tau = 0$			$\tau = 0.3$			$\tau = 0.6$;
$\hat{\mathbf{\Sigma}}_{np}$	d n	50	$\tau = 0$ 100	150	50	$\tau = 0.3$ 100	150	50	$\tau = 0.6$ 100	150
	5			150 94.5						
$rac{\hat{oldsymbol{\Sigma}}_{np}}{ar{oldsymbol{\Sigma}}_{np}^{ ext{P}}}$	5 15	$44.6 \\ 65.3$	100 83.9 96.3	$94.5 \\ 99.5$	50 70.7 82.1	100 97.1 98.7	150 100 100	50 99.6 99.5	100 100 100	150 100 100
	5	44.6	100 83.9	94.5	50 70.7	100 97.1	150 100	50 99.6	100 100	150 100
	5 15 25 5	44.6 65.3 67.8 49.6	100 83.9 96.3 95.6 85	94.5 99.5 99.4 95	50 70.7 82.1 78.7 74.5	100 97.1 98.7 99 97.2	150 100 100 99.9 100	50 99.6 99.5 100 99.6	100 100 100 100 100	150 100 100 100 100
$ar{oldsymbol{\Sigma}}_{np}^{ ext{P}}$	$5 \\ 15 \\ 25 \\ 5 \\ 15$	44.6 65.3 67.8 49.6 67.2	100 83.9 96.3 95.6 85 96.4	94.5 99.5 99.4 95 99.5	50 70.7 82.1 78.7 74.5 82.1	100 97.1 98.7 99 97.2 98.7	150 100 100 99.9 100 100	50 99.6 99.5 100 99.6 99.5	100 100 100 100 100 100	150 100 100 100 100 100
	$5 \\ 15 \\ 25 \\ 5 \\ 15 \\ 25 \\ 25$	44.6 65.3 67.8 49.6 67.2 69.2	100 83.9 96.3 95.6 85 96.4 95.7	94.5 99.5 99.4 95 99.5 99.4	50 70.7 82.1 78.7 74.5 82.1 77.7	100 97.1 98.7 99 97.2 98.7 98.8	150 100 99.9 100 100 99.9	50 99.6 99.5 100 99.6 99.5 99.5	100 100 100 100 100 100 100	150 100 100 100 100 100 100
$ar{oldsymbol{\Sigma}}_{np}^{ ext{P}}$	$5 \\ 15 \\ 25 \\ 5 \\ 15 \\ 25 \\ 50 \\ 50 \\ $	44.6 65.3 67.8 49.6 67.2 69.2 66.7	100 83.9 96.3 95.6 85 96.4 95.7 95.8	94.5 99.5 99.4 95 99.5 99.4 99.8	50 70.7 82.1 78.7 74.5 82.1 77.7 67.3	100 97.1 98.7 99 97.2 98.7 98.8 97.1	150 100 99.9 100 100 99.9 99.9 99.7	50 99.6 99.5 100 99.6 99.5 99.5 98.9	100 100 100 100 100 100 100 100	150 100
$ar{oldsymbol{\Sigma}}_{np}^{ ext{P}}$	$5 \\ 15 \\ 25 \\ 5 \\ 15 \\ 25 \\ 25$	$\begin{array}{c} 44.6\\ 65.3\\ 67.8\\ 49.6\\ 67.2\\ 69.2\\ 66.7\\ 55.3\end{array}$	100 83.9 96.3 95.6 85 96.4 95.7 95.8 91.2	94.5 99.5 99.4 95 99.5 99.4 99.8 98.9		100 97.1 98.7 99 97.2 98.7 98.8 97.1 92.5	150 100 99.9 100 100 99.9 99.7 99.3	50 99.6 99.5 100 99.6 99.5 99.5 98.9 92.8	100 100 100 100 100 100 100	150 100 100 100 100 100 100
$ar{oldsymbol{\Sigma}}_{np}^{ ext{P}}$	$5 \\ 15 \\ 25 \\ 5 \\ 15 \\ 25 \\ 50 \\ 50 \\ $	$\begin{array}{c} 44.6\\ 65.3\\ 67.8\\ 49.6\\ 67.2\\ 69.2\\ 66.7\\ 55.3\end{array}$	100 83.9 96.3 95.6 85 96.4 95.7 95.8 91.2 h $S = 0$	94.5 99.5 99.4 95 99.5 99.4 99.8 98.9	50 70.7 82.1 78.7 74.5 82.1 77.7 67.3 51.5 for colum	100 97.1 98.7 99 97.2 98.7 98.8 97.1 92.5 un depa	150 100 99.9 100 100 99.9 99.7 99.3 rtures (100 100 100 100 100 100 100 100	150 100 100 100 100 100 100 100
$ar{oldsymbol{\Sigma}}_{np}^{ ext{P}}$ $ar{oldsymbol{\Sigma}}_{np}^{ ext{J}}$	5 15 25 5 15 25 50 100	$\begin{array}{c} 44.6\\ 65.3\\ 67.8\\ 49.6\\ 67.2\\ 69.2\\ 66.7\\ 55.3\end{array}$	100 83.9 96.3 95.6 85 96.4 95.7 95.8 91.2	94.5 99.5 99.4 95 99.5 99.4 99.8 98.9	50 70.7 82.1 78.7 74.5 82.1 77.7 67.3 51.5 for colum	100 97.1 98.7 99 97.2 98.7 98.8 97.1 92.5	150 100 99.9 100 100 99.9 99.7 99.3 rtures (100 100 100 100 100 100 100 100	150 100 100 100 100 100 100 100
$ar{oldsymbol{\Sigma}}_{np}^{ ext{P}}$	$5 \\ 15 \\ 25 \\ 5 \\ 15 \\ 25 \\ 50 \\ 100 \\ d n$	$ \begin{array}{r} 44.6 \\ 65.3 \\ 67.8 \\ 49.6 \\ 67.2 \\ 69.2 \\ 66.7 \\ 55.3 \\ M_{np} \text{ wit} \\ \hline 50 \end{array} $	$ \begin{array}{r} 100 \\ 83.9 \\ 96.3 \\ 95.6 \\ 95.8 \\ 91.2 \\ h \mathbf{S} = 0 \\ \tau = 0 \\ 100 \end{array} $	$94.599.599.49599.599.499.898.9(1/n)I_p150$	50 70.7 82.1 78.7 74.5 82.1 77.7 67.3 51.5 for colum	100 97.1 98.7 99 97.2 98.7 98.8 97.1 92.5 un depa	150 100 99.9 100 100 99.9 99.7 99.3 rtures (100 100 100 100 100 100 100 100	150 100 100 100 100 100 100 100
$ar{ar{\Sigma}}_{np}^{ ext{P}}$ $ar{ar{\Sigma}}_{np}^{ ext{J}}$ $ar{ar{\Sigma}}_{np}^{ ext{J}}$	5 15 25 5 15 25 50 100 $ d n 5 $	$ \begin{array}{r} 44.6 \\ 65.3 \\ 67.8 \\ 49.6 \\ 67.2 \\ 69.2 \\ 66.7 \\ 55.3 \\ M_{np} \text{ wit} \\ \end{array} $	$ \begin{array}{r} 100 \\ 83.9 \\ 96.3 \\ 95.6 \\ 85 \\ 96.4 \\ 95.7 \\ 95.8 \\ 91.2 \\ h S = 1 \\ \tau = 0 \\ \hline 100 \\ \overline{60.7} \end{array} $	$94.599.599.49599.599.499.898.9(1/n)I_p15080.1$		$\begin{array}{c} 100\\ 97.1\\ 98.7\\ 99\\ 97.2\\ 98.7\\ 98.8\\ 97.1\\ 92.5\\ \text{in depa}\\ \tau=0.3\\ 100\\ 86.4 \end{array}$	150 100 99.9 100 99.9 99.7 99.3 rtures (150 97.3		$ \begin{array}{r} 100 \\ 100 \\ 100 \\ 100 \\ 100 \\ 100 \\ 100 \\ 100 \\ \hline \tau = 0.6 \\ 100 \\ 100 \end{array} $	150 100 100 100 100 100 100 100
$ar{oldsymbol{\Sigma}}_{np}^{ ext{P}}$ $ar{oldsymbol{\Sigma}}_{np}^{ ext{J}}$	$5 \\ 15 \\ 25 \\ 5 \\ 15 \\ 25 \\ 50 \\ 100 \\ d n \\ 5 \\ 15 \\ 15 \\ d n \\ b n \\$	$ \begin{array}{r} 44.6 \\ 65.3 \\ 67.8 \\ 49.6 \\ 67.2 \\ 69.2 \\ 66.7 \\ 55.3 \\ M_{np} \text{ wit} \\ \hline 50 \\ 25.7 \\ 49.1 \\ \end{array} $	$\begin{array}{c} 100\\ \hline 83.9\\ 96.3\\ 95.6\\ \hline 85\\ 96.4\\ 95.7\\ 95.8\\ 91.2\\ \hline \tau=0\\ \hline 100\\ \hline 60.7\\ 86.9\\ \end{array}$	$94.599.599.49599.599.499.898.9(1/n)I_p15080.196.6$		$\begin{array}{c} 100\\ 97.1\\ 98.7\\ 99\\ 97.2\\ 98.7\\ 98.8\\ 97.1\\ 92.5\\ \text{in depa}\\ \tau=0.3\\ \hline 100\\ 86.4\\ 98\\ \end{array}$	150 100 100 99.9 100 99.9 99.7 99.3 rtures (150 97.3 99.9		$ \begin{array}{r} 100 \\ 100 \\ 100 \\ 100 \\ 100 \\ 100 \\ 100 \\ 100 \\ \hline \tau = 0.6 \\ 100 \\ 100 \\ 100 \\ 100 \end{array} $	150 100 100 100 100 100 100 100
$ar{ar{\Sigma}}_{np}^{ ext{P}}$ $ar{ar{\Sigma}}_{np}^{ ext{J}}$ $ar{ar{\Sigma}}_{np}^{ ext{J}}$	5 15 25 5 15 25 50 100 $ d n 5 $	$ \begin{array}{r} 44.6 \\ 65.3 \\ 67.8 \\ 49.6 \\ 67.2 \\ 69.2 \\ 66.7 \\ 55.3 \\ M_{np} \text{ wit} \\ \end{array} $	$ \begin{array}{r} 100 \\ 83.9 \\ 96.3 \\ 95.6 \\ 85 \\ 96.4 \\ 95.7 \\ 95.8 \\ 91.2 \\ h S = 1 \\ \tau = 0 \\ \hline 100 \\ \overline{60.7} \end{array} $	$94.599.599.49599.599.499.898.9(1/n)I_p15080.1$		$\begin{array}{c} 100\\ 97.1\\ 98.7\\ 99\\ 97.2\\ 98.7\\ 98.8\\ 97.1\\ 92.5\\ \text{in depa}\\ \tau=0.3\\ 100\\ 86.4 \end{array}$	150 100 99.9 100 99.9 99.7 99.3 rtures (150 97.3		$ \begin{array}{r} 100 \\ 100 \\ 100 \\ 100 \\ 100 \\ 100 \\ 100 \\ 100 \\ \hline \tau = 0.6 \\ 100 \\ 100 \end{array} $	150 100 100 100 100 100 100 100
$ar{ar{\Sigma}}_{np}^{ ext{P}}$ $ar{ar{\Sigma}}_{np}^{ ext{J}}$ $ar{ar{\Sigma}}_{np}^{ ext{J}}$	$5 \\ 15 \\ 25 \\ 5 \\ 15 \\ 25 \\ 50 \\ 100 \\ d n \\ 5 \\ 15 \\ 15 \\ d n \\ b n \\$	$ \begin{array}{r} 44.6 \\ 65.3 \\ 67.8 \\ 49.6 \\ 67.2 \\ 69.2 \\ 66.7 \\ 55.3 \\ \overline{M_{np}} \text{ wit} \\ \hline 50 \\ 25.7 \\ 49.1 \\ 53.9 \\ 34 \\ \end{array} $	$\begin{array}{c} 100\\ \hline 83.9\\ 96.3\\ 95.6\\ \hline 85\\ 96.4\\ 95.7\\ 95.8\\ 91.2\\ \hline \tau=0\\ \hline \tau=0\\ \hline 100\\ \hline 60.7\\ 86.9\\ 88.9\\ \hline 66.7\\ \end{array}$	$94.599.599.49599.599.499.898.9(1/n)I_p15080.196.6$		$\begin{array}{c} 100\\ 97.1\\ 98.7\\ 99\\ 97.2\\ 98.7\\ 98.8\\ 97.1\\ 92.5\\ \text{in depa}\\ \tau=0.3\\ \hline 100\\ 86.4\\ 98\\ \end{array}$	150 100 100 99.9 100 99.9 99.7 99.3 rtures (150 97.3 99.9		$ \begin{array}{r} 100 \\ 100 \\ 100 \\ 100 \\ 100 \\ 100 \\ 100 \\ 100 \\ \hline \tau = 0.6 \\ 100 \\ 100 \\ 100 \\ 100 \end{array} $	150 100 100 100 100 100 100 100
$ar{ar{\Sigma}}_{np}^{ ext{P}}$ $ar{ar{\Sigma}}_{np}^{ ext{J}}$ $ar{ar{\Sigma}}_{np}^{ ext{J}}$ $ar{ar{\Sigma}}_{np}$ $ar{ar{\Sigma}}_{np}$	$ \begin{array}{r} 5 \\ 15 \\ 25 \\ 5 \\ 15 \\ 25 \\ 50 \\ 100 \\ \\ d n \\ 5 \\ 15 \\ 25 \\ 5 \\ 10 \\ 10 \\ $	$ \begin{array}{r} 44.6 \\ 65.3 \\ 67.8 \\ 49.6 \\ 67.2 \\ 69.2 \\ 66.7 \\ 55.3 \\ M_{np} \text{ wit} \\ \hline 50 \\ 25.7 \\ 49.1 \\ 53.9 \\ 34 \\ 51.3 \\ \end{array} $	$\begin{array}{c} 100\\ \hline 83.9\\ 96.3\\ 95.6\\ \hline 85\\ 96.4\\ 95.7\\ 95.8\\ 91.2\\ \hline \tau=0\\ \hline \tau=0\\ \hline 100\\ \hline 60.7\\ 86.9\\ 88.9\\ \hline 66.7\\ 87.7\\ \end{array}$	$94.599.599.49599.599.499.898.9(1/n)I_p15080.196.698.182.696.8$		$\begin{array}{c} 100\\ 97.1\\ 98.7\\ 99\\ 97.2\\ 98.8\\ 97.1\\ 92.5\\ \text{in depa}\\ \tau=0.3\\ 100\\ 86.4\\ 98\\ 98.5\\ 89.5\\ 98.1\\ \end{array}$	150 100 100 99.9 100 99.9 99.7 99.3 rtures (150 97.3 99.9 99.9 98.4 99.9		$ \begin{array}{r} 100 \\ 100 \\ 100 \\ 100 \\ 100 \\ 100 \\ 100 \\ 100 \\ 100 \\ 100 \\ 100 \\ 100 \\ 100 \\ 100 \end{array} $	150 100 100 100 100 100 100 100
$ar{ar{\Sigma}}_{np}^{ ext{P}}$ $ar{ar{\Sigma}}_{np}^{ ext{J}}$ $ar{ar{\Sigma}}_{np}^{ ext{J}}$	$ \begin{array}{r} 5 \\ 15 \\ 25 \\ 5 \\ 15 \\ 25 \\ 50 \\ 100 \\ \\ d n \\ 5 \\ 15 \\ 25 \\ 15 \\ 25 \\ 3 \\ 15 \\ 25 \\ 3 \\ 15 \\ 25 \\ 15 \\ 25 \\ 15 \\ 25 \\ 15 \\ 25 \\ 15 \\ 25 \\ 15 \\ 25 \\ 15 \\ 25 \\ 15 \\ 25 \\ 15 \\ 25 \\ 15 \\ 25 \\ 10 \\ $	$ \begin{array}{r} 44.6 \\ 65.3 \\ 67.8 \\ 49.6 \\ 67.2 \\ 69.2 \\ 66.7 \\ 55.3 \\ M_{np} \text{ wit} \\ \hline 50 \\ 25.7 \\ 49.1 \\ 53.9 \\ 34 \\ 51.3 \\ 54.6 \\ \end{array} $	$\begin{array}{c} 100\\ \hline 83.9\\ 96.3\\ 95.6\\ \hline 85\\ 96.4\\ 95.7\\ 95.8\\ 91.2\\ \hline \tau=0\\ \hline \tau=0\\ \hline 100\\ \hline 60.7\\ 86.9\\ 88.9\\ \hline 66.7\\ 87.7\\ 88.8\\ \hline \end{array}$	$94.599.599.49599.599.499.898.9(1/n)I_p15080.196.698.182.696.898.1$		$\begin{array}{c} 100\\ 97.1\\ 98.7\\ 99\\ 97.2\\ 98.8\\ 97.1\\ 92.5\\ \text{in depa}\\ \tau=0.3\\ 100\\ 86.4\\ 98\\ 98.5\\ 89.5\\ 89.5\\ 98.1\\ 98.4\\ \end{array}$	150 100 100 99.9 100 99.9 99.7 99.3 rtures (150 97.3 99.9 98.4 99.9 99.9		$ \begin{array}{r} 100 \\ 10 \\ 10 \\ 10 \\ 10 \\ 10 \\ $	150 100 100 100 100 100 100 100
$ar{ar{\Sigma}}_{np}^{ ext{P}}$ $ar{ar{\Sigma}}_{np}^{ ext{J}}$ $ar{ar{\Sigma}}_{np}^{ ext{J}}$ $ar{ar{\Sigma}}_{np}$ $ar{ar{\Sigma}}_{np}$	$ \begin{array}{r} 5 \\ 15 \\ 25 \\ 5 \\ 15 \\ 25 \\ 50 \\ 100 \\ \\ d n \\ 5 \\ 15 \\ 25 \\ 5 \\ 10 \\ 10 \\ $	$ \begin{array}{r} 44.6 \\ 65.3 \\ 67.8 \\ 49.6 \\ 67.2 \\ 69.2 \\ 66.7 \\ 55.3 \\ M_{np} \text{ wit} \\ \hline 50 \\ 25.7 \\ 49.1 \\ 53.9 \\ 34 \\ 51.3 \\ \end{array} $	$\begin{array}{c} 100\\ \hline 83.9\\ 96.3\\ 95.6\\ \hline 85\\ 96.4\\ 95.7\\ 95.8\\ 91.2\\ \hline \tau=0\\ \hline \tau=0\\ \hline 100\\ \hline 60.7\\ 86.9\\ 88.9\\ \hline 66.7\\ 87.7\\ \end{array}$	$94.599.599.49599.599.499.898.9(1/n)I_p15080.196.698.182.696.8$		$\begin{array}{c} 100\\ 97.1\\ 98.7\\ 99\\ 97.2\\ 98.8\\ 97.1\\ 92.5\\ \text{in depa}\\ \tau=0.3\\ 100\\ 86.4\\ 98\\ 98.5\\ 89.5\\ 98.1\\ \end{array}$	150 100 100 99.9 100 99.9 99.7 99.3 rtures (150 97.3 99.9 99.9 98.4 99.9		$ \begin{array}{r} 100 \\ 10 \\ 10 \\ 10 \\ 10 \\ 10 \\ $	150 100 100 100 100 100 100 100

Statistics: E_{np} Euclidean norm-based statistic defined in Eq. (8); M_{np} supremum norm-based statistic defined in Eq. (9). Estimators: $\bar{\Sigma}_{np}^{P}$ structured plug-in estimator; $\bar{\Sigma}_{np}^{J}$ structured jack-knife estimator.

Table E.32: Estimated rejection rates (in %) of tests of H_0^* with $\mathcal{G} = \{\{1, \ldots, d\}\}$ performed at nominal level 5%. Each entry is based on 1000 $n \times d$ datasets drawn from a Clayton copula with Kendall's tau matrix T_{Δ} in Eq. (19) (i) with $\Delta = 0.2$; T is as in Eq. (17).

		E_{nn} w	ith S =	$= \hat{\Sigma}_{nn}$ t	for colum	n depa	rtures ($(\Delta = 0.2)$		
		- <i>np</i> **	$\tau = 0$	_		$\tau = 0.3$			$\tau = 0.6$;
$\mathbf{\hat{\Sigma}}_{np}$	d n	50	100	150	50	100	, 150	50	100	, 150
	5				55.6	94.3	99.4	97	100	100
$ar{oldsymbol{\Sigma}}_{np}^{ ext{P}}$	15				36.9	84.1	96.3	90.7	100	100
	25				25.4	62.7	88.7	81.2	99.7	100
	5				64.9	95.4	99.6	98	100	100
_	15				36	85.3	96.8	85	100	100
$ar{\mathbf{\Sigma}}_{np}^{\mathrm{J}}$	25				15.7	58.1	88.2	47.8	99.3	100
	50				1.3	17.9	41.3	0.5	66.6	98.7
	100				0	0.3	4.3	0	0.2	21.1
		M_{np} w	with \boldsymbol{S}	$= \hat{\mathbf{\Sigma}}_{np}$	for colum	n depa	rtures	$(\Delta = 0.2)$		
= P	5				26.4	66.9	87.4	60.1	98.5	100
$ar{\mathbf{\Sigma}}_{np}^{ ext{P}}$	15 25				23.8	54.9	79 67 7	69.8	98.9 07.4	99.9
	25				19.9	42.4	67.7	64.1	97.4	100
	5				40.9	77.6	93.2	83.2	99.8	100
- 1	15				26.1	61.6	83.3	76.3	99.5	100
$ar{\mathbf{\Sigma}}_{np}^{\mathrm{J}}$	25				18.6	44	71.2	61.4	98.2	100
	50 100				10.5	26	38.9	34.3	87.3	98.9 01.9
	100				11.5	14.1	22.2	16.9	62.1	91.2
		E_{np} with	h $S =$	$(1/n)I_{n}$, for colu	mn dep	partures	s ($\Delta = 0.2$)	
			$\tau = 0$			$\tau = 0.3$	8		$\tau = 0.6$)
$\hat{\mathbf{\Sigma}}_{np}$	d n	50	100	150	50	100	150	50	100	150
- 5	5				71.4	97.4	99.8	99.3	100	100
$ar{\mathbf{\Sigma}}_{np}^{ ext{P}}$	15				80.2	98.6	99.9	100	100	100
	25				77.3	99.1	100	99.6	100	100
	5				74.8	97.4	99.8	99.4	100	100
ā I	15				80.8	98.7	99.9	100	100	100
$ar{\mathbf{\Sigma}}_{np}^{\mathrm{J}}$	25 50				77	99.2	100	99.4	100	100
	$\begin{array}{c} 50 \\ 100 \end{array}$				$65.7 \\ 49.3$	$96.3 \\ 91.2$	$99.7 \\ 98.8$	98.1 04.1	$\begin{array}{c} 100 \\ 100 \end{array}$	$\begin{array}{c} 100 \\ 100 \end{array}$
		M wit	h S —	(1/n)				$\frac{94.1}{\text{s} (\Delta = 0.2)}$		100
		<i>winp</i> with	$\frac{11 S}{\tau = 0}$			$\tau = 0.3$			$\tau = 0.6$;
$\hat{\mathbf{\Sigma}}_{np}$	d n	50	$\frac{7 = 0}{100}$	150	50	100	150	50	$\frac{7 - 0.0}{100}$	150
<u></u> np		00	100	100						
$ar{\mathbf{\Sigma}}_{np}^{ ext{P}}$	515				44.5	86.1	97.5 00.0	91.3 100	100	$\begin{array}{c} 100 \\ 100 \end{array}$
Δ_{np}	$15 \\ 25$				73.8 976	$96 \\ 98.6$	$99.9 \\ 99.8$	$\begin{array}{c} 100 \\ 99.8 \end{array}$	$\begin{array}{c} 100 \\ 100 \end{array}$	$100 \\ 100$
	5				54.3	89.3	97.9	95.3	100	100
	15				74.9	96.1	99.9	99.8	100	100
$ar{\mathbf{\Sigma}}_{np}^{\mathrm{J}}$	25				75.6	98.3	99.8	99.7	100	100
-	50				77.3	98.1	100	99.4	100	100
	100				77.6	98.9	99.8	99.6	100	100

Statistics: E_{np} Euclidean norm-based statistic defined in Eq. (8); M_{np} supremum norm-based statistic defined in Eq. (9). Estimators: $\bar{\Sigma}_{np}^{P}$ structured plug-in estimator; $\bar{\Sigma}_{np}^{J}$ structured jack-knife estimator.

E.2.2 Block equicorrelation and block exchangeability

The following tables report the results of the simulation study involving Normal and t_4 replicates with Kendall's tau matrix \boldsymbol{T} as in Eq. (18) with $c_{k\ell} = 0.4 - (0.15)|k - \ell|$ for all $k, \ell \in \{1, 2, 3\}$, as well as the associated alternatives (see (19), single departure). Such a matrix \boldsymbol{T} satisfies H_0^* with $\mathcal{G} = \{\{1, \ldots, d_1\}, \{d_1 + 1, \ldots, d_1 + d_2\}, \{d_1 + d_2 + 1, \ldots, d\}\}$ and hence also H_0 with \boldsymbol{B} the block-membership matrix described in Section 4.1. Note that when d = 6 and the blocks are balanced, H_0 and H_0^* in fact still hold, so the rejection rates are expected to fluctuate around the nominal level 5%. We sampled $n \times d$ datasets for all combinations of $(n, d) \in \{50, 150, 250\} \times \{5, 15, 25, 50, 100\}$.

- Tables E.33–E.34: estimated sizes for the tests of H_0 using $\boldsymbol{S} = (1/n)\boldsymbol{I}_p$.
- Tables E.35–E.36: estimated rejection rates of tests of H_0 using $\boldsymbol{S} = (1/n)\boldsymbol{I}_p$; single departure with $\Delta = 0.1$.
- Tables E.37–E.38: estimated sizes for the tests of H_0^* using $S = (1/n)I_p$ and $S = \hat{\Sigma}_{np}$.
- Tables E.39–E.40: estimated rejection rates of tests of H_0^* using $\boldsymbol{S} = (1/n)\boldsymbol{I}_p$ and $\boldsymbol{S} = \hat{\boldsymbol{\Sigma}}_{np};$

single departure with $\Delta = 0.1$.

				E	np			<i>M_{np}</i>					
			balan	ced	u	nbalan	.ced		balan	ced	u	nbalar	ced
$\hat{\mathbf{\Sigma}}_{np}$	d n	50	150	250	50	150	250	50	150	250	50	150	250
	6	6.6	5.5	5.8	5.8	4.8	4.7	6.5	5.7	5.1	6.1	4.6	4.9
$\hat{\mathbf{\Sigma}}_{np}^{ ext{P}}$	12	2.8	4.2	4.1	3	3.9	5	4.6	4.9	4.3	4.8	5	4.8
	18	1.2	3.1	3.7	1.4	3.2	4.5	3.2	4.5	4.2	3.5	4.6	5.1
	6	3.8	4.7	5.2	3.4	3.6	4.1	4.4	5	4.3	4.1	4.2	4.1
$\mathbf{\hat{\Sigma}}_{np}^{\mathrm{J}}$	12	1.5	2.7	3.3	1	2.6	4.2	2.8	4.2	3.9	3.1	4.3	4.2
	18	0.4	1.8	2.7	0.5	2	3.4	2.2	3.5	3.6	2.6	3.8	4.5

Table E.33: Estimated sizes (in %) for the tests of H_0 with $\mathbf{S} = (1/n)\mathbf{I}_p$, performed at the nominal level 5%. Each entry is based on 2500 $n \times d$ datasets from a Normal copula with Kendall's tau matrix \mathbf{T} as in Eq. (18) with $c_{k\ell} = 0.4 - (0.15)|k - \ell|$ for all $k, \ell \in \{1, \ldots, 3\}$.

Statistics: E_{np} Euclidean norm-based statistic defined in Eq. (8); M_{np} supremum norm-based statistic defined in Eq. (9). Estimators: $\hat{\Sigma}_{np}^{\rm P}$ plug-in estimator; $\hat{\Sigma}_{np}^{\rm J}$ jackknife estimator.

Table E.34: Estimated sizes (in %) for the tests of H_0 with $\mathbf{S} = (1/n)\mathbf{I}_p$, performed at the nominal level 5%. Each entry is based on 1000 $n \times d$ datasets from a t_4 copula with Kendall's tau matrix \mathbf{T} as in Eq. (18) with $c_{k\ell} = 0.4 - (0.15)|k - \ell|$ for all $k, \ell \in \{1, \ldots, 3\}$.

				E	np			Mnp					
			balan	ced	u	nbalan	iced		balan	ced	u	nbalan	ced
$\hat{\mathbf{\Sigma}}_{np}$	d n	50	150	250	50	150	250	50	150	250	50	150	250
	6	4.3	7.5	5.2	4.8	5.3	4.9	5.4	7.6	4.5	7.3	5.4	3.7
$\mathbf{\hat{\Sigma}}_{np}^{ ext{P}}$	12	2.1	4	4.1	2.1	2.4	3.3	5.9	5.1	5.4	4.3	4.4	5
-	18	0.9	1.8	3	1.2	1.8	3.1	4.6	5	4.3	4.5	4.9	4.8
	6	3	6.8	4.8	2.4	4.5	4.5	3.9	6.7	4.2	4.4	4.8	3.4
$\mathbf{\hat{\Sigma}}_{np}^{\mathrm{J}}$	12	0.7	2.8	3.7	1.1	2	2.5	3.6	4.4	4.7	2.5	3.5	4.4
-	18	0.5	1.5	1.6	0.7	1.4	2.9	3.4	4.2	3.8	3.6	3.9	4

Statistics: E_{np} Euclidean norm-based statistic defined in Eq. (8); M_{np} supremum norm-based statistic defined in Eq. (9). Estimators: $\hat{\Sigma}_{np}^{\rm P}$ plug-in estimator; $\hat{\Sigma}_{np}^{\rm J}$ jackknife estimator.

Table E.35: Estimated rejection rates (in %) of tests of H_0 with $\mathbf{S} = (1/n)\mathbf{I}_p$, performed at nominal level 5%. Each entry is based on 2500 $n \times d$ datasets from a Normal copula with Kendall's tau matrix \mathbf{T}_{Δ} in Eq. (19) (i) with $\Delta = 0.1$ and \mathbf{T} as in Eq. (18) with $c_{k\ell} = 0.4 - (0.15)|k - \ell|$ for all $k, \ell \in \{1, 2, 3\}$.

		E_{n_1}	$_p$ with	S = (1/	$n)I_p$ for	r single	dep.	M_{np} with $\boldsymbol{S} = (1/n)\boldsymbol{I}_p$ for single dep.					
			balanced			unbalanced			balan	ced	1	unbalan	iced
$\hat{\mathbf{\Sigma}}_{np}$	d n	50	150	250	50	150	250	50	150	250	50	150	250
	6	6	5.3	5.1	9.2	22.9	40.1	6.6	5.1	5.1	8.5	23.7	46.8
$\mathbf{\hat{\Sigma}}_{np}^{ ext{P}}$	12	3.6	7.7	11.7	3.9	7.5	13.6	4.4	11.4	28.3	6.6	19.6	46.6
	18	1.3	5.6	6.5	1.4	4.6	7.4	4.3	10	27.4	3.4	12.8	35.4
	6	3.7	4.8	4.6	5.8	20.2	38.2	4.1	4.3	4.7	5.8	21.4	45.2
$\hat{\mathbf{\Sigma}}_{np}^{\mathrm{J}}$	12	1.8	5.7	10	1.8	5.5	11.5	2.9	9.8	26.2	3.8	16.9	44.2
	18	0.6	3.6	5.1	0.3	3.1	5.9	2.7	8	25.6	2.2	10.9	33.1

Statistics: E_{np} Euclidean norm-based statistic defined in Eq. (8); M_{np} supremum norm-based statistic defined in Eq. (9). Estimators: $\hat{\Sigma}_{np}^{P}$ plug-in estimator; $\hat{\Sigma}_{np}^{J}$ jackknife estimator.

Table E.36: Estimated rejection rates (in %) of tests of H_0 with $\mathbf{S} = (1/n)\mathbf{I}_p$, performed at nominal level 5%. Each entry is based on 1000 $n \times d$ datasets from a t_4 copula with Kendall's tau matrix \mathbf{T}_{Δ} in Eq. (19) (i) with $\Delta = 0.1$ and \mathbf{T} as in Eq. (18) with $c_{k\ell} = 0.4 - (0.15)|k - \ell|$ for all $k, \ell \in \{1, 2, 3\}$.

		E_{np}	, with	S = (1/	$n)I_p$ fo	r single	dep.	M_{np} with $\boldsymbol{S} = (1/n)\boldsymbol{I}_p$ for single dep.					
			balanced			ınbalan	iced		balar	iced	۱	ınbalan	iced
$\mathbf{\hat{\Sigma}}_{np}$	d n	50	150	250	50	150	250	50	150	250	50	150	250
	6	6	5.6	5.4	8.1	16.2	26.4	6.9	6.2	5	8.2	18.3	31
$\mathbf{\hat{\Sigma}}_{np}^{ ext{P}}$	12	2.2	5.5	7.1	2.5	5.9	9.6	4.9	9.7	18.4	6.1	14.7	32.6
	18	0.9	2.8	5.6	1.1	2.3	4.9	4	6.9	18.6	4.4	9.9	21.4
	6	3.6	5.1	4.6	5.6	14.4	25	4.8	5.5	4.5	6.4	16.3	29.8
$\mathbf{\hat{\Sigma}}_{np}^{\mathrm{J}}$	12	1	3.8	6.2	1.4	4.3	8.1	3.1	8.4	17.2	3.3	12.7	30.7
	18	0.6	2.1	4.6	0.5	1.6	4.2	2.8	5.6	17.1	3	8.2	19.9

Statistics: E_{np} Euclidean norm-based statistic defined in Eq. (8); M_{np} supremum norm-based statistic defined in Eq. (9). Estimators: $\hat{\Sigma}_{np}^{P}$ plug-in estimator; $\hat{\Sigma}_{np}^{J}$ jackknife estimator.

Table E.37: Estimated sizes (in %) for the tests of H_0^* performed at the nominal level 5%. Each entry is based on 2500 $n \times d$ datasets from a Normal copula with Kendall's tau matrix T as in Eq. (18) with $c_{k\ell} = 0.4 - (0.15)|k - \ell|$ for all $k, \ell \in \{1, \ldots, 3\}$.

			Ε	n_{np} with	$oldsymbol{S}=\hat{oldsymbol{\Sigma}}$	np			M	I_{np} with	$\mathbf{S}=\hat{\mathbf{\Sigma}}$	np		
			balan	ced	u	nbalan	iced		balan	ced	u	nbalan	ced	
$\mathbf{\hat{\Sigma}}_{np}$	d n	50	150	250	50	150	250	50	150	250	50	150	250	
	6	0.4	3	3.3	1.2	3	3.6	1.6	4.1	4.1	2	3.6	4.2	
$ar{\mathbf{\Sigma}}_{np}^{ ext{P}}$	12	1.9	3.4	3.6	2.3	3.1	4.2	3	4.3	4	3.4	4.6	4.3	
	18	2	3.2	4.2	3.1	3.6	5.2	3.2	4.1	4.8	3.9	4	4.6	
	6	4.8	5.1	5.2	4.5	4.7	4.6	5.2	5.4	4.9	4.5	4.8	4.7	
$ar{\mathbf{\Sigma}}_{np}^{\mathrm{J}}$	12	3.1	4.2	4.1	3.1	3.6	4.6	3.9	4.6	4.1	4	4.7	4.3	
	18	1.8	2.7	3.8	2.2	3.2	5	2.9	4	4.7	3.5	3.9	4.2	
			E_{np}	, with £	S = (1/2)	$n)I_p$		M_{np} with $\boldsymbol{S} = (1/n)\boldsymbol{I}_p$						
			balan	ced	u	nbalan	iced		balan	ced	u	nbalan	ced	
$\hat{\mathbf{\Sigma}}_{np}$	d n	50	150	250	50	150	250	50	150	250	50	150	250	
	6	3	4.2	5.1	2.8	3.8	4.1	3.7	4.8	4.4	3.8	4	4.2	
$ar{\mathbf{\Sigma}}_{np}^{ ext{P}}$	12	2.9	4.3	4.2	3.1	3.8	5.2	3.8	4.6	4	4.2	4.8	4.5	
•	18	2.9	4.4	4.8	2.9	4.4	5.6	3.6	4.6	4.2	4.7	4.5	5	
	6	4.3	4.9	5.4	4.2	4.4	4.3	4.6	5.1	4.6	4.5	4.2	4.4	
$ar{\mathbf{\Sigma}}_{np}^{\mathrm{J}}$	12	3.6	4.4	4.3	3.6	4	5	4	4.5	4	4.2	4.6	4.4	
•	18	3	4.2	4.8	3.4	4.2	5.6	3.3	4.3	4	4.2	4.5	4.9	

Statistics: E_{np} Euclidean norm-based statistic defined in Eq. (8); M_{np} supremum norm-based statistic defined in Eq. (9). Estimators: $\bar{\Sigma}_{np}^{P}$ structured plug-in estimator; $\bar{\Sigma}_{np}^{J}$ structured jack-knife estimator.

Table E.38: Estimated sizes (in %) for the tests of H_0^* performed at the nominal level 5%. Each entry is based on 1000 $n \times d$ datasets from a t_4 copula with Kendall's tau matrix T as in Eq. (18) with $c_{k\ell} = 0.4 - (0.15)|k - \ell|$ for all $k, \ell \in \{1, \ldots, 3\}$.

			Ε	$_{np}$ with	$oldsymbol{S}=\hat{oldsymbol{\Sigma}}$	np			M	I_{np} with	$\mathbf{s} = \hat{\mathbf{\Sigma}}$	np		
			balan	ced	u	nbalan	iced		balan	ced	u	nbalan	ced	
$\mathbf{\hat{\Sigma}}_{np}$	d n	50	150	250	50	150	250	50	150	250	50	150	250	
	6	1	3.3	2.5	0.8	3.6	3.4	1.5	4.2	3.3	2.3	4	3.6	
$ar{\mathbf{\Sigma}}_{np}^{ ext{P}}$	12	1.5	3.1	2.6	2	3.3	4.1	2.2	4.2	4.4	2.4	4	4.1	
-	18	2.9	3.8	4.1	2.1	4.6	3.3	2	3.5	4.2	3.6	4.5	3.3	
	6	4.7	5.5	3.6	4.8	5.8	5	4.8	6	4.6	5	5.3	4.4	
$ar{\mathbf{\Sigma}}^{\mathrm{J}}_{np}$	12	3.8	4.1	3.4	3.7	4.9	4.9	3.2	4.9	4.8	2.8	4.6	4.2	
•	18	4	4.2	4.3	3.5	5.1	3.6	2.1	3.7	4.2	4.2	4.5	3.4	
			$E_{n_{II}}$, with £	S = (1/n)	$n) I_p$		M_{np} with $\boldsymbol{S} = (1/n) \boldsymbol{I}_p$						
			balan	ced	u	nbalan	iced		balan	ced	u	nbalan	ced	
$\mathbf{\hat{\Sigma}}_{np}$	d n	50	150	250	50	150	250	50	150	250	50	150	250	
	6	2.5	6.3	5	2.2	4.7	4.6	3.1	6	4.2	4	4.7	3.6	
$ar{\mathbf{\Sigma}}_{np}^{ ext{P}}$	12	2.8	4.8	5.4	2.9	3.4	3.8	4.4	4.8	5	3.7	4.3	4.7	
	18	4	3	4.2	3.3	4.2	5	5	5	4.1	5	4.8	4.4	
	6	3.5	7.2	4.9	4.3	5.4	4.9	4.2	6.9	4.4	4.9	5.3	3.7	
$ar{\mathbf{\Sigma}}_{np}^{\mathrm{J}}$	12	4.3	5.4	5.8	4.7	3.8	4.1	5	4.9	5.3	4.1	4.2	4.5	
-	18	5	3.5	4.3	4.9	4.5	5.2	5	4.9	4.3	4.9	5.1	5	

Statistics: E_{np} Euclidean norm-based statistic defined in Eq. (8); M_{np} supremum norm-based statistic defined in Eq. (9). Estimators: $\bar{\Sigma}_{np}^{P}$ structured plug-in estimator; $\bar{\Sigma}_{np}^{J}$ structured jack-knife estimator.

Table E.39: Estimated rejection rates (in %) of tests of H_0^* performed at nominal level 5%. Each entry is based on 2500 $n \times d$ datasets from a Normal copula with Kendall's tau matrix T_{Δ} as in Eq. (19) (i) with $\Delta = 0.1$ and T as in Eq. (18) with $c_{k\ell} = 0.4 - (0.15)|k - \ell|$ for all $k, \ell \in \{1, \ldots, 3\}$.

		i	E_{np} with $\boldsymbol{S} = \hat{\boldsymbol{\Sigma}}_{np}$ for single dep.						M_{np} with	th $\boldsymbol{S}=\boldsymbol{\acute{\Sigma}}$	$\hat{\Sigma}_{np}$ for s	ingle de	ep.
			balan	ced	u	nbalan	ced		balan	ced	u	nbalan	ced
${f \hat{\Sigma}}_{np}$	d n	50	150	250	50	150	250	50	150	250	50	150	250
	6	0.5	2.4	3.4	2.6	25.8	51.4	1.5	3.4	3.7	3	28.7	56.8
$ar{\mathbf{\Sigma}}_{np}^{ ext{P}}$	12	2.2	11.6	25	3.7	15.7	32.9	3.8	21	50.8	6.1	33.8	69.5
	18	3.8	11	19.6	3.7	12	21.5	5.2	23.6	57	5.8	31.1	67.6
	6	4.8	5	4.8	10.4	33.6	57.4	4.8	4.9	4.8	10.7	34.7	60.9
$ar{\mathbf{\Sigma}}_{np}^{\mathrm{J}}$	12	4.2	15.1	28.8	5.4	17.2	34.5	6	25.3	54.2	7.4	34.6	69.8
	18	3.3	10.4	19.2	2.9	10.7	20.4	5.7	24	57.6	5.3	30.9	67.2
		E_{r}	$_{np}$ with	S = (1/	$(n)I_p$ for	single	dep.	M_{r}	$_{np}$ with	$S = (1/2)^{-1}$	$(n)I_p$ for	single	dep.
			balan	ced	u	nbalan	ced		balan	ced	u	nbalan	ced
$\mathbf{\hat{\Sigma}}_{np}$	d n	50	150	250	50	150	250	50	150	250	50	150	250
	6	2.5	4.7	4.3	5.5	21.3	39.3	3.5	4.2	4.6	5.8	22.4	45.9
$ar{\mathbf{\Sigma}}_{np}^{ ext{P}}$	12	4	7.9	12	4.6	7.9	13.9	3.9	11.2	28	5.6	19.2	46.3
	18	3.4	6.9	7.9	3.6	5.8	8.8	5	10.1	27.4	4.1	13.2	35.8
	6	4	4.8	4.5	7.6	22.1	39.6	4.6	4.4	4.6	6.8	22.6	45.7
$ar{\mathbf{\Sigma}}_{np}^{\mathrm{J}}$	12	4.5	8	12.1	5.3	7.9	14	3.7	10.9	27.7	5.7	18.4	45.9
•	18	3.6	6.8	7.7	3.5	5.8	8.6	4.8	9.6	27.1	3.8	12.5	34.8

Statistics: E_{np} Euclidean norm-based statistic defined in Eq. (8); M_{np} supremum norm-based statistic defined in Eq. (9). Estimators: $\bar{\Sigma}_{np}^{P}$ structured plug-in estimator; $\bar{\Sigma}_{np}^{J}$ structured jack-knife estimator.

Table E.40: Estimated rejection rates (in %) of tests of H_0^* performed at nominal level 5%. Each entry is based on 1000 $n \times d$ datasets from a t_4 copula with Kendall's tau matrix \mathbf{T}_{Δ} as in Eq. (19) (i) with $\Delta = 0.1$ and \mathbf{T} as in Eq. (18) with $c_{k\ell} = 0.4 - (0.15)|k - \ell|$ for all $k, \ell \in \{1, \ldots, 3\}$.

		j	E_{np} wit	h $\boldsymbol{S} = \boldsymbol{\hat{\Sigma}}$	$\mathbf{\hat{D}}_{np}$ for si	ngle de	ep.	M_{np} with $\boldsymbol{S} = \hat{\boldsymbol{\Sigma}}_{np}$ for single dep.							
			balan	ced	u	unbalanced			balanced			unbalanced			
$\mathbf{\hat{\Sigma}}_{np}$	d n	50	150	250	50	150	250	50	150	250	50	150	250		
	6	0.3	2.7	3.7	2.5	18.6	37.6	1.8	4	3.4	2.5	21.1	41		
$ar{\mathbf{\Sigma}}_{np}^{ ext{P}}$	12	3.3	9.4	18.2	3.5	13.7	22.4	2.3	13.8	35.9	4.2	26.4	51.4		
	18	3.4	8.2	13.8	3.6	9.5	15.2	3	15.8	38.4	3.6	22.4	43.5		
	6	5.6	5.4	5.1	10.2	27.1	43.9	5.8	5.3	4.5	9.2	27.7	45.9		
$ar{\mathbf{\Sigma}}_{np}^{\mathrm{J}}$	12	6.9	13.2	22.3	6.6	15.6	24.1	5	17.1	39.2	5.8	27.8	52.1		
	18	4.8	9.4	14.5	5	10.7	15.7	3.8	16.7	39.4	3.8	22.8	43.5		
		E_{r}	$_{np}$ with	S = (1/	$(n)I_p$ for	M_{np} with $\boldsymbol{S} = (1/n)\boldsymbol{I}_p$ for single dep.									
		balanced			unbalanced			balanced			unbalanced				
$\mathbf{\hat{\Sigma}}_{np}$	d n	50	150	250	50	150	250	50	150	250	50	150	250		
	6	2.7	4.2	4.3	5.1	15	25.5	4	5.1	4.6	6.5	17.1	30.4		
$ar{\mathbf{\Sigma}}_{np}^{ ext{P}}$	12	3	6.7	9	3.7	7.9	10.9	3.5	9.6	18.5	4.8	14.7	31.9		
	18	4.1	6.6	8.2	4.1	4.5	7.8	4.3	7.1	18.8	4.7	10	21.6		
	6	4.7	5.2	5.1	7.7	16	26.6	5.2	5.6	4.6	7.1	17.5	30.7		
$ar{\mathbf{\Sigma}}_{np}^{\mathrm{J}}$	12	5.5	7.1	9.4	5.5	8.2	11.2	4.2	9.8	18.1	5.1	14.4	31.9		
	18	5.6	7.2	8.4	5.6	5.1	7.9	4.6	7.2	18.7	4.7	9.7	21.6		

Statistics: E_{np} Euclidean norm-based statistic defined in Eq. (8); M_{np} supremum norm-based statistic defined in Eq. (9). Estimators: $\bar{\Sigma}_{np}^{P}$ structured plug-in estimator; $\bar{\Sigma}_{np}^{J}$ structured jack-knife estimator.

F Additional material for Section 7

F.1 Proof of Theorem 7.1

Suppose, without loss of generality, that $\vartheta_0 + h_n/\sqrt{n} \in \Theta$; this is true for all sufficiently large *n* since Θ is assumed to be an open set. Let P_n and Q_n denote the distribution of the random sample (U_1, \ldots, U_n) when $U_{\nu} \sim C_{\vartheta_0}$ and when $U_{\nu} \sim C_{\vartheta_0 + h_n/\sqrt{n}}$, respectively, for all $\nu \in \{1, \ldots, n\}$. From Theorem 7.2 and Example 6.5 in van der Vaart (1998), P_n and Q_n are mutually contiguous.

From (20) and Theorem 7.2 in van der Vaart (1998) it follows that under P_n (i.e., under H_0),

$$\left(\sqrt{n}(\hat{\boldsymbol{\tau}}_{np}-\boldsymbol{\tau}_p),\log\prod_{
u=1}^{n}rac{c_{\boldsymbol{artheta}_0+\boldsymbol{h}_n/\sqrt{n}}}{c_{\boldsymbol{artheta}_0}}(\boldsymbol{U}_{
u})
ight) \rightsquigarrow \mathcal{N}_{p+1}\left(\left(egin{aligned} \mathbf{0}_p \ -rac{1}{2}\boldsymbol{h}^{ op}\boldsymbol{I}_{\boldsymbol{artheta}_0}\boldsymbol{h} \end{matrix}
ight), egin{aligned} \boldsymbol{\Sigma}_p & \boldsymbol{a} \ -rac{1}{2}\boldsymbol{h}^{ op}\boldsymbol{I}_{\boldsymbol{artheta}_0}\boldsymbol{h} \end{matrix}
ight), \left(egin{aligned} \boldsymbol{\Sigma}_p & \boldsymbol{a} \ -rac{1}{2}\boldsymbol{h}^{ op}\boldsymbol{I}_{\boldsymbol{artheta}_0}\boldsymbol{h} \end{matrix}
ight), \left(egin{aligned} \boldsymbol{\Sigma}_p & \boldsymbol{a} \ -rac{1}{2}\boldsymbol{h}^{ op}\boldsymbol{I}_{\boldsymbol{artheta}_0}\boldsymbol{h} \end{matrix}
ight), \left(egin{aligned} \boldsymbol{\Sigma}_p & \boldsymbol{a} \ \boldsymbol{a}^{ op} & \boldsymbol{h}^{ op}\boldsymbol{I}_{\boldsymbol{artheta}_0}\boldsymbol{h} \end{matrix}
ight)
ight), \end{array}$$

where $I_{\vartheta_0} = \mathbb{E}\dot{\ell}_{\vartheta_0}(U)\ell_{\vartheta_0}(U)^{\top}$ with $U \sim C_{\vartheta_0}$; note that the existence of I_{ϑ_0} is also guaranteed by the latter theorem. Le Cam's Third Lemma (van der Vaart, 1998, Example 6.7) then implies that under the sequence Q_n of local alternatives (i.e., under H_{1n}),

$$\sqrt{n}(\hat{\boldsymbol{\tau}}_{np} - \boldsymbol{\tau}_p) \rightsquigarrow \mathcal{N}_p(\boldsymbol{a}, \boldsymbol{\Sigma}_p),$$
 (F.1)

where the elements of the drift \boldsymbol{a} are as given in Theorem 7.1.

Next, because P_n and Q_n are mutually contiguous, P_{np} converges in probability under H_{1n} to P_p . Contiguity and the same arguments as in the proof of Theorem 5.1 further imply that $\{nS_{np}\}^{-1/2}$ converges in probability to $S_p^{-1/2}$ under H_{1n} . Eq. (F.1) combined with Slutsky's Lemma yields that

$$oldsymbol{S}_{np}^{-1/2}oldsymbol{P}_{np}\hat{oldsymbol{ au}}_{np}=(noldsymbol{S}_{np})^{-1/2}oldsymbol{P}_{np}\sqrt{n}(\hat{oldsymbol{ au}}_{np}-oldsymbol{ au}_p)\rightsquigarrowoldsymbol{S}_p^{-1/2}oldsymbol{P}_poldsymbol{Z}_p^*,$$

where $Z_p^* \sim \mathcal{N}_p(\boldsymbol{a}, \boldsymbol{\Sigma}_p)$. This completes the proof.

F.2 Examples

From Lemma 7.6 in van der Vaart (1998), Assumption 7.1 holds in particular when the map $\boldsymbol{\vartheta} \mapsto \sqrt{c_{\boldsymbol{\vartheta}}(\boldsymbol{u})}$ is continuously differentiable in $\boldsymbol{\vartheta}$ for every \boldsymbol{u} and the elements of the matrix $I_{\boldsymbol{\vartheta}} = \mathbb{E}\{(\dot{c}_{\boldsymbol{\vartheta}}(\boldsymbol{U})/c_{\boldsymbol{\vartheta}}(\boldsymbol{U}))(\dot{c}_{\boldsymbol{\vartheta}}^{\top}(\boldsymbol{U})/c_{\boldsymbol{\vartheta}}(\boldsymbol{U}))\}$ where \boldsymbol{U} is distributed as $C_{\boldsymbol{\vartheta}}$ are well defined and continuous in $\boldsymbol{\vartheta}$. Here, $\dot{c}_{\boldsymbol{\vartheta}}$ denotes the vector of the first-order derivatives of $c_{\boldsymbol{\vartheta}}$ with respect to $\vartheta_1, \ldots, \vartheta_k$. In this case, we further have that

$$\dot{\ell}_{\vartheta} = \frac{\partial}{\partial \vartheta} \log c_{\vartheta} = \frac{\dot{c}_{\vartheta}}{c_{\vartheta}}.$$

For elliptical copulas, the parameter vector $\boldsymbol{\vartheta}$ is the vector of the entries of the correlation matrix above the main diagonal. From Proposition 7.34 in McNeil et al. (2015), we have that for $r \in \{1, \ldots, p\}$, $\vartheta_r = \sin(\pi \tau_r/2)$. For single and column departures, we thus have local alternatives of the form $\vartheta_0 + \boldsymbol{h}_n^*/\sqrt{n}$, where for $r \in \{1, \ldots, p\}$,

$$h_{nr}^* = h_r \times \frac{\pi}{2} \cos\left(\frac{\pi \tau_{rn}}{2}\right)$$

for some $\tau_{rn} \in [\tau_r, \tau_r + h_r/\sqrt{n}]$. As $n \to \infty$, $h_n^* \to h^*$ with $h_r^* = (h_r \pi/2) \cos(\pi \tau_r/2)$.

Example F.1. Consider the d-dimensional Normal copula with correlation matrix \mathbf{R} , which is symmetric and positive definite. Denote the above-diagonal entries of \mathbf{R} by $\boldsymbol{\vartheta}$, that is, $R_{i_rj_r} = \vartheta_r$ with $(i_r, j_r) = \iota(r)$ as in Eq. (2), and note that for $\mathbf{u} \in [0, 1]^d$ the density $c_{\boldsymbol{\vartheta}}$ of a d-dimensional Normal copula is given by

$$c_{\boldsymbol{\vartheta}}(\boldsymbol{u}) = rac{1}{|\boldsymbol{R}|^{1/2}} \exp\left\{-rac{1}{2}\boldsymbol{x}^{\top}(\boldsymbol{R}^{-1}-\boldsymbol{I}_d)\boldsymbol{x}
ight\},$$

where $\mathbf{x} = \{\Phi^{-1}(u_1), \ldots, \Phi^{-1}(u_d)\}$ and Φ is the distribution function of the standard Normal distribution; see, e.g., Song (2000). In particular, for any $r \in \{1, \ldots, p\}$ and $\mathbf{u} \in [0, 1]^d$, we have that $(\partial/\partial \vartheta_r) \log c_{\vartheta}(\mathbf{u})$ is equivalent to $(\partial/\partial \vartheta_r)(-1/2) \{\log |\mathbf{R}| - \mathbf{x}^\top \mathbf{R}^{-1} \mathbf{x}\}$ and hence, by Eqs. (8.12) and (8.18) in Harville (1997), that

$$\{\dot{\ell}_{\vartheta}(\boldsymbol{u})\}_{r} = -(\boldsymbol{R}^{-1})_{ij} + \frac{1}{2}\boldsymbol{x}^{\top}\boldsymbol{R}^{-1}\boldsymbol{E}^{(i,j)}\boldsymbol{R}^{-1}\boldsymbol{x}, \qquad \boldsymbol{x} = \{\Phi^{-1}(u_{1}), \dots, \Phi^{-1}(u_{d})\},$$

where $(i, j) = \iota(r)$ and $\mathbf{E}^{(i,j)} = (\partial/\partial \vartheta_r) \mathbf{R}$ is a $d \times d$ matrix with entries at positions (i, j)and (j, i) equal to one and all other entries equal to zero (Harville, 1997, Eq. (5.7)).

Example F.2. Next, consider the Student t_4 copula with correlation matrix \mathbf{R} ; let again $\boldsymbol{\vartheta}$ denote the above-diagonal entries of \mathbf{R} . Starting from the explicit expression for the density of t_4 copulas given, e.g., in Demarta and McNeil (2005), straightforward calculations show that, for any $r \in \{1, \ldots, p\}$,

$$\{\dot{\ell}_{\boldsymbol{\vartheta}}(\boldsymbol{u})\}_{r} = \frac{\partial}{\partial\vartheta_{r}} \left\{-\frac{1}{2}\log|\boldsymbol{R}| - \frac{d+4}{2}\log(4 + \boldsymbol{x}^{\top}\boldsymbol{R}^{-1}\boldsymbol{x})\right\},\$$

where $\mathbf{x} = \{t_4^{-1}(u_1), \ldots, t_4^{-1}(u_d)\}$ and t_4^{-1} is the quantile function of the univariate standard Student t_4 distribution. Using Eqs. (8.12), (8.18) and (5.7) in Harville (1997) and the formula for the derivative of logarithms, we then obtain

$$\{\dot{\ell}_{\vartheta}(\boldsymbol{u})\}_{r} = -(\boldsymbol{R}^{-1})_{ij} + \left(\frac{d+4}{2}\right) \frac{\boldsymbol{x}^{\top} \boldsymbol{R}^{-1} \boldsymbol{E}^{(i,j)} \boldsymbol{R}^{-1} \boldsymbol{x}}{4 + \boldsymbol{x}^{\top} \boldsymbol{R}^{-1} \boldsymbol{x}}, \qquad \boldsymbol{x} = \{t_{4}^{-1}(u_{1}), \dots, t_{4}^{-1}(u_{d})\},$$

where $(i, j) = \iota(r)$ and $\mathbf{E}^{(i,j)}$ is as in Example F.1.

G Additional material for Section 8

We used the RLR Monthly dataset of the Permanent Service for Mean Sea Level (PSMSL, 2020), which consists of monthly averages, and focused on the month of February. Out of the many stations included in the PSMSL dataset, we restricted ourselves to those located in a subset of 17 countries in North and Central Americas. We then narrowed down our search to those with 65 consecutive years of observations up until 2018; considering 2019 had the effect of discarding the station in Trois-Rivières, QC (Canada), indexed 18 in Figure 3, which we considered particularly interesting for the application. Going back to 1954 allowed us to include the d = 18 stations analyzed in Section 8; this seemed like an interesting place to stop. We ended up with stations in the United States, Canada and Panama only. The station names, as given by the PSMSL, are listed below; they are ordered according to their unique id in Figure 3.

1. Honolulu	7. Sitka	13. Charleston I
2. San Francisco	8. Juneau	14. Sewells Point, Hampton Roads
3. Crescent City	9. Balboa	15. Kiptopeke Beach
4. Astoria (Tongue Point)	10. Key West	16. Lewes (Breakwater Harbor)
5. Seattle	11. St. Peterburg	17. Portland (Maine)
6. Vancouver	12. Pensacola	18. Trois-Rivières

Two more American stations could have been added by considering n = 63 (1956 - 2018); an analysis analogous to that of Section 8 lead to similar results.

Most of the d = 18 raw time series suggest a rise in February's mean sea levels with time. To resolve this issue, we fitted a simple linear regression model to the series at each station, with the year of measurement as the explanatory variable. Proceeding this way eliminated the trend as well as all ties among the observations. The fit at each station was adequate, and the residuals did not exhibit any significant auto-correlation; this was assessed both visually and by Ljung–Box tests at various lags (Ljung and Box, 1978). Among all the fitted linear regressions, only five yielded a negative slope, out of which

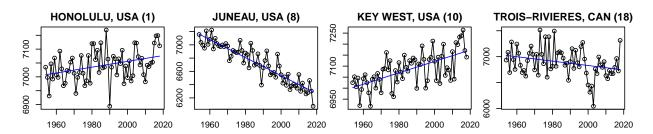


Figure G.1: Time series of February's mean sea level measured at four different locations from year 1954 to 2018, with corresponding linear regression, in blue, performed using time of measurement as explanatory variable.

only those corresponding to stations located at Sitka (#7 – AK, USA), Juneau (#8 – AK, USA) and Trois-Rivières (#18 – QC, Canada) were significant according to the standard t-test at significance level 0.05. In all five cases, we kept both the intercept and the linear coefficient. Some examples of raw time series are given in Figure G.1, along with their corresponding linear regression. We then applied the methodology developed in this paper to the regression residuals. Note that although the residuals are not i.i.d, the work of Côté et al. (2019) shows that the asymptotic results derived here in the fixed d setting still apply to residuals from regression models with Normal errors.

Formally, the hypothesis considered in Section 8 corresponds to H_0 in (1) with p = 153, L = 54 and a matrix $\boldsymbol{B} \in \{0,1\}^{p \times L}$ such that $\sum_{\ell=1}^{L} \boldsymbol{B}_{r\ell} = 1$ for all $r \in \{1,\ldots,153\}$. We used the first 15 columns of \boldsymbol{B} to record the entries of $\hat{\boldsymbol{\tau}}_{np}$ that belong to each of the 15 off-diagonal blocks shown in Figure 4 (b), viz.

$$B_{r\ell} = \begin{cases} \mathbb{1}\{(i_r, j_r) \in \mathcal{G}_1 \times \mathcal{G}_2\} & \text{if } \ell = 1\\ \vdots & r \in \{1, \dots, p\}, \ \ell \in \{1, \dots, 15\}. \\ \mathbb{1}\{(i_r, j_r) \in \mathcal{G}_5 \times \mathcal{G}_6\} & \text{if } \ell = 15 \end{cases}$$
(G.1)

The rows corresponding to the 39 entries of $\hat{\tau}_{np}$ that belong to a diagonal block are filled so that there is exactly one 1 in each of the L - 15 = 39 remaining columns of **B**. In other words, if you take **B** and remove its first 15 columns and any row r such that

 $(i_r, j_r) \in \mathcal{G}_k \times \mathcal{G}_\ell$ for some $1 \leq k < \ell \leq 6$, then, what is left is the identity matrix (or a permutation of it).

Finally, to complement the closing remarks of Section 8.2, we report here the p-values obtained by individually testing whether the entries of a given block are all the same. They can be found in Table G.1 along with the p-values associated to the global test. The matrix \boldsymbol{B} used for these tests is constructed in a similar fashion to that in (G.1). More precisely, we first record the entries of $\hat{\boldsymbol{\tau}}_{np}$ corresponding to the block of interest, say $\mathcal{G}_k \times \mathcal{G}_\ell$ ($1 \leq k < \ell \leq 6$), in the first column of \boldsymbol{B} , i.e. $B_{r1} = \mathbb{1}\{(i_r, j_r) \in \mathcal{G}_k \times \mathcal{G}_\ell\}$ for all $r \in \{1, \ldots, p\}$. Then, we fill the remaining $p - |\mathcal{G}_k \times \mathcal{G}_\ell|$ rows that corresponds to entries outside of $\mathcal{G}_k \times \mathcal{G}_\ell$ so that there is exactly one 1 in each of $L - 1 = p - |\mathcal{G}_k \times \mathcal{G}_\ell|$ remaining columns.

Table G.1: P-values (%) obtained from individually testing equi-correlation in each of the 12 non-trivial blocks shown in Figure 4 (b). The ID row provides the corresponding column of \boldsymbol{B} or, alternatively, the corresponding block id as given in Figure 4 (b). The last column reports the p-value obtained when testing H_0 with \boldsymbol{B} . Only the statistics E_{np} and M_{np} with $\boldsymbol{S} = (1/n)\boldsymbol{I}_p$ were used.

Block ID	1	2	3	5	6	7	8	9	10	12	13	15	*
E_{np}	10.2	60.3	0.4	46.3	21.8	3.5	20.0	32.1	36.6	60.1	59.1	88.1	10.7
M_{np}	6.3	59.6	0.3	56.5	22.7	1.5	29.5	44.3	23.2	65.1	59.7	83.3	32.9

References

Arvesen, J. N. (1969). Jackknifing U-statistics. Ann. Math. Statist., 40:2076–2100.

- Ben Ghorbal, N., Genest, C., and Nešlehová, J. (2009). On the Ghoudi, Khoudraji, and Rivest test for extreme-value dependence. Can. J. Stat., 37:534–552.
- Chen, X. (2018). Gaussian and bootstrap approximations for high-dimensional U-statistics and their applications. Ann. Statist., 46:642–678.
- Côté, M.-P., Genest, C., and Omelka, M. (2019). Rank-based inference tools for copula regression, with property and casualty insurance applications. <u>Insur. Math. Econ.</u>, 89:1– 15.
- Demarta, S. and McNeil, A. J. (2005). The t copula and related copulas. <u>Int. Stat. Rev.</u>, 73:111–129.
- Genest, C., Nešlehová, J., and Ben Ghorbal, N. (2011). Estimators based on Kendall's tau in multivariate copula models. Aust. N. Z. J. Stat., 53:157–177.
- Harville, D. A. (1997). <u>Matrix Algebra From a Statistician's Perspective</u>. Springer, New York.
- Horn, R. A. and Johnson, C. R. (1985). <u>Matrix Analysis</u>. Cambridge University Press, Cambridge, 1st edition.
- Ljung, G. M. and Box, G. E. (1978). On a measure of lack of fit in time series models. Biometrika, 65:297–303.
- Marsaglia, G. (1964). Bounds for the rank of the sum of two matrices. Mathematical note 344, Boeing Scientific Research Laboratories, Mathematics Research Laboratory.
- McNeil, A. J., Frey, R., and Embrechts, P. (2015). <u>Quantitative risk management</u>. Princeton University Press, Princeton, NJ, revised edition.
- Permanent Service for Mean Sea Level (PSMSL) (2020). Tide gauge data. Retrieved 02 Mar 2020 from http://www.psmsl.org/data/obtaining/.
- Perreault, S., Duchesne, T., and Nešlehová, J. G. (2019). Detection of block-exchangeable

structure in large-scale correlation matrices. J. Multivar. Anal., 169:400–422.

- Provost, S. B. and Mathai, A. M. (1992). <u>Quadratic Forms in Random Variables : Theory</u> and Applications. Marcel Dekker, New York.
- Rousseeuw, P. J. and Molenberghs, G. (1993). Transformation of non positive semidefinite correlation matrices. Comm. Statist. Theory Methods, 22:965–984.
- Rublík, F. (2016). Estimates of the covariance matrix of vectors of u-statistics and confidence regions for vectors of Kendall's tau. Kybernetika, 52:280–293.
- Song, P. X.-K. (2000). Multivariate dispersion models generated from gaussian copula. Scand. J. Stat., 27(2):305–320.
- Stewart, G. W. (1969). On the continuity of the generalized inverse. <u>SIAM J. Appl. Math.</u>, 17:33–45.
- van der Vaart, A. W. (1998). <u>Asymptotic Statistics</u>. Cambridge University Press, Cambridge.