Topological states in qubit arrays induced by density-dependent coupling

Andrei A. Stepanenko,¹ Mark D. Lyubarov,¹ and Maxim A. Gorlach¹

¹Department of Physics and Engineering, ITMO University, Saint Petersburg 197101, Russia

Topological states of light open exciting possibilities in quantum photonics promising the topological protection of quantum entanglement. Here, we put forward an approach to realize the topological states of photon pairs mediated by the effective density-dependent coupling which is manifested as the dependence of the tunneling amplitude on the number of photons. As a specific platform, we investigate the arrays of nearest-neighbor coupled transmon qubits, where the effective density-dependent coupling is engineered by inserting auxiliary frequency-detuned resonators. We prove the topological origin of the designed model by the direct evaluation of the Zak phase highlighting the feasibility of our proposal for state-of-the-art fabrication technologies.

I. INTRODUCTION

Recent developments in nanophotonics and nanofabrication technologies have enabled a class of structures utilizing the concept of topological protection on a chip [1–4] paving the way towards disorder-robust quantum-optical circuitry [5–9]. Further progress in this direction is largely stimulated by the simultaneous advances in quantum technologies [10] which may open unprecedented possibilities in quantum simulations [11]. In this context, it is especially important to bridge the gap between the perspective designs of quantum-photonic topological structures proposed theoretically and the designs feasible for state-of-the-art fabrication technologies.

One of the most promising experimental platforms to manipulate photonic states with non-classical statistics is currently provided by the arrays of superconducting qubits [12], transmon qubits [13] being a popular choice. During the recent years, the arrays of transmon qubits have also proved to be a promising platform to probe the topological physics [14–17]. At the same time, interacting multi-photon topological phases and the associated topological transitions in qubit arrays remain vastly unexplored, which does not allow to fully harness their potential in the disorder-robust quantum circuitry.

To reveal the unique features of few-photon topological states in qubut arrays, we put forward a model featuring an interaction-induced topological state of photon pair facilitated by the density-dependent coupling captured by the term $-T \hat{a}^{\dagger} (\hat{n}_a + \hat{n}_b) \hat{b} + \text{H.c.}$ in the Hamiltonian, where \hat{n}_a and \hat{n}_b are the number of photons in qubits a and b, respectively, while \hat{a} and \hat{b} are the annihilation operators for the respective qubits.

As we demonstrate, the required density-dependent coupling can be readily engineered in the array of superconducting transmon qubits by inserting frequencydetuned auxiliary resonators. While in the previous works density-dependent coupling was treated as a parasitic side effect [18], we reveal in this Article that it may become a crucial ingredient to achieve an interactioninduced topological state of two microwave photons in an experimentally feasible geometry of qubit array.

The rest of the paper is organized as follows. In Sec. II we discuss the realization of density-dependent

coupling due to the inserted auxiliary frequency-detuned resonators in the general multi-photon case. Using this as an elementary building block, in Sec. III we design the system supporting the topological edge state of photon pair arising due to the effective density-dependent coupling. In Sec. IV, we simulate the proposed system numerically, reconstruct the profile of the two-photon edge-localized state and prove the topological origin of the predicted edge state, concluding by the discussion of our results and an outlook in Sec. V. Further details are provided in Appendixes A and B which summarize the derivation of the effective Hamiltonian for our model and the calculation of the Zak phase.

II. ENGINEERING DENSITY-DEPENDENT COUPLING

First we revisit the engineering of the effective densitydependent coupling due to the inserted additional resonator performing the analysis analogously to Refs. [18– 20]. The basic building block of our structure depicted in Fig. 1(a) in dashed rectangle includes two qubits tuned to the same frequency ω_0 coupled via the auxiliary resonator with eigenfrequency ω_a . Effective photon-photon interactions occur due to the anharmonicity U_0 of qubits [Fig. 1(a)], while the auxiliary resonators are strictly harmonic and therefore can be realized just as LC resonators. Qubit-resonator and qubit-qubit coupling constants are equal to j_1 and j_2 , respectively and the overall system is described by the Bose-Hubbard Hamiltonian:

$$\hat{H} = \hat{H}_0 + \hat{V} \,, \tag{1}$$

$$\hat{H}_{0} = \omega_{0}(\hat{n}_{R} + \hat{n}_{L}) + \omega_{a}\hat{n}_{C}$$

$$+ U_{c}\hat{n}_{-}(\hat{n}_{-} - 1) + U_{c}\hat{n}_{-}(\hat{n}_{-} - 1)$$
(2)

$$+ C_0 n_R (n_R - 1) + C_0 n_L (n_L - 1), \qquad (2)$$

$$V = -j_1(\hat{a}_L^{\dagger}\hat{a}_C + \hat{a}_C^{\dagger}\hat{a}_L) - j_1(\hat{a}_R^{\dagger}\hat{a}_C + \hat{a}_C^{\dagger}\hat{a}_R), \quad (3)$$

where we set $\hbar = 1$ for simplicity.

÷.

We note that such system conserves the total number of photons since $[\hat{H}, \hat{n}_R + \hat{n}_C + \hat{n}_L] = 0$, and, therefore, each eigenstate has a well-defined total number of photons N.

For the given N, the energies of the eigenstates split into several distinct groups having different energy scales:

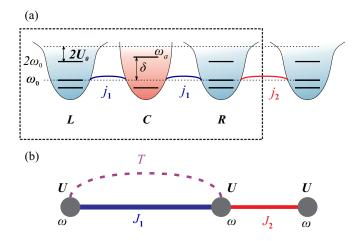


FIG. 1. (a) Unit cell of the studied system. Black dashed rectangle illustrates the realization of the effective densitydependent coupling due to the auxiliary resonator. (b) In the limit $|\delta| \gg |j_{1,2}|$ and $|\delta| \gg |U_0|$ the system in panel (a) reduces to the effective model where all sites have the same eigenfrequencies ω , anharmonicity U, linear couplings J_1 and J_2 as well as density-dependent coupling T, defined in the text.

 $\varepsilon \approx N \,\omega_0, \, \varepsilon \approx (N-1) \,\omega_0 + \omega_a, \, \ldots, \, \varepsilon \approx N \,\omega_a$, where the splitting between these groups is proportional to the detuning $\delta = \omega_a - \omega_0$. In our analysis, we are interested in the first group of eigenstates when photons predominantly localize in qubits. For the remaining states, a sizeable part of photons is localized in the auxiliary resonators and thus the effects of interaction are less pronounced.

Assuming that the frequency difference $\delta = \omega_a - \omega_0$ is much larger than the other parameters of the system such as U_0 , j_1 and j_2 , we derive the effective Hamiltonian for the states $\varepsilon \approx N \omega_0$. To exclude the remaining states, we apply the degenerate second-order perturbation theory [21] as further discussed in Appendix A. In this approximation, the only nonzero off-diagonal matrix elements of the effective Hamiltonian are between the states $|N_L + 1, 0, N_R\rangle$ and $|N_L, 0, N_R + 1\rangle$, whereas the effective coupling between the states $|N_L + s, 0, N_R\rangle$ and $|N_L, 0, N_R + s\rangle$, $s \geq 2$ appears to be negligible.

The resulting effective Hamiltonian for a pair of qubits coupled via the auxiliary resonator reads:

$$\hat{H}^{(\text{eff})} = \begin{pmatrix} H_{LL} & H_{LR} \\ H_{RL} & H_{RR} \end{pmatrix} , \qquad (4)$$

$$H_{LL} = \omega_0 N + U_0 (N_L + 1) N_L + U_0 N_R (N_R - 1) - \frac{j_1^2 (N_L + 1)}{\delta - 2U_0 N_L}, \qquad (5)$$

$$H_{RR} = \omega_0 N + U_0 N_L (N_L - 1) + U_0 (N_R + 1) N_R - \frac{j_1^2 (N_R + 1)}{\delta - 2U_0 N_R}, \qquad (6)$$

$$H_{LR} = H_{RL} = -J^{(\text{eff})} \sqrt{(N_L + 1)(N_R + 1)}, \quad (7)$$

$$J^{(\text{eff})} = \frac{j_1^2}{2} \left(\frac{1}{\delta - 2U_0 N_L} + \frac{1}{\delta - 2U_0 N_R} \right) , \qquad (8)$$

where we exploit the basis composed of $|N_L + 1, 0, N_R\rangle$ and $|N_L, 0, N_R + 1\rangle$ vectors so that the total number of photons $N = N_L + N_R + 1$ and the intermediate state $|N_L, 1, N_R\rangle$ is excluded. Equations (4)-(8) suggest that the sites labelled by L and R acquire an additional Ndependent correction to their energy, which is an additional source of anharmonicity along with U_0 term. Moreover, the effective coupling constant $J^{(\text{eff})}$ also becomes the function of N, i.e., the coupling between qubits is density-dependent.

To separate the linear coupling from the densitydependent part, we consider the case $N_L = N_R = 0$ that corresponds to the single photon travelling from the left qubit to the right. The coupling constant in such case reads

$$J_1 = \frac{j_1^2}{\delta} \tag{9}$$

which corresponds to the usual linear coupling constant. The remaining part

$$J^{(\text{eff})} - J_1 = \frac{j_1^2 U_0}{\delta} \left(\frac{N_L}{\delta - 2U_0 N_L} + \frac{N_R}{\delta - 2U_0 N_R} \right)$$
(10)
$$\approx \frac{j_1^2 U_0}{\delta^2} (N - 1)$$

explicitly depends on the total number of photons being associated with the density-dependent coupling.

In our analysis, we investigate the case of two photons, which is the minimal number of particles needed to observe interaction-induced effects. To provide a simple description of the designed qubit array in the two-photon regime, we introduce a Bose-Hubbard type effective Hamiltonian with a separate term $\propto T$ responsible for density-dependent coupling. For the pair of qubits it reads:

$$\hat{H}_{2q}^{(\text{eff})} = \omega \left(\hat{n}_1 + \hat{n}_2 \right) + U \left[\hat{n}_1 \left(\hat{n}_1 - 1 \right) + \hat{n}_2 \left(\hat{n}_2 - 1 \right) \right] -J_1 \left(\hat{a}_1^{\dagger} \hat{a}_2 + \text{H.c.} \right) - T \left[\hat{a}_1^{\dagger} \left(\hat{n}_1 + \hat{n}_2 \right) \hat{a}_2 + \text{H.c.} \right], \quad (11)$$

where ω and U are renormalized eigenfrequency and anharmonicity of the individual qubit, J_1 is the effective single-photon hopping rate, while T describes the strength of density-dependent coupling. In the basis of the two-photon states $|2,0\rangle$, $|1,1\rangle$ and $|0,2\rangle$ this Hamiltonian yields 3×3 matrix

$$\hat{H}_{2q}^{(\text{eff})} = \begin{pmatrix} 2\omega + 2U & -\sqrt{2} (J_1 + T) & 0\\ -\sqrt{2} (J_1 + T) & 2\omega & -\sqrt{2} (J_1 + T)\\ 0 & -\sqrt{2} (J_1 + T) & 2\omega + 2U \end{pmatrix}$$
(12)

On the other hand, the matrix of the same form can be obtained from 6×6 Hamiltonian for the states $|2,0,0\rangle$, $|1,1,0\rangle$, $|1,0,1\rangle$, $|0,2,0\rangle$, $|0,1,1\rangle$, $|0,0,2\rangle$ excluding the states $|1,1,0\rangle$, $|0,2,0\rangle$ and $|0,1,1\rangle$ via perturbation theory (Appendix A). This provides the identification of the effective Hamiltonian parameters:

$$\omega = \omega_0 - \frac{j_1^2}{\delta} \,, \tag{13}$$

$$U = U_0 - \frac{2j_1^2 U_0}{\delta \left(\delta - 2U_0\right)}, \qquad (14)$$

$$T = \frac{j_1^2 U_0}{\delta \left(\delta - 2U_0\right)} \,, \tag{15}$$

where J_1 is defined by Eq. (9).

III. TOPOLOGICAL STATES IN THE MODEL WITH DENSITY-DEPENDENT COUPLING

As a next step, we harness the mechanism of densitydependent coupling designing an interaction-induced topological state. To this end, we consider a periodic structure with the unit cell shown in Fig. 1(a) and containing an alternating pattern of couplings one of which is density-dependent, whereas the second one is the standard linear coupling. The effective Hamiltonian of such system is a straightforward generalization of Eq. (11):

$$\hat{H} = \omega \sum_{m} \hat{n}_{m} + U \sum_{m} \hat{n}_{m} (\hat{n}_{m} - 1) + \delta U_{1} \hat{n}_{1} (\hat{n}_{1} - 1)$$
$$-J_{1} \sum_{m} (\hat{a}_{2m}^{\dagger} \hat{a}_{2m-1} + \hat{a}_{2m-1}^{\dagger} \hat{a}_{2m})$$
$$-J_{2} \sum_{m} (\hat{a}_{2m}^{\dagger} \hat{a}_{2m+1} + \hat{a}_{2m+1}^{\dagger} \hat{a}_{2m})$$
$$-T \sum_{m} (\hat{a}_{2m}^{\dagger} (\hat{n}_{2m} + \hat{n}_{2m-1}) \hat{a}_{2m-1} + \text{H.c.}), \quad (16)$$

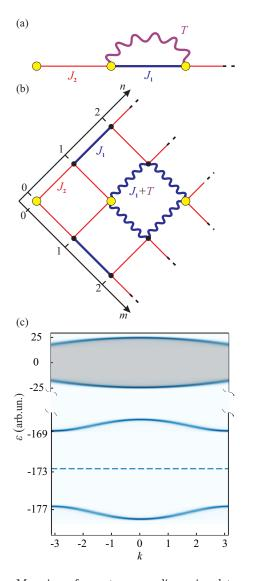
where J_2 is the coupling constant of the adjacent qubits and the remaining parameters are defined above. We also introduce an additional correction δU_1 to the anharmonicity of the first qubit to compensate the lack of neighbors as discussed below. The proposed system is depicted schematically in Fig. 2(a).

The two-photon eigenstates are found as the solutions of the Schrödinger equation $\hat{H} |\psi\rangle = (\varepsilon + 2\omega) |\psi\rangle$ with the Hamiltonian (16) and the wave function

$$|\psi\rangle = \frac{1}{\sqrt{2}} \sum_{m,n} b_{mn} \,\hat{a}_m^{\dagger} \hat{a}_n^{\dagger} \,|0\rangle \,\,, \qquad (17)$$

where $b_{mn} = b_{nm}$ due to the bosonic nature of the problem. This yields the linear system of equations for b_{mn} coefficients which can be reinterpreted as a two-dimensional single-particle tight-binding problem illustrated in Fig. 2(b).

To grasp the main features of this model, we take the limit of strong anharmonicity U, in which case Bose-Hubbard model predicts the emergence of bound boson



Mapping of quantum one-dimensional two-photon FIG. 2. problem onto the classical two-dimensional system. (a) Twoparticle problem with single-particle tunneling constants J_1 and J_2 (straight blue and red lines) and density-dependent coupling T (wavy purple line). Yellow circles indicate onsite anaharmonicity U. (b) The respective 2D tight-binding model. Coordinates m and n correspond to the positions of the first and second photons in the original problem. Sites with m = n experience energy shift 2*U*. Wavy lines demonstrate the modification of the tunneling links related to the density-dependent coupling in the original problem. (c) Calculated dispersion of the two-photon states for the Hamiltonian Eq. (16) with parameters $J_1 = 5; J_2 = 7.5; T =$ $-25; U = -84; U_1 = -2.27$. Two lower bands with the energies in the range $-180 < \varepsilon < -165$ correspond to bulk doublons, whereas higher-energy states with $-25 < \varepsilon < 25$ form the scattering continuum. Dashed line shows the energy of the edge state, $\varepsilon_{\rm edge} \simeq -173$. 2ω is used as an energy reference.

pairs (doublons) [22–26] spectrally isolated from the rest of the two-particle states. Note that the signatures of such two-photon bound states have recently been observed experimentally in the arrays of superconducting qubits as well [17, 27, and 28].

Tight co-localization of photons provides a key to double analytical description: we keep the dominant terms b_{nn} and $b_{n,n\pm 1}$ in the doublen wave function Eq. (17) neglecting all terms b_{mn} with $|m - n| \ge 2$. This yields the system

$$(\varepsilon - 2(U + \delta U_1)) \ b_{00} = 2J_2 \ b_{10}, \tag{18}$$

$$\varepsilon \, b_{10} = J_2 \, b_{00} + J_2 \, b_{11}, \tag{19}$$

$$(\varepsilon - 2U) \, b_{11} = 2J_2 \, b_{10} + 2 \, (J_1 + T) \, b_{21} \,, (20)$$

$$\varepsilon b_{21} = (J_1 + T)(b_{11} + b_{22}),$$
 (21)

To simplify the analysis further, we treat $b_{n,n-1}$ coefficients as a perturbation and express them from Eqs. (19), (21) setting $\varepsilon \approx 2U$, which is the zeroth order approximation for the doublon energy. Such procedure yields approximate equations for β_{nn} coefficients with 1/U precision:

$$\left[\varepsilon - 2(U + \delta U_1) - \frac{J_2^2}{U}\right] b_{00} = \frac{J_2^2}{U} b_{11},$$

$$\left[\varepsilon - 2U - \frac{J_2^2}{U} - \frac{(J_1 + T)^2}{U}\right] b_{11} = \frac{J_2^2}{U} b_{00} + \frac{(J_1 + T)^2}{U} b_{22},$$

$$\left[\varepsilon - 2U - \frac{J_2^2}{U} - \frac{(J_1 + T)^2}{U}\right] b_{22} = \frac{J_2^2}{U} b_{33} + \frac{(J_1 + T)^2}{U} b_{11}.$$
...
(22)

Equations (22) correspond to the well-celebrated Su-Schrieffer-Heeger model with the alternating tunneling links J_2^2/U and $(J_1 + T)^2/U$. Additionally, if we choose anharmonicity detuning of the edge qubit $\delta U_1 = (J_1 + T)^2/(2U)$, the frequency of the edge site in the effective model will not be detuned which guarantees that the topological state appears in the middle of bandgap with the localization at the weak link edge.

To confirm our expectation, we retrieve the dispersion of bound pairs from numerical simulations. For that purpose, we simulate a finite array of 29 sites with parameters $J_1 = 5$; $J_2 = 7.5$; T = -25; U = -84; $\delta U_1 = -2.27$ and extract energies E_{α} and the wave functions $|\psi^{(\alpha)}\rangle$ of extended doublon states. Fourier-transforming each of the wave functions, we obtain the set of amplitudes

$$\tilde{\psi}^{(\alpha)}(k) = \sum_{m,n} b_{mn}^{(\alpha)} \exp\left[-ik\left(m+n\right)/4\right] ,\qquad(23)$$

where k is swapped through the entire first Brillouin zone from $-\pi$ to π . Finally, we evaluate the density of states

$$F(\varepsilon,k) = \sum_{\alpha} \left| \tilde{\psi}^{(\alpha)}(k) \right|^2 \exp\left(-\frac{(\varepsilon - E_{\alpha})^2}{2\sigma^2}\right)$$
(24)

which is plotted in Fig. 2(c). Since the maxima of the function $F(\varepsilon, k)$ are achieved for $\varepsilon \approx E_{\alpha}$, Fig. 2(c) illustrates the dispersion of bound pairs provided the number of the sites chosen for numerical simulations is large enough.

Comparing the calculated energies of the eigenstates E_{α} with the dispersion of bulk two-photon states, we recover that one of the states with energy $\varepsilon_{\text{edge}} \approx -173$ arises in the middle of doublon bandgap being localized at the edge with J_2 link. Note that this result is in contrast with the single-particle case, when the topological state is formed on the opposite edge of the array terminated by J_1 link.

Hence, we conclude that the predicted two-photon edge state has an interaction-induced nature, being facilitated by the density-dependent coupling.

IV. SIMULATION OF THE FULL MODEL

Having predicted the interaction-induced two-photon edge state in the simplified model Eq. (16), we now turn to the full model [Fig. 3(a)] explicitly simulating the auxiliary resonators used to engineer the effective density-dependent coupling [Fig. 3(b)].

Similarly to the analysis in Sec. III, we map the original two-particle problem onto the equivalent 2D tightbinding setup shown in Fig. 3(c) and calculate its eigenstates numerically for the parameters $\omega_0/j_2 = 138.0$, $\delta/j_2 = -34.5$, $j_1/j_2 = 5.86$ giving rise to quite similar physics as in Sec. III. Note that the respective singlephoton model appears to be trivial since two effective coupling constants, $J_1 = j_1^2/\delta$ and j_2 are equal to each other with high precision.

First we examine the case when on-site anharmonicity of qubits $U_0 = 0$ and the effective density-dependent coupling vanishes [cf. Eq. (15)]. As a result, bound photon pairs are absent, and the only possible type of the twophoton states is the scattering state depicted in Fig. 3(d) showing the absence of photon co-localization. Furthermore, no edge-localized two-photon states are observed.

However, switching on the effects of interaction for $U_0/j_2 = -3.5$, we observe the formation of bulk doublons and the two-photon edge state at j_2 link [Fig. 3(e)] as has been anticipated from our simplified model in Sec. III. Checking the behavior of b_{nn} coefficients, we observe that they are negligibly small in the auxiliary resonators featuring an exponential decay with n for qubits. Therefore, the obtained result provides a clear evidence of the interaction-induced two-photon edge state.

Next we probe the topological origin of the predicted edge state extracting the Zak phase for bulk doublon bands. Note that the direct calculation of the Zak phase based on Berry connection evaluation in the entire Brillouin zone is quite complicated task which requires an analytical solution for the dispersion of bulk doublons [29 and 30]. An alternative less computationally expensive approach is to assess the behavior of the wave function only in high-symmetry points of the Brillouin zone and retrieve the Zak phase as

$$\gamma = \alpha(0) - \alpha(\pi) , \qquad (25)$$

where $\alpha(k)$ is the phase acquired by the Bloch mode with

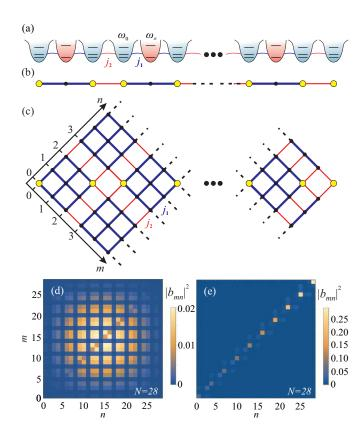


FIG. 3. (a) Schematic of the studied array of qubits shown by gray with auxiliary resonators facilitating density dependent coupling highlighted by red. Qubits at right and left edges are connected to bulk sites via the different links j_1 and j_2 which makes the edges of the array inequivalent. (b) Effective one-dimensional model that corresponds to (a). Yellow circles indicate on-site anharmonicity U and black additional site inserted between between them corresponds to the frequencydetuned resonator. (c) Mapping of the original system onto 2D tight-binding model. (d) The probability distribution for the two-photon scattering state ($\varepsilon/j_2 \sim 2\omega_0/j_2 = 275.9$) obtained by numerical simulation of the system of 28 qubits with $\delta/j_2 = -34.5; j_1/j_2 = 5.86; U_0/j_2 = 0$. The effective density-dependent coupling $T/j_2 = 0$, no two-photon edge states are observed. (e) Two-photon probability distribution for the doublon edge state ($\varepsilon/j_2 = 270.7$) in the array of 28 qubits with $U_0/j_2 = -3.5$, which yields $T/j_2 \sim -0.14$. Localization at j_2 link is observed.

wave number k under the inversion (see further details in Appendix B). The eigenmodes of a finite array are the superpositions of Bloch modes with wave numbers k and -k. Two special points in the Brillouin zone, 0 and π , which are of interest for us, are invariant under reflection. Therefore, we can extract the required phases from the numerical simulation of a finite array.

The Zak phase intrinsically depends on the unit cell choice. Since we investigate the edge state localized at j_2 link, the center of inversion should be chosen to coincide with the center of this link as illustrated in Fig. 4(a) and the overall array should be inversion-symmetric.

Using this technique, we first examine a finite array of

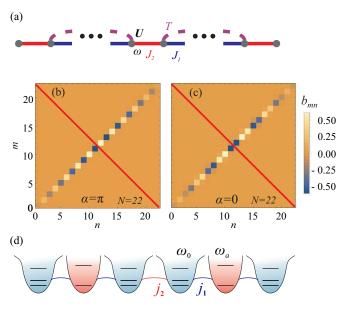


FIG. 4. (a) The scheme of qubit array with density-dependent coupling T. The center of inversion is located at J_2 link. (b,c) Superposition coefficients b_{mn} for bulk doublon state with k = 0 ($\varepsilon \simeq -168.0$) and $k = \pi$ ($\varepsilon \simeq -169.3$), respectively. The red line shows the symmetry axis. The wave function is anti-symmetric (symmetric), so $\alpha(0) = \pi$ and $\alpha(\pi) = 0$. (d) Unit cell of the system with effective density-dependent coupling realized via the auxiliary detuned resonator. The tunneling link j_2 is located in the middle of the array.

N = 22 qubits described by the simplified model Eq. (16) with the same parameters as in Sec. III. Calculating the wave functions of bulk doublon states from the upper doublon band, we recover the 2D maps of b_{mn} coefficients depicted in Fig. 4(b,c). When the inversion transformation is applied, the entire map of b_{mn} coefficients is reflected relative to the axis shown by red. Examining the obtained maps, we notice that the mode with k = 0 is antisymmetric, whereas the mode with $k = \pi$ is symmetric. Hence, the Zak phase $\gamma = \pi \mod 2\pi$, which proves the topological origin of the predicted edge state.

The same result for the Zak phase is obtained within the full model with parameters specified in Fig. 3(e) caption. Quite importantly, the proposed design can be implemented experimentally using existing transmon qubits with the typical resonance frequencies $f_0 = 4$ GHz, anharmonicity $U_0 = -100$ MHz and coupling strengths $j_1 = 170$ MHz and $j_2 = 29$ MHz.

V. DISCUSSION AND CONCLUSIONS

In conclusion, we have demonstrated that the twophoton topological states can be facilitated by the density-dependent coupling treated previously as a parasitic side effect. Such mechanism can be readily implemented by inserting auxiliary frequency-detuned resonators, which is feasible for existing architectures of qubit arrays.

Quite remarkably, the predicted edge state has an interaction-induced origin being absent in the singlephoton case and thus highlighting the potential of fewbody topological states.

We believe that our study thus bridges a gap between a series of theoretical proposals for interaction-induced topological states of entangled bosons and current fabrication capabilities of qubit arrays.

VI. ACKNOWLEDGMENTS

This work was supported by the Russian Science Foundation (Grant No. 20-72-10065). A.A.S. acknowledges partial support by Quantum Technology Centre, Faculty of Physics, Lomonosov Moscow State University. A.A.S. and M.A.G. acknowledge partial support by the Foundation for the Advancement of Theoretical Physics and Mathematics "Basis".

Appendix A: Derivation of the effective Hamiltonian with density-dependent coupling

In this Appendix, we discuss the derivation of the effective Hamiltonian for a pair of qubits coupled via the auxiliary frequency-detuned resonator employing the degenerate second-order perturbation theory [21] under the assumption $|\delta| \gg |j_1|$ and $|\delta| \gg |U_0|$.

First we derive the effective Hamiltonian for the pair of states $|1\rangle \equiv |N_L + 1, 0, N_R\rangle$ and $|3\rangle \equiv |N_L, 0, N_R + 1\rangle$ coupled via the intermediate state $|2\rangle \equiv |N_L, 1, N_R\rangle$. Note that we do not need to take into account other intermediate states since they do not provide any second-order corrections to the effective Hamiltonian.

Applying Bose-Hubbard model Eqs. (1)-(3), we recover the following elements of the full 3×3 Hamiltonian:

$$H_{11} = \omega_0 N + U_0 (N_L + 1) N_L + U_0 N_R (N_R - 1), \quad (A1)$$
$$H_{22} = \omega_0 (N_L + N_R) + \omega_a + U_0 N_L (N_L - 1)$$

$$= \omega_0 (N_L + N_R) + \omega_a + U_0 N_L (N_L - 1) + U_0 N_R (N_R - 1),$$
(A2)

$$H_{33} = \omega_0 N + U_0 N_L (N_L - 1) + U_0 (N_R + 1) N_R, \quad (A3)$$

$$H_{12} = H_{21} = -j_1 \sqrt{N_L + 1} \tag{A4}$$

$$H_{23} = H_{32} = -j_1 \sqrt{N_R + 1} \tag{A5}$$

$$H_{13} = H_{31} = 0 , \qquad (A6)$$

where $N = N_L + N_R + 1$. Next we exclude state $|2\rangle$ using the expression [21]:

$$H_{mm'}^{(\text{eff})} = H_{mm'} + \frac{1}{2} \sum_{s} H_{ms} H_{sm'} \times \left[\frac{1}{H_{mm} - H_{ss}} + \frac{1}{H_{m'm'} - H_{ss}} \right], \quad (A7)$$

where index s labels the intermediate states and offdiagonal elements of the Hamiltonian are treated as a perturbation. With such an approach, we derive:

$$H_{LL} = \hat{H}_{11}^{(\text{eff})} = H_{11} + \frac{|H_{12}|^2}{H_{11} - H_{22}}$$

= $\omega_0 N + U_0 (N_L + 1) N_L$
+ $U_0 N_R (N_R - 1) - \frac{j_1^2 (N_L + 1)}{\delta - 2U_0 N_L}$, (A8)

$$H_{RR} = \hat{H}_{33}^{(\text{eff})} = H_{33} + \frac{|H_{23}|}{H_{33} - H_{22}}$$

= $\omega_0 N + U_0 N_L (N_L - 1)$
+ $U_0 (N_R + 1) N_R - \frac{j_1^2 (N_R + 1)}{\delta - 2U_0 N_R}$, (A9)

$$H_{LR} = H_{RL} = \hat{H}_{13}^{(\text{eff})} = \hat{H}_{31}^{(\text{eff})}$$
$$= \frac{H_{12}H_{23}}{2} \left[\frac{1}{H_{11} - H_{22}} + \frac{1}{H_{33} - H_{22}} \right] (A10)$$

$$= -J^{(en)} \sqrt{(N_L + 1)(N_R + 1)}, \qquad (A11)$$
(eff) $= j_1^2 \begin{pmatrix} 1 & 1 \\ 1 & 1 \end{pmatrix} \qquad (A12)$

$$J^{(\text{eff})} = \frac{J_1}{2} \left(\frac{1}{\delta - 2U_0 N_L} + \frac{1}{\delta - 2U_0 N_R} \right) . \quad (A12)$$

To capture the two-photon physics of two qubits coupled via the auxiliary resonator, we consider the set of all possible two-photon states $|2,0,0\rangle$, $|1,1,0\rangle$, $|1,0,1\rangle$, $|0,2,0\rangle$ $|0,1,1\rangle$ and $|0,0,2\rangle$. In such basis, the Hamiltonian is presented as 6×6 matrix:

 $\hat{\boldsymbol{U}}$

Next, we exclude the states 2, 4 and 5 using the degenerate perturbation theory. This yields 3×3 matrix having the same structure as Eq. (12). Comparing these two versions of the same Hamiltonian, we immediately identify ω , U and T given by Eqs. (13)-(15) in the main text.

Appendix B: Evaluation of the Zak phase

In this section, we discuss the calculation of the Zak phase for inversion-symmetric one-dimensional system performing our analysis in close analogy with Ref. [31].

Consider an inversion-symmetric system with the periodic part of the wave function $|u_k\rangle$. To evaluate the Zak phase, we generally need to construct Berry connection

$$A(k) = i \left\langle u_k \left| \frac{\partial u_k}{\partial k} \right\rangle \tag{B1}$$

and then calculate the integral

$$\gamma = \int_{-\pi}^{\pi} A(k) \, dk \,. \tag{B2}$$

For complex systems, neither explicit form of $|u_k\rangle$, nor its k-derivative are known which makes the calculation of the integral Eq. (B2) cumbersome.

However, this calculation can be considerably simplified for the case of inversion-symmetric system. Inversion symmetry implies that

$$\hat{P} |u_k\rangle = e^{i\alpha(k)} |u_{-k}\rangle , \qquad (B3)$$

where \hat{P} is a unitary operator describing the inversion, which does not depend on k, and α is a phase which generally depends on k.

Double application of inversion should yield the original vector $|u_k\rangle$. On the other hand,

$$\hat{P}^2 |u_k\rangle = e^{i\alpha(k)} \hat{P} |u_{-k}\rangle = e^{i[\alpha(k) + \alpha(-k)]} |u_k\rangle .$$
(B4)

Hence,

$$\alpha(-k) + \alpha(k) = 0 \mod 2\pi \,. \tag{B5}$$

- ¹ M. Hafezi, S. Mittal, J. Fan, A. Migdall, and J. M. Taylor, Imaging topological edge states in silicon photonics, Nat. Photonics 7, 1001 (2013).
- ² S. Mittal, E. A. Goldschmidt, and M. Hafezi, A topological source of quantum light, Nature 561, 502 (2018).
- ³ A. Blanco-Redondo, B. Bell, D. Oren, B. J. Eggleton, and M. Segev, Topological protection of biphoton states, Science **362**, 568 (2018).
- ⁴ M. Wang, C. Doyle, B. Bell, M. J. Collins, E. Magi, B. J. Eggleton, M. Segev, and A. Blanco-Redondo, Topologically protected entangled photonic states, Nanophotonics 8, 1327 (2019).
- ⁵ J.-L. Tambasco, G. Corrielli, R. J. Chapman, A. Crespi, O. Zilberberg, R. Osellame, and A. Peruzzo, Quantum interference of topological states of light, Sci. Adv. 4, eaat3187 (2018).
- ⁶ Y. Wang, Y.-H. Lu, J. Gao, K. Sun, Z.-Q. Jiao, H. Tang, and X.-M. Jin, Quantum Topological Boundary States in Quasi-Crystals, Adv. Mater. **31**, 1905624 (2019).
- ⁷ Y. Wang, X.-L. Pang, Y.-H. Lu, J. Gao, Y.-J. Chang, L.-F. Qiao, Z.-Q. Jiao, H. Tang, and X.-M. Jin, Topological protection of two-photon quantum correlation on a photonic chip, Optica 6, 955 (2019).
- ⁸ Y. Wang, Y.-H. Lu, J. Gao, R.-J. Ren, Y.-J. Chang, Z.-Q. Jiao, Z.-Y. Zhang, and X.-M. Jin, Topologically protected quantum entanglement (2019), arXiv:1903.03015 [quant-ph].
- ⁹ A. Blanco-Redondo, Topological Nanophotonics: Toward Robust Quantum Circuits, Proceedings of the IEEE **108**, 837 (2020).

Now, making use of the property Eq. (B3), we establish the link between A(-k) and A(k)

$$\frac{\partial u_{-k}}{\partial (-k)} \right\rangle = i \frac{\partial \alpha}{\partial k} |u_{-k}\rangle - e^{-i\alpha(k)} \hat{P} \left| \frac{\partial u_k}{\partial k} \right\rangle , \quad (B6)$$

and calculate

$$A(-k) \equiv i \left\langle u_{-k} \left| \frac{\partial u_{-k}}{\partial (-k)} \right\rangle = -\frac{\partial \alpha}{\partial k} - A(k) .$$
 (B7)

Using Eq. (B7), we rewrite the expression for the Zak phase in the form:

$$\gamma = -\int_{0}^{\pi} \frac{\partial \alpha(k)}{\partial k} dk = \alpha(0) - \alpha(\pi) , \qquad (B8)$$

where phase α describes the behavior of the wave function under inversion. Note that in order to calculate the Zak phase one neither needs to know the behavior of $|u_k\rangle$ in the entire Brillouin zone nor its explicit expression. The only crucial ingredient is the behavior of the wave function under inversion in two time-reversal-invariant points: k = 0 and $k = \pi$. This recipe can be easily applied to calculate the Zak phase for the variety of systems including those studied above.

- ¹⁰ F. Arute, K. Arya, R. Babbush, D. Bacon, J. C. Bardin, R. Barends, R. Biswas, S. Boixo, F. G. S. L. Brandao, D. A. Buell, *et al.*, Quantum supremacy using a programmable superconducting processor, Nature **574**, 505 (2019).
- ¹¹ S. McArdle, S. Endo, A. Aspuru-Guzik, S. C. Benjamin, and X. Yuan, Quantum computational chemistry, Rev. Mod. Phys. **92**, 015003 (2020).
- ¹² M. Kjaergaard, M. E. Schwartz, J. Braumuller, P. Krantz, J. I.-J. Wang, S. Gustavsson, and W. D. Oliver, Superconducting Qubits: Current State of Play, Annu. Rev. Condens. Matter Phys. **11**, 369 (2020).
- ¹³ J. Koch, T. M. Yu, J. Gambetta, A. A. Houck, D. I. Schuster, J. Majer, A. Blais, M. H. Devoret, S. M. Girvin, and R. J. Schoelkopf, Charge-insensitive qubit design derived from the Cooper pair box, Phys. Rev. A **76**, 042319 (2007).
- ¹⁴ P. Roushan, C. Neill, A. Megrant, Y. Chen, R. Babbush, R. Barends, B. Campbell, Z. Chen, B. Chiaro, A. Dunsworth, *et al.*, Chiral ground-state currents of interacting photons in a synthetic magnetic field, Nat. Phys. **13**, 146 (2016).
- ¹⁵ P. Roushan, C. Neill, J. Tangpanitanon, V. M. Bastidas, A. Megrant, R. Barends, Y. Chen, Z. Chen, B. Chiaro, A. Dunsworth, *et al.*, Spectroscopic signatures of localization with interacting photons in superconducting qubits, Science **358**, 1175 (2017).
- ¹⁶ W. Cai, J. Han, F. Mei, Y. Xu, Y. Ma, X. Li, H. Wang, Y. Song, Z.-Y. Xue, Z. qi Yin, S. Jia, and L. Sun, Observation of topological magnon insulator states in a superconducting circuit, Phys. Rev. Lett. **123**, 080501 (2019).
- ¹⁷ I. S. Besedin, M. A. Gorlach, N. N. Abramov, I. Tsitsilin,

I. N. Moskalenko, A. A. Dobronosova, D. O. Moskalev, A. R. Matanin, N. S. Smirnov, I. A. Rodionov, A. N. Poddubny, and A. V. Ustinov, Topological photon pairs in a superconducting quantum metamaterial, (2020), arXiv:2006.12794 [cond-mat.mes-hall].

- ¹⁸ M. Kounalakis, C. Dickel, A. Bruno, N. K. Langford, and G. A. Steele, Tuneable hopping and nonlinear cross-Kerr interactions in a high-coherence superconducting circuit, npj Quantum Inf. 4, 38 (2018).
- ¹⁹ J. Jin, D. Rossini, R. Fazio, M. Leib, and M. J. Hartmann, photon solid phases in driven arrays of nonlinearly coupled cavities, Phys. Rev. Lett. **110**, 163605 (2013).
- ²⁰ M. C. Collodo, A. Potočnik, S. Gasparinetti, J.-C. Besse, M. Pechal, M. Sameti, M. J. Hartmann, A. Wallraff, and C. Eichler, Observation of the Crossover from Photon Ordering to Delocalization in Tunably Coupled Resonators, Phys. Rev. Lett. **122**, 183601 (2019).
- ²¹ G. L. Bir and G. E. Pikus, Symmetry and straininduced effects in semiconductors (Keter Publishing House, Jerusalem, 1974).
- ²² D. C. Mattis, The few-body problem on a lattice, Rev. Mod. Phys. 58, 361 (1986).
- ²³ K. Winkler, G. Thalhammer, F. Lang, R. Grimm, J. H. Denschlag, A. J. Daley, A. Kantian, H. P. Buchler, and P. Zoller, Repulsively bound atom pairs in an optical lattice, Nature **441**, 853 (2006).

- ²⁴ M. Valiente and D. Petrosyan, Two-particle states in the Hubbard model, J. Phys. B **41**, 161002 (2008).
- ²⁵ M. Di Liberto, A. Recati, I. Carusotto, and C. Menotti, Two-body physics in the Su-Schrieffer-Heeger model, Phys. Rev. A **94**, 062704 (2016).
- ²⁶ M. Bello, C. E. Creffield, and G. Platero, Sublattice dynamics and quantum state transfer of doublons in twodimensional lattices, Phys. Rev. B **95**, 094303 (2017).
- ²⁷ Z. Yan, Y.-R. Zhang, M. Gong, Y. Wu, Y. Zheng, S. Li, C. Wang, F. Liang, J. Lin, Y. Xu, *et al.*, Strongly correlated quantum walks with a 12-qubit superconducting processor, Science **364**, 753 (2019).
- ²⁸ Y. Ye, Z.-Y. Ge, Y. Wu, S. Wang, M. Gong, Y.-R. Zhang, Q. Zhu, R. Yang, S. Li, F. Liang, *et al.*, Propagation and Localization of Collective Excitations on a 24-Qubit Superconducting Processor, Phys. Rev. Lett. **123**, 050502 (2019).
- ²⁹ M. A. Gorlach and A. N. Poddubny, Topological edge states of bound photon pairs, Phys. Rev. A **95**, 053866 (2017).
- ³⁰ A. A. Stepanenko and M. A. Gorlach, Interactioninduced topological states of photon pairs, (2020), arXiv:2003.09277 [cond-mat.mes-hall].
- ³¹ T. L. Hughes, E. Prodan, and B. A. Bernevig, Inversionsymmetric topological insulators, Phys. Rev. B 83, 245132 (2011).