Reduction of contaminants originating from primary beam by improving the beam stoppers in GARIS-II

S. Kimura^{a,*}, D. Kaji^a, Y. Ito^{b,a}, H. Miyatake^c, K. Morimoto^a, P. Schury^c, M. Wada^c

^aNishina Center for Accelerator Based Science, RIKEN, Wako, 351-0198, Japan

^bAdvanced Science Research Center, Japan Atomic Energy Agency, Tokai, Ibaraki 319-1195, Japan

^c Wako Nuclear Science Center (WNSC), Institute of Particle and Nuclear Studies (IPNS),

High Energy Accelerator Research Organization(KEK). Wako, 351-0198, Japan

Two independent beam stoppers have been developed for improving the beam separation of the gas-filled recoil ion separator GARIS-II. Performance of these supplemental beam stoppers was investigated by using the ²⁰⁸Pb (¹⁸O, 3n) ²²³Th reaction. A160-fold enhancement of the signal-to-noise ratio at the GARIS-II focal plane was observed.

Keywords: Gas-filled recoil ion separator; GARIS-II; Beam separation; Fusion-evaporation reaction; beam stopper

cancel out the large velocity dispersions of fusion-evaporation

Abstract Two independent beam stoppers have been developed for separator GARIS-II. Performance of these supplemental b 2^{223} Th reaction. A160-fold enhancement of the signal-to-noi *Keywords:* Gas-filled recoil ion separator; GARIS-II; Bear *PACS:* 29.30.Aj Gas-filled recoil separators are a powerful tool for col-lecting superheavy nuclei (SHN) due to their capacity to cancel out the large velocity dispersions of fusion-evaporation reaction products; they have been implemented at several facilities [1, 2, 3, 4]. At the RIKEN Nishina Center for Accelerator-Based Science, two gas-filled recoil ion sepa-rators, GARIS [5] and GARIS-II [6], have been used in the study of production and decay properties of SHN and the nuclear chemistry. In order to measure the masses of SHN, an experimen-tal campaign called SHE-mass-I, wherein GARIS-II was coupled with a multi-reflection time-of-flight mass spec-trograph (MRTOF-MS) [7], has been initiated. Precise masses of neutron-deficient isotopes from Bi (*Z* = 83) to Ac (*Z* = 89) [8, 9] as well as isotopes from Es (*Z* = 99) to No (*Z* = 102) [10] have already been measured success-fully. SHE-mass-I requires the energetic beams from GARIS-II to be converted to low-energy beams before mass analy-ses with the MRTOF-MS. This is accomplished via a cryo-genic gas-cell (GC) and an ion transport system that in-cludes a multiple ion trap suite [8]. Due to space charge effects, the ion extraction efficiency of the GC would be reduced as the incoming beam rate increases [11]. A wide range of fusion evaporation reactions, with the primary beam intensity exceeding 2 $p\mu A$ in some cases, have been used to produce exotic isotopes for the SHE-mass-I project. In several cases, unwanted particles with non-negligible inused to produce exotic isotopes for the SHE-mass-I project. In several cases, unwanted particles with non-negligible intensities were observed to reach the GARIS-II focal plane, possibly be reducing the system efficiency and even posing a risk of damage to the GC. Thus an enhancement in the

*Corresponding author

suppression of unwanted particles was required. A study of background reduction with a beam stopper on a nearly symmetric reaction has been reported in [12]. We report here on the development of such an improved suppression system and evaluation of its performance with an asymmetric reaction.

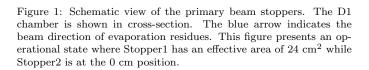
The primary beam and the evaporation residues (EVRs) differ in terms of their behavior in GARIS-II based on their $B\rho$ -values and angular distributions immediately after recoiling out the target. Even though their $B\rho$ -values are generally similar to each other, as discussed above, although there remains a capability to separate them by the small differences of their trajectories at the exit of the first dipole (D1) of GARIS-II. EVRs have large angular distributions compared to the primary beam, due mainly to multiple scatterings in the target materials and recoils

> Stopper2

Movable

Rotatable

Stopper1



Email address: sota.kimura@riken.jp (S. Kimura)

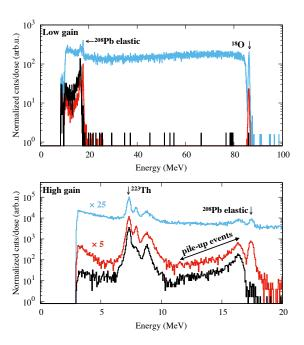


Figure 2: Energy spectra measured by the silicon detector array, (Blue line) with neither both stoppers nor primary beam chopping, (Black line) with primary beam chopping and without both stoppers, and (Red line) with both stoppers but without primary beam chopping, respectively.

of evaporated light-particles in de-excitation processes. As such, primary beam and EVRs could be separated by utilizing the differences in their angular distributions.

For separating the primary beams and the EvRs, two water-cooled primary beam stoppers, "Stopper1" and "Stopper2", were designed and installed in the D1 chamber of GARIS-II as shown in Fig. 1. Stopper1, installed at the entrance of the D1 chamber, consisted of a copper plate of 8 cm width and 3 cm height. It was possible to vary the effective area facing to the beam by rotating the structure. Stopper2, located near the D1 chamber exit, was made of a 40 cm wide and 6 cm high copper board mounted on a linear manipulator to change its position; tantalum fins on its surface to prevent scattering of impinging particles.

The performance of the stoppers were evaluated by using the $^{208}\mathrm{Pb}$ ($^{18}\mathrm{O},3\mathrm{n}$) $^{223}\mathrm{Th}$ reaction. A 4.84 MeV/u $^{18}\mathrm{O}^{5+}$ beam with average intensity of 16 pnA was provided by the RIKEN linear accelerator RILAC. The $^{208}\mathrm{Pb}$ target segments were prepared by evaporation onto 60 $\mu\mathrm{g/cm^2}$ carbon backings until an average thickness of 450 $\mu\mathrm{g/cm^2}$ was achieved. The target segments were mounted on a 30 cm diameter target wheel [13] that was nominally rotated at 2000 rpm during irradiation.

An array of silicon detectors (HAMAMATSU S3204-09), arranged in a 3×5 pattern, was employed to count both the incoming ²²³Th and contaminants reaching the GARIS-II focal plane. Signals from the detector array were processed with both high- and low-gain circuits. The primary beam was chopped to measure the α -decay from ²²³Th under low-background conditions. The beam chop-

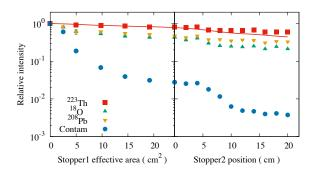


Figure 3: Dependencies of the counting rates on the Stopper1 effective area (left) and on the Stopper2 position (right). Size of the all error bars are smaller than the points. Red line represents the result of 223 Th transport simulations.

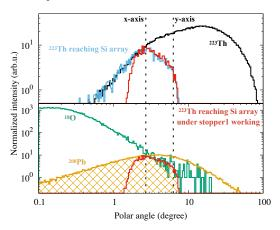


Figure 4: Simulated polar angle distributions of emitted particles right after the target. (Upper panel, black line) Simulated result of 223 Th without gate. (Upper panel, blue line) 223 Th result gated with a condition that reaching the silicon detector array installed at the GARIS-II focal plane. (Upper and lower panels, red lines) Same gate as the blue line, but simulated result under the assumption that stopper1 fully works. (Lower panel, green line) Simulated result of 18 O. (Lower panel, orange line) Result of 208 Pb assuming zero-degree recoil. (Dotted lines) GARIS-II acceptance of x- and y-axis. See the text for the details of simulations.

ping sequence was chosen to be 0.2 s beam-on and 0.2 s beam-off. Energy spectra measured by both high- and low-gain circuits are shows in Fig 2. The high-gained data were used for counting the ²²³Th events, where the intensities were evaluated with Gaussian distribution . The intensities of the contaminants were obtained from integration of the low-gain data down to 17 MeV, which is a border between the ²⁰⁸Pb elastic events and the pile-up events of fast decay of ²²³Th's granddaughter ²¹⁵Rn ($t_{1/2} = 2.3 \ \mu$ s). Because of this ambiguity, low energy contaminant events are not included in the present analysis. Counts of ¹⁸O beam and ²⁰⁸Pb elastic events investigated with Gaussian distributions for the low- and high-gained data, respectively.

Due to relatively long mean-free-path as longer than 10 m, sizable fraction of $^{18}\mathrm{O}^{4+}$ ion could be survived through the flight path of the D1 chamber and directly transported to the GARIS-II focal plane, since the $B\rho$ -value is close

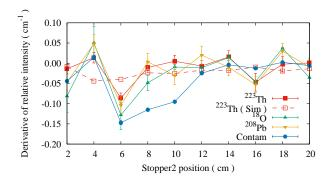


Figure 5: Derivatives of the relative intensities (as shown in Fig. 3) respecting to the Stopper2 position. To calculate the derivative, the relative intensity was set to 1 at Stopper2 position equals 0 cm. Red open box and dashed line show the simulated result of 223 Th.

to the ²²³Th: $B\rho ({}^{18}O(q = +4)) / B\rho ({}^{223}Th(\bar{q} = +3.4)) =$ 0.985. Besides this, a multi-scattering process with the filling gas could be considered as the reason of direct transportation of primary beam. An intensity ratio of the contaminants to the ²²³Th was around 20 without either stopper. As the Stopper1 effective area began to increase, the intensity of the contaminants rapidly decreased: in contrast, the ²²³Th counting rate varied only gradually (left panel of Fig. 3). As a result, we could suppress $\sim 97\%$ of the contaminants by using Stopper1, while $\sim 80\%$ of ²²³Th was successfully transported. The same measurements were conducted by changing the Stopper2 position as shown in the right panel of Fig. 3. When measuring the Stopper2 performance, the Stopper1 effective area was set to its maximum value of 24 cm^2 . The Stopper2 measurement shows results similar to those obtained with Stopper1. Thus, in the end, we can improve the signal-to-noise ratio by a factor of ~ 160 by using both stoppers.

Red line shown in Fig. 3 indicates the simulated result of ²²³Th transport in GARIS-II based on Geant4 [14], including consideration of recoils of evaporated particles in the de-excitation process, charge exchange processes between the GARIS-II buffer gas and ions, scatterings by materials including the buffer gas, and the GARIS-II geometrical conditions including both the stoppers and other relevant devices. The simulation reproduces the trend of reduction of ²²³Th transmission efficiency by the use of Stopper1. Figure 4 shows the simulated polar angular distributions of emitted particles right after the target. This indicates that ²²³Th events only having limited scattering angle can reach the GARIS-II focal plane. The reduction rate of ²⁰⁸Pb elastic events by Stopper1 can be explained via Fig. 4. Assuming that the ²⁰⁸Pb events reaching the GARIS-II focal plane have the same angular distribution as the ²²³Th events, the reduction rate can be represented by a ratio of the area surrounded by the red line to the orange-colored mesh area and is found to be 45%. This value is consistent with the experimental value of 47.3(2.4)%. But, in contrast with this, the reduction rate of ¹⁸O cannot be explained in the same way.

The reason for this is incompletely understood and further investigation is necessary.

Figure. 5 shows the reduction trend of each component as changing the Stopper2 position to increase its effect. Their behavior should be affected to position distribution near the D1 exit. Non uniform reduction trends indicate that the position distributions of relevant components would have elliptical structures which reflect ion loss by the Stopper1. As indicating Fig. 5, the continuous component has the wider position distribution comparing with others. This can be understood as follows: assuming that the continuous component consists of beam-like particles and have significant long mean-free-path of charge exchange reaction to ignore the charge state equilibration, their trajectories spread in the D1 magnet due to the wide kinetic energy distribution. For ²²³Th, its position distribution is localized because of its charge state reaches equilibrium state and it has narrow $B\rho$ -value width. Same argument would valid for the case of ²⁰⁸Pb. As same as the continuous component, ¹⁸O beam has long mean-free-path of charge exchange reaction but has the certain kinetic energy. Then ¹⁸O beam component has localized position distribution at the D1 exit.

The contaminant events can be sorted into two categories: peaks and continuous as indicated in Fig 2. Both stoppers mainly reduce the continuous component. For the production mechanisms of the continuous component having wide energy range, some mechanisms such as multiple elastic and quasi-elastic scatterings with the target and any materials, *i.e.* vacuum chamber inner wall, can be considered. But it is difficult to identify the origin of the continuous component based the information of energy spectra only. Thus further investigations are necessary to understand the origin of the contaminants and achieve a maximal low background environment at the GARIS-II focal plane.

In order to improve the signal-to-noise ratio at the GARIS-II focal plane, two independent beam stoppers have been developed. Performance evaluations of the beam stoppers were performed by using the ²⁰⁸Pb (¹⁸O, 3n) ²²³Th reaction. This study indicates a 160-fold enhancement of the signal-to-noise ratio at the GARIS-II focal plane has been achieved for the asymmetric reaction, ²⁰⁸Pb (¹⁸O, 3n) ²²³Th, by using the beam stoppers. We demonstrate that a simple mechanism can drastically reduce the contaminants at the GARIS-II focal plane while maintaining the intensity of the desired fusion-evaporation reaction products. An initial application of the beam stoppers is reported in [15].

We would like to express our sincere gratitude to the RIKEN Nishina Center for Accelerator-Based Science and the Center for Nuclear Science at the University of Tokyo for their support of the present measurements. This study was supported by the Japan Society for the Promotion of Science KAKENHI, Grant Number 24224008, 15H02096, 15K05116, and 17H06090.

References

- K. Subotic, Y. Oganessian, V. Utyonkov, Y. Lobanov, F. Abdullin, A. Polyakov, Y. Tsyganov, O. Ivanov, Evaporation residue collection efficiencies and position spectra of the dubna gas-filled recoil separator, Nuclear Instruments and Methods in Physics Research Section A: Accelerators, Spectrometers, Detectors and Associated Equipment 481 (1) (2002) 71 - 80. doi:http://dx.doi.org/10.1016/S0168-9002(01)01367-5. URL http://www.sciencedirect.com/science/article/pii/ S0168900201013675
- K. Gregorich, Simulation of recoil trajectories in gas-filled magnetic separators, Nuclear Instruments and Methods in Physics Research Section A: Accelerators, Spectrometers, Detectors and Associated Equipment 711 (2013) 47 59. doi:https://doi.org/10.1016/j.nima.2013.01.020.
 URL http://www.sciencedirect.com/science/article/pii/

URL http://www.sciencedirect.com/science/article/pii/ S0168900213000673

[3] J. M. Gates, C. E. Düllmann, M. Schädel, A. Yakushev, A. Türler, K. Eberhardt, J. V. Kratz, D. Ackermann, L.-L. Andersson, M. Block, W. Brüchle, J. Dvorak, H. G. Essel, P. A. Ellison, J. Even, U. Forsberg, J. Gellanki, A. Gorshkov, R. Graeger, K. E. Gregorich, W. Hartmann, R.-D. Herzberg, F. P. Heßberger, D. Hild, A. Hübner, E. Jäger, J. Khuyagbaatar, B. Kindler, J. Krier, N. Kurz, S. Lahiri, D. Liebe, B. Lommel, M. Maiti, H. Nitsche, J. P. Omtvedt, E. Parr, D. Rudolph, J. Runke, H. Schaffner, B. Schausten, E. Schimpf, A. Semchenkov, J. Steiner, P. Thörle-Pospiech, J. Uusitalo, M. Wegrzecki, N. Wiehl, First superheavy element experiments at the gsi recoil separator tasca: The production and decay of element 114 in the ²⁴⁴Pu(⁴⁸Ca,3-4n) reaction, Phys. Rev. C 83 (2011) 054618. doi:10.1103/PhysRevC.83.054618.

URL https://link.aps.org/doi/10.1103/PhysRevC.83. 054618

[4] M. Leino, J. Äystö, T. Enqvist, P. Heikkinen, A. Jokinen, M. Nurmia, A. Ostrowski, W. Trzaska, J. Uusitalo, K. Eskola, P. Armbruster, V. Ninov, Gas-filled recoil separator for studies of heavy elements, Nuclear Instruments and Methods in Physics Research Section B: Beam Interactions with Materials and Atoms 99 (1) (1995) 653 – 656, application of Accelerators in Research and Industry '94. doi:https://doi.org/10.1016/ 0168-583X(94)00573-7.

URL http://www.sciencedirect.com/science/article/pii/ 0168583X94005737

- [5] K. Morita, A. Yoshida, T. Inamura, M. Koizumi, T. Nomura, M. Fujioka, T. Shinozuka, H. Miyatake, K. Sueki, H. Kudo, Y. Nagai, T. Toriyama, K. Yoshimura, Y. Hatsukawa, Riken isotope separator on-line garis/igisol, Nuclear Instruments and Methods in Physics Research Section B: Beam Interactions with Materials and Atoms 70 (1) (1992) 220 - 225. doi:https: //doi.org/10.1016/0168-583X(92)95935-K. URL http://www.sciencedirect.com/science/article/pii/ 0168583X9295935K
- [6] D. Kaji, K. Morimoto, N. Sato, A. Yoneda, K. Morita, Gas-filled recoil ion separator garis-ii, Nuclear Instruments and Methods in Physics Research Section B: Beam Interactions with Materials and Atoms 317, Part B (2013) 311 - 314. doi:http: //dx.doi.org/10.1016/j.nimb.2013.05.085. URL http://www.sciencedirect.com/science/article/pii/

Solfes583X13007039
[7] P. Schury, M. Wada, Y. Ito, F. Arai, S. Naimi, T. Sonoda,

- P. Schury, M. Wada, Y. Ito, F. Aral, S. Naimi, I. Sonoda, H. Wollnik, V. Shchepunov, C. Smorra, C. Yuan, A highresolution multi-reflection time-of-flight mass spectrograph for precision mass measurements at RIKEN/SLOWRI, Nuclear Instruments and Methods in Physics Research Section B: Beam Interactions with Materials and Atoms 335 (2014) 39 - 53. doi:http://dx.doi.org/10.1016/j.nimb.2014.05.016. URL http://www.sciencedirect.com/science/article/pii/ S0168583X1400559X
- [8] P. Schury, M. Wada, Y. Ito, D. Kaji, F. Arai, M. Mac-Cormick, I. Murray, H. Haba, S. Jeong, S. Kimura, H. Koura, H. Miyatake, K. Morimoto, K. Morita, A. Ozawa, M. Rosen-

busch, M. Reponen, P.-A. Söderström, A. Takamine, T. Tanaka, H. Wollnik, First online multireflection time-of-flight mass measurements of isobar chains produced by fusion-evaporation reactions: Toward identification of superheavy elements via mass spectroscopy, Phys. Rev. C 95 (2017) 011305. doi:10.1103/ PhysRevC.95.011305.

- URL http://link.aps.org/doi/10.1103/PhysRevC.95.011305
 [9] M. Rosenbusch, Y. Ito, P. Schury, M. Wada, D. Kaji, K. Morimoto, H. Haba, S. Kimura, H. Koura, M. MacCormick, H. Miyatake, J. Y. Moon, K. Morita, I. Murray, T. Niwase, A. Ozawa, M. Reponen, A. Takamine, T. Tanaka, H. Wollnik, New mass anchor points for neutron-deficient heavy nuclei from direct mass measurements of radium and actinium isotopes, Phys. Rev. C 97 (2018) 064306. doi:10.1103/PhysRevC.97.064306. URL https://link.aps.org/doi/10.1103/PhysRevC.97.064306
- [10] Y. Ito, P. Schury, M. Wada, F. Arai, H. Haba, Y. Hirayama, S. Ishizawa, D. Kaji, S. Kimura, H. Koura, M. MacCormick, H. Miyatake, J. Y. Moon, K. Morimoto, K. Morita, M. Mukai, I. Murray, T. Niwase, K. Okada, A. Ozawa, M. Rosenbusch, A. Takamine, T. Tanaka, Y. X. Watanabe, H. Wollnik, S. Yamaki, First direct mass measurements of nuclides around z = 100 with a multireflection time-of-flight mass spectrograph, Phys. Rev. Lett. 120 (2018) 152501. doi:10.1103/PhysRevLett. 120.152501.

URL https://link.aps.org/doi/10.1103/PhysRevLett.120. 152501

[11] A. Takamine, M. Wada, Y. Ishida, T. Nakamura, K. Okada, Y. Yamazaki, T. Kambara, Y. Kanai, T. M. Kojima, Y. Nakai, N. Oshima, A. Yoshida, T. Kubo, S. Ohtani, K. Noda, I. Katayama, P. Hostain, V. Varentsov, H. Wollnik, Spacecharge effects in the catcher gas cell of a rf ion guide, Review of Scientific Instruments 76 (10) (2005) 103503. doi:http: //dx.doi.org/10.1063/1.2090290. URL http://scitation.aip.org/content/aip/journal/rsi/

URL http://scitation.aip.org/content/aip/journal/rsi/ 76/10/10.1063/1.2090290

- [12] J. Sarén, J. Uusitalo, M. Leino, J. Sorri, Absolute transmission and separation properties of the gas-filled recoil separator ritu, Nuclear Instruments and Methods in Physics Research Section A: Accelerators, Spectrometers, Detectors and Associated Equipment 654 (1) (2011) 508 - 521. doi:http: //dx.doi.org/10.1016/j.nima.2011.06.068. URL http://www.sciencedirect.com/science/article/pii/ S0168900211011922
- [13] D. Kaji, K. Morimoto, Double-layered target and identification method of individual target correlated with evaporation residues, Nuclear Instruments and Methods in Physics Research Section A: Accelerators, Spectrometers, Detectors and Associated Equipment 792 (2015) 11 14. doi:http://doi.org/10.1016/j.nima.2015.04.042.
 URL http://www.sciencedirect.com/science/article/pii/

URL http://www.sciencedirect.com/science/article/pii/ S0168900215005306

- [14] S. Agostinelli, et al., Geant4—a simulation toolkit, Nuclear Instruments and Methods in Physics Research Section A: Accelerators, Spectrometers, Detectors and Associated Equipment 506 (3) (2003) 250 303. doi:https://doi.org/10.1016/S0168-9002(03)01368-8. URL http://www.sciencedirect.com/science/article/pii/S0168900203013688
- [15] S. Kimura, Y. Ito, D. Kaji, P. Schury, M. Wada, H. Haba, T. Hashimoto, Y. Hirayama, M. MacCormick, H. Miyatake, J. Moon, K. Morimoto, M. Mukai, I. Murray, A. Ozawa, M. Rosenbusch, H. Schatz, A. Takamine, T. Tanaka, Y. Watanabe, H. Wollnik, Atomic masses of intermediate-mass neutrondeficient nuclei with relative uncertainty down to 35-ppb via multireflection time-of-flight mass spectrograph, International Journal of Mass Spectrometry 430 (2018) 134 – 142. doi:https: //doi.org/10.1016/j.ijms.2018.05.001.

URL http://www.sciencedirect.com/science/article/pii/ S1387380617304220