CONDITIONAL SEPARABLE EFFECTS

MATS J. STENSRUD¹, JAMES M. ROBINS², AARON SARVET², ERIC J. TCHETGEN TCHETGEN³, JESSICA G. YOUNG^{2,4}

¹ Department of Mathematics, Ecole Polytechnique Fédérale de Lausanne, Switzerland

⁴ Department of Population Medicine, Harvard Medical School, USA

² Department of Epidemiology, Harvard T. H. Chan School of Public Health, USA

³ Department of Statistics, The Wharton School, University of Pennsylvania, USA

ABSTRACT. Researchers are often interested in treatment effects on outcomes that are only defined conditional on a post-treatment event status. For example, in a study of the effect of different cancer treatments on quality of life at end of follow-up, the quality of life of individuals who die during the study is undefined. In these settings, a naive contrast of outcomes conditional on the post-treatment variable is not an average causal effect, even in a randomized experiment. Therefore the effect in the principal stratum of those who would have the same value of the post-treatment variable regardless of treatment, such as the always survivors in a truncation by death setting, is often advocated for causal inference. While this principal stratum effect is a well defined causal contrast, it is often hard to justify that it is relevant to scientists, patients or policy makers, and it cannot be identified without relying on unfalsifiable assumptions. Here we formulate alternative estimands, the conditional separable effects, that have a natural causal interpretation under assumptions that can be falsified in a randomized experiment. A feature of the conditional separable effects is that the investigator must describe modified versions of the original treatment, motivated by subjectmatter knowledge. We provide identification results and introduce different estimators, including a doubly robust estimator derived from the nonparametric influence function. As an illustration, we estimate a conditional separable effect of chemotherapies on quality of life in patients with prostate cancer, using data from a randomized clinical trial.

1. INTRODUCTION

Many research questions involve treatment effects on outcomes that are only defined conditional on a post-treatment event status. For example, in a study of the effects of different cancer treatments on quality of life at end of follow-up, the quality of life of individuals who die during the study is undefined. Furthermore, some treatment effects are only of substantive interest conditional on a post-treatment event. In a study of the effect of a vaccine on viral load at end of follow-up, the viral load of individuals who never become infected is not of substantive interest (even though it is defined).

By design of a randomized trial, we can identify a counterfactual contrast of mean outcomes across treatment arms conditional on a post-treatment status (when there are no losses to follow-up). However, this contrast does not in general equal a causal effect when the treatment affects the post-treatment event. In this case, outcomes are being compared in different sets of individuals, and thus the comparison cannot be interpreted as a contrast of (counterfactual) outcomes in the same set of individuals under different treatment conditions. For example, when the cancer treatments affect survival, the subset of the population who would survive under one treatment will be different from the subset who would survive under the other treatment.

Selecting a meaningful definition of a causal effect in this setting is not straightforward. One option is to consider a so-called *controlled direct effect* [1], which quantifies the effect of the treatment on the outcome had we (somehow) eliminated post-treatment events that render the outcome undefined or not of substantive interest. However, such effects often do not quantify effects of interest to an investigator, policy maker, doctor or patient; for example, the utility of the effect of a cancer treatment on quality of life had we eliminated death, or the effect of a vaccine on viral load had we forced everyone to become infected, is not clear.

Given the limitations of the controlled direct effect, Robins [2] introduced the *principal stratum effects* in settings where the outcome of interest is only defined, or of substantive interest, conditional on a post-treatment event status; in particular, the causal effect in the subset of individuals who would have this event status, regardless of the treatment they were given. The name "principal stratum effect" is due to Frangakis and Rubin [3] who, in contrast to Robins's [2] more skeptical view, advocated strongly for the use of this estimand. Indeed, it has been argued that no other sensible causal estimand exists in this case [4, 5, 6]. However, principal

stratum effects also have several serious limitations [2, 7, 8, 9, 10, 11]. It is impossible to observe who comprises this subset of the population because it is defined by the event status in the same individual under different treatments. Further, this subset may not actually exist and, if it does exist, may constitute a highly unusual subset of the original population. Finally, identification of a principal stratum effect generally relies on assumptions that cannot be falsified in any real-world experiment.

Here we provide new definitions of causal effects for settings where the outcome is only defined or of substantive interest conditional on a particular post-treatment event status: the *conditional separable effects*. We give general conditions under which these effects can be identified along with various estimators. These estimands are inspired by Robins and Richardson's treatment decomposition in the context of mediation [10] and the (marginal) separable effects for competing events settings [12, 13]. However, the problem of identifying the conditional separable effects is non-trivially distinct from the problem of identifying their marginal counterparts, leading to distinct identifying functionals from those considered in this previous work. In turn, the estimation problem here is distinct and the estimators we develop do not overlap with those developed in this previous work.

Unlike principal stratum effects, the conditional separable effects rely only on assumptions that can be falsified in future real-world experiments. Among these is a simple isolation condition which ensures that (i) the conditional separable effects quantify meaningful direct effects of the treatment on the outcome in a particular subset of the population and (ii) the individuals comprising this subset can be identified.

Regardless of whether the isolation condition holds, we argue that critical thinking about this condition is essential when the outcome is undefined or not of substantive interest conditional on a post-treatment event status. In particular, we argue that, when it fails, it is not clear that a meaningful notion of this conditional effect exists. Finally, we show that, given isolation conditions, a conditional separable effect equals a principal stratum effect under an additional monotonicity condition.

The manuscript is organized as follows. In Section 2 we clarify the novel contribution of the manuscript. In Section 3 we describe the observed data structure. In Section 4, we review the interpretation and identification of conventional principal stratum effects. In Section 5, we define the conditional separable effects and discuss their interpretation under the isolation condition. In Section 6, we define a modified treatment assumption [13], allowing the conditional separable effects to explain mechanism of the original treatment under study. In Section 7 we discuss the need for the isolation condition and modified treatment assumption in order to define a meaningful effect of the original treatment on the outcome in this setting and give an example. In Section 8, we define conditions that are sufficient to identify the conditional separable effects with the observed data, provide an identification formula, and give new identification results for classical principal stratum estimands in the presence of time-varying common causes of the outcome of interest and the conditioning event. In Section 9, we describe different estimators of the conditional separable effect, including a doubly robust estimator based on the nonparametric influence function. In Section 10, we apply our results to understand the effect of different chemotherapies on quality of life in patients with prostate cancer. In Section 11, we end with a discussion.

2. Contribution of this work

We have previously considered *marginal* separable effects in competing events settings [12, 13]. Here, we introduce new causal estimands that are defined *conditional* on a post-treatment event, and that generalize beyond time-to-event outcomes. The conditions that we define for identification of the conditional separable effects lead to distinct identifying functionals from those for the marginal separable effects. Further, we show that these identifying functionals identify principal stratum effects under the additional assumption of monotonicity, extending the sparse existing literature on principal stratum effects in the presence of time-varying covariates [14]. Given the distinct identifying functionals, the estimators we develop here, which include a doubly robust estimator, do not overlap with those developed in the work by Stensrud et al [12, 13].

3. Observed Data

Consider a randomized experiment with n i.i.d. individuals who are assigned a binary treatment $A \in \{0, 1\}$ at baseline. Let $k \in \{0, \ldots, K + 1\}$ index equally spaced discrete time intervals, and $Y \equiv Y_{K+1}$ is the outcome of interest measured in K+1. Let D_{k+1} be an indicator of post-treatment event status by k+1, such that Y is only defined, or is only of substantial interest, when $D_{k+1} = 0, k \in \{0, \ldots, K\}$. For example, in our running example on cancer treatment and quality of life, D_{k+1} is an indicator of death by k + 1. In our other example on vaccination and viral load, D_{k+1} is an indicator of not becoming infected by k + 1.

Let L_0 denote a vector of pre-randomization (baseline) covariates, and L_k a vector of post-randomization (time-varying) covariates measured at k. We adopt the temporal convention $(L_0, A, \ldots, D_k, L_k, \ldots, D_{K+1}, Y)$, and this assumption does not restrict the distribution of observed data when we let the interval length become infinitesimally small. We use overbars (e.g. \overline{D}_{k+1}) to denote the history and underbars (e.g. \underline{D}_{k+1}) to denote the future of a random variable relative to k + 1, respectively. We assume that no subject is lost to follow-up throughout the main text but extend all results to settings with loss to follow-up (censoring) in Appendix

А.

4. Challenges in interpretation and identification of principal

STRATUM EFFECTS

For any individual in the study population, let Y^a and D^a_{k+1} , $k \in \{0, \ldots, K\}$, denote the counterfactual outcome of interest and the post-treatment event indicator by k + 1, respectively, had she been assigned to A = a. The following additive principal stratum effect

(1)
$$\mathbb{E}(Y^{a=1} - Y^{a=0} \mid D^{a=1}_{K+1} = D^{a=0}_{K+1} = 0)$$

is the effect of the treatment A on Y in the subset of individuals who would never experience the post-treatment event rendering Y undefined/not of interest under any level of treatment [3, 2]. Because the conditioning set in (1) is defined by outcomes under different counterfactual treatments, it is impossible to observe the individuals in this subset of the population [2], which clearly limits its practical relevance [7, 8, 9]. Further, we are not guaranteed that this unknown subset of the population exists and, if it does exist, it may constitute a highly unusual subset of the original study population.

Returning to our cancer treatment example, (1) is the effect of cancer treatment on quality of life at end of follow-up among those who would survive throughout the study regardless of what cancer treatment they received. This may be a highly unusual subgroup, particularly if a = 0 refers to no treatment. Similarly, in our vaccine example, (1) is the effect of receiving the vaccine on viral load at end of follow-up among those who would become infected regardless of whether they received the vaccine. For an effective vaccine, this subgroup may constitute a small and unusual segment of the original population (which, again, cannot be observed). In addition to these interpretational challenges, strong assumptions are required for identification of principal stratum effects like (1) [4, 2, 7, 15, 14], even in idealized settings with a randomly assigned point treatment, no loss to follow-up and no common causes of Y and D_1 as represented in the causal directed acyclic graph (DAG) [16] in Figure 1a. Throughout, we will use causal DAGs to represent underlying assumptions on how random variables in a particular study are generated (including counterfactual random variables below). Specifically our causal DAGs represent an underlying Finest Fully Randomized Causally Interpreted Structural Tree Graph (FFRCISTG) model (as fine as the data) [2, 17], which is a counterfactual causal model that predates and makes fewer assumptions than the perhaps more familiar non-parametric structural equation model with independent errors (NPSEM-IE) [10, 16, 17]. The absence of an arrow on a causal DAG will be used to represent the assumption that an individual-level causal effect is absent for every subject.

A causal DAG must minimally represent all common causes of any variable represented on the DAG. Therefore, Figure 1a represents a generally restrictive assumption on the study data generating process because it depicts no common causes (measured or unmeasured) of D_1 and Y, which cannot be guaranteed even in a perfectly executed trial. Only a handful of authors have considered identification of principal stratum effects when common causes of the conditioning event and the outcome of interest exist and may be affected by treatment [14]; this more realistic data generating assumption is represented in Figure 2a. Further, previously posed identification strategies for (1) have relied on unfalsifiable assumptions; that is, assumptions that can never be challenged in any plausible experiment.

In the sections that follow, we will introduce new counterfactual estimands that overcome these limitations of principal stratum effects. These estimands can in principle be identified by design in a future real-world experiment. Further, under a set of additional assumptions, that are falsifiable in such an experiment, these new estimands can be identified in a current experiment or observational study and capture a meaningful notion of treatment mechanism in an identified subset of the original study population. These assumptions are compatible with the existence of common causes (possibly affected by treatment) of the conditioning event and the outcome of interest. Finally, we show that under one additional assumption, these estimands happen to equal a principal stratum effect such as (1).

5. The Conditional Separable Effects

Following Robins et al [10, 11] in a mediation context and Stensrud et al [12, 13] in a competing event context, suppose a four-arm trial could be plausibly conducted such that, in place of assignment to one of the two values of A as in Section 3, individuals are jointly assigned values of two new treatments $A_Y \in \{0, 1\}$ and $A_D \in \{0, 1\}$. Let Y^{a_Y, a_D} and D^{a_Y, a_D}_{k+1} denote the counterfactual outcome of interest and the post-treatment event indicator by k+1, respectively, had an individual been assigned $A_Y = a_Y$ and $A_D = a_D$ for a_Y and a_D possible realizations of A_Y and A_D , respectively. We denote this four-arm trial by G. Consider the following condition relative to a causal DAG representing the assumed data generating mechanism under G,

(2) there are no causal paths from $A_Y(G)$ to $D_{k+1}(G)$, $k \in \{0, \ldots, K\}$,

where any node V(G) represented on the DAG denotes a random variable V under the treatment assignment in G. Like the causal DAG representing the data generating mechanism for the current study of Section 3 (e.g. Figure 1a), the causal DAG representing the mechanism for the future trial G (e.g. Figure 1b) relies on subject matter expertise/assumptions relative to the modified treatments A_Y and A_D . Condition (2) relates to the condition of A_Y partial isolation for time-to-event outcomes given in Stensrud et al [13], and therefore we will use the same terminology here.¹ However, the version of A_Y partial isolation we consider here (i.e. condition (2)) is defined relative to outcomes that may not be time-to-events. A_Y partial isolation is illustrated in the causal DAGs of Figure 1b and Figures 2b-c (with the index G suppressed in the latter and in subsequently presented causal DAGs under G to avoid clutter). By contrast, A_Y partial isolation fails in Figure 2d due to the path $A_Y(G) \rightarrow Z_1(G) \rightarrow D_2(G)$. In a causal DAG [16, 10], A_Y partial isolation (2) ensures that $D_{k+1}^{a_Y,a_D} = D_{k+1}^{a_D}, \forall a_Y, a_D \in \{0, 1\}$ and $\forall k \in \{0, \ldots, K\}$ where $D_{k+1}^{a_D}$ denotes the counterfactual value of the post-treatment event indicator by k + 1, had an individual been assigned $A_D = a_D$ and the natural value of A_Y [17]. In other words, A_Y partial isolation ensures that the treatment A_Y does not directly or indirectly affect the post-treatment event by any k + 1. Importantly, A_Y partial isolation is a falsifiable assumption. For example, we can observe in the future 4-arm trial G whether

$$E[D_{k+1}(G) \mid A_Y(G) = 1, A_D(G) = a_D] = E[D_{k+1}(G) \mid A_Y(G) = 0, A_D(G) = a_D], k = 0, \dots, K,$$

and $a_D = \{0, 1\}$, with failure of this equality falsifying A_Y partial isolation.

The relation between A_Y partial isolation in a causal DAG representing an underlying FFRCISTG model and the equality $D_{k+1}^{a_Y,a_D} = D_{k+1}^{a_D}$ can be more explicitly seen by minimal counterfactual labelling in a Single World Intervention Graph (SWIG),

¹In the mediation context, Robins and Richardson [10, Section 6.1] provided (using different nomenclature) examples of A_Y partial isolation (their Figure 6a) and the related conditions A_D partial isolation (their Fig 6.b) and full isolation (their Figure 4) (see also Stensrud [13] and Section 7.2 in this article). Robins and Richardson showed identification of the marginal distribution of Y^{a_D,a_Y} , for $a_D \neq a_Y$, under the assumptions that A was randomly assigned and (5) held. However they showed the identifying formulas depended on whether the true causal DAG satisfied A_Y versus A_D partial isolation. In contrast to the current paper Robins and Richardson [10, Section 6.1] did not consider interpretation and identification of conditional effects.

which explicitly depicts counterfactual variables [17]. For example, Figure 3a depicts a SWIG that is a transformation of the causal DAG in Figure 2c, consistent with A_Y partial isolation, under an intervention that sets A_Y to a_Y and A_D to a_D . Minimal labelling allows removal of the a_Y superscript on the counterfactual values under intervention of both Z_1 and D_2 . By contrast, minimal labelling does not allow removal of this a_Y superscript in Figure 3b which is a corresponding transformation of the causal DAG in 2d consistent with failure of A_Y partial isolation.

Under A_Y partial isolation, the following counterfactual contrast

(3)
$$\mathbb{E}(Y^{a_Y=1,a_D} - Y^{a_Y=0,a_D} \mid D^{a_D}_{K+1} = 0)$$

is the average causal effect of the treatment A_Y on Y when all individuals are assigned $A_D = a_D$, in the subset of individuals who do not experience the posttreatment event under $A_D = a_D$, regardless of the value of A_Y they are assigned. Thus, under A_Y partial isolation this subset of individuals can be directly observed in a study that assigns A_Y and A_D as simply the subset of individuals who do not experience the post-treatment event among all those receiving $A_D = a_D$. This is in contrast to the unobservable subset of individuals who define the principal stratum effect (1). We refer to (3) as the *conditional separable effect* evaluated at $a_D \in \{0, 1\}$. We take the assumption of A_Y partial isolation as given throughout the remainder of this manuscript, unless otherwise stated. In Section 7 we will argue that this assumption is required to meaningfully define an effect of A on Yconditional on $\overline{D}_{K+1} = 0$.

In Section 7.1, we discuss two future treatments A_Y and A_D consistent with the assumption of A_Y partial isolation (2) in the cancer and quality of life example. Provided that these treatments are defined such that they can plausibly be developed and assigned in a future trial G, the conditional separable effect evaluated at $A_D = a_D$ is identified by design in that trial and trivially estimated by the mean difference in outcomes in the arm assigned $A_Y = 1$ and $A_D = a_D$ versus $A_Y = 0$ and $A_D = a_D$, among all those in these two arms not experiencing the post-treatment event.

6. The Modified Treatment Assumption

We now give conditions under which the conditional separable effects provide an explanation of the mechanism by which the original treatment A affects Y. Consider two studies: the current study where A is randomly assigned and a future study where A_Y and A_D are jointly assigned. Following Stensrud et al [13, Appendix A], for two variables M_Y and M_D , suppose that the following conditions hold in these two studies:

All effects of A, A_Y and A_D on Y and $D_k, k \in \{0, \ldots, K\}$, are intersected by M_Y and M_D , respectively, and

(4)
$$M_Y^{a_Y=a,a_D} = M_Y^a$$
 for $a_D \in \{0,1\},$
 $M_D^{a_Y,a_D=a} = M_D^a$ for $a_Y \in \{0,1\}.$

We refer to (4) as the modified treatment assumption. It follows from (4) that jointly assigning A_Y and A_D to the same value *a* leads to exactly the same values of *Y* and $D_{k+1}, k \in \{0, ..., K\}$ as assigning *A* to *a*. Robins and Richardson [10] introduced a decomposition assumption that is covered by our modified treatment assumption (4): let the treatments A_Y and A_D constitute a decomposition of *A* such that *A* exerts all its effects on *Y* and \overline{D}_{K+1} through A_Y and A_D , and the following determinism holds in the current study,

Their decomposition assumption is a special case of (4) by defining $A_Y \equiv M_Y$ and $A_D \equiv M_D$. We can consider an example where (4) holds but not their decomposition assumption. Suppose that an old chemotherapeutic treatment (A = 1) has an unpleasant side-effect that reduces quality of life compared to no treatment (A = 0): it causes nausea by binding to certain (neurokinin 1) receptors in the brain. However, a modified version of this treatment $(A_Y = 0, A_D = 1)$ can be created, where the chemical structure of the old treatment is slightly changed such that it no longer binds to the receptors in the brain $(M_Y^{a_Y=0,a_D=1} = M_Y^{a=0})$, but still exerts the cytotoxic effects on cancer cells and thus reduces mortality $(M_D^{a_Y=0,a_D=1} = M_D^{a=1})$. Suppose that the new drug satisfies (4). Yet, it does not necessarily satisfy the treatment decomposition assumption (5) because it is not a (physical) decomposition of the old treatment.

Under (4), the conditional separable effect evaluated at $A_D = a_D$ (3) is defined in the subset of the population with $D_{k+1}^{a_V,a_D} = D_{k+1}^{a=a_D} = 0$, which is simply identified in the current trial of Section 3 by those with $D_{K+1} = 0$ and treatment assignment $A = a_D, a_D \in \{0, 1\}.$

Like A_Y partial isolation, assumption (4) for a choice of A_Y and A_D must be justified by subject matter knowledge, and can, in principle, be falsified in a plausible six-arm randomized experiment (denoted G') in which individuals are randomly assigned to A (without assignment to A_Y or A_D) or joint assignment to A_Y and A_D (without assignment to A). We can for example observe in this six-arm trial whether $E(V \mid A_Y = a, A_D = a) = E(V \mid A = a)$, for $a = \{0, 1\}$ and $V \in \{Y, \overline{D}_{K+1}\}$, with failure of this equality falsifying (4).

Causal graphs can display a necessary condition for the modified treatment assumption (4); that is, whether A, A_Y and A_D exert all their effects on Y and $D_{k+1}, k \in \{0, \ldots, K\}$ through M_Y and M_D . This is illustrated in Figure 1d, which describes a six-arm trial G' that expands the 2 arm-trial in Figure 1a. Furthermore, the graph in Figure 1b can be interpreted as a transformation of the graph in Figure 1d that removes the node A, representing the data generating mechanism under G' had we removed the two arms assigning A (i.e. a four-arm trial G). It is not necessary to include M_Y and M_D in this reduced graph, because they are not common causes of any variable.

If we impose the treatment decomposition assumption of Robins and Richardson [10], we can represent the causal structure in an extended causal DAG [10]; that is, a transformation of the original causal DAG representing A and the components A_Y and A_D , where the mechanisms by which these components individually operate on outcomes are encoded [10, 13]. For example, Figure 1c is an extension of Figure 1a representing (5), with bold arrows representing deterministic relations. Under the decomposition assumption, Figure 1b can be interpreted as a G-transformation of the extended DAG in Figure 1c, where (i) the node A (and any of its causes) are removed and (ii) all nodes are indexed by G, with G again indexing the 4-arm trial discussed above.

7. A_Y partial isolation and meaningful effects of A on Y

By explicitly considering modified treatments such that A_Y partial isolation (2) and the modified treatment assumption holds, the investigator is forced to articulate what she means by an "effect of A on Y not through \overline{D}_{K+1} " under assumptions that are falsifiable in a future experiment. This thought process requires the investigator to be explicit about her notion of a causal mechanism, and allows the consideration of a well-defined causal effect: in particular, under these assumptions, the conditional separable effects quantify mechanisms by which A affects Y that can be entirely *separated* from mechanisms by which A affects $D_{k+1}, k \in \{0, \ldots, K\}$. We discuss this further in Section 7.2.

If the investigator is unable to express a convincing story about modified treatments satisfying (2) and the modified treatment assumption, then the relevance of an effect of A on Y outside of its effect on the post-treatment event D_{k+1} is ambiguous: the investigator has failed to give a plausible scientific argument as to how effects of A on Y can be disentangled from effects of A on D_{k+1} . Yet, even if the investigator cannot define plausible modified treatments satisfying (2) and the modified treatment assumption at this moment in time, these assumptions may be justified in the future: modified treatments satisfying these assumptions might be revealed when more subject-matter knowledge becomes available. However, until a plausible story can be articulated such that (2) and the modified treatment assumption are satisfied, the practical relevance of considering any effect of A on Youtside of its effect on D_{k+1} – including the conventional principal stratum effect - is unclear. In this case, the investigators must accept that they do not understand how A exerts such effects and have no way to assess whether such effects are operating in the data without reliance on assumptions that are impossible to ever challenge in real-life experiments. In turn, without any ideas about such modified treatments, we cannot imagine interventions to avoid or leverage effects of A on Youtside of its effect on D_{k+1} .

7.1. Example: Cancer Treatment and Quality of Life. Returning to our cancer treatment and quality of life example, suppose that Figure 2a represents data generating assumptions on a trial that assigns treatment at baseline (A = 1 is new chemotherapy, A = 0 is standard chemotherapy) with Y a quality of life measure at end of follow-up and D_{k+1} an indicator of death by time k + 1. Suppose that there exist two modified treatments A_Y and A_D satisfying the following assumptions, which are also illustrated in Figure 2c: A_D exerts effects on mortality $D_{k+1}, k = 0, \ldots, K$, e.g. by destroying or reducing the growth of cancer cells and

thereby preventing cancer progression $(Z_j, j = 0, ..., k + 1)$. By preventing cancer progression, the A_D component may also reduce other health problems, e.g. due to metastases, which affect quality of life Y (the path $A_D \rightarrow Z_1 \rightarrow Y$ in Figure 2c). The other component A_Y does not exert effects on mortality, because it has little to no activity against the cancer but may have side effects that adversely affect quality of life; for example it may interfere with the replication of epithelial mucosal cells, resulting in diarrhea and oral ulcers. Alternatively, this component may possibly have beneficial effects (say due to a decrease in diarrhea and oral ulcers).

In this setting, the conditional separable effect evaluated at $a_D = 1$ quantifies the treatment effect on quality of life outside of its effect on disease progression. Specifically, this quantifies the effect of assignment to a current chemotherapy (e.g. $a = a_Y = a_D = 1$) versus a modified (hypothetical) therapy that contains the component of the current therapy that reduces mortality and disease progression $(a_D = 1)$, but does not contain the component that exerts effects on quality of life outside of mortality $(a_Y = 0)$. An improvement of quality of life under the modified therapy suggests that the new chemotherapy (a = 1) contains a component that would be desirable to eliminate.

 A_Y partial isolation would fail to hold in our example if A_Y exerts effects on a common cause of Y and $D_{k+1}, k = 0, ..., K + 1$, as illustrated in Figure 2d by the path $A_Y \to Z_1 \to D_2$. One possible common cause could be quality of life at earlier times k < K. If the A_Y component exerts effects on quality of life (which we now denote Z_k for k < K) only after a minimal latent period that extends beyond the study period [18], then A_Y partial isolation may still be justified (e.g. the arrow from A_Y into Z_1 in Figure 2d may be removed). Alternatively, if quality of life only exerts effects on mortality after a minimal latent period that extends beyond the study period then A_Y partial isolation may be justified (e.g. the arrow from Z_1 into D_2 can be removed). 7.2. When the conditional separable effect is the direct effect of A. While the conditional separable effects are well-defined under A_Y partial isolation, this condition allows additional causal paths from A to Y that are not intersected by $D_{k+1}, k = 0, \ldots K$, as illustrated in Figure 2c by the path $A_D \to Z_1 \to Y$. However, suppose that, in a causal DAG representing the assumed data generating mechanism in the four-arm trial G,

(6) the only causal paths from
$$A_D(G)$$
 to $Y(G)$, are directed paths
intersected by $D_k(G), k \in \{1, \dots, K\},$

which we refer to as A_D partial isolation [13]. When both A_D partial isolation (6) and A_Y partial isolation (2) simultaneously hold, we say there is *full isolation* [13]. Under full isolation, the conditional separable effects capture *all* causal paths from A to Y not intersected by $D_{k+1}, k = 0, ..., K$. Full isolation is represented in Figures 1b and 2b.

Returning to our running cancer treatment and quality of life example represented by Figure 2c, full isolation would hold under the stronger assumption that cancer progression $Z_k, k = 0, ..., K + 1$ does not affect quality of life Y, allowing removal of the arrow from Z_1 to Y. This assumption seems to be implausible for many cancer treatments: by preventing cancer progression, the treatment will not only reduce mortality, but also reduce other effects of progression, such as pain related to tumor growth.

8. Identifiability conditions

If we had data from a four-arm trial in which A_Y and A_D were randomly assigned and censoring is absent, conditions required to identify $\mathbb{E}(Y^{a_Y,a_D} \mid D_{K+1}^{a_Y,a_D} = 0)$ for $a_Y, a_D \in \{0, 1\}$ hold by design. Consequently, these conditions also identify the conditional separable effects under the assumption of A_Y partial isolation by

(7)
$$\mathbb{E}(Y^{a_Y,a_D} \mid D^{a_D}_{K+1} = 0) = \mathbb{E}(Y^{a_Y,a_D} \mid D^{a_Y,a_D}_{K+1} = 0).$$

However, in the two-arm trial in which only the original treatment A is randomly assigned, we are not guaranteed identification of $\mathbb{E}(Y^{a_Y,a_D} \mid D_{K+1}^{a_Y,a_D} = 0)$ when $a_Y \neq a_D$ in this trial even when censoring is absent.

We now consider a set of conditions, beyond the conventional exchangeability, consistency and positivity conditions that hold by design in the two-arm trial of Section 3 (reviewed in Appendix A, Theorem 1). Under A_Y partial isolation and the modified treatment assumption, these conditions are sufficient to identify $\mathbb{E}(Y^{a_Y,a_D} | D_{K+1}^{a_Y,a_D} = 0)$ when $a_Y \neq a_D$ using only data from this existing trial. By (7), this allows identification of the conditional separable effects.

1. Positivity:

(8)
$$f_{\overline{L}_k,D_{k+1}}(\overline{l}_k,0) > 0 \implies$$
$$\Pr(A = a | D_{k+1} = 0, \overline{L}_k = \overline{l}_k) > 0, k \in \{0,\dots,K\}, a \in \{0,1\}.$$

Assumption (8) states that for any possibly observed level of the timevarying covariate history among those surviving through each follow-up time, there exist individuals with A = 1 and individuals with A = 0. Assumption (8) does not hold by design in a randomized experiment, but it can be assessed in the observed data. 2. Dismissible component conditions:

(9)
$$Y(G) \perp A_D(G) \mid A_Y(G), D_{K+1}(G) = 0, \overline{L}_K(G),$$

(10)
$$D_{k+1}(G) \perp A_Y(G) \mid A_D(G), D_k(G) = 0, \overline{L}_k(G),$$

(11)
$$L_{k+1}(G) \perp A_Y(G) \mid A_D(G), D_{k+1}(G) = 0, \overline{L}_k(G),$$

for all $k \in \{0, \ldots, K\}$ where Y(G), $D_{k+1}(G)$ and $L_{k+1}(G)$ are values of the outcome of interest, the conditioning event and the measured covariates at k+1 had we implemented the four-arm trial G that jointly assigns combinations of A_Y and A_D . If the dismissible component conditions (9)-(11), then A_Y partial isolation holds (See Lemma 1 in Appendix B). The dismissible component conditions (9)-(11) can be assessed in G-transformation graphs as discussed in Section 6; i.e. causal DAGs that represent the assumed data generating mechanism in the future four-arm trial G. For example Figure 4 depicts the assumption that there exist measured (e.g. L_1) and unmeasured (e.g. $U_{L,Y}$ or $U_{L,D}$) common causes of Y and \overline{D}_2 in G. The dismissible component conditions hold in Figures 4a-c, but (9) is violated in Figures 4d-e and (11) is violated in Figure 4f. Also, A_Y partial isolation is violated in Figures 4c,d,f.

Under these assumptions, we can identify the conditional counterfactual mean $\mathbb{E}(Y^{a_Y,a_D} \mid D_{K+1}^{a_Y,a_D} = 0)$ by the following function of the observed data,

$$\frac{\sum_{\overline{l}_K} \mathbb{E}(Y \mid D_{K+1} = 0, \overline{L}_K = \overline{l}_K, A = a_Y) f_{\underline{L}_1, \overline{D}_{K+1} \mid L_0, A}(\underline{l}_1, 0 \mid l_0, a_D) f_{L_0}(l_0)}{P(D_{K+1} = 0 \mid A = a_D)}$$

(12)

See Appendix A (Theorem 1) for a proof that also covers settings where individuals can be lost to follow-up². We say that (12) is the g-formula for $\mathbb{E}(Y^{a_Y,a_D} \mid D_{K+1}^{a_Y,a_D} = 0)$ [2].

Importantly, A_Y partial isolation clarifies when a contrast of conditional counterfactual outcome means,

(13)
$$\mathbb{E}(Y^{a_Y=1,a_D} \mid D_{K+1}^{a_Y=1,a_D} = 0) \text{ vs. } \mathbb{E}(Y^{a_Y=0,a_D} \mid D_{K+1}^{a_Y=0,a_D} = 0),$$

can be interpreted as a conditional causal effect: even if treatment A_Y is temporally ordered before D_{K+1} , A_Y partial isolation allows us to topologically order the component A_Y after D_{K+1} . That is, our estimands are isomorphic to estimands defined by interventions where we first assign a treatment A_D and then, after D_{K+1} occurs, we subsequently assign A_Y . This can be seen on a SWIG with minimal labelling [17] consistent with A_Y partial isolation, as in Figure 3a. However, in Appendix A we show that A_Y partial isolation is not in general needed to identify $\mathbb{E}(Y^{a_Y,a_D} \mid D_{K+1}^{a_Y,a_D} = 0)$; A_Y partial isolation is only needed to ensure that (13) is an average over individual level causal effects.

8.1. Related works on identification of path specific effects. There is an intimate link between identification results for our estimands and path-specific effects, as recently discussed in Robins et al [11]: when there is no so-called *recanting witness* [19, 20] (see also Stensrud et al [13, Section 6.5]), the (cross-world) counterfactuals defining a path specific effect are equal to (single-world) counterfactuals defined by interventions on nodes in an extended causal graph, like Figure 1c. Thus, the identification formulas for effects defined by interventions in an extended causal graph are equal to identification formulas derived for certain path-specific effects

²In Appendix A, the proof for the identification formula of $\mathbb{E}(Y^{a_Y,a_D} \mid D_{K+1}^{a_Y,a_D} = 0)$ is given in a more general setting where A_Y partial isolation is not required to hold. However, A_Y partial isolation is a necessary condition for the conditional separable effects to be well-defined.

[11]. Malinsky et al [21] recently derived a complete algorithm for identification of conditional path specific distributions, which is inspired by the general identification theory of Shpitser [20]. However, while the identification formulas for these estimands can be equal, the effects being identified are different: they refer to interventions on different variables (see Robins et al [11] for a detailed discussion). Unlike our current results, the previous works did not consider conditions under which a contrast of conditional counterfactual outcome parameters can be interpreted as a conditional causal effect (i.e. a contrast of counterfactual outcome means in the same set of individuals).

8.2. New identification results for principal stratum effects. For the principal stratum effect (1) to target the same subpopulation as the conditional separable effects (3) under both $a_D = 0$ and $a_D = 1$, we must make the additional strong assumption that $D_{k+1}^{a=1} = D_{k+1}^{a=0}$, for $k \in \{0, \ldots, K\}$. For example, under the assumption that lack of arrows in a causal graph means no individual level causal effect, this requires that the arrow from A into D_1 in Figure 1a or the arrows from A into D_1 and D_2 in Figure 2a should be removed. In our cancer and quality of life example, this assumption requires survival to be identical under the new (a = 1) and standard (a = 0) chemotherapy. This underscores that the conditional separable effects and the principal stratum effect (1) – specifically the survivor average causal effect (SACE) in this example – are substantially different estimands; these estimands will only be equivalent in the restrictive setting where A exerts no effect on mortality.

Suppose instead we make the weaker assumption that the effect of A on D_{k+1} is *monotone*: without loss of generality, this is the assumption that $D_{k+1}^{a=1} \leq D_{k+1}^{a=0}$ in all individuals for all k. Under this assumption and full isolation, the principal stratum effect (1) is equivalent to the conditional separable effect under $a_D = 0$,

$$\mathbb{E}(Y^{a=1} - Y^{a=0} \mid D_{K+1}^{a=1} = D_{K+1}^{a=0} = 0)$$

$$= \mathbb{E}(Y^{a=1} - Y^{a=0} \mid D_{K+1}^{a=0} = 0) \quad \text{by monotonicity}$$

$$= \mathbb{E}(Y^{a_Y=1,a_D=1} \mid D_{K+1}^{a_Y=0,a_D=0} = 0) - \mathbb{E}(Y^{a_Y=0,a_D=0} \mid D_{K+1}^{a_Y=0,a_D=0} = 0) \text{ by } (4)$$

$$= \mathbb{E}(Y^{a_Y=1,a_D=0} \mid D_{K+1}^{a_Y=0,a_D=0} = 0) - \mathbb{E}(Y^{a_Y=0,a_D=0} \mid D_{K+1}^{a_Y=0,a_D=0} = 0) \text{ by } (6)$$

$$= \mathbb{E}(Y^{a_Y=1,a_D=0} - Y^{a_Y=0,a_D=0} \mid D_{K+1}^{a_Y=0,a_D=0} = 0)$$

$$(14) = \mathbb{E}(Y^{a_Y=1,a_D=0} - Y^{a_Y=0,a_D=0} \mid D_{K+1}^{a_D=0} = 0) \text{ by } (2).$$

It follows directly from (14) that full isolation and conditions (8)-(11) are sufficient to identify the principal stratum effect (1) under monotonicity in the two-arm trial. Thus, our identification results supplement the few suggested identifiability assumptions that are sufficient for identification of principal stratum effects, such as the survivor average causal effect, in the presence of measured, possibly timevarying, common causes of the event of interest and the post-treatment conditioning event [14]. Furthermore, except for monotonicity, we only rely on assumptions that can be falsified (rejected) in a future randomized experiment.

9. ESTIMATION

Let ν_{a_Y,a_D} denote the g-formula (12). Here we consider various estimators for this parameter in the absence of censoring. Extensions to allow censoring are given in Appendix D.

9.1. Outcome regression estimator. A simple outcome regression estimator $\hat{\nu}_{or,a_Y,a_D}$ of ν_{a_Y,a_D} is the solution to the estimating equation $\sum_{i=1}^{n} U_{or,i}(\nu_{a_Y,a_D}, \hat{\theta}) = 0$ with respect to ν_{a_Y,a_D} , with

$$U_{or,i}(\nu_{a_Y,a_D},\hat{\theta}) = I(A_i = a_D)(1 - D_{k+1,i}) \left(\mathbb{E}(Y \mid D_{K+1} = 0, A = a_Y, \overline{L}_K; \hat{\theta}) - \nu_{a_Y,a_D} \right)$$

,

where $\mathbb{E}(Y \mid D_{K+1} = 0, A = a_Y, \overline{L}_K; \theta)$ is a parametric model for $\mathbb{E}(Y \mid D_{K+1} = 0, \overline{L}_K, A = a_Y)$ indexed by the parameter θ and assume $\hat{\theta}$ is its MLE. The estimating equation $U_{or,i}(\nu_{a_Y,a_D}, \hat{\theta})$ has mean zero and the estimator $\hat{\nu}_{or,a_Y,a_D}$ is consistent provided that this model is correctly specified.

9.2. Weighted estimator. Alternatively, define the weighted estimator $\hat{\nu}_{ipw,a_Y,a_D}$ of ν_{a_Y,a_D} as the solution to the estimating equation $\sum_{i=1}^{n} U_{ipw,i}(\nu_{a_Y,a_D}, \hat{\alpha}) = 0$ with respect to ν_{a_Y,a_D} , with

$$U_{ipw,i}(\nu_{a_Y,a_D},\hat{\alpha}) = I(A_i = a_Y)(1 - D_{k+1,i})\hat{W}_i(a_Y,a_D;\hat{\alpha})\left(Y_i - \nu_{a_Y,a_D}\right),$$

such that

$$\hat{W}(a_Y, a_D; \hat{\alpha}) = \frac{f_{\underline{L}_1, \overline{D}_{K+1} \mid L_0, A}(\underline{L}_1, 0 \mid L_0, a_D; \hat{\alpha})}{f_{\underline{L}_1, \overline{D}_{K+1} \mid L_0, A}(\underline{L}_1, 0 \mid L_0, a_Y; \hat{\alpha})}$$

is an estimator of

(15)
$$W(a_Y, a_D) = \frac{f_{\underline{L}_1, \overline{D}_{K+1}|L_0, A}(\underline{L}_1, 0 \mid L_0, A = a_D)}{f_{\underline{L}_1, \overline{D}_{K+1}|L_0, A}(\underline{L}_1, 0 \mid L_0, A = a_Y)},$$

where $f_{\underline{L}_1,\overline{D}_{K+1}|L_0,A}(\underline{L}_1, 0 \mid L_0, A = a; \alpha)$ is a parametric model for $f_{\underline{L}_1,\overline{D}_{K+1}|L_0,A}(\underline{L}_1, 0 \mid L_0, A = a)$ indexed by the parameter α and assume $\hat{\alpha}$ is its MLE. If this model is correctly specified, then $\hat{\nu}_{ipw,a_Y,a_D}$ is a consistent estimator for ν_{a_Y,a_D} , which follows from an alternative representation of the g-formula that is derived in Appendix A.1 (Theorem 2).

In practice, parameterizing the terms in $W(a_Y, a_D)$ requires care when \overline{L}_K is high-dimensional. However, we can re-express $\hat{W}(\cdot)$ as a product of the terms

$$\hat{W}_{D}(a_{Y}, a_{D}; \hat{\alpha}_{D}) = \frac{\prod_{j=0}^{K} \Pr(D_{j+1} = 0 \mid \overline{L}_{j}, D_{j} = 0, A = a_{D}; \hat{\alpha}_{D})}{\prod_{j=0}^{K} \Pr(D_{j+1} = 0 \mid \overline{L}_{j}, D_{j} = 0, A = a_{Y}; \hat{\alpha}_{D})},$$
$$\hat{W}_{L}(a_{Y}, a_{D}; \hat{\alpha}_{L}) = \frac{\prod_{j=0}^{K-1} f_{\overline{L}_{j+1} \mid \overline{D}_{j+1}, \overline{L}_{j}, A}(L_{j+1} \mid 0, \overline{L}_{j}, a_{D}; \hat{\alpha}_{L})}{\prod_{j=0}^{K-1} f_{\overline{L}_{j+1} \mid \overline{D}_{j+1}, \overline{L}_{j}, A}(L_{j+1} \mid 0, \overline{L}_{j}, a_{Y}; \hat{\alpha}_{L})},$$

where $\Pr(D_{j+1} = 0 \mid D_j = 0, \overline{L}_j, A = a; \alpha_D)$ is a pooled over time model for $\Pr(D_{j+1} = 0 \mid D_j = 0, \overline{L}_j, A = a)$ indexed by the parameter α_D , and $\hat{\alpha}_D$ its MLE. The parameter α_L analogously indexes a pooled over time model for the conditional density $f_{\overline{L}_{j+1}|\overline{D}_{j+1},\overline{L}_j,A}(L_{j+1} \mid 0, \overline{L}_j, a)$, with $\hat{\alpha}_L$ its MLE. Off the shelf software can be used to estimate $\Pr(D_{j+1} = 0 \mid D_j = 0, \overline{L}_j, A = a)$. More complex computation (and strong parametric assumptions) may be required to consistently estimate $f_{\overline{L}_{j+1}|\overline{D}_{j+1},\overline{L}_j,A}(L_{j+1} \mid 0, \overline{L}_j, a)$ when L_j is high-dimensional. In this case, we can alternatively fit a model directly for the likelihood ratio

$$\frac{f_{\overline{L}_{j+1}|\overline{D}_{j+1},\overline{L}_{j},A}(L_{j+1}\mid 0,\overline{L}_{j},a_D)}{f_{\overline{L}_{j+1}|\overline{D}_{j+1},\overline{L}_{j},A}(L_{j+1}\mid 0,\overline{L}_{j},a_Y)},$$

for $j \in \{0, ..., K\}$, e.g. a proportional likelihood ratio model as a more parsimonious function of \overline{L}_j and possibly j which avoids distributional assumptions on \overline{L}_{j+1} [22].

9.3. Doubly robust estimator. We can alternatively consider a doubly robust estimator derived from the nonparametric influence function in Appendix C [23, 24, 25]. This estimator $\hat{\nu}_{dr,a_Y,a_D}$ is the solution to the estimating equation

$$\begin{aligned} U_{dr}(\nu_{a_{Y},a_{D}},\hat{\alpha},\hat{\theta}) &= \left\{ \frac{I(A=a_{D})}{P(A=a_{D})} (1-D_{K+1}) \mathbb{E}(Y \mid D_{K+1}=0, A=a_{Y}, \overline{L}_{K}; \hat{\theta}) \right. \\ &+ \frac{I(A=a_{Y})}{P(A=a_{Y})} \frac{f_{\underline{L}_{1},\overline{D}_{K+1}|L_{0},A}(\underline{L}_{1},0 \mid L_{0},a_{D}); \hat{\alpha})}{f_{\underline{L}_{1},\overline{D}_{K+1}|L_{0},A}(\underline{L}_{1},0 \mid L_{0},a_{Y}; \hat{\alpha})} (1-D_{K+1}) \\ &\times \left[Y - \mathbb{E}(Y \mid D_{K+1}=0, A=a_{Y}, \overline{L}_{K}) \right] \right\} \frac{1}{\hat{\mathbb{E}}(1-D_{K+1} \mid A=a_{D})} \\ &- \nu_{a_{Y},a_{D}}, \end{aligned}$$

with $\hat{\mathbb{E}}(1 - D_{K+1} | A = a_D)$ simply a sample mean. In Appendix C we show that $\hat{\nu}_{dr,a_Y,a_D}$ is doubly robust; that is, it is consistent if either the models for $f_{\underline{L}_1,\overline{D}_{K+1}|L_0,A}(\underline{L}_1,0 | L_0,a)$ or $\mathbb{E}(Y | D_{K+1} = 0, \overline{L}_K, A = a)$ are correctly specified, but not necessarily both. Analogous to the weighted estimator $\hat{\nu}_{IPW,a_Y,a_D}$, consistency of $\hat{\nu}_{dr,a_Y,a_D}$ may also be acheived by correctly specifying a model for the likelihood ratio in place of $f_{\underline{L}_1,\overline{D}_{K+1}|L_0,A}(\underline{L}_1,0 | L_0,a)$, as described in the previous section. Note that the estimating equation for $\hat{\nu}_{dr,a_Y,a_D}$ can serve as the basis for constructing estimators that use machine learning to estimate nuisance parameters in place of parametric models.

10. Data example: the Southwest Oncology Group Trial

As an illustration, we analyzed data from the Southwest Oncology Group (SWOG) Trial [26] that randomly assigned men with refractory prostate cancer to either of two chemotherapies, Docetaxel and Estramustine (DE) or Mitoxantrone and Prednisone (MP). Our dataset, which included 487 patients aged 47 to 88 years, has previously been used to compare outcomes under DE versus MP on health related quality of life in the principal stratum of always survivors [27, 28, 29], that is, to estimate the survivor average causal effect. Yet, the practical relevance of the survivor average causal effect is ambiguous, as we discussed in Section 7.

The conditional separable effects quantify notions of causal mechanisms and can be used to conceive improved treatments. Thus, our target of inference was a conditional separable effect of DE versus MP on the outcome Y, defined as the change in quality of life between baseline and one year of follow-up, similar to the previous reports evaluating the SACE [27, 28, 29]. We considered a modification of the original treatments DE (A = 1) and MP (A = 0), where $A_D = 1$ indicates receiving only the Docetaxel component of DE and $A_D = 0$ indicates receiving only Mitoxantrone component of MP. Both Docetaxel and Mitoxantrone are chemotherapeutic agents that can reduce proliferation of cancer cells, and, potentially, progression of the disease (Z_k) . Further, let $A_Y = 1$ indicate receiving only Estramustine component of DE $(A_Y = 1)$ and $A_Y = 0$ indicate receiving only the Prednisone component of MP. Assume that A_Y partial isolation is satisfied. Clearly, this condition is not guaranteed by design, but may be plausible for these choices of A_Y and A_D . Specifically, neither Estramustine, which consists of estrogen and chemotherapeutic medication, nor Prednisone, a steroid, are given to reduce mortality. However, these components can potentially give pain relief (palliation) [30], but may also have side-effects, including nausea, fatigue and vomiting [31, 26, 30], which in turn can affect quality of life. Therefore, it is not clear which of these components are most effective at improving quality of life.

The causal structure of this example is represented in Figure 2c, satisfying A_Y partial isolation, where the causal path $A_D \to Z_1 \to Y$ illustrates that A_D , the chemotherapeutic components Docetaxel or Mitoxantrone, can affect quality of life but only through effects on the cancer progression indicator Z_k .

After K + 1 = 12 months of follow-up, 0.79 (95% CI: [0.73, 0.84]) survived in the DE arm compared to 0.72 (95% CI: [0.66, 0.78]) in the MP arm, resulting in an estimated additive causal effect of 0.07 (95% CI: [-0.01, 0.15]) of treatment A on 12month survival (D_{12}). Of the 368 survivors at 12 months, 152 had a measure of the outcome quality of life measured (i.e. were uncensored). All analyses were adjusted for the measured baseline covariates age, race, anticipated of prognosis, bone pain and performance status (L_0) as well as an indicator of disease progression by k (L_k) . These point estimates are in line with a possible improvement in mortality under DE compared to MP. By our hypotheses above, this suggests that the effect of a modified version of DE that replaces the Estramustine component with Prednisone (i.e. the joint treatment $A_D = 1, A_Y = 0$) is of interest with respect to quality of life.

The estimated mean of Y among survivors was -4.4 (95% CI: [-8.6, -0.5]) units in the DE arm $(a_D = a_Y = 1)$ and -9.1 (95% CI: [-14.0, -3.9]) units in the ME arm $(a_D = a_Y = 0)$ (Table 1). However, we cannot assign a causal interpretation to a contrast of these estimates, as discussed in Section 1. Therefore we estimated the conditional separable effect for $a_D = 1$ (i.e. the comparison of outcomes under Estramustine versus Prednisone both given with Docetaxel) using the regression estimator $\hat{\nu}_{or,a_Y,a_D}$, the weighted estimator $\hat{\nu}_{ipw,a_Y,a_D}$ based on the weights $\hat{W}(a_Y,a_D;\hat{\alpha})$ as well as the doubly-robust estimator $\hat{\nu}_{dr,a_Y,a_D}$. We assumed the following parametric models for the nuisance parameter $f_{\underline{L}_1,\overline{D}_{K+1}|L_0,A}(\underline{L}_1, 0 | L_0, a_D)$,

$$logit[Pr(D_{12} = 1 | A = 0, L_0, L_{11}; \alpha_{D_1})] = \alpha_{D,0} + \alpha'_{D,1}L_0 + \alpha_{D,2}L_{11},$$
$$logit[Pr(D_{12} = 1 | A = 1, L_0, L_{11}; \alpha_{D_2})] = \alpha_{D,3} + \alpha'_{D,4}L_0 + \alpha_{D,5}L_{11},$$
$$logit[Pr(L_{11} = 1 | A, L_0; \alpha_L)] = \alpha_{L,0} + \alpha_{L,1}A + \alpha'_{L,2}L_0,$$

and the following model for $\mathbb{E}(Y \mid D_{12} = 0, A = a_Y, \overline{L}_{11} = \overline{l}_{11}),$

$$\mathbb{E}(Y \mid D_{K+1} = 0, A = a, \overline{L}_K = \overline{l}_K; \theta) = \theta_0 + \theta_1 A + \theta'_2 L_0 + \theta_3 L_{11}.$$

Under the hypothetical treatment that contains the component of DE that affects mortality (Docetaxel, $a_D = 1$), but contains the component of MP that potentially affects quality of life outside of mortality (Prednisone, $a_Y = 0$), the estimated mean outcome after 12 months was -6.1 (95% CI [-11.8, -0.7]) using the simple regression estimator $\hat{\nu}_{or,a_Y,a_D}$ (Table 1). The estimated additive conditional separable effect for $a_D = 1$ was equal to -1.7 (95% CI [-5.1, 8.1]).

Similarly, using the simple weighted estimator $\hat{\nu}_{ipw,a_Y,a_D}$ the estimated mean outcome after 12 months was -5.5 (95% CI [-9.7, -0.4]) (Table 1), and the estimated additive conditional separable effect for $a_D = 1$ was equal to -1.1 (95% CI [-5.6, 6.6]). We also implemented the doubly robust estimator $\hat{\nu}_{dr,a_Y,a_D}$, which gave an estimated outcome mean of -5.6 (95% CI [-11.5, -0.2]) (Table 1), and an estimated conditional separable effect for $a_D = 1$ equal to -1.7 (95% CI [-5.1, 8.4]). Thus, the estimates from $\hat{\nu}_{or,a_Y,a_D}$, $\hat{\nu}_{ipw,a_Y,a_D}$ and $\hat{\nu}_{dr,a_Y,a_D}$ are similar. The confidence intervals are wide, and there is no clear evidence that the modified drug with Docetaxel and Prednisone would lead to improved quality of life compared to DE in this study. These conclusions, however, rely on the assumption of A_Y partial isolation and the identifiability conditions in Section 8. In particular, the presence of unmeasured common causes of mortality and quality of life would violate these assumptions.

As discussed in Section 8.2, under the additional assumption of monotonicity, our results also allow identification and estimation of the SACE. However, we have already argued that the practical relevance of the SACE is ambiguous. Under the additional assumption of a monotonic effect of a_D on mortality, i.e. $D_{12}^{a_D=1} \leq D_{12}^{a_D=0}$, the SACE is identified by the same functional as the conditional separable effect where a_D is fixed to 0,

$$\mathbb{E}(Y^{a_Y=0,a_D=0} \mid D_{12}^{a_Y=0,a_D=0} = 0) - \mathbb{E}(Y^{a_Y=1,a_D=0} \mid D_{12}^{a_Y=1,a_D=0} = 0),$$

that is, the conditional separable effect among those who would survive under Mitoxantrone, regardless of whether they received Prenisone or Estramustine. In contrast, we have argued that the separable effect among those who would survive under Docetaxel (where a_D is fixed to 1) is of primary interest. Furthermore, we do not believe that monotonicity holds in our example, i.e. that Mitoxantrone does not improve survival in any single individual: different individuals can experience different effects of Docetaxel and Mitoxantrone on survival, e.g. due to differences in the cancer cells (subtypes) across individuals.

The only form of censoring in this data set was due to missing values of Y. In Appendix D, we describe how censoring was adjusted for in the analysis.

Estimand	Estimator	Estimate	(95% CI)
$\mathbb{E}(Y^{a=1} \mid D_{12}^{a=1} = 0)$	Non-parametric	-4.4	(-8.6, -0.5)
$\mathbb{E}(Y^{a=0} \mid D_{12}^{a=0} = 0)$	Non-parametric	-9.1	(-14.0, -3.9)
$\mathbb{E}(Y^{a_Y=0,a_D=1} \mid D_{12}^{a_Y=0,a_D=1} = 0)$	$\hat{\nu}_{or,a_Y,a_D}$	-6.1	(-11.8, -0.7)
$\mathbb{E}(Y^{a_Y=0,a_D=1} \mid D_{12}^{a_Y=0,a_D=1} = 0)$	$\hat{\nu}_{inw,a_{N,a_{D}}}$	-5.5	(-9.7, -0.4)
$\mathbb{E}(Y^{a_Y=0,a_D=1} \mid D_{12}^{a_Y^2=0,a_D=1} = 0)$	$\hat{ u}_{dr,,a_Y,a_D}$	-5.6	(-11.5, -0.2)

TABLE 1. Estimates of changes in health related quality of life 12 months after baseline. The percentile based confidence intervals are derived from 500 bootstrap samples.

11. DISCUSSION

This work presents new estimands, conditional separable effects, in settings where the outcome of interest is only defined conditional on a post-treatment event status. To define the conditional separable effects, we relied on the assumption of A_Y partial isolation and the existence of two modified treatments that exert effects through distinct causal pathways [10, 12, 13, 32].

Principal stratum effects have often been used to quantify causal effects on an outcome that is only of interest conditional on a post-treatment variable, such as survival [2, 3] or having an infection [33], but the practical relevance of these

estimands has been questioned, because (i) they are defined in an unknown subpopulation that may not even exist [7, 8, 34], and (ii) estimating the principal stratum effects requires unfalsifiable assumptions that cannot be verified even in any randomized experiment [10].

Unlike principal stratum effects, the conditional separable effects can be identified without relying on unfalsifiable independence assumptions or hypothetical interventions to prevent death; the conditional separable effects can be identified in a Finest Fully Randomized Causally Interpreted Structured Tree Graph (FFR-CISTG) model [2, 10, 17]. As such, the identifiability conditions can be scrutinized in a future experiment in which the treatment components A_Y and A_D are randomly assigned. Unlike principal stratum effects, the conditional separable effects are not restricted to an unknown subpopulation of unknown size, but the two versions of the conditional separable effects (evaluated under either $a_D = 0$ or $a_D = 1$) are defined in the (observable) subsets of individuals who would have a particular value of a post-treatment variable under assignment A = 0 and A = 1, respectively.

Thus, the conditional separable effects overcome key concerns with principal stratum estimands, such as the survivor average causal effects. Yet the definition of the conditional separable effects hinges on A_Y partial isolation, which must be justified in each practical setting. However, this is not a limitation of the estimand itself: unless we conceive plausible modified treatments meeting A_Y partial isolation, it is not clear how to disentangle treatment effects on the post-treatment variable (e.g. death) and treatment effects on the outcome of interest. Furthermore, our results help researchers clarify their thinking about future, potentially improved treatments. The study of these future treatments is of scientific and public health interest, even if A_Y partial isolation is falsified in a future experiment evaluating these treatments.

References

- James M Robins and Sander Greenland. Identifiability and exchangeability for direct and indirect effects. *Epidemiology*, pages 143–155, 1992.
- [2] James M Robins. A new approach to causal inference in mortality studies with a sustained exposure period—application to control of the healthy worker survivor effect. *Mathematical modelling*, 7(9-12):1393–1512, 1986.
- [3] Constantine E Frangakis and Donald B Rubin. Principal stratification in causal inference. Biometrics, 58(1):21–29, 2002.
- [4] Peng Ding and Jiannan Lu. Principal stratification analysis using principal scores. Journal of the Royal Statistical Society: Series B (Statistical Methodology), 79(3):757–777, 2017.
- [5] Tyler J VanderWeele. Principal stratification-uses and limitations. The international journal of biostatistics, 7(1):1-14, 2011.
- [6] Donald B Rubin et al. Causal inference through potential outcomes and principal stratification: application to studies with "censoring" due to death. *Statistical Science*, 21(3):299–309, 2006.
- [7] James M Robins, Andrea Rotnitzky, and Stijn Vansteelandt. Principal stratification designs to estimate input data missing due to death-discussion. *Biometrics*, 63(3):650–653, 2007.
- [8] Marshall Joffe. Principal stratification and attribution prohibition: good ideas taken too far. The international journal of biostatistics, 7(1):1–22, 2011.
- [9] Philip Dawid and Vanessa Didelez. "imagine a can opener"-the magic of principal stratum analysis. The international journal of biostatistics, 8(1), 2012.
- [10] James M Robins and Thomas S Richardson. Alternative graphical causal models and the identification of direct effects. *Causality and psychopathology: Finding the determinants of disorders and their cures*, pages 103–158, 2010.
- [11] James M Robins, Thomas S Richardson, and Ilya Shpitser. An interventionist approach to mediation analysis. *Forthcoming*, 2020.
- [12] Mats J. Stensrud, Jessica G. Young, Vanessa Didelez, James M. Robins, and Miguel A. Hernán. Separable Effects for Causal Inference in the Presence of Competing Risks. arXiv e-prints, page arXiv:1901.09472, January 2019.

- [13] Mats J. Stensrud, Eric Tchetgen Tchetgen, Vanessa Didelez, James M. Robins, Miguel A Hernán, and Jessica G. Young. Generalized interpretation and identification of separable effects in competing event settings. *Forthcoming*, 2019.
- [14] Eric J Tchetgen Tchetgen. Identification and estimation of survivor average causal effects. Statistics in medicine, 33(21):3601–3628, 2014.
- [15] Douglas Hayden, Donna K Pauler, and David Schoenfeld. An estimator for treatment comparisons among survivors in randomized trials. *Biometrics*, 61(1):305–310, 2005.
- [16] Judea Pearl. Causality: Models, Reasoning and Inference 2nd Edition. Cambridge University Press, 2000.
- [17] Thomas S Richardson and James M Robins. Single world intervention graphs (swigs): A unification of the counterfactual and graphical approaches to causality. *Center for the Statistics* and the Social Sciences, University of Washington Series. Working Paper, 128(30), 2013.
- [18] James M Robins. Causal models for estimating the effects of weight gain on mortality. International Journal of Obesity, 32(3):S15–S41, 2008.
- [19] Chen Avin, Ilya Shpitser, and Judea Pearl. Identifiability of path-specific effects. Proceedings of International Joint Conference on Artificial Intelligence, 2005.
- [20] Ilya Shpitser. Counterfactual graphical models for longitudinal mediation analysis with unobserved confounding. *Cognitive science*, 37(6):1011–1035, 2013.
- [21] Daniel Malinsky, Ilya Shpitser, and Thomas Richardson. A potential outcomes calculus for identifying conditional path-specific effects. *Proceedings of machine learning research*, 89:3080, 2019.
- [22] Xiaodong Luo and Wei Yann Tsai. A proportional likelihood ratio model. *Biometrika*, 99(1):211–222, 2012.
- [23] James M Robins, Andrea Rotnitzky, and Lue Ping Zhao. Estimation of regression coefficients when some regressors are not always observed. *Journal of the American statistical Association*, 89(427):846–866, 1994.
- [24] Mark J Van der Laan and James M Robins. Unified methods for censored longitudinal data and causality. Springer Science & Business Media, 2003.
- [25] Aad W Van der Vaart. Asymptotic statistics, volume 3. Cambridge university press, 2000.
- [26] Daniel P Petrylak, Catherine M Tangen, Maha HA Hussain, Primo N Lara Jr, Jeffrey A Jones, Mary Ellen Taplin, Patrick A Burch, Donna Berry, Carol Moinpour, Manish Kohli,

et al. Docetaxel and estramustine compared with mitoxantrone and prednisone for advanced refractory prostate cancer. *New England Journal of Medicine*, 351(15):1513–1520, 2004.

- [27] Linbo Wang, Xiao-Hua Zhou, and Thomas S Richardson. Identification and estimation of causal effects with outcomes truncated by death. *Biometrika*, 104(3):597–612, 2017.
- [28] Peng Ding, Zhi Geng, Wei Yan, and Xiao-Hua Zhou. Identifiability and estimation of causal effects by principal stratification with outcomes truncated by death. *Journal of the American Statistical Association*, 106(496):1578–1591, 2011.
- [29] Fan Yang and Peng Ding. Using survival information in truncation by death problems without the monotonicity assumption. *Biometrics*, 74(4):1232–1239, 2018.
- [30] Daniel P Petrylak. Future directions in the treatment of androgen-independent prostate cancer. Urology, 65(6):8–12, 2005.
- [31] Karen A Autio, Howard I Scher, and Michael J Morris. Therapeutic strategies for bone metastases and their clinical sequelae in prostate cancer. *Current treatment options in oncology*, 13(2):174–188, 2012.
- [32] Vanessa Didelez. Defining causal meditation with a longitudinal mediator and a survival outcome. *Lifetime data analysis*, pages 1–18, 2018.
- [33] Michael G Hudgens, Antje Hoering, and Steven G Self. On the analysis of viral load endpoints in hiv vaccine trials. *Statistics in medicine*, 22(14):2281–2298, 2003.
- [34] Jessica G. Young, Mats J. Stensrud, Eric J. Tchetgen Tchetgen, and Miguel A. Hernán. A causal framework for classical statistical estimands in failure-time settings with competing events. *Statistics in Medicine*, 39(8):1199–1236, 2020.
- [35] Peter J Bickel, Chris AJ Klaassen, and Yaacov Ritov. Efficient and adaptive estimation for semiparametric models, volume 4. Johns Hopkins University Press Baltimore, 1993.
- [36] Aad W van der Vaart. Semiparametric statistics. Lecture Notes in Math., 2002.
- [37] Anastasios Tsiatis. Semiparametric theory and missing data. Springer Science & Business Media, 2007.

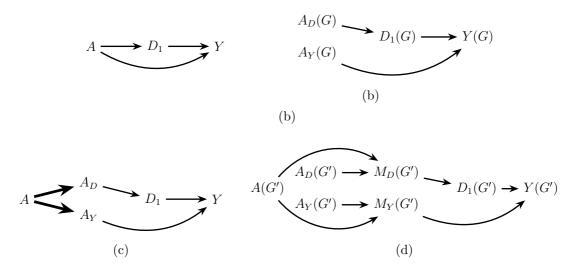


FIGURE 1. The graph in (a) is a simple causal DAG allowing no common cause of Y and D_1 . The DAG in (b) represents a four-arm trial G assigning two treatments A_Y and A_D consistent with A_Y partial isolation. The graph in (c) is consistent with the modified treatment assumption for this choice of A_Y and A_D via the treatment decomposition assumption (5) from Robins and Richardson [10], where the bold arrows describe the deterministic relation between A, A_Y and A_D . The graph in (d) describes a necessary condition for the modified treatment assumption.

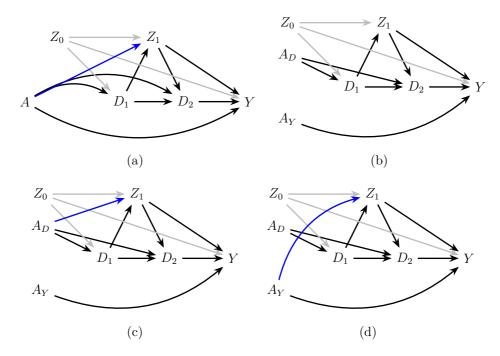


FIGURE 2. The graph in (a) is a classical DAG with no assumption about modified treatments. The graphs in (b)-(d) are DAGs describing four-arm trials, i.e. "G"s, that illustrate the isolation assumptions for modified treatments A_Y and A_D , where we have omitted (G) in each node to avoid clutter. Full isolation holds in (b), only A_Y partial isolation holds in (c) and only A_D partial isolation holds in (d).

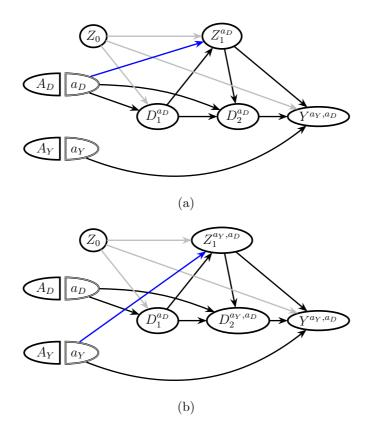
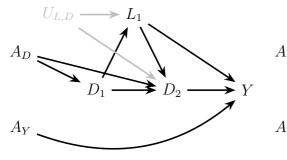
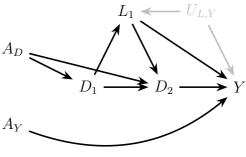
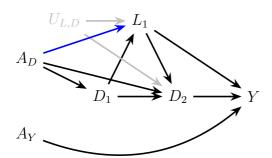


FIGURE 3. Single World Intervention Graphs (SWIGs). The SWIG in (a) is a transformation of the causal DAG in Figure 2c under an intervention a_Y, a_D , where A_Y partial isolation holds. The SWIG in (b) is a corresponding transformation of the causal DAG in Figure 2d, where A_Y partial isolation fails. Unlike in the graph (a), we cannot remove a_Y from the superscripts of $Z_1^{a_Y,a_D} D_2^{a_Y,a_D}$ in (b) by minimal labelling [17].

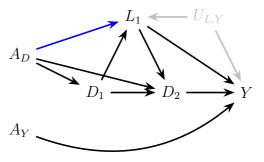




(b)



(a)



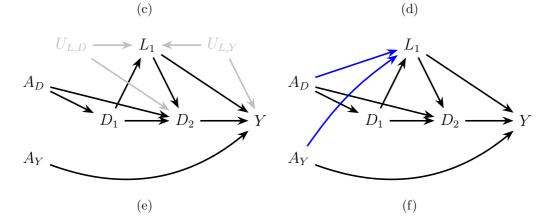


FIGURE 4. The dismissible component conditions can be studied in causal graphs. Similar to Figure 2, we have omitted the string (G) in each node to avoid clutter. In (a)-(c), the dismissible component conditions hold. In (d)-(e), dismissible component condition (9) is violated. In (f), dismissible component condition (11) is violated.

APPENDIX A. PROOF OF IDENTIFICATION FORMULA

Here we provide a proof for the identification formula of $\mathbb{E}(Y^{a_Y,a_D} \mid D_{K+1}^{a_Y,a_D} = 0)$, which is sufficient for identification of the conditional separable effects in settings with loss to follow-up (censoring). This identification formula co-incide with the identification formula in Malinsky et al [21] for path specific effects (See also Robins et al [11]). Denote C_{k+1} an indicator of censoring by k + 1, $C_0 \equiv 0$ and assume topological ordering $(C_{k+1}, D_{k+1}, L_{k+1})$ in each $k = 0, \ldots, K$. Consider the following more general exchangeability, consistency and positivity conditions which coincide with those given in Section 8 of the main text when loss to follow-up is absent. For each $a \in \{0, 1\}$:

1. Exchangeability:

(16)
$$Y^{a,\overline{c}=0}, \underline{D}_1^{a,\overline{c}=0}, \underline{L}_1^{a,\overline{c}=0} \perp A \mid L_0$$

(17)
$$Y^{a,\overline{c}=0}, \underline{D}^{a,\overline{c}=0}_{k+1}, \underline{L}^{a,\overline{c}=0}_{k+1} \perp C_{k+1} \mid D_k = \overline{C}_k = 0, \overline{L}_k, A.$$

Condition (16) holds if A is randomly assigned at baseline, possibly conditional on L_0 . Condition (17) states that losses to follow-up are independent of future counterfactual events, conditional on the measured past. This assumption does not hold by design in a trial where A is randomly assigned, because losses to follow-up are not randomly assigned in practice. 2. Positivity:

(18)

$$f_{L_{0}}(l_{0}) > 0 \implies$$

$$Pr(A = a \mid L_{0} = l_{0}) > 0,$$

$$f_{\overline{L}_{k},C_{k+1},D_{k+1}}(\overline{l}_{k},0,0) \neq 0 \text{ for } a \in \{0,1\} \implies$$

$$Pr(A = a \mid D_{k+1} = 0, \overline{C}_{k+1} = 0, \overline{L}_{k} = \overline{l}_{k}) > 0$$

$$f(A = a, D_{k} = 0, \overline{C}_{k} = 0, \overline{L}_{k} = \overline{l}_{k}) > 0 \implies$$

(20)
$$\Pr(C_{k+1}=0 \mid D_k=0, \overline{C}_k=0, \overline{L}_k=\overline{l}_k, A=a) > 0.$$

Here, (18) and (19) are analogous to the conditions in the main text. Condition (20) ensures that for any possible history of treatment assignments and covariates among those who are event-free and uncensored at k, some individuals will remain uncensored at k + 1. Condition (20) is only required when loss to follow-up is present.

3. Consistency:

(21)

if
$$A = a$$
 and $\overline{C}_{k+1} = 0$,
then $\overline{Y} = \overline{Y}^{a,\overline{c}=0}, \overline{D}_{k+1} = \overline{D}_{k+1}^{a,\overline{c}=0}$ and $\overline{L}_{k+1} = \overline{L}_{k+1}^{a,\overline{c}=0}$.

Consistency is satisfied any individual who has data history consistent with the intervention under a counterfactual scenario, would have an observed outcome that is equal to the counterfactual outcome.

Also consider the following more general version of the dismissible component conditions where $(L_{A_Y,k+1}, L_{A_D,k+1})$ is some partition of L_{k+1} :

38

4. Dismissible component conditions:

(22)
$$Y(G) \perp A_D(G) \mid A_Y(G), D_{K+1}(G) = 0, \overline{L}_K(G),$$

(23)
$$D_{k+1}(G) \perp A_Y(G) \mid A_D(G), D_k(G) = 0, \overline{L}_k(G),$$

(24)
$$L_{A_Y,k+1}(G) \perp A_D(G) \mid A_Y(G), D_{k+1}(G) = 0, \overline{L}_k(G), L_{A_D,k+1}(G),$$

(25)
$$L_{A_D,k+1}(G) \perp A_Y(G) \mid A_D(G), D_{k+1}(G) = 0.\overline{L}_k(G)$$

Following Appendix C of [13], these dismissible component conditions and A_Y partial isolation give the dismissible component conditions of Section 8 in the main text; conditions (9)-(11) are equivalent to (23)-(25) under the partition $L_{A_Y,k+1} = L_{k+1}$ and $L_{A_D,k+1} = \emptyset$.

Theorem 1. Under the modified treatment assumption, if conditions (16)-(25) hold, $\mathbb{E}(Y^{a_Y,a_D,\overline{c}=0} \mid D_{K+1}^{a_Y,a_D,\overline{c}=0} = 0)$ is identified by

$$\mathbb{E}(Y^{a_{Y},a_{D},\overline{c}=0} \mid D_{K+1}^{a_{Y},a_{D},\overline{c}=0} = 0)$$

$$= \sum_{\overline{l}_{K}} \mathbb{E}(Y \mid D_{K+1} = C_{K+1} = 0, \overline{L}_{K} = \overline{l}_{K}, A = a_{Y})$$

$$\prod_{s=0}^{K} \left[\Pr(D_{s+1} = 0 \mid \overline{L}_{s} = \overline{l}_{s}, D_{s} = C_{s+1} = 0, A = a_{D}) \times \Pr(L_{A_{Y},s} = l_{A_{Y},s} \mid L_{A_{D},s} = l_{A_{D},s}, \overline{L}_{s-1} = \overline{l}_{s-1}, D_{s} = C_{s} = 0, A = a_{Y}) \times \Pr(L_{A_{D},s} = l_{A_{D},s} \mid \overline{L}_{s-1} = \overline{l}_{s-1}, D_{s} = C_{s} = 0, A = a_{D}) \right]$$

$$\times \left[\sum_{\overline{l}_{K}} \prod_{s=0}^{K} \Pr(D_{s+1} = 0 \mid \overline{L}_{s} = \overline{l}_{s}, D_{s} = C_{s} = 0, A = a_{D}) \right]$$

$$\times \Pr(L_{A_{Y},s} = l_{A_{Y},s} \mid L_{A_{D},s} = l_{A_{D},s}, \overline{L}_{s-1} = \overline{l}_{s-1}, D_{s} = C_{s} = 0, A = a_{Y})$$

$$\times \Pr(L_{A_{Y},s} = l_{A_{Y},s} \mid L_{A_{D},s} = l_{A_{D},s}, \overline{L}_{s-1} = \overline{l}_{s-1}, D_{s} = C_{s} = 0, A = a_{Y})$$

$$(26) \qquad \times \Pr(L_{A_{D},s} = l_{A_{D},s} \mid \overline{L}_{s-1} = \overline{l}_{s-1}, D_{s} = C_{s} = 0, A = a_{D}) \right]^{-1},$$

which reduces to the identification formula (12) when A_Y partial isolation holds, there is no censoring and $A \perp L_0$.

Proof. Assume that conditions (16)-(25) hold. Using laws of probability,

$$\begin{split} & \mathbb{E}(Y^{a_{Y},a_{D},\overline{c}=0} \mid D_{K+1}^{a_{Y},a_{D},\overline{c}=0} = 0) \\ &= \sum_{\overline{l}_{K}} \mathbb{E}(Y^{a_{Y},a_{D},\overline{c}=0} \mid D_{K+1}^{a_{Y},a_{D},\overline{c}=0} = 0, \overline{L}_{K}^{a_{Y},a_{D},\overline{c}=0} = \overline{l}_{K}) \Pr(\overline{L}_{K}^{a_{Y},a_{D},\overline{c}=0} = \overline{l}_{K} \mid D_{K+1}^{a_{Y},a_{D},\overline{c}=0} = 0) \\ &= \sum_{\overline{l}_{K}} \mathbb{E}(Y^{a_{Y},a_{D},\overline{c}=0} \mid D_{K+1}^{a_{Y},a_{D},\overline{c}=0} = 0, \overline{L}_{K}^{a_{Y},a_{D},\overline{c}=0} = \overline{l}_{K}) \frac{\Pr(\overline{L}_{K}^{a_{Y},a_{D},\overline{c}=0} = \overline{l}_{K}, D_{K+1}^{a_{Y},a_{D},\overline{c}=0} = 0)}{\Pr(D_{K+1}^{a_{Y},a_{D},\overline{c}=0} = 0, \overline{L}_{K}^{a_{Y},a_{D},\overline{c}=0} = \overline{l}_{K}) \Pr(\overline{L}_{K}^{a_{Y},a_{D},\overline{c}=0} = \overline{l}_{K}, D_{K+1}^{a_{Y},a_{D},\overline{c}=0} = 0)} \\ &= \frac{\sum_{\overline{l}_{K}} \mathbb{E}(Y^{a_{Y},a_{D},\overline{c}=0} \mid D_{K+1}^{a_{Y},a_{D},\overline{c}=0} = 0, \overline{L}_{K}^{a_{Y},a_{D},\overline{c}=0} = \overline{l}_{K}) \Pr(\overline{L}_{K}^{a_{Y},a_{D},\overline{c}=0} = \overline{l}_{K}, D_{K+1}^{a_{Y},a_{D},\overline{c}=0} = 0)}{\Pr(D_{K+1}^{a_{Y},a_{D},\overline{c}=0} = 0)} \end{split}$$

(27)

Our task now remains to express each term in (27) as a function of observed data under the stated identifying conditions above. We begin with the term $\Pr(\overline{L}_{K}^{a_{Y},a_{D},\overline{c}=0} = \overline{l}_{K}, D_{K+1}^{a_{Y},a_{D},\overline{c}=0} = 0)$. By probability laws and a partitioning $L_{k+1} = (L_{A_{Y},k+1}, L_{A_{D},k+1})$,

 $k = 0, \ldots, K$, we have:

$$\Pr(\overline{L}_{K}^{a_{Y},a_{D},\overline{c}=0} = \overline{l}_{K}, D_{K+1}^{a_{Y},a_{D},\overline{c}=0} = 0)$$

$$= \Pr(D_{K+1}^{a_{Y},a_{D},\overline{c}=0} = 0 \mid \overline{L}_{K}^{a_{Y},a_{D},\overline{c}=0} = \overline{l}_{K}, D_{K}^{a_{Y},a_{D},\overline{c}=0} = 0)$$

$$\times \Pr(L_{A_{Y},K}^{a_{Y},a_{D},\overline{c}=0} = l_{A_{Y},K} \mid D_{K}^{a_{Y},a_{D},\overline{c}=0} = 0, \overline{L}_{K-1}^{a_{Y},a_{D},\overline{c}=0} = \overline{l}_{K-1}, L_{A_{D},K}^{a_{Y},a_{D},\overline{c}=0} = l_{A_{D},K})$$

$$\times \Pr(L_{A_{D},K}^{a_{Y},a_{D},\overline{c}=0} = l_{A_{D},K} \mid D_{K}^{a_{Y},a_{D},\overline{c}=0} = 0, \overline{L}_{K-1}^{a_{Y},a_{D},\overline{c}=0} = \overline{l}_{K-1})$$

$$\times \Pr(D_{K}^{a_{Y},a_{D},\overline{c}=0} = 0, \overline{L}_{K-1}^{a_{Y},a_{D},\overline{c}=0} = \overline{l}_{K-1})$$

Arguing iteratively:

$$= \prod_{s=0}^{K} \Pr(D_{s+1}^{a_{Y},a_{D},\overline{c}=0} = 0 \mid \overline{L}_{s}^{a_{Y},a_{D},\overline{c}=0} = \overline{l}_{s}, D_{s}^{a_{Y},a_{D},\overline{c}=0} = 0)$$

$$\times \Pr(L_{A_{Y},s}^{a_{Y},a_{D},\overline{c}=0} = l_{A_{Y},s} \mid D_{s}^{a_{Y},a_{D},\overline{c}=0} = 0, L_{s-1}^{a_{Y},a_{D},\overline{c}=0} = l_{s-1}, L_{A_{D},s}^{a_{Y},a_{D},\overline{c}=0} = l_{A_{D},s})$$

$$\times \Pr(L_{A_{D},s}^{a_{Y},a_{D},\overline{c}=0} = l_{A_{D},s} \mid D_{s}^{a_{Y},a_{D},\overline{c}=0} = 0, \overline{L}_{s-1}^{a_{Y},a_{D},\overline{c}=0} = \overline{l}_{s-1})$$

Using the dismissible component conditions * and the modified treatment assumption ** :

$$= \prod_{s=0}^{K} \Pr(D_{s+1}^{a=a_{D},\overline{c}=0} = 0 \mid \overline{L}_{s}^{a=a_{D},\overline{c}=0} = \overline{l}_{s}, D_{s}^{a=a_{D},\overline{c}=0} = 0)$$

$$\times \Pr(L_{A_{Y},s}^{a=a_{Y},\overline{c}=0} = l_{A_{Y},s} \mid D_{s}^{a=a_{Y},\overline{c}=0} = 0, \overline{L}_{s-1}^{a=a_{Y},\overline{c}=0} = \overline{l}_{s-1}, L_{A_{D},s}^{a=a_{Y},\overline{c}=0} = l_{A_{D},s})$$

$$\times \Pr(L_{A_{D},s}^{a=a_{D},\overline{c}=0} = l_{A_{D},s} \mid D_{s}^{a=a_{D},\overline{c}=0} = 0, \overline{L}_{s-1}^{a=a_{D},\overline{c}=0} = \overline{l}_{s-1}).$$
(28)

Remark on last equality

* The dismissible component conditions, which are defined as independencies, imply

the following equalities of conditional hazards (See Lemma 1, in Stensrud et al [13]),

$$\begin{aligned} \Pr(Y^{a_{Y},a_{D}=0,\bar{c}=0} = 1 \mid D_{k+1}^{a_{Y},a_{D}=0,\bar{c}=0} = 0, \bar{L}_{k}^{a_{Y},a_{D}=0,\bar{c}=0} = \bar{l}_{k}) \\ = \Pr(Y^{a_{Y},a_{D}=1,\bar{c}=0} = 1 \mid D_{k+1}^{a_{Y},a_{D}=1,\bar{c}=0} = 0, \bar{L}_{k}^{a_{Y},a_{D}=1,\bar{c}=0} = \bar{l}_{k}), \\ \Pr(D_{k+1}^{a_{Y}=0,a_{D},\bar{c}=0} = 1 \mid D_{k}^{a_{Y}=0,a_{D},\bar{c}=0} = 0, \bar{L}_{k}^{a_{Y}=0,a_{D},\bar{c}=0} = \bar{l}_{k}) \\ = \Pr(D_{k+1}^{a_{Y}=1,a_{D},\bar{c}=0} = 1 \mid D_{k}^{a_{Y}=1,a_{D},\bar{c}=0} = 0, \bar{L}_{k}^{a_{Y}=1,a_{D},\bar{c}=0} = \bar{l}_{k}), \\ \Pr(L_{A_{Y},k+1}^{a_{Y},a_{D}=1,\bar{c}=0} = l_{A_{Y},k+1} \mid D_{k+1}^{a_{Y},a_{D}=1,\bar{c}=0} = 0, \bar{L}_{k}^{a_{Y},a_{D}=1,\bar{c}=0} = \bar{l}_{k}, L_{A_{D},k+1}^{a_{Y},a_{D}=1,\bar{c}=0} = l_{A_{D},k+1}) \\ = \Pr(L_{A_{Y},k+1}^{a_{Y}=0,a_{D},\bar{c}=0} = l_{A_{Y},k+1} \mid D_{k+1}^{a_{Y},a_{D}=0,\bar{c}=0} = 0, \bar{L}_{k}^{a_{Y},a_{D}=0,\bar{c}=0} = \bar{l}_{k}) \\ \Pr(L_{A_{D},k+1}^{a_{Y}=0,a_{D},\bar{c}=0} = l_{A_{D},k+1} \mid D_{k+1}^{a_{Y}=0,a_{D},\bar{c}=0} = 0, \bar{L}_{k}^{a_{Y}=0,a_{D},\bar{c}=0} = \bar{l}_{k}) \\ = \Pr(L_{A_{D},k+1}^{a_{Y}=1,a_{D},\bar{c}=0} = l_{A_{D},k+1} \mid D_{k+1}^{a_{Y}=1,a_{D},\bar{c}=0} = 0, \bar{L}_{k}^{a_{Y}=1,a_{D},\bar{c}=0} = \bar{l}_{k}). \end{aligned}$$

** Note that the modified treatment assumption is defined with respect to Z_s , not L_s . Thus, we can only apply this condition to L_s such that $L_s \subset Z_k$. Clearly, it is practically sensible to select L_s such that $L_s \subset Z_k$. However, suppose that the investigator selected L_s such that $L'_s \subset L_s$ and $L'_s \not\subset Z_s$ and the dismissible component conditions hold. Then, the last equality still holds because, by definition of Z_s , L'_s does not exert effects on either Y or D_k , so it can be removed (and re-included) from all the conditioning sets.

End of Remark.

Next consider the term $\Pr(D_{K+1}^{a_Y,a_D,\overline{c}=0}=0)$ in the denominator of (27). Invoking probability rules, the dismissible component conditions and the modified treatment

assumption, we have:

$$\Pr(D_{K+1}^{a_{Y},a_{D},\overline{c}=0} = 0)$$

$$= \sum_{\overline{l}_{K}} \prod_{s=0}^{K} \Pr(D_{s+1}^{a_{Y},a_{D},\overline{c}=0} = 0 \mid \overline{L}_{s}^{a_{Y},a_{D},\overline{c}=0} = \overline{l}_{s}, D_{s}^{a_{Y},a_{D},\overline{c}=0} = 0)$$

$$\times \Pr(L_{A_{Y},s}^{a_{Y},a_{D},\overline{c}=0} = l_{A_{Y},s} \mid D_{s}^{a_{Y},a_{D},\overline{c}=0} = 0, \overline{L}_{s-1}^{a_{Y},a_{D},\overline{c}=0} = \overline{l}_{s-1}, L_{A_{D},s}^{a_{Y},a_{D},\overline{c}=0} = l_{A_{D},s})$$

$$\times \Pr(L_{A_{D},s}^{a_{Y},a_{D},\overline{c}=0} = l_{A_{D},s} \mid D_{s}^{a_{Y},a_{D},\overline{c}=0} = 0, \overline{L}_{s-1}^{a_{Y},a_{D},\overline{c}=0} = \overline{l}_{s-1})$$

$$= \sum_{\overline{l}_{K}} \prod_{s=0}^{K} \Pr(D_{s+1}^{a=a_{D},\overline{c}=0} = 0 \mid \overline{L}_{s}^{a=a_{D},\overline{c}=0} = \overline{l}_{s} = \overline{l}_{s}, D_{s}^{a=a_{D},\overline{c}=0} = 0)$$

$$\times \Pr(L_{A_{Y},s}^{a=a_{Y},\overline{c}=0} = l_{A_{Y},s} \mid D_{s}^{a=a_{Y},\overline{c}=0} = 0, \overline{L}_{s-1}^{a=a_{Y},\overline{c}=0} = \overline{l}_{s-1}, L_{A_{D},s}^{a=a_{Y},\overline{c}=0} = l_{A_{D},s})$$

$$\times \Pr(L_{A_D,s}^{a=a_D,\overline{c}=0} = l_{A_D,s} \mid D_s^{a=a_D,\overline{c}=0} = 0, \overline{L}_{s-1}^{a=a_D,\overline{c}=0} = \overline{l}_{s-1}).$$

Note that for $s \ge 0$, invoking exchangeability and positivity,

$$\begin{aligned} \Pr(D_{s+1}^{a=a_D,\overline{c}=0} = 0 \mid \overline{L}_s^{a=a_D,\overline{c}=0} = \overline{l}_s, D_s^{a=a_D,\overline{c}=0} = 0) \\ &= \Pr(D_{s+1}^{a=a_D,\overline{c}=0} = 0 \mid \overline{L}_s^{a=a_D,\overline{c}=0} = \overline{l}_s, D_s^{a=a_D,\overline{c}=0} = 0, D_0 = \overline{C}_0 = 0, L_0) \\ &= \frac{\Pr(D_{s+1}^{a=a_D,\overline{c}=0} = 0, \overline{L}_s^{a=a_D,\overline{c}=0} = \overline{l}_s \mid D_0 = \overline{C}_0 = 0, L_0, A = a_D)}{\Pr(D_s^{a=a_D,\overline{c}=0} = 0, \overline{L}_s^{a=a_D,\overline{c}=0} = \overline{l}_s \mid D_0 = \overline{C}_1 = 0, L_0, A = a_D)} \\ &= \frac{\Pr(D_{s+1}^{a=a_D,\overline{c}=0} = 0, \overline{L}_s^{a=a_D,\overline{c}=0} = \overline{l}_s \mid D_0 = \overline{C}_1 = 0, L_0, A = a_D)}{\Pr(D_s^{a=a_D,\overline{c}=0} = 0, \overline{L}_s^{a=a_D,\overline{c}=0} = \overline{l}_s \mid D_0 = \overline{C}_1 = 0, L_0, A = a_D)} \\ &= \Pr(D_{s+1}^{a=a_D,\overline{c}=0} = 0, \overline{L}_s^{a=a_D,\overline{c}=0} = \overline{l}_s \mid D_0 = \overline{C}_1 = 0, L_0, A = a_D)} \\ &= \Pr(D_{s+1}^{a=a_D,\overline{c}=0} = 0 \mid \overline{L}_s^{a=a_D,\overline{c}=0} = \overline{l}_s, D_s^{a=a_D,\overline{c}=0} = 0, D_0 = \overline{C}_1 = 0, L_0 = l_0, A = a_D)} \end{aligned}$$

Using consistency and positivity:

$$=\Pr(D_{s+1}^{a=a_D,\overline{c}=0}=0 \mid \overline{L}_s^{a=a_D,\overline{c}=0}=\overline{l}_s, D_s^{a=a_D,\overline{c}=0}=0, D_1=\overline{C}_1=0, \overline{L}_1=\overline{l}_1, A=a_D),$$

and arguing iteratively using exchangeability, consistency and the positivity conditions, we find that

(30)
$$\Pr(D_{s+1}^{a=a_D,\overline{c}=0} = 0 \mid \overline{L}_s^{a=a_D,\overline{c}=0} = \overline{l}_s, D_s^{a=a_D,\overline{c}=0} = 0)$$
$$= \Pr(D_{s+1} = 0 \mid \overline{L}_s = \overline{l}_s, D_s = C_s = 0, A = a_D),$$

and an analogous argument shows that

$$\Pr(L_{A_Y,s+1}^{a=a_Y,\overline{c}=0} = l_{A_Y,s+1} \mid L_{A_D,s+1}^{a=a_Y,\overline{c}=0} = l_{A_D,s+1}, \overline{L}_s^{a=a_Y,\overline{c}=0} = \overline{l}_s, D_{s+1}^{a=a_Y,\overline{c}=0} = 0)$$

$$(31) = \Pr(L_{A_Y,s+1} = l_{A_Y,s+1} \mid L_{A_D,s+1} = l_{A_D,s+1}, \overline{L}_s = \overline{l}_s, D_{s+1} = C_s = 0, A = a_Y),$$

and

(32)
$$\Pr(L_{A_D,s+1}^{a=a_D,\overline{c}=0} = l_{A_D,s+1} \mid \overline{L}_s^{a=a_D,\overline{c}=0} = \overline{l}_s, D_{s+1}^{a=a_D,\overline{c}=0} = 0)$$
$$= \Pr(L_{A_D,s+1} = l_{A_D,s+1} \mid \overline{L}_s = \overline{l}_s, D_{s+1} = C_s = 0, A = a_D).$$

Similarly,

$$\mathbb{E}(Y^{a_Y,a_D,\overline{c}=0} \mid D_{K+1}^{a_Y,a_D,\overline{c}=0} = 0, \overline{L}_K^{a_Y,a_D,\overline{c}=0} = \overline{l}_K)$$

$$=\mathbb{E}(Y^{a_Y,a_D,\overline{c}=0} \mid D_{K+1}^{a_Y,a_D,\overline{c}=0} = 0, \overline{L}_K^{a_Y,a_D,\overline{c}=0} = \overline{l}_K, L_0 = l_0, C_0 = D_0 = 0, A = a_Y)$$

$$=\mathbb{E}(Y^{a=a_Y,\overline{c}=0} \mid D_{K+1}^{a=a_Y,\overline{c}=0} = 0, \overline{L}_K^{a=a_Y,\overline{c}=0} = \overline{l}_K, L_0 = l_0, C_0 = D_0 = 0, A = a_Y)$$

$$=\sum_y y \Pr(Y^{a=a_Y,\overline{c}=0} = y \mid D_{K+1}^{a=a_Y,\overline{c}=0} = 0, \overline{L}_K^{a=a_Y,\overline{c}=0} = \overline{l}_K, L_0 = l_0, C_0 = D_0 = 0, A = a_Y),$$

and we can then argue iteratively using exchangeability, consistency and positivity, to find that

$$\Pr(Y^{a=a_Y,\overline{c}=0} = y \mid D_{K+1}^{a=a_Y,\overline{c}=0} = 0, \overline{L}_K^{a=a_Y,\overline{c}=0} = \overline{l}_K, L_0 = l_0, C_0 = D_0 = 0, A = a_Y)$$
$$= \Pr(Y = y \mid D_{k+1} = C_{k+1} = 0, \overline{L}_K = \overline{l}_K, A = a_Y).$$

Hence,

(33)
$$\mathbb{E}(Y^{a_Y,a_D,\overline{c}=0} \mid D_{K+1}^{a_Y,a_D,\overline{c}=0} = 0, \overline{L}_K^{a_Y,a_D,\overline{c}=0} = \overline{l}_K)$$
$$=\mathbb{E}(Y \mid D_{K+1} = C_{K+1} = 0, \overline{L}_K = \overline{l}_K, A = a_Y).$$

The proof is completed by substituting the counterfactual terms in (27) with the observed terms (30)-(33), using expressions (28) and (29).

The identification formula in Theorem 1 also follows from the general algorithm in Malinsky et al [21].

A.1. Alternative representation of the identification formula.

Theorem 2. An algebraically equivalent version of the identification formula (26) in the presence of censoring is

(34)
$$\frac{\mathbb{E}[W_{C,K}(a_Y)W_{D,K}(a_Y,a_D)W_{L_{A_D},K}(a_Y,a_D)(1-D_{K+1})Y \mid A=a_Y]}{\mathbb{E}[W_{C,K}(a_Y)W_{D,K}(a_Y,a_D)W_{L_{A_D},K}(a_Y,a_D)(1-D_{K+1}) \mid A=a_Y]},$$

where

$$W_{D,K}(a_Y, a_D) = \frac{\prod_{j=0}^k \Pr(D_{j+1} = 0 \mid C_{j+1} = D_j = 0, \overline{L}_j, A = a_D)}{\prod_{j=0}^k \Pr(D_{j+1} = 0 \mid C_{j+1} = D_j = 0, \overline{L}_j, A = a_Y)},$$

$$W_{L_{A_D},k}(a_Y, a_D) = \frac{\prod_{j=0}^k \Pr(L_{A_D,j} = l_{A_D,j} \mid C_j = D_j = 0, \overline{L}_{j-1}, A = a_D)}{\prod_{j=0}^k \Pr(L_{A_D,j} = l_{A_D,j} \mid C_j = D_j = 0, \overline{L}_{j-1}, A = a_Y)},$$

$$W_{C,K}(a_D) = \frac{I(C_{k+1} = 0)}{\prod_{j=0}^k \Pr(C_{j+1} = 0 \mid C_j = D_j = 0, \overline{L}_j, A = a_D)}.$$

Selecting the partition $L_{A_Y,k+1} = L_{k+1}$ and $L_{A_D,k+1} = \emptyset$, consistent with identification under A_Y partial isolation (see Stensrud et al. [13, Appendix C]), the weights in formula (34) reduce to $W_{1,K}(a_Y, a_D)$ defined in Section 9 of the main text in the absence of censoring. Proof. Define

$$W'_{C,k}(a) = \frac{1}{\prod_{j=0}^{k} \Pr(C_{j+1} = 0 \mid C_j = D_j = 0, \overline{L}_j, A = a)}.$$

We have

$$\begin{split} \mathbb{E}[W_{C,K}(a_{Y})W_{D,K}(a_{Y},a_{D})W_{L_{A_{D}},K}(a_{Y},a_{D})(1-D_{K+1})Y \mid A = a_{Y}] \\ = & \sum_{y} \sum_{\overline{l}_{k}} \sum_{\overline{d}_{k+1}} \sum_{\overline{b}_{k+1}} [\Pr(Y = y, d_{k+1}, c_{k+1}, \overline{L}_{k} = \overline{l}_{k} \mid A = a_{Y})W_{C,k}'(a)W_{D,k}(a_{Y}, a_{D})W_{L_{A_{D}},k}(a_{Y}, a_{D}) \\ & \times y(1-d_{k+1})(1-c_{k+1})] \\ = & \sum_{y} \sum_{\overline{l}_{k}} y[\Pr(Y = y, \overline{L}_{k} = \overline{l}_{k}, D_{k+1} = C_{k+1} = 0 \mid A = a_{Y})W_{C,k}'(a_{Y})W_{D,k}(a_{Y}, a_{D})W_{L_{A_{D}},k}(a_{Y}, a_{D})] \\ = & \sum_{y} \sum_{\overline{l}_{k}} y[\Pr(Y = y \mid D_{k+1} = C_{k+1} = 0, \overline{L}_{k} = \overline{l}_{k}, A = a_{Y}) \\ & \times \Pr(D_{k+1} = 0 \mid \overline{C}_{k+1} = \overline{D}_{k} = 0, \overline{L}_{k} = \overline{l}_{k}, A = a_{Y}) \\ & \times \Pr(C_{k+1} = 0 \mid \overline{D}_{k} = \overline{C}_{k} = 0, \overline{L}_{k} = \overline{l}_{k}, A = a_{Y}) \Pr(\overline{L}_{k} = \overline{D}_{k} = \overline{D}_{k} = 0, A = a_{Y}) \\ & \times \Pr(\overline{D}_{k} = \overline{C}_{k} = 0 \mid A = a_{Y}) \\ & \times \Pr(\overline{D}_{k} = \overline{C}_{k} = 0 \mid A = a_{Y}) \\ & \times \Pr(\overline{D}_{k} = \overline{C}_{k} = 0 \mid A = a_{Y}) \\ & \times \Pr(\overline{D}_{k} = \overline{C}_{k} = 0 \mid A = a_{Y}) \\ & \times \Pr(D_{k+1} = 0 \mid \overline{D}_{k+1} = C_{k+1} = 0, \overline{L}_{k} = \overline{l}_{k}, A = a_{Y}) \\ & \times \Pr(D_{k+1} = 0 \mid \overline{C}_{k+1} = \overline{D}_{k} = 0, \overline{L}_{k} = \overline{l}_{k}, A = a_{Y}) \\ & \times \Pr(C_{k+1} = 0 \mid \overline{D}_{k} = \overline{C}_{k} = 0, \overline{L}_{k} = \overline{l}_{k}, A = a_{Y}) \\ & \times \Pr(C_{k+1} = 0 \mid \overline{D}_{k} = \overline{C}_{k} = 0, \overline{L}_{k} = \overline{l}_{k}, A = a_{Y}) \Pr(L_{k} = l_{k} \mid \overline{C}_{k} = \overline{D}_{k} = 0, \overline{L}_{k-1} = \overline{l}_{k-1}, A = a_{Y}) \\ & \times \Pr(\overline{D}_{k} = \overline{C}_{k} = 0, \overline{L}_{k-1} = \overline{l}_{k-1} \mid A = a_{Y}) \\ & \times \Pr(\overline{D}_{k} = \overline{C}_{k} = 0, \overline{L}_{k-1} = \overline{l}_{k-1} \mid A = a_{Y}) \\ & \times W_{C,k}'(a_{Y})W_{D,k}(a_{Y}, a_{D})W_{L_{A_{D},k}}(a_{Y}, a_{D})]. \end{split}$$

46

We use laws of probability to express $\Pr(\overline{D}_k = \overline{C}_k = 0, \overline{L}_{k-1} = \overline{l}_{k-1} \mid A = a_Y)$ as

$$Pr(D_{k} = 0 | C_{k} = D_{k-1} = 0, \overline{L}_{k-1} = \overline{l}_{k-1}, A = a_{Y})$$

$$\times Pr(C_{k} = 0 | D_{k-1} = C_{k-1} = 0, \overline{L}_{k-1} = \overline{l}_{k-1}, A = a_{Y})$$

$$\times Pr(L_{k-1} = l_{k-1} | C_{k-1} = D_{k-1} = 0, \overline{L}_{k-2} = \overline{l}_{k-2}, A = a_{Y})$$

$$\times Pr(\overline{D}_{k-1} = 0, \overline{L}_{k-2} = \overline{l}_{k-2}, \overline{C}_{k-1} = 0 | A = a_{Y}).$$

Arguing iteratively we have

where we used that $L_k = (L_{A_Y,j}, L_{A_D,j})$ in the second equality.

By plugging in the expressions for the weights $W'_{C,k}(a_Y)$, $W_{D,k}(a_Y, a_D)$ and $W_{L_{A_D},k}(a_Y, a_D)$ we obtain

$$= \sum_{y} \sum_{\overline{l_k}} y \Big[\Pr(Y = y \mid D_{k+1} = C_{k+1} = 0, \overline{L}_k = \overline{l}_k, A = a_Y) \\\prod_{j=0}^k \Big[\Pr(D_{j+1} = 0 \mid C_{j+1} = D_j = 0, \overline{L}_j = \overline{l}_j, A = a_D) \\\times \Pr(L_{A_Y, j} = l_{A_Y, j} \mid C_j = D_j = 0, \overline{L}_{j-1} = \overline{l}_{j-1}, L_{A_D, j} = l_{A_D, j}, A = a_Y) \\\times \Pr(L_{A_D, j} = l_{A_D, j} \mid C_j = D_j = 0, \overline{L}_{j-1} = \overline{l}_{j-1}, A = a_D) \Big] \Big].$$

We can use analogous steps to find an expression for the denominator,

$$\mathbb{E}][W_{C,K}(a_Y)W_{D,K}(a_Y, a_D)W_{L_{A_D},K}(a_Y, a_D)(1 - D_{K+1}) \mid A = a_Y]$$

$$= \sum_{\overline{l_k}} \left[\prod_{j=0}^k \left[\Pr(D_{j+1} = 0 \mid C_{j+1} = D_j = 0, \overline{L}_j = \overline{l}_j, A = a_D) \right] \times \Pr(L_{A_Y,j} = l_{A_Y,j} \mid C_j = D_j = 0, \overline{L}_{j-1} = \overline{l}_{j-1}, l_{A_D,j}, A = a_Y) \times \Pr(L_{A_D,j} = l_{A_D,j} \mid C_j = D_j = 0, \overline{L}_{j-1} = \overline{l}_{j-1}, A = a_D) \right],$$

which completes the proof.

Appendix B. Dismissible component conditions imply A_Y partial isolation

Lemma 1. If the dismissible component conditions (9)-(11) hold, then A_Y partial isolation holds.

Proof. We give a proof by contradiction. Suppose the (9)-(11) hold, but A_Y partial isolation fails. Then, if there is a direct arrow $A_Y \to D_{k+1}$ for any $k \in \{0, \ldots, K\}$, this arrow would violate (10), which is a contradiction.

Alternatively, A_Y partial isolation can only be violated if there exists a W such that $A_Y \to W \to \dots \to D_{k+1}$ for any $k \in \{0, \dots, K\}$. However, if $W \subset \overline{L}_k$, which implies that W is measured, then (11) is violated, which is a contradiction. If W is unmeasured, then either (10) is violated or (11) is violated, which is a contradiction.

Appendix C. Non-parametric influence function and doubly robust estimators

Here we derive the non-parametric influence function for the identification formula (12) from the main text. This function equals $\mathbb{E}(Y^{a_Y,a_D} \mid D_{K+1}^{a_Y,a_D} = 0)$ for $a_Y \neq a_D$ under the modified treatment assumption, A_Y partial isolation, the absence of censoring and the identifying conditions of Section 8.

Theorem 3. The nonparametric influence function of the estimand (12) under a data generating model p is

$$\frac{1}{\mathbb{E}_p(1 - D_{K+1} \mid A = a_D)} \times \begin{cases} \frac{I(A = a_D)}{P(A = a_D)} (1 - D_{K+1}) \mathbb{E}_p(Y \mid D_{K+1} = 0, A = a_Y, \overline{L}_K) \\ + \frac{I(A = a_Y)}{P(A = a_Y)} \frac{f_{\underline{L}_1, \overline{D}_{K+1} \mid L_0, A}(\underline{L}_1, 0 \mid L_0, a_D)}{f_{\underline{L}_1, \overline{D}_{K+1} \mid L_0, A}(\underline{L}_1, 0 \mid L_0, a_Y)} (1 - D_{K+1}) [Y - \mathbb{E}_p(Y \mid D_{K+1} = 0, A, \overline{L}_K)] \end{cases}$$

(35)

$$-\frac{I(A=a_D)(1-D_{K+1})}{P(D_{K+1}=0, A=a_D)} \mathbb{E}_p(Y \mid D_{K+1}=0, A=a_Y, \overline{L}_K) f_{\underline{L}_1, \overline{D}_{K+1} \mid L_0, A}(\underline{L}_1, 0 \mid L_0, a_D) f_{L_0}(L_0) \bigg\}$$

Proof. We follow previous results on nonparametric influence functions [24, 35, 36, 37]. Let $\nu^1(p_t)$ denote the nonparametric influence function for the estimand (12) under a law p_t , where $t \in [0, 1]$ indexes a regular parametric submodel such that p_0

is the true data generating model. Note that we can re-express (12) as

$$\nu(p_t) = \frac{\alpha(p_t)}{\beta(p_t)} = \frac{\mathbb{E}(\mathbb{E}(Y \mid D_{K+1} = 0, \overline{L}_K, A = a_Y)(1 - D_{K+1}) \mid A = a_D)}{\mathbb{E}(1 - D_{K+1} \mid A = a_D)}.$$

To derive the influence function for our target parameter $\nu(p_t) = h(\alpha(p_t), \beta(p_t)) = \frac{\alpha(p_t)}{\beta(p_t)}$, we apply derivation by parts,

$$\nu^{1}(p_{t}) = \frac{1}{\beta(p_{t})} \alpha^{1}(p_{t}) - \frac{\alpha(p_{t})}{[\beta(p_{t})]^{2}} \beta^{1}(p_{t})$$
$$= \frac{1}{\beta(p_{t})} (\alpha^{1}(p_{t}) - \nu(p_{t})\beta^{1}(p_{t})).$$

First,

$$\begin{split} & \frac{do(p_{t})}{dt} \Big|_{t=0} \\ &= \frac{dt}{dt} \mathbb{E}_{p_{t}} (\mathbb{E}_{p_{0}} \left(Y \mid D_{K+1} = 0, A = a_{Y}, \overline{L}_{K} \right) (1 - D_{K+1}) \mid A = a_{D} \right) \Big|_{t=0} \\ &+ \mathbb{E}_{p_{0}} \left[\frac{d}{dt} \mathbb{E}_{p_{0}} (Y \mid D_{K+1} = 0, A = a_{Y}, \overline{L}_{K}) \right|_{t=0} (1 - D_{K+1}) \mid A = a_{D} \right] \\ &= \mathbb{E}_{p_{0}} \left[\mathbb{E}_{p_{0}} \left(Y \mid D_{K+1} = 0, A = a_{Y}, \overline{L}_{K} \right) (1 - D_{K+1}) B_{D_{K+1}, \overline{L}_{K}, A = a_{D}} \right] \\ &+ \mathbb{E}_{p_{0}} \left[\mathbb{E}_{p_{0}} \left(Y \mid D_{K+1} = 0, A = a_{Y}, \overline{L}_{K} \right) (1 - D_{K+1}) \mid A = a_{D} \right] \\ &= \mathbb{E}_{p_{0}} (\mathbb{E}_{p_{0}} (Y \mid D_{K+1} = 0, A = a_{Y}, \overline{L}_{K}) (1 - D_{K+1}) \\ &- \mathbb{E}_{p_{0}} (\mathbb{E}_{p_{0}} (Y \mid D_{K+1} = 0, A = a_{Y}, \overline{L}_{K}) (1 - D_{K+1}) \\ &- \mathbb{E}_{p_{0}} (\mathbb{E}_{p_{0}} (Y \mid D_{K+1} = 0, A = a_{Y}, \overline{L}_{K}) (1 - D_{K+1}) \mid A = a_{D}) \right] \times g_{D_{K+1}, \overline{L}_{K}, |A = a_{D}|} \\ &+ \mathbb{E}_{p_{0}} (\mathbb{E}_{p_{0}} (Y \mid D_{K+1} = 0, A = a_{Y}, \overline{L}_{K}) (1 - D_{K+1}) \mid A = a_{D}) \\ &= \mathbb{E}_{p_{0}} \left[\frac{I(A = a_{D})}{P(A = a_{D})} \left\{ \mathbb{E}_{p_{0}} \left[Y \mid D_{K+1} = 0, A = a_{Y}, \overline{L}_{K} \right] (1 - D_{K+1}) \right] \\ &- \mathbb{E}_{p_{0}} \left[\frac{I(A = a_{D})}{P(A = a_{D})} \left\{ \mathbb{E}_{p_{0}} \left[Y \mid D_{K+1} = 0, A = a_{Y}, \overline{L}_{K} \right] (1 - D_{K+1}) \right] \\ &- \mathbb{E}_{p_{0}} \left[\frac{I(A = a_{D})}{P(A = a_{D})} \mathbb{E}_{p_{0}} (Y \mid D_{K+1} = 0, A = a_{Y}, \overline{L}_{K}) (1 - D_{K+1}) \right] \right\} \\ &\times g_{Y \mid D_{K+1}, \overline{L}_{K}, A} \mid D_{K+1} = 0, \overline{L}_{K} (1 - D_{K+1}) \right] \\ &= \frac{1}{P(A = a_{D})} \mathbb{E}_{p_{0}} \left[I(A = a_{D}) \left\{ \mathbb{E}_{p_{0}} (Y \mid D_{K+1} = 0, A = a_{Y}, \overline{L}_{K}) (1 - D_{K+1}) \right\} \\ &- \mathbb{E}_{p_{0}} \left[\frac{I(A = a_{D})}{P(A = a_{D})} \mathbb{E}_{p_{0}} (Y \mid D_{K+1} = 0, A = a_{Y}, \overline{L}_{K}) (1 - D_{K+1}) \right] \right\} \\ &= \frac{1}{P(A = a_{D})} \mathbb{E}_{p_{0}} \left\{ I(A = a_{D}) \left\{ \mathbb{E}_{p_{0}} (Y \mid D_{K+1} = 0, A = a_{Y}, \overline{L}_{K}) (1 - D_{K+1}) \right\} \\ &- \mathbb{E}_{p_{0}} \left[\frac{I(A = a_{D})}{P(A = a_{D})} \mathbb{E}_{p_{0}} \left\{ \frac{I(A = a_{D})}{P(A = a_{D})} \mathbb{E}_{p_{0}} (Y \mid D_{K+1} = 0, A = a_{Y}, \overline{L}_{K}) (1 - D_{K+1}) \right\} \\ &- \mathbb{E}_{p_{0}} \left[\frac{I(A = a_{D})}{P(A = a_{D})} \mathbb{E}_{p_{0}} \left\{ \frac{I(A = a_{D})}{P(A = a_{D})} \mathbb{E}_{p_{0}} \left\{ \frac{I(A = a_{D})}{P(A = a_{D})$$

52

Hereby all expected values $\mathbb{E}(\cdot)$ are taken with respect to p_0 , so we omit the subscript. Consider the last line in the expression above,

$$\begin{split} & \mathbb{E}\left[\frac{I(A=a_{D})}{P(A=a_{D})}\mathbb{E}\Big(\frac{I(A=a_{Y})(1-D_{K+1})}{P(A=a_{Y}\mid D_{K+1}=0,\overline{L}_{K})P(D_{K+1}=0\mid \overline{L}_{K})}\right] \\ & [Y-\mathbb{E}(Y\mid D_{K+1}=0,A,\overline{L}_{K})]\times g_{Y\mid D_{K+1},\overline{L}_{K},A}\mid \overline{L}_{K}\Big)(1-D_{K+1})\right] \\ & = \mathbb{E}\left[\frac{I(A=a_{D})}{P(A=a_{D})}(1-D_{K+1})\mathbb{E}\Big(\frac{I(A=a_{Y})(1-D_{K+1})}{P(A=a_{Y},D_{K+1}=0\mid \overline{L}_{K})}[Y-\mathbb{E}(Y\mid D_{K+1}=0,A,\overline{L}_{K})]\right] \\ & \times g_{Y\mid D_{K+1},\overline{L}_{K},A}\mid \overline{L}_{K}\Big)\right] \\ & = \mathbb{E}\left[\frac{P(A=a_{D},D_{K+1}=0\mid \overline{L}_{K})}{P(A=a_{D})}\frac{I(A=a_{Y})(1-D_{K+1})}{P(A=a_{Y},D_{K+1}=0\mid \overline{L}_{K})}[Y-\mathbb{E}(Y\mid D_{K+1}=0,A,\overline{L}_{K})]\right] \\ & \times g_{Y\mid D_{K+1},\overline{L}_{K},A}\right] \\ & = \mathbb{E}\left[\frac{P(A=a_{D},D_{K+1}=0\mid \overline{L}_{K})}{P(A=a_{D})}\frac{I(A=a_{Y})(1-D_{K+1})}{P(A=a_{Y},D_{K+1}=0\mid \overline{L}_{K})}[Y-\mathbb{E}(Y\mid D_{K+1},A,\overline{L}_{K})]\right] \\ & \times \frac{(g_{Y\mid D_{K+1},\overline{L}_{K},A}+g_{D_{K+1},\overline{L}_{K},A})}{P(A=a_{D})}\frac{1}{P(A=a_{Y},D_{K+1}=0\mid \overline{L}_{K})}}{P(A=a_{Y},D_{K+1}=0\mid \overline{L}_{K})}[Y-\mathbb{E}(Y\mid D_{K+1},A,\overline{L}_{K})] \\ & \times \frac{(g_{Y\mid D_{K+1},\overline{L}_{K},A}+g_{D_{K+1},\overline{L}_{K},A})}{P(A=a_{D})}\frac{1}{P(A=a_{Y},D_{K+1}=0\mid \overline{L}_{K})}}{P(A=a_{Y},D_{K+1}=0\mid \overline{L}_{K})}[Y-\mathbb{E}(Y\mid D_{K+1},A,\overline{L}_{K})] \\ & \times (g_{Y\mid D_{K+1},\overline{L}_{K},A}+g_{D_{K+1},\overline{L}_{K},A})}{P(A=a_{D},D_{K+1},\overline{L}_{K},A}} \end{bmatrix}$$

Thus,

$$\begin{aligned} &\alpha^{1}(p_{0}) \\ = \frac{I(A = a_{D})}{P(A = a_{D})} \Big[\mathbb{E} \left(Y \mid D_{K+1} = 0, A = a_{Y}, \overline{L}_{K} \right) (1 - D_{K+1}) \\ &- \mathbb{E} \Big(\frac{I(A = a_{D})}{P(A = a_{D})} \mathbb{E} \Big(Y \mid D_{K+1} = 0, A = a_{Y}, \overline{L}_{K} \Big) (1 - D_{K+1}) \Big) \Big] \\ + \frac{P(A = a_{D}, D_{K+1} = 0 \mid \overline{L}_{K})}{P(A = a_{D})} \frac{I(A = a_{Y})(1 - D_{K+1})}{P(A = a_{Y}, D_{K+1} = 0 \mid \overline{L}_{K})} [Y - \mathbb{E}(Y \mid D_{K+1} = 0, A, \overline{L}_{K})]. \end{aligned}$$

We can derive the influence function $\beta^1(p)$ of the denominator using a similar but simpler argument for $\frac{d\beta(p_t)}{dt}\Big|_{t=0}$ to find that

$$\beta^{1}(p_{0}) = \frac{I(A = a_{D})}{P(A = a_{D})} [P(D_{K+1} = 1 \mid A) - D_{K+1}]$$
$$= \frac{I(A = a_{D})}{P(A = a_{D})} [(1 - D_{K+1}) - P(D_{K+1} = 0 \mid A)].$$

Finally, using the above results and derivation by parts we have

$$\begin{split} \nu^{1}(p) &= \frac{1}{\beta(p)} \times \left\{ \frac{I(A=a_{D})}{P(A=a_{D})} \left[\mathbb{E}_{p}(Y \mid D_{K+1}=0, A=a_{Y}, \overline{L}_{K})(1-D_{K+1}) \right] \right] \\ &\quad - \mathbb{E}_{p} \left[\frac{I(A=a_{D})}{P(A=a_{D})} \mathbb{E}_{p}(Y \mid D_{K+1}=0, A=a_{Y}, \overline{L}_{K})(1-D_{K+1}) \right] \right] \\ &\quad + \frac{P(A=a_{D}, D_{K+1}=0 \mid \overline{L}_{K})}{P(A=a_{D})} \frac{I(A=a_{Y})(1-D_{K+1})}{P(A=a_{Y}, D_{K+1}=0 \mid \overline{L}_{K})} [Y - \mathbb{E}_{p}(Y \mid D_{K+1}=0, A, \overline{L}_{K})] \\ &\quad - \frac{I(A=a_{D})}{P(A=a_{D})} [(1-D_{K+1}) - P(D_{K+1}=0 \mid A)] \\ &\quad \times \frac{\mathbb{E}_{p}(\mathbb{E}_{p}(Y \mid D_{K+1}=0, A=a_{Y}, \overline{L}_{K})(1-D_{K+1}) \mid A=a_{D})}{P(D_{K+1}=0 \mid A=a_{D})} \right\} \\ &= \frac{1}{\beta(p)} \times \left\{ \frac{I(A=a_{D})}{P(A=a_{D})} \left[(1-D_{K+1})\mathbb{E}_{p}(Y \mid D_{K+1}=0, A=a_{Y}, \overline{L}_{K}) \right] \\ &\quad - \mathbb{E}_{p} \left[\frac{I(A=a_{D})}{P(A=a_{D})} (1-D_{K+1})\mathbb{E}_{p}(Y \mid D_{K+1}=0, A=a_{Y}, \overline{L}_{K}) \right] \\ &\quad - \mathbb{E}_{p} \left[\frac{I(A=a_{D})}{P(A=a_{D})} (1-D_{K+1})\mathbb{E}_{p}(Y \mid D_{K+1}=0, A=a_{Y}, \overline{L}_{K}) \right] \\ &\quad - \frac{I(A=a_{D}, D_{K+1}=0 \mid \overline{L}_{K})}{P(A=a_{D})} \frac{I(A=a_{Y})(1-D_{K+1})}{P(A=a_{D})P(D_{K+1}=0 \mid A=a_{D})} \mathbb{E}_{p}(Y \mid D_{K+1}=0, A=a_{Y}, \overline{L}_{K})) \\ &\quad - \mathbb{E}_{p} \left[\frac{I(A=a_{D})}{P(A=a_{D})} (1-D_{K+1})\mathbb{E}_{p}(Y \mid D_{K+1}=0, A=a_{Y}, \overline{L}_{K}) \right] \right] \right\} \\ &= \frac{1}{\beta(p)} \times \left\{ \frac{I(A=a_{D})}{P(A=a_{D})} (1-D_{K+1})\mathbb{E}_{p}(Y \mid D_{K+1}=0, A=a_{Y}, \overline{L}_{K}) \right] \\ &\quad - \frac{I(A=a_{D})}{P(A=a_{D})} (1-D_{K+1})\mathbb{E}_{p}(Y \mid D_{K+1}=0, A=a_{Y}, \overline{L}_{K}) \right] \\ &\quad + \frac{I(A=a_{D})}{P(A=a_{D})} (1-D_{K+1})\mathbb{E}_{p}(Y \mid D_{K+1}=0, A=a_{Y}, \overline{L}_{K}) \\ &\quad + \frac{I(A=a_{D})}{P(A=a_{D})} (1-D_{K+1})\mathbb{E}_{p}(Y \mid D_{K+1}=0, A=a_{Y}, \overline{L}_{K}) \\ &\quad + \frac{I(A=a_{D})}{P(A=a_{D})} (1-D_{K+1})\mathbb{E}_{p}(Y \mid D_{K+1}=0, A=a_{Y}, \overline{L}_{K}) \\ &\quad + \frac{I(A=a_{D})}{P(A=a_{D})} (1-D_{K+1})\mathbb{E}_{p}(Y \mid D_{K+1}=0, A=a_{Y}, \overline{L}_{K}) \\ &\quad + \frac{I(A=a_{D})}{P(A=a_{D})} (1-D_{K+1})\mathbb{E}_{p}(Y \mid D_{K+1}=0, A=a_{Y}, \overline{L}_{K}) \\ &\quad + \frac{I(A=a_{D})}{P(A=a_{D})} (1-D_{K+1})\mathbb{E}_{p}(Y \mid D_{K+1}=0, A=a_{Y}, \overline{L}_{K}) \\ &\quad + \frac{I(A=a_{D})}{P(A=a_{D})} \mathbb{E}_{p}(Y \mid D_{K+1}=0, A=a_{Y}, \overline{L}_{K}) \\ &\quad + \frac{I(A=a_{D})}{P(A=a_{D})} \mathbb{E}_{p}(Y \mid D_{K+1}=0, A=a_{Y}, \overline{L}_{K}) \\ &\quad + \frac{I(A=a_{D})}{P(A=a_{D})} \mathbb{E}_{p}$$

where the last line in the last equality follows from iterative expectations because

$$\begin{split} & \mathbb{E}_p \left[\frac{I(A = a_D)(1 - D_{K+1})}{P(D_{K+1} = 0, A = a_D)} \mid \overline{L}_K \right] \\ = & \frac{\mathbb{E}_p[I(A = a_D)(1 - D_{K+1}) \mid \overline{L}_K]}{P(A = a_D)P(D_{K+1} = 0 \mid A = a_D)} \\ = & \frac{f_{\underline{L}_1, \overline{D}_{K+1} \mid L_0, A}(\underline{L}_1, 0 \mid L_0, a_D)}{P(D_{K+1} = 0 \mid A = a_D)f_{\underline{L}_1}(\underline{L}_1)}. \end{split}$$

C.1. Constructing a doubly robust estimator. Let superscript ~ denote an estimator. The influence function (35) motivates the following M-estimator $\hat{\nu}_{dr,a_Y,a_D}$, which is a solution to

$$\sum_{i=1}^{n} \hat{U}_i(\nu_{a_Y, a_D}) = 0,$$

where

$$\begin{split} U(\nu_{a_Y,a_D}) &= \frac{1}{\beta(p)} \times \left\{ \frac{I(A=a_D)}{P(A=a_D)} (1-D_{K+1}) \mathbb{E}(Y \mid D_{K+1}=0, A=a_Y, \overline{L}_K) \right. \\ &+ \frac{I(A=a_Y)}{P(A=a_Y)} \frac{f_{\underline{L}_1, \overline{D}_{K+1} \mid L_0, A}(\underline{L}_1, 0 \mid L_0, a_D)}{f_{\underline{L}_1, \overline{D}_{K+1} \mid L_0, A}(\underline{L}_1, 0 \mid L_0, a_Y)} (1-D_{K+1}) [Y - \mathbb{E}(Y \mid D_{K+1}=0, A, \overline{L}_K)] \right\} - \nu_{a_Y, a_D}, \end{split}$$

and, analogously, $\hat{U}(\nu_{a_Y,a_D})$ is defined as above but evaluated under the estimators $\tilde{\mathbb{E}}(Y \mid D_{K+1} = 0, A, \overline{L}_K)$, $\tilde{f}_{\underline{L}_1, D_{K+1} \mid L_0, A}(\underline{L}_1, 0 \mid L_0, A)$ and $\tilde{\beta}(p_t)$.

Note that the estimator $\hat{\nu}_{dr,a_Y,a_D}$ is equivalent to the one step estimator derived from the influence function $\nu_{\tilde{P}}^1$, specifically $\hat{\nu}_{dr,a_Y,a_D} = \nu(\tilde{P}) + \mathbb{P}_n(\nu_{\tilde{P}}^1)$ where $\nu(\tilde{P})$ is the naive plug-in estimator of ν_{a_Y,a_D} and $\mathbb{P}_n(\cdot)$ is the empirical law. This can be seen by the following argument:

56

let $\theta_{\tilde{P}}$ be the last term of $\nu_{\tilde{P}}^1$ in (35), and note that $\mathbb{P}_n(\theta_{\tilde{P}}) = \nu(\tilde{P})$, that is,

$$\begin{split} &\mathbb{P}_{n}(\theta_{\tilde{P}}) \\ = &\mathbb{P}_{n}\left(\frac{I(A=a_{D})(1-D_{K+1})}{\tilde{\beta}\tilde{P}(D_{K+1}=0, A=a_{D})}\tilde{\mathbb{E}}(Y \mid D_{K+1}=0, A=a_{Y}, \overline{L}_{K})\tilde{P}_{\underline{L}_{1}, D_{K+1} \mid L_{0}, A}(\underline{L}_{1}, 0 \mid L_{0}, a_{D})\tilde{f}_{L_{0}}(L_{0})\right) \\ = &\mathbb{P}_{n}\left(\frac{1}{\tilde{\beta}}\tilde{\mathbb{E}}(Y \mid D_{K+1}=0, A=a_{Y}, \overline{L}_{K})\tilde{P}_{\underline{L}_{1}, D_{K+1} \mid L_{0}, A}(\underline{L}_{1}, 0 \mid L_{0}, a_{D})\tilde{f}_{L_{0}}(L_{0})\right), \end{split}$$

where $\tilde{\beta}(p)$ are $\tilde{P}(D_{K+1} = 0, A = a_D)$ are empirical averages.

Given that $\beta(p)$ can be estimated consistently with the sample average $\tilde{\beta} = \mathbb{E}_n(1 - D_{K+1} \mid A = a_D)$, in the next section we show that $\hat{\nu}_{dr,a_Y,a_D}$ is doubly robust, in the sense that $\mathbb{E}(\hat{U}(\nu_{a_Y,a_D})) = 0$ if either $\mathbb{E}(Y \mid D_{K+1} = 0, A, \overline{L}_K)$ or $f_{\underline{L}_1,\overline{D}_{K+1}\mid L_0,A}(\underline{L}_1, 0 \mid L_0, a)$ is consistently estimated by $\tilde{\mathbb{E}}(Y \mid D_{K+1} = 0, A, \overline{L}_K)$ or $\tilde{f}_{\underline{L}_1,D_{K+1}\mid L_0,A}(\underline{L}_1, 0 \mid L_0, a)$ but not necessarily both. We show this in Section C.2.

C.2. Proof of doubly robustness. First we express $\mathbb{E}(\hat{U}(\nu_{a_Y,a_D}) + \nu_{a_Y,a_D})$

$$\begin{split} & \mathbb{E}(U(\nu_{a_{Y},a_{D}}) + \nu_{a_{Y},a_{D}}) \\ & = \frac{1}{\beta} \times \left\{ \mathbb{E}[\frac{I(A = a_{D})}{P(A = a_{D})}(1 - D_{K+1})\mathbb{\tilde{E}}(Y \mid D_{K+1} = 0, A = a_{Y}, \overline{L}_{K})] \\ & + \mathbb{E}[\frac{I(A = a_{Y})}{P(A = a_{Y})} \frac{\tilde{f}_{L_{1},D_{K+1}\midL_{0},A}(\underline{L}_{1}, 0 \mid L_{0}, a_{D})}{\tilde{f}_{L_{2},D_{K+1}\midL_{0},A}(\underline{L}_{1}, 0 \mid L_{0}, a_{D})}(1 - D_{K+1})[Y - \mathbb{\tilde{E}}(Y \mid D_{K+1} = 0, A, \overline{L}_{K})]] \right\}. \\ & = \frac{1}{\beta} \times \left\{ \mathbb{E}[\mathbb{E}[\frac{I(A = a_{D})}{P(A = a_{Y})} \frac{\tilde{f}_{L_{1},D_{K+1}\midL_{0},A}(\underline{L}_{1}, 0 \mid L_{0}, a_{D})}{\tilde{f}_{L_{1},D_{K+1}\midL_{0},A}(\underline{L}_{1}, 0 \mid L_{0}, a_{D})}(1 - D_{K+1})[Y - \mathbb{\tilde{E}}(Y \mid D_{K+1} = 0, A, \overline{L}_{K})] \mid \overline{L}_{K}]] \right\}. \\ & = \frac{1}{\beta} \times \left\{ \mathbb{E}[\mathbb{\tilde{E}}(Y \mid D_{K+1} = 0, A = a_{Y}, \overline{L}_{K})\mathbb{E}[\frac{I(A = a_{D})}{P(A = a_{D})}(1 - D_{K+1}) \mid \overline{L}_{K}]] \\ & + \mathbb{E}\Big[\frac{1}{P(A = a_{Y})} \frac{\tilde{f}_{L_{1},D_{K+1}\midL_{0},A}(\underline{L}_{1}, 0 \mid L_{0}, a_{D})}{\tilde{f}_{L_{1},D_{K+1}\midL_{0},A}(\underline{L}_{1}, 0 \mid L_{0}, a_{D})} (\mathbb{E}[I(A = a_{Y})(1 - D_{K+1})Y \mid \overline{L}_{K}] \\ & - \mathbb{E}[I(A = a_{Y}) \frac{\tilde{f}_{L_{1},D_{K+1}\midL_{0},A}(\underline{L}_{1}, 0 \mid L_{0}, a_{D})}{\tilde{f}_{L_{1},D_{K+1}\midL_{0},A}(\underline{L}_{1}, 0 \mid L_{0}, a_{D})} \mathbb{E}[I(A = a_{Y})(1 - D_{K+1})\mathbb{E}(Y \mid D_{K+1} = 0, A, \overline{L}_{K}) \mid \overline{L}_{K}] \right] \right\}. \\ & = \frac{1}{\beta} \times \left\{ \mathbb{E}[\mathbb{\tilde{E}}(Y \mid D_{K+1} = 0, A = a_{Y}, \overline{L}_{K})] \frac{1}{P(A = a_{D} \mid L_{0})}\mathbb{P}(D_{K+1} = 0, A = a_{D} \mid \overline{L}_{K})] | \overline{L}_{K}| \\ & - \mathbb{E}[I(A = a_{Y})(1 - D_{K+1})\mathbb{\tilde{E}}(Y \mid D_{K+1} = 0, A, \overline{L}_{K}) \mid \overline{L}_{K}] \mathbb{I}] \right\}. \\ & - \mathbb{E}[I(A = a_{Y})(1 - D_{K+1})\mathbb{\tilde{E}}(Y \mid D_{K+1} = 0, A, \overline{L}_{K}) \mid \overline{L}_{K}]] \right\}. \\ & = \frac{1}{\beta} \times \left\{ \mathbb{E}\left[\mathbb{\tilde{E}}(Y \mid D_{K+1} = 0, A = a_{Y}, \overline{L}_{K}) \frac{f_{L_{1},\overline{D}_{K+1}\midL_{0},A}(\underline{L}_{1}, 0 \mid L_{0}, a_{D})}{f_{L_{1}}(\underline{D}_{1})} \right\} \\ & - \mathbb{E}[I(A = a_{Y})(1 - D_{K+1})\mathbb{\tilde{E}}(Y \mid D_{K+1} = 0, A, \overline{L}_{K}) \mid \overline{L}_{K}] \right\} \right\}. \\ \\ \end{array}$$

From the final expression above, we see that the estimator is doubly robust. First, if $\tilde{\mathbb{E}}(Y \mid D_{K+1} = 0, A, \overline{L}_K)$ is correctly specified but $\tilde{f}_{\underline{L}_1, D_{K+1} \mid L_0, A}(\underline{L}_1, 0 \mid L_0, a_D)$ is not neccessarily correctly specified, then the second line in the final equality above is 0 and the first line is the estimand of interest, that is,

$$\begin{split} &= \frac{1}{\tilde{\beta}} \times \left\{ \mathbb{E} \left[\tilde{\mathbb{E}}(Y \mid D_{K+1} = 0, A = a_Y, \overline{L}_K) \frac{f_{\underline{L}_1, \overline{D}_{K+1} \mid L_0, A}(\underline{L}_1, 0 \mid L_0, a_D)}{f_{\underline{L}_1}(\underline{L}_1)} \right] \\ &+ \mathbb{E} \Big[\frac{\tilde{f}_{\underline{L}_1, D_{K+1} \mid L_0, A}(\underline{L}_1, 0 \mid L_0, a_D)}{\tilde{f}_{\underline{L}_1, D_{K+1} \mid L_0, A}(\underline{L}_1, 0 \mid L_0, a_Y)} \\ &\times \mathbb{E} \big[\frac{I(A = a_Y)}{P(A = a_Y)} (1 - D_{K+1}) \underbrace{\{\mathbb{E}(Y \mid D_{K+1} = 0, A, \overline{L}_K) - \tilde{\mathbb{E}}(Y \mid D_{K+1} = 0, A, \overline{L}_K)\}}_{= 0 \ \forall \overline{l}_k \in \overline{\mathcal{L}}_k} \mid \overline{\mathcal{L}}_K \big] \Big] \Big\}. \\ \\ &= \frac{1}{\tilde{\beta}} \times \sum_{\overline{l}_k} \Big[\tilde{\mathbb{E}}(Y \mid D_{K+1} = 0, A = a_Y, \overline{L}_K = \overline{l}_K) f_{\overline{L}_K, D_{K+1} \mid A}(\overline{l}_k, 0 \mid a_D) \Big] . \end{split}$$

Second, if $\tilde{f}_{\underline{L}_1,D_{K+1}|L_0,A}(\underline{L}_1,0 \mid L_0,a_D)$ is correctly specified but not necessarily $\tilde{\mathbb{E}}(Y \mid D_{K+1} = 0, A, \overline{L}_K)$ is correctly specified, then

$$\begin{split} &= \frac{1}{\tilde{\beta}} \times \left\{ \mathbb{E} \Big[\tilde{\mathbb{E}} (Y \mid D_{K+1} = 0, A = a_Y, \overline{L}_K) \frac{f_{L_1} \overline{D_{K+1} \mid L_0, A}(\underline{L}_1, 0 \mid L_0, a_D)}{f_{\underline{L}_1}(\underline{L}_1)} \right] \\ &+ \mathbb{E} \Big[\frac{\tilde{f}_{\underline{L}_1, D_{K+1} \mid L_0, A}(\underline{L}_1, 0 \mid L_0, a_D)}{\tilde{f}_{\underline{L}_1, 0 \mid L_0, a_D}} \mathbb{E} [\frac{I(A = a_Y)}{P(A = a_Y \mid L_0)} \\ &\times (1 - D_{K+1}) \{ \mathbb{E} (Y \mid D_{K+1} = 0, A, \overline{L}_K) - \tilde{\mathbb{E}} (Y \mid D_{K+1} = 0, A, \overline{L}_K) \} \mid \overline{L}_K] \Big] \right\}. \\ &= \frac{1}{\tilde{\beta}} \times \left\{ \sum_{\overline{l}_k} \Big[\tilde{\mathbb{E}} (Y \mid D_{K+1} = 0, A = a_Y, \overline{L}_K = \overline{l}_k) f_{\overline{L}_K, D_{K+1} \mid A}(\overline{l}_K, 0 \mid a_D) \Big] \\ &+ \mathbb{E} \left[\frac{\tilde{f}_{\underline{L}_1, D_{K+1} \mid L_0, A}(\underline{L}_1, 0 \mid L_0, a_D)}{\tilde{f}_{\underline{L}_1, 0 \mid X_0}} \frac{f_{\underline{L}_1, \overline{D}_{K+1} \mid L_0, A}(\underline{L}_1, 0 \mid L_0, a_Y)}{f_{\underline{L}_1}(\underline{L}_1)} \mathbb{E} (Y \mid D_{K+1} = 0, A, \overline{L}_K) \mid \overline{L}_K \Big] \\ &- \mathbb{E} \left[\frac{\tilde{f}_{\underline{L}_1, D_{K+1} \mid L_0, A}(\underline{L}_1, 0 \mid L_0, a_D)}{\tilde{f}_{\underline{L}_1, \overline{D}_{K+1} \mid L_0, A}(\underline{L}_1, 0 \mid L_0, a_Y)} \frac{f_{\underline{L}_1, \overline{D}_{K+1} \mid L_0, A}(\underline{L}_1, 0 \mid L_0, a_Y)}{f_{\underline{L}_1}(\underline{L}_1)} \mathbb{E} (Y \mid D_{K+1} = 0, A, \overline{L}_K) \right] \right\} \\ &= \frac{1}{\tilde{\beta}} \times \left\{ \sum_{\overline{l}_k} \left[\tilde{\mathbb{E}} (Y \mid D_{K+1} = 0, A = a_Y, \overline{L}_K = \overline{l}_k) f_{\overline{L}_K, D_{K+1} \mid A}(\overline{l}_K, 0 \mid a_D) \right] \\ &+ \sum_{\overline{l}_k} \left[\mathbb{E} (Y \mid D_{K+1} = 0, A = a_Y, \overline{L}_K = \overline{l}_K) \tilde{f}_{\underline{L}_1, D_{K+1} \mid L_0, A}(\underline{L}_1, 0 \mid L_0, a_D) \right] \\ &- \sum_{\overline{l}_k} \left[\tilde{\mathbb{E}} (Y \mid D_{K+1} = 0, A = a_Y, \overline{L}_K = \overline{l}_K) \tilde{f}_{\underline{L}_1, D_{K+1} \mid L_0, A}(\underline{L}_1, 0 \mid L_0, a_D) \right] \right\} \end{aligned}$$

Appendix D. Censoring in the data analysis of Section 10

In our illustrative data example in Section 10, there were no missing values for $(D_{K+1}, \overline{L}_K, A), K = 11$, but some subjects had missing values for Y; that is, quality of life at 12 months of follow-up was unknown in some individuals. This coincides with the censored data structure of Appendix A for the special case where $\overline{C}_{11} = 0$ and a modified temporal order assumption in interval K+1 such that D_{K+1} precedes

 $C \equiv C_{K+1}$. In this case, the identifying function (26) reduces to

(36)

$$\nu(p) = \frac{\mathbb{E}_p \left(\mathbb{E}_p \left(\frac{Y(1-C)}{\Pr(C=0|D_{K+1}=0,\overline{L}_K,A=a_Y)} \mid D_{K+1}=0,\overline{L}_K,A=a_Y \right) (1-D_{K+1}) \mid A=a_D \right)}{\mathbb{E}_p (1-D_{K+1} \mid A=a_D)},$$

consistent with identification under A_Y partial isolation.

To fit the outcome regression estimator $\hat{\nu}_{or,a_Y,a_D}$, we used the estimator described in Section 9, but the outcome regression was restricted to the uncensored observations.

To fit the weighted estimator $\hat{\nu}_{ipw,a_Y,a_D}$ in the application in Section 10 the main text, we adjusted for censoring using the censoring weights $W_{C,K}$ from Appendix A.1 based on the following model for the weight denominator:

(37)
$$\logit[\Pr(C = 1 \mid D_{12} = 0, A, L_0, L_k; \alpha_C)]$$
$$= \alpha_{C,0} + \alpha_{C,1}A + \alpha'_{C,2}L_0 + \alpha_{C,3}L_{11}.$$

In this case, we used a modified doubly robust estimator $\hat{\nu}_{dr,a_Y,a_D}$ based on the nonparametric influence function for (36),

$$\frac{1}{\mathbb{E}_{p}(1-D_{K+1}\mid A=a_{D})} \times \left\{ \frac{I(A=a_{D})}{P(A=a_{D})} (1-D_{K+1}) \mathbb{E}_{p}(Y\mid D_{K+1}=C=0, A=a_{Y}, \overline{L}_{K}) + \frac{I(A=a_{Y})}{P(A=a_{Y})} \frac{f_{\underline{L}_{1},\overline{D}_{K+1}\mid L_{0},A}(\underline{L}_{1},0\mid L_{0},a_{D})}{f_{\underline{L}_{1},\overline{D}_{K+1}\mid L_{0},A}(\underline{L}_{1},0\mid L_{0},a_{Y})} (1-D_{K+1})(1-C) \frac{[Y-\mathbb{E}_{p}(Y\mid D_{K+1}=C=0,A,\overline{L}_{K})]}{\Pr(C=0\mid D_{K+1}=0,\overline{L}_{K}, A=a_{Y})} - \frac{I(A=a_{D})(1-D_{K+1})}{P(D_{K+1}=0,A=a_{D})} \mathbb{E}_{p}(Y\mid D_{K+1}=C=0, A=a_{Y},\overline{L}_{K}) f_{\underline{L}_{1},\overline{D}_{K+1}\mid L_{0},A}(\underline{L}_{1},0\mid L_{0},a_{D}) f_{L_{0}}(L_{0}) \right\},$$

which is derived using straightforward extensions of the arguments in Appendix C. This motivates the estimating function

$$\begin{split} U(\nu_{a_Y,a_D}) &= \frac{1}{\beta(p)} \times \left\{ \frac{I(A = a_D)}{P(A = a_D)} (1 - D_{K+1}) \mathbb{E}(Y \mid D_{K+1} = C = 0, A = a_Y, \overline{L}_K) \right. \\ &+ \frac{I(A = a_Y)}{P(A = a_Y)} \frac{f_{\underline{L}_1, \overline{D}_{K+1} \mid \underline{L}_0, A}(\underline{L}_1, 0 \mid \underline{L}_0, a_D)}{f_{\underline{L}_1, \overline{D}_{K+1} \mid \underline{L}_0, A}(\underline{L}_1, 0 \mid \underline{L}_0, a_Y)} (1 - D_{K+1}) (1 - C) \\ &\times \frac{[Y - \mathbb{E}_p(Y \mid D_{K+1} = C = 0, A, \overline{L}_K)]}{\Pr(C = 0 \mid D_{K+1} = 0, \overline{L}_K, A = a_Y)} \right\} - \nu_{a_Y, a_D}, \end{split}$$

and, similar to Section C.1, we define $\hat{U}(\nu_{a_Y,a_D})$ as above but evaluated under the estimators $\tilde{\mathbb{E}}(Y \mid D_{K+1} = 0, C = 0, A, \overline{L}_K)$, $\tilde{f}_{\underline{L}_1, D_{K+1} \mid L_0, A}(\underline{L}_1, 0 \mid L_0, A)$, $\tilde{\Pr}(C = 0 \mid D_{K+1} = 0, \overline{L}_K, A = a_Y)$ and $\tilde{\beta}(p_t)$. Let $\hat{\nu}_{dr,a_Y,a_D}$ be the solution to the estimating equation $\sum_{i=1}^n \hat{U}_i(\nu_{a_Y,a_D}) = 0$. This estimator is consistent if $\tilde{\mathbb{E}}(Y \mid D_{K+1} = 0, C =$ $0, A, \overline{L}_K)$ is correctly specified, or if both $\tilde{f}_{\underline{L}_1, D_{K+1} \mid L_0, A}(\underline{L}_1, 0 \mid L_0, a_D)$ and $\tilde{\Pr}(C =$ $0 \mid D_{K+1} = 0, \overline{L}_K, A = a_Y)$ are correctly specified. We computed this estimator under the model (37) above for censoring and the models specified in Section 10, but with the outcome model restricted to uncensored individuals.