Modulational instability of ion-acoustic waves and associated envelope solitons in a multi-component plasma

S. Banik*,1,2, N.M. Heera**,1, T. Yeashna***,1, M.R. Hassan†,1, R.K. Shikha‡,1, N.A. Chowdhury^{§,3}, A. Mannan^{‡‡,1,4}, and A.A. Mamun^{§§,1}

¹Department of Physics, Jahangirnagar University, Savar, Dhaka-1342, Bangladesh Health Physics Division, Atomic Energy Centre, Dhaka-1000, Bangladesh Plasma Physics Division, Atomic Energy Centre, Dhaka-1000, Bangladesh ⁴ Institut für Mathematik, Martin Luther Universität Halle-Wittenberg, Halle, Germany

**Busina fire Mathematik, Marrin Laher Universität Halle-Witenberg, Halle, Gramany e-moil: 'bushmat, 37@ gmail. com.' 'bental 12/bush@ gmail. com.' 'shikhad-2/bip/@ gmail. com.' 'shikhad-2/bip/@ gmail. com.' 'hussanl-47-ph/@ gmail. com.' 'shikhad-2/bip/@ gmail. com.' 'hussanl-47-ph/@ gmail. com.' 'hussanl

fied by the Voyager PLS [13] and Cassini CAPS [14] observations in Saturn's magnetosphere, and successively have been verified by several satellite missions, viz., Viking Satellite [10], FAST Auroral Snapshot (FAST) at the auroral region [15] and THEMIS mission [9], and are governed by the super-thermal kappa/κ-distribution rather than well-known Maxwellian distribution, and have also been considered by many authors for analysing the propagation of the nonlinear electrostatic waves [1, 3, 8, 16]. The super-thermal parameter (κ) in κ -distribution represents super-thermality of plasma species, and the small

in inter-disciplinary field of nonlinear-sciences, viz., oceanic wave [6], fibre telecommunications [2], optics [6], and space plasma [3], etc. The intricate mechanism of the MI of various waves (viz., IAWs, EAWs, and PAWs [17], etc.) and the formation of the electrostatic envelope solitonic solitons has been governed by the standard nonlinear Schrödinger equation (NLSE) [18, 19, 20, 21, 22]. Kourakis and Shukla [2] investigated the MI of the IAWs in a super-thermal plasma having inertial cold ion and inertialess cold and hot electrons. Alinejad et al. [3] studied the stability conditions of the IAWs in presence of the super-thermal electrons, and found that the stable region of the IAWs decreases with the number density of the cold electrons. Ahmed *et al.* [22] studied the stability of IAWs, and observed that the critical wave number k_c decreases with the increase in the value of κ .

The manuscript is organized in the following order: The governing equations of plasma model are presented in Sec. 2. The derivation of NLSE by using reductive perturbation method (RPM) is represented in Sec. 3. The MI of IAWs is given in Sec. 4. Envelope solitons are provided in Sec. 5. The results and discussion is given in Sec. 6. Finally, the conclusion is presented in Sec. 7.

2. Governing Equations

We consider a four component unmagnetized plasma model consisting of warm ions (with charge $q_+ = Z_+e$; mass m_+), κ -distributed super-thermal electrons (with charge $q_{e1} = -e$; mass m_{e1}), iso-thermal electrons (with charge $q_{e2} = -e$; mass m_{e2}), and super-thermal κ -distributed positrons (with charge $q_p = e$; mass m_p). The overall charge neutrality condition for this plasma model can be written as $Z_+n_{+0} + n_{p0} = n_{e10} + n_{e20}$; where n_{+0} , n_{p0} , n_{e10} , and n_{e20} are the equilibrium number densities of warm ions, super-thermal positrons and electron, and iso-thermal electrons. Now, the basic set of normalized equations can be written in the following form

$$\frac{\partial n_{+}}{\partial t} + \frac{\partial}{\partial x}(n_{+}u_{+}) = 0, \tag{1}$$

$$\frac{\partial u_{+}}{\partial t} + u_{+} \frac{\partial u_{+}}{\partial x} + \alpha n_{+} \frac{\partial n_{+}}{\partial x} = -\frac{\partial \phi}{\partial x},\tag{2}$$

$$\frac{\partial^2 \phi}{\partial x^2} + n_+ = \mu_1 n_{e1} + \mu_2 n_{e2} - (\mu_1 + \mu_2 - 1) n_P, \tag{3}$$

where n_+ is the number density of inertial warm ions normalized by its equilibrium value n_{+0} ; u_i is the ion fluid speed normalized by the IAW speed $C_+ = \sqrt{Z_+ k_B T_{e1}/m_+}$ (with T_{e1} being the κ -distributed electron temperature, m_i being the ion rest mass, and k_B being the Boltzmann constant); ϕ is the electrostatic wave potential normalized by $k_B T_{e1}/e$ (with e being the magnitude of single electron charge); the time and space variables are normalized by $\omega_{p+} = \sqrt{4\pi e^2 Z_+^2 n_{+0}/m_+}$ and $\lambda_{D+} = \sqrt{k_B T_{e1}/4\pi e^2 Z_+ n_{+0}}$, respectively. The pressure term of the ion can be written as $P_+ = P_{+0}(N_+/n_{+0})^\gamma$ with $P_{+0} = n_{+0}k_B T_+$ being the equilibrium pressure of the ion, and T_+ being the temperature of warm ion, and $\gamma = (N+2)/N$ (where N is the degrees of freedom and for one-dimensional case N=1, and then $\gamma=3$). Other parameters are defined as $\alpha=3T_+/Z_+T_{e1}$, $\mu_1=n_{e10}/Z_+n_{+0}$, $\mu_2=n_{e20}/Z_+n_{+0}$, and $\mu_p=n_{p0}/Z_+n_{+0}$.

The expression for number density of super-thermal electron following the κ -distribution [3] can be expressed as

$$n_{e1} = \left[1 - \frac{\phi}{(\kappa - 3/2)}\right]^{(-\kappa + 1/2)}$$
$$= 1 + F_1 \phi + F_2 \phi^2 + F_3 \phi^3 + \cdots, \tag{4}$$

where

$$F_1 = (2\kappa - 1)/(2\kappa - 3),$$

$$F_2 = [(2\kappa - 1)(2\kappa + 1)]/2(2\kappa - 3)^2,$$

$$F_3 = [(2\kappa - 1)(2\kappa + 1)(2\kappa + 3)]/6(2\kappa - 3)^3.$$

The expression for number density of super-thermal positron following the κ -distribution [3] can be expressed as

$$n_p = \left[1 + \frac{\delta\phi}{(\kappa - 3/2)}\right]^{(-\kappa + 1/2)}$$

= 1 - F₄\phi + F₅\phi^2 - F₆\phi^3 + \cdots, (5)

where $F_4 = F_1\delta$, $F_5 = F_2\delta^2$, $F_6 = F_3\delta^3$, and $\delta = T_{e1}/T_p$ (with T_p is the super-thermal positron temperature). The expression for the number density of iso-thermal electron can be expressed as

$$n_{e2} = \exp(\lambda \phi) = 1 + \lambda \phi + \frac{\lambda^2}{2} \phi^2 + \frac{\lambda^3}{6} \phi^3 + \cdots,$$
 (6)

where $\lambda = T_{e1}/T_{e2}$ (with $T_{e1} > T_{e2}$). Now, by substituting Eqs. (4)- (6) into Eq. (3), and expanding up to third order in ϕ , we get

$$\frac{\partial^2 \phi}{\partial x^2} + n_+ = 1 + F_7 \phi + F_8 \phi^2 + F_9 \phi^3 + \cdots, \tag{7}$$

where

$$F_7 = \mu_1 F_1 + \mu_2 \lambda + (\mu_1 + \mu_2 - 1) F_4,$$

$$F_8 = \mu_1 F_2 + \mu_2 \lambda^2 / 2 + (\mu_1 + \mu_2 - 1) F_5,$$

$$F_9 = \mu_1 F_3 + \mu_2 \lambda^3 / 6 + (\mu_1 + \mu_2 - 1) F_6.$$

The terms containing F7, F8, and F9 in the right-hand side of Eq. (7) are the contribution of inertialess electrons and positrons.

3. Derivation of the NLSE

We can employ the RPM to derive the NLSE and hence to study the MI of IAWs. So, the stretched co-ordinates can be written as

$$\xi = \epsilon(x - v_g t),\tag{8}$$

$$\tau = \epsilon^2 t,\tag{9}$$

where v_g and ϵ are denoted as the group speed and smallness parameter, respectively. So, the dependent variables can be written as

$$\Pi(x,t) = \Pi_0 + \sum_{m=l}^{\infty} \epsilon^{(m)} \sum_{l=-\infty}^{\infty} \Pi_l^{(m)}(\xi,\tau) \exp[il(kx - \omega t)], \quad (10)$$

where $\Pi_l^{(m)} = [n_{+l}^{(m)}, u_{+l}^{(m)}, \phi_l^m], \Pi_0 = [1, 0, 0]^T$, and ω is the angular frequency. The carrier wave number is represented by k. The derivative operators can be written as

$$\frac{\partial}{\partial t} \to \frac{\partial}{\partial t} - \epsilon v_g \frac{\partial}{\partial \xi} + \epsilon^2 \frac{\partial}{\partial \tau},\tag{11}$$

$$\frac{\partial}{\partial x} \to \frac{\partial}{\partial x} + \epsilon \frac{\partial}{\partial \xi}.$$
 (12)

Now, by substituting Eqs. (8)-(12), into Eqs. (1), (2), and (7), and selecting the terms containing ϵ , the first order (m = 1 and l = 1) reduced equations can be written as

$$iku_{+1}^{(1)} - i\omega n_{+1}^{(1)} = 0, (13)$$

$$ik\phi_1^{(1)} + ik\alpha n_{+1}^{(1)} - i\omega u_{+1}^{(1)} = 0, (14)$$

$$n_{\perp 1}^{(1)} - k^2 \phi_1^{(1)} - F_7 \phi_1^{(1)} = 0, (15)$$

these equations provide the dispersion relation for IAWs

$$\omega^2 = \frac{k^2}{k^2 + F_7} + k^2 \alpha,\tag{16}$$

For second order harmonics, equations can be found from the next order of ϵ (with m=2 and l=1) as

$$n_{+1}^{(2)} = \frac{k^2}{(\omega^2 - \alpha k^2)} \phi_1^{(2)} + \frac{2ik\omega(v_g k - \omega)}{(\omega^2 - k^2 \alpha)^2} \frac{\partial \phi_1^{(1)}}{\partial \xi},\tag{17}$$

$$u_{+1}^{(2)} = \frac{k\omega}{(\omega^2 - \alpha k^2)} \phi_1^{(2)} + i \frac{(v_g k - \omega)(\omega^2 + \alpha k^2)}{(\omega^2 - k^2 \alpha)^2} \frac{\partial \phi_1^{(1)}}{\partial \xi},$$
 (18)

with the compatibility condition, we have obtained the group speed of IAWs as

$$v_g = \frac{\partial \omega}{\partial k} = \frac{\omega^2 - (\omega^2 - k^2 \alpha)^2}{k\omega},\tag{19}$$

when m = 2 with l = 2, second order harmonic amplitudes are found for the coefficient of ϵ in terms of $|\phi_1^{(1)}|^2$ as

$$n_{+2}^{(2)} = F_{10} |\phi_1^{(1)}|^2, (20)$$

$$u_{12}^{(2)} = F_{11} |\phi_1^{(1)}|^2, \tag{21}$$

$$\phi_2^{(2)} = F_{12} |\phi_1^{(1)}|^2, \tag{22}$$

where

$$\begin{split} F_{10} &= \frac{k^2 \{\alpha k^4 + 3\omega^2 k^2 + 2F_{12}(\omega^2 - k^2\alpha)^2\}}{2(\omega^2 - k^2\alpha)^3}, \\ F_{11} &= \frac{F_{10}(\omega^5 - 2\omega^3 k^2\alpha + \omega k^4\alpha^2) - \omega k^4}{k(\omega^2 - k^2\alpha)^2}, \\ F_{12} &= \frac{k^4 (3\omega^2 + \alpha k^2) - 2F_8(\omega^2 - k^2\alpha)^3}{2(\omega^2 - k^2\alpha)^2 [4\omega^2 k^2 - 4\alpha k^4 + F_7\omega^2 - \alpha F_7 k^2 - k^2]}. \end{split}$$

Now, we consider the third-order expression for m = 3 with l = 0 and m = 2 with l = 0 that leads to zeroth harmonic modes. Thus, we obtain

$$n_{10}^{(2)} = F_{13} |\phi_1^{(1)}|^2, \tag{23}$$

$$u_{+0}^{(2)} = F_{14} |\phi_1^{(1)}|^2, \tag{24}$$

$$\phi_0^{(2)} = F_{15} |\phi_1^{(1)}|^2, \tag{25}$$

where

$$\begin{split} F_{13} &= \frac{k^2(2\omega v_g k + \alpha k^2 + \omega^2) + F_{15}(\omega^4 - 2\omega^2 k^2 \alpha + k^4 \alpha^2)}{(v_g^2 - \alpha)(\omega^2 - k^2 \alpha)^2}, \\ F_{14} &= \frac{F_{13}(v_g \omega^4 - 2\omega^2 k^2 v_g \alpha + v_g k^4 \alpha^2) - 2\omega k^3}{(\omega^2 - k^2 \alpha)^2}, \\ F_{15} &= \frac{k^2(2\omega v_g k + \alpha k^2 + \omega^2) - 2F_8(\omega^2 - k^2 \alpha)^2(v_g^2 - \alpha)}{(\omega^2 - k^2 \alpha)^2[F_7(v_g^2 - \alpha) - 1]}. \end{split}$$

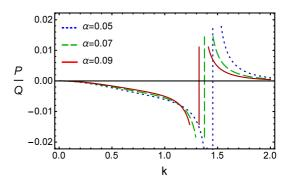


Figure 1: The variation of P/Q with k for different values of α when $\delta=1.2$, $\lambda=1.5$, $\kappa=2$, $\mu_1=0.7$, and $\mu_2=0.5$.

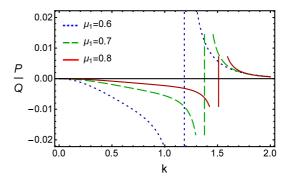


Figure 2: The variation of P/Q with k for different values of μ_1 when $\alpha = 0.07$, $\delta = 1.2$, $\lambda = 1.5$, $\kappa = 2$, and $\mu_2 = 0.5$.

Now, we develop the standard NLSE by substituting all the above equations into third order harmonic modes (m = 3 with l = 1) as

$$i\frac{\partial\Phi}{\partial\tau} + P\frac{\partial^2\Phi}{\partial\xi^2} + Q|\Phi|^2\Phi = 0, \tag{26}$$

where $\Phi = \phi_1^{(1)}$ for simplicity. In Eq. (26), P is the dispersion coefficient which can be written as

$$P = \frac{(\omega^2 - k^2 \alpha)(4\alpha k^2 \omega - 3v_g k \omega^2 - v_g k^3 \alpha)}{2\omega^2 k^2},$$
(27)

and Q is the nonlinear coefficient which can be written as

$$Q = \frac{1}{2\omega k^2} \times [(\omega^2 - k^2 \alpha)^2 \{3F_9 + 2F_8(F_{12} + F_{15})\} -k^2 \{(\alpha k^2 + \omega^2)(F_{10} + F_{13}) - 2\omega k(F_{11} + F_{14})\}].$$
 (28)

The space and time evolution of the IAWs in plasma medium are directly governed by the dispersion (P) and nonlinear (Q) coefficients of NLSE, and are indirectly governed by different plasma parameters such as as α , δ , λ , κ , μ_1 , and μ_2 . Thus, these plasma parameters significantly affect the stability conditions of IAWs.

4. Modulational instability

The stable and unstable parametric regimes of IAWs are organised by the sign of P and Q of Eq. (26) [23, 24, 25, 26, 27, 28, 29, 30]. When P and Q have the same sign (i.e., P/Q > 0),

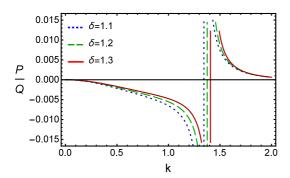


Figure 3: The variation of P/Q with k for different values of δ when $\alpha=0.07$, $\lambda=1.5$, $\kappa=2$, $\mu_1=0.7$, and $\mu_2=0.5$.

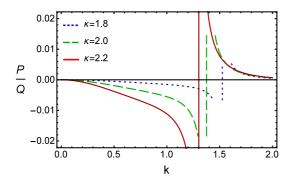


Figure 4: The variation of P/Q with k for different values of κ when $\alpha = 0.07$, $\delta = 1.2 \ \lambda = 1.5$, $\mu_1 = 0.7$, and $\mu_2 = 0.5$.

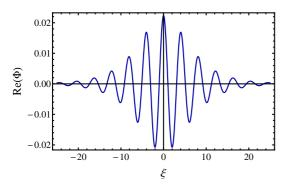


Figure 5: The bright envelope solitons for $\alpha = 0.07$, $\delta = 1.2$, $\lambda = 1.5$, $\kappa = 2$, $\mu_1 = 0.8$, $\mu_2 = 0.5$, $\tau = 0$, $\psi_0 = 0.0005$, U = 0.2, $\Omega_0 = 0.4$, and k = 1.6.

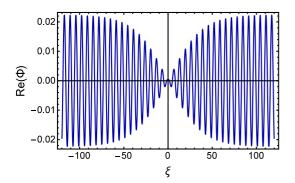


Figure 6: The dark envelope solitons for $\alpha=0.07,\,\delta=1.2,\,\lambda=1.5,\,\kappa=2,\,\mu_1=0.8,\,\mu_2=0.3,\,\tau=0,\psi_0=0.0005,\,U=0.2,\,\Omega_0=0.4,$ and k=1.2.

the evolution of IAWs amplitude is modulationally unstable in the presence of external perturbations. On the other hand, when P and Q have opposite signs (i.e., P/Q < 0), the IAWs are modulationally stable in the presence of external perturbations. The plot of P/Q against k yields stable and unstable parametric regimes of the IAWs. The point, at which the transition of P/Q curve intersects with the k-axis, is known as the threshold or critical wave number k (= k_c) [23, 24, 25, 26, 27, 28, 29, 30].

5. Envelope Solitons

The bright (when P/Q > 0) and dark (when P/Q < 0) envelope solitonic solutions, respectively, can be written as [23, 24]

$$\Phi(\xi,\tau) = \left[\psi_0 \operatorname{sech}^2\left(\frac{\xi - U\tau}{W}\right)\right]^{\frac{1}{2}} \times \exp\left[\frac{i}{2P}\left\{U\xi + \left(\Omega_0 - \frac{U^2}{2}\right)\tau\right\}\right], \tag{29}$$

$$\Phi(\xi,\tau) = \left[\psi_0 \tanh^2\left(\frac{\xi - U\tau}{W}\right)\right]^{\frac{1}{2}} \times \exp\left[\frac{i}{2P}\left\{U\xi - \left(\frac{U^2}{2} - 2PQ\psi_0\right)\tau\right\}\right], \tag{30}$$

where ψ_0 is the amplitude of localized pulse for both bright and dark envelope soliton, U is the propagation speed of the localized pulse, W is the soliton width, and Ω_0 is the oscillating frequency at U=0. The soliton width W and the maximum amplitude ψ_0 are related by $W=\sqrt{2\mid P/Q\mid/\psi_0}$. We have observed the bright and dark envelope solitons in Fig. 5-6.

6. Results and discussion

We have graphically examined the effects of the temperature of warm ion and super-thermal electron as well as the charge state of the warm ion in recognizing the stable and unstable domains of the IAWs in Fig. 1, and it is clear from this figure that (a) the stable domain decreases with the increase in the value of warm ion temperature but increases with the increase of the value of super-thermal electron temperature when the charge state of the warm ion remains constant; (b) the stable domain increases with Z_+ for constant value of T_+ and T_{e1} (via $\alpha = 3T_+/Z_+T_{e1}$). So, the charge state and temperature of warm ion play an opposite role in manifesting the stable and unstable domains of IAWs.

Both stable (i.e., $k < k_c$) and unstable (i.e., $k > k_c$) domains for the IAWs can be observed from Fig. 2, and it is obvious from this figure that (a) when $\mu_1 = 0.6$, 0.7, and 0.8, then the corresponding value of k_c is 1.20 (dotted blue curve), 1.40 (dashed green curve), and 1.50 (solid red curve); (b) k_c is shifted to higher values with the increase (decrease) of n_{e10} (n_{+0}) when the value of Z_+ is constant. Finally, μ_1 would cause to increase the stable domain of IAWs;

We have numerically analyzed the effect of temperature of the super-thermal electron and super-thermal positron on the stability conditions of IAWs in Fig. 3. It can be seen from this figure that the stable domain increases with the increase (decrease) in the value of super-thermal electron (positron) temperature. Figure 4 describes the effects of super-thermality of plasma species in the stable and unstable parametric domains. It is clear from this figure that for large values of κ , the IAWs become unstable for small values of k while for small values of k, the IAWs become unstable for large values of k.

7. Conclusion

We have studied an unmagnetized realistic space plasma system consists of warm ions, iso-thermal electrons, κ -distributed electrons and positrons. The RPM is used to derive the NLSE. The existence of both stable and unstable regions of IAWs has been found, and the interaction between the k_c with various plasma parameters (i.e., α , μ_1 , δ , and κ , etc.) has also been observed. Finally, these results may be applicable in understanding the conditions of the MI of IAWs and associated envelope solitons in astrophysical environments.

References

- [1] A. Panwar, et al., Phys. Plasmas 21 (2014) 122105.
- [2] I. Kourakis, et al., J. Phys. A Math. Gen. 36 (2003) 11901.
- [3] H. Alinejad, et al., Astrophys. Space Sci. 352 (2014) 571.
- [4] M.A. Rehman, et al., Phys. Plasmas 23 (2016) 012302.
- [5] M. Shahmansouri, et al., Phys. Plasmas 20 (2013) 082130.
- [6] Shalini, et al., Phys. Plasmas 22 (2015) 092124.
- [7] T.K. Baluku, et al., Phys. Plasmas 19 (2012) 012106.
- [8] T.K. Baluku, et al., J. Geophys. Res. 116 (2011) A04227.
- [9] R.E. Ergun, et al., Geophy. Res. Lett. 25 (1998) 2061.
- [10] M. Temerin, et al., Phys. Rev. Lett. 48 (1982) 1175.
- [11] N.A. Chowdhury, et al., Chaos 27 (2017) 093105.
- [12] N.A. Chowdhury, et al., Vacuum 147 (2018) 31.
- [13] E.C. Sittler, et al., J. Geophys. Res. 88 (1983) 8847.
- [14] D.T. Young, et al., Science 307 (2005) 1262.
- [15] R. Pottelette, et al., Geophys. Res. Lett. 26 (1999) 2629.
- [16] V.M. Vasyliunas, J. Geophys. Res. 73 (1968) 2839.
- [17] N.A. Chowdhury, et al., Contrib. Plasma Phys. 58 (2018) 870.
- [18] R.K. Shikha, et al., Eur. Phys. J. D 73 (2019) 177.
- [19] M. Hassan, et al., Commun. Theor. Phys. **71** (2019) 1017.
- [20] S.K. Paul, et al., Pramana-J Phys 94 (2020) 58.
- [21] T.I. Rajib, et al., Phys. plasmas 26 (2019) 123701.
- [22] N. Ahmed, et al., Chaos 28 (2018) 123107.
- [23] I. Kourakis, et al., Nonlinear Proc. Geophys. 12 (2005) 407.
- [24] S. Sultana, et al., Plasma Phys. Control. Fusion 53 (2011) 045003.
- [25] N.A. Chowdhury, et al., Phys. plasmas 24 (2017) 113701.
- [26] M.H. Rahman, et al., Phys. Plasmas 25 (2018) 102118.
- [27] S. Jahan, et al., Commun. Theor. Phys. 71 (2019) 327.
- [28] S. Jahan, et al., Plasma Phys. Rep. 46 (2020) 90.
- [29] N.A. Chowdhury, et al., Plasma Phys. Rep. 45 (2019) 459.
- [30] M.H. Rahman, et al., Chinese J. Phys. **56** (2018) 2061.