CANCELLATIONS IN THE DEGREE OF THE COLORED JONES POLYNOMIAL

CHRISTINE RUEY SHAN LEE AND ROLAND VAN DER VEEN

ABSTRACT. We give an alternate expansion of the colored Jones polynomial of pretzel links which recovers the degree formula in [GLvdVcs]. As an application, we determine the degrees of the colored Jones polynomials of a new family of 3-tangle pretzel knots.

1. INTRODUCTION

The discovery of the Jones polynomial and related quantum knot and 3-manifold invariants has revolutionized knot theory. The colored Jones polynomial, an important example that is an invariant for a link in S^3 from the representation theory of the quantum group $U_q(\mathfrak{sl}_2)$, has been studied a great deal.

For alternating and more generally adequate knots, it has been shown that the coefficients of their colored Jones polynomial stabilize [DL07, Arm13, GL15] and give information on the hyperbolic volume and geometry of the knot complement [DL07, FKP13], and that their degrees relate to the boundary slopes of essential surfaces [Gar11, KT15].

For non-adequate knots, it is natural to ask the extent to which similar results hold. Results extending relationships observed for adequate knots exist [GvdV16, LvdV16, MT17, BMT18, Lee, LYL19, How]. However, it is difficult to study the colored Jones polynomial in complete generality, since the state sum which may be used to define the polynomial often has cancellations that are difficult to control. The purpose of this paper is to give an expansion of the colored Jones polynomial whose cancellation is more explicitly managed. The main ingredient is Khovanov's coefficient formulas for the expansion of the Jones-Wenzl projector in the canonical basis of the Temperley-Lieb algebra [Kho97].

We will consider links in S^3 with diagrams from the projection to S^2 . Let $P(w_0, w_1, \ldots, w_m)$ denote the pretzel link with standard diagram L consisting of m + 1 vertical twist regions, each of $|w_i|$ crossings joined side by side, with the twist region of w_m joined to that of w_0 as shown on the left in Figure 1. If $w_i > 0$ then the twist region is made up of positive crossings, and if $w_i < 0$, the twist region is made up of negative crossings.

C. Lee is supported in part by a National Science Foundation grant DMS 1907010.

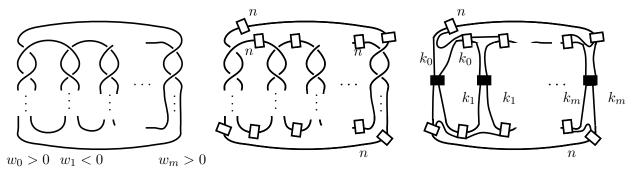


FIGURE 1. Left: A diagram L for the pretzel link $P(w_0, w_1, \ldots, w_m)$ with positive and negative twist regions. Middle: The *n*-cabled skein element L^n decorated by Jones-Wenzl projectors. Right: The skein element T resulting from applying the fusion and untwisting formulas to L^n . The center Jones-Wenzl projector to each twist region is shown as a black box.

Consider the diagram L as an element in the skein module $K(\mathbb{R}^2)$ of the plane \mathbb{R}^2 . See Definition 2.1. For a fixed positive integer $n \geq 1$, cable a Jones-Wenzl projector as defined in Definition 2.2 and shown as a box \square_n on n strands in each component of L using the blackboard framing. Denote the resulting skein element by L^n . Using the idempotent property of the projector, double the projectors so that each twist region is framed by four projectors, then apply the fusion and untwisting formulas (6) to each of the twist regions of $P(w_0, w_1, \ldots, w_m)$. Let $k = (k_0, k_1, \ldots, k_m)$ be the set of fusion parameters. We get a skein element $T_k \in K(\mathbb{R}^2)$ that is the union of skein elements T_i in the Temperley-Lieb algebra TL_n for $0 \leq i \leq m$ decorated by Jones-Wenzl projectors joined side by side. For each T_i there is a center Jones-Wenzl projector from fusing and untwisting the twist region, and four framing projectors shared by adjacent skein elements T_{i-1}, T_{i+1} . See Figure 1 for an illustration.

The Jones-Wenzl projector in TL_n has an expansion

$$\square_n = \sum_{d \in B_n^{TL}} \mathbf{P}(d) d$$

in the canonical basis B_n^{TL} , where $\mathbf{P}(d)$ is the coefficient multiplying the skein element d of the basis in the expansion, see Definition 2.3. Let σ denote the choice of the skein element $\sigma = (d_1, \ldots, d_m, \sigma_t^1, \sigma_b^1, \ldots, \sigma_t^{m-1}, \sigma_b^{m-1})$ in the expansion of the Jones-Wenzl projectors decorating T_k . More precisely, for $1 \leq i \leq m$, $d_i \in B_n^{TL}$ is the choice of a skein element in the expansion of the center projector for T_i . For $1 \leq i \leq m-1$, $\sigma_t^i \in B_n^{TL}$ or $\sigma_b^i \in B_{n_i}^{TL}$ is the choice, in order, of a skein element of the top or bottom projector shared by T_i, T_{i+1} , where after choosing σ_t^i , we remove any circles attached to a projector via (7), then choose σ_b^i for the bottom projector in TL_{n_i} . If the number of circles removed is c_i , then $n_i = n - c_i$. For $n \geq 1$, we may write the n + 1 colored Jones polynomial of the pretzel link as follows. See Definition 2.5.

$$J_{P,n+1} = ((-1)^n q^{\frac{1}{2}})^{w(L)(n^2+2n)} \langle L^n \rangle, \text{ where}$$

$$(1) \qquad \langle L^n \rangle = \sum_{0 \le k_i \le n, \sigma} \underbrace{\left(\prod_{i=0}^m \frac{[2k_i+1]}{\theta(n,n,2k_i)} U(w_i,k_i)\right) \left(\prod_{i=1}^m \mathbf{P}(d_i)\right) \left(\prod_{i=1}^{m-1} \mathbf{P}(\sigma_t^i) \mathbf{P}(\sigma_b^i) R(c_i)\right)}_{G_{k,\sigma}} \langle T_{k,\sigma}^n \rangle.$$

Here $T_{k,\sigma}^n$ is the skein element that comes from applying σ to T_k , $\langle \cdot \rangle$ is the Kauffman bracket as in Definition 2.4, w(L) is the writhe of the diagram L, $\frac{[2k_i+1]}{\theta(n,n,2k_i)}U(w_i,k_i)$ is a product of rational functions in q from the fusion and untwisting formulas, and $R(c_i)$ is the rational function resulting from removing c_i circles from a Jones-Wenzl projector in TL_{n_i} using (7).

Denote the rational function in q in (1) multiplying $\langle T_{k,\sigma}^n \rangle$ by $G_{k,\sigma}$. Our main result is the explicit formula of $G_{k,\sigma}$ in terms of quantum factorials for the leading terms of the state sum defining the colored Jones polynomial of a pretzel link.

Theorem 1.1. Let $k = (k_0, k_1, \ldots, k_m) \in \mathbb{Z}_{\geq 0}^{m+1}$ with $k_i \leq n$ and $\sigma = (d_1, \ldots, d_m, \sigma_t^1, \ldots, \sigma_b^{m-1})$ as described above. The n + 1 colored Jones polynomial of the pretzel link $P = P(w_0, w_1, \ldots, w_m)$ with standard diagram L has the form

$$J_{P,n+1} = ((-1)^n q^{\frac{1}{2}})^{w(L)(n^2+2n)} \sum_{0 \le k_i \le n, \sigma} G_{k,\sigma} \langle T_{k,\sigma}^n \rangle = ((-1)^n q^{\frac{1}{2}})^{w(L)(n^2+2n)} \sum_{k_0 = \sum_{i=1}^m k_i} \mathcal{G}_k$$

where

$$\mathcal{G}_{k} = \left(\prod_{i=0}^{m} \frac{[2k_{i}+1]}{\theta(n,n,2k_{i})} U(w_{i},k_{i})\right) \left(\prod_{i=1}^{m-1} \left(\frac{[n-\sum_{j=1}^{i} k_{j}]![n-k_{i+1}]!}{[n-\sum_{j=1}^{i+1} k_{j}]![n]!}\right)^{2}\right) \langle \mathcal{T}_{k_{0}} \rangle + l.o.t.$$

Here l.o.t. denotes lower order terms, and $\langle \mathcal{T}_{k_0} \rangle$ is the Kauffman bracket of the following skein element:

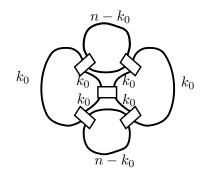


FIGURE 2. The skein element \mathcal{T}_{k_0}

See Equation (4) for the definition of the quantum factorial. As a direct corollary, we recover the degree formula¹ from [GLvdVcs].

Theorem 1.2. ([GLvdVcs, Theorem 3.2]) Let $k = (k_0, k_1, \ldots, k_m) \in \mathbb{Z}_{\geq 0}^{m+1}$ with $k_i \leq n$ and assume $|w_i| > 1$. The n+1 colored Jones polynomial of a pretzel link $P = P(w_0, w_1, \ldots, w_m)$ with diagram L has the form

$$J_{P,n+1} = ((-1)^n q^{\frac{1}{2}})^{w(L)(n^2+2n)} \sum_{k_0 = \sum_{i=1}^m k_i} \mathcal{G}_k,$$

where $\deg \mathcal{G}_k = (-1)^{w_0(n-k_0)+n+k_0+\sum_{i=1}^m (n-k_i)(w_i-1)}q^{\delta(n,k)} + l.o.t.^2$, and $\delta(n,k) = 0$

$$-\left((w_0+1)k_0^2+\sum_{i=1}^m(w_i-1)k_i^2+\sum_{i=1}^m(-2+w_0+w_i)k_i-\frac{n(n+2)}{2}\sum_{i=0}^mw_i+(m-1)n\right).$$

The advantage of our approach is that each term of the state sum is explicit as described by (1) even if they are lower order. For 3-tangle pretzel knots $P = P(w_0, w_1, w_2)$ we show the following.

¹There is a slight difference in notation from the cited theorem where $\mathcal{G}_{c,k}$ there is our \mathcal{G}_k .

²denotes lower order terms.

Theorem 1.3. Let $w = (w_0, w_1, w_2) \in \mathbb{Z}^3$ be such that $w_0 < -1 < 0 < 1 < w_1, w_2$. Define

$$s(w) = 1 + w_0 + \frac{1}{\sum_{i=1}^{2} (w_i - 1)^{-1}}$$
 and $s_1(w) = \frac{\sum_{i=1}^{2} (w_i + w_0 - 2)(w_i - 1)^{-1}}{\sum_{i=1}^{2} (w_i - 1)^{-1}}$

Suppose w_1 is even and $-w_0 > \min\{w_1 - 1, w_2 - 1\}$. Let P denote the pretzel knot $P(w_0, w_1, w_2)$, and let $j_P(n)$ be the largest power of q in $J_{P,n}$. If s(w) < 0, we may write

$$\mathbf{j}_P(n) = \mathbf{j}\mathbf{s}_P n^2 + \mathbf{j}\mathbf{x}_P(n)n + c_P(n),$$

where jx_P , c_P are periodic functions in n. In particular we have:

(a) For $n = \frac{-2+w_1+w_2}{\gcd(w_1-1,w_2-1)}j, \ j \ge 1$:

(2)
$$js_P = -s(w) + w_0 + w_2, \ jx_P(n) = -s_1(w) + 2s(w) - (m-1) - 2\frac{\min\{w_1 - 1, w_2 - 1\}}{-2 + w_1 + w_2}.$$

(b) For
$$n \neq \frac{-2+w_1+w_2}{\gcd(w_1-1,w_2-1)}j$$
:

(3)
$$js_P = -s(w) + w_0 + w_2, \ jx_P(n) = -s_1(w) + 2s(w) - (m-1).$$

Example 1.1. The pretzel knot P(-5, 4, 3). Note $s(w) = -\frac{14}{5} < 0$ and $s_1(w) = -\frac{18}{5}$. Since

$$\frac{\min\{w_1 - 1, w_2 - 1\}}{\gcd(w_1 - 1, w_2 - 1)} = \frac{\min\{4 - 1, 3 - 1\}}{\gcd(4 - 1, 3 - 1)} = 2.$$

we have by Theorem 1.3, for $n = 0 \pmod{5}$, $js_P = \frac{4}{5}$, and $jx_P(n) = -3 - \frac{4}{5}$. Otherwise for $n \neq 0 \pmod{5}$, $js_P = \frac{4}{5}$, and $jx_P(n) = -3$.

The explicitly calculated *cancellation* of the terms in the expansion (1) of the *n* colored Jones polynomial is the decrease by $2\frac{\min\{w_1-1,w_2-1\}}{-2+w_1+w_2}$ in $jx_P(n)$ in (2) for certain congruence of *n*. This is of interest as there is yet to be an explanation for the deviation of $jx_P(n)$ from the Euler characteristic of an essential surface in the complement of *P* from the viewpoint of the strong slope conjecture, see [Gar11, KT15]. We expect that the expansion would also apply to find explicit stable coefficients studied in [Arm13, GL15], and we will address this question in the future.

This paper is organized as follows: In Section 2 we summarize the background necessary to understand (1) by expanding the Jones-Wenzl projectors in the canonical basis. In Section 3, we prove lemmas useful for comparing degrees of $G_{k,\sigma}$. Then we prove Theorem 1.1 in Section 4, show how Theorem 1.2 follows, and conclude with the proof of Theorem 1.3 in Section 4.1.

2. Preliminaries

We follow [Kho97]. We define for non-negative integers n, k, and indeterminate q,

(4)
$$[n] = \frac{q^n - q^{-n}}{q - q^{-1}}, \qquad [n]! = [n][n - 1] \cdots [1],$$

with the convention that [0]! = 1, and the binomial coefficient from the quantum factorial

(5)
$$\begin{bmatrix} n\\k \end{bmatrix} = \frac{[n]!}{[k]![n-k]!}$$

Definition 2.1. Let $\mathbb{C}(q)$ be the field of rational functions in q with complex coefficients. Given a connected, orientable surface F, the skein module K(F) is the vector space over $\mathbb{C}(q)$ generated by the set of isotopy classes of framed unoriented and properly embedded link/tangle diagrams Tmodulo the Kauffman skein relations³ [Kau87]:

(1) $\bigcirc \sqcup T = (-q - q^{-1})T$ (2) $\times = q^{-1/2}$) ($+ q^{1/2} \succeq$

³Our convention differs from [Kho97] in that q there is our q^{-1} .

Let D^2 be a disk in the plane whose boundary is viewed as a rectangle, with n marked points above and below. The *Temperley-Lieb algebra* TL_n is the skein module $K(D^2)$ of tangle/link diagrams in this disk, where we restrict to tangle diagrams whose endpoints are a subset of the 2n marked points on the boundary of the disk. There is a natural multiplication of two elements $T_1, T_2 \mapsto T_1 \circ T_2$ in TL_n by stacking the square containing T_1 above the square containing T_2 and identifying the *n*-boundary points. See Figure 3 below.

$$T_1 \circ T_2 = \begin{array}{c} T_1 \\ \hline T_2 \\ \hline T_2 \end{array}$$

FIGURE 3. $T_1 \circ T_2$ in TL_n .

In this paper the rectangles D^2 with 2n marked boundary points defining TL_n will sometimes be depicted with a rotation from the horizontal position of Figure 3. One can infer the direction of the multiplication based on the context of the figures. An algebra generator U_i of TL_n is shown below.

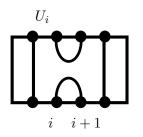


FIGURE 4. An algebra generator U_i of TL_n

The canonical dual basis B_n^{TL} of TL_n is the set of all crossingless matchings of the 2n boundary points of D^2 .

Definition 2.2. The Jones-Wenzl projector \bigsqcup_{n} is an element in TL_n that is uniquely characterized by the following properties:

•
$$\biguplus_n \circ \biguplus_n = \biguplus_n, n \ge 1.$$

• $\biguplus_n \circ U_i = 0 = U_i \circ \biguplus_n, 1 \le i \le n-1.$

Definition 2.3. Let d be an element in the canonical dual basis B_n^{TL} of TL_n . We define P(d) to be the coefficient in the expansion of the Jones-Wenzl projector JW_n in TL_n .

$$[n]! \bigsqcup_{n} = \sum_{d \in B_n^{TL}} P(d)d.$$

P(d) is a rational function in q with complex coefficients. We will denote by $\mathbf{P}(d)$ the coefficient divided by [n]!:

$$\mathbf{P}(d) = \frac{P(d)}{[n]!}.$$

Henceforth, whenever we say "expansion of the Jones-Wenzl projector," we shall mean the expansion of the Jones-Wenzl projector in terms of the canonical basis as in Definition 2.3.

Definition 2.4. Consider the skein module $K(\mathbb{R}^2)$ of the plane \mathbb{R} . The Kauffman bracket of a skein element \mathcal{S} in $K(\mathbb{R}^2)$, denoted by $\langle \mathcal{S} \rangle$, is the rational function in q multiplying the empty diagram after resolving \mathcal{S} via the Kauffman skein relations.

Definition 2.5. Given a link diagram L and an integer $n \ge 2$, cable a Jones-Wenzl projector in each component and denote the resulting diagram by L^n . Then the n+1 colored Jones polynomial $J_{L,n+1}$ may be defined as

$$J_{L,n+1} = ((-1)^n q^{1/2})^{\omega(L)(n^2 + 2n)} \langle L^n \rangle.$$

This material is well known and interested readers may consult [Oht01], [Lic97] for additional background.

Normalization. With our conventions, we have that the n (unreduced) colored Jones polynomial of the unknot is

$$J_{\bigcirc,n} = (-1)^{n-1} [n].$$

We will be using the following lemmas from [Kho97]. All symbols x, y, z, t, a, b, c, k, n will denote non-negative integers. A non-negative integer next to a strand indicates that number of parallel strands.

Lemma 2.6. [Kho97, Proposition 4.8] Let d_1 and d_2 be two diagrams in TL_n that differ as shown below



FIGURE 5.

They are the same outside the part that is shown. Then

$$P(d_1) = \left[\begin{array}{c} x+y\\ x \end{array}\right] P(d_2).$$

Lemma 2.7. [Kho97, Proposition 4.9] Let d_1, d_2 be two diagrams from TL_n that differ as depicted below.

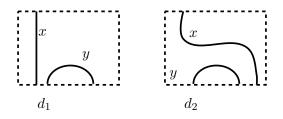
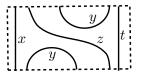


FIGURE 6.

They are the same outside the part that is shown. Then

$$P(d_1) = \left[\begin{array}{c} x+y\\ x \end{array}\right] P(d_2).$$

Lemma 2.8. [Kho97, Proposition 4.10] Let d be a diagram as shown, where x, y, z, t are non-negative integers satisfying $x + y + z + t \ge 1$.



Then

$$P(d) = \begin{bmatrix} x+y \\ y \end{bmatrix} \begin{bmatrix} t+y \\ y \end{bmatrix} [y]![x+z+t+y]!.$$

We will also take as given the following fusion and untwisting formulas, and the formula for removing circles from a projector [MV94].

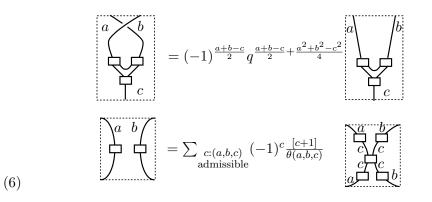


FIGURE 7. Fusion and untwisting formulas

(7)
$$\begin{array}{c|c} n-c & c & n-c \\ \hline & & \\ \hline & & \\ \hline & & \\ \end{array} = (-1)^c \frac{[n+2]}{[n+2-c]} & n-c \\ \end{array}$$

FIGURE 8. The formula for removing circles from a Jones-Wenzl projector

Define

$$U(w,k) = ((-1)^{n-k}q^{n-k+\frac{n^2}{2}-k^2})^w.$$

We have from (6),

Also define

$$R(c) := (-1)^c \frac{[n+2]}{[n+2-c]}$$

This is the coefficient multiplying n - c strands after removing c circles using (7).

A triple of even integers (a, b, c) is called admissible if $a \leq b + c$, $b \leq a + c$ and $c \leq a + b$. For an admissible triple of integers (a, b, c), the function $\theta(a, b, c)$ is $\langle \Theta(a, b, c) \rangle$ of the skein element $\Theta(a, b, c)$ as shown below in Figure 9:

$$\theta(a,b,c) = \frac{[x+y+z+1]![x]![y]![z]!}{[y+z]![z+x]![x+y]!}$$

where $x = \frac{a+b-c}{2}$, $y = \frac{b+c-a}{2}$, and $z = \frac{a+c-b}{2}$.

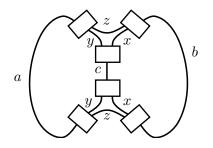


FIGURE 9. The skein element $\Theta(a, b, c)$

For a rational function $\mathcal{L}(q)$ in q complex coefficients, the degree, deg(\mathcal{L}) is the maximum power in q of the Laurent series expansion of $\mathcal{L}(q)$ with finitely many terms of non-negative powers. Note

$$\deg[c] = c - 1$$
, and $\deg \theta(a, b, c) = \frac{a + b + c}{2}$.

3. Choosing skein elements in the expansion of a Jones-Wenzl projector

We collect useful lemmas classifying the possible choices of skein elements in the expansion of Jones-Wenzl projectors decorating certain skein elements. We will use these to justify our state sum of the colored Jones polynomial of pretzel links in Theorem 1.1. As assumed throughout the paper, the symbols labeling strands of tangle diagrams are non-negative integers, and they denote the number of parallel strands. We will use dashed bounding boxes to indicate the Jones-Wenzl projector we expand in each lemma.

Lemma 3.1. Suppose that we have a skein element as in Figure 10.

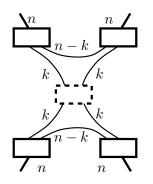


FIGURE 10. The center Jones-Wenzl projector is shown with a dashed border.

Then a skein element d in the expansion of the center Jones-Wenzl projector (shown with a dashed bounding box) that does not result in a cap or a cup composed with one of the four framing Jones-Wenzl projectors is of the following form with $\tilde{k} \leq k$:

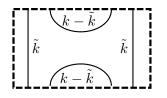


FIGURE 11. Possibilities for the skein element d in the expansion of the center Jones-Wenzl projector that does not result in a zero skein element.

The choice of the skein element d has coefficient

$$P(d) = \begin{bmatrix} k \\ k - \tilde{k} \end{bmatrix}^2 [k - \tilde{k}]! [k + \tilde{k}]!$$

in the expansion of the Jones-Wenzl projector.

Proof. Due to the four projectors framing the center projector, none of the four endpoints on the dashed bounding box, each with k strands coming out, can be connected to itself through a strand from a choice of skein element in the expansion. Otherwise, the resulting skein element would have a cap or a cup composed with one of the framing projectors. Nor can any of the four endpoints be connected to another across the diagonal, because it would result in a cap or a cup composed with the pair of projectors of the opposite diagonal.

Definition 3.2. Given a crossingless diagram in TL_n without Jones-Wenzl projectors, a *through* strand is a strand of the diagram with one end in one of the top n points of the boundary of the disk D^2 defining TL_n , and the other end in one of the bottom n points.

Let $T \in TL_n$ be a skein element decorated by Jones-Wenzl projectors. We will denote by \overline{T} the skein element obtained from T by replacing all its Jones-Wenzl projectors by the identity.

Lemma 3.3. Suppose we have a skein element T of the following form as in Figure 12.

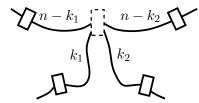


FIGURE 12. The center Jones-Wenzl projector is indicated with a dashed rectangular box.

Denote by T_{σ} the skein element obtained from T by replacing the center Jones-Wenzl projector (shown with a dashed bounding box) by a choice of a skein element σ in its expansion. The choices of skein elements $\sigma = \sigma_t^1, \sigma_t^2$, or σ_t^3 which do not result in a cap or a cup composed with one of the four framing projectors have the following form.

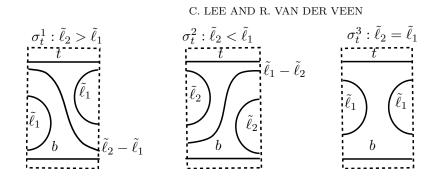


FIGURE 13. Three choices of skein elements

The coefficients of the choices of skein elements σ_t^1, σ_t^2 , and σ_t^3 are respectively

$$\begin{split} P(\sigma_t^1) &= \begin{bmatrix} b + \tilde{\ell}_1 \\ \tilde{\ell}_1 \end{bmatrix} \begin{bmatrix} t + \tilde{\ell}_1 \\ \tilde{\ell}_1 \end{bmatrix} [\tilde{\ell}_1]! [b + \tilde{\ell}_2 + t]! \\ P(\sigma_t^2) &= \begin{bmatrix} b + \tilde{\ell}_2 \\ \tilde{\ell}_2 \end{bmatrix} \begin{bmatrix} t + \tilde{\ell}_2 \\ \tilde{\ell}_2 \end{bmatrix} [\tilde{\ell}_2]! [b + \tilde{\ell}_1 + t]! \\ P(\sigma_t^3) &= \begin{bmatrix} b + \tilde{\ell}_1 \\ \tilde{\ell}_1 \end{bmatrix} \begin{bmatrix} t + \tilde{\ell}_1 \\ \tilde{\ell}_1 \end{bmatrix} [\tilde{\ell}_1]! [b + \tilde{\ell}_1 + t]! \end{split}$$

Moreover, if $k_1 + k_2 \leq n$, then the maximum possible number of through strands of $\overline{T_{\sigma}}$ is $k_1 + k_2$, and there are three possible choices of skein elements in the expansions of the center Jones-Wenzl projector which achieve this: $\sigma = \overline{\sigma}_t^1, \overline{\sigma}_t^2$, or $\overline{\sigma}_t^3$ according to whether $k_1 < k_2$, $k_1 > k_2$, or $k_1 = k_2$.

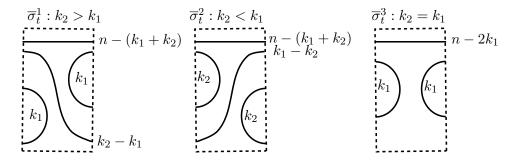


FIGURE 14. Choices of skein elements maximizing through strands when $k_1 + k_2 \leq n$

The coefficients of the choices of skein elements are: $P(\overline{\sigma}_t^1) = P(\overline{\sigma}_t^2) = \frac{[n-k_1]![n-k_2]!}{[n-(k_1+k_2)]!}$, and $P(\overline{\sigma}_t^3) = \frac{([n-k_1]!)^2}{[n-2k_1]!}$.

Proof. The first statement follows directly from examining the possibilities of connecting the endpoints on the dashed box of the center Jones-Wenzl projector. We enumerate the choices of a skein element in its expansion that would not result in a cap or a cup composed with a projector. The proof of the second statement in the case $k_1 + k_2 \leq n$ is similar. The formulas for the coefficients are obtained by definition.

Lemma 3.4. Suppose we have a skein element in TL_n of the following form as shown in Figure 15, where a skein element σ_t is previously chosen in the expansion of the Jones-Wenzl projector in the top dashed box. Further suppose that σ_t is one of the choices σ_t^1, σ_t^2 , and σ_t^3 in Lemma 3.3.

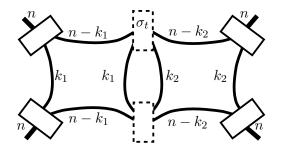


FIGURE 15. The middle pair of projectors are shown with dashed boxes.

Choosing σ_t results in a skein element which may have c > 0 circles attached to the bottom projector. After removing c circles from the bottom projector via (7), there are three choices, $\sigma = \sigma_b^1, \sigma_b^2$, and σ_b^3 , up to mirror images via a reflection across the vertical axis, of a skein element in the expansion for the bottom Jones-Wenzl projector in TL_{n-c} (from the empty dashed box in Figure 15) that does not result in a cap or a cup composed with the four framing Jones-Wenzl projectors.

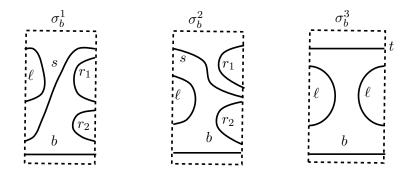


FIGURE 16. All the possibilities for a skein element in the expansion of the bottom projector after choosing a skein element in the expansion for the top projector. Note we must have $r_1 + r_2 = \ell$ for both σ_b^1 and σ_b^2 .

The coefficient of each choice of skein element σ_b^i for $1 \le i \le 3$ and their mirror images $\check{\sigma}_b^i$ are:

$$\begin{split} P(\sigma_b^1) &= P(\breve{\sigma}_b^1) = \begin{bmatrix} r_1 + r_2 \\ r_1 \end{bmatrix} \begin{bmatrix} b + \ell \\ \ell \end{bmatrix} [\ell]! [b + s + \ell]!, \\ P(\sigma_b^2) &= P(\breve{\sigma}_b^2) = \begin{bmatrix} s + r_1 \\ r_1 \end{bmatrix}^{-1} \begin{bmatrix} r_1 + r_2 \\ r_1 \end{bmatrix} \begin{bmatrix} b + \ell \\ \ell \end{bmatrix} \begin{bmatrix} s + \ell \\ \ell \end{bmatrix} [\ell]! [b + s + \ell]!, \text{ and} \\ P(\sigma_b^3) &= P(\breve{\sigma}_b^3) = \begin{bmatrix} t + \ell \\ \ell \end{bmatrix} \begin{bmatrix} b + \ell \\ \ell \end{bmatrix} [\ell]! [b + t + \ell]!. \end{split}$$

Proof. Given a choice of skein element $\sigma_t = \sigma_t^1$ or σ_t^2 from Figure 13 for the top center Jones-Wenzl projector, we have the following picture, shown in the middle of Figure 17, of the strands coming out of the remaining bottom projector, up to reflection across the vertical axis.

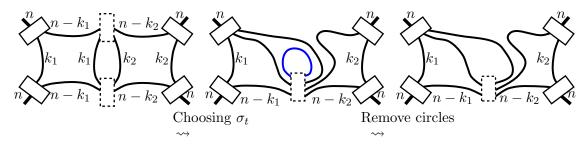


FIGURE 17. We remove the circles shown in blue via Equation (7).

After removing c circles connected to the bottom projector as the result of choosing σ_t , we have the picture on the right of Figure 17. In order for a choice of a skein element in the expansion of the bottom projector not to result in a cup or a cap composed with one of the four projectors, we need to connect the strands coming out of an endpoint on the box to another. Examination will show that the only possible cases are σ_b^1 or σ_b^2 as shown in Figure 16, up to mirror images via a reflection across the vertical axis. For the choice of $\sigma_t = \sigma_t^3$ from Figure 13, it is easy to see that the choice of a skein element σ for the bottom projector has to be σ_b^3 as shown in Figure 16 using similar arguments. The coefficients are computed for σ_b^1, σ_b^2 by applying Lemmas 2.6 and 2.7.

4. The degree of the colored Jones Polynomial of pretzel knots

Consider the skein element T comprised of two skein elements T_1, T_2 decorated with Jones-Wenzl projectors joined side by side as in the first picture of Figure 18.

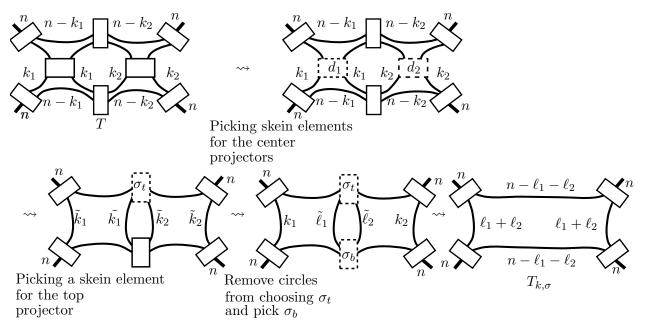


FIGURE 18. The sequence of choices of expansions for an adjacent set of skein elements

We define a sequence $\sigma = (d_1, d_2, \sigma^t, \sigma^b)$ of choices of skein elements for certain Jones-Wenzl projectors decorating T. First choose skein elements d_1, d_2 in the expansion of the center Jones-Wenzl projectors (marked with dashed boxes) as in Lemma 3.1. Then, using Lemma 3.3, pick the skein element σ_t in the expansion of the top projector shown with a dashed box. After σ_t is chosen, remove any circles attached to the bottom projector via (7), then use Lemma 3.4 to pick the skein element σ_b in the expansion of the bottom projector shown with a dashed box. Let $k = (k_1, k_2) \in \mathbb{Z}^2_{\geq 0}$. Define $F_{k,\sigma}(q)$ to be the product of rational functions in q resulting from this sequence of moves, replacing projectors by skein elements in the expansion, and removing circles by Equation (7).

(8)
$$F_{k,\sigma}(q) := \mathbf{P}(\sigma_t)\mathbf{P}(\sigma_b)R(c)\prod_{i=1,2}\mathbf{P}(d_i)$$

where c is the number of removed circles, and recall $R(c) = (-1)^c \frac{[n+2]}{[n+2-c]}$. Define $T_{k,\sigma}$ to be the skein element resulting from this sequence of moves applied to T.

$$T = \sum_{\substack{k,\sigma: \ 0 \le k_i \le n, \\ n, \ n, \ k_i \text{ admissible}}} F_{k,\sigma}(q) T_{k,\sigma}$$

Before proving Theorem 1.1, we use Lemmas 3.1, 3.3, and 3.4 to establish a lemma comparing the degrees of $F_{k,\sigma}(q)$ coming from different choices of skein elements $\sigma = (d_1, d_2, \sigma_t, \sigma_b)$ in the expansions of the Jones-Wenzl projectors. Recall $\overline{T_{k,\sigma}}$ is the skein element obtained by replacing all the Jones-Wenzl projectors of $T_{k,\sigma}$ by the identity skein element *id*.

Lemma 4.1. Suppose the parameters $k_1 \ge 0, k_2 \ge 0$ satisfy $k_1 + k_2 \ge n$, and a choice of skein elements $\sigma = (d_1, d_2, \sigma_t, \sigma_b)$ is such that $\overline{T_{k,\sigma}}$ has $2(\ell_1 + \ell_2)$ through strands. Then there exists a set of parameters $\ell = (\ell_1, \ell_2)$ and a choice of skein elements $\overline{\sigma} = (\overline{d_1} = id, \overline{d_2} = id, \overline{\sigma_t}, \overline{\sigma_b})$ in the expansions of the corresponding Jones-Wenzl projectors, such that $\overline{T_{\ell,\sigma}}$ has the same number of through strands as $\overline{T_{k,\sigma}}, \ell_i \le k_i$ for i = 1, 2, and $\ell_i \le \ell_j$ if $k_i \le k_j$. Moreover, letting $l_1 = k_1 - \ell_1$ and $l_2 = k_2 - \ell_2$ and $\tilde{\ell}_1, \tilde{\ell}_2$ be the intermediate through strands coming from choosing σ_t and removing circles attached to the bottom projector, see Figure 18, we have

(9)
$$\deg F_{k,\sigma}(q) - \deg F_{\ell,\overline{\sigma}}(q) \le \sum_{i=1}^{2} l_i (2\ell_i + l_i).$$

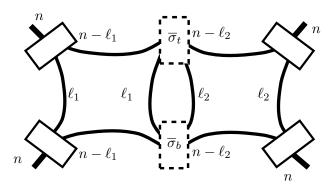


FIGURE 19. A picture of the skein element $T_{\ell,\overline{\sigma}}$. The middle pair of projectors are shown with dashed boxes.

Proof. First note that the number of through strands $2(\ell_1 + \ell_2)$ of $\overline{T_{k,\sigma}}$ satisfies $2(\ell_1 + \ell_2) \leq 2n$. Let $\ell = (\ell_1, \ell_2)$, with $\ell_i \leq k_i$ and such that $\ell_1 + \ell_2 \leq n$. By Lemmas 3.3 and 3.4, we can always find a sequence of choices of skein elements $\overline{\sigma} = (\overline{d}_1, \overline{d}_2, \overline{\sigma}_t, \overline{\sigma}_b)$ with the number of through strands of $\overline{T_{\ell,\overline{\sigma}}}$ equal to that of $\overline{T_{k,\sigma}}$ by letting $\overline{d}_1, \overline{d}_2$ be the identity and $\overline{\sigma}_t = \sigma_t^1$ or σ_t^2 be as in Lemma 3.3, depending on whether $\ell_2 > \ell_1$ or $\ell_2 < \ell_1$, and $\overline{\sigma}_b$ its mirror image via a reflection across the horizontal axis.

Suppose for $\sigma = (d_1, d_2, \sigma_t, \sigma_b)$, the skein element d_i for the middle projector for each twist region w_i is not the identity, then choosing it results in $\tilde{k_1}, \tilde{k_2}$ parameters as in the first figure of the second row of Figure 18. Note $\tilde{k_1} + \tilde{k_2} \ge \ell_1 + \ell_2$ and $\deg(P(d_1)P(d_2)) \le \deg(P(\overline{d_1})P(\overline{d_2}))$.

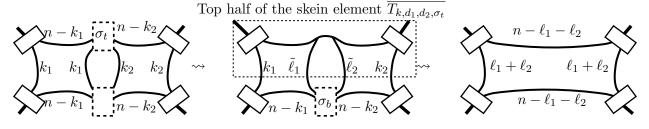


FIGURE 20. The step generating intermediate through strands ℓ_1 , ℓ_2 after first choosing a skein element σ_t on top

In the next step, a skein element σ_t is chosen for the top projector, which will result in intermediate $\tilde{\ell}_1 + \tilde{\ell}_2 + k_1 + k_2$ through strands for the top half of the skein element $\overline{T_{k,d_1,d_2,\sigma_t}}$, see Figure 20. Note $\tilde{\ell}_1 + \tilde{\ell}_2 + k_1 + k_2 \ge 2(\ell_1 + \ell_2)$. If $\tilde{\ell}_1 + \tilde{\ell}_2 + k_1 + k_2 = 2(\ell_1 + \ell_2)$, then the choice of the skein element σ_b of the bottom projector is necessarily the mirror image of that of σ_t via a reflection across the horizontal axis, with top horizontal strands removed. Call this choice of expansion $\hat{\sigma} = (\hat{d}_1 = id, \hat{d}_2 = id, \hat{\sigma}_t, \hat{\sigma}_b)$. Denote the intermediate through strands of $\hat{\sigma}$ as $\hat{\ell}_1, \hat{\ell}_2$. See Figure 21 for an example of $\hat{\sigma}_t$.

We first compare σ to $\hat{\sigma}$. Suppose the choice of skein elements (d_1, d_2, σ_t) results in intermediate through strands $\tilde{\ell}_1 + \tilde{\ell}_2 > \hat{\ell}_1 + \hat{\ell}_2$ for the top half of the skein element $\overline{T_{k,d_1,d_2,\sigma_t}}$ (the result of choosing d_1, d_2, σ_t for the Jones-Wenzl projectors of T then replacing all the remaining projectors by the identity). Without loss of generality assume $\tilde{\ell}_2 \geq \tilde{\ell}_1$. Comparing the skein elements σ_t and $\hat{\sigma}_t$, this means $\tilde{\ell}_1 + \tilde{\ell}_2 > \hat{\ell}_1 + \hat{\ell}_2$ and $\tilde{t} + \tilde{b} < \hat{t} + \hat{b}$. We must have $\hat{\ell}_2 - \hat{\ell}_1 = \tilde{\ell}_2 - \tilde{\ell}_1$ and $\hat{\ell}_1 = \tilde{\ell}_1 - l$ for l > 0. This is because with fixed parameters k_1, k_2 and using Lemma 3.3, the choice of skein element for σ_t corresponding to a given number of through strands is determined by the number of turnbacks (which is $\tilde{\ell}_1$ if $\tilde{\ell}_2 > \tilde{\ell}_1$ and $\tilde{\ell}_2$ otherwise). Then, since $\tilde{\ell}_1 + \tilde{\ell}_2 > \hat{\ell}_1 + \hat{\ell}_2$ so that $\overline{T_{k,\sigma}}$ would still have $2(\ell_1 + \ell_2)$ through strands. The possibilities from Lemmas 3.3 and 3.4 are shown in Figure 21.

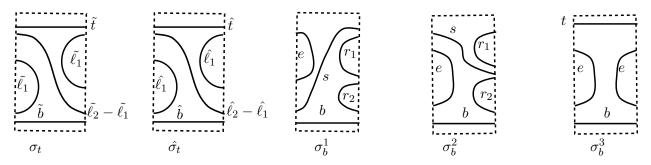


FIGURE 21. Left: Comparing σ_t and $\hat{\sigma_t}$. Right: Possibilities for σ_b corresponding to σ_t . We changed ℓ to e from Lemma 3.4.

We show deg $F_{k,\sigma} \leq \deg F_{k,\hat{\sigma}}$ for all the cases of σ_t shown in Figure 21 and note that the arguments are the same for their mirror images via a reflection across the vertical axis. We compute the difference between deg $F_{k,\sigma}$, deg $F_{k,\hat{\sigma}}$ using the explicit formulas of the quantum factorials. Since the algebraic computations based on the formulas of Lemmas 3.3 and 3.4 are straightforward, we will omit them and show the results of the computations. To simplify notations, we also let $p(x, y, z, t) = \deg P(d)$, where d is the skein element in Lemma 2.8. Note by the preceding discussion, we know $\tilde{\ell}_1 = \hat{\ell}_1 + l$, $\tilde{b} = \hat{b} - l$, $\tilde{t} = \hat{t} - l$, and $n = \hat{b} + \hat{\ell}_1 + \hat{\ell}_2 + \hat{t}$. **Case 1:** $\tilde{\ell}_2 - \tilde{\ell}_1 = 0$. This would force $\sigma_b = \sigma_b^3$ as in Figure 21, and $\hat{\ell}_2 - \hat{\ell}_1 = 0$. We have $\deg(F_{k,\sigma}) - \deg(F_{k,\hat{\sigma}}) = \deg(\mathbf{P}(\sigma_t)\mathbf{P}(\sigma_b)R(\tilde{b})\mathbf{P}(d_1)\mathbf{P}(d_2)) - \deg(\mathbf{P}(\hat{\sigma}_t)\mathbf{P}(\hat{\sigma}_b)R(\hat{b})\mathbf{P}(id)\mathbf{P}(id))$ $=\underbrace{p(\tilde{b},\tilde{\ell}_{1},0,\tilde{t})}_{\deg(\mathbf{P}(\sigma_{t}))} + \underbrace{\tilde{b}}_{\deg R(\tilde{b})} + \underbrace{p(b,e,0,0)}_{\deg(\mathbf{P}(\sigma_{b}))} - \deg[n-\tilde{b}]! - (\underbrace{p(\hat{b},\hat{\ell}_{1},0,\hat{t})}_{\deg(\mathbf{P}(\hat{\sigma}_{t})\mathbf{P}(\hat{\sigma}_{b}))} + \underbrace{\hat{b}}_{\deg R(\hat{b})} - \underbrace{p(\hat{b},\hat{\ell}_{1},0,0)}_{\deg(\mathbf{P}(\hat{\sigma}_{b}))} - \deg[n-\hat{b}]!)$

> We can use the fact that $T_{k,\sigma}$ and $T_{k,\hat{\sigma}}$ have the same number of through strands to get $b = \hat{t}, e = \ell_1$, and $t = l_1$. Plugging in and simplifying, we get

$$\deg(F_{k,\sigma}) - \deg(F_{k,\hat{\sigma}}) \le -l(1+l+2\hat{\ell}_1) \le 0$$

since $l, \hat{\ell}_1 \ge 0$ and $\deg(\mathbf{P}(d_1)\mathbf{P}(d_2)) \le \deg(\mathbf{P}(id)\mathbf{P}(id))$. **Case 2:** $\tilde{\ell}_2 - \tilde{\ell}_1 \neq 0$. Either $\sigma_b = \sigma_b^2$ or σ_b^1 as in Figure 21. 2(a) $\sigma_b = \sigma_b^2$.

$$\deg(F_{k,\sigma}) - \deg(F_{k,\hat{\sigma}}) = \deg(\mathbf{P}(\sigma_t)\mathbf{P}(\sigma_b)R(c)\mathbf{P}(d_1)\mathbf{P}(d_2)) - \deg(\mathbf{P}(\hat{\sigma}_t)\mathbf{P}(\hat{\sigma}_b)R(\hat{c})\mathbf{P}(id)\mathbf{P}(id))$$

$$= p(\tilde{b}, \tilde{\ell}_1, \tilde{\ell}_2 - \tilde{\ell}_1, \tilde{t}) + \tilde{b} + \deg\left[\begin{array}{c}s+r_1\\s\end{array}\right]^{-1} + \deg\left[\begin{array}{c}r_1+r_2\\r_1\end{array}\right] + p(b, e, 0, s) - \deg[n-\tilde{b}]!$$

$$- (p(\hat{b}, \hat{\ell}_1, 0, \hat{t}) + \hat{b} - p(\hat{b}, \hat{\ell}_1, 0, 0) - \deg[n-\hat{b}]!)$$

Again using the fact that $T_{k,\sigma}$ and $T_{k,\hat{\sigma}}$ have the same number of through strands, we get $b = \hat{t}, e = \hat{\ell}_2, s = l - (\hat{\ell}_2 - \hat{\ell}_1), r_1 = \hat{\ell}_2 - \hat{\ell}_1$, and $r_2 = \hat{\ell}_1$. Plug in and simplify:

$$\deg(F_{k,\sigma}) - \deg(F_{k,\hat{\sigma}}) \le -l(1+l+2\hat{\ell}_2) \le 0.$$

2(b) $\sigma_b = \sigma_b^1$. With similar arguments, we get

$$\deg(F_{k,\sigma}) - \deg(F_{k,\hat{\sigma}}) \le -l(1+l+2\hat{\ell}_2) \le 0$$

Thus without loss of generality, to prove the last statement of the lemma, Equation (9), we may assume $d_1 = d_2 = id$, and σ_b is the mirror image of σ_t via a reflection across the horizontal axis (top horizontal strands removed), with intermediate through strands satisfying $\tilde{\ell}_1 + \tilde{\ell}_2 + k_1 + k_2 =$ $2(\ell_1 + \ell_2)$. We compare σ_t to $\overline{\sigma}_t$.

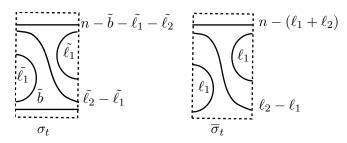


FIGURE 22. The case $\ell_2 \ge \ell_1$ and $k_2 \ge k_1$ is shown.

Let $k_1 - \ell_1 = l_1$ and $k_2 - \ell_2 = l_2$, then $\tilde{\ell}_1 + l_1 = \ell_1$ and $\tilde{\ell}_2 + l_2 = \ell_2$. We have, plugging into the equations for the degrees and assuming $k_1 \leq k_2$ (the other case is similar),

$$\deg(F_{k,\sigma}) - \deg(F_{\ell,\overline{\sigma}}) \le k_1 - \tilde{\ell}_1 + 2l_2\tilde{\ell}_1 + 2l_1(l_2 + \tilde{\ell}_2) = 2l_1 + 2l_2\tilde{\ell}_1 + 2l_1l_2 + 2l_1\tilde{\ell}_2 \le \sum_{i=1}^2 l_i(2\ell_i + l_i).$$

The argument for when $k_1 > k_2$ is similar.

The argument for when $k_1 \ge k_2$ is similar.

We prove a refined version of Theorem 1.1. We will focus on the degree of the Kauffman bracket and suppress the monomial from the writh term in the n colored Jones polynomial.

Theorem 4.1. Let $k = (k_0, k_1, \ldots, k_m) \in \mathbb{Z}_{\geq 0}^{m+1}$ with $k_i \leq n$ and $\sigma = (d_1, \ldots, d_m, \sigma_t^1, \ldots, \sigma_b^{m-1})$ as described in the introduction. For the pretzel link $P = P(w_0, w_1, \ldots, w_m)$ with standard diagram L, we have

$$\langle L^n \rangle = \sum_{0 \le k_i \le n, \sigma} G_{k,\sigma} \langle T^n_{k,\sigma} \rangle = \sum_{k_0 = \sum_{i=1}^m k_i} \mathcal{G}_k,$$

where

$$\mathcal{G}_{k} = \left(\prod_{i=0}^{m} \frac{[2k_{i}+1]}{\theta(n,n,2k_{i})} U(w_{i},k_{i})\right) \left(\prod_{i=1}^{m-1} \left(\frac{[n-\sum_{j=1}^{i} k_{j}]![n-k_{i+1}]!}{[n-\sum_{j=1}^{i+1} k_{j}]![n]!}\right)^{2}\right) \langle \mathcal{T}_{k_{0}} \rangle + l(k)$$

Here l(k) denotes lower order terms, and $\langle \mathcal{T}_{k_0} \rangle$ is the Kauffman bracket of the following skein element:

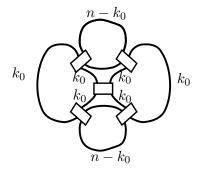


FIGURE 23. The skein element \mathcal{T}_{k_0} .

Moreover,

(10)
$$\deg \mathcal{G}_k - \deg l(k) \ge 2 \min_{0 \le i \le m} \{|w_i| - 1\} \min_{0 \le i \le m} \{k_i\}$$

Proof. Recall $T_{k,\sigma}^n$ is the skein element that comes from applying σ to T_k . This is a skein element of the form as shown below:

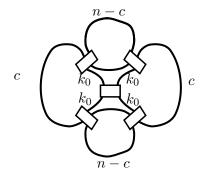


FIGURE 24. $T_{k,\sigma}^n$

Note that if $k_0 > c$ then $T_{k,\sigma}^n = 0$ as proved in [Lee]. Thus, we can assume $k_0 \leq c$. Let

$$d(\kappa, w) = \deg\left(\frac{[2\kappa+1]}{\theta(n,n,2\kappa)}U(w,\kappa)\right).$$

Note that $d(\kappa, w)$ monotonically increases in κ if w < 0. Therefore we can also assume $k_0 = c$. We organize the state sum (1) by the number of strands c of $T_{k,\sigma}^n$. A pair (k, σ) is tight if $c = k_0 = \sum_{i=1}^m k_i$.

For every pair of parameters and state (κ, τ) with 2c through strands for $T_{\kappa,\tau}^n$, there is a tight state $(k(\kappa, \tau), \sigma(\kappa, \tau))$ with the same number of through strands 2c and such that $k_i \leq \kappa_i$ and $k_i \leq k_j$ if $\kappa_i \leq \kappa_j$ for all $1 \leq i \leq m$ by Lemma 4.1. Note $\sigma(k, \tau)$ is determined by $k(\kappa, \tau) = (k_0, k_1, \ldots, k_m)$ as follows: Using Lemma 3.3, choose $d_i = id$ for all $1 \leq i \leq m$ and choose σ_t^1, σ_b^1 to be the state that will result in $2(k_1+k_2)$ through strands for $\overline{T_{k,d_1,\ldots,d_m,\sigma_t^1,\sigma_b^1}}$, where $T_{k,d_1,\ldots,d_m,\sigma_t^1,\sigma_b^1}$ is the skein element that comes from applying $d_1, d_2, \sigma_t^1, \sigma_b^1$ to the portion of T_k that is the union of T_1, T_2 . Then choose σ_t^2, σ_b^2 to be the state that will result in $2(k_1+k_2+k_3)$ through strands for $\overline{T_{k,d_1,\ldots,d_m,\sigma_t^1,\sigma_b^1,\sigma_{c}^1,\sigma_{c}^2,\sigma_{c}^2}$, and so on for the rest of σ_t^i, σ_b^i , which are states that will result in $2(k_1+k_2+\cdots+k_{i+1})$ through strands for $\overline{T_{k,d_1,\ldots,d_m,\sigma_t^1,\sigma_b^1,\sigma_{c}^1,\sigma_{c}^1,\sigma_{b}^1}, \ldots, \sigma_t^i, \sigma_b^i$ to the portion of T_k that is the union of $T_1, T_2, \ldots, T_{i+1}$. It is possible to have more than one $(k(\kappa, \tau), \sigma(\kappa, \tau))$ for a pair (κ, τ) , since there could be more than one $k(\kappa, \tau)$ that satisfies the above conditions.

To prove that every term corresponding to the pair (κ, τ) that is not tight is a lower order term in the sum, we compare the degree of its coefficient function $G_{\kappa,\tau}$ to that of the tight state corresponding to the pair $(k(\kappa, \tau), \sigma(\kappa, \tau))$. Recall the function $G_{\kappa,\tau}$ is the product of coefficients multiplying $\langle T_{\kappa,\tau}^n \rangle$ as in (1).

Write $k_i = k_i(\kappa, \tau)$ and let $\kappa_i = k_i + l_i$. We get

(11)
$$d(k_i + l_i, w_i) - d(k_i, w_i) = l_i - l_i(1 + 2k_i + l_i)w_i.$$

For an *m*-tangle pretzel link and the skein element *T*, choosing skein elements σ_t^1 and σ_b^1 between the pair of skein elements T_1 and T_2 creates a new skein element, say T_{12} . Similarly, we denote by T_{123} the skein element created by choosing σ_t^2 and σ_b^2 between T_{12} and T_3 , and so on, until $T_{123\cdots(m-1)}$. Let $F_1 = \deg F_{(\kappa_1,\kappa_2),(\tau_t^1,\tau_b^1)} = \deg(\mathbf{P}(\tau_t^1)\mathbf{P}(\tau_b^1)R(c_1)), \ \overline{F}_1 = \deg F_{(k'_1,k'_2),(\overline{\sigma}_t^1,\overline{\sigma}_b^1)} =$ $\deg(\mathbf{P}((\overline{\sigma}_t^1)\mathbf{P}(\overline{\sigma}_b^1)), \text{ where } 2(k'_1 + k'_2) = \tilde{\ell}_1 + \tilde{\ell}_2 + \kappa_1 + \kappa_2 \text{ from applying Lemma 4.1 to these skein$ $elements successively. Similarly define <math>F_{12} = \deg F_{(\kappa_{12}=k'_1+k'_2,\kappa_3),(\tau_t^2,\tau_b^2)} = \deg(\mathbf{P}(\tau_t^2)\mathbf{P}(\tau_b^2)R(c_2))$ and $\overline{F}_{12} = \deg F_{(k'_{12}=k''_1+k''_2,k'_3),(\overline{\sigma}_t^2,\overline{\sigma}_b^2)} = \deg(\mathbf{P}(\overline{\sigma}_t^2)\mathbf{P}(\overline{\sigma}_b^2)),$

$$F_{12\cdots(i)} = \deg F_{(\kappa_{1\cdots(i)} = k_{1}^{(i-1)} + \cdots + k_{i}^{(i-1)}, \kappa_{i+1}), (\tau_{t}^{i}, \tau_{b}^{i})}$$

$$\overline{F}_{12\cdots(i)} = \deg F_{(k'_{1\cdots(i)}=k_{1}^{(i)}+\cdots+k_{i}^{(i)},k'_{i+1}),(\overline{\sigma}_{i}^{i},\overline{\sigma}_{b}^{i})}.$$

Writing it all out with $l'_{1\cdots(i)} = \kappa_{1\cdots(i)} - k'_{1\cdots(i)}, l'_i = \kappa_i - k'_i$ and applying Lemma 4.1, we get

$$\deg G_{\kappa,\tau} - \deg G_{k(\kappa,\sigma),\sigma(\kappa,\tau)} = \left(\sum_{i=0}^{m} d(k_i + l_i, w_i) - d(k_i, w_i) \right) + \left(\sum_{i=1}^{m-1} F_{12\cdots(i)} - \overline{F}_{12\cdots(i)} \right),$$
where

$$\sum_{i=1}^{m-1} F_{12\cdots(i)} - \overline{F}_{12\cdots(i)} \leq l'_1 (2k'_1 + l'_1) + l'_2 (2k'_2 + l'_2) + l'_1 (2k'_{12} + l'_{12}) + l'_3 (2k'_3 + l'_3) + \cdots + l'_{123\cdots(m-1)} (2k'_{123\cdots(m-1)} + l'_{123\cdots(m-1)}) + l'_m (2k'_m + l'_m).$$

Since $\sum_{i=1}^{m-1} l'_{12\cdots(i)} = \sum_{i=1}^{m} l_i$ and $k'_{1\cdots(i)}, k'_i \leq k_i$, we can regroup the sum above and get

$$\deg G_{\kappa,\tau} - \deg G_{k(\kappa,\sigma),\sigma(\kappa,\tau)} \le \left(\sum_{i=1}^{m} l_i - l_i (1 + 2k_i + l_i) w_i \right) + \left(\sum_{i=1}^{m} l_i (2k_i + l_i) \right)$$

$$\le -2 \min_{0 \le i \le m} \{ |w_i| - 1 \} \min_{0 \le i \le m} \{ k_i \}.$$

Therefore, every state corresponding to parameters (κ, τ) that are not tight can grouped into the lower order term l(k) of some state with tight parameters (k, σ) in \mathcal{G}_k .

This gives the following corollary, Theorem 1.2, which we restate here for the convenience.

Theorem 1.2. ([GLvdVcs, Theorem 3.2]) Let $k = (k_0, k_1, \ldots, k_m) \in \mathbb{Z}_{\geq 0}^{m+1}$ with $k_i \leq n$ and assume $|w_i| > 1$. The n+1 colored Jones polynomial of a pretzel link $P = P(w_0, w_1, \ldots, w_m)$ with diagram L has the form

$$J_{P,n+1} = ((-1)^n q^{\frac{1}{2}})^{w(L)(n^2+2n)} \sum_{k_0 = \sum_{i=1}^m k_i} \mathcal{G}_k,$$

where $\deg \mathcal{G}_k = (-1)^{w_0(n-k_0)+n+k_0+\sum_{i=1}^m (n-k_i)(w_i-1)}q^{\delta(n,k)} + l.o.t.^4$, and $\delta(n,k) = 0$

$$-\left((w_0+1)k_0^2 + \sum_{i=1}^m (w_i-1)k_i^2 + \sum_{i=1}^m (-2+w_0+w_i)k_i - \frac{n(n+2)}{2}\sum_{i=0}^m w_i + (m-1)n\right) + \frac{n(n+2)}{2}\sum_{i=0}^m (w_i-1)k_i^2 + \frac{n(n+2)}{$$

Proof. From Theorem 4.1, we simply compute the degree of the leading term of \mathcal{G}_k corresponding to the choice of skein elements k, σ with tight parameters $k_0 = \sum_{i=1}^{m} k_i$. Note deg $\langle \mathcal{T}_{k_0} \rangle$ is n, half the number of circles in $\overline{\mathcal{T}_{k_0}}$, since it is an adequate skein element by [Arm13]. Thus the degree is

$$\underbrace{\sum_{i=0}^{m} w_i(n-k_i + \frac{n^2}{2} - k_i^2) + \sum_{i=0}^{m} (k_i - n)}_{\text{fusion and untwisting}} + \sum_{i=1}^{m-1} \deg\left(\frac{[n - \sum_{j=1}^{i} k_j]![n - k_{i+1}]!}{[n - \sum_{j=1}^{i+1} k_j]![n]!}\right)^2 + \underbrace{\sum_{i=0}^{m} (k_i - n)}_{\text{fusion and untwisting}} + \sum_{i=1}^{m-1} \left(\frac{[n - \sum_{j=1}^{i} k_j]![n - k_{i+1}]!}{[n - \sum_{j=1}^{i+1} k_j]![n]!}\right)^2 + \underbrace{\sum_{i=0}^{m} (k_i - n)}_{\text{fusion and untwisting}} + \underbrace{\sum_{i=0}^{m-1} \left(\frac{[n - \sum_{j=1}^{i} k_j]![n - k_{i+1}]!}{[n - \sum_{j=1}^{i+1} k_j]![n]!}\right)^2 + \underbrace{\sum_{i=0}^{m} (k_i - n)}_{\text{fusion and untwisting}} + \underbrace{\sum_{i=0}^{m-1} \left(\frac{[n - \sum_{j=1}^{i} k_j]![n - k_{i+1}]!}{[n - \sum_{j=1}^{i+1} k_j]![n]!}\right)^2 + \underbrace{\sum_{i=0}^{m} (k_i - n)}_{\text{fusion and untwisting}} + \underbrace{\sum_{i=0}^{m-1} \left(\frac{[n - \sum_{j=1}^{i} k_j]![n]!}{[n - \sum_{j=1}^{i+1} k_j]![n]!}\right)^2 + \underbrace{\sum_{i=0}^{n} (k_i - n)}_{\text{fusion and untwisting}} + \underbrace{\sum_{i=0}^{m-1} \left(\frac{[n - \sum_{j=1}^{i} k_j]![n]!}{[n - \sum_{j=1}^{i+1} k_j]![n]!}\right)^2 + \underbrace{\sum_{i=0}^{n} (k_i - n)}_{\text{fusion and untwisting}} + \underbrace{\sum_{i=0}^{m-1} (k_i - n)}_{\text{fusion and untwisten and unt$$

$$=\frac{2n+n^2}{2}\sum_{i=0}^m w_i - \sum_{i=0}^m w_i k_i - \sum_{i=0}^m w_i k_i^2 + \sum_{i=0}^m k_i - nm - \left(\sum_{i=1}^m k_i\right)^2 + \sum_{i=1}^m k_i^2 + n.$$

This proves the degree formula in the theorem after regrouping. The sign of the leading coefficient is obtained by multiplying the sign of each of the functions in the product. \Box

4.1. 3-tangle pretzel knots $P(w_0, w_1, w_2)$. We restate Theorem 1.3 here.

Theorem 1.3. Let $w = (w_0, w_1, w_2) \in \mathbb{Z}^3$ be such that $w_0 < -1 < 0 < 1 < w_1, w_2$. Define

$$s(w) = 1 + w_0 + \frac{1}{\sum_{i=1}^{2} (w_i - 1)^{-1}}$$
 and $s_1(w) = \frac{\sum_{i=1}^{2} (w_i + w_0 - 2)(w_i - 1)^{-1}}{\sum_{i=1}^{2} (w_i - 1)^{-1}}$.

Suppose w_1 is even and $-w_0 > \min\{w_1 - 1, w_2 - 1\}$. Let P denote the pretzel knot $P(w_0, w_1, w_2)$, and let $j_P(n)$ be the largest power of q in $J_{P,n}$. If s(w) < 0, we may write

$$\mathbf{j}_P(n) = \mathbf{j}\mathbf{s}_P n^2 + \mathbf{j}\mathbf{x}_P(n)n + c_P(n),$$

where jx_P , c_P are periodic functions in n. In particular we have:

⁴denotes lower order terms.

(a) For
$$n = \frac{-2+w_1+w_2}{\gcd(w_1-1,w_2-1)}j, j \ge 1$$
:

(2)
$$js_P = -s(w) + w_0 + w_2, \ jx_P(n) = -s_1(w) + 2s(w) - (m-1) - 2\frac{\min\{w_1 - 1, w_2 - 1\}}{-2 + w_1 + w_2}$$

(b) For
$$n \neq \frac{-2+w_1+w_2}{\gcd(w_1-1,w_2-1)}j$$
:
(3) $js_P = -s(w) + w_0 + w_2, \ jx_P(n) = -s_1(w) + 2s(w) - (m-1).$

Proof. Let L be the standard diagram of the pretzel knot $P(w_0, w_1, w_2)$. We apply Theorem 4.1 to write $\langle L^n \rangle$ as a sum $\sum_k \mathcal{G}_k$. We compute deg $\langle L^n \rangle$ by first characterizing the terms \mathcal{G}_k that maximize the degree $\delta(n, k)$ (see Theorem 1.2), and then determining the degree of the leading term that remains after possible cancellations of power series with the same degree but opposite-sign coefficients. Adding the writhe term finishes the proof. For $x = (x_0, x_1, \ldots, x_m) \in \mathbb{R}^{m+1}$, we compute the real maximum of the function $\delta(n, x)$, where $n = x_0 = \sum_{i=1}^m x_i$. Denote the critical points of the real maximum by $x^* = (x_0^*, x_1^*, \ldots, x_m^*)$ Since the leading term of deg \mathcal{G}_k has coefficient $(-1)^{w_0(n-k_0)+n+k_0+\sum_{i=1}^m(n-k_i)(w_i-1)}$ and w_0, w_2 are odd while w_1 is even, we have that $(-1)^{n-k_1}$ determines the sign of the leading term of deg \mathcal{G}_k with degree $\delta(n, k)$. Therefore, if two parameters k_1 and k'_1 differ by 1, then $(-1)^{n-k_1} = -(-1)^{n-k'_1}$, and cancellation of lattice maxima of $\delta(n, k)$ occurs when x_1^* in $x^* = (n, x_1^*, x_2^*)$ is a half integer. Let $k = (k_0 = n, k_1 = x_1^* + 1/2, k_2 = n - k_1)$ with respective choice of the skein element σ and $k' = (k_0 = n, k'_1 = x_1^* - 1/2 = k_1 - 1, k'_2 = n - k'_1)$ with respective choice of skein element σ' , then deg $\mathcal{G}_k = \deg \mathcal{G}_{k'}$ and their leading terms have opposite signs. This results in cancellation.

In our case with the 3-pretzel, we get

$$x_1^* = \frac{-2n - w_1 + w_2 + 2nw_2}{2(-2 + w_1 + w_2)}$$

For $x_1^* + \frac{1}{2}$ to be an integer, we must have

$$n = -1 + \frac{-2 + w_1 + w_2}{\gcd(w_1 - 1, w_2 - 1)} j$$

for a positive integer $j \ge 0$. With the quadratic integer programming method applied to the degree $\delta(n,k) = \deg \mathcal{G}_k$, when $n \ne -1 + \frac{-2+w_1+w_2}{g}j$, there is no cancellation, we get the degree of $J_{P,n}$ as in the theorem. See [GLvdVcs].

Let $g = \gcd(w_1 - 1, w_2 - 1)$ and fix $n = -1 + \frac{-2+w_1+w_2}{g}j$ for $j \ge 1$. Let $v = (w_2 - 1)\frac{j}{g}$, and u be a non-negative integer. Consider the pair of states (\mathbf{k}_u, σ_u) and $(\mathbf{k}'_u, \sigma'_u)$ with parameters $\mathbf{k}_u = (n, v + u, n - v - u)$ and $\mathbf{k}'_u = (n, v - u - 1, n - v + u + 1)$, and the respective choices of skein elements σ_u, σ'_u in the expansions of the Jones-Wenzl projectors as specified in Theorem 4.1. These are the leading terms of $\mathcal{G}_{\mathbf{k}_u}$ and $\mathcal{G}_{\mathbf{k}'_u}$, respectively. We have

$$(12) \quad G_{\mathbf{k}_{u},\sigma_{u}}(q)\langle T_{\mathbf{k}_{u},\sigma_{u}}^{n}\rangle^{-1}([n]!)^{2}\frac{\theta(n,n,2n)}{[2n+1]} \\ = q^{w_{0}(n-\frac{2n}{2}+\frac{n^{2}}{2}-\frac{(2n)^{2}}{4})}\frac{[2(u+v]+1]}{\theta(n,n,2(u+v))}q^{w_{1}(n-\frac{(2(v+u))}{2}+\frac{n^{2}}{2}-\frac{(2(v+u))^{2}}{4})}\frac{[2n-2(v+u)+1]}{\theta(n,n,2n-2(v+u))} \\ \cdot q^{w_{2}(n-\frac{2n-2(v+u)}{2}+\frac{n^{2}}{2}-\frac{(2n-2(v+u))^{2}}{4})}\left(\frac{[n-(v+u))]![n-(n-(v+u))]!}{[0]!}\right)^{2}(-1)^{n-v-u},$$

where explicitly

$$\begin{split} \theta(n,n,2(v+u)) &= \frac{[1+n+v+u]![n-v-u]![v+u]![v+u]![v+u]!}{[2(v+u)]![n]![n]!}, \text{ and} \\ \theta(n,n,2n-2(v+u)) &= \frac{[1+2n-(v+u)]![v+u]![n-(v+u)]![n-(v+u)]![n-(v+u)]![n]![n]!}{[2n-2(v+u)]![n]![n]!} \end{split}$$

Similarly, we get

(13)
$$G_{\mathbf{k}'_{u},\sigma'_{u}}(q)\langle T^{n}_{\mathbf{k}'_{u},\sigma'_{u}}\rangle^{-1}([n]!)^{2}\frac{\theta(n,n,2n)}{[2n+1]}$$

$$=q^{w_{0}(n-\frac{2n}{2}+\frac{n^{2}}{2}-\frac{(2n)^{2}}{4})}\frac{[2(v-u)-1]}{\theta(n,n,2(v-u)-2)}q^{w_{1}(n-\frac{(2(v-u)-2)}{2}+\frac{n^{2}}{2}-\frac{(2(v-u)-2)^{2}}{4})}$$

$$\cdot\frac{[2n-2(v-u)+2]}{\theta(n,n,2n-2(v-u)+2)}q^{w_{2}(n-\frac{(2n-2(v-u)+2)}{2}+\frac{n^{2}}{2}-\frac{(2n-2(v-u)+2)^{2}}{4})}$$

$$\cdot\left(\frac{[n-((v-u)-1)]![n-(n-(v-u)+1)]!}{[0]!}\right)^{2}(-1)^{n-v+u+1}$$

where

 α

$$\begin{split} \theta(n,n,2(v-u)-2) &= \frac{[n+(v-u)]![1+n-(v-u)]![-1+(v-u)]![-1+(v-u)]!}{[-2+2(v-u)]![n]![n]!}\\ \theta(n,n,2n-2(v-u)+2) &= \\ \frac{[2+2n-(v-u)]![-1+(v-u)]![1+n-(v-u)]![1+n-(v-u)]!}{[2+2n-2(v-u)]![n]![n]!}. \end{split}$$

A direct computation shows deg $G_{\mathbf{k}_u,\sigma_u} = \deg G_{\mathbf{k}'_u,\sigma'_u}$. Factoring out terms that are common to both, we get

$$\begin{aligned} &\frac{G_{\mathbf{k}_{u},\sigma_{u}} - G_{\mathbf{k}_{u}',\sigma_{u}'}}{\text{common factors}} \\ &= q^{\frac{j}{g}|w_{1}-w_{2}|} \frac{[2v+1][2v][2v-1][2(\frac{j}{g}(w_{1}+w_{2}-2)-v)-1]}{[(-3+w_{1}+w_{2})\frac{j}{g}+\frac{g}{j}v+1][v]} - \\ &q^{-\frac{j}{g}|w_{1}-w_{2}|} \frac{[2v-1][2(\frac{j}{g}(w_{1}+w_{2}-2)-v)+1][2(\frac{j}{g}(w_{1}+w_{2}-2)-v)][2(\frac{j}{g}(w_{1}+w_{2}-2)-v)-1]}{[\frac{j}{g}(w_{1}+w_{2}-2)-v][(-3+w_{1}+w_{2})\frac{j}{g}+w_{1}+w_{2}-\frac{g}{j}v-1]} \end{aligned}$$

It is straightforward to see that the degree drop is $2\min\{w_1 - 1, w_2 - 1\}\frac{j}{g}$ from deg $G_{\mathbf{k}_u,\sigma_u}$. Let $L(u) = \deg\left(G_{\mathbf{k}_u,\sigma_u} - G_{\mathbf{k}'_u,\sigma'_u}\right)$. Now we show that all the other terms have degrees that are more than $2\min\{w_1-1, w_2-1\}\frac{j}{g}$ away from L(0). Therefore, $L(0) = \deg G_{\mathbf{k}_0,\sigma_0} - 2\min\{w_1-1, w_2-1\}\frac{j}{g}$ is the degree of $\langle L^n \rangle$. Note first that for a term \mathcal{G}_k of the state sum as in Theorem 4.1, if $k_0 < \sum_{i=1}^2 k_i$, then it has degree strictly smaller by at least $2\min\{w_1-1, w_2-1\}\min\{k'_1, k'_2\}$ compared to deg $\mathcal{G}_{k'}$, where $k'_0 = \sum_{i=1}^2 k'_i$ by (10) from Theorem 4.1. Thus it suffices to compare the degrees of states with tight parameters $k_0 = \sum_{i=1}^2 k_i$. Quadratic integer programming shows that the lattice maxima lie on the diagonal $n = k_0 = \sum_{i=1}^2 k_i$ close to the real maximum, and the leading terms corresponding to (\mathbf{k}_u, σ_u) and $(\mathbf{k}'_u, \sigma'_u)$ form a canceling pair as we have seen. In fact, the lattice maxima are the pair of terms corresponding to (\mathbf{k}_0, σ_0) and $(\mathbf{k}'_u, \sigma'_u)$ for u > 0. If $j \leq u$, then the degree of such terms are bounded away from the proposed degree by more than $2\min\{w_1-1, w_2-1\}\frac{j}{g}$ by simply

plugging u into the formula for the degree and comparing the resulting quadratics when u = 0 and $u \neq 0$. We have

$$\deg L(0) - 2(w_2 - 1)\frac{j}{g} > \deg L(u) \text{ when } (-2 + w_1 + w_2)u(2 + u) > 8\frac{j}{g}(-1 + w_2).$$

The inequality is easily satisfied provided $j \gg 0$ and $j \leq u$. Finally, all other terms \mathcal{G}_k of the state sum have degrees strictly less than $L(0) - 2\min\{w_1 - 1, w_2 - 1\}\frac{j}{g}$ by directly computing the degrees of their leading terms.

References

- [Arm13] Cody Armond, The head and tail conjecture for alternating knots, Algebr. Geom. Topol. 13 (2013), no. 5, 2809–2826.
- [BMT18] Kenneth L Baker, Kimihiko Motegi, and Toshie Takata, *The strong slope conjecture for graph knots*, arXiv:1809.01039, 2018.
- [DL07] Oliver T. Dasbach and Xiao-Song Lin, A volumish theorem for the Jones polynomial of alternating knots, Pacific J. Math. 231 (2007), no. 2, 279–291. MR 2346497
- [FKP13] David Futer, Efstratia Kalfagianni, and Jessica Purcell, Guts of surfaces and the colored Jones polynomial, Lecture Notes in Mathematics, vol. 2069, Springer, Heidelberg, 2013. MR 3024600
- [Gar11] Stavros Garoufalidis, The Jones slopes of a knot, Quantum Topol. 2 (2011), no. 1, 43–69. MR 2763086 (2012b:57011)
- [GL15] Stavros Garoufalidis and Thang T. Q. Lê, Nahm sums, stability and the colored Jones polynomial, Res. Math. Sci. 2 (2015), Art. 1, 55.
- [GLvdVcs] Stavros Garoufalidis, Christine Ruey Shan Lee, and Roland van der Veen, *The Slope Conjecture for* Montesinos knots, arXiv:1807.00957, to appear in the International Journal of Mathematics.
- [GvdV16] Stavros Garoufalidis and Roland van der Veen, Quadratic integer programming and the slope conjecture, New York J. Math. 22 (2016), 907–932. MR 3548130
- [How] Joshua Howie, *Coiled surfaces and slope conjectures*, in preparation.
- [Kau87] Louis H. Kauffman, State models and the Jones polynomial, Topology 26 (1987), no. 3, 395–407. MR 899057
- [Kho97] Mikhail Khovanov, Graphical calculus, canonical bases and Kazhdan-Lusztig theory, ProQuest LLC, Ann Arbor, MI, 1997, Thesis (Ph.D.)–Yale University. MR 2695927
- [KT15] Efstratia Kalfagianni and Anh T. Tran, Knot cabling and the degree of the colored Jones polynomial, New York J. Math. 21 (2015), 905–941. MR 3425627
- [Lee] Christine Ruey Shan Lee, *Jones slopes and coarse volume of near-alternating links*, to appear in Communications in Analysis and Geometry.
- [Lic97] W. B. Raymond Lickorish, An introduction to knot theory, Graduate Texts in Mathematics, vol. 175, Springer-Verlag, New York, 1997. MR 1472978
- [LvdV16] Christine Ruey Shan Lee and Roland van der Veen, Slopes for pretzel knots, New York J. Math. 22 (2016), 1339–1364. MR 3576292
- [LYL19] Xudong Leng, Zhiqing Yang, and Ximin Liu, The slope conjectures for 3-string Montesinos knots, New York J. Math. 25 (2019), 45–70. MR 3904877
- [MT17] Kimihiko Motegi and Toshie Takata, The slope conjecture for graph knots, Math. Proc. Cambridge Philos. Soc. 162 (2017), no. 3, 383–392. MR 3628196
- [MV94] G. Masbaum and P. Vogel, 3-valent graphs and the Kauffman bracket, Pacific J. Math. 164 (1994), no. 2, 361–381.
- [Oht01] Tomotada Ohtsuki, Quantum invariants, World Scientific, 2001.

DEPARTMENT OF MATHEMATICS AND STATISTICS, UNIVERSITY OF SOUTH ALABAMA, MOBILE AL 36608 *E-mail address*: christine.rs.lee@gmail.com

UNIVERSITY OF GRONINGEN, BERNOULLI INSTITUTE, P.O. BOX 407, 9700 AK GRONINGEN, THE NETHERLANDS *E-mail address:* r.i.van.der.veen@rug.nl