An Effective and Efficient Initialization Scheme for Training Multi-layer Feedforward Neural Networks

Zebin Yang^{1*}, Hengtao Zhang^{1*}, Agus Sudjianto², and Aijun Zhang^{1**}

¹Department of Statistics and Actuarial Science, The University of Hong Kong,

Pokfulam Road, Hong Kong

²Corporate Model Risk, Wells Fargo, USA

Abstract

Network initialization is the first and critical step for training neural networks. In this paper, we propose a novel network initialization scheme based on the celebrated Stein's identity. By viewing multi-layer feedforward neural networks as cascades of multi-index models, the projection weights to the first hidden layer are initialized using eigenvectors of the cross-moment matrix between the input's second-order score function and the response. The input data is then forward propagated to the next layer and such a procedure can be repeated until all the hidden layers are initialized. Finally, the weights for the output layer are initialized by generalized linear modeling. Such a proposed SteinGLM method is shown through extensive numerical results to be much faster and more accurate than other popular methods commonly used for training neural networks.

Keywords: Multi-layer Feedforward Neural Network; Initialization Scheme; Stein's Identity; Multi-index Model; Generalized Linear Model.

1 Introduction

Neural networks have shown extraordinary prediction performance in numerous learning tasks, while training a multi-layer neural network from scratch is not that easy. It may

^{*}These authors contributed equally to this work

^{**}Corresponding author: ajzhang@hku.hk

suffer from slow convergence, local optimum, overfitting, and many other problems. Accordingly, researchers have tried to solve these issues from different perspectives, including novel network architectures (e.g., the residual network; He et al., 2016) and new optimizers (e.g., the Adam optimizer; Kingma and Ba, 2014). Recently, it is found that network initialization is also a critical step, and a good initialization scheme can help achieve almost-perfect performance (Mishkin and Matas, 2015).

Multi-layer feedforward neural networks can be viewed as cascades of multi-index models due to its hierarchical architecture (Yang et al., 2017b). Given a dataset $\{x_i, y_i\}_{i \in [n]}$ with $x \in \mathbb{R}^d$ being the input variables and y being the response, a multi-index model is formulated as follows,

$$\mathbb{E}(y|\boldsymbol{x}) = g\left(\langle \boldsymbol{x}, \boldsymbol{\beta}_1 \rangle, \dots, \langle \boldsymbol{x}, \boldsymbol{\beta}_k \rangle\right),\tag{1}$$

where $\{\beta_j\}_{j\in[k]} \subseteq \mathbb{R}^d$ are the projection indices of interest and g is an unknown function that maps the k projected data to the response. For the sake of identifiability, the projection indices are usually assumed to be mutually orthogonal with unit norm. It is closely related to a feedforward neural network with k nodes in the first hidden layer. The difference lies in the estimation of the link function g such that the feedforward neural network estimates g by multi-layer parametric transformation, while the multi-index model estimates g in a nonparametric way.

The connection between multi-layer feedforward neural networks and multi-index models makes it feasible to quickly estimate the hidden layer weights without knowing the link function. For example, Yang et al. (2017a) proposed to use Stein's identity (Stein et al., 2004) for estimating $\{\beta_j\}_{j\in[k]}$ in (1) under the subspace sparsity assumption. Similar methods based on Stein's identity have been employed for the estimation of single-index models (Yang et al., 2017b), additive index models (Balasubramanian et al., 2018), index volatility models (Na and Kolar, 2018), and varying index coefficient models (Na et al., 2019). Moreover, Stein's identity has also been utilized to estimate a single hidden layer network (Janzamin et al., 2015, Sedghi and Anandkumar, 2014) with guaranteed risk bounds in high probability.

In this paper, we propose a novel network initialization method (SteinGLM) based on Stein's identity and generalized linear models (GLM). For the first hidden layer, the weight matrix can be quickly initialized using the second-order Stein's identity: a) we first calculate the empirical cross-moment matrix between the input's second-order score function and the response; b) the eigenvalue decomposition is performed on the cross-moment matrix; and c) the weight matrix initialization is obtained by collecting the top unit norm eigenvectors multiplied by a constant scaling factor. The same procedure is sequentially utilized to initialize the remaining higher hidden layers. Finally, the output layer weights and biases are initialized using GLM subject to proper regularizations.

1.1 Related Work

Over the past few decades, a lot of network initialization methods have been proposed to overcome the above-mentioned training difficulties. In general, these methods can be roughly divided into two categories based on whether the information of the response is explicitly considered or not.

When the response variables are given, a multi-layer feedforward neural network can be initialized via least squares solutions (Martens, 1996). As all the hidden layers are randomly initialized, it was suggested to forward propagate the input variables to the last hidden layer, and then the output layer weights can be estimated via least squares solutions (Yam and Chow, 1997, Yam et al., 1997, Cho and Chow, 1999, Yam and Chow, 2000, 2001). Alternatively, since the output layer weights are estimated, we can estimate the expected output of the previous hidden layer. Such a procedure can be further used for initializing all the hidden layers (Erdogmus et al., 2005).

Another direct approach is to build a surrogate model between the input variables and the response. For example, a pruning-based neural network is proposed for establishing a connection from decision trees to compressed single hidden layer networks (Setiono and Leow, 1999). In Biau et al. (2019), the authors proposed a neural random forest model for initializing a two-hidden-layer network. Other than tree-based methods, partial least squares regression can also be employed to initialize a single hidden layer network with identity activations (Hsiao et al., 2003). However, these methods focus on shallow networks only. A recent work that maps decision trees to deep neural networks can be referred to as Humbird et al. (2018), where a lot of decision trees are first fitted on the data and then the neural network will be initialized according to the fitted trees.

The second type of approach prevents the forward/backward backpropagation of signals/gradients from exploding or vanishing, such that the information can freely flow through the hidden layers. It is known that appropriately scaled random weights with Gaussian or uniform distributions can help achieve this goal, and the optimal scaling factor may vary when different activations are used (Krishna Kumar, 2017). For example, the Glorot initialization is shown to be the best for identity activations (Glorot and Bengio, 2010). The He initialization is designed for ReLU activations (He et al., 2015). Extensive literature has been devoted to the selection of random generators. As there is no distributional assumption about the input variables, the connecting weights can be generated following uniform distribution and the appropriate interval parameters can be obtained by solving a linear interval tolerance problem (Adam et al., 2014). Another recent work analyzed the change of gradient magnitudes from the output layer to the first hidden layer and developed a random walk framework for determining the optimal scaling factors for different activations (Sussillo and Abbott, 2014).

Orthogonal initialization is an alternative approach to Gaussian and uniform random initialization. When the activation is identity, the product of multiple orthogonal weight matrices is still an orthogonal matrix with all of its singular values equal to one. In contrast, the singular values of a Gaussian random matrix would spread, and most of them would shrink to zero as the number of hidden layers is large (Saxe et al., 2013). Consequently, only a few directions can be updated during the process of error backpropagation and the truly effective direction may be ignored. It should be noted that a similar conclusion can be derived when the activation functions are nonlinear, while the appropriate scaling factor may vary for different activations. The efficiency of orthogonal initialization can also be verified from the perspective of dynamical isometry, where superior performance is observed in speeding up the training performance (Pennington et al., 2017, 2018, Xiao et al., 2018).

1.2 Main Contributions

In this paper, a novel network initialization method is proposed and to the best of our knowledge, this is the first work that employs Stein's identity for initializing multi-layer feedforward neural networks. The SteinGLM extends the aforementioned studies and its main advantages are summarized as follows,

- All the parameters are initialized according to the information of the input variables and the response. Intuitively, our approach will have better performance than the purely random initializations;
- The weight matrices are initialized to be eigenvectors in the proposed SteinGLM method. They are inherently orthogonal and therefore share the benefits of orthogonal initialization;
- By conducting extensive numerical experiments based on real datasets, the proposed SteinGLM method is shown to be more effective and efficient than other popular initialization benchmarks. A detailed ablation study is included for the drill-down analysis of the superior performance of the proposed method. Moreover, a specific strategy for applying the proposed SteinGLM method for initializing convolutional neural networks is provided.

The rest of the paper is organized as follows. Section 2 introduces the background of Stein's identity and the proposed SteinGLM method. Numerical experiments are reported in Section 3. Finally, we conclude in Section 4 and discuss future research directions.

2 Proposed Method

A multi-layer feedforward neural network is assumed to have one input layer, L hidden layers and one output layer, where the *l*-th hidden layer has N_l neurons. The transformation of data is defined as

$$\boldsymbol{a}_{l} = \boldsymbol{W}_{l}^{T} \boldsymbol{h}_{l-1} + \boldsymbol{b}_{l},$$

$$\boldsymbol{h}_{l} = f^{(h)} \left(\boldsymbol{a}_{l} \right),$$

(2)

for $l = 1, 2, \dots, L$. The symbols a_l, h_l denote the values of the *l*-th hidden layer before and after the transformation, respectively. Note the input layer can be indexed by 0, such that $h_0 = x$ and $N_0 = d$. The weight matrix and bias vector of the *l*-th hidden layer are denoted by W_l and b_l . Finally, the output layer is given by

$$\hat{y} = f^{(o)} \left(\boldsymbol{W}_o^T \boldsymbol{h}_L + \boldsymbol{b}_o \right), \tag{3}$$

where W_o, b_o are the parameters of the output layer. The output layer activation function is denoted by $f^{(o)}$, which may vary according to different learning tasks. We focus on the initialization of weights and biases of all the hidden layers $(W_1, b_1), \ldots, (W_L, b_L)$ and the output layer W_o, b_o . For simplicity in the initialization step, the input variables are assumed to follow the standard normal distribution $\boldsymbol{x} \sim N(0, \boldsymbol{I}_d)$.

2.1 Stein's Identity

Suppose the input variable $\boldsymbol{x} \in \mathbb{R}^d$ has a joint probability density $p(\boldsymbol{x}) : \mathbb{R}^d \to \mathbb{R}$. The first-order Stein's identity is a celebrated lemma about the first-order score function (Stein et al., 2004).

Lemma 1 (First-order Stein's Identity). Assume the density of \mathbf{x} is differentiable and the first-order score function $\mathbf{S}_1(\mathbf{x}) = -\nabla_{\mathbf{x}} p(\mathbf{x}) / p(\mathbf{x})$ exists. For any differentiable function $g : \mathbb{R}^d \to \mathbb{R}$ such that $\mathbb{E}[\nabla_{\mathbf{x}} g(\mathbf{x})]$ exists and all the entries of $p(\mathbf{x})g(\mathbf{x})$ go to zero on the boundaries of support of $p(\mathbf{x})$, we have

$$\mathbb{E}\left[g(oldsymbol{x})oldsymbol{S}_1(oldsymbol{x})
ight] = \mathbb{E}\left[
abla_{oldsymbol{x}}g(oldsymbol{x})
ight]$$

The first-order Stein's identity can be used to extract the weight vector of multi-index models defined in (1). As k = 1, it reduces to the single-index model and we have

$$\mathbb{E}\left[g(\boldsymbol{x})\boldsymbol{S}_{1}(\boldsymbol{x})\right] = \mathbb{E}\left[g'\left(\langle \boldsymbol{x},\boldsymbol{\beta}_{1}\rangle\right)\right]\boldsymbol{\beta}_{1},\tag{4}$$

where the expectation of the first order derivative is a constant term. Given $\mathbb{E}\left[g'\left(\langle \boldsymbol{x},\boldsymbol{\beta}_{1}\rangle\right)\right] \neq 0$, the vector $\boldsymbol{\beta}_{1}$ can be easily estimated, and such an estimator is easy to compute with good statistical properties (Yang et al., 2017b).

Nevertheless, the first-order Stein's identity is not sufficient to estimate all the weight vectors when k > 1. In this case, the second-order Stein's identity contains more information about the data and is shown to be much more robust for estimating the multi-index model (Yang et al., 2017a). With reference to (Janzamin et al., 2014), the higher-order score functions can be iteratively defined by

$$\boldsymbol{S}_{m}(\boldsymbol{x}) = (-1)^{m} \frac{\nabla^{(m)} p(\boldsymbol{x})}{p(\boldsymbol{x})}, \ m \ge 1.$$
(5)

We have the lemma of second-order Stein's identity.

Lemma 2 (Second-order Stein's Identity). Assume the density of \boldsymbol{x} is twice differentiable and the second-order score function $S_2(\boldsymbol{x}) = \nabla_{\boldsymbol{x}}^2 p(\boldsymbol{x})/p(\boldsymbol{x})$ exists. For any twice differentiable function $g: \mathbb{R}^d \to \mathbb{R}^{d \times d}$ such that $\mathbb{E}[\nabla_{\boldsymbol{x}}^2 g(\boldsymbol{x})]$ exists and all the entries of $g(\boldsymbol{x}) \nabla_{\boldsymbol{x}} p(\boldsymbol{x})$ and $\nabla_{\boldsymbol{x}} g(\boldsymbol{x}) p(\boldsymbol{x})$ go to zero on the boundaries of support of $p(\boldsymbol{x})$, we have

$$\mathbb{E}[g(oldsymbol{x})oldsymbol{S}_2(oldsymbol{x})] = \mathbb{E}\left[
abla_{oldsymbol{x}}^2 g(oldsymbol{x})
ight]$$

Note that $S_1(\boldsymbol{x})$ is a vector, while $S_2(\boldsymbol{x})$ is a matrix. Provided that the condition $\mathbb{E}[g''(\langle \boldsymbol{x}, \boldsymbol{B} \rangle)] \neq 0$, we can extract all the weight vectors $\boldsymbol{B} = [\boldsymbol{\beta}_1, \ldots, \boldsymbol{\beta}_k]$ in (1) without knowing the explicit form of the link function g,

$$\mathbb{E}[y\boldsymbol{S}_{2}(\boldsymbol{x})] = \boldsymbol{B}\boldsymbol{C}\boldsymbol{B}^{T} = \sum_{j=1}^{k} c_{j}\boldsymbol{\beta}_{j}\boldsymbol{\beta}_{j}^{T}, \qquad (6)$$

where $C = \text{diag}(c_1, \ldots, c_k)$ denotes the expectation of the second-order derivative of the link function g, which is assumed to be non-zero. As B is assumed to be an orthonormal matrix, a direct estimator for B is to perform eigenvalue decomposition on $\Sigma = \mathbb{E}[yS_2(x)]$, and the top k unit norm eigenvectors can be collected as the estimator of B. In practice, the cross-moment matrix Σ can be estimated empirically by

$$\hat{\boldsymbol{\Sigma}} = \frac{1}{n} \sum_{i=1}^{n} y_i \boldsymbol{S}_2\left(\boldsymbol{x}_i\right),\tag{7}$$

which requires the evaluation of the second-order score function for each data point.

It is worthy to mention that there exist higher-order Stein's identities. For example, the third-order score function is a tensor, and it contains more information about the data. The third-order Stein's identity has been employed to estimate additive-index models (Balasubramanian et al., 2018) and single hidden layer networks (Janzamin et al., 2015). However, the tensor operation is an expensive procedure. To calculate the score function requires about $O(nd^3)$ computational complexity and corresponding memory complexity, which is not an

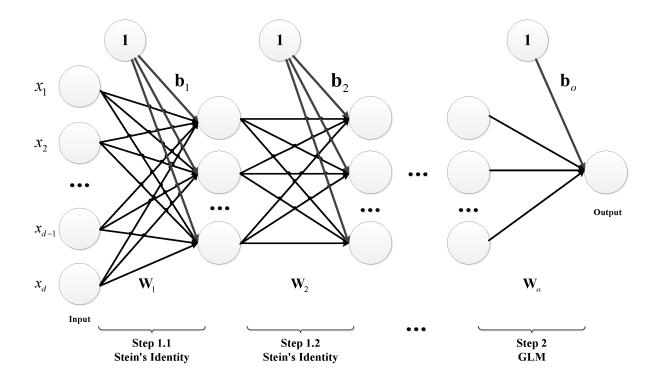


Figure 1: The framework of the proposed SteinGLM method.

efficient choice in practice. Moreover, the third-order Stein's identity seems not to be suitable for initializing multi-layer feedforward neural networks. That is, the number of unique weight vectors generated by tensor decomposition may be different from the actual size of neurons, which adds uncertainty for the practical application. Therefore, in our proposed initialization method, it is recommended to utilize the second-order Stein's identity.

2.2 SteinGLM Algorithm

The proposed SteinGLM method performs a two-step procedure to initialize a multi-layer feedforward neural network from the first hidden layer to the output layer. The corresponding framework is visualized in Figure 1.

1) Hidden Layer Initialization via Stein's identity.

Multi-layer neural networks can be viewed as the cascades of multi-index models defined in (1). The weight matrix in the first hidden layer corresponds to the projection indices and the rest layers represent the unknown link function.

Under the assumption $\boldsymbol{x} \sim N(\boldsymbol{0}, \boldsymbol{I}_d)$, the first-order and second-order score functions

have the neat explicit forms $S_1(x) = x$ and $S_2(x) = xx^T - I_d$. The second-order Stein's identity enables us to initialize the first hidden layer weights of a multi-layer feedforward neural network via

$$\boldsymbol{W}_1 = \alpha \hat{\boldsymbol{B}},\tag{8}$$

where \hat{B} is the top-k eigenvectors of $\hat{\Sigma}$ and α is a scaling factor for controlling the magnitude of weights. The bias vector can be accordingly specified to be

$$\boldsymbol{b}_1 = -\frac{1}{n} \sum_{i=1}^n \boldsymbol{W}_1^T \boldsymbol{x}_i, \tag{9}$$

such that the empirical mean of a_1 is initialized to be zero. Since zero is the most active point for the majority of activation functions, this calibration helps prevent the activations from being dead.

Note that the biases are commonly initialized to be zero in the literature. However, such zero initialization is not suitable for activations whose expectation is non-zero, e.g., the sigmoid function. Without calibration, the initial values of a_l may deviate from the most active regions of the activation function. Consequently, the standard deviation of a_l will quickly shrinkage to zero with the increase of l, and thus the initialization will become invalid. Therefore, the bias calibration is a necessary procedure, and it can be verified through numerical study in the next section.

The scaling factor α is introduced to offset the variance instability caused by activation function during the first forward propagation. The optimal value of α varies for different activation functions, and more detailed discussion for choosing the proper scaling factor can be referred to as Krishna Kumar (2017). As for the proposed Stein's initialization scheme, the output of each hidden layer (given continuous activation functions) can be approximated using Taylor expansion, as follows,

$$f^{(h)}(x) \approx f^{(h)}(0) + (x-0)\nabla f^{(h)}(0), \tag{10}$$

as $f^{(h)}$ is differentiable at 0. More precisely, we provide two examples that are commonly used in practice.

- Hyperbolic tangent: $f^{(h)}(0) = 0, \nabla f^{(h)}(0) = 1$. We suggest to use a scaling factor $\alpha = 1$.
- Sigmoid: $f^{(h)}(0) = 0.5, \nabla f^{(h)}(0) = 0.25$. We can multiply \hat{B} with a scaling factor $\alpha = 4$.

Remark 1 For both hyperbolic tangent and sigmoid, the maximal derivative is at the zeropoint. Therefore, the scaling factors calculated by Taylor approximation are underestimated. In practice, slightly larger scaling factors can be used as compared to the suggested ones.

The above procedure can be successively performed to initialize the remaining hidden layers. Specifically, the output h_1 from the first hidden layer can be viewed as a "new" input layer, and the weights and biases of the second hidden layer can be initialized using the second-order Stein's identity. Repeat this procedure until all the hidden layers are initialized.

Remark 2 In practice, the density of the input variables is usually unknown. There exit efficient estimation methods for score functions via score matching (Hyvärinen, 2005, Lyu, 2009), where the density function is not required. For our proposed SteinGLM method, score matching algorithms can be employed to better approximate the score function for each layer. As a trade-off, it would require a lot more computation and sacrifice efficiency. Thus in the present paper, we take the normal assumption and aim to develop a much faster yet accurate initialization algorithm.

2) Output Layer Initialization via GLM.

After all the hidden layers are initialized, the input variables can be forward propagated to the last hidden layer with output h_L . Then, the final output layer can be initialized through generalized linear modeling (GLM), by treating h_L as predictors and y as the response. The specific type of GLM can be determined by the learning tasks. For example, the mean squared error is employed for regression tasks

$$\min\frac{1}{n}\sum_{i=1}^{n}(y_i - \hat{y}_i)^2,\tag{11}$$

while the cross entropy loss is employed for logistic regression with classification tasks

$$\min -\frac{1}{n} \sum_{i=1}^{n} y_i \log \hat{y}_i + (1 - y_i) \log(1 - \hat{y}_i).$$
(12)

In practice, since the last hidden layer output may be poorly conditioned, we also introduce the ℓ_2 -regularization to prevent the potential multicollinearity problem. The optimal regularization strength can be tuned by the simple grid search method.

In summary, the proposed SteinGLM method is presented in Algorithm 1. Its computation complexity is analyzed as follows. For the (l + 1)-th hidden layer $(l = 0, 1, \dots, L - 1)$, the second-order cross-moment, eigenvalue decomposition, and forward propagation requires

Algorithm 1 SteinGLM Algorithm

Input: Data $\{\boldsymbol{x}_i, y_i\}_{i \in [n]}$, activation functions $f^{(h)}, f^{(o)}$, hidden layer number L, number of neurons $\{N_l\}_{l \in [L]}$. Normalize the input variables and set $\boldsymbol{h}_0 = \boldsymbol{x}$. for l = 1 to L do Compute the second-order score function for \boldsymbol{h}_l and the corresponding cross-moment matrix $\hat{\boldsymbol{\Sigma}}$ via (7); Perform eigenvalue decomposition to $\hat{\boldsymbol{\Sigma}}$, and assign \boldsymbol{W}_l with the top N_l eigenvectors; Assign $\boldsymbol{b}_l = -\frac{1}{n} \sum \boldsymbol{W}_l^T \boldsymbol{h}_{l-1}$; Forward propagate the data to the next layer. end for Initialize $\boldsymbol{W}_o, \boldsymbol{b}_o$ for the output layer via GLM. Output: The initialized network.

 $O(nN_l^2)$, $O(N_l^3)$, and $O(nN_lN_{l+1})$, respectively. The time complexity of GLM varies according to the learning tasks. For the example of ridge regression, it requires max $\{O(nN_L^2), O(N_L^3)\}$. As $n \gg N_L$, asymptotically $O(nN_L^2)$ takes the dominant part; otherwise $O(N_L^3)$ will be the dominant, which is close to that of orthogonal initialization.

3 Experiments

In this section, we perform extensive numerical studies to test the performance of the proposed SteinGLM method.

3.1 Experimental Settings

The proposed method is tested on 10 real-world datasets, including 5 regression datasets and 5 binary classification datasets. All the samples with missing values are removed, and a summary of the tested datasets is given in Table 1. In specific, the California Housing dataset is fetched from *scikit-learn* package while the rest 4 regression datasets and 5 classification datasets are all directly obtained from the UCI repository. Each dataset is split for training (80%) and test (20%).

A small validation set is further split from the training set for monitoring its generalization performance. Finally, we evaluate the root mean squared error (RMSE) and the area under the curve (AUC) for regression and binary classification tasks, respectively. Note all the data is preprocessed before the experiment. We perform one-hot encoding for categorical

Data	Name	Samples	Features	Task Type
D1	Abalone	4177	8	Regression
D2	California Housing	20640	8	Regression
D3	Combined Cycle Power Plant	9568	4	Regression
D4	Electrical Grid	10000	11	Regression
D5	Parkinsons Tele	5875	19	Regression
D6	Adult	30162	14	Classification
D7	Bank Marketing	45211	16	Classification
D8	Magic	19020	10	Classification
D9	Mammographic	830	5	Classification
D10	Spambase	4601	57	Classification

Table 1: Datasets information.

features, all the input variables are standardized with zero mean and unit variance, and the response variable is linearly scaled within 0 and 1.

The proposed method is compared with three commonly used network initialization methods, as follows,

- Glorot Normal (Glorot and Bengio, 2010): for the *l*-th hidden layer, weights are randomly generated from the truncated normal distribution with zero mean and variance 2/(N_l + N_{l+1});
- He Normal (He et al., 2015): for the *l*-th hidden layer, weights are randomly generated from the truncated normal distribution with zero mean and variance $2/N_l$;
- Orthogonal (Saxe et al., 2013): weights are generated by collecting the singular vectors of a randomly generated Gaussian matrix.

We consider to initialize a multi-layer feedforward neural network with 10, 20, 30, and 40 hidden layers with min $\{d, 20\}$ neurons per layer, and d is the number of features after one-hot encoding. The commonly used hyperbolic tangent function is employed as the activation. The maximal training epochs are set to 200, with a mini-batch size of 500 but not larger than 20% of the training sample size. Adam optimizer is used with an initial learning rate of 0.001. To avoid overfitting, we record the network parameters that achieve the best validation performance during training. All the experimental codes are written in Python with neural networks implemented using *TensorFlow 2.0* platform. All the experiments are

conducted on a multi-core CPU server and each experiment is repeated 10 times with the averaged performance reported.

3.2 Results

The trajectories of training losses with different hidden layers are reported in Figures 2–3. For simplicity, the averaged training losses are used, and each point in the figures is averaged over the tested datasets and ten repetitions, and the y-axis is on a log scale for regression tasks. The experimental results show that the proposed SteinGLM method achieves superior performance in most of the datasets as compared with the commonly used initialization methods, i.e., Glorot Normal, He Normal, and Orthogonal. Networks initialized with SteinGLM converge much faster than that of the benchmarks. Moreover, it can be observed that the three benchmarks can easily get stuck into less optimal solutions.

The averaged test set RMSE and AUC for regression and binary classification tasks are reported in Table 2 and Table 3, respectively. Both the average and standard deviation of test set performance are reported, where the best performing results are highlighted in bold. It can be observed that the proposed SteinGLM method performs the best among the compared benchmarks in both regression and classification datasets.

3.3 Ablation Study

To investigate what makes SteinGLM achieve superior performance, ablation studies are further conducted. That is, we first consider to include the GLM initialization (for the last layer) for each of the three benchmark methods. Similarly, we also consider SteinGLM without GLM initialization, where both hidden and output layers are initialized using the second-order Stein's method. In other words, we make a fair comparison among the Stein's method, Glorot Normal, He Normal, and Orthogonal, under two scenarios when GLM is used or not.

As the test performance of each dataset is in a relatively similar scale, we report the average performance in Table 4 and Table 5. The results confirm that the proposed Stein's method dominants the commonly used benchmark initialization methods. The only exception is the regression datasets with 10 hidden layers, where Orthogonal initialization without GLM achieves slightly superior performance than the proposed model.

The contribution of GLM initialization can also be observed. In SteinGLM, the test performance gets improved in all the cases as GLM is used. However, the training process may get stuck in locally optimal solutions, e.g., when He Normal or Glorot Normal is

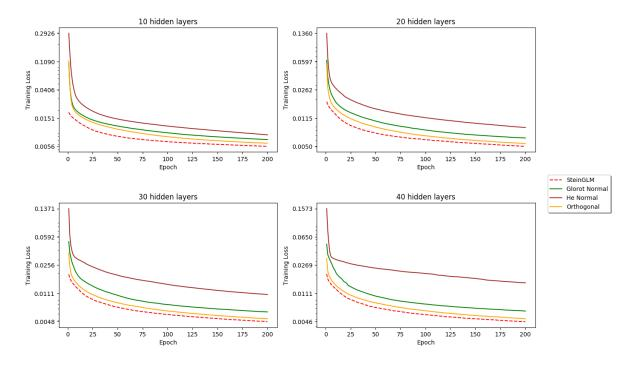


Figure 2: The trajectories of training losses averaged over all regression datasets. Note all the response variables are scaled within 0 and 1, the corresponding loss of each dataset are in a similar scale.

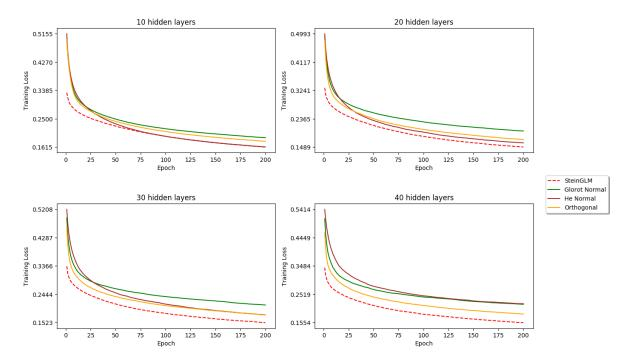


Figure 3: The trajectories of training losses averaged over all classification datasets. Note the cross-entropy loss of each each dataset are in a similar scale.

Data	Layers	SteinGLM	Glorot Normal	He Normal	Orthogonal
D1	10	0.0755 ±0.0024	0.0773 ± 0.0024	$0.0850 {\pm} 0.0038$	$0.0768 {\pm} 0.0027$
	20	$\textbf{0.0755}{\pm}0.0025$	$0.0765 {\pm} 0.0024$	$0.0859 {\pm} 0.0062$	$0.0761 {\pm} 0.0025$
	30	$\textbf{0.0755}{\pm}0.0025$	$0.0766 {\pm} 0.0028$	$0.0896 {\pm} 0.0069$	$0.0757 {\pm} 0.0027$
	40	0.0755 ± 0.0025	$0.0763 {\pm} 0.0021$	$0.0949 {\pm} 0.0036$	$0.0760 {\pm} 0.0022$
	10	0.1090 ±0.0020	0.1150 ± 0.0022	0.1154 ± 0.0025	0.1110 ± 0.0029
DЭ	20	$0.1085 {\pm 0.0020}$	$0.1138 {\pm} 0.0021$	$0.1171 {\pm} 0.0028$	$0.1093 {\pm} 0.0021$
D2	30	$0.1084 {\pm} 0.0019$	$0.1136 {\pm} 0.0017$	$0.1222 {\pm} 0.0051$	$0.1090{\pm}0.0019$
	40	$0.1089 {\pm} 0.0018$	$0.1146{\pm}0.0016$	$0.1283 {\pm} 0.0113$	$\textbf{0.1089}{\pm}0.0012$
D3	10	0.0543 ±0.0008	$0.0554{\pm}0.0010$	$0.0586 {\pm} 0.0046$	$0.0555 {\pm} 0.0010$
	20	$0.0542{\pm}0.0008$	$0.0551 {\pm} 0.0011$	$0.0600 {\pm} 0.0048$	$0.0554{\pm}0.0011$
	30	$0.0542 {\pm} 0.0008$	$0.0551{\pm}0.0009$	$0.0722 {\pm} 0.0114$	$0.0553 {\pm} 0.0010$
	40	0.0543 ± 0.0008	$0.0550 {\pm} 0.0010$	$0.0976 {\pm} 0.0318$	$0.0550 {\pm} 0.0011$
	10	0.0354 ±0.0012	$0.0484 {\pm} 0.0097$	0.0932 ± 0.0130	0.0403 ± 0.0022
D4	20	$\textbf{0.0338}{\pm}0.0013$	$0.0410 {\pm} 0.0028$	$0.1076 {\pm} 0.0145$	$0.0369 {\pm} 0.0011$
D4	30	$\textbf{0.0333}{\pm}0.0010$	$0.0393 {\pm} 0.0018$	$0.1181 {\pm} 0.0090$	$0.0364{\pm}0.0011$
	40	$\textbf{0.0333}{\pm}0.0010$	$0.0399 {\pm} 0.0022$	$0.1373 {\pm} 0.0199$	$0.0354 {\pm} 0.0014$
D5	10	0.1152 ±0.0049	0.1258 ± 0.0055	0.1427 ± 0.0094	0.1197 ± 0.0048
	20	$0.1089 {\pm} 0.0065$	$0.1212{\pm}0.0098$	$0.1687 {\pm} 0.0086$	$0.1156 {\pm} 0.0047$
	30	$0.1094 {\pm} 0.0046$	$0.1222 {\pm} 0.0093$	$0.1753 {\pm} 0.0080$	$0.1140 {\pm} 0.0071$
	40	$\boldsymbol{0.1100}{\pm}0.0066$	0.1201 ± 0.0114	$0.1796 {\pm} 0.0116$	0.1124 ± 0.0045

Table 2: Test set RMSE of regression datasets.

used. Therefore, it can be concluded that both Stein's method and GLM are necessary and indispensable for the success of the proposed method.

3.4 SteinGLM for Convolutional Neural Networks

Finally, we move one step further and extend the proposed SteinGLM method for initializing convolutional neural networks (CNNs). For a convolutional layer, image patches are convolved by filters (each filter is a matrix containing weight coefficients) to find matched patterns. Each filter will slide over the entire image, and output a feature map. A typical CNN stacks multiple convolutional layers, such that the important patterns can be auto-

Data	Layers	SteinGLM	Glorot Normal	He Normal	Orthogonal
D6	10	0.9020 ±0.0033	$0.8988 {\pm} 0.0032$	$0.8915 {\pm} 0.0023$	0.9003 ± 0.0031
	20	0.9027 ± 0.0033	$0.8983 {\pm} 0.0033$	$0.8852{\pm}0.0036$	0.9004 ± 0.0039
	30	$0.9034 {\pm} 0.0035$	$0.8982 {\pm} 0.0029$	$0.8866 {\pm} 0.0046$	$0.8989 {\pm} 0.0032$
	40	$\boldsymbol{0.9019}{\pm}0.0028$	$0.8972 {\pm} 0.0028$	$0.8896 {\pm} 0.0044$	$0.8988 {\pm} 0.0031$
	10	0.9220 ±0.0030	$0.9172 {\pm} 0.0037$	0.9046 ± 0.0040	0.9197 ± 0.0024
D7	20	0.9226 ±0.0026	$0.9149 {\pm} 0.0023$	$0.8979 {\pm} 0.0053$	$0.9176 {\pm} 0.0032$
	30	0.9222 ± 0.0026	$0.9159 {\pm} 0.0023$	$0.8990 {\pm} 0.0025$	$0.9166 {\pm} 0.0024$
	40	$0.9211{\pm}0.0028$	$0.9137 {\pm} 0.0036$	$0.9008 {\pm} 0.0074$	$0.9156 {\pm} 0.0023$
D8	10	0.9314 ±0.0041	$0.9285 {\pm} 0.0036$	0.9218 ± 0.0034	0.9302 ± 0.0038
	20	$\boldsymbol{0.9302}{\pm}0.0032$	$0.9254{\pm}0.0036$	$0.9121 {\pm} 0.0051$	$0.9286 {\pm} 0.0048$
	30	$\boldsymbol{0.9295}{\pm}0.0029$	$0.9264{\pm}0.0035$	$0.9105{\pm}0.0052$	$0.9272 {\pm} 0.0035$
	40	0.9280 ± 0.0040	$0.9251 {\pm} 0.0034$	$0.9125 {\pm} 0.0066$	0.9262 ± 0.0038
D9	10	0.8871 ±0.0192	0.8828 ± 0.0191	0.8711 ± 0.0147	$0.8818 {\pm} 0.0201$
	20	$0.8852{\pm}0.0189$	$0.8649 {\pm} 0.0174$	$0.8438 {\pm} 0.0294$	0.8742 ± 0.0240
	30	$0.8832 {\pm} 0.0188$	$0.8523 {\pm} 0.0282$	$0.8333 {\pm} 0.0301$	$0.8780 {\pm} 0.0283$
	40	0.8825 ± 0.0183	$0.8570 {\pm} 0.0316$	$0.8326 {\pm} 0.0261$	$0.8591 {\pm} 0.0420$
D10	10	0.9787 ±0.0040	0.9730 ± 0.0044	$0.9680 {\pm} 0.0047$	0.9757 ± 0.0032
	20	$\textbf{0.9798}{\pm}0.0026$	$0.9677 {\pm} 0.0057$	$0.9514{\pm}0.0081$	$0.9720 {\pm} 0.0044$
	30	$\textbf{0.9793}{\pm}0.0034$	$0.9703 {\pm} 0.0024$	$0.9407 {\pm} 0.0102$	$0.9717 {\pm} 0.0046$
	40	0.9779 ±0.0037	$0.9666 {\pm} 0.0068$	0.9403 ± 0.0129	$0.9710 {\pm} 0.0058$

Table 3: Test set AUC of binary classification datasets.

matically extracted.

The convolution operation is performing an element-wise multiplication between each image patch and filters. Assume the filter is of size $l_h \times l_w$, then a convolution operation can be viewed as a matrix multiplication between a flattened image patch $(1 \times l_h l_w)$ and a flattened filter $(l_h l_w \times 1)$. An illustrative framework for using SteinGLM to initialize CNNs is shown in Figure 4 (biases are ignored for simplicity). The convolution operation can be transformed into a typical fully-connected network: each patch in an input image corresponds to a new input sample (e.g., with $3 \times 3 = 9$ features) and each filter corresponds to the connecting weights of a hidden node. For a *T*-channel image to be convoluted by *Q*

GLM	Layers	He Normal	Glorot Normal	Orthogonal	SteinGLM
No	10	0.0990	0.0844	0.0807	0.0808
	20	0.1078	0.0815	0.0787	0.0772
	30	0.1155	0.0814	0.0781	0.0776
	40	0.1276	0.0812	0.0775	0.0774
	10	0.0847	0.0833	0.0788	0.0779
Var	20	0.0995	0.1018	0.0774	0.0762
Yes	30	0.1106	0.1128	0.0771	0.0762
	40	0.1148	0.1125	0.0772	0.0764

Table 4: Test set RMSE of regression datasets with or without GLM.

Table 5: Test set AUC of classification datasets with or without GLM.

GLM	Layers	He Normal	Glorot Normal	Orthogonal	SteinGLM
	10	0.9163	0.9245	0.9258	0.9264
No	20	0.9044	0.9196	0.9233	0.9266
NO	30	0.9019	0.9164	0.9235	0.9254
	40	0.9017	0.9169	0.9192	0.9251
	10	0.9123	0.9218	0.9257	0.9276
Yes	20	0.9008	0.9207	0.9250	0.9274
res	30	0.9017	0.9176	0.9246	0.9270
	40	0.9026	0.8554	0.9237	0.9260

filters, the unknown weight matrix is of size $Tl_h l_w \times Q$, which can be initialized by Stein's method. Therefore, CNNs can also be initialized using the SteinGLM method introduced in this paper. Note the for each convolutional layer to be initialized, the size of new samples is nP (where P is the number of patches per image), hence additional computing resource is required for deriving the second-order score functions.

Using this transformation, a demo experiment on the MNIST dataset is conducted. To demonstrate the binary classification tasks, we pick 4 pairs of digits that are considered relatively hard to discriminate, including (3, 5), (4, 9), (7, 9) and (5, 8). We consider a multi-layer CNN with 9 convolutional layers, 3 pooling layers, and 1 fully-connected layer. The convolutional and pooling layers are divided into three blocks, where each block has

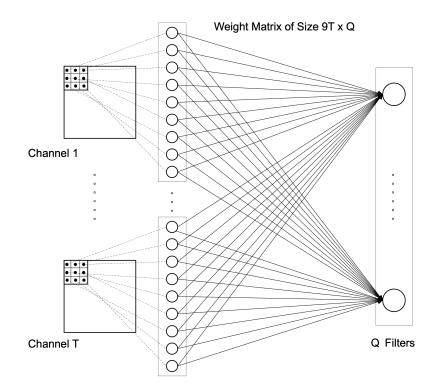


Figure 4: Illustrative framework of SteinGLM initialization for a convolutional layer.

3 convolutional layers (with filter size 3×3 , and "SAME" padding) followed by a 2×2 max-pooling layer. The numbers of filters in the first, second, and third blocks are set to be 9, 18, and 36, respectively. A fully-connected layer with 20 nodes is used before the output layer.

During training, the batch size is set to 128, the number of training epoch is set to 20, and an ℓ_2 -regularization is performed for all weight matrices. When using SteinGLM, all the settings are consistent with previous experiments, except that the bias terms are ignored for the convolutional layers. The Stein's method is conducted 9 times for the convolutional layers and 1 time for the fully-connected layer (each with *n* samples). The final layer is initialized using the GLM method with *n* samples.

Figure 5 reports the training loss curves of different initialization methods. It can be observed that the proposed SteinGLM algorithm converges much faster in each binary classification task. Meanwhile, the validation and test set performances do not show significant difference among the compared methods. From such demonstrative experimental result, we find that the proposed SteinGLM method can speed up the convolutional neural network training, and its full potential will be explored in the future work.

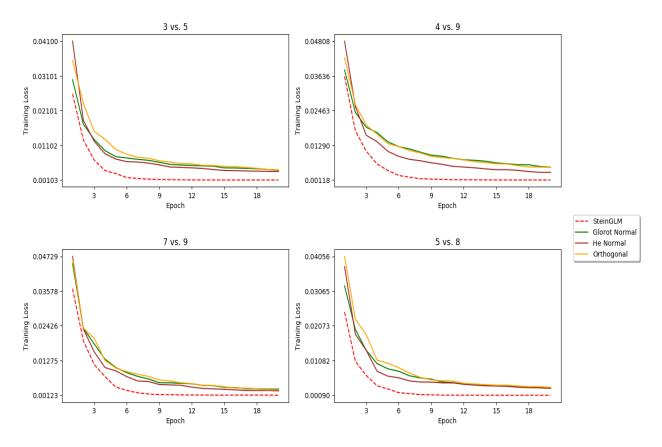


Figure 5: The trajectories of training losses for Mnist dataset.

4 Conclusion

In this paper, we propose an effective and efficient method for training multi-layer feedforward neural networks. The key novelty lies in a new initialization scheme based on the second-order Stein's identity and generalized linear modeling. The numerical experiments show its superior performance in both computing time and accuracy against other benchmark methods. Some potential directions are worth further investigation. First, the input variables are currently assumed to follow the normal distribution. It is of our interest to develop a fast algorithm to dynamically learns the score function of general inputs. Second, only the sigmoid and hyperbolic tangent activation functions are considered in the present paper. We plan to take into account other activations (e.g. ReLU) as well. Third, as we have briefly demonstrated in Section 3.4, SteinGLM may help to speed up the training of convolutional neural networks, while its generalization performance does not outperform as well as in standard multi-layer neural networks. It is our plan to further investigate a more effective strategy for initializing convolutional neural networks.

References

- Stavros P Adam, Dimitrios A Karras, George D Magoulas, and Michael N Vrahatis. Solving the linear interval tolerance problem for weight initialization of neural networks. *Neural Networks*, 54:17–37, 2014.
- Krishnakumar Balasubramanian, Jianqing Fan, and Zhuoran Yang. Tensor Methods for Additive Index Models under Discordance and Heterogeneity. arXiv:1807.06693, July 2018.
- Gérard Biau, Erwan Scornet, and Johannes Welbl. Neural random forests. Sankhya A, 81 (2):347–386, 2019.
- Siu-yeung Cho and Tommy WS Chow. Training multilayer neural networks using fast global learning algorithm-least-squares and penalized optimization methods. *Neurocomputing*, 25(1-3):115–131, 1999.
- Deniz Erdogmus, Oscar Fontenla-Romero, Jose C Principe, Amparo Alonso-Betanzos, and Enrique Castillo. Linear-least-squares initialization of multilayer perceptrons through backpropagation of the desired response. *IEEE Transactions on Neural Networks*, 16 (2):325–337, 2005.
- Xavier Glorot and Yoshua Bengio. Understanding the difficulty of training deep feedforward neural networks. In Proceedings of the thirteenth international conference on artificial intelligence and statistics, pages 249–256, 2010.
- Kaiming He, Xiangyu Zhang, Shaoqing Ren, and Jian Sun. Delving deep into rectifiers: Surpassing human-level performance on imagenet classification. In Proceedings of the IEEE international conference on computer vision, pages 1026–1034, 2015.
- Kaiming He, Xiangyu Zhang, Shaoqing Ren, and Jian Sun. Deep residual learning for image recognition. In Proceedings of the IEEE conference on computer vision and pattern recognition, pages 770–778, 2016.
- Tzu-Chien Ryan Hsiao, Chii-Wann Lin, and Huihua Kenny Chiang. Partial least-squares algorithm for weights initialization of backpropagation network. *Neurocomputing*, 50:237– 247, 2003.
- Kelli D Humbird, J Luc Peterson, and Ryan G McClarren. Deep neural network initialization with decision trees. *IEEE transactions on neural networks and learning systems*, 30(5): 1286–1295, 2018.

- Aapo Hyvärinen. Estimation of non-normalized statistical models by score matching. *Journal* of Machine Learning Research, 6(Apr):695–709, 2005.
- Majid Janzamin, Hanie Sedghi, and Anima Anandkumar. Score Function Features for Discriminative Learning: Matrix and Tensor Framework. *arXiv:1412.2863*, December 2014.
- Majid Janzamin, Hanie Sedghi, and Anima Anandkumar. Beating the Perils of Non-Convexity: Guaranteed Training of Neural Networks using Tensor Methods. arXiv:1506.08473, June 2015.
- Diederik P. Kingma and Jimmy Ba. Adam: A Method for Stochastic Optimization. arXiv:1412.6980, December 2014.
- Siddharth Krishna Kumar. On weight initialization in deep neural networks. arXiv:1704.08863, April 2017.
- Siwei Lyu. Interpretation and generalization of score matching. In *Proceedings of the Twenty-Fifth Conference on Uncertainty in Artificial Intelligence*, pages 359–366. AUAI Press, 2009.
- Jean-Pierre Martens. A stochastically motivated random initialization of pattern classifying mlps. *Neural processing letters*, 3(1):23–29, 1996.
- Dmytro Mishkin and Jiri Matas. All you need is a good init. *arXiv:1511.06422*, November 2015.
- Sen Na and Mladen Kolar. High-dimensional Index Volatility Models via Stein's Identity. arXiv e-prints, art. arXiv:1811.10790, November 2018.
- Sen Na, Zhuoran Yang, Zhaoran Wang, and Mladen Kolar. High-dimensional varying index coefficient models via Stein's identity. *Journal of Machine Learning Research*, 20(152): 1–44, 2019.
- Jeffrey Pennington, Samuel Schoenholz, and Surya Ganguli. Resurrecting the sigmoid in deep learning through dynamical isometry: theory and practice. In Advances in neural information processing systems, pages 4785–4795, 2017.
- Jeffrey Pennington, Samuel S Schoenholz, and Surya Ganguli. The emergence of spectral universality in deep networks. *AISTATS*, 2018.
- Andrew M. Saxe, James L. McClelland, and Surya Ganguli. Exact solutions to the nonlinear dynamics of learning in deep linear neural networks. *arXiv:1312.6120*, December 2013.

- Hanie Sedghi and Anima Anandkumar. Provable Methods for Training Neural Networks with Sparse Connectivity. arXiv:1412.2693, December 2014.
- Rudy Setiono and Wee Kheng Leow. On mapping decision trees and neural networks. *Knowledge-Based Systems*, 12(3):95–99, 1999.
- Charles Stein, Persi Diaconis, Susan Holmes, Gesine Reinert, et al. Use of exchangeable pairs in the analysis of simulations. In *Stein's Method*, pages 1–25. Institute of Mathematical Statistics, 2004.
- David Sussillo and L. F. Abbott. Random Walk Initialization for Training Very Deep Feedforward Networks. arXiv:1412.6558, December 2014.
- Lechao Xiao, Yasaman Bahri, Jascha Sohl-Dickstein, Samuel S Schoenholz, and Jeffrey Pennington. Dynamical isometry and a mean field theory of cnns: How to train 10,000-layer vanilla convolutional neural networks. *ICML*, 2018.
- Jim YF Yam and Tommy WS Chow. Extended least squares based algorithm for training feedforward networks. *IEEE transactions on neural networks*, 8(3):806–810, 1997.
- Jim YF Yam and Tommy WS Chow. A weight initialization method for improving training speed in feedforward neural network. *Neurocomputing*, 30(1-4):219–232, 2000.
- Jim YF Yam and Tommy WS Chow. Feedforward networks training speed enhancement by optimal initialization of the synaptic coefficients. *IEEE Transactions on Neural Networks*, 12(2):430–434, 2001.
- YF Yam, Tommy WS Chow, and Chi-Tat Leung. A new method in determining initial weights of feedforward neural networks for training enhancement. *Neurocomputing*, 16(1): 23–32, 1997.
- Zhuoran Yang, Krishna Balasubramanian, Zhaoran Wang, and Han Liu. Learning non-Gaussian multi-index model via second-order Stein's method. Advances in Neural Information Processing Systems, 30:6097–6106, 2017a.
- Zhuoran Yang, Krishnakumar Balasubramanian, and Han Liu. High-dimensional non-Gaussian single index models via thresholded score function estimation. In Proceedings of the 34th International Conference on Machine Learning-Volume 70, pages 3851–3860. JMLR. org, 2017b.