The SO(10)-inspired leptogenesis timely opportunity

Pasquale Di Bari and Rome Samanta

Physics and Astronomy, University of Southampton, Southampton, SO17 1BJ, U.K.

August 6, 2020

Abstract

We study the connection between absolute neutrino mass and neutrino mixing parameters within SO(10)-inspired leptogenesis. We show that current favoured values of the unknown neutrino mixing parameters point toward values of the absolute neutrino mass scale that will be fully tested by cosmological observations and neutrinoless double beta decay experiments during next years. In particular, for $m_{D2}/m_{\rm charm} \leq 5$, where m_{D2} is the intermediate Dirac neutrino mass, and for current best fit values of the Dirac phase δ and the atmospheric mixing angle θ_{23} , we derive a lower bound on the neutrinoless double beta decay effective neutrino mass $m_{ee} \gtrsim 31 \,\mathrm{meV}$ and on the sum of the neutrino masses $\sum_i m_i \gtrsim 125 \,\mathrm{meV}$. These lower bounds hold for normally ordered neutrino masses, as currently favoured by global analyses, and approximately for $\delta \in [155^\circ, 240^\circ]$ and θ_{23} in the second octant. If values in this region will be confirmed by future planned long baseline experiments, then a signal at next generation neutrinoless double beta decay experiments is expected, despite neutrino masses being normally ordered. Outside this region, the lower bounds strongly relax but a great fraction of the allowed range of values still allows a measurement of the lightest neutrino mass. Therefore, in the the next years low energy neutrino experiments will provide a stringent test of SO(10)-inspired leptogenesis, that might result either in severe constraints or in a strong evidence.

1 Introduction

The persistent lack of evidence of new physics at colliders supports the idea that the matter-antimatter asymmetry of the Universe originates from a dynamical process occurred during the early history of the universe at energies well above the electroweak energy scale. From this point of view minimal scenarios of leptogenesis, relying on type-I seesaw mechanism [1] for the generation of neutrino masses and mixing and on the assumption of thermal leptogenesis [2], are very attractive. The asymmetry is generated at an energy scale approximately corresponding to the mass of the right-handed (RH) neutrino species whose decays generate the asymmetry. Barring fine tuned solutions and unnaturally low neutrino Yukawa couplings, this mass has to be very high in order to reproduce the solar and atmospheric neutrino mass scales measured in neutrino oscillation experiments. This is in nice agreement with the lower bound $M_I \gtrsim 10^9 \,\mathrm{GeV}$ on the mass of the heavy neutrino producing the asymmetry obtained imposing successful leptogenesis [3, 4, 5]. However, the possibility to test such very high energy scale leptogenesis scenarios necessarily relies on some strategy to reduce the number of independent parameters in the type-I seesaw mechanism. In this respect an attractive way to realise such a reduction is provided by SO(10)-inspired conditions [6] since they are naturally satisfied in various (not necessarily SO(10)) grand-unified models.

The resulting RH neutrino mass spectrum is very hierarchical and typically for the lowest mass one has $M_1 \sim 10^5$ GeV, certainly well below the lower bound 10^9 GeV, in a way that the asymmetry produced by its decays is negligible. However, the next-to-lightest RH neutrino typically has a mass $M_2 \sim (10^{10}-10^{11})$ GeV, nicely in the right range for its flavoured *CP* asymmetries to be sufficiently large to attain successful leptogenesis. In this way, one is necessarily led to consider N_2 -leptogenesis, where the observed asymmetry is reproduced by the next-to-lightest RH neutrino decays [7]. Within the SO(10)-inspired leptogenesis scenario [8] the asymmetry can be expressed, in first approximation, as a function of the nine low energy neutrino parameters and just one Dirac neutrino mass. The latter is constrained by SO(10)-inspired conditions to be not too different by the charm quark mass. In this way the successful leptogenesis condition generates constraints in the space of all nine low energy neutrino parameters [8, 9]. Low energy neutrino phases are particularly constrained since they play an important direct role both in maximising the asymmetry produced by N_2 -decays and in making possible for this to escape the lightest RH neutrino wash-out from inverse processes [10].

The most interesting constraint is a lower bound on the lightest neutrino mass, $m_1 \gtrsim \mathcal{O}(1) \text{ meV } [8]$. This lower bound also translates into a lower bound on the neutrinoless

double beta deday effective neutrino mass. In general, it is well known that for normally ordered neutrino mass this can be arbitrarily small if m_1 is approximately within the range (3-7) meV. However, within SO(10)-inspired leptogenesis one has a lower bound $m_{ee} \gtrsim$ $\mathcal{O}(0.1)$ meV [11]. The existence of such a lower bound on the absolute neutrino mass scale is very interesting, since it represents a strong constraint on any SO(10)-inspired model that aims at embedding successful leptogenesis. However, no current or planned absolute neutrino mass scale experiment has the sensitivity to fully test such a lower bound in a way either to rule out SO(10)-inspired leptogenesis or to measure a value of the absolute neutrino mass scale in agreement with the lower bound. On the other hand, a positive signal in neutrinoless double beta decay experiments, at the level of $m_{ee} \sim 10$ meV, would certainly represent a strong support to SO(10)-inspired leptogenesis, since it would first of all establish lepton number violation, a fundamental ingredient for leptogenesis models, and it would fit very well with the expectations for the bulk of solutions.

An analytical expression of the lower bound was first derived neglecting the mismatch between the neutrino and charged lepton flavour basis [10]. When this is taken into account, scatter plots show that the lower bound on the lightest neutrino mass gets slightly relaxed [9, 11]. The dependence of the lower bound on the Dirac phase delta and on the atmospheric mixing angle was separately (i.e., marginalising on one of the two) studied in [11] and, interestingly, the results clearly showed that the lower bound is modulated by the value of the Dirac phase and can become much more stringent away from $\delta = 2n\pi$ (with *n* integer). Moreover, it becomes more and more stringent also for increasing values of the atmospheric mixing angle. Interestingly, latest results from neutrino oscillation experiments go in this direction for both parameters, thus favouring a more stringent lower bound on the absolute neutrino mass scale.

In this paper we study in detail how the lower bounds, on m_1 and on m_{ee} , jointly depend on both δ and θ_{23} . We show that for current best fit values, and approximately within 1σ , the lower bound on m_1 is actually much more stringent, finding $m_1 \gtrsim 34 \text{ meV}$ that corresponds to $\sum_i m_i \gtrsim 0.125 \text{ eV}$. This lower bound is already in slight tension with the upper bound from cosmological observations $\sum_i m_i < 0.146 \text{ eV}$ (95% C.L.) [13]. Within the same region we also find $m_{ee} \gtrsim 31 \text{ meV}$, a lower bound that, quite interestingly, will be tested by next generation $0\nu\beta\beta$ experiments.

These results hold for $\alpha_2 \leq 5$, where α_2 is the ratio of the intermediate Dirac neutrino mass to the charm quark mass at the temperature of leptogenesis $T_{\text{lep}} \simeq 5 \times 10^{10} \text{ GeV}$. As we will see, these lower bounds do not apply just for best fit values of δ and θ_{23} but for quite a large region in the plane (θ_{23}, δ), approximately for δ in the interval 155°–240° and for θ_{23} in the second octant. Outside this region the lower bound on m_1 drops quite sharply but within a 2σ region around best fit values it is still much more stringent than the lower bound $m_1 \gtrsim 0.5 \text{ meV}$ that was found for $\delta = 2 n \pi$ and $\theta_{23} \geq 36.5^{\circ}$ [11]. Indeed as we will see the lower bound gets more stringent for increasing values of θ_{23} and, therefore, the fact that current data favour θ_{23} in the second octant goes in that direction.

These results clearly show the strong connection between absolute neutrino mass scale and neutrino mixing parameters within SO(10)-inspired leptogenesis, a connection that is quite a distinguished feature of the scenario and that is the main focus of our investigation.

The paper is organised as follows. In Section 2 we review how within type-I seesaw mechanism one can impose SO(10)-inspired conditions and reproduce the matter-antimatter asymmetry of the universe with SO(10)-inspired leptogenesis. We also briefly review current experimental results on neutrino masses and mixing parameters. In Section 3 we show the results of scatter plots projected on the 3-dim spaces $(\delta, \theta_{23}, m_1)$ and $(\delta, \theta_{23}, m_{ee})$. The 3-dim projections of the scatter plots show clearly how SO(10)-inspired leptogenesis identifies a special region strongly connecting the absolute neutrino mass to δ and θ_{23} . In Section 4 we focus on the lower bound on the absolute neutrino mass scale that can be extracted from these scatter plots. We show the lower bounds on m_1 and m_{ee} , in the form of isocontour lines in the plane (θ_{23}, δ) for $\alpha_2 = 5$ and for a misalignment between the neutrino Yukawa basis and the charged lepton flavour basis no larger than the one measured in the quark sector and encoded by the CKM matrix. In Section 5 we show the dependence of the lower bounds on α_2 and, more generally, on the exact definition of SO(10)-inspired conditions. In particular, we show how the lower bounds get progressively relaxed allowing for larger and larger values of the angles parameterising the left-handed leptonic mixing matrix describing the mismatch between neutrino Yukawa and charged lepton flavour basis, the analogue of the CKM matrix. In Section 6 we derive an analytical expression for the lower bound on m_1 applying the analytical procedure discussed in [10] for $V_L = I$ and in [11] for $0 \le V_L \le V_{CKM}$. This expression clearly shows the dependence on θ_{23} and δ . We also show analytically the effect played by taking $V_L \simeq V_{CKM}$ of allowing a complete suppression of the lightest RH neutrino wash-out. Finally, in Section 7 we draw conclusions, discussing in particular how absolute neutrino mass experiments might have the opportunity in next years, depending on the results on δ and θ_{23} , either to rule out or to find quite a strong signature of SO(10)-inspired leptogenesis, considering the interplay between absolute neutrino mass and neutrino mixing parameters.

2 Neutrino masses and SO(10)-inspired leptogenesis

The SO(10)-inspired leptogenesis scenario relies, in its minimal form, on the assumption that neutrino masses and mixing are described by the type-I seesaw mechanism with three RH neutrinos. The light neutrino mass matrix is then given by the seesaw formula [1]

$$m_{\nu} = -m_D \frac{1}{D_M} m_D^T \,. \tag{1}$$

Here we indicated with m_D the neutrino Dirac mass matrix in the flavour basis, where both charged lepton and Majorana mass matrices are diagonal, and defined $D_M \equiv$ diag (M_1, M_2, M_3) , where $M_1 \leq M_2 \leq M_3$, are the three heavy neutrino masses. In the flavour basis, the light neutrino mass matrix is diagonalised by the leptonic mixing matrix U, in a way that the light neutrino masses $m_1 \leq m_2 \leq m_3$ are given by

$$D_m = -U^{\dagger} m_{\nu} U^{\star}, \qquad (2)$$

where $D_m \equiv \text{diag}(m_1, m_2, m_3)$. Neutrino oscillation experiments measure the atmospheric neutrino mass scale $m_{\text{atm}} \equiv \sqrt{m_3^2 - m_1^2} = (49.9 \pm 0.3)$ meV and the solar neutrino mass scale $m_{\text{sol}} \equiv \sqrt{m_2^2 - m_1^2} = (8.6 \pm 0.1) \text{ meV}$ [12]. We consider only normally ordered neutrino masses since the case of inverted ordering is not only disfavoured by current data at ~ 3σ , but also only marginally viable in SO(10)-inspired leptogenesis. As mentioned in the introduction, cosmological observations place a stringent upper bound $\sum_i m_i <$ 0.146 eV (95% C.L.) [13] on the sum of neutrino masses for normally ordered neutrino masses, corresponding to an upper bound $m_1 < 43 \text{ meV}$ (95% C.L.).

The leptonic mixing matrix can then be parameterised in terms of the usual mixing angles θ_{ij} , the Dirac phase δ and the Majorana phases ρ and σ ,

$$U = \begin{pmatrix} c_{12} c_{13} & s_{12} c_{13} & s_{13} e^{-i\delta} \\ -s_{12} c_{23} - c_{12} s_{23} s_{13} e^{i\delta} & c_{12} c_{23} - s_{12} s_{23} s_{13} e^{i\delta} & s_{23} c_{13} \\ s_{12} s_{23} - c_{12} c_{23} s_{13} e^{i\delta} & -c_{12} s_{23} - s_{12} c_{23} s_{13} e^{i\delta} & c_{23} c_{13} \end{pmatrix} \operatorname{diag} \left(e^{i\rho}, 1, e^{i\sigma} \right).$$

$$(3)$$

Latest global analyses of neutrino oscillation experiment results find, in the case of normal ordering, the following best fit values, 1σ errors and 3σ intervals for the mixing angles and the leptonic Dirac phase δ [12]:

$$\theta_{13} = 8.60^{\circ} \pm 0.13^{\circ} \in [8.22^{\circ}, 8.98^{\circ}], \qquad (4)$$

$$\theta_{12} = 33.82^{\circ} \pm 0.76^{\circ} \in [31.61^{\circ}, 36.27^{\circ}], \qquad (5)$$

$$\theta_{23} = 48.6^{\circ + 1.0^{\circ}}_{-1.4} \in [40.8^{\circ}, 51.3^{\circ}], \qquad (6)$$

$$\delta = 222^{\circ+39^{\circ}}_{-28^{\circ}} \in [144^{\circ}, 357^{\circ}].$$
(7)

At the moment, not only there are no experimental constraints on the Majorana phases, but we do not even know whether they are physical, in the case of Majorana neutrinos, or unphysical, in the case of Dirac neutrinos.

The type-I seesaw extension of the SM, introduces eighteen additional parameters and predicts that neutrinos are Majorana particles. On the other hand low energy neutrino experiments can measure only eight independent parameters, including the experimental information on the effective neutrinoless double beta decay neutrino mass

$$m_{ee} \equiv |m_{\nu ee}| = \left| m_1 U_{e1}^2 + m_2 U_{e2}^2 + m_3 U_{e3}^2 \right| , \qquad (8)$$

coming from $0\nu\beta\beta$ experiments. Having not found a positive signal so far, they place an upper bound with the most stringent one coming from the KamLAND-ZEN experiment that finds $m_{ee} < 165 \text{ meV} (90\% \text{ C.L.})$ [14]. Therefore, the type-I seesaw mechanism cannot be tested in a model independent way and, to this extent, one needs to introduce some additional (phenomenological and/or theoretical) information to reduce the number of independent parameters. The SO(10)-inspired leptogenesis scenario is a well justified framework that realises such a reduction, yielding testable experimental predictions on low energy neutrino parameters.

Qualitatively, SO(10)-inspired conditions are equivalent to the assumption that the neutrino Dirac mass matrix is not too different from the up quark mass matrix m_u . This is a property that is certainly realised in SO(10) models [17] but in recent years also non-SO(10) models respecting SO(10)-inspired conditions have been proposed [18]. If one considers SO(10) models, fermion families are represented by 16-dim spinors of SO(10). In the simplest case, the dominant contribution to the Yukawa coupling matrices comes from the 10-dim Higgs multiplet. In this case one would simply have $m_D = m_u = m_d = m_\ell$, where m_u , m_d and m_ℓ are respectively the up quark, down quark and charge lepton mass matrices, and there would be no mixing whatsoever, neither in the quark sector nor in the lepton sector. For this reason, in order to get realistic models, one has to add some higher dimensional Higgs multiplet that introduces a mismatch among fermion matrices and is responsible for the observed leptonic and quark mixing. In the case of SO(10) models, contributions from 120-dim and 126-dim Higgs multiplets introduce in general such kind of mismatch and can indeed successfully reproduce the mixing both in the lepton and quark sectors [17, 19]. In our case, to be more general and following [8, 9], we define SO(10)-inspired models that class of models that satisfy SO(10)-inspired conditions defined as follows.

Let us parameterise the neutrino Dirac mass matrix in the bi-unitary parameterisation,

$$m_D = V_L^{\dagger} D_{m_D} U_R \,, \tag{9}$$

where V_L is the unitary matrix acting on left-handed neutrino fields and realising the transformation from the flavour basis to the neutrino Yukawa basis (where m_D is diagonal instead of the charged lepton mass matrix). It is then the analogous of the CKM matrix in the quark sector, encoding the mismatch between the neutrino Yukawa basis and the charged lepton flavour basis. It can be parameterised analogously to the leptonic mixing matrix as

$$V_{L} = \begin{pmatrix} c_{12}^{L} c_{13}^{L} & s_{12}^{L} c_{13}^{L} & s_{13}^{L} e^{-i\delta_{L}} \\ -s_{12}^{L} c_{23}^{L} - c_{12}^{L} s_{23}^{L} s_{13}^{L} e^{i\delta_{L}} & c_{12}^{L} c_{23}^{L} - s_{12}^{L} s_{23}^{L} s_{13}^{L} e^{i\delta_{L}} & s_{23}^{L} c_{13}^{L} \\ s_{12}^{L} s_{23}^{L} - c_{12}^{L} c_{23}^{L} s_{13}^{L} e^{i\delta_{L}} & -c_{12}^{L} s_{23}^{L} - s_{12}^{L} c_{23}^{L} s_{13}^{L} e^{i\delta_{L}} & c_{23}^{L} c_{13}^{L} \end{pmatrix} \operatorname{diag}\left(e^{i\rho_{L}}, 1, e^{i\sigma_{L}}\right)$$

$$(10)$$

in terms of three mixing angles θ_{12}^L , θ_{13}^L and θ_{23}^L ($s_{ij}^L \equiv \sin \theta_{ij}^L$ and $c_{ij} \equiv \cos \theta_{ij}^L$), one Dirac-like phase δ_L and two Majorana-like phases ρ_L and σ_L . The diagonal matrix $D_{m_D} \equiv$ diag(m_{D1}, m_{D2}, m_{D3}) gives the spectrum of Dirac neutrino masses. Finally, U_R acts on the RH neutrino fields and it is the matrix encoding the mismatch between the neutrino Yukawa basis and the flavour basis, where the Majorana mass matrix is diagonal. It can then be regarded as the RH neutrino mixing matrix. We define SO(10)-inspired models that class of models respecting the following SO(10)-inspired conditions:

- i) The unitary matrix V_L has mixing angles $0 \leq \theta_{ij}^L \leq \theta_{ij}^{CKM}$, where θ_{ij}^{CKM} are the mixing angles in the CKM matrix and, in particular, $\theta_{12}^{CKM} \simeq 13^\circ$ is the Cabibbo angle;
- ii) The neutrino Dirac masses are such that the mass ratios $\alpha_1 \equiv m_{D1}/m_{\rm up}$, $\alpha_2 \equiv m_{D2}/m_{\rm charm}$, $\alpha_3 \equiv m_{D3}/m_{\rm top}$ are $\mathcal{O}(1)$ parameters, more precisely we allow them to vary within [0.1, 10]. Notice that the up quark masses have to be evaluated at the energy scale of interest. In our case we are interested in temperatures where the asymmetry is generated, i.e., for $T \sim (10^{10}-10^{11})$ GeV and we will take $m_{\rm up} = 1 \,\mathrm{MeV}$, $m_{\rm charm} = 400 \,\mathrm{MeV}$ and $m_{\rm top} = 100 \,\mathrm{GeV}$ [15].

With these assumptions the three RH neutrino masses are well expressed in terms of m_{ν} , the three α_i 's and V_L by [11]

$$M_1 \simeq \frac{m_{D1}^2}{|\tilde{m}_{\nu 11}|}, \quad M_2 \simeq \frac{m_{D2}^2}{m_1 m_2 m_3} \frac{|\tilde{m}_{\nu 11}|}{|(\tilde{m}_{\nu}^{-1})_{33}|}, \quad M_3 \simeq m_{D3}^2 |(\tilde{m}_{\nu}^{-1})_{33}|, \tag{11}$$

where $\widetilde{m}_{\nu} \equiv V_L m_{\nu} V_L^T$ is the light neutrino mass matrix in the neutrino Yukawa basis. The resulting spectrum of neutrino masses is very hierarchical and in particular one has $M_1 \ll 10^9 \,\text{GeV}$ and $M_2/M_3 \ll 1^1$. This results into a negligible contribution to the final matter-antimatter asymmetry produced by N_1 - and N_3 -decays, so that the only contribution that can reproduce the observed asymmetry comes from N_2 -decays. The final B - L asymmetry, that is conserved in the standard model and in particular by sphaleron processes, has to be calculated as the sum of three charged lepton flavour asymmetries ($\alpha = e, \mu, \tau$)

$$N_{B-L}^{\rm f} = \sum_{\alpha} N_{\Delta_{\alpha}} \,, \tag{12}$$

where $\Delta_{\alpha} \equiv B/3 - L_{\alpha}$. A fraction $a_{\rm sph} = 28/79$ of the final B - L asymmetry will ultimately be in the form of a baryon asymmetry at the sphaleron freeze-out time. In this way the baryon-to-photon ratio predicted by leptogenesis can be calculated as

$$\eta_B^{\rm lep} = a_{\rm sph} \frac{N_{B-L}^{\rm f}}{N_{\gamma}^{\rm rec}} \simeq 0.96 \times 10^{-2} N_{B-L}^{\rm f} \,, \tag{13}$$

where N_{γ}^{rec} is the abundance of photons at recombination. The numerical expression on the right-hand side holds when the abundances are normalised in a way that the ultra-relativistic thermal equilibrium abundance of a RH neutrino species is just given by $N_{N_I}^{\text{eq}}(T \gg M_I) = 1$. In this way the abundance of photons at recombination is given by $N_{\gamma}^{\text{rec}} = 4 g_R^{\text{SM}}/(3 g_S^{\text{rec}}) \simeq 36.4$, where $g_R^{\text{SM}} = 106.75$ is the number of standard model ultra-relativistic degrees of freedom and $g_S^{\text{rec}} = 43/11$ is the entropy ultra-relativistic number of degrees of freedom at recombination.

Notice that we are assuming the contribution from a pre-existing asymmetry to be negligible. The possibility that a large pre-existing asymmetry is generated by some external mechanism prior to leptogenesis and it is then washed-out by RH neutrinos inverse processes while decays produce the observed (much smaller) asymmetry, so-called strong thermal leptogenesis scenario, has been considered in [20] and it has been shown that this is possible only within tauon-dominated N_2 -leptogenesis with some additional conditions. Interestingly, this scenario can be realised within SO(10)-inspired leptogenesis leading to very sharp predictions on low energy neutrino parameters [21]. Currently, the main challenge is the existence of an upper bound on the atmospheric mixing angle in tension with current data favouring second octant. This can be reconciled only for quite large values of $\alpha_2 \gtrsim 5$ [22] that, however, seem to be indicated also by realistic fits in SO(10) models [23]. In this paper we do not consider strong thermal SO(10)-inspired leptogenesis scenario but we just remind that, for this more restrictive scenario to be realised, there is anyway, independently of α_2 , a very stringent and compelling lower

¹We are barring the very fine tuned compact spectrum solution with $M_1 \sim M_2 \sim M_3$ [16].

bound on the absolute neutrino mass scale, with both m_1 and $m_{ee} \gtrsim 10 (2) \text{ meV}$ [24] for an initial pre-existing asymmetry $N_{B-L}^{p,i} = 10^{-1} (10^{-3})$. This is getting already tested by current cosmological observations while for neutrinoless double beta decay signal we need to wait for next generation experiments.

The three flavoured asymmetries in Eq. (12) have to be calculated within N_2 -leptogenesis [7] and, taking into account also so-called phantom terms, these can be calculated using the expressions [25, 26, 27, 28]

$$N_{\Delta_{e}}^{\text{lep,f}} \simeq \left[\frac{K_{2e}}{K_{2\tau_{2}^{\perp}}} \varepsilon_{2\tau_{2}^{\perp}} \kappa(K_{2\tau_{2}^{\perp}}) + \left(\varepsilon_{2e} - \frac{K_{2e}}{K_{2\tau_{2}^{\perp}}} \varepsilon_{2\tau_{2}^{\perp}} \right) \kappa(K_{2\tau_{2}^{\perp}}/2) \right] e^{-\frac{3\pi}{8}K_{1e}},$$

$$N_{\Delta_{\mu}}^{\text{lep,f}} \simeq \left[\frac{K_{2\mu}}{K_{2\tau_{2}^{\perp}}} \varepsilon_{2\tau_{2}^{\perp}} \kappa(K_{2\tau_{2}^{\perp}}) + \left(\varepsilon_{2\mu} - \frac{K_{2\mu}}{K_{2\tau_{2}^{\perp}}} \varepsilon_{2\tau_{2}^{\perp}} \right) \kappa(K_{2\tau_{2}^{\perp}}/2) \right] e^{-\frac{3\pi}{8}K_{1\mu}},$$

$$N_{\Delta_{\tau}}^{\text{lep,f}} \simeq \varepsilon_{2\tau} \kappa(K_{2\tau}) e^{-\frac{3\pi}{8}K_{1\tau}},$$
(14)

that apply for $10^9 \text{ GeV} \leq M_2 \leq 10^{12} \text{ GeV}$. In this mass range the asymmetry production occurs in the two fully flavoured regime [29], where Boltzmann equations are used to describe the evolution of the two flavoured asymmetries, the electronic and the sum of muonic and tauonic.² Moreover, it should also be noticed that they are valid for $M_1 \gtrsim$ $T_{\rm sph}^{\rm out} \sim 100 \text{ GeV}$, since otherwise there would not be any wash-out from the lightest RH neutrino (an alternative scenario considered in [31]). This condition is naturally realised for $\alpha_1 \gtrsim 0.1$, as we are assuming. In Eqs. (14) the $\varepsilon_{2\alpha}$'s are the N_2 flavoured CP asymmetries defined as $\varepsilon_{2\alpha} \equiv -(\Gamma_{2\alpha} - \overline{\Gamma}_{2\alpha})/(\Gamma_2 + \overline{\Gamma}_2)$, where $\Gamma_2 \equiv \sum_{\alpha} \Gamma_{2\alpha}$ and $\overline{\Gamma}_2 \equiv \sum_{\alpha} \overline{\Gamma}_{2\alpha}$ and we indicated with $\Gamma_{I\alpha} = \Gamma(N_I \to \phi^{\dagger} l_{\alpha})$ and $\overline{\Gamma}_{I\alpha} = \Gamma(N_I \to \phi \overline{l}_{\alpha})$ the zero temperature limit of the flavoured decay rates into α leptons and anti-leptons respectively.

Accounting for the interference between tree level and one loop graphs one obtains for the flavoured CP asymmetries [32]

$$\varepsilon_{2\alpha} \simeq \overline{\varepsilon}(M_2) \left\{ \mathcal{I}_{23}^{\alpha} \, \xi(M_3^2/M_2^2) + \, \mathcal{J}_{23}^{\alpha} \, \frac{2}{3(1 - M_2^2/M_3^2)} \right\},$$
(15)

²For $M_2 \gtrsim 10^{12}$ GeV we should use a modified version where the production occurs in the unflavoured regime. However, in this case there are only very marginal solutions since the wash-out at the production is much stronger. We should also mention that we are neglecting flavour coupling. In [30] it was noticed that including flavour coupling effects some new special solutions in a region where θ_{23} is deeply in the second octant ($\theta_{23} \simeq 53^{\circ}$) and $\delta \simeq 20^{\circ}$. We are not considering here these solutions since this region is not only disfavoured by current data but also because those solutions imply quite a large fine tuning in the seesaw formula.

where we introduced

$$\overline{\varepsilon}(M_2) \equiv \frac{3}{16\pi} \frac{M_2 m_{\text{atm}}}{v^2}, \quad \xi(x) = \frac{2}{3}x \left[(1+x) \ln\left(\frac{1+x}{x}\right) - \frac{2-x}{1-x} \right], \quad (16)$$

$$\mathcal{I}_{23}^{\alpha} \equiv \frac{\operatorname{Im}\left[m_{D\alpha2}^{\star}m_{D\alpha3}(m_{D}^{\dagger}m_{D})_{23}\right]}{M_{2}M_{3}\widetilde{m}_{2}m_{\mathrm{atm}}} \quad \text{and} \quad \mathcal{J}_{23}^{\alpha} \equiv \frac{\operatorname{Im}\left[m_{D\alpha2}^{\star}m_{D\alpha3}(m_{D}^{\dagger}m_{D})_{32}\right]}{M_{2}M_{3}\widetilde{m}_{2}m_{\mathrm{atm}}} \frac{M_{2}}{M_{3}},$$
(17)

with $\tilde{m}_2 \equiv (m_D^{\dagger} m_D)_{22}/M_2$. Since $M_3 \gg M_2$, one has $\xi(M_3^2/M_2^2) \simeq 1$ and the second term $\propto \mathcal{J}_{23}^{\alpha}$ can be neglected in Eq. (15). The expression (17) for the interference term $\mathcal{I}_{23}^{\alpha}$ can be recast using the bi-unitary parameterisation (Eq. (9)) and in this way one obtains the following expression for the flavoured *CP* asymmetries [11]

$$\varepsilon_{2\alpha} \simeq \frac{3}{16 \pi v^2} \frac{|(\widetilde{m}_{\nu})_{11}|}{m_1 m_2 m_3} \frac{\sum_{k,l} m_{Dk} m_{Dl} \operatorname{Im}[V_{Lk\alpha} V_{Ll\alpha}^{\star} U_{Rk2}^{\star} U_{Rl3} U_{R32}^{\star} U_{R33}]}{|(\widetilde{m}_{\nu}^{-1})_{33}|^2 + |(\widetilde{m}_{\nu}^{-1})_{23}|^2} \,. \tag{18}$$

Like the three RH neutrino masses, the RH neutrino mixing matrix can be also expressed analytically in terms of m_{ν} , the three α_i 's and V_L . It is found [11]

$$U_R \simeq \begin{pmatrix} 1 & -\frac{m_{D1}}{m_{D2}} \frac{\tilde{m}_{\nu 12}}{\tilde{m}_{\nu 11}} & \frac{m_{D1}}{m_{D3}} \frac{(\tilde{m}_{\nu}^{-1})_{13}^*}{(\tilde{m}_{\nu}^{-1})_{33}^*} \\ \frac{m_{D1}}{m_{D2}} \frac{\tilde{m}_{\nu 12}}{\tilde{m}_{\nu 11}} & 1 & \frac{m_{D2}}{m_{D3}} \frac{(\tilde{m}_{\nu}^{-1})_{23}^*}{(\tilde{m}_{\nu}^{-1})_{33}^*} \\ \frac{m_{D1}}{m_{D3}} \frac{\tilde{m}_{\nu 13}}{\tilde{m}_{\nu 11}} & -\frac{m_{D2}}{m_{D3}} \frac{(\tilde{m}_{\nu}^{-1})_{23}}{(\tilde{m}_{\nu}^{-1})_{33}} & 1 \end{pmatrix} D_{\Phi} ,$$
(19)

where the three phases in $D_{\phi} \equiv \text{diag}(e^{-i\frac{\Phi_1}{2}}, e^{-i\frac{\Phi_2}{2}}, e^{-i\frac{\Phi_3}{2}})$ are given by

$$\Phi_{1} = \operatorname{Arg}[-\widetilde{m}_{\nu 11}^{\star}], \quad \Phi_{2} = \operatorname{Arg}\left[\frac{\widetilde{m}_{\nu 11}}{(\widetilde{m}_{\nu}^{-1})_{33}}\right] - 2\left(\rho + \sigma\right) - 2\left(\rho_{L} + \sigma_{L}\right), \quad \Phi_{3} = \operatorname{Arg}[-(\widetilde{m}_{\nu}^{-1})_{33}].$$
(20)

With this analytical expression for the matrix U_R and neglecting sub-dominant terms, one obtains the following analytical expression for the tauonic *CP* asymmetry depending only on α_2 , m_{ν} and V_L ,

$$\varepsilon_{2\tau} \simeq \frac{3\,m_{D2}^2}{16\,\pi\,v^2} \,\frac{|(\widetilde{m}_{\nu})_{11}|}{m_1\,m_2\,m_3} \,\frac{|(\widetilde{m}_{\nu}^{-1})_{23}|}{|(\widetilde{m}_{\nu}^{-1})_{33}|} \,\frac{||V_{L33}|^2\,(|(\widetilde{m}_{\nu}^{-1})_{23}|/|(\widetilde{m}_{\nu}^{-1})_{33}|)\sin\alpha_L^{\tau A} + |V_{L33}|\,|V_{L23}|\sin\alpha_L^{\tau B}]}{|(\widetilde{m}_{\nu}^{-1})_{33}|^2 + |(\widetilde{m}_{\nu}^{-1})_{23}|^2} \,,\tag{21}$$

where

$$\alpha_L^{\tau A} = \operatorname{Arg}\left[\widetilde{m}_{\nu 11}\right] - 2\operatorname{Arg}\left[(\widetilde{m}_{\nu}^{-1})_{23}\right] - \pi - 2\left(\rho + \sigma\right) - 2\left(\rho_L + \sigma_L\right),$$
(22)

$$\alpha_L^{\tau B} = \operatorname{Arg}\left[\widetilde{m}_{\nu 11}\right] - \operatorname{Arg}\left[(\widetilde{m}_{\nu}^{-1})_{23}\right] - \operatorname{Arg}\left[(\widetilde{m}_{\nu}^{-1})_{33}\right] - 2\left(\rho + \sigma\right) - 2\left(\rho_L + \sigma_L\right).$$
(23)

Analogously, one finds an analytic expression for the muon CP asymmetry given by [11]

$$\varepsilon_{2\mu} \simeq \varepsilon_{2\mu}^{V_L} = \frac{3 m_{D2}^2}{16 \pi v^2} \frac{|(\tilde{m}_{\nu})_{11}|}{m_1 m_2 m_3}$$

$$\times \frac{|(\tilde{m}_{\nu}^{-1})_{23}|}{|(\tilde{m}_{\nu}^{-1})_{33}|} \frac{|V_{L22}| |V_{L32}| \sin \alpha_L^{\mu A} + |V_{L32}|^2 (|(\tilde{m}_{\nu}^{-1})_{23}|/|(\tilde{m}_{\nu}^{-1})_{33}|) \sin \alpha_L^{\mu B}}{|(\tilde{m}_{\nu}^{-1})_{33}|^2 + |(\tilde{m}_{\nu}^{-1})_{23}|^2} ,$$
(24)

where

$$\alpha_L^{\mu A} = \operatorname{Arg}\left[\widetilde{m}_{\nu 11}\right] - \operatorname{Arg}\left[(\widetilde{m}_{\nu}^{-1})_{23}\right] - \operatorname{Arg}\left[(\widetilde{m}_{\nu}^{-1})_{33}\right] - 2\left(\rho + \sigma\right) - 2\left(\rho_L + \sigma_L\right), \quad (25)$$

$$\alpha_L^{\mu B} = \operatorname{Arg}\left[\widetilde{m}_{\nu 11}\right] - 2\operatorname{Arg}\left[(\widetilde{m}_{\nu}^{-1})_{23}\right] - \pi - 2\left(\rho + \sigma\right) - 2\left(\rho_L + \sigma_L\right).$$
(26)

Since there are no electron dominated solutions, we do not give here the analytic expression for the electron CP asymmetry but this can be found in [11].³

In the expressions (14) we have also introduced the flavoured decay parameters $K_{I\alpha}$ defined as

$$K_{I\alpha} \equiv \frac{\Gamma_{I\alpha} + \overline{\Gamma}_{I\alpha}}{H(T = M_I)} = \frac{|m_{D\alpha I}|^2}{M_I m_{\star}}, \qquad (27)$$

where $m_{\star} \equiv 16 \pi^{5/2} \sqrt{g_{\star}^{SM}} / (3\sqrt{5}) (v^2/M_{\rm Pl}) \simeq 1.07 \,\mathrm{meV}$ is the equilibrium neutrino mass and $H(T) = \sqrt{g_{\star}^{SM} 8 \pi^3/90} T^2/M_{\rm P}$ is the expansion rate.

It is easy to obtain the following expression for the flavoured decay parameters in the bi-unitary parameterisation (see Eq. (9)) [11]

$$K_{I\alpha} = \frac{\sum_{k,l} m_{Dk} m_{Dl} V_{Lk\alpha} V_{Ll\alpha}^{\star} U_{RkI}^{\star} U_{RlI}}{M_I m_{\star}} \,. \tag{28}$$

Finally, for the efficiency factors at the production $\kappa(K_{2\alpha})$ we can use the standard simple analytic expression valid for initial thermal abundance [33]

$$\kappa(K_{2\alpha}) = \frac{2}{z_B(K_{2\alpha}) K_{2\alpha}} \left(1 - e^{-\frac{K_{2\alpha} z_B(K_{2\alpha})}{2}} \right), \quad z_B(K_{2\alpha}) \simeq 2 + 4 K_{2\alpha}^{0.13} e^{-\frac{2.5}{K_{2\alpha}}}.$$
 (29)

Notice, however, that since all solutions are characterised by strong wash-out at the production (either $K_{2\tau} \gg 1$ or $K_{2\tau_2^{\perp}} \gg 1$ respectively for tauon and muon-dominated solutions), the final asymmetry does not depend on the initial N_2 abundance anyway.⁴

In this way we have now all the analytical expressions needed to calculate the final asymmetry $N_{B-L}^{\rm f}$ in a fast way and from this, using Eq. (13), the baryon-to-photon ratio $\eta_B^{\rm lep}$ predicted by leptogenesis as a function of α_2 , the nine low energy neutrino parameters in m_{ν} and the nine parameters in V_L .

³However, notice that electron dominated solutions are found in a supersymmetric framework [31].

⁴For τ_B solutions, that we introduce in the next section, one can find values of $K_{2\tau}$ as low as $K_{2\tau} \simeq 2$ but only for values $m_1 \gtrsim m_{\text{atm}}$, now disfavoured by the cosmological observations.

3 Scatter plots: 3-dim projections

The baryon-to-photon ratio predicted by leptogenesis, that can be calculated with the analytic expression $\eta_B^{\text{lep}}(\alpha_2, m_\nu, V_L)$ given in the previous section, has to be compared with the experimental value from cosmological observations [34]

$$\eta_B^{\rm exp} = (6.12 \pm 0.04) \times 10^{-10} \,. \tag{30}$$

If one approximates $V_L \simeq I$ and assumes α_2 values lower than a certain maximum allowed value, then the successful leptogenesis condition $\eta_B^{\text{lep}}(\alpha_2, m_\nu, V_L) = \eta_B^{\text{exp}}$ defines an hypersurface in the space of the nine low energy neutrino parameters. When the dependence on the parameters in the V_L is taken into account, the hypersurface becomes a layer with some thickness determining an allowed region in the space of parameters. Since SO(10)-inspired conditions impose stringent upper bounds on the three mixing angles θ_{ij}^L , this thickness is sufficiently moderate that one still obtains experimental, partly testable, predictions [8, 9].

The determination of this allowed region can be done numerically with scatter plots [8, 9, 10, 11]. So far the resulting constraints have been shown projecting on different planes, in particular θ_{23} versus m_1 and δ versus m_1 . However, these 2-dim projections can hide the full higher dimensional structure of the constraints and, therefore, the predictive power of the scenario. Without imposing any experimental information on δ , allowing uniformly any value in $[0, 2\pi]$, there would be no loss of predictive power in neglecting the dependence on δ . However, the experimental data now favour a certain range of values for δ excluding at 3σ quite a large interval (see Eq. (7)).

For this reason, in the left panel of Fig. 1, we now show 3-dim projections of the scatter plots in the space $(\delta, \theta_{23}, m_1)$ for $\alpha_2 = 5$ and $0 \leq \theta_{ij}^L \leq \theta_{ij}^{\text{CKM}}$. It can be seen that for sufficiently large values of θ_{23} , and in particular for θ_{23} in the second octant, one has two different regions corresponding to two disconnected ranges of values for m_1 : one at high values, approximately for $34 \text{ meV} \leq m_1 \leq 100 \text{ meV}$, and one at low values, approximately for $1 \text{ meV} \leq m_1 \leq 10 \text{ meV}$, with the exact limits depending on the values of δ and θ_{23} and in general such that the ranges reduce for increasing values of θ_{23} .

These two regions correspond to two different types of analytical solutions that were clearly identified and characterised in [9, 10]. They both correspond to tauon dominated solutions but those at low m_1 values, the τ_A solutions, are approximately characterised by $\rho \simeq n \pi/2$ and $K_{2\tau} \gg 1$, while those at high m_1 values, the τ_B solutions, are characterised by $\rho \simeq n \pi$ and $K_{2\tau} \simeq 1$. Therefore, an important difference is that in the case of τ_A solutions (low m_1 values) the wash-out at the production is necessarily very strong

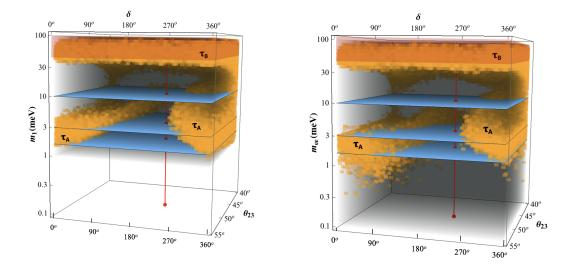


Figure 1: Scatter plots in the space $(\delta, \theta_{23}, m_1)$ (left panel) and $(\delta, \theta_{23}, m_{ee})$ (right panel) for $\alpha_2 = 5$ and $0 \leq \theta_{ij}^L \leq \theta_{ij}^{\text{CKM}}$. The red vertical axis indicates best fit values for δ and θ_{23} . The red shaded regions correspond to $m_1 \gtrsim 43 \text{ meV}$, currently disfavoured by cosmological observations. The three blue planes, at $m_1 = 1.5 \text{ meV}, 3 \text{ meV}$ and 10 meVhelp to visualise the ranges of m_1 values allowed by τ_A solutions in the (δ, θ_{23}) plane.

 $(K_{2\tau} \gtrsim 10)$ and the final asymmetry is independent of the initial N_2 abundance, while in the case of τ_B solutions the wash-out at the production is mild $(K_{2\tau} \gtrsim 2)$ and for this reason there can be some slight dependence on the initial N_2 abundance.⁵

An interesting feature is that while in the case of τ_B solutions, for $m_1 \gtrsim 34 \text{ meV}$, all values of δ and θ_{23} are allowed, in the case of τ_A solutions, for low m_1 , not all values of δ and θ_{23} are allowed. In particular, there is a range of values of δ , modulated by θ_{23} , that is unaccessible to τ_A solutions. In this way, if future cosmological observations will place an upper bound below 34 meV, excluding τ_B solutions, then, for a given couple of values (δ, θ_{23}) , there is quite a narrow allowed range of m_1 values (in Fig. 1 this range can be understood with the help of the three blue planes at $m_1 = 1.5 \text{ meV}$, 3 meV and 10 meV).

⁵Strong thermal leptogenesis can be realised only for τ_A solutions [10]. For increasing values of the initial pre-existing asymmetry to be washed-out, one needs increasing value of m_1 in order to have higher values of $K_{1e} \propto m_{ee} \simeq m_1$ and this, in turn, requires lower and lower values of θ_{23} . In this way one finds (more stringent) lower bounds on m_1 and m_{ee} and an upper bound on θ_{23} depending on the initial pre-existing asymmetry to be washed-out [10]. For example for a 10^{-3} value of the initial pre-existing asymmetry and for $\alpha_2 = 5$ one finds $m_1, m_{ee} \gtrsim 8 \text{ meV}$ and $\theta_{23} \lesssim 45.75^{\circ}$ incompatible with θ_{23} in the second octant [22]. However, for higher values of α_2 , the upper bound on θ_{23} gets relaxed and, in particular, for $\alpha_2 = 6$ one obtains $\theta_{23} \lesssim 54^{\circ}$ compatible with current experimental values [22].

Considering that current best fit values of δ and θ_{23} fall just in the region unaccessible to τ_A solutions (in Fig. 1 these best fit values are indicated by the red vertical axis), one has a very interesting situation: if the experimental errors on δ and θ_{23} will sufficiently shrink around current best fit values, then either absolute neutrino mass scale experiments will find a positive signal or SO(10)-inspired leptogenesis with $\alpha_2 \leq 5$ will be ruled out. This shows that in the next years low energy neutrino experiments will test SO(10)-inspired leptogenesis in a very effective and interesting way.

Another interesting feature is that even outside the region in the plane (θ_{23}, δ) for which $m_1 \gtrsim 34 \text{ meV}$ (τ_B solutions), there is still a lower bound $m_1 > m_1^{\min}(\delta, \theta_{23}) \sim \text{meV}$, holding for τ_A solutions, with the exact value depending on δ and θ_{23} as we will discuss in detail in the next section. Even though this lower bound is much more relaxed, it might be still tested in future and it is in any case important when considering specific SO(10)-inspired models.

In the right panel of Fig. 1 we also show a scatter plot in the space $(\delta, \theta_{23}, m_{ee})$. Interestingly, it can be noticed that the region in the plane (δ, θ_{23}) where $m_1 \gtrsim 34 \text{ meV}$ translates into a slightly more relaxed lower bound $m_{ee} \gtrsim 31 \text{ meV}$ that will be fully tested by next generation $0\nu\beta\beta$ experiments. Outside this region the lower bound on m_{ee} can relax to values that are too small to give a signal but there are still regions where the lower bound is stringent enough that might be testable by next generation experiments. We discuss this in more detail in the next section but it is interesting that if long baseline experiments will confirm values of δ and θ_{23} not too different from current best fit values, then both cosmological observations and $0\nu\beta\beta$ experiments should find a positive signal and measure the absolute neutrino mass scale if the SO(10)-inspired leptogenesis scenario is correct, otherwise they will rule it out or place strong constraints on the parameters defining SO(10)-inspired conditions (in particular on α_2 and the angles in V_L as we discuss in Section 5).

Finally, notice that in Fig. 1 we indicated, with a red colour, the region in tension with the upper bound from cosmological observations $m_1 \leq 43 \text{ meV}(95\% \text{ C.L.})$. Notice that within SO(10)-inspired leptogenesis this upper bound also applies on m_{ee} , since at these high values of m_1 the (τ_B) solutions satisfy $m_{ee} \simeq m_1$, as we show in Section 6, another, quite distinctive, feature.

4 Lower bound on the absolute neutrino mass scale

The scatter plots in Fig. 1 clearly confirm the existence of the lower bounds on m_1 and m_{ee} . The results in [11] were already showing that the lower bound on m_1 was strongly

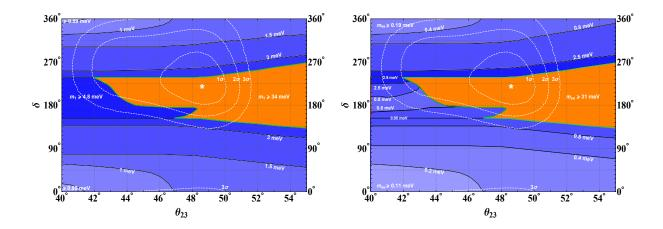


Figure 2: Isocontour lines for the lower bound on the lightest neutrino mass m_1 (left panel) and on the $0\nu\beta\beta$ effective neutrino mass m_{ee} (right panel) for $\alpha_2 = 5$ in the plane δ versus θ_{23} . The white dashed lines are the current experimentally favoured regions for δ and θ_{23} at the indicated C.L. from global analyses [12] and the white stars indicate the best fit values. The blue area indicates τ_A solutions, while the orange area indicates τ_B solutions.

modulated by δ and that for certain values this could become stringent enough to be testable by absolute neutrino mass scale experiments. They were also showing that the lower bound was becoming more stringent for large values of θ_{23} .

We extracted the lower bounds on m_1 and m_{ee} from the scatter plots in Fig. 1, showing their simultaneous dependence both on δ and θ_{23} . To this extent, we show in Fig. 2 isocontour lines of the lower bound on m_1 (left panel) and m_{ee} (right panel) in the plane δ versus θ_{23} for $\alpha_2 = 5$ and $0 \leq \theta_{ij}^L \leq \theta_{ij}^{\text{CKM}}$. The blue region corresponds to the case when the lower bound is realised by τ_A solutions, while the orange region corresponds to the region where τ_A solutions are missing and the lower bound is determined by τ_B solutions. Since the two sets of solutions are disconnected at such high values of θ_{23} , there is a discontinuity in the value of the lower bounds. In the same figure we also superimpose white short-dashed lines showing the allowed regions found by global analyses at 1σ , 2σ and 3σ C.L. [12]. The white stars indicates the best fit values for δ and θ_{23} . It can be seen how current data favour θ_{23} in the second octant and δ in the third quadrant. From Fig. 2 it is clear how this experimentally favoured region strongly overlaps with the orange region, for δ in the range 150° – 240° at $\theta_{23} = 48.6^{\circ}$ (best fit value), where the lower bounds get much more stringent and precisely

$$m_1 \gtrsim 34 \,\mathrm{meV}$$
 and $m_{ee} \gtrsim 31 \,\mathrm{meV}$. (31)

These lower bounds are sufficiently stringent that will be tested during next years by absolute neutrino mass scale experiments. The first lower bound on m_1 corresponds to $\sum_i m_i \gtrsim 125 \text{ meV}$ and, compared to the existing upper bound $\sum_i m_i < 146 \text{ meV}$ (95% C.L.) [13], it is clear that there is already some tension. The second lower bound on m_{ee} will be tested by next generation $0\nu\beta\beta$ experiments. For example, the KamLAND2-ZEN experiment should reach a sensitivity of $m_{ee} \simeq 20 \text{ meV}$ [35] that would certainly fully test this high m_1 value region (τ_B solutions).

Outside the fully testable region (31) the lower bound is of course much less stringent. One can indeed only have τ_A solutions that are realised for values in the range $m_1 \sim (1-10)$ meV. The lowest bound is obtained for $\delta = n \pi$, confirming the results found in [11] and in our case, for $\theta_{23} \ge 40^\circ$, we find $m_1 \ge 0.8$ meV. However, values $\delta = n \pi$ with $\theta_{23} \le 43^\circ$ are currently excluded by global analyses at more than 3σ .

Within the experimentally 2σ allowed region we find $m_1 \gtrsim 1.2 \,\mathrm{meV}$, that would correspond to $\sum_i m_i \gtrsim 59.8 \,\mathrm{meV}$, with a deviation from the hierarchical limit, where $\sum_{i} m_{i} = 58.5 \,\mathrm{meV}$, of just $\delta(\sum_{i} m_{i}) \gtrsim 1.3 \,\mathrm{meV}$. Unfortunately such a small deviation is far beyond both current and planned cosmological observations (see [36] for a review). However, if future long baseline measurements should shrink the allowed region in (θ_{23}, δ) around current best fit values, then the deviation from the hierarchical limit could become detectable. It is then crucial whether future neutrino oscillation experiments will be able to measure δ and θ_{23} precisely (and of course accurately) enough, in particular at the level to establish whether θ_{23} and δ fall inside the region where the stringent lower bound in Eq. (31) hold (the region associated to τ_B solutions). For example, if errors should shrink around current best fit values, a determination of δ with a $\Delta \delta \simeq 5^{\circ}$ error and a determination of θ_{23} with a $\Delta \theta_{23} \simeq 0.5^{\circ}$ error would confirm the lower bounds (31) at 3σ C.L. Interestingly, these are precisions that will be reached combining results from next generation long baseline experiments DUNE and T2HK [37]. In this case absolute neutrino mass scale experiments should be able to measure both m_1 and m_{ee} and to verify the prediction $m_{ee} \simeq m_1$ (see Section 6 for more details).

5 Dependence of the lower bound on SO(10)-inspired conditions

In this section we discuss the dependence of the results on the definition of SO(10)-inspired conditions given in Section 2. From the calculation of the asymmetry we have seen that this depends strongly on α_2 , while it is independent of α_1 and α_3 , as far as of course one considers values of α_1 and α_3 for which the N_2 leptogenesis scenario and Eq. (14) is applicable.⁶ In this case one simply has $N_{B-L}^{\rm f} \propto \alpha_2^2$ since $\varepsilon_{2\alpha} \propto \alpha_2^2$ and the two wash-out factors do not depend on α_2 considering that all flavoured decay parameters are independent of all three α_i . For this reason the lower bound on m_1 , as we will see in more detail in the next section, is simply $\propto \alpha_2^{-2}$, getting relaxed for increasing values of α_2 .

In Fig. (3) we show again, as in Fig. 3, the contour lines for the lower bound on m_1 in the plane (θ_{23}, δ) but this time for three different values of α_2 . The top panel is for $\alpha_2 = 4$. One can see a very interesting result: the region filled by τ_A solutions shrinks considerably so that the region not filled by τ_A solutions enlarges. At the same time τ_B solutions also become disfavoured. The reason is that for $\alpha_2 = 4$ the lower bound on m_1 for τ_B solutions becomes $m_1 \gtrsim 53 \,\mathrm{meV}$, above the upper bound from cosmological observations $m_1 \leq 45 \,\mathrm{meV} \,(95\% \,\mathrm{C.L.})$, having in mind, however, that current tensions in the ΛCDM model might be indicating some extension and some relaxation of the upper bound on neutrino masses cannot be excluded [38]. Therefore, this region is excluded at 95% C.L. by cosmological observations, or, in other words, it is only marginally allowed and, for this reason, we indicated it with red colour. Moreover since neutrino oscillation experiments favour values of θ_{23} and δ to lie just in this region at $\sim 1\sigma$, then one arrives to the conclusion that current neutrino mixing data slightly disfavour values $\alpha_2 \lesssim 4$: this is an interesting result showing well the interplay between absolute neutrino mass scale and neutrino mixing experiments in testing SO(10)-inspired leptogenesis, the main point of this paper. On the other hand, from the bottom panel one can see that for $\alpha_2 = 6$ the lower bound gets considerably relaxed in the whole (θ_{23}, δ) plane. In particular, τ_A solutions now exist for all values of δ even for θ_{23} in the second octant (more precisely, for $\theta_{23} \lesssim 48^{\circ}$) and, marginally, even for best fit (θ_{23}, δ) values. Moreover the lower bounds get considerably relaxed.

In Fig. (3) we show, for the same three values of α_2 , the contour lines for the lower bound on m_{ee} . The results are analogous to those for the lower bound on m_1 . In the case $\alpha_2 = 4$, the region where there are no τ_A solutions is still indicated in red still to signal that this region is only marginally allowed by cosmological observations. Notice that since at high values of m_1 one has $m_1 \simeq m_{ee}$, we will show this result in Section 6, the lower bound $m_1 \gtrsim 53 \text{ meV}$ translates also into an analogous lower bound $m_{ee} \gtrsim 50 \text{ meV}$. Interestingly, planned $0\nu\beta\beta$ experiments will be able to test this lower bound during next years. On the other hand, for $\alpha_2 = 6$, the lower bound on m_{ee} , like that one for m_1 , gets relaxed compared to the case $\alpha_2 = 5$ and, as one can see from the bottom panel, one

⁶For example, as we mentioned, if $\alpha_1 \lesssim 0.1$ so that $M_1 \lesssim T_{\rm sph}^{\rm out} \sim 100 \,{\rm GeV}$, then there would be no wash-out from N_1 inverse processes

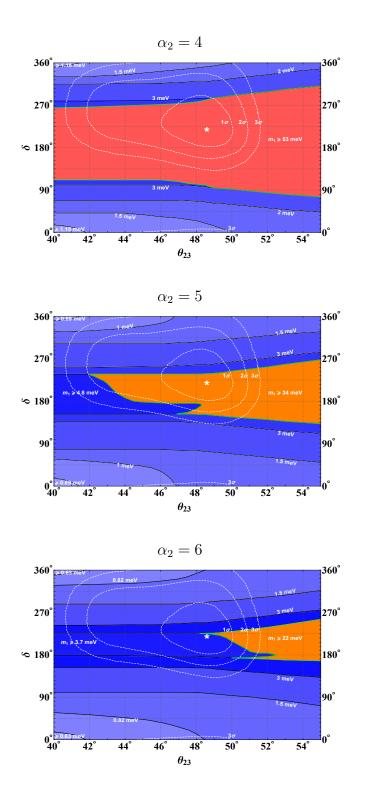
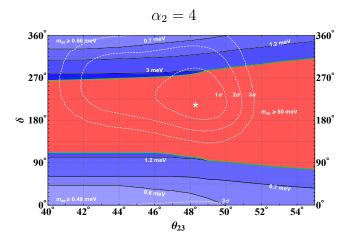
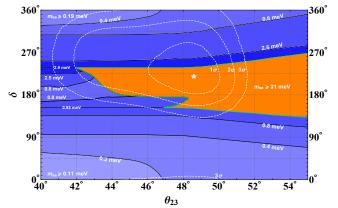


Figure 3: Isocontour lines for the lower bound on the lightest neutrino mass in the plane (θ_{23}, δ) (same conventions as in Fig. 2) for $\alpha_2 = 4$ (top panel), $\alpha_2 = 5$ (central panel) and $\alpha_2 = 6$ (bottom panel).







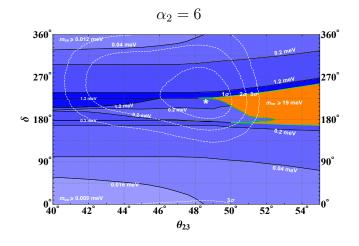
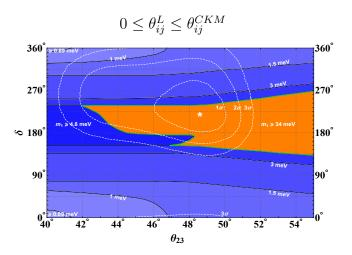


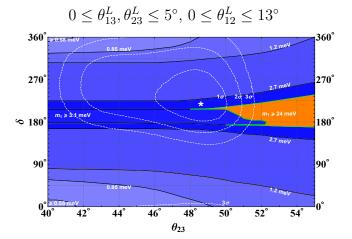
Figure 4: Isocontour lines for the lower bound on m_{ee} in the plane (θ_{23}, δ) (same conventions as in Fig. 2) for the three indicated values of α_2 .

obtains $m_{ee} \gtrsim 19 \,\mathrm{meV}$.

Together with α_2 , constraints on low energy neutrino parameters also depend on the three mixing angles $\theta_{12}^L, \theta_{13}^L, \theta_{23}^L$ in the left-handed mixing matrix V_L . Therefore, they depend on the precise definition of SO(10)-inspired conditions in placing upper bounds on the θ_{ii}^L . It was already discussed in detail in different papers [9, 10, 11] how the constraints change compared to the case $V_L = I$ when small values of the mixing angles, at the level of the corresponding angles in the CKM matrix, are turned on. In Fig. 5 we show the results allowing a more extreme departure from $V_L = I$, especially aiming at understanding how large have to be the mixing angles to expect a drastic relaxation of the lower bound on the absolute neutrino mass scale. In the top panel we show again the results for $\alpha_2 = 5$ and $0 \leq \theta_{ij}^L < \theta_{ij}^{CKM}$. In the central panel we still impose $\theta_{12}^L \leq \theta_{12}^{CKM} \simeq 13^\circ$ but this time we allow $0 \leq \theta_{13}^L \leq 5^\circ$ and $0 \leq \theta_{23}^L \leq 5^\circ$. One can see how the blue region with τ_A solutions now fills almost all (θ_{23}, δ) plane. In particular within the 1σ region allowed by neutrino oscillations experiments one now has $m_1 \gtrsim 2 \text{ meV}$. In the bottom panel we show the results for an even more drastic relaxation of SO(10)-inspired conditions, allowing all three angles to vary within the range $0 \le \theta_{ij}^L \le 13^\circ$. One can see how this time the τ_A solutions are allowed for all points in the (θ_{23}, δ) plane. However, despite this drastic relaxation one can notice that there is still an absolute lower bound $m_1 \gtrsim 0.2 \,\mathrm{meV}$ and within the 1σ region favoured by neutrino oscillation experiments one has $m_1 \gtrsim 0.5$ meV. These results are somehow expected since allowing the angles in V_L to vary freely, one has a full dependence of the asymmetry on six additional parameters and it is quite natural that the constraints on low energy neutrino parameters would gradually disappear. Our results indicate more clearly what size of the mixing angles are needed to relax considerably the lower bound (as we have seen at the level of one order of magnitude). This can be an indication for the identification of realistic fits within specific models that also aim at explaining the matter-antimatter asymmetry with leptogenesis. We should also clarify that we selected only solutions that respect the condition $M_1 \lesssim 10^9 \,\mathrm{GeV}$ for the applicability of the N_2 leptogenesis expression for the asymmetry Eq. (14). If one allows M_1 to become larger, then one can have N_1 leptogenesis and the lower bound on the absolute neutrino mass scale would evaporate and in that case the interference between just the two lightest RH neutrinos can be sufficient to reproduce the observed asymmetry, so that the heaviest can be arbitrarily large and decouple from in the seesaw mechanism realising the two RH neutrino limit. From this point of view we can say that the value of the absolute neutrino mass scale sets a border between N_1 -leptogenesis and N_2 -leptogenesis.⁷

⁷However, even in the case when N_1 is heavier than $\sim 10^9 \,\text{GeV}$ one could have regions in the space





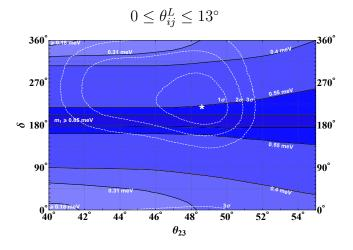
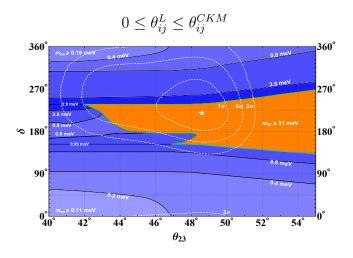
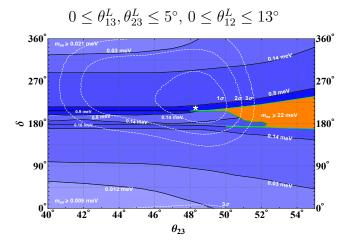


Figure 5: Isocontour lines for the lower bound on m_1 in the plane (θ_{23}, δ) (same conventions as in Fig. 2) for three different choices of the upper bounds on the three mixing angles θ_{ij}^L : standard case $0 \le \theta_{ij}^L \le \theta_{ij}^{CKM}$ (upper panel); $0 \le \theta_{12}^L \le \theta_{12}^{CKM} \simeq 13^\circ$ and $0 \le \theta_{13}^L, \theta_{23}^L \le 5^\circ$ (central panel); $0 \le \theta_{ij}^L \le 13^\circ$ (bottom panel).





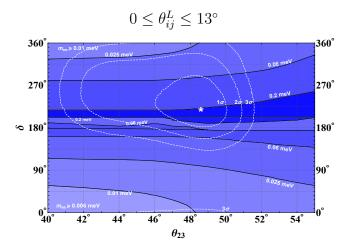


Figure 6: Isocontour lines for the lower bound on m_{ee} for the same three cases as in Fig. 5.

6 Analytical insight

We can now use the analytical description provided in [10] for $V_L = I$ and then extended in [11] for $I \leq V_L \leq V_{CKM}$, to understand the results obtained with the scatter plots and in particular the dependence of the m_1 lower bound on θ_{23} and δ .

The analytical expression for N_{B-L}^{f} given in Section 2 can be simplified considering that only the tauon flavour asymmetry can reproduce the observed total asymmetry and, therefore, one can neglect the electron and muon asymmetries and write from Eq. (14)

$$N_{B-L}^{\rm f} \simeq \varepsilon_{2\tau} \,\kappa(K_{2\tau}) \, e^{-\frac{3\pi}{8}K_{1\tau}} \,. \tag{32}$$

6.1 Approximation $V_L = I$

If we first consider, for simplicity, the limit $V_L = I$, then the three different quantities contributing to the final B-L asymmetry, $\varepsilon_{2\tau}$, $K_{1\tau}$ and $K_{2\tau}$, have the following simplified expressions just in terms of the nine low energy neutrino parameters and α_2 [10]

$$\varepsilon_{2\tau}|_{V_L=I} = \frac{3}{16\pi} \frac{\alpha_2^2 m_c^2}{v^2} \frac{|m_{\nu ee}| \left(|m_{\nu\tau\tau}^{-1}|^2 + |m_{\nu\mu\tau}^{-1}|^2\right)^{-1}}{m_1 m_2 m_3} \frac{|(m_{\nu}^{-1})_{\mu\tau}|^2}{|(m_{\nu}^{-1})_{\tau\tau}|^2} \sin \alpha_L \,, \qquad (33)$$

$$K_{2\tau}|_{V_L=I} = \frac{m_{D3}^2}{m_{\star} M_2} |U_{R32}|^2 \simeq \frac{m_1 m_2 m_3}{m_{\star}} \frac{|(m_{\nu}^{-1})_{\mu\tau}|^2}{|m_{\nu ee}| |(m_{\nu}^{-1})_{\tau\tau}|}$$
(34)

and

$$K_{1\tau}|_{V_L=I} = \frac{m_{D3}^2}{m_\star M_1} |U_{R31}|^2 \simeq \frac{|m_{\nu e\tau}|^2}{m_\star |m_{\nu ee}|}, \qquad (35)$$

where in the first expression we introduced the effective SO(10)-inspired leptogenesis phase

$$\alpha_L = \operatorname{Arg}[m_{\nu ee}] - 2\operatorname{Arg}[(m_{\nu}^{-1})_{\mu\tau}] - \pi - 2(\rho + \sigma).$$
(36)

Therefore, from Eq. (32) we obtain an explicit expression for the final B - L asymmetry in the approximation $V_L = I$ as a function just of m_{ν} and α_2 [10]:

$$N_{B-L}^{\text{lep,f}}\Big|_{V_{L}=I} \simeq \frac{3}{16\pi} \frac{\alpha_{2}^{2} m_{c}^{2}}{v^{2}} \frac{|m_{\nu ee}| \left(|m_{\nu \tau \tau}^{-1}|^{2} + |m_{\nu \mu \tau}^{-1}|^{2}\right)^{-1}}{m_{1} m_{2} m_{3}} \frac{|m_{\nu \mu \tau}^{-1}|^{2}}{|m_{\nu \tau \tau}^{-1}|^{2}} \sin \alpha_{L} \times \quad (37)$$
$$\times \kappa \left(\frac{m_{1} m_{2} m_{3}}{m_{\star}} \frac{|(m_{\nu}^{-1})_{\mu \tau}|^{2}}{|m_{\nu ee}| |(m_{\nu}^{-1})_{\tau \tau}|}\right) \times \\\times e^{-\frac{3\pi}{8} \frac{|m_{\nu e \tau}|^{2}}{m_{\star} |m_{\nu ee}|}}.$$

of parameters where the contribution from N_2 decays could be dominant and one would realise N_2 leptogenesis. This possibility has been found even in the case of a two RH neutrino model [39, 40].

From this analytical expression we can understand some of the numerical results we found, though with some limitations due to the approximation $V_L = I$. In particular, we can understand the lower bound on m_1 for τ_A solutions.

6.1.1 τ_A solutions

The τ_A solutions are characterised by low values of m_1 . For the derivation of the lower bound, we can safely specialise the expression (37) for the asymmetry in the hierarchical limit, for $m_1 \ll m_{\rm sol} \simeq 8.6$ meV. First of all it is important to write the limit for the N_1 tauon flavoured decay parameter, since this describes the exponential wash-out. In this limit, from Eq. (58), one finds:

$$K_{1\tau}|_{V_L=I} \left(m_1 \ll m_{\rm sol} \right) \simeq \frac{1}{m_\star} \frac{\left| \left(m_{\rm atm} \, e^{i \, (2\sigma - \delta)} - m_{\rm sol} \, s_{12}^2 \, e^{i \, \delta} \right) \, s_{13} \, c_{13} \, c_{23} - m_{\rm sol} \, c_{13} \, s_{12} \, c_{12} \, s_{23} \right|^2}{\left| m_{\rm sol} \, s_{12}^2 \, c_{13}^2 + m_{\rm atm} \, s_{13}^2 \, e^{2i \, (\sigma - \delta)} \right|}$$
(38)

This expression can be recast conveniently in the following way

$$K_{1\tau}|_{V_L=I} \left(m_1 \ll m_{\rm sol} \right) \simeq s_{23}^2 c_{12}^2 \frac{m_{\rm sol}}{m_\star} \frac{\left| \frac{m_{\rm atm} \, e^{i(2\sigma-\delta)} - m_{\rm sol} \, e^{i\delta} \, s_{12}^2}{m_{\rm sol}} \frac{s_{13}}{\tan \theta_{23} \, s_{12} \, c_{12}} - 1 \right|^2}{\left| 1 + \frac{m_{\rm atm} \, s_{13}^2}{m_{\rm sol}} \frac{s_{13}^2}{c_{13}^2 \, s_{12}^2} e^{2i(\sigma-\delta)} \right|}$$
(39)

Currently, from reactor neutrino measurements, the mixing angle θ_{13} is known with great accuracy and precision (see Eq. (4)). However, the expression (39) gives us the opportunity, as a side result, also to highlight a successful feature of SO(10)-inspired leptogenesis. Considering that the dependence of $\varepsilon_{2\tau}$ on θ_{13} can be neglected in first approximation and that $K_{2\tau}$ does not depend on θ_{13} , one can derive both a lower bound and an upper bound on θ_{13} minimising $K_{1\tau}$ on the phases σ and δ and imposing $K_{1\tau} \lesssim$ 1. First of all the possibility of a cancellation in the numerator of (39) is possible if $2\sigma - \delta = 2n\pi$ with *n* integer in a way that $\exp[i(2\sigma - \delta)] = 1$. This is a condition that needs to be realised quite strictly and indeed in the scatter plots the quantity $2\sigma - \delta$ is observed to peak narrowly around values $2n\pi$. Secondarily, one has also to impose $\exp[2i(\sigma - \delta)] = 1$ implying $\sigma - \delta = m\pi$. As we will see, this latter condition is also necessary to maximise the *CP* asymmetry. Imposing both conditions simultaneously, one has $\sigma \simeq m\pi$ and $\delta = 2n\pi$. These different periodicities for σ and δ are clearly observed in scatter plots. We can then write

$$K_{1\tau} \gtrsim K_{1\tau}^{\min} \equiv s_{23}^2 c_{12}^2 \frac{m_{\rm sol}}{m_{\star}} \frac{\left(\frac{m_{\rm atm} - m_{\rm sol} s_{12}^2}{m_{\rm sol}} \frac{s_{13}}{\tan \theta_{23} s_{12} c_{12}} - 1\right)^2}{1 + \frac{m_{\rm atm}}{m_{\rm sol}} \frac{s_{13}^2}{c_{13}^2 s_{12}^2}}.$$
(40)

Let us now focus on the dependence of $K_{1\tau}^{\min}$ on θ_{13} . First, notice that $s_{23}^2 c_{12}^2 m_{\rm sol}/m_{\star} \simeq 3$ and, in the limit $s_{13} \to 0$, one would have an exponential suppression not compatible with successful leptogenesis. In this limit the term proportional to s_{13} in the numerator of Eq. (39) is smaller than 1, while the term $\propto s_{13}^2$ in the denominator can be neglected. Imposing $K_{1\tau}^{\min} \lesssim 1$, then implies the lower bound [10]

$$s_{13} \gtrsim \tan \theta_{23} \, s_{12} \, c_{12} \, \frac{m_{\rm sol}}{m_{\rm atm}} \, \left(1 - \frac{1}{s_{23} \, c_{12} \sqrt{m_{\rm sol}/m_{\star}}} \right) \simeq 0.03 \, \tan \theta_{23} \,,$$
(41)

corresponding to $\theta_{13} \gtrsim 2^{\circ}$ for $\theta_{23} \gtrsim 41^{\circ}$. On the other hand, when the term $\propto s_{13}$ is larger than unity, retaining the small correcting term $\propto s_{13}^2$ in the denominator, one obtains an upper bound

$$s_{13} \lesssim \tan \theta_{23} \, s_{12} \, c_{12} \, \frac{m_{\rm sol}}{m_{\rm atm}} \, \left[1 + \frac{1}{s_{23} \, c_{12} \sqrt{m_{\rm sol}/m_{\star}}} \, \left(1 + \frac{1}{2} \, \frac{m_{\rm atm}}{m_{\rm sol}} \, \frac{s_{13}^2}{c_{13}^2 \, s_{12}^2} \right) \right] \simeq 0.145 \, \tan \theta_{23} \,, \tag{42}$$

giving $\theta_{13} \leq 10.3^{\circ}$ for $\theta_{23} \leq 51^{\circ}$ (see Eq. (6)). The found allowed range, $2^{\circ} \leq \theta_{13} \leq 10.3^{\circ}$ for $V_L = I$, nicely reproduces the numerical results (see for example [10]).

Let us now derive the lower bound on m_1 . In this case we also need to consider the limit of $\varepsilon_{2\tau}$ for $m_1 \ll m_{\rm sol}$, obtaining [10]

$$\varepsilon_{2\tau}|_{V_L=I} \left(m_1 \ll m_{\rm sol} \right) \simeq \frac{3}{16\pi} \frac{\alpha_2^2 m_c^2}{v^2} \frac{m_1}{m_{\rm sol} m_{\rm atm}} \frac{|m_{\rm sol} U_{e2}^2 + m_{\rm atm} U_{e3}^2| |U_{\mu 1}|^2}{|U_{\tau 1}|^4 \left(|U_{\tau 1}|^2 + |U_{\mu 1}|^2 \right)} \sin \alpha_L \,, \quad (43)$$

with $\alpha_L(m_1 \ll m_{\rm sol}) \simeq 2(\rho - \sigma)$. Clearly this is maximised for $\sin \alpha_L = 1$ implying $\rho = \pi/4 + \sigma + n\pi$.⁸ Retaining terms proportional to s_{13} in $|U_{\tau 1}|$ and $|U_{\mu 1}|$ (they were neglected in [10]), we can then write

$$\varepsilon_{2\tau}|_{V_L=I} (m_1 \ll m_{\rm sol}) \lesssim \frac{3}{16\pi} \frac{\alpha_2^2 m_c^2}{v^2} \frac{m_1}{m_{\rm sol} m_{\rm atm}} \times (44) \\ \times \frac{|m_{\rm sol} s_{12}^2 c_{13}^2 + m_{\rm atm} s_{13}^2 e^{2i(\sigma-\delta)}| |s_{12} c_{23} + c_{12} s_{23} s_{13} e^{i\delta}|^2}{|s_{12} s_{23} - c_{12} c_{23} s_{13} e^{i\delta}|^4 s_{12}^2},$$

where we used $|U_{\tau 1}|^2 + |U_{\mu 1}|^2 \simeq s_{12}^2$. Notice that this expression is maximised for $\sigma - \delta \simeq n \pi$ and $\delta = 2 m \pi$ with n, m integers, the same conditions that were minimising $K_{1\tau}$.⁹ We

⁸Though notice that this is not the condition maximising $N_{B-L}^{\rm f}$ as explained in [10], since ρ also appears in $K_{1\tau}$ if one takes into account a sub-dominant term $\propto m_1$ and this shifts the condition for maximising the asymmetry from $\rho = \pi/4 + \sigma + n\pi$ to $\rho \simeq 0.35 \pi + \sigma + n\pi$. In any case there is a phase difference between ρ and σ .

⁹Notice that $\varepsilon_{2\tau} \propto m_1$. This comes from the fact that the *CP* asymmetry is generated by the interference of N_2 -decays with N_3 in the loops. Since $M_3 \propto m_1^{-1}$, the limit $m_1 \to 0$ corresponds to the limit when N_3 decouples and the interference, encoded by \mathcal{I}_{23}^{τ} vanishes: this is the physical origin of the lower bound on m_1 .

can then write

$$\varepsilon_{2\tau}|_{V_L=I} \left(m_1 \ll m_{\rm sol} \right) \lesssim \frac{3}{16\pi} \frac{\alpha_2^2 m_c^2}{v^2} \frac{m_1}{m_{\rm atm}} \frac{c_{13}^2 \left(s_{12} c_{23} + c_{12} s_{23} s_{13} \right)^2}{\left(s_{12} s_{23} - c_{12} c_{23} s_{13} \right)^4} \left(1 + \frac{m_{\rm atm} s_{13}^2}{m_{\rm sol} s_{12}^2 c_{13}^2} \right). \tag{45}$$

The third and last ingredient to consider to maximise the final B - L asymmetry and calculate the lower bound on m_1 is the efficiency factor at the production $\kappa(K_{2\tau})$. In the limit $m_1 \ll m_{\rm sol}$, the flavoured decay parameter

$$K_{2\tau}|_{V_L=I} \left(m_1 \ll m_{\rm sol} \right) = c_{23}^2 \frac{m_{\rm atm}}{m_{\star}} \gtrsim 20$$
 . (46)

This shows that τ_A solutions are characterised by strong wash-out at the production and in this case one can use approximately [5]

$$\kappa(K_{2\tau} \gg 1) \simeq \frac{0.5}{K_{2\tau}^{1.2}} \simeq \frac{0.5}{c_{23}^{2.4}} \left(\frac{m_{\star}}{m_{\rm atm}}\right)^{1.2}.$$
(47)

Finally, following Eq. (32), we can put all three terms together and write

$$N_{B-L}^{\rm f} \lesssim \frac{3}{32\,\pi} \,\frac{\alpha_2^2 \,m_c^2}{v^2} \,\frac{m_1}{m_{\rm atm}} \,\left(\frac{m_{\star}}{m_{\rm atm}}\right)^{1.2} \frac{c_{13}^2 \,(s_{12} \,c_{23} + c_{12} \,s_{23} \,s_{13})^2}{c_{23}^{2.4} \,(s_{12} \,s_{23} - c_{12} \,c_{23} \,s_{13})^4} \,\left(1 + \frac{m_{\rm atm} \,s_{13}^2}{m_{\rm sol} \,s_{12}^2 \,c_{13}^2}\right) \,e^{-\frac{3\pi}{8}K_{1\tau}^{\rm min}} \tag{48}$$

where $K_{1\tau}^{\min}$ is given by the expression (40). From $N_{B-L}^{\rm f}$ one can then obtain $\eta_B^{\rm lep}$ using simply Eq. (13) and, imposing $\eta_B^{\rm lep} = \eta_B^{\rm exp}$ (see Eq. (30)), from the upper bound (48) one finally obtains the lower bound

$$m_{1} \gtrsim m_{\text{atm}} \frac{32 \pi}{3} \frac{\eta_{B}^{\text{exp}}}{0.96 \times 10^{-2}} \frac{v^{2}}{\alpha_{2}^{2} m_{c}^{2}} \left(\frac{m_{\text{atm}}}{m_{\star}}\right)^{1.2} \frac{c_{23}^{2.4} s_{12}^{4} s_{23}^{4} \left(1 - \frac{c_{12} c_{23} s_{13}}{s_{12} s_{23}}\right)^{4}}{c_{13}^{2} \left(s_{12} c_{23} + c_{12} s_{23} s_{13}\right)^{2}} \times (49) \\ \times \left(1 + \frac{m_{\text{atm}} s_{13}^{2}}{m_{\text{sol}} s_{12}^{2} c_{13}^{2}}\right)^{-1} e^{\frac{3\pi}{8} K_{1\tau}^{\min}},$$

that we have recast in a way to highlight that $m_1^{\min} \propto s_{23}^4$. If we now use the experimental values for θ_{13} , θ_{12} , m_{atm} , m_{sol} and η_B^{\exp} , we obtain a lower bound on m_1 depending just on θ_{23} . Despite the fourth power dependence on s_{23} , that would tend to make the lower bound more stringent at higher values of θ_{23} , the dependence on θ_{23} in $K_{1\tau}^{\min}$ is stronger and actually the lower bound gets more relaxed for increasing values of θ_{23} . For example, one finds for the 3σ extreme allowed θ_{23} values and for the best fit value:

$$\begin{aligned}
\theta_{23} &= 40.8^{\circ} \Rightarrow K_{1\tau}^{\min} \simeq 1.87, \ m_1 \gtrsim 5 \,\mathrm{meV}\,, \\
\theta_{23} &= 48.6^{\circ} \Rightarrow K_{1\tau}^{\min} \simeq 0.71, \ m_1 \gtrsim 3 \,\mathrm{meV}\,, \\
\theta_{23} &= 51.3^{\circ} \Rightarrow K_{1\tau}^{\min} \simeq 0.43, \ m_1 \gtrsim 2.5 \,\mathrm{meV}\,.
\end{aligned}$$
(50)

These results are in good agreement with the numerical results found in [10, 11], they just overestimate the lower bound by ~ 1 meV, a discrepancy that would be fully corrected if one would include the sub-dominant term $\propto m_1$ in the expression for $K_{1\tau}$ and then finding the lower bound on m_1 solving by iteration. However, the explicit expression we obtained well describes the dependence on θ_{23} in the case $V_L = I$.

We can also understand the dependence on δ . Since the condition $2\sigma - \delta = 2n\pi$ needs to be verified in a stringent way we can then rewrite $2(\sigma - \delta) = -\delta + 2n\pi$ both in the expression for $K_{1\tau}$ (see Eq. (39)) and in that one for $\varepsilon_{2\tau}$ (see Eq. (44)), obtaining

$$m_{1} \gtrsim m_{\text{atm}} \frac{32\pi}{3} \frac{\eta_{B}^{\text{exp}}}{0.96 \times 10^{-2}} \frac{v^{2}}{\alpha_{2}^{2} m_{c}^{2}} \left(\frac{m_{\text{atm}}}{m_{\star}}\right)^{1.2} \frac{c_{23}^{2.4} s_{12}^{4} s_{23}^{4}}{c_{13}^{2} |s_{12} c_{23} + c_{12} s_{23} s_{13} e^{i\delta}|^{4}} \times (51) \times \left|1 + \frac{m_{\text{atm}} s_{13}^{2}}{m_{\text{sol}} s_{12}^{2} c_{13}^{2}} e^{-i\delta}\right|^{-1} e^{\frac{3\pi}{8} K_{1\tau}^{\text{min}}(\delta)},$$

where

$$K_{1\tau}^{\min}(\delta) \equiv s_{23}^2 c_{12}^2 \frac{m_{\rm sol}}{m_{\star}} \frac{\left(\frac{m_{\rm atm} - m_{\rm sol} s_{12}^2}{m_{\rm sol} + m_1} \frac{s_{13}}{\tan \theta_{23} s_{12} c_{12}} - 1\right)^2}{\left|1 + \frac{m_{\rm atm}}{m_{\rm sol}} \frac{s_{13}^2}{c_{13}^2 s_{12}^2} e^{-i\delta}\right|}.$$
(52)

Notice that in this case the lower bound becomes very close to $m_{\rm sol}$ and we included a term proportional to m_1 . This implies that the lower bound now is not in an explicit form and has to be solved iteratively. Eq. (52) reproduces well the effect of δ in increasing $K_{1\tau}^{\rm min}(\delta)$ making the lower bound more stringent. This expression gives good results for $|\delta| < \pi/2$, for higher values the lower bound becomes close to $m_{\rm sol}$ and one has to use the full expression. Moreover, there are two critical values of δ , one below π and one higher, for which the lower bound becomes equal to the upper bound and the allowed m_1 range closes up. Therefore, between these two critical values there are no τ_A solutions and this well explains what observed in the scatter plots. Within this δ window, the lower bound on m_1 has to be calculated within the region of τ_B solutions.

6.1.2 au_B solutions

A more detailed discussion on τ_B solutions can be found in [10]. Here we just recall that for these solutions, since $m_1 \gg m_{\rm sol} \sim 10 \,\mathrm{meV}$, one can use the approximation $m_1 \simeq m_2$. In this case from the full expression of $K_{1\tau}$ one finds that in order for this to be not too large, one needs $\rho \simeq n \pi$. This immediately allows to understand why for τ_B solutions one necessarily has $m_{ee} \simeq m_1$. From Eq. (8) one can write explicitly

$$m_{ee} = \left| m_1 c_{12}^2 c_{13}^2 e^{2i\rho} + m_2 s_{12}^2 c_{13}^2 + m_3 s_{13}^2 e^{2i(\sigma-\delta)} \right| \,. \tag{53}$$

Therefore, for τ_B solutions one immediately finds

$$m_{ee} \simeq \left| m_1 \, c_{13}^2 + m_3 \, s_{13}^2 \, e^{2i(\sigma-\delta)} \right| \,, \tag{54}$$

showing that for τ_B solutions necessarily $m_{ee} \simeq m_1$ and more precisely one has $m_{ee} < m_1$ with $|m_{ee} - m_1| < 2 m_3 s_{13}^2$, quite a distinctive feature that can be regarded as a signature of τ_B solutions. Like for τ_A solutions, also for τ_B solutions there are both a lower bound and an upper bound on m_1 . They both depend on θ_{23} in a way that the interval gradually shrinks for increasing values of θ_{23} up to a maximum value of θ_{23} , well above the experimentally allowed range, where the interval closes up [10].

The range of allowed m_1 values, using the approximation $m_1 \simeq m_2 \gg m_{\rm sol}$, is approximately determined by imposing $\eta_B^{\rm lep}\Big|_{V_L=I} (m_1 \gg m_{\rm sol}) = \eta_B^{\rm exp}$ where

$$\begin{split} \eta_B^{\text{lep,max}} \Big|_{V_L = I} \left(m_1 \simeq m_2 \gg m_{\text{sol}} \right) &\simeq 0.96 \times 10^{-2} \frac{3}{16 \pi} \frac{\alpha_2^2 m_c^2}{v^2} \times \\ &\times \frac{m_1}{m_3} \frac{s_{23}^2 c_{23}^2 \left(1 - \frac{m_1}{m_3} c_{13}^2\right)^2 / (s_{23}^2 + \frac{m_1}{m_3} c_{23}^2 c_{13}^2)^2}{(s_{23}^2 c_{23}^2 (1 - \frac{m_1}{m_3} c_{13}^2)^2 + s_{23}^2 + \frac{m_1}{m_3} c_{23}^2 c_{13}^2)} \times \\ &\times \kappa (K_{2\tau}^{\min}) e^{\frac{3\pi}{8} K_{1\tau}^{\min}} , \end{split}$$
(55)

with

$$K_{1\tau}^{\min} = s_{13}^2 c_{13}^2 c_{23}^2 \frac{(m_3 - m_1)^2}{m_\star (m_1 + m_3 s_{13}^2)} \quad \text{and} \quad K_{2\tau}^{\min} = \frac{m_3}{m_\star} \frac{s_{23}^2 c_{23}^2 (1 - \frac{m_1}{m_3} c_{13}^2)^2}{\left(s_{23}^2 + \frac{m_1}{m_3} c_{23}^2\right)^2} \,. \tag{56}$$

Notice that the asymmetry is maximised for $\rho \simeq n \pi$, $\delta \simeq m \pi$ and $\sigma \simeq -\pi/8 + k \pi$ (with n, m, k integers). Imposing $\eta_B^{\text{lep,max}} \Big|_{V_L = I} (m_1 \simeq m_2 \gg m_{\text{sol}}) \ge n_B^{\text{exp}}$ one can find a range of allowed values for m_1 as a function of θ_{23} . For example, for the 3σ extreme allowed θ_{23} values and for the best fit value the following ranges, one finds:

$$\begin{aligned} \theta_{23} &= 40.8^{\circ} \Rightarrow 35 \,\mathrm{meV} \lesssim m_1 \lesssim 70 \,\mathrm{meV} \,, \\ \theta_{23} &= 48.6^{\circ} \Rightarrow 41 \,\mathrm{meV} \lesssim m_1 \lesssim 65 \,\mathrm{meV} \,, \\ \theta_{23} &= 51.3^{\circ} \Rightarrow 42 \,\mathrm{meV} \lesssim m_1 \lesssim 62 \,\mathrm{meV} \,. \end{aligned}$$

$$(57)$$

6.2 $I \leq V_L \leq V_{CKM}$

The account of a small mismatch between neutrino Dirac mass matrix and charged lepton mass matrix comparable to the same mismatch observed in the quark sector between up-quark and down-quark mass matrices, is encoded by the expressions (21)–(28) and was studied in detail in [11]. Here we want to specialise some of the analytical considerations made in [11] to the lower bound on the absolute neutrino mass scale.

The tauon flavoured asymmetry $\varepsilon_{2\tau}$ gets slightly corrected by turning on small mixing angles in V_L . The same it is true for $K_{2\tau}$ and consequently the wash-out factor $\kappa(K_{2\tau})$. The quantity that is very sensitive to a small deviation of V_L from the identity is the N_1 wash-out factor since this is an exponential and the argument is proportional to $K_{1\tau}$. As one can see from Eq. (40), for $V_L = I$ this is proportional to the square of the difference of two quantities both close to unity. This difference is sensitive to θ_{23} and, in particular, for values close to the lower edge of the experimental 3σ range, there is no cancellation and one has $K_{1\tau} \simeq 2$ (see Eq. 57)) so that the wash-out suppression is quite large. However, when $V_L \simeq V_{CKM}$, then new terms enter the expression for $K_{1\tau}$ and one can have $K_{1\tau}^{\min} \ll 1$ in the Eq. (49) independently of θ_{23} . Let us see this result explicitly. From Eqs. (11), (19) and (28), one can derive the expression [11]

$$K_{1\tau} \simeq \frac{1}{m_{\star}} \left(\frac{|\widetilde{m}_{\nu 13}|^2}{|\widetilde{m}_{\nu 11}|} |V_{L33}|^2 + 2 \frac{V_{L23} V_{L33}^{\star}}{|\widetilde{m}_{\nu 11}|} \operatorname{Re}\left[\widetilde{m}_{\nu 12}^{\star} \widetilde{m}_{\nu 13}\right] + |V_{L23}|^2 \frac{|\widetilde{m}_{\nu 13}|^2}{|\widetilde{m}_{\nu 11}|} \right).$$
(58)

The first term is the dominant one and if we choose $\theta_{13}^L = \theta_{23}^L = 0$ the others vanish exactly. From the definition $\tilde{m}_{\nu} = V_L m_{\nu} V_L^T$ and from the parameterisation of V_L , Eq. (10), we arrive to the following expression for $K_{1\tau}^{\min}$

$$K_{1\tau} \gtrsim K_{1\tau}^{\min}(\theta_{12}^L) \equiv \frac{m_{\rm sol}}{m_{\star}} \frac{\left[s_{23}^2 c_{12}^2 \left(\frac{m_{\rm atm} - m_{\rm sol} s_{12}^2}{m_{\rm sol}} \frac{s_{13}}{\tan \theta_{23} s_{12} c_{12}} - 1\right) e^{i\sigma_L} + \frac{1}{2} \sin 2\theta_{23} \sin \theta_{12}^L \frac{m_{\rm atm}}{m_{\rm sol}}\right]^2}{1 + \frac{m_{\rm atm}}{m_{\rm sol}} \frac{s_{13}^2}{c_{13}^2 s_{12}^2}}$$
(59)

This expression clearly shows that for $\sigma_L \simeq (2n+1) \pi$ one can have a cancellation for any value of θ_{23} for a proper value of θ_{12}^L . In this way the wash-out from N_1 inverse processes can always be suppressed.

This is the dominant effect of accounting for $V_L \simeq V_{CKM}$ and that makes in a way that one can always find solutions with negligible lightest RH neutrino wash-out. In this way the dependence of the m_1 lower bound on θ_{23} coming from $K_{1\tau}^{\min}$ disappears and one is left only with the dependence from $\varepsilon_{2\tau} \propto s_{23}^{-4}$ so that the lower bound now gets relaxed for decreasing values of θ_{23} and the numerical values for the lower bound reported in Eq. (57) relax into

$$\begin{aligned} \theta_{23} &= 40.8^{\circ} \Rightarrow m_1 \gtrsim 0.6 \,\mathrm{meV}\,, \end{aligned} \tag{60} \\ \theta_{23} &= 48.6^{\circ} \Rightarrow m_1 \gtrsim 1.3 \,\mathrm{meV}\,, \\ \theta_{23} &= 51.3^{\circ} \Rightarrow m_1 \gtrsim 1.5 \,\mathrm{meV}\,, \end{aligned}$$

very well reproducing the numerical results. There is also some relaxation of about 10 meV of the lower bound on m_1 for τ_B solutions, that however we do not discuss.

7 Final remarks

The SO(10)-inspired leptogenesis scenario is a remarkable example of how also high energy scale leptogenesis models are testable when a proper reduction of the number of independent parameters is realised imposing additional conditions. The latest results from neutrino oscillation experiments have started favouring a region in the plane δ and θ_{23} that allows to establish a very interesting connection between the absolute neutrino mass scale and mixing parameters. We have seen that essentially for the large values of θ_{23} , now favoured by neutrino oscillation experiments, there are two well distinguished allowed regions: one at low values and one at high values of m_1 . If current best fit values will be confirmed by next generation of long baseline experiments, DUNE and T2HK, confirming moreover discovery of CP violation, then SO(10)-inspired leptogenesis would favour $m_1 \gtrsim 34 \,\mathrm{meV}$ and $m_{ee} \gtrsim 31 \,\mathrm{meV}$, implying that absolute neutrino mass scale experiments should either find a signal during next years, both from cosmology and from neutrinoless double beta decay experiments with $m_{ee} \simeq m_1$, or place a severe constraint $\alpha_2 \gtrsim 5$. It is of course particularly exciting that, despite neutrino masses are normally ordered, neutrinoless double beta decays should be observed, implying a discovery of lepton number violation. On the other hand, if in the end the value of δ should lie in the fourth quadrant, rather than in the third one, and θ_{23} will be confirmed in the second octant, the range of allowed values of m_1 within SO(10)-inspired leptogenesis would be approximately (2-10) meV, still partly testable by cosmological observations if current tensions in the ΛCDM model are solved and a sensitivity to a departure from the hierarchical limit in the sum of the neutrino masses at the level of the value of m_1 can be reached. We are then entering an exciting experimental phase when low energy neutrino experiments are effectively testing an attractive scenario for the origin of the matter-antimatter asymmetry of the universe that emerges within a class of models typically realised within grand-unified theories: it is certainly a timely opportunity for SO(10)-inspired leptogenesis.

Acknowledgments

PDB acknowledges financial support from the STFC Consolidated Grant L000296/1. RS is supported by a Newton International Fellowship (NF 171202) from Royal Society (UK)

and SERB (India). This project has received funding/support from the European Union Horizon 2020 research and innovation programme under the Marie Skłodowska-Curie grant agreements number 690575 and 674896.

References

- P. Minkowski, μ → eγ At A Rate Of One Out Of 1-Billion Muon Decays?, Phys. Lett. B 67 (1977) 421; T. Yanagida, Horizontal gauge symmetry and masses of neutrinos, Conf. Proc. C 7902131 (1979) 95. Proceedings of the Workshop on Unified Theory and Baryon Number of the Universe, eds. O. Sawada and A. Sugamoto (KEK, 1979) p.95; P. Ramond, Invited talk given at Conference: C79-02-25 (Feb 1979) p.265-280, CALT-68-709, The Family Group in Grand Unified Theories, hep-ph/9809459; M. Gell-Mann, P. Ramond and R. Slansky, in Supergravity, eds. P. van Niewwenhuizen and D. Freedman (North Holland, Amsterdam, 1979) Conf.Proc. C790927 p.315, PRINT-80-0576; R. Barbieri, D. V. Nanopoulos, G. Morchio and F. Strocchi, Neutrino Masses in Grand Unified Theories, Phys. Lett. 90B (1980) 91. R. N. Mohapatra and G. Senjanovic, Neutrino Mass and Spontaneous Parity Nonconservation, Phys. Rev. Lett. 44 (1980) 912.
- M. Fukugita and T. Yanagida, *Baryogenesis Without Grand Unification*, Phys. Lett. B 174 (1986) 45.
- [3] S. Davidson and A. Ibarra, A Lower bound on the right-handed neutrino mass from leptogenesis, Phys. Lett. B 535 (2002) 25 [hep-ph/0202239].
- [4] W. Buchmuller, P. Di Bari and M. Plumacher, Cosmic microwave background, matter - antimatter asymmetry and neutrino masses, Nucl. Phys. B 643 (2002) 367 Erratum: [Nucl. Phys. B 793 (2008) 362] [hep-ph/0205349].
- [5] S. Blanchet and P. Di Bari, Flavor effects on leptogenesis predictions, JCAP 0703 (2007) 018 [hep-ph/0607330].
- [6] A. Y. Smirnov, Seesaw enhancement of lepton mixing, Phys. Rev. D 48 (1993) 3264 [hep-ph/9304205]; W. Buchmuller and M. Plumacher, Baryon asymmetry and neutrino mixing, Phys. Lett. B 389 (1996) 73 [hep-ph/9608308]; E. Nezri and J. Orloff, Neutrino oscillations versus leptogenesis in SO(10) models, JHEP 0304 (2003) 020 [hep-ph/0004227]; F. Buccella, D. Falcone and F. Tramontano, Baryogenesis via leptogenesis in SO(10) models, Phys. Lett. B 524 (2002)

241 [hep-ph/0108172]; G. C. Branco, R. Gonzalez Felipe, F. R. Joaquim and M. N. Rebelo, *Leptogenesis, CP violation and neutrino data: What can we learn?*, Nucl. Phys. B **640** (2002) 202 [hep-ph/0202030]; E. K. Akhmedov, M. Frigerio and A. Y. Smirnov, *Probing the seesaw mechanism with neutrino data and leptogenesis*, JHEP **0309** (2003) 021 [hep-ph/0305322].

- [7] P. Di Bari, Seesaw geometry and leptogenesis, Nucl. Phys. B 727 (2005) 318 [hep-ph/0502082].
- [8] P. Di Bari and A. Riotto, Successful type I Leptogenesis with SO(10)-inspired mass relations, Phys. Lett. B 671 (2009) 462 [arXiv:0809.2285 [hep-ph]].
- [9] P. Di Bari and A. Riotto, Testing SO(10)-inspired leptogenesis with low energy neutrino experiments, JCAP 1104 (2011) 037 [arXiv:1012.2343 [hep-ph]].
- [10] P. Di Bari, L. Marzola and M. Re Fiorentin, *Decrypting SO*(10)-inspired leptogenesis, Nucl. Phys. B 893 (2015) 122 [arXiv:1411.5478 [hep-ph]].
- [11] P. Di Bari and M. Re Fiorentin, A full analytic solution of SO(10)-inspired leptogenesis, JHEP 1710 (2017) 029 [arXiv:1705.01935 [hep-ph]].
- [12] I. Esteban, M. C. Gonzalez-Garcia, A. Hernandez-Cabezudo, M. Maltoni and T. Schwetz, Global analysis of three-flavour neutrino oscillations: synergies and tensions in the determination of θ₂₃, δ_{CP}, and the mass ordering, JHEP **1901** (2019) 106. [arXiv:1811.05487 [hep-ph]]. NuFIT 4.1 (2019), www.nu-fit.org.
- [13] S. Roy Choudhury and S. Hannestad, Updated results on neutrino mass and mass hierarchy from cosmology with Planck 2018 likelihoods, arXiv:1907.12598 [astro-ph.CO].
- [14] A. Gando *et al.* [KamLAND-Zen Collaboration], Phys. Rev. Lett. **117** (2016) no.8, 082503 Addendum: [Phys. Rev. Lett. **117** (2016) no.10, 109903] [arXiv:1605.02889 [hep-ex]].
- [15] H. Fusaoka and Y. Koide, Updated estimate of running quark masses, Phys. Rev. D 57 (1998), 3986-4001 [arXiv:hep-ph/9712201 [hep-ph]].
- [16] F. Buccella, D. Falcone, C. S. Fong, E. Nardi and G. Ricciardi, Squeezing out predictions with leptogenesis from SO(10), Phys. Rev. D 86 (2012) 035012 [arXiv:1203.0829 [hep-ph]].

- [17] H. Georgi, AIP Conf. Proc. 23 (1975) 575; H. Fritzsch and P. Minkowski, Annals Phys. 93 (1975) 193; R. Slansky, Group Theory for Unified Model Building, Phys. Rept. 79 (1981) 1; G. G. Ross, Grand Unified Theories, Reading, Usa: Benjamin/cummings (1984) 497 P. (Frontiers In Physics, 60); G. Senjanovic, SO(10): A Theory of fermion masses and mixings, hep-ph/0612312.
- [18] P. Di Bari and S. F. King, Successful N₂ leptogenesis with flavour coupling effects in realistic unified models, JCAP 1510 (2015) no.10, 008 [arXiv:1507.06431]; F. J. de Anda, S. F. King and E. Perdomo, SO(10) × S₄ grand unified theory of flavour and leptogenesis, JHEP 1712 (2017) 075 Erratum: [JHEP 1904 (2019) 069] [arXiv:1710.03229 [hep-ph]].
- [19] For a recent discussion on realistic fits see K. Babu, B. Bajc and S. Saad, *Resurrecting Minimal Yukawa Sector of SUSY SO(10)*, JHEP **10** (2018), 135 [arXiv:1805.10631 [hep-ph]].
- [20] E. Bertuzzo, P. Di Bari and L. Marzola, The problem of the initial conditions in flavoured leptogenesis and the tauon N₂-dominated scenario, Nucl. Phys. B 849 (2011) 521 [arXiv:1007.1641 [hep-ph]].
- [21] P. Di Bari and L. Marzola, SO(10)-inspired solution to the problem of the initial conditions in leptogenesis, Nucl. Phys. B 877 (2013) 719 [arXiv:1308.1107 [hep-ph]].
- [22] M. Chianese and P. Di Bari, Strong thermal SO(10)-inspired leptogenesis in the light of recent results from long-baseline neutrino experiments, JHEP 1805 (2018) 073 [arXiv:1802.07690 [hep-ph]].
- [23] A. Dueck and W. Rodejohann, JHEP 09 (2013), 024 doi:10.1007/JHEP09(2013)024
 [arXiv:1306.4468 [hep-ph]].
- [24] P. Di Bari, S. King and M. Re Fiorentin, Strong thermal leptogenesis and the absolute neutrino mass scale, JCAP 1403 (2014) 050 [arXiv:1401.6185 [hep-ph]].
- [25] O. Vives, Flavor dependence of CP asymmetries and thermal leptogenesis with strong right-handed neutrino mass hierarchy, Phys. Rev. D 73 (2006) 073006 [hep-ph/0512160].
- [26] S. Blanchet and P. Di Bari, New aspects of leptogenesis bounds, Nucl. Phys. B 807 (2009) 155 [arXiv:0807.0743 [hep-ph]].

- [27] S. Antusch, P. Di Bari, D. A. Jones and S. F. King, A fuller flavour treatment of N₂-dominated leptogenesis, Nucl. Phys. B 856 (2012) 180 [arXiv:1003.5132 [hep-ph]].
- [28] S. Blanchet, P. Di Bari, D. A. Jones and L. Marzola, Leptogenesis with heavy neutrino flavours: from density matrix to Boltzmann equations, JCAP 1301 (2013) 041 [arXiv:1112.4528 [hep-ph]].
- [29] A. Abada, S. Davidson, F. -X. Josse-Michaux, M. Losada and A. Riotto, *Flavor issues in leptogenesis*, JCAP 0604 (2006) 004; E. Nardi, Y. Nir, E. Roulet and J. Racker, *The Importance of flavor in leptogenesis*, JHEP 0601 (2006) 164.
- [30] P. Di Bari and S. F. King, Successful N₂ leptogenesis with flavour coupling effects in realistic unified models," JCAP 10 (2015), 008 [arXiv:1507.06431 [hep-ph]].
- [31] P. Di Bari and M. Re Fiorentin, Supersymmetric SO(10)-inspired leptogenesis and a new N₂-dominated scenario, JCAP 1603 (2016) 039 [arXiv:1512.06739 [hep-ph]].
- [32] L. Covi, E. Roulet and F. Vissani, CP violating decays in leptogenesis scenarios, Phys. Lett. B 384 (1996) 169 [hep-ph/9605319].
- [33] S. Blanchet and P. Di Bari, Flavor effects on leptogenesis predictions, JCAP 0703 (2007) 018 [hep-ph/0607330].
- [34] Y. Akrami et al. [Planck Collaboration], Planck 2018 results. I. Overview and the cosmological legacy of Planck, arXiv:1807.06205 [astro-ph.CO];
- [35] K. Ueshima, *Neutrinoless double beta decay in KamLAND-Zen*, talk at 'Three neutrinos and beyond', ICISE, Quy Nhon, August 2019.
- [36] M. Lattanzi and M. Gerbino, Status of neutrino properties and future prospects
 Cosmological and astrophysical constraints, Front. in Phys. 5 (2018), 70
 [arXiv:1712.07109 [astro-ph.CO]].
- [37] P. Ballett, S. F. King, S. Pascoli, N. W. Prouse and T. Wang, Sensitivities and synergies of DUNE and T2HK, Phys. Rev. D 96 (2017) no.3, 033003 [arXiv:1612.07275 [hep-ph]].
- [38] F. Capozzi, E. Di Valentino, E. Lisi, A. Marrone, A. Melchiorri and A. Palazzo, Addendum to: Global constraints on absolute neutrino masses and their ordering, arXiv:2003.08511 [hep-ph].

- [39] S. Antusch, P. Di Bari, D. Jones and S. King, Leptogenesis in the Two Right-Handed Neutrino Model Revisited, Phys. Rev. D 86 (2012), 023516 [arXiv:1107.6002 [hep-ph]].
- [40] R. Samanta and M. Sen, Flavoured leptogenesis and $CP^{\mu\tau}$ symmetry, JHEP **01** (2020), 193 [arXiv:1908.08126 [hep-ph]].