Response-adaptive randomization in clinical trials: from myths to practical considerations

David S. Robertson¹, Kim May Lee¹, Boryana C. López-Kolkovska¹, and Sofía S. Villar ^{*1}

¹MRC Biostatistics Unit, University of Cambridge, Cambridge, UK

Abstract

Response-adaptive randomization (RAR) is part of a wider class of data-dependent sampling algorithms, for which clinical trials are used as a motivating application. In that context, patient allocation to treatments is determined by randomization probabilities that are altered based on the accrued response data in order to achieve experimental goals. RAR has received abundant theoretical attention from the biostatistical literature since the 1930's and has been the subject of numerous debates. In the last decade, it has received renewed consideration from the applied and methodological communities, driven by successful practical examples and its widespread use in machine learning. Papers on the subject can give different views on its usefulness, and reconciling these may be difficult. This work aims to address this gap by providing a unified, broad and upto-date review of methodological and practical issues to consider when debating the use of RAR in clinical trials.

Keywords: Adaptive randomization; ethics; patient allocation; sample size imbalance, time trends, type I error control.

1 Introduction

Randomization to allocate patients to treatments is a defining element of a well-conducted study, ensuring comparability of treatment groups, mitigating selection bias, and providing the basis for statistical inference (Rosenberger and Lachin, 2016). In clinical trials, a fixed randomization scheme which does not change with patient responses is still the most traditional patient allocation procedure in use. Alternatively, randomization probabilities can be *adapted* during the trial based on the accrued

^{*}Address correspondence to Sofía S. Villar, MRC Biostatistics Unit, University of Cambridge, IPH Forvie Site, Robinson Way, Cambridge CB2 0SR, UK; E-mail: sofia.villar@mrc-bsu.cam.ac.uk

data on responses, with the aim of achieving experimental objectives while ideally preserving inferential validity. Examples of such objectives include increasing the power of a specific treatment comparison and assigning more patients to an effective treatment during the trial. These can be achieved with a response-adaptive randomization (RAR) procedure.

Few topics in the biostatistical literature have received as much attention as RAR (also known as outcome-adaptive randomization). RAR has been a fertile area of methodological research, as can be seen in the reference section of this paper. Despite this, the uptake of RAR in clinical trial practice remains disproportionately low in comparison with the theoretical attention it has received, and it remains a subject of active debate within the biostatistics community. This discussion around its value in clinical trials has continued since first proposed by Thompson (1933), see for example the points raised by Armitage (1985) that remain current 35 years later. Such discussion seems to be especially revisited during health care crises such as the Ebola outbreak (Brittain and Proschan, 2016; Berry, 2016) or the COVID-19 pandemic (Proschan and Evans, 2020; Angus, 2020a; Magaret, 2020; Villar et al., 2020).

This continued conversation has been enriching, but is often presented in papers geared towards arguing either in favor or against its use in clinical trials, which may be perceived as contradictory. Another complicating factor is that many different classes of RAR procedures have been proposed, which makes it challenging to draw conclusions about the disadvantages or advantages of RAR as a whole. Examples of possibly conflicting views are given below.

If you are planning a randomized comparative clinical trial and someone proposes that you use outcome adaptive randomization [RAR], Just Say No. (Thall, 2020)

... optimal response-adaptive randomization designs allow implementation of complex optimal allocations in multiple-objective clinical trials and provide valid tools to inference in the end of the trial. In many instances they prove superior over traditional balanced randomization designs in terms of both statistical efficiency and ethical criteria. (Rosenberger et al., 2012)

Response adaptive randomization [RAR] is a noble attempt to increase the likelihood that patients receive better performing treatments, but it causes numerous problems that more than offset any potential benefits. We discourage the use of RAR in clinical trials. (Proschan and Evans, 2020)

The above examples combined with the difficulty of providing a general perspective on RAR could help explain why its use remains rare and debated in clinical trials practice.

In parallel and in stark contrast to this discussion, in machine learning applications the uptake and popularity of Bayesian RAR (BRAR) ideas (also known as Thompson sampling) has been incredibly high (Auer et al., 2002; Bubeck and Cesa-Bianchi, 2012; Kaufmann and Garivier, 2017; Kaibel and Biemann, 2019; Lattimore and Szepesvári, 2019). Their use in practice has been associated with substantial gains in system performances. Meanwhile, in the clinical trial community, a crucial and relatively recent development has been the incorporation of BRAR in some well-known biomarker led trials such as I-SPY 2 (Rugo et al., 2016; Park et al., 2016) or BATTLE (Kim et al., 2011). The goal of these trials was to learn which subgroups (if any) benefit from a therapy and to change the randomization to favor patient allocation in that direction. These trials have set a precedent that practically and logistically the use of RAR is feasible (at least in areas such as oncology), and have set expectations which, contrary to what the ECMO trials did in the 1980s (see the Section 2), are driving investigators towards the use of RAR in some contexts. Both in the machine learning literature and in the trials cited above, the BRAR methodology used in these applications is a subclass of the larger family of RAR methods. Not surprisingly, much of the recent general criticisms and praise for RAR in clinical trials has been driven by arguments that apply to this particular subclass, but may well not be as relevant for other RAR procedures (or even different BRAR algorithms).

After an extensive review of the literature, we recognized the need for a broad and updated discussion on both the merits and disadvantages of RAR. Such a perspective could help give a framework to navigate the literature and make better informed decisions on the use of RAR for a specific experiment. As well, for those working on RAR methodology, it could help contextualize their work within the debate and hence drive research efforts towards areas that are perhaps underdeveloped. An up to date review is also needed because some of these (mostly negative) positions on RAR persist, despite recent methodological developments over the past 10 years directly addressing past criticisms. We compare and discuss recently proposed RAR procedures and use a new simulation study (in Section 3.1) to illustrate how a broad look may affect conclusions and that certain viewpoints may tell only part of the story.

This paper does not intend to convey a position either in favor or against the use of RAR, but it may, at certain points, emphasize the less commonly known arguments as a way to aim for a more balanced perspective. We hope to make the case for careful thinking about delivering experimental goals through the appropriate use of trial adaptations including (but not limited to) RAR. This paper contributes to the current discussion by providing concrete recommendations for both theory and practice. We believe this work is also timely to support those considering RAR for clinical trials in the context of infectious diseases such as the current COVID-19 pandemic, given the recent opposing views in the literature (Proschan and Evans, 2020; Villar et al., 2020; Magaret, 2020).

We end this section by providing some general notation, basic concepts and metrics to assess

RAR. We give a historical overview of RAR (Section 2) including a summary of classification criteria of different procedures (Section 2.3). We subsequently discuss some key established views about RAR (Section 3). Finally, we give recommendations and the 'lessons learned' from reviewing the literature in Section 4.

1.1 Some notation and basic concepts

We first introduce some basic notation necessary for a rigorous presentation of the debate and work reviewed by this paper. Our focus is on clinical trials in which multiple experimental treatments (labeled $1, \ldots, K$ with $K \ge 1$) are compared against a control or standard of care treatment (labeled 0) in a sample of n patients. The total number of treatments K and patients n is assumed to be fixed and known in advance. The fixed n assumption could be relaxed if early stopping is considered, but for the purposes of this paper we consider early stopping as a distinct type of adaptation. When treatment $k \in \{0, 1, \ldots, K\}$ is assigned to patient i (for $i \in \{1, \ldots, n\}$), this generates a response $Y_{k,i}$, which is a random variable representing the primary outcome measure of the clinical trial.

We let $a_{k,i}$ be a binary indicator variable denoting the observed treatment allocation for patient i, with $a_{k,i} = 1$ if patient i is allocated to treatment k and 0 otherwise. Each patient is allocated to one treatment only, and hence $\sum_{k=0}^{K} a_{k,i} = 1$. Typically patients enter the trial and are treated sequentially, either individually or in groups. In most of the RAR literature, patients are assumed to be randomized and treated one after another, with each patient's outcome becoming available before the next patient needs to be treated. This assumption can be relaxed so that patients are randomized in groups, as well as incorporating delayed patient outcomes (e.g. for time to event data).

We assume that $Y_{k,i}$ depends on a treatment-specific parameter of interest θ_k . Typically, the primary outcome will also depend on patient characteristics generally referred to as covariates. For notational convenience, we let Y_i denote the outcome of patient *i* that is actually observed in the trial. We assume a parametric model for the primary outcome, ignoring nuisance parameters and other parameters that are of secondary interest for the final analysis. For example, one could have a Bernoulli model for binary responses, where $\theta_k = p_k$ (the probability of a successful outcome for a patient on treatment *k*):

$$Pr(Y_{k,i} = y \mid a_{k,i} = 1) = p_k^y (1 - p_k)^{(1-y)} \quad y = 0, 1$$
(1)

Other examples include a normal or exponential model for continuous outcome variables.

As a general way to represent treatment allocation rules, we let $\pi_{k,i} = P(a_{k,i} = 1)$ denote the

probability that patient *i* is allocated treatment *k*. Note that we require $\sum_{k=0}^{K} \pi_{k,i} = 1$ and $\pi_{k,i} > 0 \forall i$ (i.e., our definition excludes non-randomized response-adaptive methods like the Gittins Index (Villar et al., 2015a)). Traditional (fixed) randomization has $\pi_{k,i} = c_k$ for all *i*, where $c_k = 1/(K+1)$ for all *k* when implementing equal randomization (ER). Finally, we let N_k denote the total number of patients that are allocated to treatment *k* by the end of the trial. In general, $N_k = \sum_{i=0}^n a_{k,i}$ is a random variable, with the constraint $\sum_{k=0}^{K} N_k = n$.

In a RAR procedure, the allocation probabilities that define the sampling strategy are adapted based on the past treatment allocations and response data. More formally, let $\mathbf{a}_i = (a_{0,i}, a_{1,i}, \ldots, a_{K,i})$ denote the allocation vector for patient *i*. We also let $\mathbf{a}^{(j)} = \{\mathbf{a}_1, \ldots, \mathbf{a}_j\}$ and $\mathbf{y}^{(j)} = \{y_1, \ldots, y_j\}$ denote the sequence of allocations and responses observed for the first *j* patients (where both $\mathbf{a}^{(0)}$ and $\mathbf{y}^{(0)}$ are defined as the empty set). RAR defines the allocation probability $\pi_{k,i}$ conditional on $\mathbf{a}^{(i-1)}$ and $\mathbf{y}^{(i-1)}$, i.e.

$$\pi_{k,i} = Pr\left(a_{k,i} = 1 \,|\, \boldsymbol{a}^{(i-1)}, \boldsymbol{y}^{(i-1)}\right).$$
(2)

This framework is flexible enough to allow for the RAR procedure to depend on covariates. Letting $\mathbf{x}^{(j)} = \{\mathbf{x}_1, \ldots, \mathbf{x}_j\}$ be a vector of observed covariates, we can define a covariate-adjusted responseadaptive (CARA) procedure by letting $\pi_{k,i} = Pr(a_{k,i} = 1 | \mathbf{a}^{(i-1)}, \mathbf{y}^{(i-1)}, \mathbf{x}^{(i)})$. With the increasing interest in "precision medicine", the role of covariates is crucial in developing targeted therapies for patient subgroups. More generally, covariates (prognostic factors) are important in clinical trials if they interact with treatments. Given that many of the issues we subsequently discuss for RAR are relevant to some degree to CARA, and a comprehensive discussion of CARA would make this current paper too broad, we focus our review on RAR procedures. For discussion on the use of covariates in randomization, we refer the reader to the review paper by Rosenberger and Sverdlov (2008), more recent methodological papers by Atkinson and Pronzato (2011); Antognini and Zagoraiou (2011, 2012); Metelkina (2017) and the book by Sverdlov (2016). Another useful reference is Zagoraiou (2017), which discusses how to choose a covariate-adaptive randomization procedure in practice.

A final concept we introduce is that of hypothesis testing. We focus on the case where there is a global null hypothesis $\mathcal{H}_0: \theta_k = \theta_0 \forall k$ versus one-sided alternatives $\mathcal{H}_{1,k}: \theta_k > \theta_0$ for some k (assuming a larger value of θ_k represents a desirable outcome). At the end of the trial, a test statistic will be computed based on the observed data, denoted $T_n = t(\boldsymbol{a}^{(n)}, \boldsymbol{y}^{(n)})$. An example in the binary response case is the maximum likelihood estimator (MLE) of the success rate on treatment $k: \hat{p}_k := \frac{\sum_{i=1}^n a_{i,k} y_{i,k}}{\sum_{i=1}^n a_{i,k}}$. The specific form of the test statistic depends on the outcome model and the hypothesis of interest. As an example (which we will return to later), in the binary response case with two treatments, one

could use a Z-test based on the MLE of the success rates:

$$Z_n = \frac{\hat{p}_1 - \hat{p}_0}{\sqrt{p_0(1 - p_0)/N_0 + p_1(1 - p_1)/N_1}}$$
(3)

1.2 Assessing the performance of RAR procedures

We now review some metrics for evaluating RAR procedures. In the literature, many ways of assessing RAR exist, with most metrics focusing on a specific goal, typically an inferential one (at least in the clinical trial setting). As well, terms such as 'power' and 'patient benefit' can have very different meanings depending on the trial context and goals. Here, rather than providing an exhaustive list of all possible metrics for comparing variants of RAR, we present some of the most relevant ones in three categories: *inferential, estimation* and *patient benefit* metrics. In Section 4, we give some recommendations in an attempt to provide a basis for evaluating RAR systematically.

Inferential metrics: type I errors and power

We start with frequentist inferential (error) measures. For confirmatory trials, the control of type I errors is especially important from a regulatory perspective. A type I error is defined as falsely rejecting a null hypothesis \mathcal{H}_0 . For a trial with a single null hypothesis $\mathcal{H}_0: \theta = \theta_0$, the type I error rate is then defined as $\alpha = Pr$ (rejecting $\mathcal{H}_0 | \theta = \theta_0$), and for confirmatory trials this is controlled below some fixed level (typically 0.05 or 0.025). When there are multiple null hypotheses, various generalizations can be considered, the most common being the familywise error rate, which is the probability of making at least one type I error. This reflects the inherent multiplicity problem and type I error inflation that can occur if multiple hypotheses are tested without adjustment.

In contrast, a type II error is failing to reject \mathcal{H}_0 when it is in fact false. For a trial with a single null hypothesis \mathcal{H}_0 and corresponding point alternative hypothesis $\mathcal{H}_1 : \theta = \theta_1$, the power of the trial can be defined as $1 - \beta = Pr$ (rejecting $\mathcal{H}_0 | \theta = \theta_1$). However, when there are multiple hypotheses (i.e. when we move from the two-arm to the multi-arm setting with K > 1), the 'power' of the trial can have various definitions. For instance, marginal power, disjunctive power and conjunctive power are all used as definitions of 'power' (Vickerstaff et al., 2019). However, a RAR procedure can have a high power according to one definition but not according to another. Moving away from these definitions, some authors define power as the probability of satisfying a criterion that reflects the goal of the trial. For example, power could be defined as the probability of selecting the best experimental treatment at the end of the trial, or as a Bayesian concept such as posterior predictive power.

Estimation metrics

Additionally, there are metrics related to estimation after a trial. One key consideration (particularly for adaptive designs, see Robertson et al. (2021)) is bias, which is defined as a systematic tendency for the estimate of the treatment effect to deviate from its true value. More formally, the mean bias of an estimator $\hat{\theta}_k$ for θ_k is defined as $E(\hat{\theta}_k) - \theta_k$. An estimator may be biased due to the trial adaptations affecting its sampling distribution, or due to heterogeneity in the observed data (i.e. where the data does not come from the same underlying distribution). One example is the presence of time trends, which we return to in Section 3.4. Apart from bias, another important consideration is the variance $V(\hat{\theta}_k)$ or mean-squared error of an estimator $E[(\hat{\theta}_k - \theta_k)^2]$, reflecting the classical biasvariance trade-off. Although precision of the estimates is less often reported in the literature, this can be compared using estimation efficiency measures, see for example Flournoy et al. (2013); Sverdlov and Rosenberger (2013a).

Patient benefit metrics

Last but not least, different metrics to reflect the "ethical" or patient benefit properties of RAR designs have been considered. These metrics are usually less frequently reported than the inferential and estimation ones, which is somewhat counter-intuitive given that a common motivation to use RAR is to more effectively treat patients in a trial. Nevertheless, this lack of reporting them is consistent with inferential and estimation goals being considered paramount. Some examples of patient benefit metrics include:

- The number of treatment successes (for binary outcomes) or the total response (for continuous outcomes) in the trial: $\sum_{i=1}^{n} Y_i$. When averaged over simulation replicates for binary outcomes, this is referred to as the expected number of successes (ENS). Alternatively, for binary outcomes some authors focus on the number of treatment failures $\sum_{i=1}^{n} (1 Y_i)$ and report the expected number of failures (ENF).
- The proportion of patients allocated to the best arm: $p^* = \sum_{i=1}^n 1\{a_{i,k^*} = 1\}/n$, where $k^* = \arg\max_k \theta_k$.
- Metrics focusing on the level of imbalance in the number of patients in each treatment arm at the end of the trial. The metric p^* is one example, see Section 3.1 for others.

Typically the above *patient benefit* properties refer to patients within the trial only, but these metrics could also include patients outside the trial (who could potentially benefit from the trial's results). However, the corresponding inferential properties of the design (such as power) would then also have

to take into account *future* patients. We return to this issue of patient horizon in Section 3.6.

A final metric to be reported is the total sample size of the trial. Typically, this is defined as the minimum number of patients required to achieve a target power (given type I error constraints) under some pre-specified point alternative hypothesis. This is clearly closely linked with inferential measures as discussed earlier. However, there are patient benefit considerations as well. For example, suppose one out of the (K + 1) treatment options is substantially better than the rest. Using ER means that Kn/(K + 1) of the patients within the trial will be allocated to suboptimal treatments. Hence, minimizing the sample size n has patient benefit advantages as well. In contrast (as discussed in (Berry and Eick, 1995)), increasing the sample size to maintain power when using RAR may deliver higher overall patient benefit across the target population (i.e. including future patients), suggesting trade-offs between benefit for patients in the trial and those outside of it. We return to this issue in Section 3.6.

2 A historical perspective on RAR

"Those who cannot learn from history are doomed to repeat it." (Attributed to George Santayana)

In this section, we give an overview of the historical development of RAR, which naturally motivates how we later classify RAR procedures (see Section 2.3). A key feature of this history has been that while a large amount of high quality theoretical work has accumulated over the years, only a few highly influential examples of RAR have marked its use in practice. We thus present this history of RAR in two distinct areas: theory (Section 2.1) and practice (Section 2.2). A timeline summarizing these key developments is given in Figure 1.

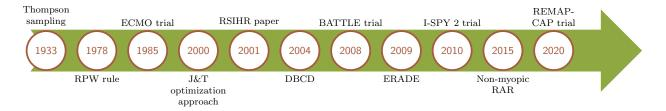


Figure 1: Timeline summarizing some of the key developments around the methods and use of RAR in clinical trials. J&T = Jennison and Turnbull (2000), RSIHR = Rosenberger et al. (2001).

2.1 RAR methodology literature

The origins of RAR procedures can be traced back to Thompson (1933), who suggested allocating patients to the more promising treatment arm via a posterior probability computed using interim data. RAR seems to have been the first form of an *adaptive design* ever proposed. This work led to the development of the family of BRAR procedures commonly known as Thompson sampling. Another influential early procedure was the play-the-winner rule, proposed by Robbins (1952) and then Zelen (1969). Although partially motivated by Thompson's first idea, this is a non-randomized (deterministic) rule, where a success on one treatment leads to a subsequent patient being assigned to the other treatment.

RAR also has roots in the methodology for sequential stopping problems (where the sample size is random), as well as bandit problems (where resources are allocated to maximize the expected reward). Since most of the earlier work in these areas is non-randomized (i.e. deterministic solutions), we do not include them here. For the interested reader, Rosenberger and Lachin (2016, Section 10.2) gives a brief summary of the history of both of these areas, and an overview of multi-arm bandit models is presented in the review paper of Villar et al. (2015a). For a review of non-randomized algorithms for the two-arm bandit problem, see Jacko (2019).

An important development was the introduction of randomization to otherwise deterministic response-adaptive procedures. One of the first examples of this was the randomized play-the-winner (RPW) rule proposed by Wei and Durham (1978). The RPW rule can be described as an *urn model*: each treatment allocation is made by drawing a ball from an urn (with replacement), where the composition of the urn is updated based on the patient responses. In the following decades, many RAR designs based on urn models were proposed, with a focus on generalizing the RPW rule. We refer the reader to Hu and Rosenberger (2006, Chapter 4) and Rosenberger and Lachin (2016, Section 10.5) for a detailed description.

Urn-based RAR procedures are intuitive, but are not optimal designs in a formal mathematical sense (see Section 2.3). From the early 2000s a new perspective on RAR emerged based on *optimal allocation targets*, which are derived as a solution to a formal optimization problem. For two-arm group sequential trials, a general optimization approach was proposed by Jennison and Turnbull (2000, 2001), which minimizes the expected value of a loss function which is an arbitrary weighted average of N_0 and N_1 . This led to the development of a whole class of optimal RAR designs. One early example is the work of Rosenberger et al. (2001) for two-arm trials with binary outcomes. Further examples of optimal RAR designs can be found in Section 3.2. In order to implement the desired optimal allocation targets, a key development was the modification by Hu and Zhang (2004a) of the double adaptive biased coin design (DBCD), which was originally described by Eisele (1994). Subsequent theoretical work by Hu and Rosenberger (2006) focused on asymptotically best RAR procedures i.e. those with minimum asymptotic variance of the allocation proportion, which led to the development of the class of efficient RAR designs (ERADE) proposed by Hu et al. (2009).

All of the RAR procedures described above are *myopic*, in the sense that they only use past observations $Y_{k,i}$ and past allocations $a_{k,i}$ to determine the allocation probabilities $\pi_{k,i}$, without considering the future patients to be treated and the information they could provide. A recent methodological development has been the proposal of non-myopic or *forward-looking* RAR procedures, which are based on solutions to the multi-bandit problem. The first such fully randomized procedure was proposed by Villar et al. (2015b) for trials with binary responses, with subsequent work by Williamson et al. (2017) accounting for an explicit finite time-horizon. Forward-looking RAR procedures have been proposed for normally-distributed outcomes as well (Williamson and Villar, 2020).

2.2 RAR in clinical practice

One of the earliest uses of RAR in clinical practice was the Extracorporeal Circulation in Neonatal Respiratory Failure (ECMO) trial (Bartlett et al., 1985). This trial used the RPW rule on a study of critically ill babies randomized either to ECMO or to the conventional treatment. In total, 12 patients were observed: 1 in the control group, who died, and 11 in the ECMO group, who all survived. This extreme imbalance in sample sizes was a motivation for running a second randomized ECMO trial, using fixed randomization (Ware, 1989).

These ECMO trials have been the focus of much debate, with these two papers accruing over 1000 citations. Indeed, to this day the first ECMO trial is regarded as a key example against the use of RAR in clinical practice, due to the extreme treatment imbalance and highly controversial interpretation (Rosenberger and Lachin, 1993; Burton et al., 1997). As a recent example, Proschan and Evans (2020) states that "Response-adaptive randomization had an inauspicious debut in the aforementioned ECMO trial". Largely due to the controversy around the ECMO trials, there was little use of RAR in clinical trials for the subsequent 20 years. The pace of methodological work on RAR and adaptive designs more generally was negatively impacted by these trials as well (Rosenberger, 2015). One exception was the Fluoxetine trial (Tamura et al., 1994), which again used the RPW rule, but with a burn-in period to ensure that there would not be too few control patients. For an in-depth discussion of both the ECMO and the Fluoxetine trial we refer the reader to the review by Grieve

(2017), which also discusses two BRAR trials that took place in the early 2000s.

More recently, there have been high-profile clinical trials that use BRAR, in the spirit of Thompson (1933) as a key (but not the only) part of their adaptive design. Some examples in oncology include the BATTLE trials and the I-SPY 2 trial. The BATTLE trials (Zhou et al., 2008; Kim et al., 2011; Papadimitrakopoulou, 2016) used RAR based on a Bayesian hierarchical model, where the randomization probabilities are proportional to the observed efficacy based on the individual biomarker profiles. Similarly, the I-SPY 2 trial (Barke et al., 2009; Carey and Winer, 2016; Rugo et al., 2016; Park et al., 2016) used RAR based on Bayesian posterior probabilities specific to different biomarker signatures. These oncology trials have generated valuable discussions about the benefits and drawbacks of using RAR in clinical trials (Das and Lo, 2017; Korn and Freidlin, 2017; Marchenko, 2014; Siu et al., 2017). More recently, the REMAP-CAP platform trial (Angus et al., 2020b) also incorporated BRAR as part of its design, in the context of community-acquired pneumonia. This trial was subsequently tailored to respond to the COVID-19 pandemic (REMAP-CAP Investigators, 2021).

Although the BATTLE and I-SPY 2 trials include RAR as part of their designs, the primary focus was to select optimal treatments for particular biomarker signatures, and hence they (along with the REMAP-CAP trial) could be characterized as being master protocol trials. Indeed, arguably the main feature of I-SPY 2 was the mechanism to 'graduate' or drop treatments and to add new treatment arms as they arise. For recent examples of clinical trials using BRAR in a more 'vanilla' fashion (although still including early stopping rules), we refer the reader to Faseru et al. (2017); O'Brien et al. (2019); Barohn et al. (2021).

2.3 Classifying procedures: a taxonomy of RAR

As noted in Section 2.2, the adoption of the RPW rule in the ECMO trial has been used as a key example against the use of RAR in clinical trials. In reality, RPW is just one example of a RAR procedure out of many. Some papers have (perhaps unintentionally) criticized the use of RAR in general or made broad conclusions using arguments that apply to a specific class or subset of RAR procedures, as is (still) the case for the RPW rule and the ECMO trial (Proschan and Evans, 2020). Hence, the value of other RAR procedures that are markedly different may not be clearly seen. The vast number of different RAR procedures is a challenge that non-experts and experts alike face with when exploring the literature, which has accumulated (and continues to quickly evolve) over the years. All this can become confusing and lead to over-generalizations very easily.

In this section we present several families of RAR procedures and discuss how they fit different

classification criteria. This discussion aims to illustrate the wealth and breadth of RAR methodology and its importance when assessing its value for for a specific application at hand. However, the criteria should not be taken as exhaustive or able to completely differentiate all types of RAR. As will become apparent below, even if we could do this, it could become obsolete again given the current pace of development in the area (Villar et al., 2020). Nevertheless, we see value in these classifications as a basis for readers to better navigate the many existing approaches and compare them among each other. Later in the paper we will discuss how subtle differences within one class may come with substantial differences in the resulting operating characteristics in an identical trial context (see e.g., Section 3.1). Finally, we note that the number of references of each RAR family throughout the current paper should not be interpreted as an intentional focus on them, but rather a reflection of the amount of attention each method has received in the past.

Optimal and design-driven RAR

For RAR procedures, an important broad distinction first described by Rosenberger and Lachin (2002); Hu and Zhang (2004a) is between 'optimal' and 'design-driven'. In their works, this distinction was defined as follows:

 (1) 'optimal' RAR is based on deriving an optimal allocation target (or a sampling ratio), by optimizing a specific criterion based on a population response model.

E.g. In Rosenberger et al. (2001) a formal optimization problem is defined for a two-arm trial based on the population response model for binary responses. The power at the end of the trial (using a Z-test as given in equation (3)) is fixed, while the ENF is minimized. More formally, using the notation defined in Section 1.1 and defining $\rho = N_1/n$, the optimization problem is as follows:

$$\min_{\rho} \{ (1-p_0)N_0 + (1-p_1)N_1 \} \text{ subject to } \frac{p_0(1-p_0)}{N_0} + \frac{p_1(1-p_1)}{N_1} = C$$
(4)

The solution ρ^* is then the optimal target ratio (given the above optimization criteria). To implement this in practice, it is necessary to estimate the parameters p_0 and p_1 .

(2) 'design-driven' RAR is based on rules which are established with intuitive motivation, but are not optimal in a formal sense.

E.g. The RPW rule for binary responses. The rules for computing and choosing the allocation

probability can be formulated using an intuitive urn-based model (see Section 2.1 and Wei and Durham (1978) for details).

A key difference between these two RAR classes is in the characteristics of the criterion or rules that form the basis of the computation of allocation probabilities. More specifically, while approaches belonging to family (1) rely on optimizing some objective function that describes aspects of the population response model explicitly, those belonging to family (2) may rely on an intuitive motivation that is not defined analytically from the population response model. However, while classifying approaches into these two families is useful, there are some caveats. As we discuss below, this classification may be overly simplistic in some cases, for example, if an intuitive design is also formally shown to be optimal in some sense.

Designs that are hard to classify with the above criteria are *bandit-based designs*, such as the forward-looking Gittins index (FLGI) rule introduced in (Villar et al., 2015b) or the design proposed by Williamson et al. (2017). These designs are based on an optimization approach but do not explicitly target a pre-specified optimal allocation ratio like in family (1). Rather, they aim for optimality in terms of expected number of responses $(\sum_{i=1}^{n} Y_i)$ for a given set of θ parameters, possibly subject to inferential (i.e. type I and type II error) constraints $\beta \leq \beta_{max}$ and $\alpha \leq \alpha_{max}$). In certain cases, like the FLGI rule, these are heuristic approximations and can thus perceived as *intuitive* rather than formally 'optimal'.

An additional optimality notion is that of *asymptotic* optimality, which was first introduced by Robbins (1952). An example where this notion is relevant is Thompson sampling (see also Section 3.1). Relatively recently, Thompson sampling was shown to be asymptotically optimal in terms of minimizing cumulative regret (see e.g. Kaufmann et al. (2012)). So for large trials, one could consider it as belonging to family (1). However, in small samples, Thompson sampling (and its generalization proposed by Thall and Wathen (2007)) is closer to having an intuitive motivation (as in family 2), based on assigning more patients to the better arm, as guided by the posterior distributions of the success probabilities.

The discussion above illustrates how the broad-brush classification of RAR procedures into 'optimal' vs 'design-driven', while generally useful, requires further clarification. We briefly pick up this point again in Section 4.1 ('Optimal can have different meanings').

Parametric and non parametric RAR

A classification of RAR procedures that follows naturally from the previous one and which we

suggest here is that of *parametric* and *non-parametric* (or *distribution free*) RAR. Parametric RAR procedures rely on assumptions that the response data are drawn from a given parametric probability distribution to compute and update the allocation probabilities $\pi_{k,i}$.

E.g. the optimal RAR procedure proposed in Rosenberger et al. (2001) and defined above requires plug in estimates of p_0 and p_1 in order to determine $\pi_{k,i}$.

In contrast, non-parametric RAR procedures do not explicitly rely on the response data following a parametric probability distribution nor on the corresponding parameter estimates to compute and update $\pi_{k,i}$.

E.g. the RPW rule (and urn designs more generally) are non-parametric designs in that they can be used for any binary data, regardless of the underlying probability distribution.

This classification captures some of the spirit of the *optimal* versus *design-driven* while being possibly less subject to caveats and clarifications.

Bayesian and frequentist RAR

Another way to classify RAR procedures is based on frequentist or Bayesian approaches to statistics. This distinction may apply to the inference procedure used for the final analysis and/or to the design of the RAR itself. In our opinion, the inferential classification may not be helpful, since the choice of inference procedure depends on the experimental goals and regulators' preferences between these two approaches. Moreover, some innovative trial approaches have Bayesian design aspects but the inference procedure focuses on the frequentist operating characteristics, see e.g. Ventz et al. (2017). Arguably a more relevant categorization of RAR procedures is to consider the objective(s) of RAR (see the subsection 'RAR with different objectives' below). Readers interested in understanding the pros and cons of frequentist and Bayesian inference are referred to materials such as Press (2005); Wagenmakers et al. (2008); Samaniego (2010) as this falls outside the scope of our review. For references focusing specifically on the use of Bayesian designs in the clinical trial context, we refer the reader to Chow and Chang (2007); Chevret (2012); Rosner (2020); Stallard et al. (2020).

One common definition of a Bayesian design is that a prior distribution is explicitly incorporated into the design criteria/optimization problem and/or into the calculation of the allocation probabilities. However, the use of a prior distribution is not the defining element of BRAR as one can sometimes find equivalent frequentist designs using penalized MLEs or a specific prior distribution. For example, in a RAR procedure where the posterior mode with a uniform prior coincides with the MLE, then an update of probabilities can be viewed from both a frequentist and Bayesian perspective (see also a hybrid formulation for the RPW rule given in Atkinson and Biswas (2014, pg. 271)). As well, in BRAR the prior information is in some sense updated at each time point with the accrued trial data, see Sabo (2014).

Hence, in the context of RAR, it makes sense to define a Bayesian design as "a design rule that depends recursively on the posterior probability of the parameters" (Atkinson and Biswas, 2014), where the recursive updating of the allocation probabilities is done via Bayes Theorem. Such designs are called "fully Bayesian" in Ryan et al. (2016), and allow the full probabilistic description of all uncertainties, including future outcomes (i.e. predictive probabilities).

E.g. In Thompson sampling with one experimental treatment and binary responses, the randomization probability is simply the posterior probability that $p_1 > p_0$ (given the prior information and available trial data), i.e. $\pi_{1,i} = P(p_1 > p_0 | \boldsymbol{a}^{i-1}, \boldsymbol{y}^{i-1})$.

Conversely, a RAR procedure can be classified as *frequentist* when a frequentist approach is used for both estimating the unknown parameter(s) and, more importantly, for updating the allocation probabilities.

E.g. the DBCD can be used to target different allocations (see Section 3.2), where the $\pi_{k,i}$ are given as functions of the MLE.

RAR methodological families

An alternative classification scheme is to describe RAR procedures in terms of the broad methodological 'families' they belong to: procedures based on Thompson sampling (e.g., those suggested by Thall and Wathen (2007)), procedures based on urn models (e.g., RPW), procedures that target a pre-specified (optimal) allocation ratio (e.g., as in Hu and Zhang (2004a)) or bandit-based RAR procedures (e.g., the FLGI). This classification naturally follows from the historical developments in the area. However, this classification also may not be watertight, as RAR procedures could conceivably belong to more than one family, and new types of RAR are continuously being developed.

RAR with different objectives

Finally, a very important aspect in which RAR procedures differ is the goal they are designed to achieve, either formally or intuitively. While some can consider competing objectives such as both power and patient benefit (see Section 1.2 for definitions), others might prioritize one over the other. Additionally, procedures might be non-myopic or myopic in their objective formulation. For some RAR procedures, such as the those targeting an optimal allocation, the optimization problem can account for multiple objectives, see e.g. Hu et al. (2015); Antognini and Giovagnoli (2010, 2015). More generally, within a Bayesian framework there is scope for composite utilities for multi-objective experiments (McGree et al., 2012; Antognini and Giovagnoli, 2015; Metelkina, 2017). There are many possible goals that a RAR procedure can aim to achieve, which may also need to take into account e.g. computational considerations.

Therefore, a natural classification of RAR could be into procedures that only have a *single* objective versus procedures that have *composite* objectives (reflecting trade-offs and constraints between possibly competing goals of an experiment).

E.g. FLGI in (Villar et al., 2015b) has a non-myopic patient benefit goal, while Neyman allocation (see Section 3.2) has a power goal.

E.g. the design in (Williamson et al., 2017) has a non-myopic patient benefit goal subject to a power constraint, while the 'optimal' allocation of Rosenberger et al. (2001) (see above) has a myopic patient benefit goal also subject to a power constraint.

As we will illustrate in the rest of the paper, this classification is probably the most helpful in explaining stark differences in the relative performance of RAR procedures.

3 Established views on RAR

In this section, we aim to critically examine a number of established views that have been published on RAR. We have recently encountered these views in the form of questions during informal exchanges with trial statisticians, as presented in the following subsections. As we discuss, some of these views are well justified in particular scenarios, but they do not apply to all types of RAR procedures and all trial settings. Our aim is to reexamine these statements to provide a broader view of the use of RAR procedures, which acknowledges problems and disadvantages, but also emphasizes the solutions and advantages. We specifically aim to avoid making broad generalizations of the relative merits of using RAR in practice.

In what follows, we base our discussion on specific examples of RAR procedures only as way to illustrate how some of established views on RAR do not hold in general. The examples used below are by no means presented with the intention of being seen as the 'best' RAR procedures, or even necessarily recommended for use in practice – such judgments critically depend on the context and goals of the specific trial under consideration. We direct the reader to Section 4 for some general conclusions and recommendations addressing the latter point.

3.1 Does RAR lead to a substantial chance of allocating more patients to an inferior treatment?

Thall et al. (2016) described a number of undesirable properties of RAR, including the following:

... there may be a surprisingly high probability of a sample size imbalance in the wrong direction, with a much larger number of patients assigned to the inferior treatment arm, so that AR [RAR] has an effect that is the opposite of what was intended.

Thall et al. (2015, 2016) illustrated this through simulation studies of two-arm trials. They showed that Thompson sampling can have a substantial chance (up to 43% for the parameter values considered) of producing sample size imbalances of more than 20 patients in the wrong direction (i.e., the inferior arm) out of a maximum sample size of 200. While this result holds in the scenario and specific BRAR procedure under consideration in that work, we illustrate in this section how these conclusions may not hold for other types of RAR. Indeed, these authors were among the first to compute this *patient benefit* metric of sample size imbalance, and most of the RAR literature does not report this metric (or related ones). Hence it is unclear how other families of RAR procedures perform with regard to sample size imbalance. To help address this gap, we perform a simulation study looking at a range of RAR procedures in the two-arm trial setting with a binary outcome. We compare the following procedures:

- Equal randomization (ER): uses an equal, fixed probability to allocate patients to each treatment,
 i.e. π_{k,i} = 0.5 for all i.
- *Permuted block randomization [PBR]*: patients are randomized in blocks to the two treatments, so that exact balance is achieved at the completion of each block (and hence at the successful completion of the trial).
- Thall and Wathen procedure [TW(c)]: randomizes patient *i* to the experimental treatment with probability

$$\pi_{1,i} = \frac{\left[P(p_1 > p_0 \mid \boldsymbol{a}^{i-1}, \boldsymbol{Y}^{i-1})\right]^c}{\left[P(p_1 > p_0 \mid \boldsymbol{a}^{i-1}, \boldsymbol{Y}^{i-1})\right]^c + \left[1 - P(p_1 > p_0 \mid \boldsymbol{a}^{i-1}, \boldsymbol{Y}^{i-1})\right]^c}$$

Here $P(p_1 > p_0 | \mathbf{a}^{i-1}, \mathbf{Y}^{i-1})$ is the posterior probability that the experimental treatment has a higher probability of success than the control treatment. The parameter c controls the variability of the resulting procedure. Setting c = 0 gives ER, while setting c = 1 gives *Thompson sampling* as already introduced in Section 2.3. Thall and Wathen (2007) suggest setting c equal to 1/2or i/(2n). Note that the Thall and Wathen procedure is sometimes referred to as 'Bayesian Adaptive Randomization' without qualification.

- Randomized Play-the-Winner Rule [PRW]: an urn-based design, see Section 2.1 and Wei and Durham (1978) for details.
- Drop-The-Loser rule [DTL]: an urn model proposed by Ivanova (2003), which is a generalization of the RPW rule.
- Doubly-Biased Coin Design [DBCD]: a response-adaptive procedure targeting the optimal allocation ratio of Rosenberger et al. (2001) (see Section 3.2). For full details, see Hu and Zhang (2004a).
- Efficient Response Adaptive Randomization Designs [ERADE]: a response-adaptive procedure targeting the optimal allocation ratio of Rosenberger et al. (2001), which attains the lower-bound on the allocation variances. See Hu et al. (2009) for further details.
- Forward-looking Gittins Index [FLGI(b)]: a modification of the Gittins index proposed in Villar et al. (2015b), that gives a fully randomized RAR procedure with near-optimal patient benefit properties. This depends on a block size b for randomization.
- Oracle: hypothetical non-randomized rule that assigns all patients to the best-performing arm (i.e., $\pi_{k^*,i} = 1$ for $k^* = \max_k p_k$ and $\pi_{k,i} = 0$ otherwise for all i), requiring knowledge of the true response probabilities.

In our simulations, we initially set $p_0 = 0.25$ and vary the values of p_1 and n. Unlike in Thall et al. (2016), we do not include early stopping in order to isolate the effects of using RAR procedures. We evaluate the performance of the procedures in terms of several *imbalance* metrics including: the mean (2.5 percentile, 97.5 percentile) of the sample size imbalance $N_1 - N_0$; the probability of a imbalance of more than 10% of the total sample size in the wrong direction, denoted $\hat{S}_{0.1} = \Pr(N_1 > N_0 + 0.1n)$ when $p_0 > p_1$; the difference between $\hat{S}_{0.1}$ for a RAR procedure and $\hat{S}_{0.1}$ for ER, denoted $\delta \hat{S}_{\text{ER}}$; and the expected number of successes (ENS) and its standard deviation. Note that our measure of $\hat{S}_{0.1}$ coincides with the single imbalance measure used in Thall et al. (2016) when n = 200.

Table 1 shows the results when $p_1 = 0.35$ and $n \in \{200, 654\}$. Starting with n = 200, we see that Thompson sampling has a substantial probability (with $\hat{S}_{0.1} \approx 14\%$) of a large imbalance in the wrong direction, while using the Thall and Wathen (TW) procedure reduces this probability, which as expected agrees with the results of Thall et al. (2016). Unsurprisingly, the patient-benefit focused bandit-based procedures (FLGI) also has relatively large values of $\hat{S}_{0.1}$, although interestingly these are still smaller than for Thompson sampling which could be explained by their non-myopic nature. More importantly, ER has $\hat{S}_{0.1} \approx 0.07$, which arguably is a fairer baseline comparison and motivates also looking at the metric $\delta \hat{S}_{\text{ER}}$ (where negative values imply less imbalance than ER). In stark contrast, the RPW, DBCD, ERADE and DTL procedures all have negligible values of $\hat{S}_{0.1}$ of 0.01 or less, which is also reflected in the confidence intervals for the sample size imbalance.

n	Procedure	Patie	ent Benef	it Metrics	5
		$N_1 - N_0$	$\hat{S}_{0.1}$	$\delta \hat{S}_{ ext{ER}}$	ENS
200	ER	0 (-28, 28)	0.069	0	60(6.4)
(Low power)	PBR	0	0	-0.069	60(6.4)
	Oracle	200	0	-0.069	70(6.7)
	Thompson	95 (-182, 190)	0.137	0.068	65 (8.5)
	FLGI(b=5)	114 (-176, 190)	0.111	0.042	66 (8.3)
	FLGI(b = 10)	115 (-172, 190)	0.100	0.031	66 (8.2)
	TW(1/2)	74 (-90, 174)	0.085	0.016	64(7.5)
	$\mathrm{TW}(i/2n)$	50 (-28, 122)	0.038	-0.031	$63 \ (6.8)$
	RPW	14 (-16, 44)	0.011	-0.058	$61 \ (6.5)$
	DBCD	17 (-10, 46)	0.003	-0.066	61 (6.4)
	ERADE	16 (-6, 42)	0.000	-0.069	61 (6.4)
	DTL	14 (-4, 32)	0.000	-0.069	$61 \ (6.6)$
654	ER	0 (-50, 50)	0.005	0	196 (11.7
(High power)	PBR	0	0	-0.005	196 (11.6)
	Oracle	654	0	-0.005	229 (12.2
	Thompson	461 (-356, 640)	0.042	0.037	220 (17.0
	FLGI(b=5)	$511 \ (-619, \ 645)$	0.054	0.049	222 (18.5)
	FLGI(b = 10)	511 (-617, 645)	0.051	0.046	222 (18.0
	TW(1/2)	$384 \ (44,\ 594)$	0.011	0.006	215 (14.2
	$\mathrm{TW}(i/2n)$	272 (54, 456)	0.010	0.005	210 (13.0
	RPW	46 (-8, 100)	0.000	-0.005	199 (11.8
	DBCD	$55 \ (8, \ 106)$	0.000	-0.005	199 (11.8
	ERADE	54(16, 96)	0.000	-0.005	199 (11.7
	DTL	46 (14, 80)	0.000	-0.005	198 (11.7

Table 1: Properties of various patient allocation procedures, where $p_0 = 0.25$ and $p_1 = 0.35$. Results are from 10^4 trial replicates.

An important factor affecting these imbalance metrics is the choice of the total sample size in combination with the treatment effect. Setting n = 200 means that the trial has low power to declare the experimental treatment superior to the control. Indeed, if the sample size is chosen so that ER yields a power of at least 80% (when using the standard Z-test), then $n \ge 654$. When n = 654, Table 1 shows that the values of $\hat{S}_{0.1}$ are substantially reduced for Thompson sampling, the TW procedure and the bandit-based procedures. Looking at the confidence intervals for sample size imbalance, we see that Thompson sampling and the bandit-based procedures still have a small risk of getting 'stuck' on the wrong treatment arm.

Another important factor is the magnitude of the difference between p_0 and p_1 or the treatment effect. The scenario considered above with $p_0 = 0.25$ and $p_1 = 0.35$ is a relatively small difference (as shown by the large sample size required to achieve a power of 80%), and the more patient-benefit oriented rules would not be expected to perform well in terms of sample size imbalance in this case. Table 2 (in the Appendix) shows the results when $p_1 = 0.45$ and n = 200. The values of $\hat{S}_{0.1}$ are substantially reduced for Thompson sampling as well as the Thall and Wathen and bandit-based procedures, and are now much less than for ER. In terms of the mean and confidence intervals for $N_1 - N_0$, these are now especially appealing for FLGI. Figure 2 extends this analysis by considering the value of $\hat{S}_{0.1}$ for a range of values of p_1 from 0.25 to 0.85 when n = 200 to illustrate how this issue evolves as we move away from the null hypothesis scenario. A noteworthy result we see is that for p_1 greater than about 0.4, the probability of a substantial imbalance in the wrong direction is higher for a simple ER design than for all of the other RAR procedures considered.

Figure 2 also demonstrates another issue with using $\hat{S}_{0.1}$ as a performance measure. This probability of imbalance increases for the RAR procedures considered as the difference $p_1 - p_0$ decreases, but as this difference decreases, so do the consequences of assigning patients to the inferior treatment arm. Indeed, looking at Table 1 we can see some trade-offs between sample size imbalance (as measured by $N_1 - N_0$ and $\hat{S}_{0.1}$) and the ENS. The most patient-benefit oriented RAR procedures (Thompson and FLGI) have the highest ENS, which are in fact close to the highest possible ENS (the 'Oracle' procedure). However, these procedures also perform the worst in terms of sample size imbalance. This demonstrates our general point that careful consideration is needed by looking at a variety of performance measures, and not only focusing on a single measure such as $\hat{S}_{0.1}$.

Summary

In summary, RAR procedures do not necessarily have a high probability of a substantial sample size imbalance in the wrong direction, particularly when compared with using ER. This probability

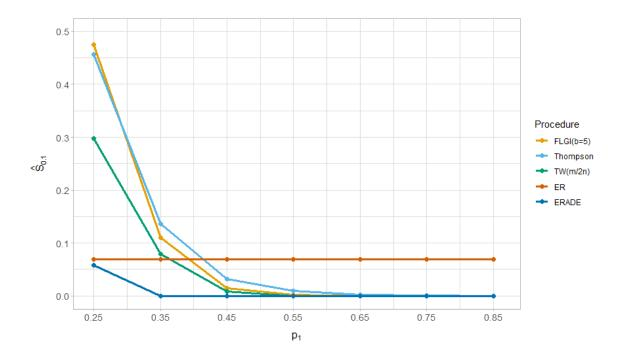


Figure 2: Plot of $\hat{S}_{0,1}$ for various RAR procedures as a function of p_1 , where $p_0 = 0.25$ and n = 200. Each data point is the mean of 10^4 trial replicates.

crucially depends on the true treatment effect (i.e., the true difference in the parameter values), as well as the planned sample size of the trial. These results suggest that sample size imbalance may be larger when the effect size is smaller (i.e. being close to the null), and we hypothesize that this may generalize beyond the binary context.

3.2 Does the use of RAR reduce statistical power?

Perhaps one of the most well established views about RAR procedures is that their use reduces statistical power, as stated in Thall et al. (2015):

Compared with an equally randomized design, outcome AR ... [has] smaller power to detect treatment differences.

Similar statements can be found in Korn and Freidlin (2011a) and Thall et al. (2016). Through simulation studies, these papers (which all focus on the two-arm setting) show that a ER design can have a higher power than one using BRAR when the sample sizes are the same, or equivalently that a larger sample size is required for BRAR to achieve the same target power and type I error rate as a ER design.

A common feature of these papers is that they only consider the BRAR procedure proposed by Thall and Wathen (2007) (see Section 3.1 for a formal definition), which includes Thompson sampling as a special case. As shown in Hu and Rosenberger (2006), RAR procedures will have additional variability introduced by the correlation between the outcome $Y_{k,i}$ and allocation $a_{k,i}$, and this will in turn translate into a higher variability $var(T_n)$ of a statistical test T_n (hence reducing power). Yet, as we now discuss, one can find RAR procedures that control or compensate for this problem, so that their use does not necessarily reduce power.

In this section, we focus solely on power considerations and we assume the use of standard inferential tests to make power comparisons, which we return to in Section 3.3. Finally, we present the two-arm and multi-arm trial settings in distinct subsections below, since (as discussed in Section 1.2) the definition of 'power' becomes more complex in the latter setting.

Two-arm trials

As discussed in Section 2.3, there are RAR procedures that formally target optimality criterion reflecting the trial's objectives including power. Consider the setting with a binary outcome, as in Rosenberger and Hu (2004), where a Z-test as in equation (3) is used. One strategy is to fix the power of the trial and find (N_0, N_1) to minimize the total sample size n, or equivalently to fix n and find (N_0, N_1) to maximize the power. This gives the following optimal allocation ratio ρ^*_{Neyman} :

$$\rho_{\text{Neyman}}^* = \frac{\sqrt{p_1(1-p_1)}}{\sqrt{p_0(1-p_0)} + \sqrt{p_1(1-p_1)}}$$

which is known as Neyman allocation. The result illustrates that in general, ER in a trial does not maximize the power for a given sample size. This is an established belief that appears in many papers (see e.g. Torgerson and Campbell (2000)). Such a statement holds in specific settings, such as when comparing the difference in means of two normally-distributed outcomes with the same known variance.

An issue with Neyman allocation is that if $p_0 + p_1 > 1$, then more patients will be assigned to the treatment with the smaller success probability. This is clearly an ethical problem, and again highlights the potential trade-off between power and patient benefit. This motivated the alternative optimization approach by Rosenberger et al. (2001) described in Section 2.3 – see equation (4). The optimal solution ρ_R^* is as follows:

$$\rho_R^* = \frac{\sqrt{p_1}}{\sqrt{p_0} + \sqrt{p_1}}$$

Figure 3 shows how the optimal allocation ratios ρ_{Neyman}^* and ρ_R^* vary as a function of p_1 for different values of p_0 . Both coincide with ER only when $p_1 = p_0$. The optimal allocation ρ_R^* will always allocate more patients to the treatment which has the higher success rate. Looking at the Neyman allocation, for $p_1 + p_0 < 1$ it is more powerful and better in terms of patient benefit to have a higher allocation to the treatment with the higher success rate. However, for $p_0 + p_1 > 1$ there is a conflict between power and patient benefit, with more patients being allocated to the treatment with the lower success rate.

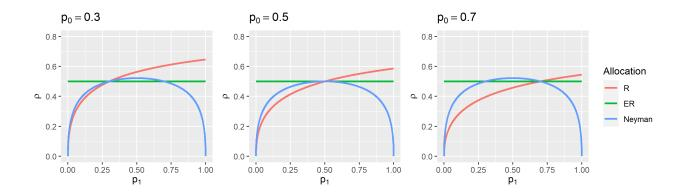


Figure 3: Plot of the optimal allocation ratios ρ_{Neyman}^* and ρ_R^* as a function of p_1 , for $p_0 \in \{0.3, 0.5, 0.7\}$.

If the p_0, p_1 were known, then using ρ_R^* would guarantee that the power of the trial is preserved, while minimizing the expected number of treatment failures. For binomial outcomes (as well as survival outcomes), the model parameters in the optimization problem are unknown and need to be estimated from the accrued data. These estimates can then be used (for example) in the doubly-adaptive biased coin design (DBCD) (Hu and Zhang, 2004a), or the efficient response adaptive randomization designs (ERADE) (Hu et al., 2009) to target the optimal allocation ratio. Using the DBCD in this manner, Rosenberger and Hu (2004) found in their simulation studies that it was

... as powerful or slightly more powerful than complete randomization in every case and expected treatment failures were always less

Similar theoretical results can be found in Yuan and Yin (2011). This is consistent with a general set of guidelines given by Hu and Rosenberger (2006) on which RAR procedures should be used in a clinical trial, one of which is that *power should be preserved*. RAR procedures that achieve this aim have also been derived (in a similar spirit to the optimal allocation above) for continuous (Zhang and Rosenberger, 2006) and survival (Zhang and Rosenberger, 2007) outcomes. Another line of work by Antognini et al. (2018a,b) has looked at modifying the classical Wald test statistic for normally distributed outcomes in order to simultaneously improve power and patient benefit.

Multi-arm trials

There are similar concerns about the reduction in 'power' of multi-arm RAR procedures (where,

as discussed in Section 1.2, there are different power definitions in this case). For example, Wathen and Thall (2017) simulate a variety of five-arm trial scenarios and conclude

In multi-arm trials, compared to equal randomization, several commonly used adaptive randomization methods give much lower probability of selecting superior treatments.

Similarly, Korn and Freidlin (2011b) simulate a four-arm trial and find that a larger average sample size is needed when using a RAR procedure instead of ER in order to achieve the same marginal power. Lee et al. (2012) reaches similar conclusions in the three-arm setting for disjunctive power. However, these papers only explore variants of the Thall and Wathen procedure (the "commonly used adaptive randomization methods" quoted above) for multi-arm trials, and these conclusions may not hold for other RAR procedures.

The optimal allocation described in Rosenberger et al. (2001) for the two-arm setting can be generalized for multi-arm trials, assuming a global null hypothesis. The allocation is optimal in that it fixes the power of the test to reject the global null and minimizes the ENF. This was first derived by Tymofyeyev et al. (2007), who showed through simulation that for three treatment arms, using the DBCD to target the optimal allocation

 \dots provides increases in power along the lines of 2–4% [in absolute terms]. The increase in power contradicts the conclusions of other authors who have explored other randomization procedures [for two-arm trials]

Similar conclusions (for three treatment arms) are given by Jeon and Hu (2010), Sverdlov and Rosenberger (2013a) and Bello and Sabo (2016).

These optimal allocation procedures maintain (or increase) the power of the test to reject the global null, but may have low marginal powers compared with equal randomization in some scenarios, as shown in Villar et al. (2015b). However, even considering the marginal power to reject the null hypothesis $\mathcal{H}_{0,k^*}: \theta_{k^*} = \theta_0$ for the best treatment k^* , Villar et al. (2015b) propose non-myopic RAR procedures (i.e. FLGI rules) that in some scenarios have both a higher marginal power and a higher expected number of treatment successes when compared with ER with the same sample size.

Finally, the power comparisons made throughout this section have been against ER. Arguably a more interesting comparison would be to consider group-sequential (GS) and multi-arm multi-stage (MAMS) designs using ER for each treatment in each stage. Focusing on BRAR based on the Thall and Wathen procedure, both Wason and Trippa (2014) and Lin and Bunn (2017) show that BRAR can have a higher power than MAMS designs when there is a single effective treatment. More recently, Viele et al. (2020a) show that the control allocation plays a part in achieving the power of a study

when a variant of the Thall and Wathen procedure is implemented. The same authors also explore other design aspects in conjunction with varying the control allocation, and find that RAR can lead to reasonable power under some settings (Viele et al., 2020b).

Summary

In conclusion, if RAR is used to reduce the number of treatment failures, then the power compared to ER can be preserved through an appropriate choice of the RAR procedure for the trial setting. Of course, this needs to be made with the objectives of the trial in mind (see Section 4). If maximizing power is a key objective, then using ER (instead of RAR) may not necessarily achieve this, even for two-arm trials.

3.3 Does the use of RAR make valid statistical inference and estimation (more) challenging?

As noted in Proschan and Evans (2020), the Bayesian approach to statistical inference allows the seamless analysis of results of a trial that uses RAR. However, when using frequentist inference, challenges can occur:

The frequentist approach faces great difficulties in the setting of RAR ... Use of responseadaptive randomization eliminates the great majority of standard analysis methods ...

Rosenberger and Lachin (2016) also note that using RAR in a trial can make the subsequent (frequentist) statistical inference more challenging

Inference for response-adaptive randomization is very complicated because both the treatment assignments and responses are correlated.

This raises a key question: how can an investigator analyze a trial using RAR in a frequentist framework? In terms of the notation introduced in Section 1.1, this can be formalized as determining whether standard test statistics T_n can be robustly relied on for inference (i.e. without inflation of type I error rates), and whether standard estimators $\hat{\theta}_k$ are biased (and if so, by how much). Such questions appear often in the literature, and so it is unsurprising that the challenge of statistical inference (within the frequentist framework) is still seen as a key barrier to the use of RAR in clinical practice. In this section, we aim to show that valid statistical inference, especially in terms of type I error rate control and unbiased estimation, is possible for a wide variety of RAR procedures. Note that in what follows, we do not consider the issue of time trends and patient drift, a separate discussion of which is given in Section 3.4.

Asymptotic inference

A straightforward approach to frequentist inference for a trial using RAR is to use standard statistical tests and estimators without adjustment. This is justified by asymptotic properties of standard estimators and tests which are preserved for a large class of RAR procedures, including the multi-arm setting. Firstly, Melfi and Page (2000) proved that an estimator $\hat{\theta}_k$ that is consistent (i.e. $\hat{\theta}_k \to \theta_k$ as the sample size $n \to \infty$) when $Y_{k,i}$ are independent and identically distributed will also be consistent for any RAR procedure for which $N_k \to \infty$.

Secondly, Hu and Rosenberger (2006) showed that when the responses $Y_{k,i}$ follow an exponential family, simple conditions on the RAR procedure ensure the asymptotic normality of the MLE. The condition is that the allocation proportions for each arm $\sum_{i=1}^{n} 1\{a_{i,k} = 1\}/n \to \rho$, where $\rho \in (0, 1)$. This implies that the RAR procedure does not make a 'choice' or select a treatment during the trial. Since many test statistics are just functions of the MLE, this also implies that the asymptotic null distribution of such test statistics is not affected by the RAR. Furthermore, if a given RAR procedure does not have this property, then there is a straightforward modification to ensure it holds by bounding (or 'clipping') the allocation probabilities $\pi_{i,k}$, see Antognini et al. (2021a). These asymptotic results are the justification for the first guideline given by Hu and Rosenberger (2006) on RAR procedures, which states that "Standard inferential tests can be used at the conclusion of the trial."

Small sample inference

Of course, relying on asymptotic results to use standard tests and estimators may not be valid for trials without a sufficiently large sample size, and the effect of a smaller sample size on inference is greater the more imbalanced the RAR procedure is (e.g., see the results in Williamson and Villar (2020); Williams et al. (2021)). As noted by Rosenberger et al. (2012), for some RAR procedures in the two-arm trial setting, there has been extensive literature investigating the accuracy of the large sample approximations under moderate sample sizes using simulation (Hu and Rosenberger, 2003; Rosenberger and Hu, 2004; Zhang and Rosenberger, 2006; Duan and Hu, 2009). These papers showed that for the DBCD, sample sizes of n = 50 to 100 are sufficient, while for urn models reasonable convergence was achieved for n = 100. For these procedures, Gu and Lee (2010) explored which asymptotic test statistic to use for a clinical trial with a small to medium sample size and binary responses.

When the asymptotic results above cannot be used, either because of small sample sizes or because the conditions on the RAR procedures are not met, then alternative methods for testing and estimation have been proposed. We summarize the main methods below, concentrating on type I error rate control and unbiased estimation.

Type I error control

A common method for controlling the type I error rate, particularly for BRAR procedures, is a simulation-based calibration approach (see for example the FDA guidance on simulations for adaptive design planning (FDA, 2019, Section VI.A)). Given a trial design that incorporates RAR and an analysis strategy, a large number of trials are simulated under the null. Applying the analysis strategy to each of these trial realizations gives a Monte Carlo approximation of the relevant type I error rates (see Section 1.2). If necessary, the analysis strategy can then be adjusted to satisfy the type I error constraints. Variations of this approach have been used in Wason and Trippa (2014); Wathen and Thall (2017); Smith and Villar (2018); Zhang et al. (2019); Antognini et al. (2021b). However, these approaches can be computationally intensive, and there are no guarantees beyond the parametric space explored in the simulations.

A related approach is to use a *re-randomization* test, also known as *randomization-based inference*. In such a test, the outcomes $\mathbf{y}^{(n)}$ are taken as fixed, but the allocations $\mathbf{a}^{(n)}$ are regenerated many times using the RAR procedure under the null hypothesis. For each replicate, the test statistic T_n is recalculated, and a consistent estimator of the *p*-value is given by the proportion of test statistics that are as (or more) extreme than actually observed. Intuitively, this is valid because under the null hypothesis of no treatment differences, $\mathbf{y}^{(n)}$ and $\mathbf{a}^{(n)}$ are independent. Simon and Simon (2011) give general conditions under which the re-randomization test guarantees the type I error rate for all RAR procedures. Galbete and Rosenberger (2016) showed that 15,000 replicates are sufficient to accurately estimate even very small *p*-values. An additional advantage of using re-randomization tests is that they protect against *unknown* time trends, as we will discuss in Section 3.4. However, re-randomization tests can suffer from a lower power compared with using standard tests (Villar et al., 2018), particularly if the RAR procedure has allocation probabilities that are highly variable (Proschan and Dodd, 2019).

The implementation of the methods above may lead to concerns about Monte Carlo error as well as the computation burden of such tests. There have been a few proposals that do not rely on simulations. Robertson and Wason (2019) proposed a re-weighting of the usual z-test that guarantees familywise error control for a large class of RAR procedures for multi-arm trials with normally-distributed outcomes, although with a potential substantial loss of power. Galbete et al. (2016) derived the exact distribution of a test statistic for a family of RAR procedures in the context of a two-arm trial with binary outcomes, and hence showed how to obtain exact *p*-values.

Estimation bias

Although the MLEs for the parameters of interest are typically consistent for a trial using RAR, in finite samples they will be biased. This is the case for a number of RAR procedures for binary outcomes as shown in the simulation results given in Villar et al. (2015a), and for Thompson sampling procedures in Thall et al. (2015). However, the latter point out that in their setting, which incorporates early stopping with continuous monitoring,

... most of the bias appears to be due to continuous treatment comparison, rather than AR $per\ se.$

Hence it is important to distinguish between bias induced by early stopping and that induced by the use of the RAR procedure itself. In the binary setting, a formula for the bias of the MLE \hat{p}_k for the response rate p_k is given in Bowden and Trippa (2017) and is valid for multi-arm RAR procedures without early stopping:

$$bias(\hat{p}_k) = E(\hat{p}_k) - p_k = -\frac{Cov(N_k, \hat{p}_k)}{E(N_k)}$$
(5)

In the common case where RAR assigns more patients to treatments that appear to work well (i.e., $Cov(N_k, \hat{p}_k) > 0$), these results show that the bias of the MLE will be negative. In addition, the magnitude of this bias is decreasing with the expected number of patients assigned to the treatment (i.e., as $E(N_k) \to \infty$). When estimating the treatment *difference* however, the bias can be either negative or positive, which agrees with the results in Thall et al. (2015). More general characterizations of the bias of the sample mean (even with early stopping) for multi-arm bandit procedures are given in Shin et al. (2019, 2020).

Bowden and Trippa (2017) showed that if there is no early stopping, the magnitude of the bias tends to be small for the RPW rule and the BRAR procedure proposed by Trippa et al. (2012). For more imbalanced RAR procedures, the bias can be larger however, e.g. see Williamson and Villar (2020). As a solution, Bowden and Trippa (2017) proposed using inverse probability weighting and Rao-Blackwellization to produce unbiased MLEs, although these can be computationally intensive. For urn-based RAR procedures, Coad and Ivanova (2001) also proposed bias-corrected estimators. For sequential maximum likelihood procedures and the DBCD, Wang et al. (2020) evaluate the bias issue and propose a solution.

Finally, adjusted confidence intervals for RAR procedures have received less attention in the literature. Rosenberger and Hu (1999) proposed a bootstrap procedure for multi-arm RAR procedures with binary responses, using a simple rank ordering. Coad and Govindarajulu (2000) proposed corrected confidence intervals for a sequential adaptive design in a two-arm trial with binary responses. Recently Hadad et al. (2021) gives a strategy to construct asymptotically valid confidence intervals for a large class of adaptive experiments (including RAR).

Summary

In conclusion, for trials with sufficiently large sample sizes, asymptotic results justify the use of standard statistical tests and frequentist inference procedures when using many types of RAR. When asymptotic results do not hold, inference does become more costly compared with using ER, but there is a growing body of literature demonstrating how to control the type I error rate, and corrections for the bias of the MLE have been proposed. All this should give increased confidence that the results from a trial using RAR, if analyzed appropriately, can be both valid and convincing. Finally, we reiterate that from a Bayesian viewpoint, the use of RAR does not pose additional inferential challenges.

3.4 Does using RAR make robust inference difficult if there is potential for time trends?

The issue of time trends caused by changes in the standard of care or by patient drift (i.e. changes in the characteristics of recruited patients over time) is seen as a major barrier to the use of RAR in practice when compared with using ER:

One of the most prominent arguments against the use of AR [RAR] is that it can lead to biased estimates in the presence of parameter drift. (Thall et al., 2015)

A more fundamental concern with adaptive randomization, which was noted when it was first proposed, is the potential for bias if there are any time trends in the prognostic mix of the patients accruing to the trial. In fact, time trends associated with the outcome due to any cause can lead to problems with straightforward implementations of adaptive randomization. (Korn and Freidlin, 2011a)

Both papers cited above show (for Thompson sampling procedures) that time trends can dramatically inflate type I error above the target α level when using standard analysis methods, and induce bias into the MLE. Further simulation results on the impact of time trends for BRAR procedures for two-arm trials with binary outcomes are given in Jiang et al. (2020). Villar et al. (2018) present a simulation study for different time trend assumptions and a variety of RAR procedures in trials with binary outcomes including the multi-arm setting.

As an illustrative numeric example from Villar et al. (2018), consider a two-arm trial with binary outcomes, where n = 100 and patients are randomized in groups of size 10. Suppose there is a linear upward trend in p_0 , so that the overall time trend within the trial

$$D = Pr(Y_{0,i} = 1 \mid 90 < i \le 100) - Pr(Y_{0,i} = 1 \mid 0 < i \le 10)$$

varies in $D \in \{0, 0.01, 0.02, 0.04, 0.08, 0.16, 0.24\}$. In this case, the optimal allocation of Rosenberger et al. (2001) had an almost constant type I error rate, just above the nominal 0.05 level. The Thompson sampling variant proposed by Thall and Wathen (2007) had an inflated type I error rate (about 0.09) even without any time trend (i.e. D = 0), which increased to almost 0.15 when D = 0.24. Finally, the patient-benefit oriented FLGI rule (Villar et al., 2015b) had a type I error rate going from 0.05 to almost 0.25 as D increased from 0 to 0.24.

Although time trends can inflate the type I error when using RAR procedures, there are two important caveats given in Villar et al. (2018). Firstly, certain power-oriented RAR procedures appear to be effectively immune to time trends. In particular, RAR procedures that protect the allocation to the control arm in some way are particularly robust. A possible explanation is that those rules have a smaller imbalance, as suggested in the recent paper by Antognini et al. (2021a). Secondly, a largely ignored but highly relevant issue to consider is the size of the trend and its likelihood of occurrence in a specific trial:

... the magnitude of the temporal trend necessary to seriously inflate the type I error of the patient benefit-oriented RAR rules need to be of an important magnitude (i.e. change larger than 25% in its outcome probability) to be a source of concern.

A more general issue around time trends is that they can invalidate the key assumption that observations about treatments are exchangeable (i.e., that subjects receiving the same treatment arm have the same probability of success). This, in turn, invalidates commonly used frequentist and Bayesian models, and hence the inference of the trial data. Type I error inflation and estimation bias can be seen as examples of this wider issue.

As Proschan and Evans (2020) put it, temporal trends are likely to occur in two settings:

...1) trials of long duration, such as platform trials in which treatments may continually be added over many years and 2) trials in infectious diseases such as MERS, Ebola virus, and coronavirus.

Despite this, little work has looked at estimating these trends, especially when doing so to inform a trial design choice in the midst of an epidemic. Investigating both of these points would be essential

to be able to make a sound assessment as to the relative value of using RAR in a particular setting or not. For a recent example along these lines see Johnson et al. (2021), where the use of RAR is considered in a two-arm vaccine trial for COVID-19 with an underlying SEIR model to simulate the epidemics (and including linear trends).

As mentioned in Section 3.2, one method to protect for type I error inflation when using RAR is to use a re-randomization test (or more generally, randomization-based inference). Simulation studies illustrating this can be found in Galbete et al. (2016); Villar et al. (2018); Johnson et al. (2021). However, these last two also show that this can come at the cost of a considerably reduced power compared with using an unadjusted testing strategy. More recently, Wang and Rosenberger (2021) showed how to construct confidence intervals for randomization tests that are robust (in terms of coverage) to time trends in patient responses.

An alternative to randomization-based inference is to use a stratified analysis at the end of a trial using RAR. This was first proposed by Jennison and Turnbull (2000) for group-sequential designs, with subsequent work by Coad (1992); Karrison et al. (2003); Korn and Freidlin (2011a); Zhang et al. (2021). These papers show that a stratified analysis can eliminate the type I error inflation induced through time trends. However, Korn and Freidlin (2011a) also showed that using block randomization and subsequently block-stratified analysis can reduce the trial efficiency, in terms of increasing the required sample size and the chance of patients being assigned to the inferior treatment.

Another approach is to explicitly incorporate time-trend information into the regression analysis. Jennison and Turnbull (2001) developed theory that allows the incorporation of polynomial time trends as covariates in a general normal linear regression model for group sequential designs, while Coad (1991) modified a class of sequential tests to incorporate a linear time trend for normallydistributed outcomes. Meanwhile, Villar et al. (2018) assessed incorporating the time trend into a logistic regression (for binary responses), and showed that this can alleviate the type I error inflation of RAR procedures, if the trend is correctly specified and the associated covariates are measured and available. However, this can result in a loss of power and complicate estimation (due to the technical problem of separation).

Finally, it is possible to try control the impact of a time-trend *during* randomization. Rosenberger et al. (2011) proposed a covariate-adjusted response-adaptive procedure for a two-armed trial that can take a specific time trend as a covariate. More recently, Jiang et al. (2020) proposed a BRAR procedure that includes a time trend in a logistic regression model, and uses the resulting posterior probabilities as the basis for the randomization probabilities. This model-based procedure controls the type I error rate and mitigates estimation bias, but at the cost of a reduced power.

Summary

Large time trends can inflate the type I error when using RAR procedures, and the inflation is worse for more imbalanced RAR procedures (i.e. those that are more patient-benefit oriented). However, those RAR procedures that protect the allocation to the control arm or that clip the allocation probabilties are particularly robust. For other types of RAR procedures, analysis methods exist to mitigate the type I error inflation caused by time trends, although these tend to result in a loss in power. Finally, it is important to note that time trends can affect inference in all types of adaptive clinical trials, and not just those using RAR.

3.5 Is RAR more challenging to implement in practice?

If an investigator has carefully considered the statistical aspects discussed before and decided to adopt a certain RAR in a study, there still remain practical questions to be considered as to how to best implement it in the specific context at hand. Most of these practical issues are common for other randomized designs (both adaptive and non-adaptive). In this section, we focus on a few issues, potentially distinct for RAR, which merit additional discussion.

Measurement/classification error and missing data

The presence of measurement error (for continuous variables) or classification error (for binary variables) and missing data are common in medical research. Many analysis approaches have been proposed to reduce the impact of these issues on statistical inference (see e.g. Guolo (2008), Little and Rubin (2002), and Blackwell et al. (2017)) but limited literature is available on overcoming these issues when data is collected via a RAR procedure. The main concern when there are missing values and/or measurement error is that the sequentially updated allocation probability may become biased, and hence the design will not have its expected properties e.g. in terms of patient benefit. This happens when the unobserved true values come from a distribution that is different to that of the observed values.

To the best of our knowledge, the only work considering classification (or measurement) error in RAR is by Li and Wang (2012) and Li and Wang (2013). They derived optimal allocation targets under a model with constant misclassification probabilities, which could differ between the treatment arms. In the latter paper, the effect of misclassification (in the two-arm setting) on the usual optimal allocation designs was also explored through simulation.

As for missing data, Biswas and Rao (2004) considered the presence of missing responses for a

CARA design. For a two-arm setting with a normal outcome, a probit link function that depends on the covariate adjusted unknown treatment effect parameters is used to construct the allocation probability. Under the assumption of missing at random (see Rubin (1976)) and with a single imputation for the missing responses, they found that the standard deviation and the mean of the proportion of patients assigned to a treatment arm are not affected by the structure of the missing data mechanism. In a thesis by Ma (2013), a new allocation function for CARA in the presence of missing covariates and missing responses is defined.

In Williamson and Villar (2020) a forward-looking bandit-based RAR for Phase II cancer trials with normal outcome is proposed and an imputation method to facilitate its implementation when the outcome using the RECIST categories (Therasse et al., 2000; Eisenhauer et al., 2009) is undefined, e.g. due to death or complete removal of a tumor. They suggest imputing the incomplete data for these extreme cases with random samples drawn from the tails of the distribution. They also showed that imputing in this way was better than not imputing in terms of patient benefit and other metrics. Research for the more complex scenarios, e.g. not missing at random, remains unexplored. Nevertheless, these complex issues have rarely been considered for adaptive trials, except for some simple settings (see e.g. Lee et al. (2018)).

Delayed responses and recruitment rate

The use of RAR is not feasible in clinical trials where the patient outcomes are only observed after all patients have been recruited and randomized. This may happen if the recruitment period is short (e.g. due to a high recruitment rate), or when the outcome of interest takes a long time to observe. One way to address the latter point is to use a surrogate outcome that is more quickly observed. For example, Tamura et al. (1994) used a surrogate response to update the urn when using a RPW rule in a trial treating patients with depressive disorder. Another possibility when outcomes are delayed in some way is to use a randomization plan that is implemented in stages as more data becomes available (like for FLGI). As an example, Zhao and Durkalski (2014) described a two-arm trial for patients suffering acute stroke which was divided into stages: stage 1 was a burn-in period with ER, stage 2 started to maintain covariate imbalance and only in stage 3 did the RAR allocation begin.

In general, as long as some responses are available then RAR can be used in trials with delayed responses, as stated in Hu and Rosenberger (2006, pg. 105):

From a practical perspective, there is no logistical difficulty in incorporating delayed responses into the response-adaptive randomization procedures, provided some responses become available during the recruitment and randomization period. For urn models, the urn is simply updated when responses become available (Wei, 1988). For procedures based on sequential estimation, estimates can be updated when data become available. Obviously, updates can be incorporated when groups of patients respond also, not just individuals.

Although practically speaking there are no difficulties in incorporating delayed responses into the design of RAR procedures, from a hypothesis testing point of view, statistical inferences at the end of the trial can be affected. As noted in Rosenberger et al. (2012), this has been explored theoretically for urn models (Bai et al., 2002; Hu and Zhang, 2004b; Zhang et al., 2007) as well as the DBCD (Hu et al., 2008). These papers show that the asymptotic properties of these RAR procedures were preserved under widely applicable conditions. In particular, when more than 60% of patient responses are available by the end of the recruitment period, simulations show that the power of the trial is essentially unaffected for these procedures.

Patient consent to be randomized

Patient consent protects patients' autonomy, and requires an appropriate balance between information disclosure and understanding (Beauchamp, 1997). There is considerable evidence that the basic elements to ensure informed consent (recall and understanding) can be difficult to ensure even for traditional non-adaptive studies (Sugarman et al., 1999; Dawson, 2009). The added complexity of allocation probabilities that may (or may not) change in response to accumulated data only makes achieving patient consent more challenging. Understanding the caveats of each randomization algorithm has proven hard for statisticians, illustrating the challenge of explaining these concepts to the general public and expecting them to make an informed decision , especially when their health is at stake. Moreover, since these novel adaptive procedures are still rarely used, there is little practical experience to draw upon. Randomized Controlled Trials (RCTs) ideally also require a level of doubleblinding, which makes the balance between information disclosure and consenting patients during the trial particularly hard for studies that use RAR. Since RAR requires the use of accumulated data, there is the risk of indirect disclosure of some of this information as patients are consented.

Implementing randomization changes during a study

Randomization of patients in clinical trials, whether adaptive or not, must be done in accordance with standards of good clinical practice. As such, in most clinical trials randomization is done through a dedicated and secure web-based system that will typically be used by several members of the trial team and is available 24/7. In the UK, for example, most clinical trials units will outsource their randomization to external companies. This outsourcing can end up limiting the ways in which randomization can actually be implemented in a trial to those that are currently offered by such companies. To date and to the best of the authors' knowledge, in the UK there is no company offering a RAR portfolio, and so every change in a randomization ratio is treated as a trial change (and charged as such) rather than being considered an integral part of the trial design. Beyond the extra costs and limitations to the use of RAR in practice that this brings, it can introduce unnecessary delays as the randomization of patients needs to be stopped while the change is implemented. This can certainly become an important deterrent to the use of RAR in practice, as this can imply a much larger effort to implement the randomization procedure and ensure that it is compliant with regulations.

A related issue is that of preserving treatment blinding which is key to the integrity of clinical trials. This is particularly important when using RAR, as when an investigator knows which treatment is more likely to be allocated in the future, selection bias is more likely to occur. In most cases, preserving blindness will require the appointment of an independent statistician (which requires extra resources) to handle the interim data and implement the randomization ratios, or a data manager can provide clean data to an external randomization provider who can then update the randomization probabilities independently of the clinical and statistical team. A further discussion on some of the practical issues around handling interim data and unblinding can be found in Sverdlov and Rosenberger (2013b).

3.6 Is using RAR in clinical trials (more) ethical?

Ethical reasons are the most cited arguments in favor of using RAR to design clinical trials.

Our explicit goal is to treat patients more effectively, but a happy side effect is that we learn efficiently. (Berry, 2004)

Research in response-adaptive randomization developed as a response to a classical ethical dilemma in clinical trials. (Hu and Rosenberger, 2006)

Nevertheless, there are also arguments that RAR may not be ethically preferred.

For RCTs where treatment comparison is the primary scientific goal, it appears that in most cases designs with fixed randomization probabilities and group sequential decision rules are preferable to AR scientifically, ethically and logistically (Thall et al., 2016)

Clinical research poses several ethical challenges. Indeed, there is an inevitable tension between clinical research and clinical practice, as the latter is concerned with best treating an individual patient while the former is focused on patients external to the trial. Clinical research is associated with a clinical trial whose main aims are primarily the inferential and estimation goals described in Section 1.2. Clinical practice is directly concerned with patient benefit goals which are, at best, secondary aims in traditional clinical trials. Such ethical questions are becoming ever more discussed as personalized treatment becomes more embedded into research, as is the case for oncology (London, 2018). Although the idea of "treating more patients in the trial effectively" using RAR appears to be ethically attractive, particularly from the recruited patients' perspective, the extent to which these and other adaptive designs are more "ethical" than traditional designs is only starting to be formally addressed by ethicists.

In this section, we do not aim to answer if RAR is (more) ethical or not, as this requires a specific answer for each method and trial context. Instead, we review key concepts that could affect this answer and that come from formal discussions by ethicists.

The "equipoise" concept and the ethical grounds for randomizing patients

Equipoise is traditionally defined as a state of uncertainty of the individual investigator regarding the relative merits of two or more interventions for some population of patients. Such uncertainty justifies randomizing patients to treatments as this does not imply knowingly disadvantaging patients by doing so. This concept was considered too narrow and therefore extended to allow for randomizing patients when there is "honest, professional disagreement among expert clinicians" about the relative clinical merits of some interventions for a particular patient population (Freedman, 1987). This broader definition of equipoise is known as 'clinical equipoise' while the first one is known as 'theoretical equipoise'.

An argument against the use of RAR has been that it violates the principle of equipoise on which clinical trials (or medical research more generally) is based upon Laage et al. (2017). Changing the randomization probabilities in light of patients' responses may be viewed as breaking equipoise, because the updated allocation weights reflect the relative performance of the interventions in question. Once the randomization weights become unbalanced, the study has a preferred treatment and allocating participants to treatments regarded as inferior could be considered unethical, as it violates the concern for welfare. However, this argument that RAR is *unethical* because it breaks equipoise is based on two assumptions: 1) randomization ratios reflect a single agent's beliefs about the relative merits of the interventions being tested in a study; and 2) equipoise is a state of belief in which the relevant probabilities are assumed to be equally balanced. Neither of these two assumptions are consistent with the definition of 'clinical equipoise' as the clinical community is certainly composed of more than one agent and an honest disagreement among them will not necessarily take a 50%-50% split of opinions.

Patient horizon (individual and collective ethics)

The ethical value of RAR (and of any other trial design) depends directly on the trial's specific aim in relation to its context. For example, a feature that can considerably affect comparisons between design options is that of disease prevalence. The concept of prevalence is linked to that of patient horizon (Anscombe, 1963; Colton, 1963). Suppose a clinical trial is being planned where T denotes the size of the "patient horizon" for that study, i.e. those patients within and outside of the trial who will benefit from its conclusions. The precise value of T is never known, but its order of magnitude can considerably impact the relative merits of competing goals for the study. A trial relevant to patients with coronary artery disease will have the vast majority of the patient horizon outside of the trial, making the inferential goals of the study of paramount importance. On the other hand, a rare pediatric cancer is likely to have a large proportion of the patient population included in the trial, heightening the tension between patient benefit and inferential goals. Similar thoughts apply in the context of emerging life-threatening diseases (e.g. the Ebola outbreak or the current COVID-19 pandemic), where the patient horizon can be short for reasons other than prevalence. Despite the above reasoning about the relative merits of potential conflicting goals in a clinical trial, if the choice of design is based only on inferential considerations, there will be many instances in which a design may be considered inferior from a patient benefit viewpoint.

The impact of T on the ethical comparison of designs depends on considerations around individual and collective ethics and potential conflicts between these two. As Tamura et al. (1994, pg. 775) express it, RAR "represents a middle ground between the community benefit and the individual patient benefit" and because of this "it is subject to attack from either side". This point has been well discussed and formally studied in the statistical literature (see Berry and Eick (1995); Cheng et al. (2003); Berry (2004) for some examples). Despite this, prevalence of a disease is almost never taken into account, neither in practice when designing trials nor in many methodological articles comparing RAR from an ethical point of view. Lee and Lee (2021) is a recent work attempting to address this. They propose a utility function for the evaluation of RAR, which includes a penalty for assigning patients to the inferior arm while accounting for patient benefit both within and beyond the trial.

Two-armed versus multiple armed trials

A final point that can affect ethical judgments about a trial design and of a RAR procedure is the number of treatment arms. In a two-armed setting, conflict between ethical (patient benefit metrics) and statistical features (inferential and estimation metrics) are such that there is little scope for a RAR design to be superior to a ER approach in all metrics. In the multi-armed setting (including platform trials), this does not have to be the case, and depending on the main objective of the trial (e.g. the specific power definition used), designs using RAR can be superior to ER in the sense that they can achieve both efficiency and ethical gains over a traditional RCT, as discussed in Section 3.2.

4 Recommendations and Conclusions

In this paper, we aimed to illustrate the breadth of the class of RAR procedures and present an appraisal of well established views about RAR in general. In doing so, we illustrated the wide variety of ways that RAR procedures are assessed in terms of operating characteristics, patient benefit properties and other practical issues. We now provide some guidance on the use of RAR in clinical trials, summarizing our broad "lessons learned" from the literature review that went into writing this paper.

4.1 Lessons learned

Consistent reporting of operating characteristics and other metrics

It is important to carefully define the metrics used to evaluate RAR procedures, even when they may seem 'obvious'. One key example is the use of 'power', which can have multiple definitions in the multi-arm trial setting. In terms of metrics to report, we would encourage a broad look at multiple metrics and not just the standard *inferential* operating characteristics such as type I errors. Additionally, *estimation* metrics are relatively under-reported in the literature and so we would also encourage more reporting of metrics such as the average bias and variability of estimators. Similarly, since many RAR procedures have patient benefit as an implicit or explicit goal, we recommend including at least one *patient benefit* metric (such as ENS or sample size imbalance – see below and Section 1.2) when comparing RAR procedures. This comparison is especially important when comparing RAR against ER.

Sample size imbalance

Firstly, we note that much of the RAR literature does not report metrics related to sample size imbalance. Therefore, it is unclear to what extent different RAR procedures are affected by issues such as an increased probability of allocating more patients to an inferior arm. Section 3.1 gives some new results in that direction, but further research is needed.

If sample size imbalance is of particular concern in a specific trial context, our recommendation is to consider the use of constraints to avoid imbalance, such as the constrained optimization approach of Williamson et al. (2017). Recently Lee and Lee (2021) also proposed an adaptive clip method (i.e. having a lower bound on the allocation probabilities) that can be used in conjunction with Thompson sampling based approaches to reduce the chance of imbalance. We reiterate though that (potential) sample size imbalances need to be carefully evaluated in light of other performance measures: restricting imbalance limits the potential for the patient benefit gains RAR can attain. Of course, if sample size imbalance needs to be strictly controlled in a trial setting, a restricted randomization scheme (such as permuted block randomization) may be more appropriate than using a RAR procedure.

Time trends and patient drift

As discussed in Section 3.4, while randomization-based inference seems to be a solution to this concern, it can be very inefficient with a substantial loss in power. One recommendation therefore is to model the trend as realistically as possible and consider less frequent adaptations and clipped procedures if time trends are a genuine concern. Linked to this point, there has been little work estimating the likelihood and magnitude of time trends in practice, especially in relevant contexts such as emerging epidemics. More research would be very useful in helping to determine whether RAR would be appropriate for specific trial contexts.

'Optimal' can have different meanings

We suggest caution with the use of 'optimal' to describe RAR procedures as this can have many different meanings. We recommend a broader definition of *optimality*, one that moves away from only including optimal allocation targets and instead encompasses all RAR families that have some form of optimality (or near optimality) ensured. Consequently, we encourage researchers to explicit say in what sense a procedure is 'optimal' when using this terminology.

Simulations

We emphasize the importance of exploring a wide parametric space in simulations (and not only subsets of interest) when exploring the properties of RAR procedures. As an example of where this would be important, Neyman allocation maximizes power but for $p_0 + p_1 > 1$ will assign more patients to the inferior arm (see Section 3.2). Similar diversified behavior can be found for the RPW rule, where the limiting distribution of the allocation proportion depends on whether $p_0 + p_1 > 3/2$ or not (Rosenberger and Lachin, 2016).

Similarly, we also encourage investigators to openly discuss when their findings may not apply to other RAR families. This should reduce the chances of readers misunderstanding the scope of conclusions about a specific family of RAR procedures. More generally, definitive statements based only on simulation results should be regarded with an appropriate degree of caution. Currently there are no universally agreed on set of rules on how to conduct simulation studies (although useful guidelines have recently been proposed by Morris et al. (2019)). Hence it is not surprising that simulations of RAR designs may be inconclusive and when performed by different researchers can lead to different conclusions.

What methodological research is needed

From a methodological perspective, there are a number of open research areas to explore further. A key area to address is that of efficient inference methods that will be valid when using RAR more generally. As discussed in Section 3.3, one simple approach is to use asymptotic arguments for inference. However, these arguments do not apply to all classes of RAR, such as patient-benefit oriented ones. On the other hand, inferential methods such as randomization-based inference that are guaranteed to be valid for small samples (or more general conditions such as time trends) can suffer from low power. Hence, a fruitful area of research would be to develop new inferential procedures that apply to small samples and do not suffer from a large loss in power. As a recent example along these lines, see Barnett et al. (2020).

Relatively little research has considered how to account for missing data or measurement error at design stage when using RAR in an experiment. Adjusted confidence intervals for experiments using RAR procedures have also received less attention in the literature. In terms of design aspects, RAR has the under-explored potential for addressing delicate issues when designing studies with composite or complex endpoints. Finally, it is still unclear in general as to how trial designs incorporating RAR compare with well-chosen GS and MAMS designs.

More generally, we encourage those who are developing RAR methods to be aware of the ongoing debate and contextualize their research within it. To avoid confusion when developing new proposals, it can be helpful to define terminology carefully, report a wide range of metrics and to be more explicit about the potential limits of the conclusions that are made.

Ethical considerations

We believe the issue of the ethics of RAR should receive more attention from ethicists and that collaborations between ethicists and statisticians are needed to fully address the caveats and complexities of this broad family of methods. Arguments that involve ethics should ideally be jointly discussed with ethicists and statisticians. We also believe that positions based purely on statistical or ethical arguments in isolation are likely to be incomplete. First, RAR contains a large family of methods to which almost no generalization is true. More importantly, because the trial context matters significantly, making compromises between statistical and ethical objectives can have very different implications under different settings.

Ideally, how such an interaction between ethics and statistics could proceed is as follows (as suggested by an anonymous reviewer). Ethics could inform the relative importance of a trials goals. Once a balance between individual and collective benefit is considered ethical, a statistical design that achieves that most efficiently can be proposed by the statistician. The ethical aspects can be revisited in light of the resulting properties of the statistical design. For example, suppose RAR is chosen to deliver a certain level of patient benefit to patients in the current trial. This RAR procedure may require an increase in the trial size to preserve the minimum inferential properties for future patients to consider it "ethical". In that case, depending on the prevalence of the disease and the general context, the larger clinical trial using the original RAR procedure may still delivers the most benefit to all patients and remains the preferred option. If this is not the case, then the ethics-design choice would be revisited.

Practical issues

As a general point (and one we more fully appreciate following recent discussions with applied trial statisticians), it is crucial to not consider statistical or methodological issues in isolation of practical issues. This may be key for the design of any experiment, but is more important for RAR and adaptive designs in general. As an example discussed in Section 3.5, selection bias may be a big issue in some contexts, and if blinding is not possible, then the use of RAR may be less appropriate. Hence, we encourage greater collaboration and discussion between methodologists and applied trialists to ensure that methods are developed and explored with practical considerations in mind.

One RAR does not fit all experiments

Firstly, we emphasize that in this paper we are not advocating the use of RAR in all trial settings (nor in any setting in particular). There will be many contexts where other forms of trial adaptation or even an ER design may be preferable for both methodological or practical reasons. Indeed, this is a problem to consider with adaptive trials in general – sometimes it may be better to 'keep it simple' and use traditional (non-adaptive) designs instead (Wason et al., 2019). However, if the use of RAR is considered, it is helpful to remember that RAR encompasses a large set of possible design options, rather than being a unique technique to either include or not. The number of possible ways to implement RAR in a clinical trial is far too large to give general statements that apply to all contexts. As highlighted above, we encourage a broad look at multiple metrics when considering a specific RAR procedure, as the design may perform very well according to one metric but very badly according to another.

Indeed, such trade-offs are ubiquitous and in many cases unavoidable, so the best one can hope for is to be aware of them when making a design choice. RAR procedures can address a specific need at the expense of a cost in a different area, and this needs to be made explicit at the design stage. There is no perfect trial design, but some trade-offs might be acceptable in certain cases (or even necessary) while the same trade-offs can be rejected in other contexts. Hence, a RAR procedure should be chosen carefully according to the specific context and goals of a trial, in light of the practical challenges and constraints that implementing RAR poses. We expand on this idea in the following section.

4.2 Towards a roadmap for the use of RAR in practice

We would like to end with some further thoughts towards a roadmap for selecting a RAR procedure (or indeed using ER) as part of a trial design. As noted by an anonymous reviewer, the approach of starting with a set of different RAR procedures, finding their operating characteristics (and other metrics), and then seeing which of these RAR are appealing, is perhaps going in the wrong direction. Instead, a preferable approach is to explicitly start by defining the type of trial and the investigators' priorities in setting goals for the trial, and to then select a RAR design suited to these goals. We expand on these different aspects below.

Types of trials

Clinical trials can be classed into different types based on factors such as the medical condition(s) in question, the phase of clinical development, the number of treatment arms and the endpoint type. Each of these factors naturally influences the aims of the trial and hence the potential appropriateness of a RAR procedure. Some general considerations are:

- Medical condition(s) in question: this will determine a large number of relevant factors, including the patient horizon of trial, and hence the relative importance of the trial goals (see below). Considerations for a rare disease trial versus a trial for a common chronic condition will potentially be very different, for example.
- Phase of clinical development: this also affects the aims of the trial. For example, phase III confirmatory trials typically have strict error constraints, whereas these are far less important for early phase trials (and the 'power' used may also change).
- Number of treatment arms: There are potentially greater benefits of RAR in a multi-arm trial compared with a two-arm trial. In the two-armed setting, there is usually a conflict between patient benefit and inferential (or estimation) goals, whereas in multi-armed trials RAR there is more scope for achieving gains in all metrics. As well, in multi-arm trials, it is natural to consider dropping poorly performing treatment arms, and RAR offers an intermediate option of

reducing numbers of treatments.

• Endpoints: As discussed in Section 3.5, if there is a long delay in observing each subject's response (and no good intermediate/surrogate outcome) then RAR is less appropriate. In general, greater benefits require quickly observable outcomes that allow timely updates of randomization probabilities. Further specific considerations may be needed as different RAR procedures may be specifically tailored to binary or continuous endpoints (for example). As well, if the response variance is expected to differ between treatment arms, the use of RAR schemes can improve on estimation precision.

The aims of the trial

Clinical trials have different objectives to consider at a design stage. The aims of many clinical trials fall into two broad categories:

- Determine how best to treat future patients after the trial concludes while avoiding (or minimizing) harm to patients in the trial;
- Optimize treatment of patients in the trial itself (i.e. treat patients in the trial as effectively as possible).

Typically, goal 1) is the most important, particularly for phase III confirmatory trials for relatively common medical conditions. For this objective, the inferential and estimation properties of a design are of paramount importance. Goal 2) is less commonly considered, possibly because "future" and "present" patient benefit can compete and it may not possible to improve one unless at the expense of each other. However, in some settings, goal 2) may play a more significant role, a key example being a rare disease trial where a substantial proportion of the patient horizon will be within the trial itself.

Depending on the relative importance of these goals, different classes of RAR procedures may be more appropriate. For example, in the context of a two-arm trial with binary outcomes, if 1) is the main goal, one can consider the use of RAR with a formal power constraint, such as the optimal allocation of Rosenberger et al. (2001). Conversely, if 2) is the main goal, one can consider the use of more patient-benefit orientated RAR procedures, such as the FLGI. Of course this is a simplified example, in isolation of the type of trials factors discussed before. We encourage methodologists, trial statisticians and clinical investigators to carefully identify the type and aims of the trial together before selecting an appropriate trial design which may (or may not) include the use a RAR procedure that is suited to the trial goals.

4.3 Concluding remarks

RAR methods have received as much theoretical attention as they have generated long-running debates, especially during health crises like the COVID-19 pandemic. This is not surprising, as one reason that drives the desire to change randomization ratios in clinical trials is to better respond to difficult ethical challenges under pressing conditions. However, for such debates to be useful and meaningful, it is important to bear in mind that generalizations within such a large class of methods run the risk of being partial and inadvertently misleading.

Our hope is that this paper motivates researchers to address some of the issues mentioned with new ideas that work to offer most of the potential advantages that RAR can bring with fewer of its downsides while taking the trial context into account. With the increasing use of response-adaptive procedures in machine learning and data science more generally, this presents a golden opportunity for biostatisticians to embrace and lead the development of this wide adaptive class in both theory and practice.

Acknowledgments

The authors thank Peter Jacko for many helpful and constructive comments on an earlier version of this manuscript, Andi Zhang for providing code for the FLGI procedures used in the simulation in Section 3.1, Ayon Mukherjee for suggesting the use of the drop-the-loser rule in Section 3.1, Arina Kazimianec for previous work looking at sample size imbalance which helped motivate Section 3.1, and Nikolaos Skourlis for screening through the relevant literature on model-based adaptive randomization approaches. The authors acknowledge funding and support from the UK Medical Research Council (grants MC_UU_00002/15 (SSV), MC_UU_00002/3 (BCL-K), MC_UU_00002/6 (DSR), MR/N028171/1 (KML)), the Biometrika Trust (DSR) and the NIHR Cambridge Biomedical Research Centre (BRC-1215-20014) (DSR, KML, BCL-K, SSV).

References

- ANGUS, D.C. (2020). Optimizing the Trade-off Between Learning and Doing in a Pandemic. JAMA, 323(19) 1895–1896.
- ANGUS, D.C., BERRY, S., LEWIS, R.J., AL-BEIDH, F., ARABI, Y., VAN BENTUM-PUIJK, W., BHIMANI, Z., BONTEN, M., BROGLIO, K., BRUNKHORST, F., CHENG, A.C., CHICHE, J.D., DE

JONG, M., DETRY, M., GOOSSENS, H., GORDON, A., GREEN, C., HIGGINS, A.M., HULLEGIE, S.J., KRUGER, P., LAMONTAGNE, F., LITTON, E., MARSHALL, J., MCGLOTHLIN, A., MCGUIN-NESS, S., MOUNCEY, P., MURTHY, S., NICHOL, A., O'NEILL, G.K., PARKE, R., PARKER, J., ROHDE, G., ROWAN, K., TURNER, A., YOUNG. P., DERDE, L., MCARTHUR, C. and WEBB, S.A. (2020). The Randomized Embedded Multifactorial Adaptive Platform for Community-acquired Pneumonia (REMAP-CAP) Study: Rationale and Design. *Annals of the American Thoracic Society*, **17(7)** 879–891.

- ANSCOMBE, F.J. (1963). Sequential medical trials. Journal of the American Statistical Association 58 365–383.
- ANTOGNINI, A.B. and GIOVAGNOLI, A. (2010). Compound optimal allocation for individual and collective ethics in binary clinical trials. *Biometrika*, **97(4)** 935–946.
- ANTOGNINI, A.B. and GIOVAGNOLI, A. (2015). Adaptive Designs for Sequential Treatment Allocation, Chapman and Hall/CRC Press, Boca Raton.
- ANTOGNINI, A.B. and MAGORAIOU, Z. (2011). The covariate-adaptive biased coin design for balancing clinical trials in the presence of prognostic factors. *Biometrika*, **98** 519–535.
- ANTOGNINI, A.B. and MAGORAIOU, Z. (2012). Multi-objective optimal designs in comparative clinical trials with covariates: the reinforced doubly-adaptive biased coin design. *The Annals of Statistics*, 40 1315–1345.
- ANTOGNINI, A.B., VAGHEGGINI, S. and ZAGORAIOU, M. (2018a). Is the classical Wald test always suitable under response-adaptive randomization? *Statistical Methods in Medical Research*, **27(8)** 2294–2311.
- ANTOGNINI, A.B., VAGHEGGINI, S., ZAGORAIOU, M. and NOVELLI, M. (2018b). A new design strategy for hypothesis testing under response adaptive randomization *Electronic Journal of Statistics*, **12(2)** 2454–2481.
- ANTOGNINI, A.B., NOVELLI, M. and ZAGORAIOU, M. (2021a). A simple solution to the inadequacy of asymptotic likelihood-based inference for response-adaptive clinical trials. *Statistical Papers*, Advanced access, doi:10.1007/s00362-021-01234-3
- ANTOGNINI, A.B., NOVELLI, M. and ZAGORAIOU, M. (2021b). A new inferential approach for response-adaptive clinical trials: the variance-stabilized bootstrap. *TEST*, Advanced access, doi:10.1007/s11749-021-00777-9

- ARMITAGE, P. (1985). The Search for Optimality in Clinical Trials. International Statistical Review 53(1) 15–24.
- ATKINSON, A.C. and BISWAS, A. (2014). Randomized Response-Adaptive Designs in Clinical Trials. CRC Press, Boca Raton.
- ATKINSON, A.C., BISWAS, A. and PRONZATO, L. (2011). Covariate-balanced response-adaptive designs for clinical trials with continuous responses that target allocation probabilities. *Technical Report NI11042-DAE*, Isaac Newton Institute for Mathematical Sciences, Cambridge.
- AUER, P., CESA-BIANCHI N. and FISCHER, P. (2002). Finite-time Analysis of the Multiarmed Bandit Problem. *Machine Learning* **47(2–3)** 235–256.
- BAI, Z.D., HU, F. and ROSENBERGER, W.F. (2002). Asymptotic properties of adaptive designs for clinical trials with delayed responses. *Annals of Statistics*, **30** 122–139.
- BARNETT, H.Y., VILLAR, S.S., GEYS, H. and JAKI, T. (2020). A Novel Statistical Test for Treatment Differences in Clinical Trials using a Response Adaptive Forward Looking Gittins Index Rule. arXiv preprint, arXiv:2011.03270.
- BAROHN, R.J., GAJEWSKI, B., PASNOOR, M., BROWN, A., HERBELIN, L.L., KIMMINAU, K.S., MUDARANTHAKAM, D.P., JAWDAT, O., DIMACHKIE, M.M. and PATIENT ASSISTED INTERVEN-TION FOR NEUROPATHY: COMPARISON OF TREATMENT IN REAL LIFE SITUATIONS (PAIN-CONTROLS) STUDY TEAM (2021). Patient Assisted Intervention for Neuropathy: Comparison of Treatment in Real Life Situations (PAIN-CONTROLS): Bayesian Adaptive Comparative Effectiveness Randomized Trial. JAMA Neurology 78(1) 68–76.
- BARKER, A.D., SIGMAN, C.C., KELLOFF, G.J., HYLTON, N.M., BERRY, D.A. and ESSERMAN, L.J. (2009). I-SPY 2: An adaptive breast cancer trial design in the setting of neoadjuvant chemotherapy. American Society for Clinical Pharmacology and Therapeutics 86 97–100.
- BARTLETT, R., ROLOFF, D., CORNELL, R., ANDREWS, A., DILLON, P. and ZWISCHENBERGER, J. (1985). Extracorporeal Circulation in Neonatal Respiratory Failure: A Prospective Randomized Study. *Pediatrics Journal* **76(4)** 479–487.
- BEAUCHAMP, T.L. Informed consent. In Medical Ethics, 2nd edition, 185—208. ed. Robert M. Veatch, Boston: Jones and Bartlett.

- BELLO, G.A. and SABO, R.T. (2016). Outcome-adaptive allocation with natural lead-in for threegroup trials with binary outcomes. *Journal of Statistical Computation and Simulation* 86(12) 2441– 2449.
- BERRY, D.A. (2004). Bayesian Statistics and the Efficiency and Ethics of Clinical Trials. Statistical Science 19(1) 175–187.
- BERRY, D.A. and EICK, S.G. (1995). Adaptive assignment versus balanced randomization in clinical trials: a decision analysis. *Statistics in Medicine* **14(3)** 231–246.
- BERRY, S.M., PETZOLD, E.A., DULL, P., THIELMAN, N.M., CUNNINGHAM, C.K., COREY, G.R., MCCLAIN, M.T., HOOVER, D.L., RUSSELL, J., GRIFFISS, J.M. and WOODS, C.W. (2016). A response adaptive randomization platform trial for efficient evaluation of Ebola virus treatments: A model for pandemic response. *Clinical Trials*, 13(1), 22–30.
- BISWAS, A. and RAO, J. N. K. (2004). Missing responses in adaptive allocation design. *Statistics & Probability Letters*, **70(1)** 59–70.
- BLACKWELL, M., HONAKER, J. and KING, G. (2017). A unified approach to measurement error and missing data: overview and applications. *Sociological Methods & Research*, **46(3)** 303–341.
- BOWDEN, J. and TRIPPA, L. (2017). Unbiased estimation for response adaptive clinical trials. *Statistical Methods in Medical Research* **26(5)** 2376–2388.
- BRITTAIN, E.H. and PROSCHAN, M.A. (2016). Comments on Berry et al.'s response-adaptive randomization platform trial for Ebola. *Clinical Trials* **13(5)** 566–567.
- BUBECK, S. and CESA-BIANCHI (2012). Regret Analysis of Stochastic and Nonstochastic Multi-armed Bandit Problems. *Foundations and Trends in Machine Learning* **5(1)** 1–122.
- BURTON, P.R., GURRINA, L.C. and HUSSEY, M.H. (1997). Interpreting the clinical trials of extracorporeal membrane oxygenation in the treatment of persistent pulmonary hypertension of the newborn. *Seminars in Neonatology* **2** 69–79.
- CAREY, L.A. and WINER, E.P. (2016). I-SPY 2 Toward More Rapid Progress in Breast Cancer Treatment New England Journal of Medicine 375 83–84.
- CHENG, Y., SU, F. and BERRY, D.A. (2003). Choosing sample size for a clinical trial using decision analysis. *Biometrika* **90(4)** 923–936.

- CHEVRET, S. (2012). Bayesian adaptive clinical trials: a dream for statisticians only? *Statistics in Medicine* **31(11-12)** 1002–1013.
- CHOW, S.C. and CHANG, M. (2007). Adaptive Design Methods in Clinical Trials. Chapman and Hall/CRC Press, Boca Raton.
- COAD, D.S. (1991). Sequential tests for an unstable response variable. *Biometrika* 78(1) 113–121.
- COAD, D.S. (1992). A comparative study of some data-dependent allocation rules for Bernoulli data. Journal of Statistical Computation and Simulation 40(3–4), 219–231.
- COAD, D.S. and GOVINDARAJULU, Z. (2000). Corrected confidence intervals following a sequential adaptive trial with binary response. *Journal of Statistical Planning and Inference* **91** 53–64.
- COAD, D.S. and IVANOVA, A. (2001). Bias calculations for adaptive urn designs. *Sequential Analysis* **20** 229–239.
- COLTON, T. (1963). 963). A model for selecting one of two treatments. Journal of the American Statistical Association **58** 388–400.
- DAS, S. and LO, A.W. (2017). Re-inventing drug development: A case study of the I-SPY 2 breast cancer clinical trials program *Contemporary Clinical Trials* **62** 168–174.
- DAWSON, A. (2009). The normative status of the requirement to gain an informed consent in clinical trials: Comprehension, obligations and empirical evidence. In The limits of consent: A sociolegal approach to human subject research in medicine, ed. Oonagh Corrigan, John McMillan, Kathleen Liddell, Martin Richards, and Charles Weijer, 99—113. Oxford: Oxford University Press.
- DUAN, L. and HU, F. (2009). Doubly-adaptive biased coin designs with heterogenous responses. Journal of Statistical Planning and Inference 139 3220–3230.
- EISELE, J.R. (1994). The double adaptive biased coin design for sequential clinical trials. Journal of Statistical Planning and Inference 38 249–261.
- EISENHAUER, E.A., THERASSE, P., BOGAERTS, J., SCHWARTZ, L.H., SARGENT, D., FORD, R., DANCEY, J., ARBUCK, S., GWYTHER, S., MOONEY, M., RUBINSTEIN, L., SHANKAR, L., DODD, L., KAPLAN, R., LACOMBE, D. and VERWEIJ, J. (2009). New response evaluation criteria in solid tumours: revised RECIST guideline (version 1.1). European Journal of Cancer, 45(2) 228–247.

- FAN, L., YEATTS, S.D., WOLF, B.J., MCCLURE, L.A., SELIM, M. and PALESCH, Y.Y. (2018). The impact of covariate misclassification using generalized linear regression under covariate-adaptive randomization. *Statistical Methods in Medical Research*, 27(1) 20–34.
- FASERU, B., ELLERBECK, E.F., CATLEY, D., GAJEWSKI, B.J., SCHEUERMANN, T.S., SHIREMAN, T.I., MUSSULMAN, L.M., NAZIR, N., BUSH, T. and RICHTER, K.P. (2017). Changing the default for tobacco-cessation treatment in an inpatient setting: study protocol of a randomized controlled trial. *Trials* 18 379.
- FLOURNOY, N., HAINES, L.M. and ROSENBERGER, W.F. (2013). A Graphical Comparison of Response-Adaptive Randomization Procedures. Statistics in Biopharmaceutical Research, 5(2) 126– 141.
- FREEDMAN, B. (1987). Equipoise and the Ethics of Clinical Research. New England Journal of Medicine 317 141–145.
- GALBETE, A. and ROSENBERGER, W.F. (2016). On the use of randomization tests following adaptive designs. *Journal of Biopharmaceutical Statistics* **26(3)** 466–474.
- GALBETE, A., MOLER, J.A. and PLO, F. (2016). Randomization tests in recursive response-adaptive randomization procedures. *Statistics* **50(2)** 418–434.
- GRIEVE, A.P. (2017). Response-adaptive clinical trials: case studies in the medical literature. *Pharmaceutical Statistics*, 16(1) 64–86.
- GU, X. and LEE, J.J. (2010). A simulation study for comparing testing statistics in response-adaptive randomization. *BMC Medical Research Methodology* **10** 48.
- GUOLO, A. (2008). Robust techniques for measurement error correction: a review. Statistical Methods in Medical Research, 17(6) 555–580.
- HADAD, V., HIRSHBERG, D.A., ZHAN, R., WAGER, S. and ATHEY, S. (2021). Confidence Intervals for Policy Evaluation in Adaptive Experiments. *PNAS* **118(15)** e2014602118.
- HU, F. and ROSENBERGER, W.F. (2003). Optimality, variability, power: Evaluating responseadaptive randomization procedures for treatment comparisons. *Journal of the American Statistical* Association **98** 671–678.
- HU, F. and ROSENBERGER, W.F. (2006). The Theory of Response-Adaptive Randomization in Clinical Trials. Wiley Series in Probability and Statistics.

- HU, F. and ZHANG, L-X. (2004a). Asymptotic properties of doubly adaptive biased coin design for multi-treatment clinical trials. *The Annals of Statistics* **32(1)** 268–301.
- HU, F. and ZHANG, L-X. (2004b). Asymptotic normality of adaptive designs with delayed response. Bernoulli 10 447–463.
- HU, F., ZHANG, L-X., CHEUNG, S.H. and CHAN, W.S. (2008). Double-adaptive biased coin designs with delayed responses. *Canadian Journal of Statistics* 36 541–559.
- HU F., ZHANG L. and HE X. (2009). Efficient Randomized-Adaptive Designs. *The Annals of Statistics* **37(5A)** 2543–2560.
- Hu, J., Zhu, H. and Hu, F. (2015). A Unified Family of Covariate-Adjusted Response-Adaptive Designs Based on Efficiency and Ethics. *Journal of the American Statistical Association*. **110:509** 357–367.
- IVANOVA, A. (2003). A play-the-winner-type urn design with reduced variability. *Metrika* 58(1) 1–13.
- JACKO, P. (2019). The Finite-Horizon Two-Armed Bandit Problem with Binary Responses: A Multidisciplinary Survey of the History, State of the Art, and Myths. *arXiv preprint*. arXiv:1906.10173.
- JENNISON, C. and TURNBULL, B.W. (2000). Group Sequential Methods with Applications to Clinical Trials. Chapman and Hall/CRC Press, Boca Raton.
- JENNISON, C. and TURNBULL, B.W. (2001). Group sequential tests with outcome-dependent treatment assignment. *Sequential Analysis.* **20(4)** 209–234.
- JEON, Y. and HU, F. (2010). Optimal Adaptive Designs for Binary Response Trials with Three Treatments. Statistics in Biopharmaceutical Research. 2(3) 310–318.
- JIANG, Y., ZHAO W. and DURKALSKI-MAULDIN, V. (2020). Time-trend impact on treatment estimation in two-arm clinical trials with a binary outcome and Bayesian response adaptive randomization. *Journal of Biopharmaceutical Statistics.* **30(1)** 69–88.
- JOHNSON, R., JACKSON, C., PRESANIS, A., VILLAR, S.S. and DE ANGELIS, D. (2021). Quantifying efficiency gains of innovative designs of two-arm vaccine trials for COVID-19 using an epidemic simulation model. *Statistics in Biopharmaceutical Research*. https://doi.org/10.1080/19466315.2021.1939774

- JOHNSTON, K., BRUNO, A., PAULS, Q., HALL, C.E., BARRETT, K.M., BARSAN, W., FANSLER, A., VAN DE BRUINHORST, K., JANIS, S. and DURKALSKI-MAULDIN, V.L. for the Neurological Emergencies Treatment Trials Network and the SHINE Trial Investigators (2019). Intensive vs Standard Treatment of Hyperglycemia and Functional Outcome in Patients With Acute Ischemic Stroke: The SHINE Randomized Clinical Trial. Journal of the American Medical Association. 322(4) 326–335.
- KAIBEL, C. and BIEMANN, T. (2019). Rethinking the Gold Standard With Multi-armed Bandits: Machine Learning Allocation Algorithms for Experiments. Organizational Research Methods https://doi.org/10.1177/1094428119854153.
- KARRISON, T.G., HUO, D. and CHAPPELL, R. (2003). A group sequential, response-adaptive design for randomized clinical trials. *Controlled Clinical Trials* 24 506–522.
- KAUFMANN, E. and GARIVIER, A. (2017). Learning the distribution with largest mean: two bandit frameworks. *ESAIM: Procs* **60** 114–131.
- KAUFMANN, E., KORDA, N. and MUNOS, A. (2012). Thompson Sampling: An Asymptotically Optimal Finite-Time Analysis. International Conference on Algorithmic Learning Theory 2012: Proceedings 199–213.
- KIM, E. S., HERBST, R.S., WISTUBA, I.I., LEE, J.J., BLUMENSCHEIN, G.R., TSAO, A., STEWART, D.J., HICKS, M.E., ERASMUS, J. JR, GUPTA, S., ALDEN, C.M., LIU, S., TANG, X., KHURI, F.R., TRAN, H.T., JOHNSON, B.E., HEYMACH, J.V., MAO, L., FOSSELLA, F., KIES, M.S., PA-PADIMITRAKOPOULOU, V., DAVIS, S.E., LIPPMAN, S.M. and HONG, W.K. (2011). The BATTLE trial: personalizing therapy for lung cancer. *Cancer Discovery* 1(1) 44–53.
- KORN, E.L. and FREIDLIN, B. (2011a). Outcome-adaptive randomization: is it useful? Journal of Clinical Oncology, 29 771–776.
- KORN, E.L. and FREIDLIN, B. (2011b). Reply to Y. Yuan et al. Journal of Clinical Oncology 29 e393.
- KORN, E.L. and FREIDLIN, B. (2017). Commentary. Adaptive Clinical Trials: Advantages and Disadvantages of Various Adaptive Design Elements. *Journal of the National Cancer Institute* 109(6) djx013.
- LAAGE, T., LOEWY, J.W., MENON, S., MILLER, E.R., PULKSTENIS, E., KAN-DOBROSKY, N. and COFFEY, C. (2017). Ethical Considerations in Adaptive Design Clinical Trials. *Therapeutic Innovation & Regulatory Science* **51(2)** 190–199.

- LATTIMORE, T. and SZEPESVÁRI, C. (2019). Bandit Algorithms. *In press* https://torlattimore.com/downloads/book/book.pdf.
- LEE, J.J., CHEN N. and YIN, G. (2012). Worth Adapting? Revisiting the Usefulness of Outcome-Adaptive Randomization. *Clinical Cancer Research* **18(17)** 4498–4507.
- LEE, K.M. and LEE, J.J. (2021). Evaluating Bayesian adaptive randomization procedures with adaptive clip methods for multi-arm trials. *Statistical Methods in Medical Research* **30(5)** 1273–1287.
- LEE, K.M., MITRA, R. and BIEDERMANN, S. (2018). Optimal design when outcome values are not missing at random. *Statistica Sinica*, **28(4)** 1821–1838.
- LI, X. and WANG, X. (2012). Variance-penalized response-adaptive randomization with mismeasurement. Journal of Statistical Planning and Inference, 142 2128—2135.
- LI, X. and WANG, X. (2013). Response adaptive designs with misclassified responses. Communication in Statistics – Theory and Methods, 42 2071—2083.
- LIN, J. and BUNN, V. (2017). Comparison of multi-arm multi-stage design and adaptive randomization in platform clinical trials. *Contemporary Clinical Trials* 54 48–59.
- LITTLE, R.J. and RUBIN, D. B. (2002). Bayes and multiple imputation. In: Statistical analysis with missing data, 2nd edition, 200–220. New York (NY): Wiley.
- LONDON, A.J. (2018). Learning health systems, clinical equipoise and the ethics of response adaptive randomization. *Journal of Medical Ethics* **44** 409–415.
- MA, Z. (2013). Missing data and adaptive designs in clinical studies. PhD Thesis, University of Virginia.
- MAGARET, A.S., JACOB, S.T., HALLORAN, M.E., GUTHRIE, K.A., MAGARET C.A., JOHNSTON, C., SIMON, N.R. and WALD, A. (2020). Multigroup, Adaptively Randomized Trials Are Advantageous for Comparing Coronavirus Disease 2019 (COVID-19) Interventions. Annals of Internal Medicine, Advance access, doi:10.7326/M20-2933.
- MARCHENKO, O., FEDOROV, V., LEE, J., NOLAN, C. and PINHEIRO, J. (2014). Adaptive Clinical Trials: Overview of Early-Phase Designs and Challenges. *Therapeutic Innovation & Regulatory Science* **48(1)** 20–30.

- MCGREE, J.M., DROVANDI, C.C., THOMPSON, M.H., ECCLESTON, J.A., DUFFULL, S.B., MENGERSEN, K., PETTITT, A.N. and GOGGIN, T. (2012). Adaptive Bayesian compound designs for dose finding studies. *Journal of Statistical Planning and Inference*, **142** 1480—1492.
- MELFI, V.F. and PAGE, C. (2000). Estimation after adaptive allocation. Journal of Statistical Planning and Inference 87(2) 353-363.
- METELKINA, L.P. (2017). Information-regret compromise in covariate-adaptive treatment allocation. The Annals of Statistics, **45(5)** 2046–2073.
- MORRIS, T.P., WHITE, I.R. and CROWTHER, M.J. (2019). Using simulation studies to evaluate statistical methods. *Statistics in Medicine*, **38(11)** 2074–2102.
- O'BRIEN, B., GREEN, C.E., AL-JURDI, R., CHANG, L., LIJFFIJT, M., IQBAL, S., IQBAL, T., SWANN, A.C. and Mathew, S.J. (2019). Bayesian adaptive randomization trial of intravenous ketamine for veterans with late-life, treatment-resistant depression. *Contemporary Clinical Trials Communications* 16 100432.
- PAPADIMITRAKOPOULOU, V., LEE, J.J., WISTUBA, I., TSAO, A. FOSSELLA, F., KALHOR, N., GUPTA, S., AVERETT BYERS, L., IZZO, J., GETTINGER, S., GOLDBERT, S., TANG, X., MILLER, V., SKOULIDIS, F., GIBBONS, D., SHEN, L., WEI, C., DIAO, L., PENG, S. A., WANG, J., TAM, A., COOMBES, K., KOO, J. MAURO, D., RUBIN, E., HEYMACH, J., HONG, W. and HERBST, R. (2016). The BATTLE-2 Study: A Biomarker-Integrated Targeted Therapy Study in Previously Treated Patients With Advanced Non-Small-Cell Lung Cancer. Journal of Clinical Oncology 34(30) 3638–3647.
- PARK, J. W., LIU, M.C., YEE, D., YAU, C., VAN'T VEER, L.J., SYMMANS, W.F., PAOLONI, M., PERLMUTTER, J., HYLTON, N.M., HOGARTH, M., DEMICHELE, A., BUXTON, M.B., CHIEN, A.J., WALLACE, A.M., BOUGHEY, J.C., HADDAD, T.C., CHUI, S.Y., KEMMER, K.A., KAPLAN, H.G., ISAACS, C., NANDA, R., TRIPATHY, D., ALBAIN, K.S., EDMISTON, K.K., ELIAS, A.D., NORTHFELT, D.W, PUSZTAI, L., MOULDER, S.L., LANG, J.E., VISCUSI, R.K. EUHUS, D.M., HALEY, B.B., KHAN, Q.J., WOOD, W.C., MELISKO, M., SCHWAB, R., HELSTEN, T., LYANDRES, J., DAVIS, S.E., HIRST, G.L., SANIL, A., ESSERMAN, L.J. and BERRY, D.A. for the I-SPY 2 Investigators (2016). Adaptive Randomization of Neratinib in Early Breast Cancer. New England Journal of Medicine 375(1) 11–22.

- PRESS, S.J. (2005). Applied multivariate analysis: using Bayesian and frequentist methods of inference. *Courier Corporation*.
- PROSCHAN, M.A. and DODD, L.E. (2019). Re-randomization tests in clinical trials. Statistics in Medicine 38, 2292–2302.
- PROSCHAN, M. and EVANS, S. (2020). Resist the Temptation of Response-Adaptive Randomization. Clinical Infectious Diseases. 71(11) 3002–3004.
- REMAP-CAP INVESTIGATORS (2021). Interleukin-6 Receptor Antagonists in Critically Ill Patients with Covid-19. The New England Journal of Medicine **385** 1491–1502.
- ROBBINS, H. (1952). Some aspects of the sequential design of experiments. Bulletin of the American Mathematical Society 58 527–535.
- ROBERTSON, D.S. and WASON, J.M.S. (2019). Familywise error control in multi-armed responseadaptive trials. *Biometrics* **75(3)** 885–894.
- ROBERTSON, D.S., CHOODARI-OSKOOEI, B., DIMAIRO, M., FLIGHT, L. and JAKI, T. (2021). Point estimation after adaptive trials. *arXiv preprint* arXiv:2105.08836
- ROSENBERGER, W.F. (2015). A Conversation with Nancy Flournoy. *Statistical Science* **30(1)** 133–146.
- ROSENBERGER, W.F. and HU, F. (1999). Bootstrap methods for adaptive designs. Statistics in Medicine 18 1757–1767.
- ROSENBERGER, W.F. and Hu, F. (2004). Maximising power and minimizing treatment failures in clinical trials. *Clincal Trials* **1** 141–147.
- ROSENBERGER, W.F. and LACHIN, J.M. (1993). The use of response-adaptive designs in clinical trials. *Controlled Clinical Trials* **14(6)** 471–484.
- ROSENBERGER, W.F. and LACHIN, J.M. (2016). *Randomization in Clinical Trials*. Wiley Series in Probability and Statistics, New York.
- ROSENBERGER, W.F. and LACHIN, J.M. (2016). Randomization in Clinical Trials (Second Edition).Wiley Series in Probability and Statistics, Hoboken, New Jersey.
- ROSENBERGER, W.F. and SVERDLOV, O. (2008). Handling Covariates in the Design of Clinical Trials. Statistical Science 23(3) 404–419.

- ROSENBERGER, W.F., STALLARD, N., IVANOVA, A., HARPER, C.N. and RICKS, M.L. (2001). Optimal adaptive designs for binary response trials. *Biometrics* 57 909–913.
- ROSENBERGER, W.F., VIDYASHANKAR, A.N. and AGARWAL, D.K. (2001b). Covariate-adjusted response-adaptive designs for binary response. *Journal of Biopharmaceutical Statistics* **11(4)** 227– 236.
- ROSENBERGER, W.F., SVERDLOV, O. and HU, F. (2012). Adaptive Randomization for Clinical Trials. *Journal of Biopharmaceutical Statistics* **22** 719–736.
- ROSNER, G.L. (2020). Bayesian adaptive design in drug development. In Bayesian Methods in Pharmaceutical Research, edited by LESAFFRE, E., BAIO, G. and BOULANGER, B. Chapman and Hall/CRC Press, Boca Raton.
- RUBIN, D.B. (1976). Inference and missing data. Biometrika 63(3), 581–592.
- RYAN, E.G., DROVANDI, C.C., MCGREE, J.M. and PETTITT, A.N. (2016). A Review of Modern Computational Algorithms for Bayesian Optimal Design. *International Statistics Review*, 84(1) 128–154.
- RUGO, H. S. OLOPADE, O.I., DEMICHELE, A., YAU, C., VAN'T VEER, L.J., BUXTON, M.B., HOGARTH, M., HYLTON, N.M., PAOLONI, M., PERLMUTTER, J., SYMMANS, W.F., YEE, D., CHIEN, A.J., WALLACE, A.M., KAPLAN, H.G., BOUGHEY, J.C., HADDAD, T.C., ALBAIN, K.S., LIU, M.C., ISAACS, C., KHAN, Q.J., LANG, J.E., VISCUSI, R.K., PUSZTAI, L., MOULDER, S.L., CHUI, S.Y., KEMMER, K.A., ELIAS, A.D., EDMISTON, K.K., EUHUS, D.M., HALEY, B.B., NANDA, R., NORTHFELT, D.W., TRIPATHY, D., . WOOD, W.C., EWING, C., SCHWAB, R., LYANDRES, J., DAVIS, S.E., HIRST, G.L., SANIL, A., BERRY, D.A. and ESSERMAN, L.J. for the I-SPY 2 Investigators (2016). Adaptive Randomization of Veliparib–Carboplatin Treatment in Breast Cancer. New England Journal of Medicine 375(1) 23–34.
- SABO, R.T. (2014). Adaptive allocation for binary outcomes using decreasingly informative priors. Journal of Biopharmaceutical Statistics 24(3) 569–578.
- SAMANIEGO, F.J. (2010). A comparison of the Bayesian and frequentist approaches to estimation. Springer Science & Business Media.
- SHIN, J., RAMDAS, A. and RINALDO, A. (2019). Are sample means in multi-armed bandits positively or negatively biased? *NeurIPS 2019* arXiv:1905.11397.

- SHIN, J., RAMDAS, A. and RINALDO, A. (2020). On conditional versus marginal bias in multi-armed bandits. *arXiv preprint* arXiv:2002.08422.
- SIM, J. (2019). Outcome-adaptive randomization in clinical trials: issues of participant welfare and autonomy. Theoretical Medicine and Bioethics 40(2) 83--101.
- SIMON, R. and SIMON, N.R. (2011). Using randomization tests to preserve type I error with response adaptive and covariate adaptive randomization. *Statistics and Probability Letters* 81(7) 767–772.
- SMITH, A.L. and VILLAR, S.S. (2018). Bayesian adaptive bandit-based designs using the Gittins index for multi-armed trials with normally distributed endpoints. *Journal of Applied Statistics* **45(6)** 1052–1076.
- STALLARD, N. and ROSENBERGER, W.F. (2020). Comparison of Bayesian and frequentist groupsequential clinical trial designs. *BMC Medical Research Methodology* **20(4)**.
- SIU, L.L., IVY, S. P., DIXON, E.L., GRAVELL, A.E., REEVES, S.A. and ROSNER, G.L. (2017). Challenges and Opportunities in Adapting Clinical Trial Design of Immunotherapies. *Clin Cancer Res* 23(17) 4950–4958.
- SUGARMAN, J., DOUGLAS C. MCCRORY, D.C., POWELL, D., KRASNY, A., ADAMS, B., BALL, E. and CASSELL, C. (1999). Empirical research on informed consent. *Hastings Center Report* 29(suppl) S1–S42.
- SVERDLOV, O. (Editor) (2016). Modern Adaptive Randomized Clinical Trials. Statistical and Practical Aspects, Chapman and Hall/CRC Press, Boca Raton.
- SVERDLOV, O. and ROSENBERGER, W.F. (2013a). On recent advances in optimal allocation designs in clinical trials. *Journal of Statistical Theory and Practice* 7(4) 753–773.
- SVERDLOV, O. and ROSENBERGER, W.F. (2013b). Randomization in clinical trials: can we eliminate bias? *Clinical Investigation Journal* 3(1) 37–47.
- TAMURA, R.N., FARIES, D.E., ANDERSEN, J.S. and HEILIGENSTEIN, J.H. (1994). A Case Study of an Adaptive Clinical Trial in the Treatment of Out-Patients with Depressive Disorder. *Journal of* the American Statistical Association 89, 768–776.
- THALL, P.F. (2020). Statistical Remedies for Medical Researchers. Springer Series in Pharmaceutical Statistics.

- THALL, P.F. and WATHEN, J.K. (2007). Practical Bayesian adaptive randomization in clinical trials. European Journal of Cancer, 43, 859–866.
- THALL, P.F., FOX P. and WATHEN, J. (2015). Statistical controversies in clinical research: scientific and ethical problems with adaptive randomization in comparative clinical trials. *Annals of Oncology* 26 1621–1628.
- THALL, P.F., FOX, P.S. and WATHEN, J.K. (2016). Some caveats for outcome adaptive randomization in clinical trials. In *Modern Adaptive Randomized Clinical Trials. Statistical and Practical Aspects*, edited by SVERDLOV, O. Chapman and Hall/CRC Press, Boca Raton.
- THERASSE, P., ARBUCK, S.G., EISENHAUER, E.A., WANDERS, J., KAPLAN, R.S., RUBINSTEIN, L., VERWEIJ, J., VAN GLABBEKE, M., VAN OOSTEROM, A.T., CHRISTIAN, M.C. and GWYTHER, S.G. (2000). New guidelines to evaluate the response to treatment in solid tumors. *Journal of the National Cancer Institute*, **92(3)** 205–216.
- THOMPSON, W.R. (1933). On the likelihood that one unknown probability exceeds another in view of the evidence of two samples. *Biometrika* **25** 285–294.
- TORGERSON, D.J. and CAMPBELL, M.K. (2000). Use of unequal randomization to aid the economic efficiency of clinical trials. *BMJ* **321** 759.
- TRIPPA, L., LEE, E.Q., WEN, P.Y., BATCHELOR, T.T., CLOUGHESY, T., PARMIGIANI, G. and ALEXANDER, B.M. (2012). Bayesian adaptive trial design for patients with recurrent gliobastoma. *Journal of Clinical Oncology* **30** 3258–3263.
- TYMOFYEYEV, Y., ROSENBERGER W.F. and HU, F. (2007). Implementing optimal allocation in sequential binary response experiments. *Journal of the American Statistical Association* 102(477) 224–234.
- U.S. FOOD AND DRUG ADMINISTRATION (2019). Adaptive Designs for Clinical Trials of Drugs and Biologics . *Published online*, https://www.fda.gov/media/78495/download.
- VENTZ, S., PARMIGIANI, G. and TRIPPA, L. (2017). Combining Bayesian experimental designs and frequentist data analyses: motivations and examples. Applied Stochastic Models in Business and Industry, 33(3) 302–313.
- VICKERSTAFF, V., OMAR, R. and AMBLER, G. (2019). Methods to adjust for multiple comparisons in the analysis and sample size calculation of randomised controlled trials with multiple primary outcomes. *BMC Medical Research Methodology* **19** 129.

- VIELE, K., BROGLIO, K., MCGLOTHLIN, A. and SAVILLE, B.R. (2020). Comparison of methods for control allocation in multiple arm studies using response adaptive randomization. *Clinical Trials* 17(1) 52—60.
- VIELE, K., SAVILLE, B.R., MCGLOTHLIN, A. and BROGLIO, K. (2020). Comparison of response adaptive randomization features in multiarm clinical trials with control. *Pharmaceutical Statistics*, 19(5) 602–612.
- VILLAR, S.S., BOWDEN, J. and WASON, J. (2015a). Multi-armed Bandit Models for the Optimal Design of Clinical Trials: Benefits and Challenges. *Statistical Science* **30(2)** 199–215.
- VILLAR, S.S., WASON J. and BOWDEN, J. (2015b). Response-adaptive randomization for multi-arm clinical trials using the forward looking Gittins index rule. *Biometrics* **71(4)** 969–978.
- VILLAR, S.S., BOWDEN, J. and WASON, J. (2018). Response-adaptive designs for binary responses: How to offer patient benefit while being robust to time trends? *Pharmaceutical Statistics* 17(2) 182–197.
- VILLAR, S.S., ROBERTSON, D.S. and ROSENBERGER, W.F. (2020). The Temptation of Overgeneralizing Response-Adaptive Randomization. *Clinical Infectious Diseases*, Advanced access, doi:10.1093/cid/ciaa1027.
- WANG, Y., ZHU, H. and LEE, J.J. (2020). Evaluation of bias for outcome adaptive randomization designs with binary endpoints. *Statistics and Its Interface* 13 287–315.
- WANG, Y. and ROSENBERGER, W.F. (2021). Randomization-based interval estimation in randomized clinical trials. *Statistics in Medicine* **39(21)** 2843–2854.
- WAGENMAKERS, E.J., LEE, M., LODEWYCKX, T. and IVERSON, G. (2008). Bayesian versus frequentist inference. In *Bayesian evaluation of informative hypotheses*, 181–207. Springer, New York, NY.
- WARE, J.H. (1989). Investigating Therapies of Great Benefit: ECMO with comments. Statistical Science 4(4), 298–340.
- WASON, J.M.S. and TRIPPA, L. (2014). A comparison of Bayesian adaptive randomization and multistage designs for multi-arm clinical trials. *Statistics in Medicine* **33(13)** 2206–2221.
- WASON, J.M.S., BROCKLEHURST P. and YAP, C. (2019). When to keep it simple adaptive designs are not always useful. *BMC Medicine* 17:152.

- WATHEN, J.K. and THALL, P.F. (2017). A simulation study of outcome adaptive randomization in multi-arm clinical trials. *Clinical Trials* **14(5)** 432–440.
- WEI, L.J. and DURHAM, S. (1978). The randomized play-the-winner rule in medical trials. *Journal* of Medical Statistics Association **73** 840–843.
- WEI, L.J. (1988). Exact two-sample permutation tests based on the randomized play-the-winner rule. Biometrika 75 603–606.
- WILLIAMS, J.J., NOGAS, J., DELIU, N., SHAIKH, H., VILLAR, S.S., DURAND, A. and RAF-FERTY, A. (2021). Challenges in Statistical Analysis of Data Collected by a Bandit Algorithm: An Empirical Exploration in Applications to Adaptively Randomized Experiments. arXiv preprint arXiv:2103.12198
- WILLIAMSON, S.F. and VILLAR, S.S. (2020). A Response-Adaptive Randomization Procedure for Multi-Armed Clinical Trials with Normally Distributed Outcomes. *Biometrics* 76(1) 197–209.
- WILLIAMSON, S.F., JACKO, P., VILLAR, S.S. and JAKI, T. (2017). A Bayesian adaptive design for clinical trials in rare diseases. *Computational Statistics and Data Analysis* **113** 136–153.
- YUAN, Y. and YIN, G. (2011). On the usefulness of outcome adaptive randomization. Journal of Clinical Oncology, 29 771–776.
- ZAGORAIOU, M. (2017). Choosing a covariate-adaptive randomization procedure in practice. *Journal* of *Biopharmaceutical Statistics*, **27(5)** 845–857.
- ZELEN, M. (1969). Play the Winner Rule and the Controlled Clinical Trial. Journal of the American Statistical Association 64 131–146.
- ZHANG, L. and ROSENBERGER, W.F. (2006). Response-Adaptive Randomization for Clinical Trials with Continuous Outcomes. *Biometrics* 62 562–569.
- ZHANG, L. and ROSENBERGER, W.F. (2007a). Response-adaptive randomization for survival trials: the parametric approach. *Applied Statistics* **56(2)** 153–165.
- ZHANG, L., CHAN, W.S., CHEUNG, S.H. and HU, F. (2007b). A generalized urn model for clinical trials with delayed responses. *Statistica Sinica* 17 387–409.
- ZHANG, L., HU, F., CHEUNG, S.H. and CHAN, W.S. (2011). Immigrated urn models theoretical properties and applications. *Annals of Statistics* **39** 643–671.

- ZHANG, L., TRIPPA, L. and PARMIGIANI, G. (2019). Frequentist operating characteristics of Bayesian optimal designs via simulation. *Statistics in Medicine* **38** 4026–4039.
- ZHANG, K., JANSON, L. and MURPHY, S. (2021). Inference for Batched Bandits. *NeurIPS 2020* arXiv:2002.03217
- ZHAO, W. and DURKALSKI, V. (2014). Managing competing demands in the implementation of response-adaptive randomization in a large multicenter phase III acute stroke trial. *Statistics in Medicine* 33(23) 4043–4052.
- ZHOU, X., LIU, S., KIM, E.S., HERBST, R.S. and LEE, J.J. (2008). Bayesian adaptive design for targeted therapy development in lung cancer – a step toward personalized medicine. *Clinical Trials* 5(3) 181–193.

Appendix

	Patient Benefit Metrics				
\boldsymbol{n}	Procedure	$N_1 - N_0$	$\hat{S}_{0.1}$	$\delta \hat{S}_{ ext{ER}}$	ENS
200	ER	0 (-28, 28)	0.069	0	70 (6.8)
	PBR	0	0	-0.069	70~(6.6)
	Oracle	200	0	-0.069	90~(7.0)
	Thompson	147 (-54, 194)	0.032	-0.037	85 (9.5)
	$\mathrm{FLGI}(b=5)$	165 (48, 194)	0.014	-0.055	86 (8.6)
	FLGI(b = 10)	$164 \ (56, \ 192)$	0.014	-0.055	86 (8.6)
	TW(1/2)	124 (24, 182)	0.008	-0.061	82 (8.2)
	$\mathrm{TW}(i/2n)$	88 (20, 148)	0.001	-0.068	79~(7.6)
	RPW	30(-2, 64)	0.000	-0.069	73(7.1)
	DBCD	$30\ (6,\ 58)$	0.000	-0.069	73~(6.6)
	ERADE	$29 \ (8, \ 52)$	0.000	-0.069	73~(6.6)
	DTL	$30\ (10,\ 50)$	0.000	-0.069	73(7.1)

Table 2: Properties of various patient allocation procedures, where $p_0 = 0.25$ and $p_1 = 0.45$. Results are from 10^4 trial replicates.