This manuscript has been authored in part by UT-Battelle, LLC, under contract DE-AC05-00OR22725 with the US Department of Energy (DOE). The US government retains and the publisher, by accepting the article for publication, acknowledges that the US government retains a nonexclusive, paid-up, irrevocable, worldwide license to publish or reproduce the published form of this manuscript, or allow others to do so, for US government purposes. DOE will provide public access to these results of federally sponsored research in accordance with the DOE Public Access Plan (https://energy.gov/downloads/doe-public-access-plan).

This article may be downloaded for personal use only. Any other use requires prior permission of the author and AIP Publishing. This article appeared in volume 152, issue 18, page 184102 of the Journal of Chemical Physics and may be found at https://doi.org/10.1063/5.0004997

NWChem: Past, Present, and Future

E. Aprà, ¹ E. J. Bylaska, ¹ W. A. de Jong, ² N. Govind, ¹ K. Kowalski, ^{1, a)} T. P. Straatsma, ³ M. Valiev, ¹ H. J. J. van Dam,⁴ Y. Alexeev,⁵ J. Anchell,⁶ V. Anisimov,⁵ F. W. Aquino,⁷ R. Atta-Fynn,⁸ J. Autschbach,⁹ van Dam, Y. Alexeev, J. Anchell, V. Anisimov, F. W. Aquino, R. Atta-Fynn, J. Autschbach, N. P. Bauman, J. C. Becca, D. E. Bernholdt, K. Bhaskaran-Nair, S. Bogatko, R. P. Borowski, J. Boschen, J. Brabec, A. Bruner, R. Cauët, R. Y. Chen, G. N. Chuev, C. J. Cramer, J. Daily, M. J. O. Deegan, L. H. Dunning Jr., M. Dupuis, K. G. Dyall, G. I. Fann, J. S. A. Fischer, L. Gagliardi, J. J. Garza, N. Gawande, S. Ghosh, K. Glaesemann, A. W. Götz, J. Hammond, V. Helms, R. E. D. Hermes, K. Hirao, S. Hirata, M. Jacquelin, L. Jensen, B. G. Johnson, R. A. Kendall, M. Klemm, R. Kobayashi, V. Konkov, S. Krishnamoorthy, M. Krishnan, R. L. Lin, R. D. Lins, R. J. Littlefield, A. J. Logsdail, K. Lopata, W. Ma, M. M. Marenich, J. Martin del Campo, G. D. Mejia-Rodriguez, J. Lin, D. M. Mullin, R. T. Nakajima, D. R. Nascimento, J. A. Nichols, P. J. Nichols, D. Nieplocha, A. Otero-de-la-Roza, E. Palmer, A. Panyala, T. Pirojsirikul, E. R. Peverati, R. Peverati, L. Pollack, R. M. Richard, F. A. Soares, D. W. Silverstein, D. M. A. Smith, T. A. Soares, D. M. A. Smith, R. A. Soares, D. M. Silverstein, D. M. A. Smith, R. A. Soares, C. D. M. Silverstein, D. M. A. Smith, R. A. Soares, R. D. M. Silverstein, M. A. Smith, R. A. Soares, R. M. Richard, L. A. Soares, R. M. Silverstein, R. P. M. Silverstein, M. A. Smith, R. A. Soares, R. D. M. Silverstein, R. Sadavappan, R. S. M. Silverstein, R. Sadavappan, Silverstein, Silverstein, R. Sadavappan, Silverstein, R. Sadavappan, Silverstein, R. Sadavappan, Silverstein, Silverstein, Silverstein, Silverstein, R. Sadavappan, Silverstein, R. Sadavappan, Silverstein, Silverstei Sadayappan, ⁵⁶ G. C. Schatz, ⁵⁷ W.A. Shelton, ⁵⁸ D. W. Silverstein, ⁵⁹ D. M. A. Smith, ⁶ T. A. Soares, ⁶⁰ D. Song, M. Swart, H. L. Taylor, S. C. Schatz, W.A. Shelton, D. W. Shverstein, D. M. A. Smith, T. A. Soares, D. Song, M. Swart, H. L. Taylor, G. G. S. Thomas, V. Tipparaju, G. D. G. Truhlar, K. Tsemekhman, G. T. Van Voorhis, A. Vázquez-Mayagoitia, P. Verma, G. O. Villa, G. A. Vishnu, K. D. Vogiatzis, G. D. Wang, G. J. H. Weare, M. J. Williamson, T. L. Windus, K. Woliński, A. T. Wong, Q. Wu, C. Yang, Q. Yu, M. Zacharias, S. Z. Zhang, K. Zhao, T. And R. J. Harrison

¹⁾ Pacific Northwest National Laboratory, Richland, WA 99352, USA

²⁾Lawrence Berkeley National Laboratory, Berkeley, CA 94720, USA

³⁾National Center for Computational Sciences, Oak Ridge National Laboratory, Oak Ridge, TN 37831,

⁴⁾Brookhaven National Laboratory, Upton, NY 11973, USA

⁵⁾Argonne Leadership Computing Facility, Argonne National Laboratory, Argonne, IL 60439,

⁶⁾Intel Corporation, Santa Clara, CA 95054, USA

⁷⁾ OSimulate, Cambridge, MA 02139, USA

⁸⁾Department of Physics, The University of Texas at Arlington, Arlington, TX 76019,

⁹⁾Department of Chemistry, University at Buffalo, State University of New York, Buffalo, NY 14260,

¹⁰⁾Department of Chemistry, The Pennsylvania State University, University Park, PA 16802,

¹¹⁾Oak Ridge National Laboratory, Oak Ridge, TN 37831, USA

¹²⁾Washington University, St. Louis, MO 63130, USA

¹³⁾4G Clinical, Wellesley, MA 02481, USA

¹⁴⁾Faculty of Chemistry, Maria Curie-Skłodowska University in Lublin, 20-031 Lublin, Poland

¹⁵⁾Department of Chemistry, Iowa State University, Ames, IA 50011, USA

¹⁶⁾ J. Heyrovský Institute of Physical Chemistry, Academy of Sciences of the Czech Republic, 18223 Prague 8,

¹⁷⁾Department of Chemistry and Physics, University of Tennessee at Martin, Martin, TN 38238,

¹⁸⁾Service de Chimie Quantique et Photophysique (CP 160/09), Université libre de Bruxelles, B-1050 Brussels,

¹⁹⁾Facebook, Menlo Park, CA 94025, USA

²⁰⁾Institute of Theoretical and Experimental Biophysics, Russian Academy of Science, Pushchino, Moscow Region, 142290,

²¹⁾Department of Chemistry, Chemical Theory Center, and Supercomputing Institute, University of Minnesota, Minneapolis, MN 55455, USA

²²⁾SKAO, Jodrell Bank Observatory, Macclesfield, SK11 9DL, United Kingdom

²³⁾Department of Chemistry, University of Washington, Seattle, WA 98195, USA

²⁴⁾Dirac Solutions, Portland, OR 97229, USA

²⁵⁾Chemistry Division, U. S. Naval Research Laboratory, Washington, DC 20375,

²⁶⁾School of Chemistry and Biochemistry, Georgia Institute of Technology, Atlanta, GA 30332,

²⁷⁾EaStCHEM and School of Chemistry, University of St. Andrews, St. Andrews KY16 9ST, United Kingdom

²⁸⁾Departamento de Química, División de Ciencias Básicas e Ingeniería, Universidad Autónoma Metropolitana-Iztapalapa, Col. Vicentina, Iztapalapa, C.P. 09340 Ciudad de México, Mexico

²⁹⁾Department of Chemistry, Chemical Theory Center, and Supercomputing Institute, University of Minnesota, Minneapolis, MN 55455, USAc)

United Kingdom

³⁰⁾San Diego Supercomputer Center, University of California, San Diego, La Jolla, CA 92093, ³¹⁾Center for Bioinformatics, Saarland University, D-66041 Saarbrücken, Germany ³²⁾Combustion Research Facility, Sandia National Laboratories, Livermore, CA 94551, ³³⁾Next-generation Molecular Theory Unit, Advanced Science Institute, RIKEN, Saitama 351-0198, Japan ³⁴⁾Department of Chemistry, University of Illinois at Urbana-Champaign, Urbana, IL 61801, USA 35) Acrobatiq, Pittsburgh, PA 15206, USA ³⁶⁾Faculty of Physical Sciences, University of Iceland, Iceland and Department of Applied Physics, Aalto University, FI-00076 Aalto, Espoo, Finland ³⁷⁾ANU Supercomputer Facility, Australian National University, Canberra, Australia ³⁸⁾Chemistry Program, Florida Institute of Technology, Melbourne, FL 32901, USA ³⁹⁾Department of Physics, University of Science and Technology of China, Hefei, ⁴⁰⁾Aggeu Magalhaes Institute, Oswaldo Cruz Foundation, Recife, Brazil ⁴¹⁾Zerene Systems LLC, Richland, WA 99354, USA ⁴²⁾Cardiff Catalysis Institute, School of Chemistry, Cardiff University, Cardiff, Wales, CF10 3AT, United Kingdom ⁴³⁾Department of Chemistry, Louisiana State University, Baton Rouge, LA 70803, ⁴⁴⁾Institute of Software, Chinese Academy of Sciences, Beijing, China ⁴⁵⁾Department of Chemistry, Chemical Theory Center, and Supercomputing Institute, University of Minnesota, Minneapolis, MN 55455, USAd) ⁴⁶⁾Departamento de Física y Química Teórica, Facultad de Química, Universidad Nacional Autónoma de México, México City, Mexico ⁴⁷⁾Quantum Theory Project, Department of Physics, University of Florida, Gainesville, FL 32611, USA⁴⁸⁾DCI-Solutions, Aberdeen Proving Ground, MD 21005, USA ⁴⁹⁾Computational Molecular Science Research Team, RIKEN Center for Computational Science, Kobe, Hyogo, 650-0047, ⁵⁰⁾Los Alamos National Laboratory, Los Alamos, NM 87545, USA ⁵¹⁾Departamento de Química Física y Analítica and MALTA-Consolider Team, Facultad de Química, Universidad de Oviedo, 33006 Oviedo, Spain ⁵²⁾Department of Chemistry, Prince of Songkla University, Hat Yai, Songkhla, 90112, Thailand ⁵³⁾J. Heyrovský Institute of Physical Chemistry, Academy of Sciences of the Czech Republic, v.v.i., 18223 Prague 8, Czech Republic ⁵⁴⁾StudyPoint, Boston, MA 02114, USA 55) Ames Laboratory, Ames, IA 50011, USA ⁵⁶⁾School of Computing, University of Utah, Salt Lake City, UT 84112, USA ⁵⁷⁾Department of Chemistry, Northwestern University, Evanston, IL 60208, USA ⁵⁸⁾Cain Department of Chemical Engineering, Louisiana State University, Baton Rouge, LA 70803, ⁵⁹⁾Universal Display Corporation, Ewing, NJ 08618, USA ⁶⁰⁾Dept. of Fundamental Chemistry, Universidade Federal de Pernambuco, Recife, ⁶¹⁾ICREA, 08010 Barcelona; Universitat Girona, Institut de Química Computacional i Catàlisi, Campus Montilivi, 17003 Girona, Spain ⁶²⁾CD-adapco/Siemens, Melville, NY 11747, USA ⁶³⁾Cray Inc., Bloomington, MN 55425, USA ⁶⁴⁾Gympass, New York, NY 10013, USA ⁶⁵⁾Department of Chemistry, Massachusetts Institute of Technology, Cambridge, MA 02139, 66) 1QBit, Vancouver, BC V6E 4B1, Canada ⁶⁷⁾NVIDIA, Santa Clara, CA 95051, USA ⁶⁸⁾Department of Chemistry, University of Tennessee, Knoxville, TN 37996, USA ⁶⁹⁾College of Physics and Electronics, Shandong Normal University, Jinan, Shandong 250014, ⁷⁰⁾Department of Chemistry and Biochemistry, University of California San Diego, La Jolla, CA 92093, ⁷¹⁾Department of Chemistry, Cambridge University, Lensfield Road, Cambridge CB2 1EW,

⁷²⁾Department of Chemistry, Iowa State University and Ames Laboratory, Ames, IA 50011,

(Dated: May 27, 2020)

Specialized computational chemistry packages have permanently reshaped the landscape of chemical and materials science by providing tools to support and guide experimental efforts and for the prediction of atomistic and electronic properties. In this regard, electronic structure packages have played a special role by using first-principle-driven methodologies to model complex chemical and materials processes. Over the last few decades, the rapid development of computing technologies and the tremendous increase in computational power have offered a unique chance to study complex transformations using sophisticated and predictive many-body techniques that describe correlated behavior of electrons in molecular and condensed phase systems at different levels of theory. In enabling these simulations, novel parallel algorithms have been able to take advantage of computational resources to address the polynomial scaling of electronic structure methods. In this paper, we briefly review the NWChem computational chemistry suite, including its history, design principles, parallel tools, current capabilities, outreach and outlook.

I. INTRODUCTION

The NorthWest Chemistry (NWChem) modeling software is a popular computational chemistry package that has been designed and developed to work efficiently on massively parallel processing supercomputers^{1–3}. It contains an umbrella of modules that can be used to tackle most electronic structure theory calculations being carried out today. Since 2010, the code is distributed as open-source under the terms of the Educational Community License version 2.0 (ECL 2.0).

Electronic structure theory provides a foundation for our understanding of chemical transformations and processes in complex chemical environments. For this reason, accurate electronic structure formulations have already permeated several key areas of chemistry, biology, biochemistry, and materials sciences, where they have become indispensable elements for building synergies between theoretical and experimental efforts and for predictions. Over the last few decades, intense theoretical developments have resulted in a broad array of electronic structure methods and their implementations, designed to describe structures, interactions, chemical reactivity, dynamics, thermodynamics, and spectral properties of molecular and material systems. The success of these computational tools hinges upon several requirements regarding the accuracy of many-body models, reliable algorithms for dealing with processes at various spatial and temporal scales, and effective utilization of ever-growing computational resources. For instance, the predictive power of computational chemistry requires sophisticated quantum mechanical approaches that systematically account for electronic correlation effects. Therefore, the design of versatile electronic structure codes is a major undertaking that requires close collaboration between experts in theoretical and computational chemistry, applied mathematics, and computer science.

NWChem ^{2–8}, like other widely used electronic structure programs, was developed to fully realize the potential of computational modeling to answer key scientific questions. It provides a wide range of capabilities that can be deployed on supercomputing platforms to solve two fundamental equations of quantum mechanics ^{9–11} - time-independent and time-dependent Schrödinger equations:

$$H|\Psi\rangle = E|\Psi\rangle , \qquad (1)$$

$$i\hbar \frac{\partial |\Psi\rangle}{\partial t} = H|\Psi\rangle ,$$
 (2)

and a fundamental equation of Newtonian mechanics

$$m_i \mathbf{a}_i = \mathbf{F}_i$$
 (3)

where forces \mathbf{F}_i include information about quantum effects. Given the breadth of electronic structure theory, it does not come as a surprise that equations (1)-(2) can be solved using various representations of quantum mechanics employing wavefunctions ($|\Psi\rangle$), electron densities ($\rho(\vec{r})$), or self-energies ($\Sigma(\omega)$), which comprise the wide spectrum of NWChem's functionalities to compute the electronic wavefunctions, densities, and associated properties of molecular and periodic systems. These functionalities include Hartree-Fock^{12–15} self-consistent field (SCF) and post-SCF correlated many-body approaches that build on the SCF wavefunction to tackle static and dynamic correlation effects. Among correlated approaches, NWChem offers second-order Møller-Plesset perturbation theory; single-

⁷³⁾Qwil, San Francisco, CA 94107, USA

⁷⁴⁾AMD, Santa Clara, CA 95054, USA

⁷⁵⁾ Department of Physics, Technical University of Munich, 85748 Garching, Germany

⁷⁶⁾Stanford Research Computing Center, Stanford University, Stanford, CA 94305, USA

⁷⁷⁾State Key Laboratory of Silicate Materials for Architectures, International School of Materials Science and Engineering, Wuhan University of Technology, Wuhan 430070, China

⁷⁸⁾Institute for Advanced Computational Science, Stony Brook University, Stony Brook, NY 11794, USA

a) Electronic mail: karol.kowalski@pnnl.gov

b)Current Affiliation: Schrödinger, Inc, New York, NY 10036, USA

^{c)}Current Affiliation: Max Planck Institute f
ür Kohlenforschung, 45470 M
ülheim an der Ruhr, Germany

d)Current Affiliation: Gaussian Inc., Wallingford, CT 06492, USA

and multi-reference, ground- and excited-state, and linear-response coupled-cluster (CC) theories; multi-configuration self-consistent field (MCSCF); and selected and full configuration interaction (CI) codes. NWChem provides extensive density functional theory ^{16–18} (DFT) capabilities with Gaussian and plane-wave basis set implementations. Within the Gaussian basis set framework, a broad range of DFT response properties, ground and excited-state molecular dynamics, linear-response (LR) and real-time (RT) time-dependent density functional theory (TDDFT) are available. The plane-wave DFT implementations offer the capability to run scalable *ab initio* and Car-Parrinello molecular dynamics¹⁹, and band-structure simulations. The plane-wave code supports both norm-conserving ^{20–22} and projector augmented wave (PAW)²³ pseudopotentials.

For all DFT methods outlined above, both analytical or numerical gradients and Hessians are available for geometry optimization and vibrational analysis. Additionally, NWChem is capable of performing classical molecular dynamics (MD) simulations using either AMBER or CHARMM force fields. Through its modular design, the ab initio methods can be coupled with the classical MD to perform mixed quantum mechanics and molecular mechanics simulations (QM/MM). Various solvent models and relativistic approaches are also available, with the spin-orbit contribution being only supported at the Hartree-Fock (HF) and DFT levels of theory and associated response properties. The NWChem functionality described is only a subset of its full capabilities. We refer the reader to the NWChem website⁸ to learn about the full suite of functionalities available to the user community.

Currently, NWChem is developed and maintained primarily by researchers at the Department of Energy (DOE) Pacific Northwest National Laboratory (PNNL), with help from researchers at other research institutions. It has a broad user base, and it is being used across the national laboratory system and throughout academia and industry around the world. In this paper, we provide a high-level overview of NWChem's core capabilities, recent developments in electronic methods, and a short discussion of ongoing and future efforts. We also illustrate the strengths of NWChem stemming from the possibility of seamless integration of methodologies at various scales and review scientific results that would not otherwise be obtainable without using its highly-scalable implementations of electronic structure methods.

II. BRIEF HISTORY

The NWChem project^{1–7,24,25} started in 1992. It was originally designed and implemented as part of the construction project associated with the EMSL user facility at PNNL. Therefore, the software project started around four years before the EMSL computing center was up and running. This raised challenges for the software developers working on the project, such as predicting the features of future hardware architectures and how to deliver high performing software, while maintaining programmer productivity. Overcoming these challenges led to a design effort that strove for flexibility and extensibility, as well as

high-level interfaces to functionality that hid some of the hardware issues from the chemistry software application developer. Over the years, this design and implementation have successfully advanced multiple science agendas, and NWChem's extensive code base of more than 2 million lines provides high-performance, scalable software code with advanced scientific capabilities that are used throughout the molecular sciences community.

NWChem is an example of a co-design effort harnessing the expertise of researchers from multiple scientific disciplines to provide users with computational chemistry tools that are scalable both in their ability to treat large scientific computational chemistry problems efficiently and in their use of computing resources from high-performance parallel supercomputers to conventional workstation clusters. In particular, NWChem has been designed to handle

- biomolecules, nanostructures, interfaces, and solidstate
- chemical processes in complex environments,
- hybrid quantum/classical simulations,
- ground and excited-states and non-linear optical properties,
- simulations of UV-Vis, photo-electron, X-ray spectroscopies,
- Gaussian basis functions or plane-waves,
- ab-initio molecular dynamics on the ground and excited states,
- relativistic effects.

The scalability of NWChem has provided a computational platform to deliver new scientific results that would be unobtainable if parallel computational platforms were not used. For example, NWChem's implementation of a non-orthogonally spin adapted CCSD(T) method has been demonstrated to scale to 210,000 processors available at the Oak Ridge National Laboratory's (ORNL) Leadership Computing Facilities, ^{26–28} whereas the plane-wave DFT code has been able to utilize close to 100,000 processor cores on NERSC's Cray-XE6 supercomputer.²⁹ Although implemented only for the perturbative part of coupled-cluster with singles and doubles (CCSD)³⁰ and triples correction (CCSD(T)),³¹ NWChem was one of the first computational chemistry codes to have been ported to utilize graphics processing units (GPUs).³² Several parts of the code have also been rewritten to take advantage of the Intel Xeon Phi family of processors - good scalability and performance have been demonstrated for the ab initio molecular dynamics plane-wave DFT code on the most recent Knights Landing version of the processor.^{33,34} The non-iterative triples part of the CCSD(T) method has been demonstrated to scale to 55,200 Intel Phi threads and 62,560 cores through concurrent utilization of CPU and Intel Xeon Phi Knights Corner accelerators.35

III. DESIGN PRINCIPLES

NWChem has a five-tiered modular architecture. The first tier is the *Generic Task Interface*. This interface (an abstract programming interface, not a user interface) serves

as the mechanism that transfers control to the different modules in the second tier, which consists of the Molecular Calculation Modules. The molecular calculation modules are the high-level programming modules that accomplish computational tasks, performing particular operations using the specified theories defined by the user in the input file. These independent modules of NWChem share data only through a disk-resident database, which allows modules to share data or to share access to files containing data. The third tier consists of the Molecular Modeling Tools. These routines provide basic chemical functionality such as symmetry, basis sets, grids, geometry, and integrals. The fourth tier is the Software Development Toolkit, which is the basic foundation of the code. The fifth tier provides the *Utility Functions* needed by nearly all modules in the code. These include such functionality as input processing, output processing, and timing. The Generic Task Interface controls the execution of NWChem. The flow of control proceeds in the following steps:

- 1. Identify and open the input file.
- 2. Complete the initialization of the parallel environment.
- 3. Process start-up directives.
- 4. Summarize start-up information and write it to the output file.
- 5. Open the run-time database.
- 6. Process the input sequentially (ignoring start-up directives), including the first task directive.
- 7. Execute the task.
- 8. Repeat steps 6 and 7 until reaching the end of the input file or encountering a fatal error condition.

The input parser processes the user's input file and translates the information into a form meaningful to the main program and the driver routines for specific tasks.

As mentioned in step 5 of the task flow control, NWChem makes use of a run-time database to store the main computational parameters. This is in the same spirit of check-pointing features available in other quantum chemistry codes. The information stored in the run-time database can be used at a later time in order to restart a calculation. Restart capabilities are available for most modules. For example, SCF generated files (run-time database and molecular orbitals) can be used either to continue a geometry optimization or to compute molecular properties. The important second and fourth tiers are discussed as part of the subsequent sections.

IV. PARALLEL TOOLS

The design and early development of Global Arrays^{36–39} (GA) toolkit occurred in the same period when the NWChem project started. The GA toolkit, which is the central component of the *Software Development Toolkit*, was adopted by the NWChem developers as the main approach for the parallelization of the dense matrices present in quantum chemistry methods that make use of local basis functions. In current computer science parlance, Global Arrays can be viewed as a Partitioned Global Address Space

(PGAS) model that provides a high level of abstraction for the programmer to the dense distributed arrays. In contrast to message passing constructs such as MPI, where the developer has to worry about coordinating send and receive operations, the use of Global Arrays in NWChem requires so-called single-sided functions (e.g. put, get, accumulate) to manipulate data structures in a single operation. The choice of distribution model for sharing a given global array among the memory available to the processes in use plays a crucial role in efficient parallelization at large scale.

The GA toolkit has been ported to a variety of parallel computer architectures. The porting process has focused in the past in optimizing the ARMCI⁴⁰ library. The Aggregate Remote Memory Copy (ARMCI) library optimizes performance by fully exploiting network characteristics such as latency, bandwidth, and packet injection rate through the use of low-level network protocols (e.g. Infiniband Verbs). More recent porting options make use either of ComEx⁴¹ or of the ARMCI-MPI⁴² communication runtimes. Both ComEx and ARMCI-MPI make use of MPI libraries, instead of low-level network protocols, albeit with different approaches.

V. MAIN METHODOLOGIES

In this section, we describe the key methods that comprise the *Molecular Calculation Modules*. We first describe the Gaussian basis HF and DFT implementations for molecular systems. This is followed by the post-SCF wavefunction-based perturbative (MP2), multiconfiguration SCF, and high-accuracy (coupled-cluster theory) approaches for molecules, including the tensor contraction engine (TCE). Molecular response properties and relativistic approaches are then described. The plane-wave based DFT implementation for Car-Parrinello molecular dynamics and periodic condensed phase systems is described next, followed by classical molecular dynamics and hybrid methods.

A. Hartree-Fock

The NWChem SCF module computes closed-shell restricted Hartree-Fock (RHF) wavefunctions, restricted highspin open-shell Hartree-Fock (ROHF) wavefunctions, and spin-unrestricted Hartree-Fock (UHF) wavefunctions. The Hartree-Fock equations are solved using a conjugate gradient method with an orbital Hessian based preconditioner⁴³.

The most expensive part to compute in the SCF code is the two-electron contribution to the matrix element of the Fock operator (resulting from the sum of Coulomb and Exchange operators). To compute these matrix elements, NWChem developers have implemented parallel algorithms using either a distributed data approach (where the Fock matrix is distributed among the aggregate memory of the processes involved in the calculation) or a replicated data approach (where an entire copy of the Fock matrix is stored in memory of each process).

Several options are available for the initial guess of the

SCF calculations. The default choice uses the eigenvectors of a Fock-like matrix formed from a superposition of the atomic densities. Other options include the use of eigenvectors of the bare-nucleus Hamiltonian or the one-electron Hamiltonian, the projections of molecular orbital from a smaller basis to a larger one, or molecular orbitals formed by superimposing the orbitals of fragments of the molecule being studied. Symmetry can be used to speed up the Fock matrix construction via the petite-list algorithm. Molecular orbitals are symmetry adapted as well in NWChem. The resolution of the identity (RI) four-center, two-electron integral approximation has also been implemented.⁴⁵

In order to avoid full matrix diagonalization, the SCF program uses a preconditioned conjugate gradient (PCG) method that is unconditionally convergent. Basically, a search direction is generated by multiplying the orbital gradient (the derivative of the energy with respect to the orbital rotations) by an approximation to the inverse of the level-shifted orbital Hessian. In the initial iterations, an inexpensive one-electron approximation to the inverse orbital Hessian is used. Closer to convergence, the full orbital Hessian is used, which should provide quadratic convergence. For both the full or one-electron orbital Hessians, the inverse-Hessian matrix-vector product is formed iteratively. Subsequently, an approximate line search is performed along the new search direction.

Both all-electron basis sets and effective core potentials (ECPs) can be used. Effective core potentials are a useful means of replacing the core electrons in a calculation with an effective potential, thereby eliminating the need for the core basis functions, which usually require a large set of Gaussians to describe them. In addition to replacing the core, they may be used to represent relativistic effects, which will be discussed later.

B. Density Functional Theory

The NWChem DFT module for molecular systems uses a Gaussian basis set to compute closed- and open-shell densities and Kohn-Sham orbitals in the local density approximation (LDA), generalized gradient approximation (GGA), τ-dependent and Laplacian-dependent meta-generalized gradient approximation (metaGGA), any combination of local and non-local approximations (including exact exchange and range-separated exchange), and asymptotically corrected exchange-correlation potentials. NWChem contains energy-gradient implementations of most exchangecorrelation functionals available in the literature, including a flexible framework to combine different functionals. However, second derivatives are not supported for metafunctionals and third derivatives are supported only for a selected set of functionals. For a detailed description, we refer the reader to the online documentation⁴⁶.

The DFT module reuses elements of the Gaussian basis SCF module for the evaluation of the Hartree-Fock exchange and of the Coulomb matrices by using 4-index 2-electron electron repulsion integrals; the formal scaling of the DFT computation can be reduced by choosing to use auxiliary Gaussian basis sets to fit the charge density⁴⁷ and use 3-index 2-electron integrals, instead.

The DFT module supports both a distributed data approach and a mirrored arrays⁴⁸ approach for the evaluation of the exchange-correlation potential and energy. The mirrored arrays option, used by default, allows the calculation to hide network communication overhead by replicating the data between processes belonging to the same network node.

In analogy with what is available in the SCF module, the DFT module can perform restricted closed-shell, unrestricted open-shell, and restricted open-shell calculations. However, in contrast to the SCF module that uses PCG to solve the SCF equation, the DFT module implements diagonalization with parallel eigensolvers. 49-54 DIIS (direct inversion in the iterative subspace or direct inversion of the iterative subspace)⁵⁵, level-shifting^{56,57} and density matrix damping can be used to accelerate the convergence of the iterative SCF process. Another technique that can be used to help SCF convergence makes use of electronic smearing of the molecular orbital occupations, by using a gaussian broadening function following the prescription of Warren and Dunlap⁵⁸. Additionally, calculations with fractional numbers of electrons can be performed to analyze the behavior of exchange-correlation functionals and their impact on molecular excited states and response properties. 59–66

The Perdew and Zunger⁶⁷ method to remove the self-interaction contained in many exchange-correlation functionals has been implemented⁶⁸ within the Optimized Effective Potential (OEP) method^{69,70} and within the Krieger-Li-Iafrate (KLI) approximation.^{71,72}

The asymptotic region of the exchange-correlation potential can be modified by the van-Leeuwen-Baerends exchange-correlation potential that has the correct $-\frac{1}{r}$ asymptotic behavior. The total energy is then computed using the definition of the exchange-correlation functional. This scheme is known to tend to over-correct the deficiency of most uncorrected exchange-correlation potentials 73,74 and can improve TDDFT-based excitation calculations, but it is not variational. A variationally consistent approach to address this issue is via range-separated exchange-correlation functionals and the recently developed nearly correct asymptotic potential or NCAP⁷⁵, which are implemented in NWChem.

To describe dispersion interactions, both the exchange-hole dipole moment dispersion model (XDM)⁷⁶ and Grimme's DFT-D3 dispersion correction (both zero-damped and BJ-damped variants) for DFT functionals^{77,78} are available. In many cases, one can obtain reasonably accurate non-covalent interaction energies at van der Waals distances with meta-functionals in NWChem even without adding extra dispersion terms.⁷⁹

Numerical integration is necessary for the evaluation of the exchange-correlation contribution to the density functional when Gaussian basis functions are used. The three-dimensional molecular integration problem is reduced to a sum of atomic integrations by using the approach first proposed by Becke⁸⁰. NWChem implements a modification of the Stratmann algorithm⁸¹, where the polynomial partition function $w_A(r)$ is replaced by a modified error function erfn (where n can be 1 or 2).

$$\begin{aligned} w_A(r) &= \prod_{B \neq A} \frac{1}{2} \left[1 - erf(\mu'_{AB}) \right] \\ \mu'_{AB} &= \frac{1}{\alpha} \frac{\mu_{AB}}{(1 - \mu_{AB}^2)^n} \\ \mu_{AB} &= \frac{\mathbf{r}_A - \mathbf{r}_B}{|\mathbf{r}_A - \mathbf{r}_B|} \end{aligned}$$

The default quadrature used for the atomic centered numerical integration is an Euler-MacLaurin scheme for the radial components (with a modified Mura-Knowles⁸² transformation) and a Lebedev⁸³ scheme for the angular components.

On top of the petite-list symmetry algorithm used in the same fashion as in the SCF module, the evaluation of the exchange-correlation kernel incurs additional time savings when the molecular symmetry is a subset of the O_h point group, exploiting the octahedral symmetry of the Lebedev angular grid.

NWChem also has an implementation of a variational treatment of the one-electron spin-orbit operator within the DFT framework. Calculations can be performed either with an all-electron relativistic approach (for example, ZORA) or with an ECP and a matching spin-orbit (SO) potential.

Other capabilities built on the DFT module include the electron transfer (ET)^{84,85}, constrained DFT (CDFT)^{86–88}, and frozen density embedding (FDE)^{89–91} modules, respectively.

1. Time-Dependent Density Functional Theory

a. Linear-Response Time-Dependent Density Functional Theory: NWChem supports a spectrum of single excitation theories for vertical excitation energy calculations, namely, configuration interaction singles (CIS)⁹², time-dependent Hartree-Fock (TDHF or also known as random-phase approximation RPA), time-dependent density functional theory (TDDFT)^{93–95}, and Tamm-Dancoff approximation⁹⁶ to TDDFT. These methods are implemented in a single framework that invokes Davidson's trial vector algorithm (or its modification for a non-Hermitian eigenvalue problem). An efficient special symmetric Lanczos algorithm and kernel polynomial method has also been implemented.⁹⁷

In addition to valence vertical excitation energies, corelevel excitations⁹⁸ and emission spectra^{99,100} can also be computed. Analytical first derivatives of vertical excitation energies with a selected set of exchange-correlation functionals can also be computed, ¹⁰¹ which allows excited-state optimizations and dynamics. Origin-independent optical rotation and rotatory strength tensors can also be calculated with the LR-TDDFT module within the gauge including atomic orbital (GIAO) basis formulation. ^{62,102–104} Extensions to compute excited-state couplings are currently underway and will be available in a future release.

b. Real-Time Time-Dependent Density Functional Theory: Real-time time-dependent density functional theory

(RT-TDDFT) is a DFT-based approach to electronic excited states based on integrating the time-dependent Kohn-Sham (TDKS) equations in time. The theoretical underpinnings, strengths, and limitations are similar to traditional linear-response (LR) TDDFT methods, but instead of a frequency domain solution to the TDKS equations, RT-TDDFT yields a full time-resolved, potentially non-linear solution. Real-time simulations can be used to compute not only spectroscopic properties (e.g., ground and excitedstate absorption spectra, polarizabilities, etc.) 98,105-108, but also the time and space-resolved electronic response to arbitrary external stimuli (e.g., electron charge dynamics after laser excitation) 105,109 and non-linear spectroscopies. 110,111 RT-TDDFT has the potential to be efficient for computing spectra in systems with a high density of states¹¹² as, in principle, an entire absorption spectrum can be computed from only one dynamics simulation.

This functionality is developed on the Gaussian basis set DFT module for both restricted and unrestricted calculations and can be run with essentially any combination of basis set and exchange-correlation functional in NWChem. A number of time propagation algorithms have been implemented within this module, with the default being the Magnus propagator. Hulike LR-TDDFT, which requires second derivatives, RT-TDDFT can be used with all the functionals since only first derivatives are needed for the propagation. The current RT-TDDFT implementation assumes frozen nuclei and no dissipation.

2. Ab Initio Molecular Dynamics

This module leverages the Gaussian basis set methods to allow for seamless molecular dynamics of molecular systems. The nuclei are treated as classical point particles and their motion is integrated via the velocity Verlet algorithm. Its, II6 In addition to being able to perform simulations in the microcanonical ensemble, we have implemented several thermostats to control the kinetic energy of the nuclei. These include the stochastic velocity rescaling approach of Bussi, Donadio, and Parrinello II7, Langevin dynamics according to the implementation of Bussi and Parrinello II8, the Berendsen thermostat II9, and simple velocity rescaling.

The potential energy surface upon which the nuclei move can be provided by any level of theory implemented within NWChem, including DFT, TDDFT, MP2, and the correlated wavefunction methods in the TCE module. If analytical gradients are implemented for the specified method, these are automatically used. Numerical gradients will be used in the event that analytical gradients are not available at the requested level of theory. This module has been used to demonstrate how the molecular dynamics based determination of vibrational properties can complement those determined through normal mode analysis, therefore allowing to achieve a deeper understanding of complex dynamics and to help interpret complex experimental signatures. 120 Extensions to include non-adiabatic dynamics have been implemented in a development version and will be available in a future release.

C. Wavefunction Formulations

The wavefunction-based methods play a special role in all electronic structure packages. Their strengths originate in the possibility of introducing, using either various orders of perturbation theory or equivalently through the linked cluster theorem (for example, see Refs. 121 and 122) various ranks of excitations, a systematic hierarchy of electron correlation effects. NWChem offers implementations of several correlated wavefunction approaches including many-body perturbation theory approaches and coupled-cluster methods.

1. Perturbative Formulations

- a. MP2: Three algorithms are available in NWChem to compute the Møller-Plesset (or many-body) perturbation theory second-order correction ¹²³ to the Hartree-Fock energy (MP2). They vary in capability, the size of the system that can be treated and use of other approximations
 - Semi-direct MP2 is recommended for most large applications on parallel computers with significant disk I/O capability. Partially transformed integrals are stored on disk, multi-passing as necessary. RHF and UHF references may be treated including computation of analytic derivatives. The initial semi-direct code was later modified to use aggregate memory instead of disk to store intermediate, therefore not requiring any I/O operation.
 - Fully-direct 124 MP2. This is of utility if only limited I/O resources are available (up to about 2800 functions). Only RHF references and energies are available.
 - The resolution of the identity (RI) approximation MP2 (RI-MP2)¹²⁵ uses the RI approximation and is, therefore, only exact in the limit of a complete fitting basis. However, with some care, high accuracy may be obtained with relatively modest fitting basis sets. An RI-MP2 calculation can cost over 40 times less than the corresponding exact MP2 calculation. RHF and UHF references with only energies are available.

2. Multi-configurational Self-Consistent Field (MCSCF)

A large-scale parallel multi-configurational self-consistent field (MCSCF) method has been developed in NWChem by integration of the serial LUCIA program of Olsen^{126,127}. The generalized active space approach is used to partition large configuration interaction (CI) vectors and generate a sufficient number of nearly equal batches for parallel distribution. This implementation allows the execution of complete active space self-consistent field (CASSCF) calculations with non-conventional active spaces. An unprecedented CI step for an expansion composed of almost one trillion Slater determinants has been reported¹²⁷.

3. Coupled-Cluster Theory

The coupled-cluster module of NWChem contains two classes of implementations (a) parallel implementation of the CCSD(T) formalism³¹ for closed-shell systems, and (b) a wide array of CC formalisms for arbitrary reference functions. The latter class of implementations automatically generated by Tensor Contraction Engine^{128,129} is an example of a successful co-design effort.

a. Closed-Shell CCSD(T): The coupled-cluster method was introduced to chemistry by Čížek¹³⁰ (see also Ref. 131), and is a post-Hartree-Fock electron correlation method. Development of the canonical coupled-cluster code in NWChem commenced in 1995 under a collaboration with Cray Inc to develop a massively parallel coupled-cluster program designed to run on a Cray T3E. Full details of the implementation are given in Kobayashi and Rendell¹³².

The coupled-cluster wavefunction is written as an exponential of excitation operators acting on the Hartree-Fock reference:

$$|\Psi_{\rm CC}\rangle = e^T |\Phi\rangle \tag{4}$$

where $T = T_1 + T_2 + ...$ is a cluster operator represented as a sum of its many-body components, i.e., singles T_1 , doubles T_2 , etc. and $|\Phi\rangle$ is the so-called reference function (usually chosen as a reference determinant). In practical applications the above sum is truncated at some excitation rank. For example, the CCSD method³⁰ is defined by including singles and doubles, i.e., $T \simeq T_1 + T_2$. Introducing the exponential ansatz (4) into the Schrödinger equation, premultiplying both sides by e^{-T} , using the Hausdorff formula, and projecting onto the subspace of excitation functions, gives a set of coupled non-linear equations that are solved iteratively to yield the coupled-cluster energy and amplitudes. For example, for the CCSD formulation one obtains

$$\langle \Phi | (H_N e^{T_1 + T_2})_C | \Phi \rangle = \Delta E_{\text{CCSD}}$$
 (5)

$$\langle \Phi_i^a | (H_N e^{T_1 + T_2})_C | \Phi \rangle = 0 , \qquad (6)$$

$$\langle \Phi_{ii}^{ab} | (H_N e^{T_1 + T_2})_C | \Phi \rangle = 0 , \qquad (7)$$

where H_N is the electronic Hamiltonian in normal product form $(H_N = H - \langle \Phi | H | \Phi \rangle)$, subscript C represents a connected part of a given operator expression, and ΔE_{CCSD} is CCSD correlation energy. The closed-shell CCSD implementation employs the optimized form of the CC equations discussed by Scuseria et al. 133 as was programmed in the TITAN program¹³⁴. The nature of the Cray T3E hardware required significant rewriting of earlier coupled-cluster algorithms to take into account the limited memory available per core (8 MW) and the prohibitive penalty of I/O operations. Of the various four indexed quantities, those with four occupied indices were replicated in local memory (i.e. the memory associated with a single core), and those with one or two virtual indices were distributed across the global memory of the machine (i.e. the sum of the memory of all the processors), and accessed in computational batches. The terms involving integrals with three and four virtual orbital indices still proved too costly for the available memory and to circumvent this problem, these terms were evaluated

in a "direct" fashion. This structure distinguishes NWChem from most other coupled-cluster programs. Thus, to make effective use of the available memory, as much as possible should be allocated, by using global arrays, with the bare minimum for the arrays replicated in local memory.

The canonical CCSD implementation in NWChem also contains the perturbative triples correction, denoted (T), of Raghavachari $et\ al.^{31}$. This correction is an estimate from Møller-Plesset perturbation theory 123 and evaluates the triples contribution to MP4 using the optimized cluster amplitudes at the end of a CCSD calculation. The CCSD(T) method is commonly referred to as the gold standard for $ab\ initio$ electronic structure theory calculations. Its computational cost scales as n^7 , making it considerably more expensive than a CCSD calculation. However, the triples are non-iterative and only require two-electron integrals with at most three virtual orbital indices, hence avoiding the previous memory and I/O issues and so the correction was easily adapted from the "aijkbc algorithm" of an earlier work by Rendell $et\ al^{135}$.

In recent years, a great deal of effort was invested to enhance the performance of the iterative and non-iterative parts of the CCSD(T) workflow. Performance tuning of the iterative part resulted in scaling the code up to 223,200 processors of the ORNL Jaguar computer. Significant speedups for the CCSD iterative part were achieved by introducing efficient optimization techniques to alleviate the communication bottlenecks caused by a copious amount of communication requests introduced by a large class of low-dimensionality tensor contractions. This optimization provided a significant 2- to 5-fold performance increase in the CCSD iteration time depending on the problem size and available memory, and improved the CCSD scaling to 20,000 nodes of the NCSA Blue Waters supercomputer 137.

b. Tensor Contraction Engine and High-Accuracy Formulations: NWChem implements a large number of highrank electron-correlation methods for the ground, excited, and electron-detached/attached states as well as for molecular properties. The underlying ansatzes span configuration interaction (CI), coupled-cluster (CC), many-body perturbation theories (MBPT), and various combinations thereof. A distinguishing feature of these implementations is their uniquely forward-looking development strategy. These parallel-executable codes, as well as their formulations and algorithms, were computer-generated by the symbolic algebra program¹³⁸ called Tensor Contraction Engine (TCE). ¹²⁸ TCE was one of the first attempts to provide a scalable tensor library for parallel implementations of many-body methods, which extends the ideas of automatic CC code generation introduced by Janssen and Schaefer, 139 Li and Paldus, ¹⁴⁰ and Nooijen and co-workers. ^{141,142}

The merits of such a symbolic system are many: (1) It expedites otherwise time-consuming and error-prone derivation and programming processes; (2) It facilitates parallelization and other laborious optimizations of the synthesized programs; (3) It enhances the portability, maintainability, extensibility, and thus the lifespan of the whole program module; (4) It enables new or higher-ranked methods to be implemented and tested rapidly which are practically impossible to write manually. TCE is, therefore, one

of the earliest examples¹³⁹ of an expert system that lifts the burden of derivation/programming labor so that computational chemists can focus on imagining new ansatz—a development paradigm embraced quickly by other chemistry software developers.^{143–145}

The working equations of an *ab initio* electron-correlation method are written with sums-of-products of matrices, whose elements are integrals of operators in the Slater determinants. For many methods, the matrices have the general form: 146

$$\langle \Phi_i | \hat{L}_i^{\dagger} \hat{H} \exp(\hat{T}_k) \hat{R}_l | \Phi_m \rangle_{\text{C/L}},$$
 (8)

where Φ_i is the whole set of the *i*-electron excited (or electron-detached/attached) Slater determinants, \hat{H} is the Hamiltonian operator, \hat{T}_k is a *k*-electron excitation operator, \hat{R}_l is an *l*-electron excitation (or electron detachment/attachment) operator, and \hat{L}_j^{\dagger} is a *j*-electron deexcitation (or electron detachment/attachment) operator. Subscript 'C/L' means that the operators can be required to be connected and/or linked diagrammatically. For example, the so-called T_2 -amplitude equation of coupled-cluster singles and doubles (CCSD) is written as

$$0 = \langle \Phi_2 | \hat{H} \exp(\hat{T}_1 + \hat{T}_2) | \Phi_0 \rangle_{\mathcal{C}}. \tag{9}$$

With the ansatz of a method given in terms of Eq. (8), TCE first (1) evaluates these operator-determinant expressions into sums-of-products of matrices (molecular integrals and excitation amplitudes) using normal-ordered second quantization and Wick's theorem, second (2) transforms the latter into a computational sequence (algorithm), which consists in an ordered series of binary matrix multiplications and additions, and third (3) generates parallel-execution programs implementing these matrix multiplications and additions, which can be directly copied into appropriate directories of the NWChem source code and which are called by a short, high-level driver subroutine humanly written (see Fig. 1).

In step (2), TCE finds the (near-)minimum cost path of evaluating sums-of-products of matrices by solving the matrix-chain problem (defining the so-called "intermediates") and by performing common subexpression elimination and intermediate reuse. In step (3), the computergenerated codes perform dynamically-load-balanced parallel matrix multiplications and additions, taking advantage of spin, spatial, and index-permutation symmetries. The parallelism, symmetry usage, and memory/disk space management are all achieved by virtue of TCE's data structure: every matrix (molecular integrals, excitation amplitudes, intermediates, etc.) is split into spin- and spatial-symmetryadapted tiles, whose sizes are determined at runtime so that the several largest tiles can fit in core memory. Only symmetrically-unique, non-zero tiles are stored gapless (with their storage addresses recorded in hash tables which are also auto-generated by TCE) and used in parallel tilewise multiplications and additions, which are dynamically distributed to idle processors on a first-come, first-served basis. NWChem's parallel middleware, especially Global Arrays, was essential for making the computer-generated parallel codes viable.

TCE is a part of the NWChem source-code distribution, and a user is encouraged to implement their own ansatzes

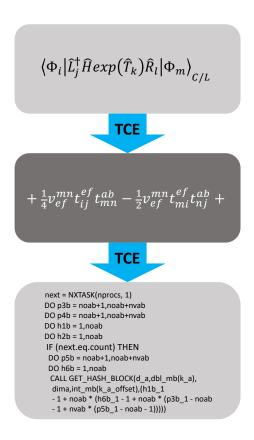


Figure 1. A schematic representation of TCE workflow (see text for details).

into high-quality parallel codes. Therefore TCE has paved the way for quick development of various implementations of coupled-cluster methods that would take disproportionately longer time if hand-coded. Additionally, TCE provided a new testing ground for several novel parallel algorithms for accurate many-body methods and has been used to generate a number of canonical implementations of single reference CC methods for ground- and excited-state calculations for arbitrary reference function including: RHF, ROHF, UHF, and multi-reference cases. Below we listed basic components of the TCE infrastructure in NWChem:

- various perturbative methods ranging from second (MBPT(2)/MP2) to fourth-order (MBPT(4)/MP4) of Møller-Plesset perturbation theory,
- single reference iterative (CCD, ¹³⁰ CCSD, ³⁰ CCSDT, ¹⁴⁷⁻¹⁴⁹ CCSDTQ^{150,151}) and non-iterative (CCSD(T), ³¹ CR-CCSD(T), ¹⁵² LR-CCSD(T), ¹⁵³ CCSD(2), ¹⁵⁴⁻¹⁵⁶ CCSD(2)_T, ¹⁵⁶ CCSDT(2)_Q) ¹⁵⁶ CC approximations for ground-state calculations,
- single reference iterative (EOMCCSD, 157,158 EOMCCSDT, 159,160 EOMCCSDTQ 146,161) and non-iterative (CR-EOMCCSD(T) 162) Equation-of-

- motion CC (EOMCC) approximations ¹⁶³ for excited-state calculations,
- Ionization potential and electron affinity EOMCC (IP/EA-EOMCC) methods, 164–170
- linear-response CC (LR-CC) methods for calculating static and frequency-dependent polarizabilities and static hyperpolarizabilities at the CCSD and CCSDT levels of approximation,¹⁷¹
- state-specific multi-reference CC (MR-CC) methods for quasi-degenerate systems. 172–178

The TCE infrastructure has also been used in exploring new parallel algorithms and algorithms for emerging computer architectures. The most important examples include:

- parallel algorithms for excited-state CR-EOMCCSD(T) calculations with demonstrated scalability across 210,000 cores of Jaguar Cray XT5 system at the Oak Ridge Leadership Computing Facility (OLCF)²⁸,
- new CC algorithms for GPU and Intel MIC architectures (single-reference CC and MR-CC theories), 32,34,35,179,180
- new algorithms for multi-reference CC methods utilizing processor groups and multiple levels of parallelism (the so-called reference-level of parallelism of Refs. ^{181,182}) with demonstrated scalability across 80,000 cores of Jaguar Cray XT5 system, ¹⁸²
- new execution models for the iterative CCSD and EOMCCSD models.²⁸

With TCE, one can perform CC calculations for closedand open-shell systems characterized by 1,000-1,300 orbitals. Some of the most illustrative examples of TCE calculations are (1) static and frequency-dependent polarizabilities for the C_{60} molecule, ¹⁸³ excited state simulations for π -conjugated chromophores, ¹⁸⁴ and IP-EOMCCSD calculations for ferrocene with explicit inclusion of solvent molecules. One cutting edge application of TCE CC was the early application of EOMCC methodologies in excitedstate studies of functionalized forms of porphyrin²⁸. Additionally, TCE has also served as a development platform for early implementations of the coupled-cluster Green's function formalism. 185-188 The TCE development has since been followed by several other efforts towards enabling scalable tensor libraries. This includes Super Instruction Assembly Language SIAL, 144,189 Cyclop Tensor Framework (CTF), ¹⁹⁰ TiledArray framework, ¹⁹¹ and Libtensor, ¹⁹² which have been used to develop scalable implementations of CC methods.

D. Relativistic Methods

Methods which include treatment of relativistic effects are based on the Dirac equation ¹⁹³, which has a four-component wavefunction. The solutions to the Dirac equation describe both positrons (the "negative energy" states) and electrons (the "positive energy" states), as well as both spin orientations, hence the four components. The wavefunction may be broken down into two-component

functions traditionally known as the large and small components; these may further be broken down into the spin components. 194–197

The implementation of approximate all-electron relativistic methods in quantum chemical codes requires the removal of the negative energy states and the factoring out of the spin-free terms. Both of these may be achieved using a transformation of the Dirac Hamiltonian known in general as a Foldy-Wouthuysen (FW) transformation. Unfortunately, this transformation cannot be represented in closed form for a general potential, and must be approximated. One popular approach is the Douglas and Kroll¹⁹⁸ method developed by Hess 199,200. This approach decouples the positive and negative energy parts to second-order in the external potential (and also fourth-order in the fine structure constant, α). Other approaches include the zeroth order regular approximation (ZORA)^{201–204}, modification of the Dirac equation by Dyall²⁰⁵, which involves an exact FW transformation on the atomic basis set level^{206,207} and the exact 2-component (X2C) formulation, which is a catch-all for a variety of methods that arrive at an exactly decoupled two-component Hamiltonian using matrix algebra. 197,208-211 NWChem contains released implementations of the DKH, ZORA, and Dyall approaches, while the X2C method is available in a development version. 209,211

Since these approximations only modify the integrals, they can, in principle, be used at all levels of theory. At present, the Douglas-Kroll, ZORA and X2C implementations can be used at all levels of theory, whereas Dyall's approach is currently available at the Hartree-Fock level.

a. Douglas-Kroll Approximation: NWChem contains three second-order Douglas-Kroll approximations termed as FPP, DKH, and DKHFULL. The FPP is the approximation based on free-particle projection operators ¹⁹⁹, whereas the DKH and DKFULL approximations are based on external-field projection operators ²⁰⁰. The latter two are considerably better approximations than the former. DKH is the Douglas-Kroll-Hess approach and is the approach that is generally implemented in quantum chemistry codes. DKFULL includes certain cross-product integral terms ignored in the DKH approach (see for example, Häberlen and Rösch²¹²). The third-order Douglas-Kroll approximation (DK3) implements the method by Nakajima and Hirao^{213,214}.

b. Zeroth Order Regular Approximation (ZORA): The spin-free and spin-orbit versions of the one-electron zeroth order regular approximation (ZORA) have been implemented. Since the ZORA correction depends on the potential, it is not gauge invariant. This is addressed by using the atomic approximation of van Lenthe and coworkers. 215,216 Within this approximation, the ZORA corrections are calculated using the superposition of densities of the atoms in the system. As a result, only intra-atomic contributions are involved, and no gradient or second derivatives of these corrections need to be calculated. In addition, the corrections need only to be calculated once at the start of the calculation and stored. The ZORA approach is implemented in two ways in NWChem, one where the ZORA potential components are directly computed on an all-electron grid²⁰⁴ and a second approach, where the ZORA potential is computed using the model potential approach due to van Wüllen and

co-workers. 217,218

c. Dyall's Modified Dirac Hamiltonian Approximation: The approximate methods described in this section are all based on Dyall's modified Dirac Hamiltonian. This Hamiltonian is entirely equivalent to the original Dirac Hamiltonian, and its solutions have the same properties. The modification is achieved by a transformation on the small component. This gives the modified small component the same symmetry as the large component. The advantage of the modification is that the operators now resemble those of the Breit-Pauli Hamiltonian, and can be classified in a similar fashion into spin-free, spin-orbit, and spin-spin terms. It is the spin-free terms which have been implemented in NWChem, with a number of further approximations. Negative energy states are removed by a normalized elimination of the small component (NESC), which is equivalent to an exact Foldy-Wouthuysen (EFW) transformation. Both one-electron and two-electron versions of NESC (NESC1E and NESC2E, respectively) are available, and both have analytic gradients. 205-207

E. Molecular Properties

A broad array of simple and response-based molecular properties can be calculated using the HF and DFT wavefunctions in NWChem. These include: natural bond analysis, dipole, quadrupole, octupole moments, Mulliken population analysis and bond order analysis, Löwdin population analysis, electronic couplings for electron transfer, 84,85, Raman spectroscopy, 219,220, electrostatic potential (diamagnetic shielding) at nuclei, electric field and field gradient at nuclei, electric field gradients with relativistic effects²²¹, electron and spin density at nuclei, GIAO-based NMR properties like shielding, hyperfine coupling (Fermi-Contact and Spin-Dipole expectation values), indirect spinspin coupling, 222-224 G-shift, 225 EPR, paramagnetic NMR parameters, 226,227 and optical activity. 102,103,228,229 Note that only linear-response is supported and for single frequency, electric field, and mixed electric-magnetic field perturbations. Ground state and dynamic dipole polarizabilities for molecules can be calculated at the CCSD, CCSDT, and CCSDTQ levels using the linear-response formalism.²³⁰ For additional information, we refer the reader to the online manual.8

F. Periodic Plane-Wave Density Functional Theory

The NWChem plane-wave density functional theory (NWPW) module contains two programs:

- PSPW A pseudopotential and projector augmented (PAW) plane-wave Γ-point code for calculating molecules, liquids, crystals, and surfaces,
- BAND A pseudopotential plane-wave band structure code for calculating crystals and surfaces with small band gaps (e.g. semi-conductors and metals),

These programs use a common infrastructure for carrying out operations related to plane-wave basis sets that is parallelized with the MPI and OpenMP libraries^{29,33,34,231–235} The NWPW module can be used to carry out many different kinds of simulations. In addition to the standard simulations implemented in other modules, e.g. energy, optimize, and freq, there are additional capabilities specific to PSPW and BAND that can be used to carry out NVE and NVT²³⁶ Car-Parrinello¹⁹ and Born-Oppenheimer molecular dynamics simulations, hybrid ab initio molecular dynamics and molecular mechanics (AIMD-MM) simulations^{234,237}, Gaussian/Fermi/Marzari-Vanderbilt smearing, Potential-of-Mean-Force (PMF)²³⁸/Metadynamics^{239,240}/Temperature-Accelerated-Molecular-Dynamics (TAMD)^{241,242}/Weighted-Histogram-Analysis-Method (WHAM)²⁴³ free energy simulations, AIMD-EXAFS simulations using open-source versions of the FEFF software 244–246 that have been parallelized, electron transfer calculations²⁴⁷, unit cell optimization, optimizations with space group symmetry, Monte-Carlo NVT and NPT simulations, phonon calculations, simulations with spin-orbit corrections, Wannier²⁴⁸ and rank reducing density matrix²⁴⁹ localization calculations, Mulliken²⁵⁰ and Blöchl²⁵¹ charge analysis, Gaussian cube file generation, periodic dipole and infrared (AIMD-IR) simulations, band structure plots, density of states. Calculations can also be run using a newly developed i-PI²⁵² interface, and more direct interfaces to ASE²⁵³, nanoHUB²⁵⁴, and EMSL Arrows²⁵⁵ simulation tools are currently being implemented.

A variety of exchange-correlation functionals have been implemented in both codes, including the local density approximation (LDA) functionals, generalized gradient approximation (GGA) functionals, full Hartree-Fock and screened exchange, hybrid DFT functionals, selfinteraction correction (SIC) functionals²⁵⁶, localized exchange method, DFT+U method, and Grimme dispersion corrections^{77,78}, as well as recently implemented vdW dispersion functionals²⁵⁷, and meta-generalized gradient approximation (metaGGA) functionals. The program contains several codes for generating pseudopotentials, including Hamann²⁰ and Troulier-Martin²¹, and PAW²³ potentials. These codes have the option for generating potentials with multiple projectors and semi-core corrections. It also contains codes for reading in HGH²⁵⁸, GTH²⁵⁹, and normconserving pseudopotentials in the CPI and TETER formats. Codes for reading Optimized Norm-Conserving Vanderbilt (ONCV) pseudopotentials ^{260,261} and USPP PAW potentials will become available in future releases of NWChem.

The pseudopotential plane-wave DFT methods implemented in NWChem are a fast and efficient way to calculate molecular and solid-state properties using DFT^{16,17,19,29,235,262–270}. In these approaches, the fast varying parts of the valence wavefunctions inside the atomic core regions and the atomic core wavefunctions are removed and replaced by pseudopotentials^{20–22,271–274}. Pseudopotentials are chosen such that the resulting pseudoatoms have the same scattering properties as the original atoms. The rationale for this approach is that the changes in the electronic structure associated with making and breaking bonds only occur in the interstitial region outside the atomic core regions (see Fig. 2). Therefore, removing the core regions should not affect the bonding of the system. For this

approach to be useful, it is necessary for the pseudopotentials to be smooth in order for plane-wave basis sets to be used. As the atomic potential becomes stronger the core region becomes smaller and the pseudopotential grows steep. As a result, the pseudopotential can become very stiff, requiring large plane-wave basis sets (aka cutoff energies), for the first-row transition metals atoms, the lanthanide atoms, and towards the right-hand side of the periodic table (fluorine).

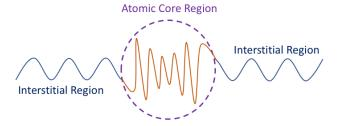


Figure 2. Illustration of the atomic core and interstitial regions in a valence wavefunction. Bonding takes place in the interstitial region and the atomic core regions change very little from molecule to molecule. Figure from Bylaska *et al.*²³⁴.

projected augmented plane-wave method $(PAW)^{23,232,275-277}$ is another related approach that removes many of the problems of the somewhat ad hoc nature of the pseudopotentials approach. However, in the PAW approach, instead of discarding the rapidly varying parts of the electronic functions, these are projected onto a local basis set (e.g., a basis of atomic functions), and no part of the electron density is removed from the problem. Another key feature of PAW is that by maintaining a local description of the system, the norm-conservation condition (needed for proper scattering from the core) can be relaxed, which facilitates the use of smaller plane-wave basis sets (aka cutoff energies) then for many standard pseudopotentials. Historically, the PAW method was implemented as a separate program in the NWPW module, rather than being fully integrated into the PSPW and BAND codes. This separation significantly hindered its development and use. As of NWChem version 6.8 (released in 2017), the PAW approach has been integrated into the PSPW code, and it is currently being integrated into the BAND code. It will become available in future releases of NWChem.

In recent years, with advances in High-Performance Computing (HPC) algorithms and computers, it is now possible to run AIMD simulations up to ~1 ns for nontrivial system sizes. As a result, it is now possible to effectively use free-energy methods with AIMD and AIMD/MM approaches. Free energy approaches are useful for simulating reactions where traditional quantum chemistry approaches can be difficult to use and often require the expertise of a very experienced quantum chemist, e.g. reactions that are complex with concerted or multi-step components and/or interact strongly with the solvent. Recent examples include solvent coordination and hydrolysis of actinides metals 197,278–281 (see Fig. 3), hydrolysis of explosives 234, and ion association in AlCl₃ 237. To help users learn how to use these new techniques, we developed a tutorial on

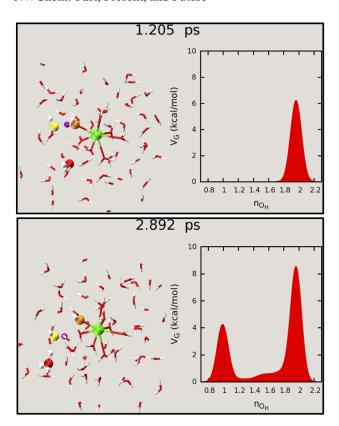


Figure 3. Snapshots from a metadynamics simulation of the hydrolysis of the $\rm U^{4+}$ aqua ion 278 . During the simulation a proton jumps from a first shell water molecule to a second shell water molecule and then subsequently to other water molecules via a Grotthuss mechanism.

carrying out finite temperature free energy calculations in NWChem²⁸².

The NWPW module continues to be actively developed. There are on-going developments for RPA and GW-RPA methods, an electron transfer MCSCF method, Raman and Mössbauer spectroscopy, and a hybrid method that integrates classical DFT²⁸³ into *ab initio* molecular dynamics (AIMD-CDFT). In addition to these developments, we are actively developing the next generation of plane-wave codes as part of the NWChemEx project. These new codes, which are being completely written from scratch, will contain all the features currently existing in the NWPW module. Besides implementing fast algorithms to use an even larger number of cores and new algorithms to run efficiently on GPUs, it includes a more robust infrastructure to facilitate the implementation of an O(N) DFT code based on the work of Fattebert *et al.*²⁸⁴

G. Optimization, Transition State, and Rate theory Approaches

A variety of drivers and interfaces are available in NWChem to perform geometry minimization and transition state optimizations. The default algorithms in NWChem for performing these optimizations are quasi-Newton methods with line searches. These methods are fairly robust,

and they can be used to optimize molecules, clusters, and periodic unit cells and surfaces. They can also be used in conjunction with both point group and space group symmetries, excited state TDDFT surfaces, as well as with a variety of external fields, such as external point charges, COSMO²⁸⁵ or SMD²⁸⁶ Model. The default methods also work seamlessly with electronic structure methods that do not have nuclear gradients implemented by automatically using finite difference gradients. NWChem also contains default methods for calculating harmonic vibrational frequencies and phonon spectra for periodic systems. These methods are able to make use of analytic Hessians if they are available, otherwise a finite difference approach is used. A vibrational self-consistent field²⁸⁷ (VSCF) method is also available in NWChem and it can be used to calculate anharmonic contributions to specified vibrational modes. There is also an interface called DIRDYVTST²⁸⁸ that uses NWChem to compute energies, gradients, and Hessians for direct dynamics calculations with POLYRATE²⁸⁹.

A variety of external packages, such as ASE^{253,290} and Sella^{291,292}, can also be used for finding energy minima, saddle points on energy surfaces, and frequencies using either python scripting or a newly developed i-PI²⁵² interface. Python programs may be directly embedded into the NWChem input and used to control the execution of NWChem. The python scripting language provides useful features, such as variables, conditional branches, and loops, and is also readily extended. Other example applications for which it could be used include scanning potential energy surfaces, computing properties in a variety of basis sets, optimizing the energy with respect to parameters in the basis set, computing polarizabilities with a finite field, simple molecular dynamics, and parallel in time molecular dynamics²⁹³.

NWChem also contains an implementation of the nudged elastic band (NEB) method of Jónsson and coworkers^{294–297} and the zero-temperature string method of vanden Eijden *et al.*²⁹⁸ Both these methods can be used to find minimum energy paths. Currently, a quasi-Newton algorithm is used for the NEB optimization. A better approach for this kind of optimization is to use a nonlinear multi-grid algorithm, such as the Full Approximation Scheme (FAS)²⁹⁹. A new implementation of NEB based on FAS is available on Bitbucket³⁰⁰, and an integrated version will soon be available in NWChem.

H. Classical Molecular Dynamics

The integration of a molecular dynamics (MD) module in NWChem enables the generation of time evolution trajectories based on Newton's equation of motion of molecular systems in which the required forces can originate from a classical force field, any implemented quantum mechanical method for which spatial derivatives have been implemented, or hybrid quantum mechanical/molecular mechanical (QM/MM) approaches. The method is based on the ARGOS molecular dynamics software, originally designed for vector processors, ³⁰¹ but later redesigned for massively parallel architectures. ^{25,302–304}

a. System Preparation: The preparation of a molecular system is done by a separate prepare module that reads the molecular structure and assembles a topology from the databases with parameters for the selected force field. The topology file contains all static information for the system. In addition, this module generates a so-called restart file with all dynamic information. The prepare module has a wide range of capabilities that include the usual functions of placing counter-ions and solvation with any solvent defined in the database. The prepare module is also used to define Hamiltonian changes for free energy difference calculations, and the definition of those parts of the molecular systems that will be treated quantum mechanically in QM/MM simulations. Some of the more unique features include setting up a system for proton hopping (QHOP) simulations, 305,306 and the setup of biological membranes from a single lipid-like molecule. This last capability has been successfully used for the first extensive simulation studies of complex asymmetric lipopolysaccharide membranes of Gramnegative microbes^{307–311} and their role in the capture of recalcitrant environmental heavy metal ions,³¹² microbial adhesion to geochemical surfaces, 313-316 and the structure and dynamics of trans-membrane proteins including ion transporters^{317–319}(Fig. 4).

b. Force Fields: The force field implemented in NWChem consists of harmonic terms for bonded, angle and out of plane bending interactions, and trigonometric terms for torsions. Non-bonded van der Waals and electrostatic interactions are represented by Lennard-Jones and Coulombic terms, respectively. Non-bonded terms are evaluated using charge groups and subject to a user-specified cutoff radius. Electrostatic interaction corrections beyond the cutoff radius are estimated using the smooth particle mesh Ewald method. 320 Parameter databases are provided for the AMBER 321 and CHARMM 322 force fields.

Even for purely classical MD simulations, the integration with the electronic structure methods provides a convenient way of determining electrostatic parameters for missing fragments in standard force field databases, through the use of restrained electrostatic potential fitting 323,324 to which a variety of additional constraints and restraints can be applied.

c. Simulation Capabilities: Ensemble types available in NWChem are NVE, NVT, and NPT, using the Berendsen thermostat and barostat. Newton's equations of motion are integrated using the standard leap-frog Verlet or velocity Verlet algorithms. A variety of fundamental properties are evaluated by default during any molecular dynamics simulation. Parallel execution time analysis is available to determine the parallel efficiency.

The MD module has extensive free energy simulation capabilities, ^{325–330} which are implemented in a so-called multi-configuration approach. For each incremental change of the Hamiltonian to move from the initial to the final state, sometimes referred to as a window, a full molecular simulation is carried out. This allows for a straightforward evaluation of statistical and systematic errors where needed, including a correlation analysis. ³³¹ Based on the ARGOS

code³⁰¹ it has some unique features, such as the separation-shifted scaling technique to allow atoms to appear from or disappear to dummy atoms.³³² One of the advantages of the integration of MD into the electronic structure methods framework in NWChem is the ability to carry out hybrid QM/MM simulations (discussed in the next section). The preparation of molecular systems for the MD module allows for flexibly specifying parts of the molecular system to be treated by any of the implemented electronic structure methods capable of evaluating positional gradients.

A unique feature in the NWChem MD module is the optional specification of protonatable sites on both solute and solvent molecules. Pairs of such sites can dynamically change between protonated or unprotonated state, effectively exchanging a proton. Transitions are governed by a Monte Carlo type stochastic method to determine when transitions occur. This so-called QHOP approach was developed by the research group of Helms. 306

d. Analysis Capabilities: The NWChem MD capability includes two analysis modules. The original analysis module, analyze, analyzes trajectories in a way that reads individual structures one time step at a time and distributes the data in a domain decomposition fashion as in the molecular simulation that generated the data. The second data-intensive analysis module, diana, reads entire trajectories and distributes the data in the time domain. This is especially effective for analyses that require multiple passes through a trajectory, but requires the availability of potentially large amounts of memory. 333,334 An example of such analyses is the Essential Dynamics Analysis, a principal component analysis (PCA) based calculation to determine the dominant motions in molecular trajectories.

e. Parallel Implementation Strategy: The most effective way of distributing a system with large numbers of particles is through the use of domain decomposition of the physical space. The implementation in NWChem, facilitated through the use of the Global Arrays (GA) toolkit, partitions the simulation space into rectangular cells that are assigned to different processes ranks or threads. Each of these ranks carries out the calculation of intra-cell atomic energies and forces of the cells assigned. Inter-cell energies and forces are evaluated by one of the ranks that was assigned one or the other of the cell pairs.

Two load balancing methods have been implemented in NWChem, both based on measured computation time. In the first one, the assignment of inter-node cell pair calculations is redefined such that assignments move from the busiest node to the less busy node. This scheme requires minimal additional communication, and since only two nodes are involved in the redistribution of work, the communication is local, i.e. node to node. In the second scheme, the physical size of the most time-consuming cell is reduced, while all other cells are made slightly larger. This scheme requires communication and redistribution of atoms on all nodes. In practice, the first scheme is used until performance no longer improves, after which the second scheme is used once followed by returning to use the first scheme. This approach has been found to improve load balancing even in systems with a very asymmetric distribution




Figure 4. The NWChem MD Prepare utility facilitates the setup of trans-membrane proteins in complex asymmetric membrane environments in a semi-automated procedure. Shown here are the top views of step 1 in which membrane lipopolysaccharide molecules with the necessary counter ions are placed on a rectangular grid around a trans-membrane protein, in which each membrane lipid molecule is randomly rotated around the principal molecular axis (left panel), step 2 in which each cluster of a lipid molecule is translated towards the center of the transmembrane protein such that no steric clashed occur (center panel), and step 3 in which the system is equilibrated using strict restraint potentials to keep the lipid molecules aligned along the normal of the membrane and the lipid head groups in the plane of the membrane (right panel). After this procedure, the system would be solvated and equilibrated while slowly removing the positional restraint potentials.

of computational intensity.³³⁵

VI. HYBRID METHODS

We define hybrid methods as those coupling different levels of description to provide an efficient calculation of a chemical system, which otherwise may be outside the scope of conventional single-theory approaches. The physical motivation for such methods rests on the observation that, in the majority of complex chemical systems, the chemical transformation occurs in localized regions surrounded by an environment, which can be considered chemically inert to a reasonable approximation. Since hybrid methods require the combination of multiple theoretical methods in a single simulation, the diversity of simulation methodologies available in NWChem makes it a platform particularly apt for this purpose.

One common example involves chemical transformations in a bulk solution environment, forming the foundations of wide variety of spectroscopic measurements (UV-vis, NMR, EPR, etc.). The reactive region, referred to as the "solute", involves electronic structure degrees of freedom and thus requires the quantum mechanical (QM) based description, such as DFT or more complex wavefunction methods. In the conventional approach, such QM description would be necessarily extended to the entire system making the problem a heroic computational task. In a hybrid approach, the treatment of a surrounding environment ("solvent") would be delegated to a much simpler description, such as the continuum model (CM), for example. The latter is supported in NWChem via two models - COSMO²⁸⁵ (COnductor-like

Screening MOdel) and SMD²⁸⁶ (Solvation Model based on Density) Model. The resulting QM/CM approaches are particularly well suited for accurate and efficient calculation of solvation free energies, geometries in solution, and spectroscopy in solution. The SMD model employs the Poisson equation with non-homogeneous dielectric constant for bulk electrostatic effects, and solvent-accessible-surface tensions for cavitation, dispersion, and solvent-structure effects, including hydrogen bonding. For spectroscopy in solution, the Vertical Excitation (or Emission) Model (VEM) has also been implemented for calculating the vertical excitation (absorption) or vertical emission (fluorescence) energy in solution according to a two-time-scale model of solvent polarization³³⁶.

For systems where an explicit solvation environment treatment is needed (for example, heterogeneous systems like a protein matrix), NWChem provides a solution in terms of combined quantum mechanics/molecular mechanics (QM/MM) approach. Here, the environment is described at the classical molecular mechanics level. This offers more fidelity compared with a continuum solvent description, while still keeping the computational costs down. The total energy of the system in QM/MM approach can be represented as a sum of the energies corresponding to QM and MM regions:

$$E(\mathbf{r}, \mathbf{R}; \boldsymbol{\psi}) = E_{qm}(\mathbf{r}, \mathbf{R}; \boldsymbol{\psi}) + E_{mm}(\mathbf{r}, \mathbf{R})$$
(10)

where ψ denotes electronic degrees of freedom, and \mathbf{r}, \mathbf{R} refer to nuclear coordinates of QM and MM regions correspondingly. The QM energy term can be further decomposed into internal and external parts

$$E_{qm}[\mathbf{r}, \mathbf{R}; \boldsymbol{\psi}] = E_{qm}^{\text{int}}[\mathbf{r}; \boldsymbol{\psi}] + E_{qm}^{\text{ext}}[\mathbf{r}, \mathbf{R}; \boldsymbol{\rho}]$$
(11)

where ρ is the electron density.

As a generic module, the QM/MM implementation can utilize any of the Gaussian basis set based OM modules available in NWChem and supports nearly all the task functionalities. The calculation of QM energy remains the main computational expense in the QM/MM approach. This issue is more pronounced compared with the continuum coupling case, because of the additional atomistic degrees of freedom associated with MM description. The latter comes into play because any change in the MM degrees of freedom will, in general, trigger the recalculation of the QM energy $(E_{am}(\mathbf{r}, \mathbf{R}; \psi))$. To alleviate these issues during the optimization, the QM/MM module offers the option of alternating relaxation of OM and MM regions. During the latter phase, the user may utilize an approximation where the QM degrees of freedom are kept frozen until the next cycle of OM region relaxation, offering significant computational savings. A similar technique can be utilized in the dynamical equilibration of the MM region and calculations of reaction pathways and free energies. In addition to the native MD module, the NWChem QM/MM module can also utilize the external AMBER MD code³³⁹ for running the classical part of the calculations. In this case, QM/MM simulations involve two separate NWChem and AMBER calculations with data exchange mediated through files written to disk.

Additionally, the QM/MM capability in NWChem has resulted in the development and refinement of force-field parameters, that can, in turn, be used in classical molecular dynamics simulations. Over the last two decades, classical parameters obtained using NWChem have been employed to address the underlying mechanisms of a variety of novel complex biological systems and their interactions (e.g., lipopolysaccharide membranes, carbohydrate moieties, mineral surfaces, radionuclides, organophosphorous compounds)^{307,308,311–313,340–344} which has led to a significant expansion of the database of AMBER- and Glycamcompatible force fields and the GROMOS force field for lipids, carbohydrates and nucleic acids.^{345–351}

For cases where a classical description of the environment is deemed insufficient, NWChem offers an option to perform an ONIOM type calculation.³⁵² The latter differs from QM/MM in that the lower level of theory is not restricted to its region but also encompasses regions from all the higher levels of description. For example, in the case of the two-level description, the energy is written as

$$E(\mathbf{R}) = E^{L}(\mathbf{R}) + \left(E^{H}(\mathbf{R}^{H}) - E^{L}(\mathbf{R}^{H})\right) \tag{12}$$

where subscripts H,L refer to high and low levels of theory correspondingly. The high-level treatment is restricted to a smaller portion of the system (\mathbf{R}^H), while the low level of theory goes over the entire space (\mathbf{R}). The second term in the above equation takes care of overcounting. The NWChem ONIOM module implements two- and three-layer ONIOM models for use in energy, gradient, geometry optimization, and vibrational frequency calculations with any of the pure QM methods within NWChem.

A new development in hybrid method capabilities of NWChem involves classical density functional theory (cDFT). 353-355 The latter represents a classical variant of

electronic structure DFT, where the main variable is the classical density of the atoms. 356,357 Conceptually, this type of description lies between continuum and classical force field models, providing orders of magnitude improvements over classical MD simulations. The approach is based on incorporating important structural features of the environment in the form of classical correlation functions. This allows for efficient and reliable calculations of thermodynamical quantities, providing an essential link between electronic structure description at the atomistic level and phenomena observed at the macroscopic scale.

VII. PARALLEL PERFORMANCE

The design and development of NWChem from the outset was driven by parallel scalability and performance to enable large scale calculations and achieve fast time-to-solution by using many CPUs where possible. The parallel tools outlined in section IV provided the programming framework for this.

The advent of new architectures such as the GPU³⁵⁸ platforms have required the parallel coding strategy within NWChem to be revisited. At present, the coupled-cluster code within TCE can utilize both the CPU and GPU hardware at a massive scale^{32,359}. The emergence of many-core processors in the last ten years provided the opportunity for starting a collaborative effort with Intel corporation to optimize NWChem on this new class of computer architecture. As part of this collaboration, the TCE implementation of the CCSD(T) code was ported to the Intel Xeon Phi line of many-core processors³⁵ using a parallelization strategy based on a hybrid GA-OpenMP approach. The *ab initio* plane-wave molecular dynamics code (section VF) has also been optimized to take full advantage of these Intel many-core processors^{33,231}.

In the rest of this section, we will discuss the parallel scalability and performance of the main capabilities in NWChem.

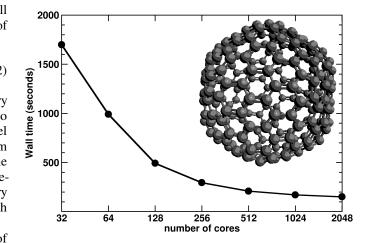


Figure 5. C₂₄₀ DFT benchmark.

a. Gaussian Basis Density Functional Theory: In Fig. 5, we report the parallel performance of the Gaussian basis set DFT module in NWChem. This calculation involved performing a PBE0 energy calculation (four SCF iterations in direct mode) on the C₂₄₀ molecule with the 6-31G* basis set (3600 basis functions) without symmetry. These calculations were performed on the Cascade supercomputer located at PNNL.

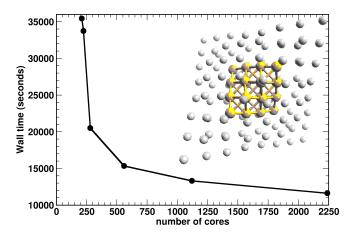


Figure 6. LR-TDDFT benchmark for the Au_{20} molecule in a neon matrix.

b. Time-Dependent Density Functional Theory: In Fig. 6, we report the parallel performance of the Gaussian basis set LR-TDDFT module in NWChem. This calculation involved computing 100 excitation energies, requiring 11 Davidson iterations, for the Au_{20} molecule surrounded by a matrix of 80 Ne atoms³⁶⁰ (1840 basis functions) with D_2 symmetry, using the B3LYP functional. These calculations were performed on the Cascade supercomputer located at PNNL.

c. Closed-shell CCSD(T): The parallel implementation of the CCSD(T) approach by Kobayashi and Rendell¹³², employing the spin adaptation scheme based on the unitary group approach (UGA)¹³³ within NWChem, was one of the first scalable implementations of the CC formalism capable of taking advantage of several hundred processors. This implementation was used in simulations involving tera- and peta-scale architectures where chemical accuracy is required to describe ground-state potential energy surfaces. One of the best illustrations of the performance of the CCSD(T) implementation is provided by calculations for water clusters²⁶. In the largest calculation, (H₂O)₂₄, sustained performance of 1.39 PetaFLOP/s (double precision) on 223,200 processors of ORNL's Jaguar system was documented. This impressive performance was mostly attributed to the (T)-part characterized by $n_o^3 n_u^4$ numerical overhead (where n_o and n_u refer to the total numbers of correlated occupied and virtual orbitals) and its relatively low communication footprint.

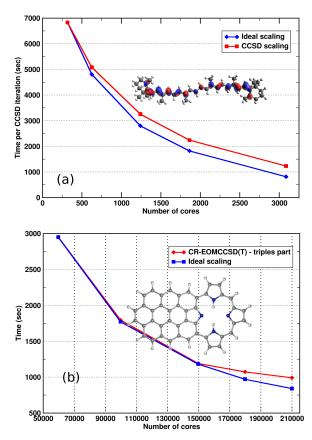


Figure 7. Benchmark EOMCC scalability tests for : (a) *beta*-carotene and (b) free-base porphyrin (FBP) fused coronene. Timings for CR-EOMCCSD(T) approach for the coronene fused free-base porphyrin in the AVTZ basis set were determined from calculations on the ORNL's Jaguar Cray XT5 computer system.

Tensor Contraction Engine: The TCE has enabled parallel CC/EOMCC/LR-CC calculations for closed- and open-shell systems characterized by 1,000-1,300 orbitals. Some of the most illustrative examples include calculations for static and frequency-dependent polarizabilities for polyacenes and C_{60} molecule, ^{183,361} excited state simulations for π -conjugated chromophores, ¹⁸⁴ and IP-EOMCCSD calculations for carbon nanotubes. 362 A good illustration of the scalability of the TCE module is provided by the application of GA-based TCE implementations of the iterative (CCSD/EOMCCSD) and non-iterative (CR-EOMCCSD(T)) methods in studies of excited states of β -carotene³⁶³ and functionalized forms of porphyrin²⁸ (see Fig.7(a) and (b), respectively). While non-iterative methods are much easier to scale across a large number of cores (Fig. 7 (b)), scalability of the iterative CC methods is less easy to achieve. However, using early task-flow algorithms for TCE CCSD/EOMCCSD methods²⁸ it was possible to achieve satisfactory scalability in the range of 1,000-8,000 cores.

e. Recent Implementation of Plane-Wave DFT AIMD for Many-Core Architectures: The very high degree of parallelism available on machines with many-core processors is forcing developers to carefully revisit the implementation of their programs in order to make use of

this hardware efficiently. In this section, after a brief overview of the computational costs and parallel strategies for AIMD, we present our recent work³³ on adding thread-level parallelism to the AIMD method implemented in NWChem^{3,29,364}.

$$-\frac{1}{2}\nabla^{2}\Psi + V_{ext}\Psi + V_{H}\Psi + V_{xc}\Psi + V_{x,exact}\Psi = E\Psi$$

$$\langle\Psi|\Psi\rangle = \delta_{i,j}$$
Approximate Number of Floating-Point Operations
$$-\frac{1}{2}\nabla^{2}\Psi \colon N_{e}N_{g}$$

$$V_{ext}\Psi \colon (N_{a}N_{g} + N_{g}Log(N_{g}) + N_{e}N_{g}) + N_{a}N_{prj}N_{g}$$

$$V_{H}\Psi \colon N_{e}N_{g}Log(N_{g}) + 2N_{e}N_{g} + N_{g} + 2NgLog(N_{g})$$

$$V_{xc}\Psi \colon N_{e}N_{g}Log(N_{g}) + N_{e}N_{g}$$

$$V_{x,exact}\Psi \colon N_{e}(N_{e}+1)N_{g}Log(N_{g})$$

$$\langle\Psi|\Psi\rangle = \delta_{i,j} \colon N_{e}^{2}N_{g} + N_{e}^{3}$$

Figure 8. Operation count of $H\psi_i$ in a plane-wave DFT simulation. Figure from Ref. 231

The main computational costs of an energy minimization or AIMD simulation are the evaluation of the electronic gradient $\delta E_{total}/\delta \psi_i^* = H \psi_i$ and algorithms used to maintain orthogonality. These costs are illustrated in Figure 8. Due to their computational complexity, the electron gradient $H \psi_i$ and orthogonalization need to be calculated as efficiently as possible. The main parameters that determine the cost of a calculation are N_g , N_e , N_a , and N_{proj} , where N_g is the size of the three-dimensional FFT grid, N_e is the number of occupied orbitals, N_a is the number of atoms, N_{proj} is the number of projectors per atom, and N_{pack} is the size of the reciprocal space.

The evaluation of the electron gradient (and orthogonality) contains three major computational pieces that need to be efficiently parallelized:

- applying V_H and V_{xc}, involving the calculation of 2N_e 3D FFTs;
- calculating the non-local pseudopotential, V_{NL} , dominated by the cost of the matrix multiplications $W = P^T Y$, and $Y_2 = PW$, where P is an $N_{pack} \times (N_{proj} \cdot N_a)$ matrix, Y and Y_2 are $N_{pack} \times N_e$ matrices, and W is an $(N_{proj}N_a) \times N_e$ matrix;
- enforcing orthogonality, where the most expensive matrix multiplications are $S = Y^T Y$ and $Y_2 = Y S$, where Y and Y_2 are $N_{pack} \times N_e$ matrices, and S is an $N_e \times N_e$ matrix. In this work, Lagrange multiplier kernels are used for maintaining orthogonality of Kohn-Sham orbitals^{29,365–368}.

In Fig. 9 the timing results for a full AIMD simulation of 256 water molecules on 16, 32, 64, 128, 256, and 1024 KNL nodes are shown. The "Cori" system at NERSC was used to run this benchmark. This benchmark was taken from Car Parrinello simulations of 256 H₂O with an FFT grid of $N_g = 180^3$ (N_e =2056) using the plane-wave DFT module (PSPW) in NWChem. In these timings, the number of threads per node was 66. The size of this benchmark simulation is about 4 times larger than many mid-size AIMD simulations carried out in recent years, e.g. in recent work

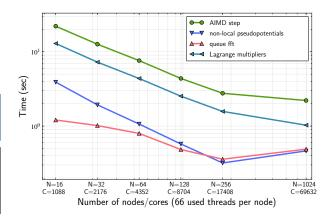


Figure 9. Scalability of major components of an AIMD step on the Xeon Phi partition for a simulation of 256 H₂O molecules. Figure from Bylaska *et al.*³³.

by Bylaska and co-workers. ^{279,280,369–372} The overall timings show strong scaling up to 1024 KNL nodes (69632 cores) and the timings of the major kernels, the pipelined 3D FFTs, non-local pseudopotential, and Lagrange multiplier kernels all displayed significant speedups.

Classical Molecular Dynamics: The molecular dynamics module in the current NWChem release is based on the distribution of cells over available ranks in the calculation. Simulations exhibit good scalability when cells only require communication with immediately neighboring cells. When the combination of cell size and cutoff radius is such that interactions with atoms in cells beyond the immediate neighbors are required, performance is significantly affected. This limits the number of ranks that can effectively be used. For example, a system with 500,000 atoms will only scale well up to 1000 ranks. In future implementations, the cell-cell pair-list will be distributed over the available ranks. While this leads to additional communication for ranks that do not "own" a cell, the implementation of a new communication scheme that avoids global communication has been demonstrated to improve scalability by at least an order of magnitude. 304

VIII. OUTREACH

Given the various electronic structure methods available in NWChem, it does not come as a surprise that many of these functionalities have been integral to various projects focused on extensions of quantum chemical capabilities to exa-scale architectures and emerging quantum computing (see Fig. 10 for a pictorial representation of recent developments). Below we describe several examples of such a synergy.

a. Interfacing with Other Software: Over the years, many open-source and commercial developers have been using NWChem as a resource for their capability development, and building add-on tools to increase the code's usability. Various open-source and commercial

platforms provide user interface capabilities to set up and analyze the results of calculations that can be performed with NWChem. 253,255,373-380 NWChem initially developed its own graphical user interface called the Extensible Computational Chemistry Environment³⁸¹, which is currently supported by a group of open-source developers. In addition, multiple codes use quantities from the NWChem simulation, such as wavefunctions as input for the calculation of additional properties not directly available in the code.^{382–391} NWChem is able to export electrostatic potential and charge densities with the Gaussian cube format³⁹² and can use the Molden format³⁹³ to write or read molecular orbitals. This allows codes 394-398 to utilize NWChem's data to, for example, display charge densities and electrostatic potentials. NWChem can also generate AIM wavefunction files that have been used by a variety of codes to calculate various properties. 76,399-401 Recently, NWChem has also been interfaced with the SEMIEMP code⁴⁰², which can be used to perform real-time electronic dynamics using the INDO/S Hamiltonian. 403,404

b. Common Component Architecture: It is an attractive idea to encapsulate complex scientific applications as components with standardized interfaces. The components interact only through these well-defined interfaces and can be combined into full applications. The main motivation is to be able to reuse and swap components as needed and seamlessly create complex applications. There have been a few attempts to introduce this approach to the scientific software development community. The most notable DOEled effort was the Common Component Architecture (CCA) Forum⁴⁰⁵, which was launched in 1998 as a scientific community effort to create components designed specifically for the needs of high-performance scientific computing. A more recent development is the rise of Simulation Development Environment (SDE) framework⁴⁰⁶, which has features that are related to the components of CCA.

NWChem developers have participated in CCA and SDE effort resulting in the creation of the NWChem component. As an example, the NWChem CCA component was used in the building applications for molecular geometry optimization from multiple quantum chemistry and numerical optimization packages⁴⁰⁷, combination of multiple theoretical methods to improve multi-level parallelism⁴⁰⁸, demonstration of multi-level parallelism⁴⁰⁹, and standardization of integral interfaces in quantum chemistry⁴¹⁰. In the end, the CCA framework was too cumbersome to use for developers, requiring significant efforts to develop interfaces and making components to work together. It resulted in the retirement of CCA Forum in 2010, but the work done on standardization of interfaces is continuing to benefit the quantum chemistry community to this day.

c. NWChemEx: The NWChemEx project is a natural extension of NWChem to overcome the scalability challenges associates with migrating the current code base to exa-scale platforms. NWChemEx is being developed to address two outstanding problems in advanced biofuels research: (i) development of a molecular understanding of proton controlled membrane transport processes and (ii) development of catalysts for the efficient conversion of

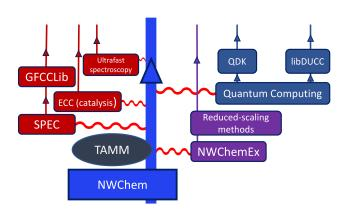


Figure 10. A "connected diagram" describing ongoing efforts to extend computational chemistry models to exa-scale and quantum computing. In each case, NWChem provides a testing and development platform. A significant role in these projects is played by Tensor Algebra for Many-body Methods (TAMM) library. The ECC acronym stands for the Exa-scale Catalytic Chemistry project supported by BES. 411 The QDK-NWChem interface with the lib-DUCC library is used for downfolding electronic Hamiltonians. 412

biomass-derived intermediates into biofuels, hydrogen, and other bioproducts; therefore the main focus is on enabling scalable implementations of the ground-state canonical CC formalisms utilizing Cholesky decomposed form of the two-electron integrals 413–418 as well as linear scaling CC formulations based on the domain-based local pair natural orbital CC formulations (DLPNO-CC). 419–421 and embedding methods.

- d. Scalable Predictive methods for Excitations and Correlated phenomena (SPEC): The main focus of the SPEC software project is to provide the users with a new generation of methodologies to simulate excited states and excited-state processes using existing peta- and emerging exa-scale architectures. These new capabilities will play an important role in supporting the experimental efforts at light source facilities, which require accurate and reliable modeling tools. The existing NWChem capabilities are being used to verify and validate SPEC implementations including excitation energy, ionization potential, and electron affinity variants of the EOMCC theory as well as hierarchical Green's function formulations ranging from the lower order GW+Bethe-Salpeter equation (GW+BSE)⁴²² to hierarchical coupled-cluster Green's function (GFCC) methods 185-188,423 and multi-reference CC methods.
- e. Quantum Information Sciences: Quantum computing not only offers the promise of overcoming exponential computational barriers of conventional computing but also in achieving the ultimate level of accuracy in studies of challenging processes involving multi-configurational states in catalysis, biochemistry, photochemistry, and materials science to name only a few areas where quantum information technologies can lead to the transformative changes in the way how quantum simulations are performed. NWChem, with its computational infrastructure to characterize second-quantized forms of electronic Hamiltonians in various basis

sets (Gaussian and plane-waves) and with wavefunction methodologies to provide an initial characterization of the ground- and excited-state wavefunctions, can be used as a support platform for various types of quantum simulators. The recently developed QDK-NWChem interface⁴²⁴ (QDK designates Quantum Development Kit developed by Microsoft Research team) for quantum simulations and libraries for CC downfolded electronic Hamiltonians for quantum computing⁴¹² are good illustrations of the utilization of NWChem in supporting the quantum computing effort.

IX. DATA AVAILABILITY STATEMENT

The data that support the findings of this study are available from the corresponding author upon reasonable request.

X. CONCLUSIONS

The NWChem project is an example of a successful codesign effort that harnesses the expertise and experience of researchers in several complementary areas, including quantum chemistry, applied mathematics, and high-performance computing. Over the last three decades, NWChem has evolved into a code that offers a unique combination of computational tools to tackle complex chemical processes at various spatial and time scales.

In addition to the development of new methodologies, NWChem is being continuously upgraded, with new algorithms, to take advantage of emerging computer architectures and quantum information technologies. We believe the community model of NWChem will continue to spur exciting new developments well into the future.

SUPPLEMENTARY MATERIAL

See supplementary material for tutorial slides showing examples of NWChem input files.

ACKNOWLEDGMENTS

The authors wish to acknowledge the important contributions to the NWChem project of the following deceased researchers: Ricky A. Kendall, Jarek Nieplocha and Daniel W. Silverstein.

We would like to thank people that have helped the progress of the NWChem project by providing valuable feedback, scientific direction, suggestions, discussions and encouragement. This (incomplete) list includes: A. Andersen, J. Andzelm, R. Baer, A. Bick, V. Blum, D. Bowman, E. A. Carter, A. Chakraborty, G. Cisneros, D. Clerc, A. J. Cohen, L. R Corrales, A. R. Felmy, A. Fortunelli, J. Fulton, D. A. Dixon, P. Z. El-Khoury, D. Elwood, G. Fanourgakis, D. Feller, B. C. Garrett, B. Ginovska, E. Glendening, V. A.

Glezakou, M. F. Guest, M. Gutowski, M. Hackler, M. Hanwell, W. L. Hase, A. C. Hess, W. M. Holden, C. Huang, W. Huang, E. S. Ilton, E. P. Jahrman, J. Jakowski, J. E. Jaffe, J. Ju, S. M. Kathmann, R. Kawai, M. Khalil, X. Krokidis, L. Kronik, P. S. Krstić, R. Kutteh, X. Long, A. Migliore, E. Miliordos, M. Nooijen, J. Li, L. Lin, S. Liu, N. Maitra, M. Malagoli, B. Moore II, P. Mori, S. Mukamel, C. J. Mundy, V. Meunier, V. Murugesan, D. Neuhauser, S. Niu, R. M. Olson, S. Pamidighantam, M. Pavanello, M. P. Prange, C. D. Pemmaraju, D. Prendergast, S. Raugei, J. J. Rehr, A. P. Rendell, R. Renslow, T. Risthaus, K. M. Rosso, R. Rousseau, J. R. Rustad, G. Sandrone, G. K. Schenter, G. T. Seidler, H. Sekino, P. Sherwood, C. Skylaris, H. Song, L. Subramanian, B. G. Sumpter, P. Sushko, S. Tretiak, R. M. Van Ginhoven, B. E. Van Kuiken, J. H. van Lenthe, B. Veeraraghavan, E. Vorpagel, X. B. Wang, J. Warneke, Y. A. Wang, J. C. Wells, S. S. Xantheas, W. Yang, J. Zador, Y. Zhang.

The core development team acknowledges support from the following projects at the Pacific Northwest National Laboratory. Pacific Northwest National Laboratory is operated by Battelle Memorial Institute for the U.S. Department of Energy under Contract DE-AC05-76RL01830: (i) Environmental and Molecular Sciences Laboratory (EMSL), the Construction Project, and Operations, the Office of Biological and Environmental Research, (ii) the Office of Basic Energy Sciences, Mathematical, Information, and Computational Sciences, Division of Chemical Sciences, Geosciences, and Biosciences (CPIMS, AMOS, Geosciences, Heavy Element Chemistry, BES Initiatives: CCS-SPEC, CCS-ECC, BES-QIS, BES-Ultrafast), (iii) the Office of Advanced Scientific Computing Research through the Scientific Discovery through Advanced Computing (SciDAC), Exascale Computing Project (ECP): NWChemEx. Additional funding was provided by the Office of Naval Research, the U.S. DOE High Performance Computing and Communications Initiative and industrial collaborations (Cray, Intel, Samsung).

The work related to the development of QDK-NWChem interface was supported by the "Embedding Quantum Computing into Many-body Frameworks for Strongly Correlated Molecular and Materials Systems" project, which is funded by the U.S. Department of Energy(DOE), Office of Science, Office of Basic Energy Sciences, the Division of Chemical Sciences, Geosciences, and Biosciences, and Quantum Algorithms, Software, and Architectures (QUASAR) Initiative at Pacific Northwest National Laboratory (PNNL).

- S. A. Fischer acknowledges support from the U.S. Office of Naval Research through the U.S. Naval Research Laboratory.
- A. J. Logsdail acknowledges support from the UK EP-SRC under the "Scalable Quantum Chemistry with Flexible Embedding" Grants EP/I030662/1 and EP/K038419/1.
- A. Otero-de-la-Roza acknowledges support from the Spanish government for a Ramón y Cajal fellowship (RyC-2016-20301) and for financial support (projects PGC2018-097520-A-100 and RED2018-102612-T).
- J. Autschbach acknowledges support from the U.S. Department of Energy, Office of Basic Energy Sciences, Heavy Element Chemistry program (Grant No. DE-SC0001136, relativistic methods & magnetic resonance parameters) and the National Science Foundation (Grant No. CHE-1855470,

dynamic response methods).

- D. Mejia Rodriguez acknowledges support from the U.S. Department of Energy Grant No. DE-SC0002139.
- D. G. Truhlar acknowledges support from the NSF under grant no. CHE–1746186.
- E. D. Hermes was supported by the U.S. Department of Energy, Office of Science, Basic Energy Sciences, Chemical Sciences, Geosciences and Biosciences Division, as part of the Computational Chemistry Sciences Program (Award Number: 0000232253). Sandia National Laboratories is a multimission laboratory managed and operated by National Technology and Engineering Solutions of Sandia, LLC, a wholly owned subsidiary of Honeywell International, Inc., for the U.S. Department of Energy's National Nuclear Security Administration under contract DE-NA0003525.
- Z. Lin acknowledges support from the National Natural Science Foundation of China (Grants 11574284 and 11774324).
- J. Garza thanks CONACYT for the project FC-2016/2412.
- K. Lopata gratefully acknowledges support by the U.S. Department of Energy, Office of Science, Basic Energy Sciences, Early Career Program, under Award No. DE-SC0017868 and U.S. Department of Energy, Office of Science, Basic Energy Sciences, under Award No. DE-SC0012462

L. Gagliardi and C. J. Cramer acknowledge support from by the Inorganometallic Catalyst Design Center, an Energy Frontier Research Center funded by the US Department of Energy (DOE), Office of Science, Basic Energy Sciences (BES) (DE-SC0012702). They acknowledge the Minnesota Supercomputing Institute (MSI) at the University of Minnesota for providing computational resources.

This work used resources provided by EMSL, a DOE Office of Science User Facility sponsored by the Office of Biological and Environmental Research and located at the Pacific Northwest National Laboratory (PNNL) and PNNL Institutional Computing (PIC). PNNL is operated by Battelle Memorial Institute for the United States Department of Energy under DOE Contract No. DE-AC05-76RL1830.

The work also used resources provided by the National Energy Research Scientific Computing Center (NERSC), a DOE Office of Science User Facility supported by the Office of Science of the U.S. Department of Energy under Contract No. DE-AC02-05CH11231.

This work also used resources provided by Oak Ridge Leadership Computing Facility (OLCF) at the Oak Ridge National Laboratory, which is supported by the Office of Science of the U.S. Department of Energy under Contract No. DE-AC05-00OR22725.

This manuscript has been authored in part by UT-Battelle, LLC, under contract DE-AC05-00OR22725 with the US Department of Energy (DOE). The US government retains and the publisher, by accepting the article for publication, acknowledges that the US government retains a nonexclusive, paid-up, irrevocable, worldwide license to publish or reproduce the published form of this manuscript, or allow others to do so, for US government purposes. DOE will provide public access to these results of federally sponsored research in accordance with the DOE Public Access Plan (https://energy.gov/downloads/doe-public-access-plan).

This article may be downloaded for personal use only. Any other use requires prior permission of the author and AIP Publishing. This article appeared in volume 152, issue 18, page 184102 of the Journal of Chemical Physics and may be found at https://doi.org/10.1063/5.0004997

REFERENCES

¹D. E. Bernholdt, E. Apra, H. A. Früchtl, M. F. Guest, R. J. Harrison, R. A. Kendall, R. A. Kutteh, X. Long, J. B. Nicholas, J. A. Nichols, H. L. Taylor, A. T. Wong, G. I. Fann, R. J. Littlefield, and J. Nieplocha, International Journal of Quantum Chemistry 56, 475 (1995).

²R. A. Kendall, E. Aprà, D. E. Bernholdt, E. J. Bylaska, M. Dupuis, G. I. Fann, R. J. Harrison, J. Ju, J. A. Nichols, J. Nieplocha, T. P. Straatsma, T. L. Windus, and A. T. Wong, Computer Physics Communications 128, 260 (2000).

M. Valiev, E. J. Bylaska, N. Govind, K. Kowalski, T. P. Straatsma, H. J. J. Van Dam, D. Wang, J. Nieplocha, E. Apra, T. L. Windus, and W. A. de Jong, Computer Physics Communications 181, 1477 (2010).
 R. J. Harrison, J. A. Nichols, T. P. Straatsma, M. Dupuis, E. J. Bylaska, G. I. Fann, T. L. Windus, E. Apra, J. Anchell, D. Bernholdt, P. Borowski, T. Clark, D. Clerc, H. Dachsel, W. A. de Jong, M. Deegan, K. Dyall, D. Elwood, H. Fruchtl, E. Glendening, M. Gutowski, A. Hess, J. Jaffe, B. Johnson, J. Ju, R. Kendall, R. Kobayashi, R. Kutteh, Z. Lin, R. Littlefield, X. Long, B. Meng, J. Nieplocha, A. Rendall, M. Rosing, G. Sandrone, M. Stave, H. Taylor, G. Thomas, J. van Lenthe, K. Wolinski, A. Wong, and Z. Zhang, NWChem, A Computational Chemistry Package for Parallel Computers, version 4.1, Pacific Northwest National Laboratory, Richland, Washington (2000).

⁵T. P. Straatsma, E. Apra, T. Windus, E. Bylaska, W. de Jong, S. Hirata, M. Valiev, M. Hackler, L. Pollack, R. Harrison, M. Dupuis, D. Smith, J. Nieplocha, V. Tipparaju, M. Krishnan, A. Auer, E. Brown, G. Cisneros, G. Fann, H. Fruchtl, J. Garza, K. Hirao, R. Kendall, J. Nichols, K. Tsemekhman, K. Wolinski, J. Anchell, D. Bernholdt, P. Borowski, T. Clark, D. Clerc, H. Dachsel, M. Deegan, K. Dyall, D. Elwood, E. Glendening, M. Gutowski, A. Hess, J. Jaffe, B. Johnson, J. Ju, R. Kobayashi, R. Kutteh, Z. Lin, R. Littlefield, X. Long, B. Meng, T. Nakajima, S. Niu, M. Rosing, G. Sandrone, M. Stave, H. Taylor, G. Thomas, J. van Lenthe, A. Wong, and Z. Zhang, NWChem, A Computational Chemistry Package for Parallel Computers, Version 4.6 (2004), Pacific Northwest National Laboratory, Richland, Washington (2004).

⁶E. Apra, T. Windus, T. P. Straatsma, E. Bylaska, W. de Jong, S. Hirata, M. Valiev, M. Hackler, L. Pollack, K. Kowalski, R. Harrison, M. Dupuis, D. Smith, J. Nieplocha, V. Tipparaju, M. Krishnan, A. Auer, E. Brown, G. Cisneros, G. Fann, H. Fruchtl, J. Garza, K. Hirao, R. Kendall, J. Nichols, K. Tsemekhman, K. Wolinski, J. Anchell, D. Bernholdt, P. Borowski, T. Clark, D. Clerc, H. Dachsel, M. Deegan, K. Dyall, D. Elwood, E. Glendening, M. Gutowski, A. Hess, J. Jaffe, B. Johnson, J. Ju, R. Kobayashi, R. Kutteh, Z. Lin, R. Littlefield, X. Long, B. Meng, T. Nakajima, S. Niu, M. Rosing, G. Sandrone, M. Stave, H. Taylor, G. Thomas, J. van Lenthe, A. Wong, and Z. Zhang, NWChem, A Computational Chemistry Package for Parallel Computers, Version 4.7, Pacific Northwest National Laboratory, Richland, Washington (2005).

⁷E. J. Bylaska, W. A. de Jong, N. Govind, K. Kowalski, T. P. Straatsma, M. Valiev, D. Wang, E. Apra, T. L. Windus, J. Hammond, M. Hackler, Y. Zhao, R. Harrison, M. Dupuis, D. M. A. Smith, A. A. Auer, E. Brown, G. Cisneros, G. I. Fann, H. Fruchtl, J. Garza, K. Hirao, R. Kendall, J. A. Nichols, K. Tsemekhman, K. Wolinski, J. Anchell, D. Bernholdt, P. Borowski, T. Clark, D. Clerc, H. Dachsel, M. Deegan, K. Dyall, D. Elwood, E. Glendening, M. Gutowski, A. Hess, J. Jaffe, B. Johnson, J. Ju, R. Kobayashi, R. Kutteh, Z. Lin, R. Littlefield, X. Long, B. Meng, T. Nakajima, S. Niu, L. Pollack, M. Rosing, G. Sandrone, M. Stave, H. Taylor, G. Thomas, J. van Lenthe, A. Wong, and Z. Zhang, NWChem, A Computational Chemistry Package for Parallel Computers, Version 5.1, Pacific Northwest National Laboratory, Richland, Washington (2007).

- 8"NWChem High-Performance Computational Chemistry Software," https://github.com/nwchemgit/nwchem/wiki (2020).
- ⁹A. Szabo and N. S. Ostlund, Modern Quantum Chemistry: Introduction to Advanced Electronic Structure Theory (Courier Corporation, 2012).
- ¹⁰C. J. Cramer, Essentials of Computational Chemistry: Theories and Models (John Wiley & Sons, 2013).
- ¹¹F. Jensen, *Introduction to Computational Chemistry* (John Wiley & Sons, 2017).
- ¹²V. Fock, Zeitschrift für Physik **61**, 126 (1930).
- ¹³J. C. Slater, Physical Review **35**, 210 (1930).
- ¹⁴V. Fock, Zeitschrift für Physik **62**, 795 (1930).
- ¹⁵D. R. Hartree and W. Hartree, Proceedings of the Royal Society of London. Series A - Mathematical and Physical Sciences 150, 9 (1935).
- ¹⁶P. Hohenberg and W. Kohn, Physical Review **136**, B864 (1964).
- ¹⁷W. Kohn and L. J. Sham, Physical Review **140**, A1133 (1965).
- ¹⁸R. G. Parr and W. Yang, Density-Functional Theory of Atoms and Molecules (International Series of Monographs on Chemistry) (Oxford University Press, USA, 1994).
- ¹⁹R. Car and M. Parrinello, Physical Review Letters **55**, 2471 (1985).
- ²⁰D. R. Hamann, Physical Review B **40**, 2980 (1989).
- ²¹N. Troullier and J. L. Martins, Physical Review B **43**, 1993 (1991).
- ²²G. B. Bachelet, D. R. Hamann, and M. Schlüter, Physical Review B 26, 4199 (1982).
- ²³P. E. Blöchl, Physical Review B **50**, 17953 (1994).
- ²⁴J. Anchell, E. Apra, D. Bernholdt, P. Borowski, T. Clark, D. Clerc, H. Dachsel, M. Deegan, M. Dupuis, K. Dyall, G. Fann, H. Fruchtl, M. Gutowski, R. Harrison, A. Hess, J. Jaffe, R. Kendall, R. Kobayashi, R. Kutteh, Z. Lin, R. Littlefield, X. Long, B. Meng, J. Nichols, J. Nieplocha, A. Rendall, M. Stave, T. P. Straatsma, H. Taylor, G. Thomas, K. Wolinski, and A. Wong, NWChem, Version 3.2, High Performance Computational Chemistry Group, Pacific Northwest National Laboratory, Richland, WA (1998).
- ²⁵T. P. Straatsma, E. J. Bylaska, H. J. J. van Dam, N. Govind, W. A. de Jong, K. Kowalski, and M. Valiev, Annual Reports of Computational Chemistry 7, 151 (2011).
- ²⁶E. Aprà, A. P. Rendell, R. J. Harrison, V. Tipparaju, W. A. de Jong, and S. S. Xantheas, in *Proceedings of the conference on high performance* computing networking, storage and analysis (ACM, 2009) p. 66.
- ²⁷ V. Tipparaju, E. Aprà, W. Yu, and J. S. Vetter, in *Proceedings of the 7th ACM International Conference on Computing Frontiers* (ACM, 2010) pp. 207–216.
- ²⁸K. Kowalski, S. Krishnamoorthy, R. M. Olson, V. Tipparaju, and E. Apra, in *Proceedings of 2011 International Conference for High Performance Computing, Networking, Storage and Analysis* (ACM, 2011) p. 72.
- ²⁹E. J. Bylaska, K. Tsemekhman, N. Govind, and M. Valiev, in *Computational Methods for Large Systems: Electronic Structure Approaches for Biotechnology and Nanotechnology*, edited by J. R. Reimers (Wiley Online Library, 2011) pp. 77–116.
- ³⁰G. D. Purvis and R. J. Bartlett, The Journal of Chemical Physics 76, 1910 (1982).
- ³¹K. Raghavachari, G. W. Trucks, J. A. Pople, and M. Head-Gordon, Chemical Physics Letters 157, 479 (1989).
- ³²W. Ma, S. Krishnamoorthy, O. Villa, and K. Kowalski, Journal of Chemical Theory and Computation 7, 1316 (2011).
- ³³E. J. Bylaska, M. Jacquelin, W. A. de Jong, J. Hammond, and M. Klemm, in *High Performance Computing*, edited by J. M. Kunkel, R. Yokota, M. Taufer, and J. Shalf (Springer International Publishing, Cham, 2017) pp. 404–418.
- ³⁴E. J. Bylaska, E. Aprà, K. Kowalski, M. Jacquelin, W. A. de Jong, A. Vishnu, B. Palmer, J. Daily, T. P. Straatsma, and J. R. Hammond, "Transitioning NWChem to the Next Generation of Manycore Machines," in *Exascale Scientific Applications: Scalability and Performance Portability* (CRC Press, 2017) p. 165.
- ³⁵E. Apra, M. Klemm, and K. Kowalski, in *Proceedings of the International Conference for High Performance Computing, Networking, Storage and Analysis* (IEEE Press, 2014) pp. 674–684.
- ³⁶J. Nieplocha, R. Harrison, and R. Littlefield, SIAM News 28, 12 (1995).
- ³⁷J. Nieplocha, R. J. Harrison, and R. J. Littlefield, The Journal of Supercomputing 10, 169 (1996).
- ³⁸J. Nieplocha, B. Palmer, V. Tipparaju, M. Krishnan, H. Trease, and E. Aprà, The International Journal of High Performance Computing

- Applications 20, 203 (2006).
- ³⁹ M. Krishnan, B. Palmer, A. Vishnu, S. Krishnamoorthy, J. Daily, and D. Chavarria, *The Global Arrays User Manual*, Pacific Northwest National Laboratory, Richland, Washington (2012).
- ⁴⁰J. Nieplocha, V. Tipparaju, M. Krishnan, and D. K. Panda, The International Journal of High Performance Computing Applications 20, 233 (2006).
- ⁴¹J. Daily, A. Vishnu, B. Palmer, H. van Dam, and D. Kerbyson, in 2014 21st International Conference on High Performance Computing (HiPC) (IEEE, 2014) pp. 1–10.
- ⁴²J. Dinan, P. Balaji, J. R. Hammond, S. Krishnamoorthy, and V. Tipparaju, in 2012 IEEE 26th International Parallel and Distributed Processing Symposium (IEEE, 2012) pp. 739–750.
- ⁴³ A. T. Wong and R. J. Harrison, Journal of Computational Chemistry 16, 1291 (1995).
- ⁴⁴I. T. Foster, J. L. Tilson, A. F. Wagner, R. L. Shepard, R. J. Harrison, R. A. Kendall, and R. J. Littlefield, Journal of Computational Chemistry 17, 109 (1996).
- ⁴⁵R. A. Kendall and H. A. Früchtl, Theoretical Chemistry Accounts 97, 158 (1997).
- 46 See https://tinyurl.com/nwchem-xc for Summary table of XC functionals available in NWChem.
- ⁴⁷B. I. Dunlap, J. W. D. Connolly, and J. R. Sabin, The Journal of Chemical Physics **71**, 3396 (1979).
- ⁴⁸B. Palmer, J. Nieplocha, and E. Aprà, in 2003 Proceedings IEEE International Conference on Cluster Computing (2003) pp. 420–428.
- ⁴⁹G. I. Fann and R. J. Littlefield, in *Proc. 6th SIAM Conference on Parallel Processing for Scientific Computing* (SIAM, Philadelphia, PA, USA, 1993).
- ⁵⁰G. Fann, R. Littlefield, and D. Elwood, in *Proc. High Performance Computing* '95, Simulation MultiConference (Society for Computer Simulation, San Diego, CA, USA, 1995).
- ⁵¹I. S. Dhillon, G. Fann, and B. N. Parlett, in SIAM Conference on Parallel Processing for Scientific Computing (SIAM, 1997).
- ⁵²L. S. Blackford, J. Choi, A. Cleary, E. D'Azeuedo, J. Demmel, I. Dhillon, S. Hammarling, G. Henry, A. Petitet, K. Stanley, D. Walker, and R. C. Whaley, *ScaLAPACK User's Guide*, edited by J. J. Dongarra (Society for Industrial and Applied Mathematics, Philadelphia, PA, USA, 1997).
- ⁵³T. Auckenthaler, V. Blum, H.-J. Bungartz, T. Huckle, R. Johanni, L. Krämer, B. Lang, H. Lederer, and P. R. Willems, Parallel Computing 37, 783 (2011).
- ⁵⁴A. Marek, V. Blum, R. Johanni, V. Havu, B. Lang, T. Auckenthaler, A. Heinecke, H.-J. Bungartz, and H. Lederer, The Journal of Physics: Condensed Matter 26, 213201 (2014).
- ⁵⁵P. Pulay, Chemical Physics Letters **73**, 393 (1980).
- ⁵⁶V. R. Saunders and I. H. Hillier, International Journal of Quantum Chemistry 7, 699 (1973).
- ⁵⁷M. F. Guest and V. R. Saunders, Molecular Physics **28**, 819 (1974).
- ⁵⁸R. W. Warren and B. I. Dunlap, Chemical Physics Letters 262, 384 (1996).
- ⁵⁹S. Refaely-Abramson, S. Sharifzadeh, N. Govind, J. Autschbach, J. B. Neaton, R. Baer, and L. Kronik, Physical Review Letters **109**, 226405 (2012).
- ⁶⁰T. Stein, J. Autschbach, N. Govind, L. Kronik, and R. Baer, The Journal of Physical Chemistry Letters 3, 3740 (2012).
- ⁶¹M. Srebro and J. Autschbach, Journal of Chemical Theory and Computation 8, 245 (2012).
- ⁶²B. Moore, M. Srebro, and J. Autschbach, Journal of Chemical Theory and Computation 8, 4336 (2012).
- ⁶³J. Autschbach and M. Srebro, Accounts of Chemical Research 47, 2592 (2014)
- ⁶⁴H. Sun and J. Autschbach, ChemPhysChem **14**, 2450 (2013).
- ⁶⁵H. Sun and J. Autschbach, Journal of Chemical Theory and Computation 10, 1035 (2014).
- ⁶⁶B. Moore, H. Sun, N. Govind, K. Kowalski, and J. Autschbach, Journal of Chemical Theory and Computation 11, 3305 (2015).
- ⁶⁷J. P. Perdew and A. Zunger, Physical Review B **23**, 5048 (1981).
- ⁶⁸J. Garza, R. Vargas, J. A. Nichols, and D. A. Dixon, The Journal of Chemical Physics 114, 639 (2001).
- ⁶⁹R. T. Sharp and G. K. Horton, Physical Review **90**, 317 (1953).
- ⁷⁰J. D. Talman and W. F. Shadwick, Physical Review A **14**, 36 (1976).
- ⁷¹Y. Krieger, J. B .and Li and G. J. Iafrate, Physical Review A **45**, 101

- (1992).
- ⁷²Y. Li, J. B. Krieger, and G. J. Iafrate, Physical Review A 47, 165 (1993).
- ⁷³M. E. Casida and D. R. Salahub, The Journal of Chemical Physics 113, 8918 (2000).
- ⁷⁴S. Hirata, C.-G. Zhan, E. Aprà, T. L. Windus, and D. A. Dixon, The Journal of Physical Chemistry A 107, 10154 (2003).
- ⁷⁵J. Carmona-Espíndola, J. L. Gázquez, A. Vela, and S. B. Trickey, Journal of Chemical Theory and Computation 15, 303 (2018).
- ⁷⁶A. Otero-De-La-Roza and E. R. Johnson, The Journal of Chemical Physics 138, 204109 (2013).
- ⁷⁷S. Grimme, J. Antony, S. Ehrlich, and H. Krieg, The Journal of Chemical Physics 132, 154104 (2010).
- ⁷⁸S. Grimme, S. Ehrlich, and L. Goerigk, Journal of Computational Chemistry 32, 1456 (2011).
- ⁷⁹Y. Zhao and D. G. Truhlar, Chemical Physics Letters **502**, 1 (2011).
- ⁸⁰A. D. Becke, The Journal of Chemical Physics **88**, 2547 (1988).
- ⁸¹R. E. Stratmann, G. E. Scuseria, and M. J. Frisch, Chemical Physics Letters 257, 213 (1996).
- ⁸²M. E. Mura and P. J. Knowles, The Journal of Chemical Physics 104, 9848 (1996).
- ⁸³ V. I. Lebedev and D. Laikov, Doklady Mathematics **59**, 477 (1999), translated from Doklady Akademii Nauk, Vol. 36, No. 6, 1999, pp. 741–745.
- ⁸⁴A. Farazdel, M. Dupuis, E. Clementi, and A. Aviram, Journal of the American Chemical Society 112, 4206 (1990).
- ⁸⁵ K. M. Rosso, D. M. A. Smith, and M. Dupuis, The Journal of Chemical Physics 118, 6455 (2003).
- ⁸⁶Q. Wu and T. Van Voorhis, Physical Review A **72**, 024502 (2005).
- ⁸⁷Q. Wu and T. Van Voorhis, Journal of Chemical Theory and Computation 2, 765 (2006).
- ⁸⁸Q. Wu and T. Van Voorhis, The Journal of Physical Chemistry A 110, 9212 (2006).
- ⁸⁹T. A. Wesolowski and A. Warshel, The Journal of Physical Chemistry 97, 8050 (1993).
- ⁹⁰T. A. Wesołowski, Physical Review A **77**, 012504 (2008).
- ⁹¹Y. Lu, M. R. Farrow, P. Fayon, A. J. Logsdail, A. A. Sokol, C. R. A. Catlow, P. Sherwood, and T. W. Keal, Journal of Chemical Theory and Computation 15, 1317 (2019).
- ⁹²J. B. Foresman, M. Head-Gordon, J. A. Pople, and M. J. Frisch, The Journal of Physical Chemistry 96, 135 (1992).
- ⁹³C. Jamorski, M. E. Casida, and D. R. Salahub, The Journal of Chemical Physics **104**, 5134 (1996).
- ⁹⁴R. Bauernschmitt and R. Ahlrichs, Chemical Physics Letters 256, 454 (1996).
- ⁹⁵R. Bauernschmitt, M. Häser, O. Treutler, and R. Ahlrichs, Chemical Physics Letters 264, 573 (1997).
- ⁹⁶S. Hirata and M. Head-Gordon, Chemical Physics Letters 314, 291 (1999)
- 97 E. Vecharynski, J. Brabec, M. Shao, N. Govind, and C. Yang, Computer Physics Communications 221 42 (2017)
- Physics Communications **221**, 42 (2017).

 98 K. Lopata, B. E. Van Kuiken, M. Khalil, and N. Govind, Journal of
- Chemical Theory and Computation 8, 3284 (2012).

 99 Y. Zhang, S. Mukamel, M. Khalil, and N. Govind, Journal of Chemical Theory and Computation 11, 5804 (2015).
- 100 Y. Zhang, U. Bergmann, R. Schoenlein, M. Khalil, and N. Govind,
- The Journal of Chemical Physics **151**, 144114 (2019). ¹⁰¹D. W. Silverstein, N. Govind, H. J. Van Dam, and L. Jensen, Journal
- of Chemical Theory and Computation 9, 5490 (2013). ¹⁰²M. Srebro, N. Govind, W. A. de Jong, and J. Autschbach, The Journal
- of Physical Chemistry A 115, 10930 (2011).
- ¹⁰³J. Autschbach, ChemPhysChem **12**, 3224 (2011).
- ¹⁰⁴Y. Zhang, J. R. Rouxel, J. Autschbach, N. Govind, and S. Mukamel, Chemical Science 8, 5969 (2017).
- ¹⁰⁵K. Lopata and N. Govind, Journal of Chemical Theory and Computation 7, 1344 (2011).
- ¹⁰⁶S. Tussupbayev, N. Govind, K. Lopata, and C. J. Cramer, Journal of Chemical Theory and Computation 11, 1102 (2015).
- ¹⁰⁷S. A. Fischer, C. J. Cramer, and N. Govind, Journal of Chemical Theory and Computation 11, 4294 (2015).
- ¹⁰⁸D. N. Bowman, J. C. Asher, S. A. Fischer, C. J. Cramer, and N. Govind, Physical Chemistry Chemical Physics 19, 27452 (2017).
- ¹⁰⁹ A. Bruner, S. Hernandez, F. Mauger, P. M. Abanador, D. J. LaMaster,

- M. B. Gaarde, K. J. Schafer, and K. Lopata, The journal of physical chemistry letters **8**, 3991 (2017).
- ¹¹⁰D. Cho, J. R. Rouxel, M. Kowalewski, P. Saurabh, J. Y. Lee, and S. Mukamel, The Journal of Physical Chemistry Letters 9, 1072 (2018).
- ¹¹¹A. Bruner, S. M. Cavaletto, N. Govind, and S. Mukamel, Journal of Chemical Theory and Computation 15, 6832 (2019).
- ¹¹²Y. Wang, K. Lopata, S. A. Chambers, N. Govind, and P. V. Sushko, The Journal of Physical Chemistry C 117, 25504 (2013).
- 113 A. Castro, M. A. L. Marques, and A. Rubio, The Journal of Chemical Physics 121, 3425 (2004).
- 114W. Magnus, Communications on Pure and Applied Mathematics 7, 649 (1954).
- ¹¹⁵L. Verlet, Physical Review **159**, 98 (1967).
- ¹¹⁶W. C. Swope, H. C. Andersen, P. H. Berens, and K. R. Wilson, The Journal of Chemical Physics 76, 637 (1982).
- ¹¹⁷G. Bussi, D. Donadio, and M. Parrinello, The Journal of Chemical Physics 126, 014101 (2007).
- ¹¹⁸G. Bussi and M. Parrinello, Physical Review E **75**, 056707 (2007).
- ¹¹⁹H. J. C. Berendsen, J. P. M. Postma, W. F. van Gunsteren, A. DiNola, and J. R. Haak, The Journal of Chemical Physics 81, 3684 (1984).
- ¹²⁰S. A. Fischer, T. W. Ueltschi, P. Z. El-Khoury, A. L. Mifflin, W. P. Hess, H. F. Wang, C. J. Cramer, and N. Govind, Journal of Physical Chemistry B 120, 1429 (2016).
- ¹²¹I. Lindgren and J. Morrison, *Atomic many-body theory*, Vol. 3 (Springer Science & Business Media, 2012).
- 122I. Shavitt and R. J. Bartlett, Many-body methods in chemistry and physics: MBPT and coupled-cluster theory (Cambridge university press, 2009).
- ¹²³C. Møller and M. S. Plesset, Physical Review **46**, 618 (1934).
- ¹²⁴A. T. Wong, R. J. Harrison, and A. P. Rendell, Theoretica chimica acta 93, 317 (1996).
- ¹²⁵D. E. Bernholdt and R. J. Harrison, Chemical Physics Letters 250, 477 (1996).
- 126 J. Olsen, P. Jørgensen, and J. Simons, Chemical Physics Letters 169, 463 (1990)
- ¹²⁷K. D. Vogiatzis, D. Ma, J. Olsen, L. Gagliardi, and W. A. de Jong, The Journal of Chemical Physics 147, 184111 (2017).
- ¹²⁸S. Hirata, The Journal of Physical Chemistry A **107**, 9887 (2003).
- 129 G. Baumgartner, A. Auer, D. E. Bernholdt, A. Bibireata, V. Choppella, D. Cociorva, Xiaoyang Gao, R. J. Harrison, S. Hirata, S. Krishnamoorthy, S. Krishnan, Chi-chung Lam, Qingda Lu, M. Nooijen, R. M. Pitzer, J. Ramanujam, P. Sadayappan, and A. Sibiryakov, Proceedings of the IEEE 93, 276 (2005).
- $^{130}\mathrm{J}.$ Čížek, The Journal of Chemical Physics 45, 4256 (1966).
- ¹³¹J. Čížek and J. Paldus, International Journal of Quantum Chemistry 5, 359 (1971).
- ¹³²R. Kobayashi and A. P. Rendell, Chemical Physics Letters 265, 1 (1997).
- ¹³³G. E. Scuseria, C. L. Janssen, and H. F. Schaefer, The Journal of Chemical Physics 89, 7382 (1988).
- 134T. J. Lee, A. P. Rendell, and J. E. Rice, TITAN a set of electronic structure programs.
- ¹³⁵A. P. Rendell, T. J. Lee, A. Komornicki, and S. Wilson, Theoretica Chimica Acta 84, 271 (1993).
- ¹³⁶S. Yoo, E. Aprà, X. C. Zeng, and S. S. Xantheas, The Journal of Physical Chemistry Letters 1, 3122 (2010).
- ¹³⁷V. M. Anisimov, G. H. Bauer, K. Chadalavada, R. M. Olson, J. W. Glenski, W. T. C. Kramer, E. Aprà, and K. Kowalski, Journal of Chemical Theory and Computation 10, 4307 (2014).
- ¹³⁸S. Hirata, Theoretical Chemistry Accounts **116**, 2 (2006).
- ¹³⁹C. L. Janssen and H. F. Schaefer, Theoretica Chimica Acta **79**, 1 (1991).
- ¹⁴⁰X. Li and J. Paldus, The Journal of Chemical Physics **101**, 8812 (1994).
- ¹⁴¹M. Nooijen and V. Lotrich, Journal of Molecular Structure: THEOCHEM 547, 253 (2001).
- ¹⁴²M. Nooijen, International Journal of Molecular Sciences 3, 656 (2002).
- ¹⁴³J. A. Parkhill, K. Lawier, and M. Head-Gordon, The Journal of Chemical Physics 130, 084101 (2009).
- ¹⁴⁴E. Deumens, V. F. Lotrich, A. Perera, M. J. Ponton, B. A. Sanders, and R. J. Bartlett, Wiley Interdisciplinary Reviews: Computational Molecular Science 1, 895 (2011).
- ¹⁴⁵M. K. MacLeod and T. Shiozaki, The Journal of Chemical Physics 142, 051103 (2015).
- ¹⁴⁶S. Hirata, The Journal of Chemical Physics **121**, 51 (2004).

- ¹⁴⁷J. Noga and R. J. Bartlett, The Journal of Chemical Physics 86, 7041 (1987)
- ¹⁴⁸J. Noga and R. J. Bartlett, The Journal of Chemical Physics 89, 3401 (1988).
- ¹⁴⁹G. E. Scuseria and H. F. Schaefer, Chemical Physics Letters 152, 382 (1988).
- ¹⁵⁰N. Oliphant and L. Adamowicz, The Journal of Chemical Physics 95, 6645 (1991).
- ¹⁵¹S. A. Kucharski and R. J. Bartlett, Theoretical Chemistry Accounts 80, 387 (1991).
- ¹⁵²K. Kowalski and P. Piecuch, The Journal of Chemical Physics 113, 18 (2000).
- ¹⁵³K. Kowalski and P. Piecuch, The Journal of Chemical Physics 122, 074107 (2005).
- ¹⁵⁴S. R. Gwaltney and M. Head-Gordon, Chemical Physics Letters 323, 21 (2000).
- ¹⁵⁵S. R. Gwaltney and M. Head-Gordon, The Journal of Chemical Physics 115, 2014 (2001).
- ¹⁵⁶S. Hirata, P.-D. Fan, A. A. Auer, M. Nooijen, and P. Piecuch, The Journal of Chemical Physics 121, 12197 (2004).
- ¹⁵⁷J. Geertsen, M. Rittby, and R. J. Bartlett, Chemical Physics Letters 164, 57 (1989).
- ¹⁵⁸D. C. Comeau and R. J. Bartlett, Chemical Physics Letters 207, 414 (1993).
- 159 K. Kowalski and P. Piecuch, The Journal of Chemical Physics 115, 643 (2001).
- ¹⁶⁰S. A. Kucharski, M. Włoch, M. Musiał, and R. J. Bartlett, The Journal of Chemical Physics 115, 8263 (2001).
- ¹⁶¹M. Kállay and J. Gauss, The Journal of Chemical Physics 121, 9257 (2004)
- ¹⁶²K. Kowalski and P. Piecuch, The Journal of Chemical Physics 120, 1715 (2004).
- ¹⁶³J. F. Stanton and R. J. Bartlett, The Journal of Chemical Physics 98, 7029 (1993).
- 164 M. Nooijen and R. J. Bartlett, The Journal of Chemical Physics 102, 3629 (1995).
- ¹⁶⁵J. F. Stanton and J. Gauss, The Journal of Chemical Physics 103, 1064 (1995).
- 166M. Musiał and R. J. Bartlett, The Journal of Chemical Physics 119, 1901 (2003).
- ¹⁶⁷M. Musiał, S. A. Kucharski, and R. J. Bartlett, The Journal of Chemical Physics 118, 1128 (2003).
- ¹⁶⁸J. R. Gour and P. Piecuch, The Journal of Chemical Physics 125, 234107 (2006).
- ¹⁶⁹M. Kamiya and S. Hirata, The Journal of Chemical Physics 125, 074111 (2006).
- ¹⁷⁰M. Kamiya and S. Hirata, The Journal of Chemical Physics **126**, 134112
- ¹⁷¹H. Koch and P. Jørgensen, The Journal of Chemical Physics 93, 3333 (1990).
- ¹⁷² J. Pittner, P. Nachtigall, P. Carsky, J. Masik, and I. Hubac, The Journal of Chemical Physics 110, 10275 (1999).
- ¹⁷³J. Pittner, The Journal of Chemical Physics **118**, 10876 (2003).
- ¹⁷⁴U. S. Mahapatra, B. Datta, and D. Mukherjee, Mol. Phys. **94**, 157 (1998).
- ¹⁷⁵U. S. Mahapatra, B. Datta, B. Bandyopadhyay, and D. Mukherjee, "State-specific multi-reference coupled cluster formulations: Two paradigms," (Academic Press, 1998) pp. 163–193.
- ¹⁷⁶U. S. Mahapatra, B. Datta, and D. Mukherjee, The Journal of Chemical Physics 110, 6171 (1999).
- ¹⁷⁷F. A. Evangelista, W. D. Allen, and H. F. Schaefer III, The Journal of Chemical Physics 127, 024102 (2007).
- ¹⁷⁸F. A. Evangelista, A. C. Simmonett, W. D. Allen, H. F. Schaefer III, and J. Gauss, The Journal of Chemical Physics 128, 124104 (2008).
- ¹⁷⁹K. Bhaskaran-Nair, W. Ma, S. Krishnamoorthy, O. Villa, H. J. J. van Dam, E. Aprà, and K. Kowalski, Journal of Chemical Theory and Computation 9, 1949 (2013).
- ¹⁸⁰E. Aprà and K. Kowalski, Journal of Chemical Theory and Computation 12, 1129 (2016).
- ¹⁸¹J. Brabec, J. Pittner, H. J. J. van Dam, E. Aprà, and K. Kowalski, Journal of Chemical Theory and Computation 8, 487 (2012).
- ¹⁸²K. Bhaskaran-Nair, J. Brabec, E. Apra, H. J. J. van Dam, J. Pittner, and K. Kowalski, The Journal of Chemical Physics 137, 094112 (2012).

- ¹⁸³K. Kowalski, J. R. Hammond, W. A. de Jong, and A. J. Sadlej, The Journal of Chemical Physics 129, 226101 (2008).
- ¹⁸⁴K. Kowalski, R. M. Olson, S. Krishnamoorthy, V. Tipparaju, and E. Aprà, Journal of Chemical Theory and Computation 7, 2200 (2011).
- ¹⁸⁵M. Nooijen and J. G. Snijders, International Journal of Quantum Chemistry 44, 55 (1992).
- ¹⁸⁶M. Nooijen and J. G. Snijders, International Journal of Quantum Chemistry 48, 15 (1993).
- ¹⁸⁷M. Nooijen and J. G. Snijders, The Journal of Chemical Physics 102, 1681 (1995).
- ¹⁸⁸L. Meissner and R. J. Bartlett, International Journal of Quantum Chemistry 48, 67 (1993).
- ¹⁸⁹E. Deumens, V. F. Lotrich, A. S. Perera, R. J. Bartlett, N. Jindal, and B. A. Sanders, in *Annual Reports in Computational Chemistry*, Vol. 7 (Elsevier, 2011) pp. 179–191.
- ¹⁹⁰E. Solomonik, D. Matthews, J. R. Hammond, J. F. Stanton, and J. Demmel, Journal of Parallel and Distributed Computing 74, 3176 (2014).
- ¹⁹¹C. Peng, J. A. Calvin, F. Pavoševic, J. Zhang, and E. F. Valeev, The Journal of Physical Chemistry A 120, 10231 (2016).
- ¹⁹²E. Epifanovsky, M. Wormit, T. Kuś, A. Landau, D. Zuev, K. Khistyaev, P. Manohar, I. Kaliman, A. Dreuw, and A. I. Krylov, Journal of Computational Chemistry 34, 2293 (2013).
- ¹⁹³P. A. M. Dirac, Proceedings of the Royal Society of London. Series A, Containing Papers of a Mathematical and Physical Character 117, 610 (1928).
- ¹⁹⁴K. G. Dyall and K. Fægri Jr, Introduction to relativistic quantum chemistry (Oxford University Press, 2007).
- ¹⁹⁵T. Saue, ChemPhysChem **12**, 3077 (2011).
- ¹⁹⁶M. Reiher and A. Wolf, *Relativistic Quantum Chemistry*, 2nd ed. (Wiley-VCH, 2015).
- ¹⁹⁷ J. Autschbach, N. Govind, R. Atta-Fynn, E. J. Bylaska, J. W. Weare, and W. A. de Jong, "Computational tools for predictive modeling of properties in complex actinide systems," in *Computational Methods in Lanthanide and Actinide Chemistry*, edited by M. Dolg (John Wiley & Sons, Ltd, 2015) Chap. 12, pp. 299–342.
- ¹⁹⁸M. Douglas and N. M. Kroll, Annals of Physics **82**, 89 (1974).
- ¹⁹⁹B. A. Hess, Physical Review A **32**, 756 (1985).
- ²⁰⁰B. A. Hess, Physical Review A **33**, 3742 (1986).
- ²⁰¹C. Chang, M. Pelissier, and P. Durand, Physica Scripta 34, 394 (1986).
- ²⁰²E. van Lenthe, *The ZORA equation*, Ph.D. thesis, University of Amsterdam (1996).
- ²⁰³S. Faas, J. G. Snijders, J. H. van Lenthe, E. van Lenthe, and E. J. Baerends, Chemical Physics Letters **246**, 632 (1995).
- ²⁰⁴P. Nichols, N. Govind, E. J. Bylaska, and W. A. de Jong, Journal of Chemical Theory and Computation 5, 491 (2009).
- ²⁰⁵K. G. Dyall, The Journal of Chemical Physics **100**, 2118 (1994).
- ²⁰⁶K. G. Dyall, The Journal of Chemical Physics **106**, 9618 (1997).
- ²⁰⁷K. G. Dyall and T. Enevoldsen, The Journal of Chemical Physics 111, 10000 (1999).
- ²⁰⁸D. Peng and M. Reiher, Theoretical Chemistry Accounts 131, 1081 (2012).
- ²⁰⁹ J. Autschbach, D. Peng, and M. Reiher, Journal of Chemical Theory and Computation 8, 4239 (2012).
- ²¹⁰J. Autschbach, Philosophical Transactions of the Royal Society A: Mathematical, Physical and Engineering Sciences 372, 20120489 (2014).
- 211 J. Autschbach, Journal of Chemical Theory and Computation 13, 710 (2017).
- ²¹²O. D. Häberlen and N. Rösch, Chemical Physics Letters 199, 491 (1992)
- ²¹³T. Nakajima and K. Hirao, Chemical Physics Letters **329**, 511 (2000).
- 214T. Nakajima and K. Hirao, The Journal of Chemical Physics 113, 7786 (2000)
- ²¹⁵J. H. Van Lenthe, S. Faas, and J. G. Snijders, Chemical Physics Letters 328, 107 (2000).
- ²¹⁶J. H. Van Lenthe and J. N. J. Van Lingen, International Journal of Quantum Chemistry 106, 2525 (2006).
- ²¹⁷C. van Wüllen, The Journal of Chemical Physics 109, 392 (1998).
- ²¹⁸C. van Wüllen and C. Michauk, The Journal of Chemical Physics 123, 204113 (2005).
- ²¹⁹J. M. Mullin, J. Autschbach, and G. C. Schatz, Computational and Theoretical Chemistry 987, 32 (2012).
- ²²⁰F. Aquino and G. C. Schatz, Journal of Physical Chemistry A 118, 517

- (2014).
- ²²¹F. Aquino, N. Govind, and J. Autschbach, Journal of Chemical Theory and Computation 6, 2669 (2010).
- ²²²R. Ditchfield, Molecular Physics 27, 789 (1974).
- ²²³M. Dupuis, Computer Physics Communications **134**, 150 (2001).
- ²²⁴P. Verma and J. Autschbach, Journal of Chemical Theory and Computation 9, 1932 (2013).
- ²²⁵F. Aquino, N. Govind, and J. Autschbach, Journal of Chemical Theory and Computation 7, 3278–3292 (2011).
- ²²⁶J. Autschbach, S. Patchkovskii, and B. Pritchard, Journal of Chemical Theory and Computation 7, 2175 (2011).
- ²²⁷F. Aquino, B. Pritchard, and J. Autschbach, Journal of Chemical Theory and Computation 8, 598 (2012).
- ²²⁸C. Shen, M. Srebro-Hooper, T. Weymuth, F. Krausbeck, J. T. L. Navarrete, F. J. Ramírez, B. Nieto-Ortega, J. Casado, M. Reiher, J. Autschbach, et al., Chemistry—A European Journal 24, 15067 (2018).
- ²²⁹F. Krausbeck, J. Autschbach, and M. Reiher, The Journal of Physical Chemistry A 120, 9740 (2016).
- ²³⁰J. R. Hammond, N. Govind, K. Kowalski, J. Autschbach, and S. S. Xantheas, The Journal of Chemical Physics 131, 214103 (2009).
- ²³¹M. Jacquelin, W. A. de Jong, and E. J. Bylaska, in 2017 IEEE International Parallel and Distributed Processing Symposium (IPDPS) (IEEE Computer Society, 2017) pp. 234–243.
- ²³²E. J. Bylaska, M. Valiev, R. Kawai, and J. H. Weare, Computer Physics Communications 143, 11 (2002).
- ²³³E. J. Bylaska, K. Tsemekhman, S. B. Baden, J. H. Weare, and H. Jonsson, Journal of Computational Chemistry 32, 54 (2011).
- ²³⁴E. J. Bylaska, in *Annual Reports in Computational Chemistry*, Vol. 13 (Elsevier, 2017) pp. 185–228.
- 235M. Valiev, E. J. Bylaska, A. Gramada, and J. H. Weare, in *Reviews in Modern Quantum Chemistry: A Celebration of the Contributions of Robert G. Parr*, edited by K. D. Sen (World Scientific, Singapore, 2002).
- ²³⁶P. E. Blöchl and M. Parrinello, Physical Review B **45**, 9413 (1992).
- ²³⁷E. Cauët, S. A. Bogatko, E. J. Bylaska, and J. H. Weare, Inorganic Chemistry 51, 10856 (2012).
- ²³⁸B. Roux, Computer Physics Communications **91**, 275 (1995).
- ²³⁹G. Bussi, A. Laio, and M. Parrinello, Physical Review Letters 96, 090601 (2006).
- ²⁴⁰A. Barducci, M. Bonomi, and M. Parrinello, Wiley Interdisciplinary Reviews: Computational Molecular Science 1, 826 (2011).
- ²⁴¹L. Maragliano and E. Vanden-Eijnden, The Journal of Chemical Physics 128, 184110 (2008).
- ²⁴²L. Maragliano and E. Vanden-Eijnden, Chemical Physics Letters 426, 168 (2006).
- ²⁴³S. Kumar, J. M. Rosenberg, D. Bouzida, R. H. Swendsen, and P. A. Kollman, Journal of Computational Chemistry 13, 1011 (1992).
- ²⁴⁴J. J. Rehr and A. L. Ankudinov, Journal of Synchrotron Radiation 8, 61 (2001).
- ²⁴⁵J. J. Rehr and R. C. Albers, Physical Review B **41**, 8139 (1990).
- ²⁴⁶A. L. Ankudinov, B. Ravel, J. J. Rehr, and S. D. Conradson, Physical Review B **58**, 7565 (1998).
- ²⁴⁷E. J. Bylaska and K. Rosso, Journal of Chemical Theory and Computation 14, 4416 (2018).
- ²⁴⁸P. L. Silvestrelli, Physical Review B **59**, 9703 (1999).
- ²⁴⁹A. Damle, L. Lin, and L. Ying, Journal of Chemical Theory and Computation 11, 1463 (2015).
- ²⁵⁰R. Kawai and J. H. Weare, The Journal of Chemical Physics 95, 1151 (1991).
- ²⁵¹P. E. Blöchl, The Journal of Chemical Physics **103**, 7422 (1995).
- ²⁵²V. Kapil, M. Rossi, O. Marsalek, R. Petraglia, Y. Litman, T. Spura, B. Cheng, A. Cuzzocrea, R. H. Meißner, D. M. Wilkins, *et al.*, Computer Physics Communications 236, 214 (2019).
- ²⁵³A. H. Larsen, J. J. Mortensen, J. Blomqvist, I. E. Castelli, R. Christensen, M. Dułak, J. Friis, M. N. Groves, B. Hammer, C. Hargus, E. D. Hermes, P. C. Jennings, P. B. Jensen, J. Kermode, J. R. Kitchin, E. L. Kolsbjerg, J. Kubal, K. Kaasbjerg, S. Lysgaard, J. B. Maronsson, T. Maxson, T. Olsen, L. Pastewka, A. Peterson, C. Rostgaard, J. Schiøtz, O. Schütt, M. Strange, K. S. Thygesen, T. Vegge, L. Vilhelmsen, M. Walter, Z. Zeng, and K. W. Jacobsen, Journal of Physics: Condensed Matter 29, 273002 (2017).
- ²⁵⁴G. Klimeck, M. McLennan, S. P. Brophy, G. B. Adams III, and M. S. Lundstrom, Computing in Science & Engineering 10, 17 (2008).

- 255 E. J. Bylaska, "EMSL Arrows," https://arrows.emsl.pnnl.gov/api (2020).
- ²⁵⁶E. J. Bylaska, K. Tsemekhman, and F. Gao, Physica Scripta T124, 86 (2006).
- ²⁵⁷D. C. Langreth, M. Dion, H. Rydberg, E. Schröder, P. Hyldgaard, and B. I. Lundqvist, International Journal of Quantum Chemistry 101, 599 (2005).
- ²⁵⁸C. Hartwigsen, S. Gœdecker, and J. Hutter, Physical Review B 58, 3641 (1998).
- 259 S. Goedecker, M. Teter, and J. Hutter, Physical Review B 54, 1703 (1996)
- ²⁶⁰D. Hamann, Physical Review B **88**, 085117 (2013).
- ²⁶¹M. Schlipf and F. Gygi, Computer Physics Communications 196, 36 (2015).
- ²⁶²R. G. Parr and W. Yang, *Horizons of Quantum Chemistry* (Oxford university press, 1994).
- ²⁶³W. E. Pickett, Reviews of Modern Physics **61**, 433 (1989).
- ²⁶⁴J. Ihm, A. Zunger, and M. L. Cohen, Journal of Physics C: Solid State Physics 12, 4409 (1979).
- ²⁶⁵M. C. Payne, M. P. Teter, D. C. Allan, T. Arias, and J. D. Joannopoulos, Reviews of Modern Physics 64, 1045 (1992).
- ²⁶⁶D. K. Remler and P. A. Madden, Molecular Physics **70**, 921 (1990).
- ²⁶⁷G. Kresse and J. Furthmüller, Physical Review B **54**, 11169 (1996).
- ²⁶⁸D. Marx and J. Hutter, "Ab initio molecular dynamics: Theory and implementation," in *Modern methods and algorithms of quantum chemistry*, Vol. 1, edited by J. Grotendorst (NIC, 2000) pp. 301–449.
- ²⁶⁹R. M. Martin, *Electronic Structure: Basic Theory and Practical Methods* (Cambridge University Press, 2004).
- ²⁷⁰Y. Chen, E. J. Bylaska, and J. H. Weare, in *Molecular Modeling of Geochemical Reactions: An Introduction*, edited by J. R. Kubicki (John Wiley & Sons, Ltd, 2016) pp. 107–149.
- ²⁷¹J. C. Phillips, Physical Review **112**, 685 (1958).
- ²⁷²J. C. Phillips and L. Kleinman, Physical Review 116, 287 (1959).
- 273B. J. Austin, V. Heine, and L. J. Sham, Physical Review 127, 276 (1962).
- ²⁷⁴M. T. Yin and M. L. Cohen, Physical Review B **25**, 7403 (1982).
- ²⁷⁵N. A. W. Holzwarth, G. E. Matthews, R. B. Dunning, A. R. Tackett, and Y. Zeng, Physical Review B 55, 2005 (1997).
- ²⁷⁶G. Kresse and D. Joubert, Physical Review B **59**, 1758 (1999).
- ²⁷⁷M. Valiev and J. H. Weare, The Journal of Physical Chemistry A 103, 10588 (1999).
- ²⁷⁸R. Atta-Fynn, E. J. Bylaska, and W. A. De Jong, MRS Online Proceedings Library Archive **1383**, mrsf11–1383 (2012).
- ²⁷⁹R. Atta-Fynn, E. J. Bylaska, and W. A. de Jong, The Journal of Physical Chemistry Letters 4, 2166 (2013).
- ²⁸⁰S. O. Odoh, E. J. Bylaska, and W. A. de Jong, Journal of Physical Chemistry A 117, 12256 (2013).
- ²⁸¹R. Atta-Fynn, E. J. Bylaska, and W. A. de Jong, The Journal of Physical Chemistry A 120, 10216 (2016).
- ²⁸²R. Atta-Fynn, E. J. Bylaska, and W. A. de Jong, "Finite temperature free energy calculations in NWChem:Metadynamics and Umbrella Sampling-WHAM," https://github.com/nwchemgit/nwchem/wiki/nwchem-new-pmf.pdf.
- ²⁸³D. Meng, B. Zheng, G. Lin, and M. L. Sushko, Communications in Computational Physics 16, 1298 (2014).
- ²⁸⁴D. Osei-Kuffuor and J.-L. Fattebert, Physical Review Letters 112, 046401 (2014).
- ²⁸⁵A. Klamt and G. Schurmann, Journal of the Chemical Society, Perkin Transactions 2, 799 (1993).
- ²⁸⁶A. V. Marenich, C. J. Cramer, and D. G. Truhlar, Journal of Physical Chemistry B 113, 6378 (2009).
- ²⁸⁷G. M. Chaban, J. O. Jung, and R. B. Gerber, The Journal of Chemical Physics 111, 1823 (1999).
- 288 Y.-Y. Chuang, D. G. Truhlar, R. A. Kendall, B. C. Garrett, and T. L. Windus, "DIRDYVTST," https://github.com/nwchemgit/ nwchem/wiki/Interface (2004).
- ²⁸⁹J. Zheng, J. L. Bao, R. Meana-Pañeda, S. Zhang, B. J. Lynch, J. C. Corchado, Y.-Y. Chuang, P. L. Fast, W.-P. Hu, Y.-P. Liu, G. C. Lynch, K. A. Nguyen, C. F. Jackels, A. Fernandez Ramos, B. A. Ellingson, V. S. Melissas, J. Villà, I. Rossi, E. L. Coitiño, J. Pu, T. V. Albu, A. Ratkiewicz, R. Steckler, B. C. Garrett, and D. G. Isaacson, A. D.and Truhlar, "Polyrate 17-C: Computer Program for the Calculation of Chemical Reaction Rates for Polyatomics," https://prescripts.pdf

- //comp.chem.umn.edu/polyrate (2017), [Online; accessed 15-February-2020].
- 290"Atomic Simulation Environment," https://wiki.fysik.dtu.dk/ase/.
- ²⁹¹E. D. Hermes, K. Sargsyan, H. N. Najm, and J. Zádor, Journal of Chemical Theory and Computation 15, 6536 (2019).
- 292"Sella: a utility for finding first order saddle points," https://github.com/zadorlab/sella.
- ²⁹³E. J. Bylaska, J. Q. Weare, and J. H. Weare, The Journal of Chemical Physics **139**, 074114 (2013).
- ²⁹⁴H. Jónsson, G. Mills, and K. Jacobsen, "Nudged elastic band method for finding minimum energy paths of transitions," in *Classical and Quantum Dynamics in Condensed Phase Simulations*, edited by B. J. Berne, G. Ciccotti, and D. F. Coker (World Scientific, 1998) pp. 385–404
- ²⁹⁵G. Henkelman and H. Jónsson, The Journal of Chemical Physics 113, 9978 (2000).
- ²⁹⁶G. Henkelman, B. P. Uberuaga, and H. Jónsson, The Journal of Chemical Physics 113, 9901 (2000).
- ²⁹⁷S. Smidstrup, A. Pedersen, K. Stokbro, and H. Jónsson, The Journal of Chemical Physics 140, 214106 (2014).
- ²⁹⁸W. E, W. Ren, and E. Vanden-Eijnden, The Journal of Chemical Physics 126, 164103 (2007).
- ²⁹⁹ V. E. Henson, in *Computational Imaging*, Vol. 5016, edited by C. A. Bouman and R. L. Stevenson, International Society for Optics and Photonics (SPIE, 2003) pp. 36–48.
- 300E. J. Bylaska, "Python-NEB," https://bitbucket.org/ ebylaska/python-neb.
- ³⁰¹T. P. Straatsma and J. A. McCammon, Journal of Computational Chemistry 11, 943 (1990).
- ³⁰²T. P. Straatsma, M. Philippopoulos, and J. A. McCammon, Computer Physics Communications 128, 377 (2000).
- 303 T. P. Straatsma, Journal of Physics: Conference Series **16**, 287 (2005).
- 304T. P. Straatsma and D. G. Chavarría-Miranda, Computer Physics Communications 184, 2634 (2013).
- ³⁰⁵T. P. Straatsma and V. Helms, "Molecular Dynamics Module of NWChem - Design and Application in Protein Simulations," (World Scientific Pub. Co., 2000) pp. 70–82.
- ³⁰⁶W. Gu, T. Frigato, T. P. Straatsma, and V. Helms, Angewandte Chemie International Edition 46, 2939 (2007).
- ³⁰⁷R. D. Lins and T. P. Straatsma, Biophysical Journal **81**, 1037 (2001).
- ³⁰⁸R. M. Shroll and T. P. Straatsma, Biopolymers **65**, 395 (2002).
- ³⁰⁹T. P. Straatsma, Abstracts of Papers of the American Chemical Society 230, U1295 (2005).
- ³¹⁰T. A. Soares and T. P. Straatsma, Molecular Simulation 34(3), 295 (2008).
- 311 T. A. Soares, T. P. Straatsma, and R. D. Lins, Journal of the Brazilian Chemical Society 19(2), 312 (2008).
- 312 R. D. Lins, E. R. Vorpagel, M. Guglielmi, and T. P. Straatsma, Biomacromolecules 9, 29 (2008).
- ³¹³R. M. Shroll and T. P. Straatsma, Molecular Simulation **29**, 1 (2003).
- ³¹⁴R. M. Shroll and T. P. Straatsma, Biophysical Journal 84, 1765 (2003).
- 315T. P. Straatsma, Abstracts of Paper of the American Chemical Society 225, U805 (2003).
- ³¹⁶A. R. Felmy, C. Liu, and T. P. Straatsma, Geochimica et Cosmochimica Acta 69(10), A171 (2005).
- 317T. P. Straatsma, "Lipopolysaccharide Membranes and Membrane Proteins of *Pseudomonas aeruginosa* studied by computer simulation," in *Recent Progress in Computational Sciences and Engineering*, Lecture Series on Computer and Computational Sciences, Vol. 7B, edited by T. Simos and G. Maroulis (VSP Brill, 2006) pp. 519–525.
- 318T. A. Soares and T. P. Straatsma, AIP Conference Proceedings 963, 1375 (2007).
- ³¹⁹T. P. Straatsma and T. A. Soares, Proteins: Structure, Function, and Bioinformatics 74, 475 (2009).
- ³²⁰U. Essmann, L. Perera, M. L. Berkowitz, T. Darden, H. Lee, and L. G. Pedersen, The Journal of Chemical Physics 103, 8577 (1995).
- ³²¹J. W. Ponder and D. A. Case, in *Protein Simulations*, Advances in Protein Chemistry, Vol. 66 (Academic Press, 2003) pp. 27 – 85.
- ³²²K. Vanommeslaeghe, E. Hatcher, C. Acharya, S. Kundu, S. Zhong, J. E. Shim, E. Darian, O. Guvench, P. Lopes, I. Vorobyov, and J. A. MacKerell, Journal of Computational Chemistry 31, 671 (2010).
- ³²³C. I. Bayly, P. Cieplak, W. Cornell, and P. A. Kollman, The Journal of

- Physical Chemistry 97, 10269 (1993).
- ³²⁴W. D. Cornell, P. Cieplak, C. I. Bayly, and P. A. Kollman, Journal of the American Chemical Society 115, 9620 (1993).
- ³²⁵T. P. Straatsma and J. A. McCammon, The Journal of Chemical Physics 95, 1175 (1991).
- 326T. P. Straatsma and J. A. McCammon, Methods in Enzymology 22, 497 (1991).
- 327T. P. Straatsma and J. A. McCammon, Annual Review of Physical Chemistry 43, 407 (1992).
- 328T. P. Straatsma, M. Zacharias, and J. A. McCammon, "Free energy difference calculations in biomolecular systems," in *Computer Simulation of Biomolecular Systems*, edited by W. F. van Gunsteren et al. (ESCOM, Leiden, 1993) pp. 349–367.
- 329 T. P. Straatsma, "Free energy by molecular simulation," in *Reviews in Computational Chemistry*, Vol. IX, edited by K. B. Lipkowitz and D. B. Boyd (John Wiley & Sons, Ltd, 2007) pp. 81–127.
- 330T. P. Straatsma, "Free energy simulations," in *Encyclopedia of Computational Chemistry*, edited by P. von Rague Schleyer (American Cancer Society, 2002) pp. 1083–1089.
- 331T. P. Straatsma, H. J. C. Berendsen, and A. J. Stam, Mol. Phys. 57, 89 (1986).
- 332M. Zacharias, T. P. Straatsma, and J. A. McCammon, The Journal of Chemical Physics 100, 9025 (1994).
- ³³³T. P. Straatsma, AIP Conference Proceedings **963**, 1379 (2007).
- ³³⁴E. S. Peterson, E. G. Stephan, A. L. Corrigan, R. D. Lins, T. A. Soares, R. E. Scarberry, L. K. Williams, S. J. Rose, C. Lai, T. J. Critchlow, and T. P. Straatsma, "Northwest trajectory analysis capability: A platform for enhancing computational biophysics analysis," in *Proceedings of the International Conference on Bioinformatics & Computational Biology, Las Vegas, NV, July 14-17, 2008* (2008).
- 335T. P. Straatsma and J. A. McCammon, IBM Systems Journal 40, 328 (2001).
- ³³⁶A. V. Marenich, C. J. Cramer, D. G. Truhlar, C. A. Guido, B. Mennucci, G. Scalmani, and M. J. Frisch, Chemical Science 2, 2143 (2011).
- ³³⁷M. Valiev, B. C. Garrett, M.-K. Tsai, K. Kowalski, S. M. Kathmann, G. K. Schenter, and M. Dupuis, The Journal of Chemical Physics 127, 051102 (2007).
- ³³⁸M. Valiev, E. J. Bylaska, M. Dupuis, and P. G. Tratnyek, The Journal of Physical Chemistry A 112, 2713 (2008).
- 339 D. Case, I. Ben-Shalom, S. Brozell, D. Cerutti, T. Cheatham, III, V. Cruzeiro, R. D. T.A. Darden, D. Ghoreishi, G. Giambasu, T. Giese, M. Gilson, H. Gohlke, A. Goetz, N. H. D. Greene, R Harris, Y. Huang, S. Izadi, A. Kovalenko, R. Krasny, T. Kurtzman, T. Lee, S. LeGrand, P. Li, J. L. C. Lin, T. Luchko, R. Luo, V. Man, D. Mermelstein, K. Merz, Y. Miao, G. Monard, C. Nguyen, H.Nguyen, A. Onufriev, F. Pan, R. Qi, D. Roe, A. Roitberg, C. Sagui, S. Schott-Verdugo, J. Shen, C.L.Simmerling, J. Smith, J. Swails, R. Walker, J. Wang, H. Wei, L. Wilson, R. Wolf, X. Wu, L. Xiao, Y.Xiong, D. York, and P. Kollman, AMBER 2019, University of California, San Francisco (2019).
- ³⁴⁰T. A. Soares, M. A. Osman, and T. P. Straatsma, Journal of Chemical Theory and Computation 3, 1569 (2007).
- ³⁴¹D. E. B. Gomes, R. D. Lins, P. G. Pascutti, C. Lei, and T. A. Soares, The Journal of Physical Chemistry B 115, 15389 (2011).
- ³⁴²D. E. B. Gomes, R. D. Lins, P. G. Pascutti, C. Lei, and T. A. Soares, The Journal of Physical Chemistry B 114, 531 (2010).
- ³⁴³B. H. Lower, R. D. Lins, Z. Oestreicher, T. P. Straatsma, M. F. Hochella, L. Shi, and S. K. Lower, Environmental Science & Technology 42, 3821 (2008).
- 344J.-F. Boily and R. D. Lins, The Journal of Physical Chemistry C 113, 16568 (2009).
- ³⁴⁵I. Chandrasekhar, M. Kastenholz, R. D. Lins, C. Oostenbrink, L. D. Schuler, D. P. Tieleman, and W. F. van Gunsteren, European Biophysics Journal 32, 67 (2003).
- ³⁴⁶R. D. Lins and P. H. Hünenberger, Journal of Computational Chemistry 26, 1400 (2005).
- ³⁴⁷L. Pol-Fachin, V. H. Rusu, H. Verli, and R. D. Lins, Journal of Chemical Theory and Computation 8, 4681 (2012).
- ³⁴⁸L. Pol-Fachin, H. Verli, and R. D. Lins, Journal of Computational Chemistry 35, 2087 (2014).
- ³⁴⁹T. A. Soares, P. H. Hünenberger, M. A. Kastenholz, V. Kräutler, T. Lenz, R. D. Lins, C. Oostenbrink, and W. F. van Gunsteren, Journal of Computational Chemistry 26, 725 (2005).
- ³⁵⁰E. F. Franca, L. C. G. Freitas, and R. D. Lins, Biopolymers 95, 448

- (2011).
- 351 E. F. Franca, R. D. Lins, L. C. G. Freitas, and T. P. Straatsma, Journal of Chemical Theory and Computation 4, 2141 (2008).
- 352 M. Svensson, S. Humbel, R. D. J. Froese, T. Matsubara, S. Sieber, and K. Morokuma, The Journal of Physical Chemistry 100, 19357 (1996).
- ³⁵³G. N. Chuev, M. V. Fedotova, and M. Valiev, The Journal of Chemical Physics 152, 041101 (2020).
- 354M. Valiev and G. N. Chuev, J. Stat. Mech.: Theory Exp. 2018, 093201 (2018).
- 355G. N. Chuev, M. Valiev, and M. V. Fedotova, Journal of Chemical Theory and Computation 8, 1246 (2012).
- 356D. Chandler, J. D. McCoy, and S. J. Singer, The Journal of Chemical Physics 85, 5971 (1986).
- 357 D. Chandler, J. D. McCoy, and S. J. Singer, The Journal of Chemical Physics 85, 5977 (1986).
- ³⁵⁸J. D. Owens, D. Luebke, N. Govindaraju, M. Harris, J. Krüger, A. E. Lefohn, and T. J. Purcell, Computer Graphics Forum 26, 80 (2007).
- 359N. Gawande, K. Kowalski, B. Palmer, S. Krishnamoorthy, E. Apra, J. Manzano, V. Amatya, and J. Crawford, in 2019 IEEE/ACM Workshop on Exascale MPI (ExaMPI) (2019) pp. 29–38.
- ³⁶⁰C. Yu, W. Harbich, L. Sementa, L. Ghiringhelli, E. Aprá, M. Stener, A. Fortunelli, and H. Brune, The Journal of Chemical Physics 147, 074301 (2017).
- ³⁶¹J. R. Hammond, K. Kowalski, and W. A. de Jong, The Journal of Chemical Physics 127, 144105 (2007).
- ³⁶²B. Peng, N. Govind, E. Aprà, M. Klemm, J. R. Hammond, and K. Kowalski, The Journal of Physical Chemistry A 121, 1328 (2017).
- ³⁶³H.-S. Hu, K. Bhaskaran-Nair, E. Aprà, N. Govind, and K. Kowalski, The Journal of Physical Chemistry A 118, 9087 (2014).
- ³⁶⁴W. A. de Jong, E. Bylaska, N. Govind, C. L. Janssen, K. Kowalski, T. Müller, I. M. B. Nielsen, H. J. J. van Dam, V. Veryazov, and R. Lindh, Physical Chemistry Chemical Physics 12, 6896 (2010).
- ³⁶⁵ J. S. Nelson, S. J. Plimpton, and M. P. Sears, Physical Review B 47, 1765 (1993).
- ³⁶⁶J. Wiggs and H. Jonsson, Computer Physics Communications 87, 319 (1995).
- 367 A. Canning and D. Raczkowski, Computer Physics Communications 169, 449 (2005).
- ³⁶⁸F. Gygi, IBM Journal of Research and Development **52**, 137 (2008).
- ³⁶⁹T. W. Swaddle, J. Rosenqvist, P. Yu, E. J. Bylaska, B. L. Phillips, and W. H. Casey, Science 308, 1450 (2005).
- ³⁷⁰J. R. Rustad and E. J. Bylaska, Journal of the American Chemical Society 129, 2222 (2007).
- ³⁷¹R. Atta-Fynn, D. F. Johnson, E. J. Bylaska, E. S. Ilton, G. K. Schenter, and W. A. de Jong, Inorganic Chemistry 51, 3016 (2012).
- ³⁷²J. L. Fulton, E. J. Bylaska, S. Bogatko, M. Balasubramanian, E. Cauët, G. K. Schenter, and J. H. Weare, The Journal of Physical Chemistry Letters 3, 2588 (2012).
- ³⁷³M. D. Hanwell, D. E. Curtis, D. C. Lonie, T. Vandermeersch, E. Zurek, and G. R. Hutchison, Journal of Cheminformatics 4, 17 (2012).
- 374See http://www.jmol.org/ for Jmol: an open-source Java viewer for chemical structures in 3D.
- 375 See https://www.chemcraftprog.com for Chemcraft Graphical software for visualization of quantum chemistry computations.
- ³⁷⁶See http://mocalc2012.sourceforge.net/ for MoCalc2012.
- ³⁷⁷N. M. O'boyle, A. L. Tenderholt, and K. M. Langner, Journal of Computational Chemistry 29, 839 (2008).
- ³⁷⁸See http://www.chemissian.com/ for Chemissian.
- 379 See http://www.scienomics.com for Scienomics, MAPS Platform.
- 380 See http://www.biomolecular-modeling.com/Ascalaph/ for Ascalaph.
- ³⁸¹G. Black, K. Schuchardt, D. Gracio, and B. Palmer, in *Computational Science ICCS 2003*, edited by P. M. A. Sloot, D. Abramson, A. V. Bogdanov, Y. E. Gorbachev, J. J. Dongarra, and A. Y. Zomaya (Springer Berlin Heidelberg, Berlin, Heidelberg, 2003) pp. 122–131.
- 382 See http://www-stone.ch.cam.ac.uk/programs.html for CamCASP (Cambridge package for Calculation of Anisotropic Site Properties).
- 383 see http://www.chemshell.org forChemShell, a Computational Chemistry Shell.
- ³⁸⁴T. Y. Nikolaienko, L. A. Bulavin, and D. M. Hovorun, Computational and Theoretical Chemistry 1050, 15 (2014).

- ³⁸⁵S. Canneaux, F. Bohr, and E. Henon, Journal of Computational Chemistry 35, 82 (2014).
- ³⁸⁶U. Lourderaj, R. Sun, S. C. Kohale, G. L. Barnes, W. A. de Jong, T. L. Windus, and W. L. Hase, Computer Physics Communications 185, 1074 (2014).
- 387See http://perso.neel.cnrs.fr/xavier.blase/fiesta/
 index.html for Fiesta.
- ³⁸⁸See https://pupil.sourceforge.net for PUPIL, Program for User Package Interface and Linking.
- ³⁸⁹J. Wehner, L. Brombacher, J. Brown, C. Junghans, O. Çaylak, Y. Khalak, P. Madhikar, G. Tirimbò, and B. Baumeier, *Journal of Chemical Theory and Computation*, Journal of Chemical Theory and Computation 14, 6253 (2018).
- ³⁹⁰See https://github.com/KristapsE/PyDP4 for PyDP4.
- 391 A. Supady, V. Blum, and C. Baldauf, Journal of Chemical Information and Modeling 55, 2338 (2015).
- ³⁹²See https://gaussian.com/cubegen/ for Gaussian cube.
- ³⁹³G. Schaftenaar, E. Vlieg, and G. Vriend, Journal of Computer-Aided Molecular Design 31, 789 (2017).
- ³⁹⁴see https://ugovaretto.github.io/molekel/ for Molekel 5.4.
- ³⁹⁵D. L. Bergman, L. Laaksonen, and A. Laaksonen, Journal of Molecular Graphics and Modelling 15, 301 (1997).
- ³⁹⁶W. Humphrey, A. Dalke, and K. Schulten, Journal of Molecular Graphics 14, 33 (1996).
- 397 See https://sourceforge.net/projects/jbonzer/ for Jamberoo.
- ³⁹⁸K. Momma and F. Izumi, Journal of Applied Crystallography 41, 653 (2008)
- ³⁹⁹ J. Contreras-García, E. R. Johnson, S. Keinan, R. Chaudret, J.-P. Piquemal, D. N. Beratan, and W. Yang, Journal of Chemical Theory and Computation 7, 625 (2011).
- 400 See http://www.quimica.urv.es/XAIM for XAIM.
- ⁴⁰¹T. Lu and F. Chen, Journal of Computational Chemistry **33**, 580 (2012).
- 402S. Ghosh, "SEMIEMP: Open source code for semiempirical qunatum chemistry calculation," http://github.com/SoumenChem/semiemp.
- 403 S. Ghosh, A. Andersen, L. Gagliardi, C. J. Cramer, and N. Govind, Journal of Chemical Theory and Computation 13, 4410 (2017).
- 404 S. Ghosh, J. C. Asher, L. Gagliardi, C. J. Cramer, and N. Govind, The Journal of Chemical Physics 150, 104103 (2019).
- ⁴⁰⁵D. E. Bernholdt, B. A. Allan, R. Armstrong, F. Bertrand, K. Chiu, T. L. Dahlgren, K. Damevski, W. R. Elwasif, T. G. W. Epperly, M. Govindaraju, D. S. Katz, J. A. Kohl, M. Krishnan, G. Kumfert, J. W. Larson, S. Lefantzi, M. J. Lewis, A. D. Malony, L. C. McInnes, J. Nieplocha, B. Norris, S. G. Parker, J. Ray, S. Shende, T. L. Windus, and S. Zhou, The International Journal of High Performance Computing Applications 20, 163 (2006).
- ⁴⁰⁶R. M. Richard, C. Bertoni, J. S. Boschen, K. Keipert, B. Pritchard, E. F. Valeev, R. J. Harrison, W. A. de Jong, and T. L. Windus, Computing in Science Engineering 21, 48 (2019).
- ⁴⁰⁷J. P. Kenny, S. J. Benson, Y. Alexeev, J. Sarich, C. L. Janssen, L. C. Mcinnes, M. Krishnan, J. Nieplocha, E. Jurrus, C. Fahlstrom, and T. L. Windus, Journal of Computational Chemistry 25, 1717 (2004).
- ⁴⁰⁸T. P. Gulabani, M. Sosonkina, M. S. Gordon, C. L. Janssen, J. P. Kenny, H. Netzloff, and T. L. Windus, in *Proceedings of the 2009 Spring Simulation Multiconference*, SpringSim '09 (Society for Computer Simulation International, San Diego, CA, USA, 2009).
- ⁴⁰⁹M. Krishnan, Y. Alexeev, T. L. Windus, and J. Nieplocha, in SC '05: Proceedings of the 2005 ACM/IEEE Conference on Supercomputing (IEEE, 2005) pp. 23–23.
- ⁴¹⁰J. P. Kenny, C. L. Janssen, E. F. Valeev, and T. L. Windus, Journal of Computational Chemistry 29, 562 (2008).
- 411E. Mutlu, K. Kowalski, and S. Krishnamoorthy, in *Proceedings of the 6th ACM SIGPLAN International Workshop on Libraries, Languages and Compilers for Array Programming* (ACM, 2019) pp. 46–56.
- ⁴¹²N. P. Bauman, E. J. Bylaska, S. Krishnamoorthy, G. H. Low, N. Wiebe, C. E. Granade, M. Roetteler, M. Troyer, and K. Kowalski, The Journal of Chemical Physics 151, 014107 (2019).
- 413 J. Boström, M. Pitonak, F. Aquilante, P. Neogrady, T. B. Pedersen, and R. Lindh, Journal of Chemical Theory and Computation 8, 1921 (2012).
- 414T. B. Pedersen, A. M. J. Sánchez de Merás, and H. Koch, The Journal of Chemical Physics 120, 8887 (2004).

- ⁴¹⁵E. Epifanovsky, D. Zuev, X. Feng, K. Khistyaev, Y. Shao, and A. I. Krylov, The Journal of Chemical Physics 139, 134105 (2013).
- ⁴¹⁶X. Feng, E. Epifanovsky, J. Gauss, and A. I. Krylov, The Journal of Chemical Physics 151, 014110 (2019).
- ⁴¹⁷C. Peng, J. A. Calvin, and E. F. Valeev, International Journal of Quantum Chemistry 119, e25894 (2019).
- 418 S. D. Folkestad, E. F. Kjønstad, and H. Koch, The Journal of Chemical physics 150, 194112 (2019).
- ⁴¹⁹C. Riplinger and F. Neese, The Journal of Chemical Physics **138**, 034106 (2013).
- ⁴²⁰C. Riplinger, P. Pinski, U. Becker, E. F. Valeev, and F. Neese, The Journal of Chemical Physics 144, 024109 (2016).
- ⁴²¹F. Pavoševič, C. Peng, P. Pinski, C. Riplinger, F. Neese, and E. F. Valeev, The Journal of Chemical Physics 146, 174108 (2017).
- ⁴²²G. Onida, L. Reining, and A. Rubio, Reviews of Modern Physics 74, 601 (2002).
- 423B. Peng and K. Kowalski, Journal of Chemical Theory and Computation 14, 4335 (2018).
- ⁴²⁴G. H. Low, N. P. Bauman, C. E. Granade, B. Peng, N. Wiebe, E. J. Bylaska, D. Wecker, S. Krishnamoorthy, M. Roetteler, K. Kowalski, M. Troyer, and N. A. Baker, arXiv preprint arXiv:1904.01131 (2019).