

Convex Nonparanormal Regression

Yonatan Woodbridge, Gal Elidan and Ami Wiesel

Abstract—Quantifying uncertainty in predictions or, more generally, estimating the posterior conditional distribution, is a core challenge in machine learning and statistics. We introduce Convex Nonparanormal Regression (CNR), a conditional nonparanormal approach for coping with this task. CNR involves a convex optimization of a posterior defined via a rich dictionary of pre-defined non linear transformations on Gaussians. It can fit an arbitrary conditional distribution, including multimodal and non-symmetric posteriors. For the special but powerful case of a piecewise linear dictionary, we provide a closed form of the posterior mean which can be used for point-wise predictions. Finally, we demonstrate the advantages of CNR over classical competitors using synthetic and real world data.

Index Terms—Linear Regression, Nonparanormal Distribution, Convex Optimization.

I. INTRODUCTION

A fundamental task in data analysis is fitting a conditional distribution to an unknown label given observed features. Standard methods provide a point estimate [1], [2], yet the holy grail is a full characterization of the posterior distribution. Linear regression (LR) is the simplest case with a closed form solution that is optimal when the underlying posterior is a Gaussian distribution with a fixed variance. More complex models involve challenging optimizations that fit expressive distributions. The main contribution of this letter is the introduction of a general class of non-symmetric, heavy tailed or multimodal conditional distributions that can be efficiently fitted using convex optimization methods.

There is a large body of work on derivation of the full posterior of unknown labels [3], [4], [5]. In this context, LR can be interpreted as the Maximum Likelihood (ML) estimate of a fixed-variance Gaussian distribution whose mean depends linearly on the features. An extension to LR, which we denote by Gaussian Regression (GR), also assumes that the variance depends on the features (based on [6]), and its ML estimator involves a standard convex optimization. Other works allow a variance that depends non-linearly on the features [7], [8], [9], [4]. However, these all implicitly assume a unimodal symmetric posterior, and cannot capture complex multimodal posteriors.

On the other extreme, recent trends in machine learning motivate the characterization of distributions via non-linear transformations on known latent variables. This is the main building block of the nonparanormal distribution (NPN) [10], which is based on transformation functions to the Gaussian. Similarly, Gaussian copulas allow arbitrary marginals with a Gaussian dependence structure, and belong to a richer family of copula models [11], [12], [13], [14], [15]. These models

led to impressive results in modeling high dimensional non-Gaussian data, but do not consider distributions which are conditioned on observed features. More recently, normalizing flow networks were introduced [16], [17], [18], [19], [20], and involve a deep composition of invertible maps through network layers. These provide a rich class of transformations, but their optimization is usually non-convex and poorly understood.

In this letter, we introduce the CNR, a conditional version of the NPN. CNR relies on a linear combination of pre-defined basis functions that provides a general class of non-Gaussian, and possibly multimodal posteriors. With a rich enough dictionary, this approach can model arbitrary conditional distributions. The price comes at an increased number of unknown parameters and higher sample complexity. By design, the likelihood function of CNR is convex and can be efficiently optimized using state of the art optimization techniques, e.g., Alternating Directions Method of Multipliers.

On the practical side, we focus on a specific CNR implementation based on a dictionary of piecewise linear transformation functions, allowing us to derive a closed form solution to the conditional CNR expectation used for prediction. The dictionary partitions the label's domain into predefined bins, and uses a different transformation in each bin. By choosing the number of bins, this allows for a flexible tradeoff between complexity and expressive power. We demonstrate the performance advantages of our CNR implementation over LR and GR, using numerical experiments in both synthetic and real world data. Given enough samples, CNR results in better likelihood values than its competitors, and succeeds to fit multimodal posteriors. Given enough samples, CNR prediction performs similarly to both LR and GR, which are sufficient for point-wise estimation.

Letter organization. We begin in Section II by introducing the general CNR framework. In Section III we present our specific CNR implementation based on a dictionary of piecewise linear functions. Finally, in Section IV we present the results of our numerical experiments.

II. CONVEX NONPARANORMAL REGRESSION

In this section, we introduce Convex Nonparanormal Regression (CNR), a non-Gaussian yet convex generalization of linear regression. CNR learns the posterior of $y \in \mathbb{R}$ given a k -vector $\mathbf{x} \in \mathbb{R}^k$ and is parameterized by $\boldsymbol{\theta} \in \mathbb{R}^d$,

$$p_{\boldsymbol{\theta}}(y|\mathbf{x}),$$

CNR tries to estimate the unknown $\boldsymbol{\theta}$ given pairs of (y, \mathbf{x}) . It parameterizes the posterior using an expressive class of transformation functions to the Gaussian distribution. For this purpose, we define

$$g_{\boldsymbol{\theta}}(y; \mathbf{x}) \sim \mathcal{N}(0, 1).$$

The transformation function g operates on y and is determined by the arguments θ and \mathbf{x} . We assume that the pair (\mathbf{x}, θ) is restricted to the set $(\mathcal{X}, \Theta_{\mathbf{x}})$, where $\Theta_{\mathbf{x}}$ depends on \mathbf{x} . We require the following assumptions on these sets:

Assumption 1. *The transformation function $g_{\theta}(y; \mathbf{x})$ is continuous, piecewise differentiable and monotonically increasing with respect to y for any $\mathbf{x} \in \mathcal{X}$ and $\theta \in \Theta_{\mathbf{x}}$.*

Assumption 2. *The set $\Theta_{\mathbf{x}}$ is convex in θ for all $\mathbf{x} \in \mathcal{X}$. Within this set, the transformation g is affine in θ .*

We require a monotonically increasing $g_{\theta}(y; \mathbf{x})$ in order to ensure its invertibility. We emphasize that these assumptions allow g to be highly non-linear. As we shall see, by choosing an expressive class of g , the CNR can approximate arbitrary non-Gaussian posteriors.

Lemma 1 (Convexity). *Suppose that Assumption 1 holds. For any point y which is differentiable in $g_{\theta}(y; \mathbf{x})$, the negative log likelihood parameterized by θ (ignoring all constants) is:*

$$-\log p_{\theta}(y|\mathbf{x}) = g_{\theta}^2(y; \mathbf{x}) - 2\log(g'_{\theta}(y; \mathbf{x}))$$

where the derivative is defined as

$$g'_{\theta}(y; \mathbf{x}) = \frac{\partial g_{\theta}(y; \mathbf{x})}{\partial y}$$

Further, together with assumption 2, this objective is convex in $\theta \in \Theta_{\mathbf{x}}$ for all $\mathbf{x} \in \mathcal{X}$.

Note that the likelihood function is defined almost everywhere, since $g_{\theta}(y; \mathbf{x})$ is piecewise differentiable by assumption 1.

Proof. Following assumption 1, we use the classical formula of transformed random variables ([21], section 2.5.4). Given the standard normal probability density function (PDF) $\phi(\cdot)$, the PDF of the original data is given as $p_{\theta}(y|\mathbf{x}) = |g'_{\theta}(y; \mathbf{x})|\phi(g_{\theta}(y; \mathbf{x}))$. Since $g'_{\theta}(y; \mathbf{x})$ must be positive, we obtain the PDF of the data: $p_{\theta}(y|\mathbf{x}) = \frac{g'_{\theta}(y; \mathbf{x})}{\sqrt{2\pi}} e^{-\frac{1}{2}g_{\theta}^2(y; \mathbf{x})}$, whose negative log is given in lemma 1. Convexity is guaranteed by noting that the quadratic and negative logarithm are convex function. Next, g is affine in θ , and consequently g' is affine in θ too. Finally, convexity is preserved under affine transformations. \square

Given a training dataset $\{(\mathbf{x}_i, y_i)\}_{i=1, \dots, n}$, CNR is defined as the maximum likelihood estimate of θ :

$$\begin{aligned} \min_{\theta} \quad & \sum_i g_{\theta}^2(y_i; \mathbf{x}_i) - 2\log(g'_{\theta}(y_i; \mathbf{x}_i)) \\ \text{s.t.} \quad & \theta \in \Theta(\mathbf{x}_i) \quad i = 1, \dots, n \end{aligned} \quad (1)$$

Convexity ensures that this minimization can be efficiently solved using existing toolboxes. This property allows us to add convex penalties and/or constraints. We can use this to regularize the objective when the number of samples is insufficiently large compared to the dimension of θ .

As discussed, CNR generalizes two well known cases:

Lemma 2 (Generalization of LR). *If g is jointly linear in \mathbf{x} and y then CNR reduces to standard linear regression of y given \mathbf{x} :*

$$y|\mathbf{x} \sim \mathcal{N}(\mathbf{w}_{\theta}^T \mathbf{x}, \sigma_{\theta}^2)$$

Proof. This follows immediately by defining $g_{\theta}(y; \mathbf{x}) = \mathbf{u}_{\theta}^T \mathbf{x} + v_{\theta} y$, $\mathbf{w}_{\theta} = \frac{-\mathbf{u}_{\theta}}{v_{\theta}}$ and $\sigma_{\theta}^2 = \frac{1}{v_{\theta}^2}$. \square

Lemma 3 (Generalization of GR). *If g is affine in y then CNR reduces to maximum likelihood estimation of a Gaussian distribution in its canonical form:*

$$y \sim \mathcal{N}(w_{\theta}(\mathbf{x}), \sigma_{\theta}^2(\mathbf{x}))$$

Proof. This follows immediately by defining $g_{\theta}(y; \mathbf{x}) = u_{\theta}(\mathbf{x}) + v_{\theta}(\mathbf{x})y$, $w_{\theta}(\mathbf{x}) = \frac{-u_{\theta}(\mathbf{x})}{v_{\theta}(\mathbf{x})}$ and $\sigma_{\theta}^2(\mathbf{x}) = \frac{1}{v_{\theta}^2(\mathbf{x})}$. \square

Thus, with proper constraints, LR and GR can both be implemented as special cases of CNR.

CNR involves a convex yet constrained optimization. The optimization is performed on a training dataset and the constraints are enforced on these samples. At test time, the resulting posterior distribution is only valid if the constraints are satisfied. When the number of training samples is sufficiently large, the constraints are typically satisfied on most test samples. Otherwise, we recommend to fall back to a simpler and valid estimator as LR in invalid test points. We emphasize that it is easy to identify these problematic samples as the constraints only depend on the features, and do not involve the unknown labels.

III. PIECEWISE LINEAR CNR

In this section, we provide a concrete construction of CNR. We introduce a specific transformation class that satisfies assumptions 1-2 and offers a flexible tradeoff between complexity and expressiveness. It also gives rise to a closed form solution of the posterior mean, and can be efficiently computed using a scalable ADMM algorithm.

The class is based on a dictionary of piecewise linear, monotonic non-decreasing functions of y with weights that are affine functions of the features. For a pair of observation (\mathbf{x}, y) we therefore have:

$$g_{\theta}(y; \mathbf{x}) = \mathbf{h}^T(y) \mathbf{u}(\mathbf{x}), \quad \mathbf{u}(\mathbf{x}) = \mathbf{A}\psi(\mathbf{x}) + \mathbf{b} \quad (2)$$

Here, $\mathbf{h}(y)$ is the dictionary defined as:

$$\mathbf{h}^T(y) = [1, h_0(y), \dots, h_{L+1}(y)], \quad (3)$$

where each of the basis functions h_i is monotonically non-decreasing in y . Moreover, $\psi(\mathbf{x}) \in \mathbb{R}^k$ is a pre-defined feature mappings (which can also be the identity mapping, i.e equals to \mathbf{x} itself), and $\theta = \{\mathbf{A} \in \mathbb{R}^{(L+3) \times k}, \mathbf{b} \in \mathbb{R}^{L+3}\}$ is the set of unknown parameters.

We construct our dictionary using simple step basis functions, which are differentiable except from one or two points. More specifically, let $I = [p_0, \dots, p_L]$ be evenly spaced points in the real line, such that

$$\{\delta_{j+1} = p_{j+1} - p_j\}_{j=0, \dots, L-1}$$

are the distances between every two adjacent points. Note that the index of δ_j run from 1 to L . We then define:

$$h_j(y) = \begin{cases} 0 & y < p_{j-1} \\ y - p_{j-1} & p_{j-1} \leq y < p_j \\ \delta_j & p_j \leq y \end{cases} \quad \forall j \in \{1, \dots, L\}$$

Below and above p_0 and p_L we define, respectively:

$$h_0(y) = \begin{cases} y - p_0 & y < p_0 \\ 0 & p_0 \leq y \end{cases},$$

$$h_{L+1}(y) = \begin{cases} 0 & y < p_L \\ y - p_L & p_L \leq y \end{cases}.$$

Finally, to ensure a monotonic increasing g , we define the domain $\Theta_{\mathbf{x}}$:

$$\Theta_{\mathbf{x}} = \{(\mathbf{A}, \mathbf{b}) : \forall j \geq 2, [\mathbf{A}\psi(\mathbf{x}) + \mathbf{b}]_j > 0\}.$$

It is easy to see that this construction satisfies assumptions 1-2 and provides a convex CNR. Reminiscent of kernel density estimation [1], the dictionary divides the domain of y_i into bins $L+2$ bins through the set I , each with a different transformation. With a sufficient number of bins, any monotonic increasing transformation can be modeled.

The Posterior Mean. As discussed, with CNR we can characterize arbitrary conditional distributions. In some applications, however, we are less interested in the full shape of the posterior and simply require point-wise prediction of unknown labels. In particular, we are interested in computing the posterior mean, which is closely related to the Minimum Mean Squared Error (MMSE) [22]. $\min_{\hat{y}} \mathbb{E}[(\hat{y} - y)^2] \Rightarrow \hat{y}_{\text{mean}} = \mathbb{E}(y|\mathbf{x})$.

It is possible to compute the posterior mean in closed form for the piecewise linear CNR, given by the next lemma (see proof in supplementary material) :

Lemma 4 (Posterior mean). *The conditional mean of y given \mathbf{x} in the piecewise linear CNR model is*

$$\begin{aligned} \hat{y}_{\text{mean}} = & -\frac{e^{-\frac{1}{2}\mu^2}}{\sqrt{2\pi}\alpha_0} + \left(p_0 - \frac{\mu}{\alpha_0}\right) \Phi(\mu) + \\ & \sum_{j=0}^{L-1} \left(\frac{e^{-\frac{1}{2}(\mu+\Delta_j)^2} - e^{-\frac{1}{2}(\mu+\Delta_{j+1})^2}}{\sqrt{2\pi}\alpha_{j+1}} \right) + \\ & + \left(p_j - \frac{\mu + \Delta_j}{\alpha_{j+1}} \right) (\Phi(\mu + \Delta_{j+1}) - \Phi(\mu + \Delta_j)) + \\ & \frac{e^{-\frac{1}{2}(\mu+\Delta_L)^2}}{\sqrt{2\pi}\alpha_{L+1}} + \left(p_L - \frac{\mu + \Delta_L}{\alpha_{L+1}} \right) (1 - \Phi(\mu + \Delta_L)), \quad (4) \end{aligned}$$

where Φ is the standard normal cumulative distribution function (CDF) and we define

$$[\mu, \alpha_0, \dots, \alpha_{L+1}]^T = \mathbf{u}(\mathbf{x}) = \mathbf{A}\psi(\mathbf{x}) + \mathbf{b}$$

$$\Delta_0 = 0, \quad \Delta_j = \delta_1\alpha_1 + \dots + \delta_j\alpha_j \quad \forall j = 1, \dots, L.$$

ADMM implementation. One of the main advantages of CNR models is their reliance on a tractable convex optimization problem. In fact, our likelihood objective can be reparameterized and then minimized using the ADMM machinery [23], which is used in large scale problems. Our goal is to minimize the NLL, defined by Equations (1)-(2), over the parameters \mathbf{A}, \mathbf{b} . Thus, in order to develop the ADMM, we first need to write the objective as a function of \mathbf{A}, \mathbf{b} given as a vector. Stacking all entries of \mathbf{A} into one vector, we define: $\mathbf{a} = [A_{1,1}, \dots, A_{1,k}, \dots, A_{L+3,1}, \dots, A_{L+3,k}]$. Together with \mathbf{b}

the vector of unknown parameters is $[\mathbf{a}, \mathbf{b}]$. It can be easily verified that the transformation (2) and its derivative are:

$$g_{\boldsymbol{\theta}}(y_i; \mathbf{x}_i) = [\mathbf{h}^T(y_i) \otimes \psi(\mathbf{x}_i)^T \quad \mathbf{h}^T(y_i)] [\mathbf{a}] = \mathbf{p}_i^T [\mathbf{a}]$$

$$g'_{\boldsymbol{\theta}}(y_i; \mathbf{x}_i) = [\mathbf{h}'^T(y_i) \otimes \psi(\mathbf{x}_i)^T \quad \mathbf{h}'^T(y_i)] [\mathbf{a}] = \mathbf{p}_i'^T [\mathbf{a}],$$

where \otimes is the Kronecker product, and $\mathbf{h}'^T(y_i)$ is the derivative of $\mathbf{h}^T(y_i)$ over y_i . We can now define:

$$\mathbf{P} = \sum_{i=1}^n \mathbf{p}_i \mathbf{p}_i^T, \quad \mathbf{P}' = \begin{bmatrix} \dots & \mathbf{p}_1'^T & \dots \\ \vdots & & \vdots \\ \dots & \mathbf{p}_n'^T & \dots \end{bmatrix} \quad (5)$$

Altogether, the objective (1) boils down to:

$$\min_{\mathbf{a}, \mathbf{b}} [\mathbf{a}^T, \mathbf{b}^T] \mathbf{P} [\mathbf{a}] - 2 \sum_{i=1}^n \log([\mathbf{P}' [\mathbf{a}]]_i).$$

ADMM solves this minimization problem by replacing each i -th scalar in the logarithm by z_i , using the constraint $z_i > 0$ (to ensure a monotonically increasing g) through the augmented Lagrangian [23]. It then alternately solves for $[\mathbf{a}, \mathbf{b}]$, z_i and y_i . A pseudocode for the ADMM is given in Algorithm 1 with penalty parameter ρ . See supplementary material for a detailed derivation of the ADMM. While LR solution is given in closed form, the ADMM includes additional n calculations of z_i . Moreover, ADMM is iterative and it requires a large number of iterations (as ADMM usually converges slowly [23]).

Algorithm 1: ADMM

Input: $\rho > 0$, $\{\mathbf{x}_i, y_i\}_{i=1}^n$, dictionary $\mathbf{h}(\cdot)$
Initialize $\mathbf{z} \in \mathbb{R}^n$
Compute \mathbf{P}, \mathbf{P}' (5), using $\{\mathbf{x}_i, y_i\}_{i=1}^n$ and $\mathbf{h}(\cdot)$
Repeat until convergence
• $\mathbf{w} \leftarrow -\frac{1}{2} \left(\mathbf{P} + \frac{\rho}{2} \mathbf{P}'^T \mathbf{P}' \right)^{-1} \mathbf{P}'^T (\mathbf{y} - \rho \mathbf{z})$
• $z_i \leftarrow \frac{\rho [\mathbf{P}' \mathbf{w}]_i + y_i + \sqrt{(\rho [\mathbf{P}' \mathbf{w}]_i + y_i)^2 + 8\rho}}{2\rho} \quad \forall i = 1, \dots, n.$
• $\mathbf{y} \leftarrow \mathbf{y} + \rho (\mathbf{P}' \mathbf{w} - \mathbf{z})$
Return $[\mathbf{a}] \leftarrow \mathbf{w}.$

IV. EXPERIMENTAL EVALUATION

We now demonstrate the efficacy of our approach in capturing expressive conditional distributions. We compare our CNR approach to the LR and GR baselines. Running CNR we use four bins, partitioned by the training data's (0.3, 0.5, 0.7) quantiles. In case where synthetic data is CNR distributed we use true bins instead. In the synthetic simulations, we also report a clairvoyant lower bound based on the true unknown parameters. Since our main goal is to capture the model and its posterior probabilities, we measure performance through the negative log likelihood (NLL) of an independent test set. We also provide log MMSE results with respect to the prediction error of y_i , where is the conditional expectation in Lemma 4, showing asymptotically comparable results for all models. The reported metrics are empirical means of 2,000 independent trials per point, together with error bars of one standard deviation. For synthetic data simulations, the true parameters are drawn from random samples.

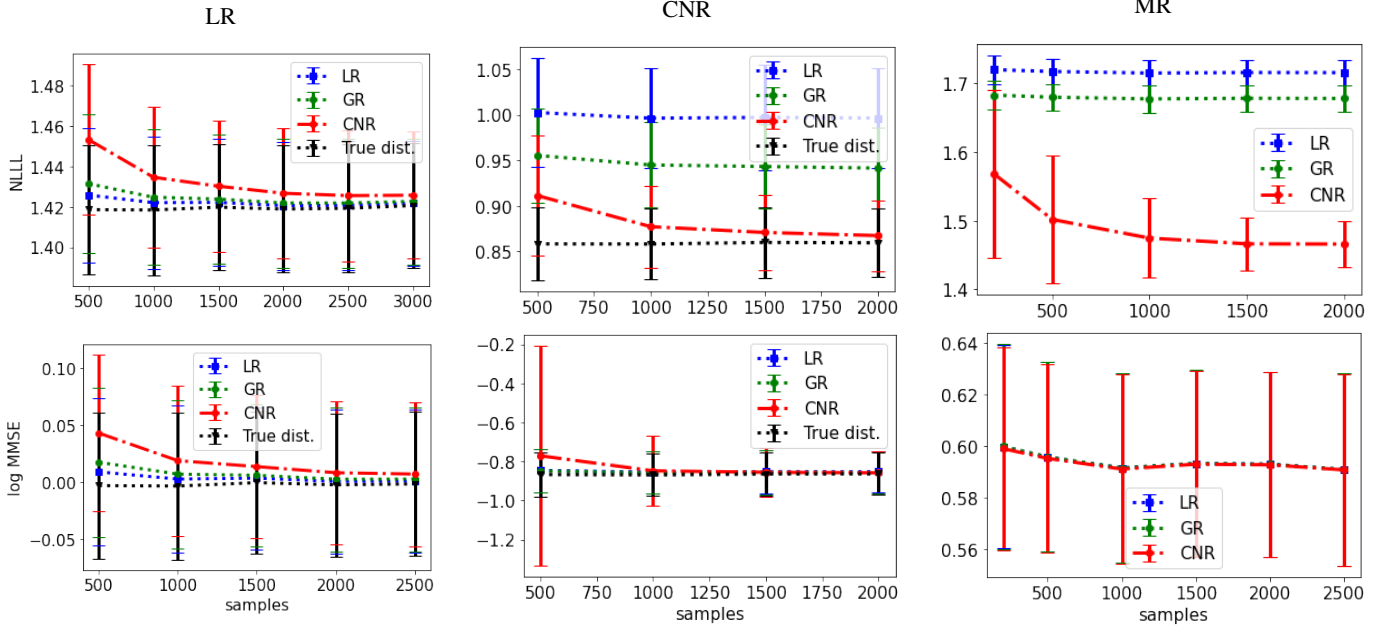


Fig. 1: NLL and MMSE values (top and bottom rows, respectively) as a function of the number of training samples, given LR, CNR and MR synthetic data (left, middle and right columns, respectively).

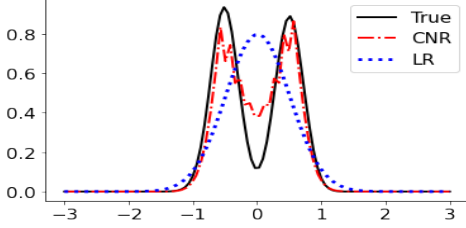


Fig. 2: True MR and estimated CNR PDF's for one instance of \mathbf{x}_i .

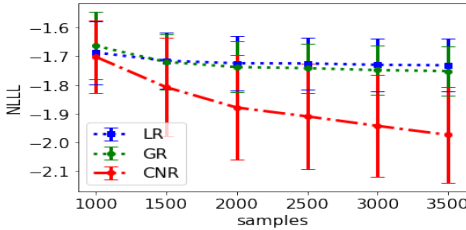


Fig. 3: NLL results for household data.

Synthetic data. We use data generated from the LR and CNR regression models. The true parameters are fixed constants and the features are standard normal variables. Fig. (1) provides NLL and log MMSE results as vs. the number of samples generated from LR and CNR settings (left and middle columns). In terms of NLL, each estimator performs best under its true model. CNR requires more samples to reach its competitors' performance in their specialized models. Nevertheless, CNR is significantly better in terms of NLL when the true data is CNR distributed. In terms of MMSE, LR typically exceeds in sufficiency. We also consider a simple mixture of regressions (MR) [24], where the i -th observation is $y_i = \pm \mathbf{a}^T \mathbf{x}_i + 0.2\epsilon_i$, $\epsilon_i \sim \mathcal{N}(0,1)$, the \pm is randomly selected with probability of 1/2, leading to a bimodal PDF. The

right column of Fig. 1 shows that CNR beats its competitors in terms of NLL. To illustrate CNR's expressiveness, we plot the histogram of an estimated CNR for one instance of \mathbf{x}_i . Fig. 2 shows that CNR captures MR bimodality.

Real world data. We consider household electric power consumption¹ time series, with the goal of predicting future outcomes. We extract n random sub-sequences of length 10 and use the first 9 variables to predict the last variable. At each trial we assign 500 samples to the test set, and the remaining samples to the training set. As previously, we estimate the LR, GR and CNR parameters using the training set, and compute the NLL and MMSE of the test set. We preform 2,000 trials per n . As shown in Fig. 3, the CNR results have better NLL values. In terms of MMSE, all models perform similarly.

V. CONCLUSION

In this paper we introduced CNR, a novel nonparanormal approach for modeling flexible conditional posterior distributions. Despite being able to capture arbitrary distributions, CNR optimization objective is a convex one. We made the approach concrete using a dictionary of simple non-linear basis transformation and derived closed forms for the predictive mean in this setting. Finally, we demonstrated the merit of our approach on synthetic and real data.

One main issue left unresolved is the effect of training sample size on the domain of our CNR estimator, as we noticed in simulations the presence of invalid test set predictions. Thus, a possible future direction is a methodology development for specifying more general and fewer constraints that will define a larger domain. Another important issue is the choice of dictionary and bins that can affect model expressiveness and accuracy. All these are left for further investigation.

¹<https://archive.ics.uci.edu/ml/datasets/Individual+household+electric+power+consumption#>

REFERENCES

- [1] L. Wasserman, *All of nonparametric statistics*. Springer Science & Business Media, 2006.
- [2] L. Wasserman, *All of statistics: a concise course in statistical inference*. Springer Science & Business Media, 2013.
- [3] R. Koenker and G. Bassett Jr, “Regression quantiles,” *Econometrica: journal of the Econometric Society*, pp. 33–50, 1978.
- [4] N. Meinshausen, “Quantile regression forests,” *Journal of Machine Learning Research*, vol. 7, no. Jun, pp. 983–999, 2006.
- [5] P. W. Goldberg, C. K. Williams, and C. M. Bishop, “Regression with input-dependent noise: A gaussian process treatment,” *Advances in neural information processing systems*, vol. 10, pp. 493–499, 1997.
- [6] C. M. Bishop, “Mixture density networks,” 1994.
- [7] D. A. Nix and A. S. Weigend, “Learning local error bars for nonlinear regression,” in *Advances in neural information processing systems*, pp. 489–496, 1995.
- [8] T. Heskes, “Practical confidence and prediction intervals,” in *Advances in neural information processing systems*, pp. 176–182, 1997.
- [9] G. Papadopoulos, P. J. Edwards, and A. F. Murray, “Confidence estimation methods for neural networks: A practical comparison,” *IEEE transactions on neural networks*, vol. 12, no. 6, pp. 1278–1287, 2001.
- [10] H. Liu, J. Lafferty, and L. Wasserman, “The nonparanormal: Semiparametric estimation of high dimensional undirected graphs,” *Journal of Machine Learning Research*, vol. 10, no. Oct, pp. 2295–2328, 2009.
- [11] R. B. Nelsen, *An introduction to copulas*. Springer Science & Business Media, 2007.
- [12] C. A. Klaassen, J. A. Wellner, *et al.*, “Efficient estimation in the bivariate normal copula model: normal margins are least favourable,” *Bernoulli*, vol. 3, no. 1, pp. 55–77, 1997.
- [13] M. Davy and A. Doucet, “Copulas: a new insight into positive time-frequency distributions,” *IEEE signal processing letters*, vol. 10, no. 7, pp. 215–218, 2003.
- [14] S. G. Iyengar, P. K. Varshney, and T. Damarla, “A parametric copula-based framework for hypothesis testing using heterogeneous data,” *IEEE Transactions on Signal Processing*, vol. 59, no. 5, pp. 2308–2319, 2011.
- [15] Y. Woodbridge, G. Elidan, and A. Wiesel, “Signal detection in complex structured para normal noise,” *IEEE Transactions on Signal Processing*, vol. 65, no. 9, pp. 2306–2316, 2017.
- [16] E. G. Tabak and C. V. Turner, “A family of nonparametric density estimation algorithms,” *Communications on Pure and Applied Mathematics*, vol. 66, no. 2, pp. 145–164, 2013.
- [17] I. Kobyzev, S. Prince, and M. A. Brubaker, “Normalizing flows: Introduction and ideas,” *arXiv preprint arXiv:1908.09257*, 2019.
- [18] D. J. Rezende and S. Mohamed, “Variational inference with normalizing flows,” *arXiv preprint arXiv:1505.05770*, 2015.
- [19] E. G. Tabak, E. Vanden-Eijnden, *et al.*, “Density estimation by dual ascent of the log-likelihood,” *Communications in Mathematical Sciences*, vol. 8, no. 1, pp. 217–233, 2010.
- [20] L. Dinh, J. Sohl-Dickstein, and S. Bengio, “Density estimation using real nvp,” *arXiv preprint arXiv:1605.08803*, 2016.
- [21] S. M. Ross, *Introduction to probability models*. Academic press, 2014.
- [22] S. M. Kay, *Fundamentals of statistical signal processing*. Prentice Hall PTR, 1993.
- [23] S. Boyd, N. Parikh, E. Chu, B. Peleato, J. Eckstein, *et al.*, “Distributed optimization and statistical learning via the alternating direction method of multipliers,” *Foundations and Trends® in Machine learning*, vol. 3, no. 1, pp. 1–122, 2011.
- [24] S. Balakrishnan, M. J. Wainwright, B. Yu, *et al.*, “Statistical guarantees for the em algorithm: From population to sample-based analysis,” *The Annals of Statistics*, vol. 45, no. 1, pp. 77–120, 2017.

SUPPLEMENTAL: CONVEX NONPARANORMAL
REGRESSION

Supplemental material includes the proof of lemma 4 and ADMM derivation.

Proof of lemma 4 We obtain the result by computing the expectation in each segment of the real line, partitioned by I . The CNR density function $p_\theta(y|\mathbf{x})$ in each segment is:

$$\begin{cases} \frac{\alpha_0}{\sqrt{2\pi}} e^{-\frac{1}{2}(\mu+\alpha_0(y-p_0))^2} & y \leq p_0 \\ \frac{\alpha_{j+1}}{\sqrt{2\pi}} e^{-\frac{1}{2}(\mu+\Delta_j+\alpha_{j+1}(y-p_j))^2} & y \in (p_j, p_{j+1}], 0 \leq j \leq L-1 \\ \frac{\alpha_{L+1}}{\sqrt{2\pi}} e^{-\frac{1}{2}(\mu+\Delta_L+\alpha_{L+1}(y-p_L))^2} & y > p_L \end{cases}$$

Considering the integral over each segment, it can be verified that:

$$\int_{-\infty}^{p_0} yp_\theta(y|\mathbf{x})dy = -\frac{e^{-\frac{1}{2}\mu^2}}{\sqrt{2\pi}\alpha_0} + \left(p_0 - \frac{\mu}{\alpha_0}\right) \Phi(\mu),$$

$$\begin{aligned} \int_{p_L}^{\infty} yp_\theta(y|\mathbf{x})dy &= \\ \frac{e^{-\frac{1}{2}(\mu+\Delta_L)^2}}{\sqrt{2\pi}\alpha_{L+1}} + \left(p_L - \frac{\mu+\Delta_L}{\alpha_{L+1}}\right) (1 - \Phi(\mu+\Delta_L)), \end{aligned}$$

and for the inner segments, $j = 1, \dots, L-1$:

$$\begin{aligned} \int_{p_j}^{p_{j+1}} yp_\theta(y|\mathbf{x})dy &= \frac{e^{-\frac{1}{2}(\mu+\Delta_j)^2} - e^{-\frac{1}{2}(\mu+\Delta_{j+1})^2}}{\sqrt{2\pi}\alpha_{j+1}} \\ &+ \left(p_j - \frac{\mu+\Delta_j}{\alpha_{j+1}}\right) (\Phi(\mu+\Delta_{j+1}) - \Phi(\mu+\Delta_j)). \end{aligned}$$

The required result is obtained by summing up all these terms.

ADMM derivation We first derive a matrix form expression for the likelihood $\sum_i g_\theta^2(y_i; \mathbf{x}_i) - 2\log(g'_\theta(y_i; \mathbf{x}_i))$. Define:

$$\mathbf{H} = \begin{bmatrix} 1 & h_0(y_1) & \dots & h_{L+1}(y_1) \\ \vdots & \vdots & \ddots & \vdots \\ 1 & h_0(y_n) & \dots & h_{L+1}(y_n) \end{bmatrix}, \mathbf{H}' = \begin{bmatrix} 0 & h'_0(y_1) & \dots & h'_{L+1}(y_1) \\ \vdots & \vdots & \ddots & \vdots \\ 0 & h'_0(y_n) & \dots & h'_{L+1}(y_n) \end{bmatrix}.$$

Denote by \mathbf{h}_i and \mathbf{h}'_i the i 'th row of \mathbf{H} and \mathbf{H}' , respectively. Then $g_\theta(y_i; \mathbf{x}_i) = \mathbf{h}_i^T(\mathbf{A}\mathbf{x}_i + \mathbf{b})$ and $g'_\theta(y_i; \mathbf{x}_i) = \mathbf{h}'_i^T(\mathbf{A}\mathbf{x}_i + \mathbf{b})$. Thus, the likelihood can be written as:

$$\sum_i (\mathbf{h}_i^T(\mathbf{A}\mathbf{x}_i + \mathbf{b}))^2 - 2\log(\mathbf{h}'_i^T(\mathbf{A}\mathbf{x}_i + \mathbf{b})).$$

Denote the row-wise vectorized form of \mathbf{A} by \mathbf{a} , such that:

$$\mathbf{a} = [\mathbf{A}_{1:}, \dots, \mathbf{A}_{(L+3):}] = [A_{1,1}, \dots, A_{1,k}, \dots, A_{L+3,1}, \dots, A_{L+3,k}],$$

where $\mathbf{A}_{i:}$ is the i 'th row of \mathbf{A} . We now convert the terms $\mathbf{h}_i^T(\mathbf{A}\mathbf{x}_i + \mathbf{b})$ and $\mathbf{h}'_i^T(\mathbf{A}\mathbf{x}_i + \mathbf{b})$ into a vector forms. It holds that: $\mathbf{h}_i^T(\mathbf{A}\mathbf{x}_i + \mathbf{b}) = \sum_{\ell=1}^{L+3} [\mathbf{h}_i]_\ell (\mathbf{x}_i^T \mathbf{A}_{\ell:} + b_\ell)$, which is equal to $(\mathbf{h}_i^T \otimes \mathbf{x}_i^T) \mathbf{a} + \mathbf{h}_i^T \mathbf{b} = [\mathbf{h}_i^T \otimes \mathbf{x}_i^T \quad \mathbf{h}_i^T] \mathbf{w}$, where $\mathbf{w} = [\mathbf{a}; \mathbf{b}]$. Similarly,

$$\mathbf{h}'_i^T(\mathbf{A}\mathbf{x}_i + \mathbf{b}) = [\mathbf{h}'_i^T \otimes \mathbf{x}_i^T \quad \mathbf{h}'_i^T] \mathbf{w}.$$

Using the notation $\mathbf{p}_i^T = [\mathbf{h}_i^T \otimes \mathbf{x}_i^T \quad \mathbf{h}_i^T]$ and $\mathbf{q}_i^T = [\mathbf{h}'_i^T \otimes \mathbf{x}_i^T \quad \mathbf{h}'_i^T]$, the likelihood can now be written as:

$$\mathbf{w}^T \left(\sum_i \mathbf{p}_i \mathbf{p}_i^T \right) \mathbf{w} - 2 \sum_i \log(\mathbf{q}_i^T \mathbf{w}),$$

which is also equivalent to:

$$\mathbf{w}^T \left(\sum_i \mathbf{p}_i \mathbf{p}_i^T \right) \mathbf{w} - 2 \sum_i \log(z_i), \quad s.t. \quad \mathbf{z} = \mathbf{Q}\mathbf{w},$$

where $\mathbf{Q} = \begin{bmatrix} \mathbf{q}_1^T \\ \vdots \\ \mathbf{q}_n^T \end{bmatrix}$. The ADMM objective now becomes:

$$\mathbf{w}^T \left(\sum_i \mathbf{p}_i \mathbf{p}_i^T \right) \mathbf{w} - 2 \sum_i \log(z_i) + \mathbf{y}^T(\mathbf{Q}\mathbf{w} - \mathbf{z}) + \frac{\rho}{2} \|\mathbf{Q}\mathbf{w} - \mathbf{z}\|_2^2.$$

We now derive the alternating minimization steps. First, with respect to \mathbf{w} the objective is quadratic. Ignoring all terms free of \mathbf{w} , the objective is:

$$\begin{aligned} \mathbf{w}^T \left(\sum_i \mathbf{p}_i \mathbf{p}_i^T \right) \mathbf{w} + \mathbf{y}^T \mathbf{Q}\mathbf{w} + \frac{\rho}{2} \mathbf{w}^T \mathbf{Q}^T \mathbf{Q} \mathbf{w} - \rho \mathbf{z}^T \mathbf{Q}\mathbf{w} = \\ \mathbf{w}^T \left(\sum_i \mathbf{p}_i \mathbf{p}_i^T + \frac{\rho}{2} \mathbf{Q}^T \mathbf{Q} \right) \mathbf{w} + (\mathbf{y}^T \mathbf{Q} - \rho \mathbf{z}^T \mathbf{Q}) \mathbf{w}, \end{aligned}$$

whose minimizer is given by:

$$\mathbf{w}_{min} = -\frac{1}{2} \left(\sum_i \mathbf{p}_i \mathbf{p}_i^T + \frac{\rho}{2} \mathbf{Q}^T \mathbf{Q} \right)^{-1} \mathbf{Q}^T (\mathbf{y} - \rho \mathbf{z}).$$

Next, ignoring all terms free of \mathbf{w} the objective becomes:

$$\mathcal{L} = -2 \sum_i \log(z_i) - \mathbf{y}^T \mathbf{z} + \frac{\rho}{2} \mathbf{z}^T \mathbf{z} - \rho \mathbf{w}^T \mathbf{Q}^T \mathbf{z}.$$

We then have:

$$\begin{aligned} \frac{\partial \mathcal{L}}{\partial z_\ell} = -\frac{2}{z_\ell} - y_\ell + \rho z_\ell - \rho \mathbf{q}_\ell^T \mathbf{w} = 0 \implies \\ \rho z_\ell^2 - z_\ell (\rho \mathbf{q}_\ell^T \mathbf{w} + y_\ell) - 2 = 0. \end{aligned}$$

There are two possible solutions to this equation:

$$\frac{\rho \mathbf{q}_\ell^T \mathbf{w} + y_\ell \pm \sqrt{(\rho \mathbf{q}_\ell^T \mathbf{w} + y_\ell)^2 + 8\rho}}{2\rho}.$$

Since $\rho > 0$, the only positive solution is

$$z_\ell^* = \frac{\rho \mathbf{q}_\ell^T \mathbf{w} + y_\ell + \sqrt{(\rho \mathbf{q}_\ell^T \mathbf{w} + y_\ell)^2 + 8\rho}}{2\rho}.$$

Together with the dual update, each ADMM iteration consists of three step as described in Algorithm 1 in the main text.