

Anisotropic gapping of topological Weyl rings in the charge-density-wave superconductor In_xTaSe_2

Yupeng Li,^{1,*} Yi Wu,^{1,*} Chenchao Xu,^{1,*} Ningning Liu,² Jiang Ma,¹ Baijiang Lv,¹ Gang Yao,² Yan Liu,¹ Hua Bai,¹ Xiaohui Yang,¹ Lei Qiao,¹ Miaocong Li,¹ Linjun Li,³ Hui Xing,² Yaobo Huang,⁴ Junzhang Ma,⁵ Ming Shi,⁵ Chao Cao,^{6,†} Yang Liu,^{1,‡} Canhua Liu,^{2,7} Jinfeng Jia,^{2,7} and Zhu-An Xu^{1,7,§}

¹*Zhejiang Province Key Laboratory of Quantum Technology and Device,
Department of Physics, Zhejiang University, Hangzhou 310027, China*

²*Key Laboratory of Artificial Structures and Quantum Control (Ministry of Education),
Department of Physics and Astronomy,*

Shanghai Jiao Tong University, Shanghai 200240, China

³*State Key Laboratory of Modern Optical Instrumentation,
College of Optical Science and Engineering,
Zhejiang University, Hangzhou 310027, China*

⁴*Shanghai Institute of Applied Physics, CAS, Shanghai, 201204, China*

⁵*Paul Scherrer Institute, Swiss Light Source, CH-5232 Villigen PSI, Switzerland*

⁶*Department of Physics, Hangzhou Normal University, Hangzhou 310036, China*

⁷*Collaborative Innovation Centre of Advanced Microstructures,
Nanjing University, Nanjing 210093, China*

(Dated: April 8, 2020)

Abstract

Topological materials and topological phases have recently become a hot topic in condensed matter physics. In this work, we report a topological nodal-line semimetal In_xTaSe_2 , in the presence of both charge density wave (CDW) and superconductivity. In the $x = 0.58$ samples, the $2 \times \sqrt{3}$ commensurate CDW (CCDW) and the 2×2 CCDW are observed below 116 K and 77 K, respectively. Consistent with theoretical calculations, the spin-orbital coupling gives rise to two two-fold-degenerate nodal rings (Weyl rings) connected by drumhead surface states, confirmed by angle-resolved photoemission spectroscopy. Our results suggest that the 2×2 CCDW ordering gaps out one Weyl ring in accordance with the CDW band folding, while the other Weyl ring remains gapless with intact surface states. In addition, superconductivity emerges at 0.91 K, with the upper critical field deviating from the s-wave behavior at low temperature, implying possibly unconventional superconductivity. Therefore, In_xTaSe_2 represents an interesting material system to study the interplay between CDW, nontrivial band topology and superconductivity.

* Equal contributions

† ccao@hznu.edu.cn

‡ yangliuphys@zju.edu.cn

§ zhuan@zju.edu.cn

Since topological nodal-line semimetal (TNLSM) was theoretically proposed in 2011¹, experimental verification of theoretically predicted TNLSMs has been achieved, such as PbTaSe₂¹, ZrSiS³, PtSn₄⁴, etc. In TNLSMs, band crossing forms a closed loop (nodal line) in the Brillouin zone, which is protected by certain symmetry, such as mirror reflection symmetry, space inversion symmetry, time-reversal symmetry⁵, etc. The nodal line can be fully gapped or gapped into nodal points (Dirac points⁶ or Weyl points^{7–10}) if the protecting symmetry is broken, resulting in fascinating properties such as one-dimensional (1D) Fermi arc⁹, negative magnetoresistance^{7,11–13}, etc. While TNLSMs could exhibit drumhead surface states^{14,15}, anomalous quantum oscillations^{16,17} and so on, they could also host topological superconductivity^{18,19} and three-dimensional quantum Hall effect (3D QHE)²⁰. The TNLSM PbTaSe₂¹ is a promising candidate for topological superconductors (TSCs) because not only the fully gapped superconductivity is confirmed^{21–23}, but also the zero-energy Majorana bound states are detected in the vortices¹⁸. In addition, drumhead surface states, which are nontrivial surface states connected by bulk nodal lines^{1,14,15}, may give rise to 3D QHE when the magnetic field is parallel to the nodal lines²⁰.

Charge density wave (CDW), being a ubiquitous ordered state in many condensed matter systems, typically develops in low-dimensional systems and minimizes the energy by opening up energy gaps near Fermi level²⁴. While it is traditionally believed to compete with superconductivity^{25,26} in many layered structure systems (such as cuprates²⁷, transition-metal chalcogenides²⁸), they coexist and are very likely intimately connected. CDW is also theoretically proposed to induce novel topological states. For example, in a Weyl semimetal, axionic quasi-particle can be excited when the Weyl nodes are fully gapped by CDW, and the axion field preserves the dissipationless transport of Weyl fermion²⁹, including chiral anomaly. This axionic-CDW is well identified in Weyl semimetal (TaSe₄)₂I³⁰. Moreover, CDW is also an important ingredient for realizing 3D QHE, which is first observed in a topological material ZrTe₅ when a CDW gap is induced in the magnetic field direction³¹. Therefore, TNLSMs with CDW states are worth searching for to detect fantastic topological phases.

In this work, we synthesize a TNLSM In_xTaSe₂ hosting both CDW ordering and superconductivity. Our density functional theory (DFT) calculations demonstrate that InTaSe₂ exhibits two separate nodal rings (Weyl rings) in the k_x - k_y plane, similar to InNbS₂³² and TlTaSe₂¹⁴. The compound In_xTaSe₂ with $x = 0.58$ exhibits a $2 \times \sqrt{3}$ commensurate CDW

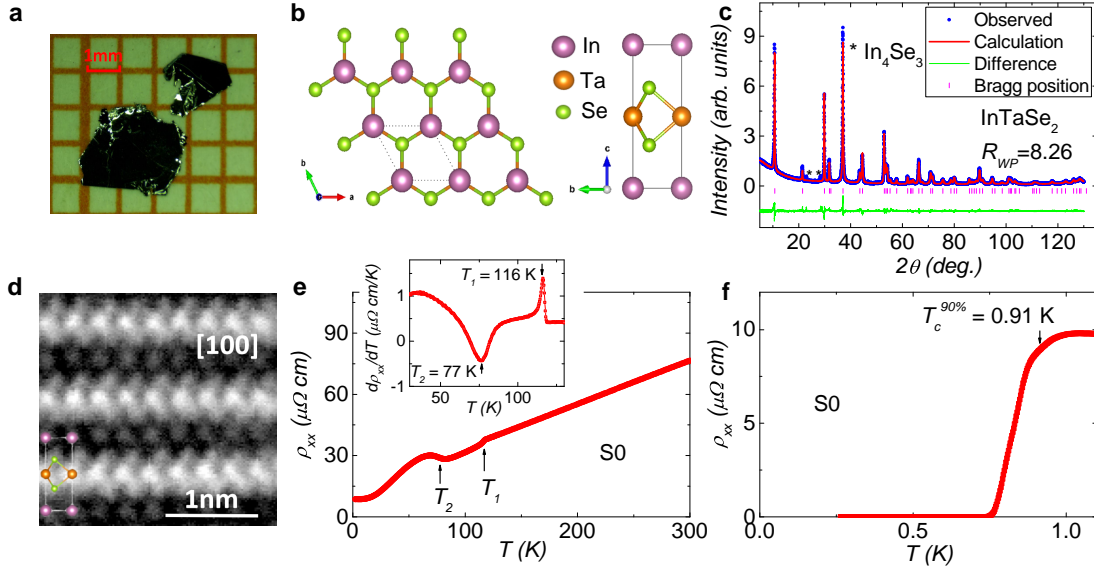


FIG. 1. **Characterization of $\text{In}_{0.58}\text{TaSe}_2$.** **a**, The optical photograph of $x = 0.58$ compounds. **b**, Top view and side view of the crystalline structure of InTaSe_2 . **c**, Good Rietveld refinement of powder XRD data for polycrystalline InTaSe_2 . **d**, A HRTEM image of the $\text{In}_{0.58}\text{TaSe}_2$ single crystal along the $[100]$ projection confirms this crystal structure. **e**, The resistivity of $\text{In}_{0.58}\text{TaSe}_2$ shows two CDW transitions, and $T_1 = 116$ K and $T_2 = 77$ K are obtained by the differential resistivity in the inset. **f**, The superconducting transition emerges at 0.91 K.

(CCDW) state below 116 K accompanied by the resistance anomaly and the specific-heat jump. With decreasing temperature, a 2×2 CCDW state with an upturn of resistivity below approximately 77 K is detected by scanning tunneling microscopy (STM), transport measurements and angle-resolved photoemission spectroscopy (ARPES) measurements. Our data indicate that the outer Weyl ring could be anisotropically gapped out due to the 2×2 CCDW state, while the inner Weyl ring remains gapless with associated surface states, consistent with the DFT calculations. Furthermore, the superconducting transition emerges at 0.91 K in $\text{In}_{0.58}\text{TaSe}_2$, implying it is a potential candidate for TSCs.

Sample characterizations

The compound In_xTaSe_2 is synthesized with the hexagonal structure $P\bar{6}m2$ (space group no.187), as shown in Fig. 1a. From the side view of the crystal structure in Fig. 1b, the noncentrosymmetric structure of In_xTaSe_2 shows adjacent TaSe_2 layers are intercalated

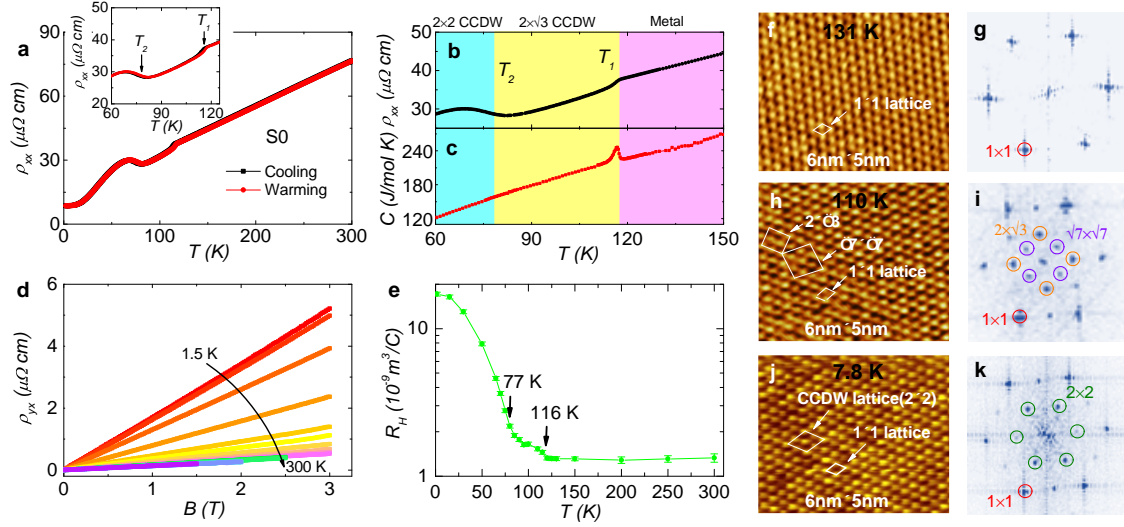


FIG. 2. **CDW states of $\text{In}_{0.58}\text{TaSe}_2$.** **a**, ρ_{xx} of $\text{In}_{0.58}\text{TaSe}_2$ for temperature warming and cooling at zero magnetic field is measured, and the inset is the enlarged view. Enlarged parts of ρ_{xx} (**b**) and specific heat (**c**) in $\text{In}_{0.58}\text{TaSe}_2$ are plotted from 60 to 150 K with a 2×2 CCDW state, a $2 \times \sqrt{3}$ CCDW state and a metal state. A distinct jump exists at ~ 116 K in the specific heat at zero magnetic field. **d**, Magnetic-field dependence of ρ_{yx} at different temperatures. **e**, Hall coefficient vs temperature increases much faster below 120 K. **f, h, j**, STM images ($V = -500$ mV, $I = 100$ pA; $V = -500$ mV, $I = 100$ pA; and $V = 600$ mV, $I = 100$ pA) of the $\text{In}_{0.58}\text{TaSe}_2$ surface at 131 K, 110 K and 7.8 K are plotted, respectively, and their FFT images are **g, i** and **k**, respectively. The pattern marked by red circle is 1×1 lattice of $\text{In}_{0.58}\text{TaSe}_2$. The orange and purple circles represent the $2 \times \sqrt{3}$ and $\sqrt{7} \times \sqrt{7}$ CCDW pattern in **i**, respectively. Green circles are the 2×2 CCDW pattern in **k**.

with an In layer, and Ta atoms align with In atoms in In_xTaSe_2 , like the structure of TlTaSe_2 ¹⁴ and InNbS_2 ³². In contrast, the Se atoms are aligned with Pb atoms in PbTaSe_2 ²¹. This structure is clearly identified by the Rietveld refinement of powder XRD data for polycrystalline InTaSe_2 in Fig. 1c, which has a reliable factor $R_{wp} = 8.26\%$. The refined structural parameters are $a = b = 3.4605$ Å and $c = 8.3231$ Å. From the EDS data in Supplementary Fig. S1, the chemical composition $\text{In}:\text{Ta}:\text{Se} = 0.58:1:2.04$, and a number of samples grown by the vapor transport method are obtained with $x \sim 0.6$, as shown in table I of Supplementary Information. Moreover, a HRTEM image in Fig. 1d confirms this structure in a $\text{In}_{0.58}\text{TaSe}_2$ single crystal sample. We do not find any sign of mixed phase

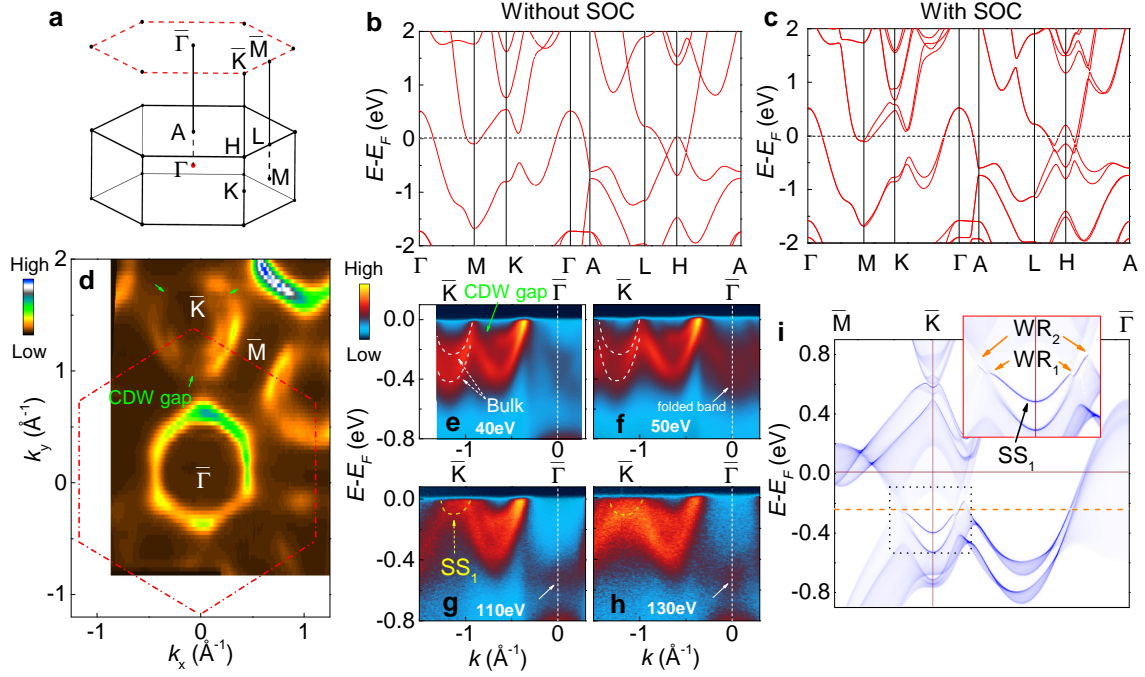


FIG. 3. **Band structures of $\text{In}_{0.58}\text{TaSe}_2$.** **a**, First Brillouin zone of InTaSe_2 and the projection of the (001) surface Brillouin zone. **b,c**, The calculated band structures of InTaSe_2 are displayed without SOC and with SOC. The Dirac-type nodal ring forms around H point in **b**, and SOC splits the Dirac-type nodal rings into two Weyl rings in **c**. **d**, ARPES Fermi surface contour is measured with 65-eV photons, and the CDW gap shows up as suppression of spectral intensity in the Fermi surface, marked by green arrows. **e,f,g,h**, ARPES energy-momentum cut along $\bar{M}-\bar{K}-\bar{\Gamma}$ line at four representative photon energies. Surface state SS_1 could be observed near the Fermi level at 110 eV and 130 eV. The In 5p bulk band near \bar{K} point is marked by white dash line, and the CDW band gap exists along $\bar{K}-\bar{\Gamma}$ while the CDW folded band at $\bar{\Gamma}$ is also marked by the white arrow. **i**, Compared with ARPES spectra, calculated (001) band structures along $\bar{M}-\bar{K}-\bar{\Gamma}$ reveals that the actual Fermi level (orange dashed line) seems to be lower by ~ 0.25 eV compared to DFT calculations of InTaSe_2 . Except from the hole doping, the experimental band structure is consistent with the calculation. The inset is the enlarged view of the dotted rectangular, highlighting the SS_1 .

in both XRD (see Supplementary Fig. S1) and HRTEM data, indicating that the indium atoms are probably distributed uniformly within the intercalated layer. In Fig. 1e, resistivity

measurements show two interesting CDW-like transitions in $\text{In}_{0.58}\text{TaSe}_2$ at $T_1 = 116$ K and $T_2 = 77$ K, which is acquired by the differential resistivity in the inset of Fig. 1e, and the further verification of CDW states will be given in the following subsection. Intriguingly, a superconducting transition at 0.91 K (90% of normal state resistivity) is observed in this topological semimetal, as shown in Fig. 1f.

Signature of CDW states

We now present the study of the CDW transitions in our samples. In Fig. 2a, the resistivity of $\text{In}_{0.58}\text{TaSe}_2$ exhibits two transitions below 120 K. The inset of Fig. 2a shows a very weak hysteresis at T_1 and the hysteresis is absent at T_2 between temperature warming and cooling measurements. According to the temperature warming data, there is a decrease in resistivity at T_1 of 116 K and an upturn at T_2 of 77 K. The transition at T_1 characterized by a λ -like jump is also observed in the specific heat shown in Fig. 2c. The similar transitions are revealed in 2H-TaSe₂, where an incommensurate CDW (ICCDW) state emerges at approximately 121 K, and a CCDW transition appears at approximately 90 K accompanied by a slight kink on resistivity^{33,34}. Therefore, the transition features in $\text{In}_{0.58}\text{TaSe}_2$ are CDW-like transitions but a little different from 2H-TaSe₂. From the positive Hall resistivity of $\text{In}_{0.58}\text{TaSe}_2$ at various temperatures in Fig. 2d, the hole-type charge carrier is dominant in this system. The Hall coefficient R_H of $\text{In}_{0.58}\text{TaSe}_2$ begins to increase below T_1 and then increases much faster below T_2 in Fig. 2e, suggesting opening of the CDW gap.

Subsequently, STM measurements are performed to detect the CDW states of $\text{In}_{0.58}\text{TaSe}_2$ with atomic resolution topographs and their fast Fourier transforms (FFTs) at different temperatures, as shown in Fig. 2f-k. In Fig. 2f, a good morphology feature is obtained at 131 K with a clear 1×1 atomic arrangement of this compound. This arrangement is marked by a red circle in Fig. 2g, the FFT of Fig. 2f. The wave vector of the red circle is $\vec{Q}_0 = 4\pi/\sqrt{3}a$, where a is the lattice constant. At 110 K, there are two types of CDW states in Fig. 2h, which represent a $2 \times \sqrt{3}$ (orange circles) and a $\sqrt{7} \times \sqrt{7}$ (purple circles) CCDW pattern marked in Fig. 2i according to further analysis. The $2 \times \sqrt{3}$ CCDW state is likely more intrinsic, because it can be transformed to the $\sqrt{7} \times \sqrt{7}$ pattern in some domains where the diagonal position signals of $2 \times \sqrt{3}$ CCDW lattices become weaker³⁵. The similar CDW state is also observed in the Li-doped 2H-TaSe₂³⁶. When the temperature is lowered to 7.8 K, a 2×2 CCDW superlattice develops in the $k_x - k_y$ plane in Fig. 2j, whose FFT

pattern in Fig. 2k exhibits this CCDW pattern (green circles) with a wave vector $(0.5, 0, 0)^{37}$. These CDW states could not be well explained by Fermi surface nesting, as illustrated in Supplementary Fig. S2, where no distinct CDW-type peak is observed in the calculated imaginary part of susceptibility. Thus the CDW mechanism of this compound needs further investigations^{38,39}.

DFT calculations and ARPES measurements

The calculated bulk band structures of InTaSe₂ without and with spin-orbital coupling (SOC) are shown in Fig. 3b and Fig. 3c, respectively. In Fig. 3b, a hole pocket and an electron pocket are formed at H point by Ta-5d orbitals and In-5p orbitals, respectively. Subsequently, the hybridization of these two bands results in the band inversion and a Dirac-like nodal ring in the $k_z = \pi$ plane. The similar band structures at H point are also observed in PbTaSe₂¹. When SOC is included in Fig. 3c, this Dirac-like nodal ring will split into two two-fold-degenerate nodal rings, which are also named Weyl rings, hosting a Berry phase of π for each Weyl ring^{14,15,32}. These rings are protected against band gap opening by the mirror symmetry¹.

Furthermore, the ARPES measurements are implemented to probe the aforementioned band structures in In_{0.58}TaSe₂. Fig. 3d displays ARPES spectral intensity in the $k_x - k_y$ plane at the photon energy of 65 eV and the measured temperature is 20 K. A hole pocket (from Ta 5d bands) and two electron pockets (from In 5p bands) are observed near $\bar{\Gamma}$ and \bar{K} , respectively. Band structures along $\bar{M} - \bar{K} - \bar{\Gamma}$ taken at some representative photon energies are summarized in Fig. 3e-h (more systematic ARPES data under different photon energies are presented in Supplementary Fig. S5). Compared with experimental bands in Fig. 3e-h, the calculated fermi energy is a little higher by approximately 0.25 eV in Fig. 3i because In_{0.58}TaSe₂ can be viewed as the hole-doped InTaSe₂. The other experimental band characteristics are almost consistent with calculated ones after shifting the Fermi energy to approximately -0.25 eV (the orange dash line). Specifically, in Fig. 3g and 3h, a band with bottom at ~ -0.1 eV (yellow dashed line) can be observed in the 110 eV and 130 eV data, seemingly in agreement with the calculated position of the surface state SS₁, i.e., the drumhead surface state connecting the bulk Weyl ring (WR₁, Fig. 3i). According to DFT calculations in the absence of CDW order, two sets of WRs can be expected due to two sets of spin-orbit split bulk bands (Fig. 3c), and these bulk bands are indeed observed

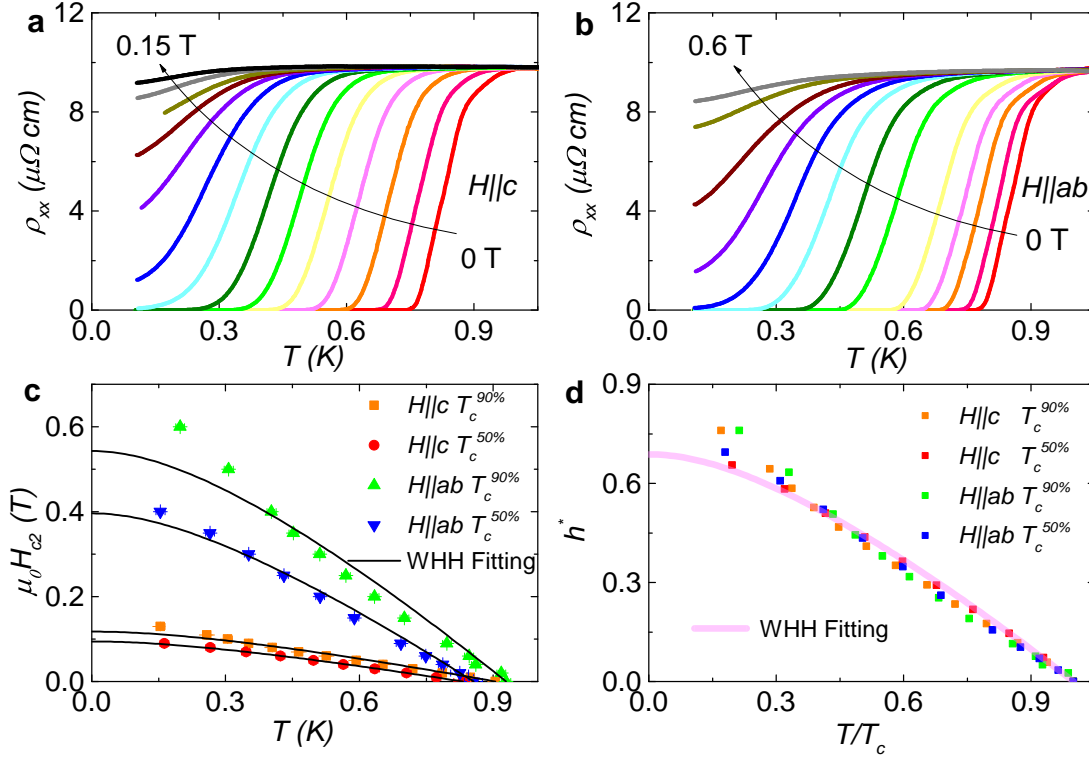


FIG. 4. **Superconductivity of $\text{In}_{0.58}\text{TaSe}_2$.** **a,b**, The superconducting transitions are measured under different magnetic fields when H is perpendicular and parallel to ab plane of $\text{In}_{0.58}\text{TaSe}_2$, respectively. **c**, The upper critical fields are plotted as a function of temperature, and the WHH formula is used to fit H_{c2} data. The superconducting transition temperature (T_c) is extracted at 90% and 50% of the normal-state resistivity. **d**, Normalized upper critical field as a function of temperature T/T_c is plotted for $T_c^{90\%}$ and $T_c^{50\%}$ at $H||c$ and $H||ab$, and the WHH model is used to fit the data.

experimentally (white dashed lines in Fig. 3e and 3f). The assignment of bulk and surface states is made through detailed photon-energy dependent study and careful comparison with DFT calculations, as shown in Supplementary Fig. S5. Without the CDW order, WR_2 could also give rise to nontrivial surface states (see Supplementary Fig. S4), which is buried within the bulk band and hence mixes strongly with it. Upon entering the CDW phase, the CDW band folding occurs and gives rise to CDW band gaps in characteristic energy-momentum positions (see Supplementary Fig. S3 for a detailed schematic for CDW band folding). The CDW band folding can be best seen near the $\bar{\Gamma}$ point, where the original band at \bar{M} point is

folded due to 2×2 CDW order. The CDW gap is also manifested by the suppressed spectral intensity near WR_2 (see green arrow in Fig. 3d and 3e), in accord with the 2×2 CDW order (see Supplementary Fig. S3). This gap can be further supported by the temperature-dependent ARPES measurements shown in Supplementary Fig. S6. Due to the observed large CDW gap (~ 100 meV), the outer Weyl ring appears to be gapped out anisotropically, as shown in Fig. 3d and 3e. However, the inner Weyl ring is far away from the gap region and therefore probably remains gapless with the SS_1 intact. Since the CDW mostly involves the in-plane atomic movements, which likely preserves the mirror symmetry with respect to the Ta plane, the inner Weyl ring and associated SS can be robust against CDW order¹. Our results therefore demonstrate that under the influence of CDW, the topological nodal rings can be significantly modified and even gapped out anisotropically in the momentum space, in compliance with the CDW order.

Superconductivity

As shown in Fig. 1f, superconductivity is observed in $In_{0.58}TaSe_2$ at $T_c = 0.91$ K. Fig. 4a and 4b show the superconducting transitions at various magnetic fields (H) with $H \parallel c$ plane and $H \parallel ab$ plane, respectively. Fantastically, superconductivity is more robust with increasing H for $H \parallel ab$ plane whether T_c is extracted by 90% or 50% drop of normal resistivity in Fig. 4c. These upper critical fields H_{c2} as a function of temperature in Fig. 4c can be well fitted by the s-wave superconductivity (Werthammer-Helfand-Hohenberg (WHH) model⁴⁰), and $H_{c2}(0) \approx 0.7T_c dH_{c2}/dT|_{T=T_c}$. From these fittings, the extrapolated zero-temperature H_{c2} are estimated as $H_{c2}^{H \parallel c}(T_c^{90\%}) = 0.1176$ T and $H_{c2}^{H \parallel ab}(T_c^{90\%}) = 0.5428$ T, both of which are nearly two orders of magnitude larger than 2H-TaSe₂⁴¹. It is interesting that the intercalation of In atom layer into the 2H-TaSe₂ results in such enhanced H_{c2} . Moreover, the anisotropy factor $H_{c2}^{H \parallel ab}/H_{c2}^{H \parallel c} = 4.6$ in the sample S0 is larger than that (≈ 3) in 2H-TaSe₂⁴¹, and this large anisotropic behavior is also observed in other samples S1 and S2 (see Fig. S7 and S8 of Supplementary Information). It is a common feature for such layered structure compounds to host anisotropic superconductivity^{41,42} or even quasi-2D nature of superconductivity⁴³. In addition, a universal function $h^*(t)$ can be used to describe all the H_{c2} data well in Fig. 4d, where $h^*(t) = (H_{c2}/T_c)/|dH_{c2}/dT|_{T_c}$ and $t = T/T_c$ ⁴⁰, and $h^*(0)$ should be equal to ~ 0.7 (~ 0.8) for s-wave superconductor⁴⁰ (p-wave superconductor⁴⁴). The large deviations of H_{c2} from the WHH fitting at low temperatures and $h^*(0)$ close to ~ 0.8 can be observed

in Fig. 4d, and similar behaviors are also discovered in PbTaSe_2 ⁴⁵, $\text{Cu}_x\text{Bi}_2\text{Se}_3$ ⁴⁶, YPtBi ⁴⁷, RPdBi ⁴⁸, UTe_2 ⁴⁹ and so on, which suggests the possible unconventional superconductivity or spin-triplet superconductivity in $\text{In}_{0.58}\text{TaSe}_2$.

Discussions

By combining magneto-transport, STM and ARPES measurements, and the DFT calculations, the coexistence of CDW, nodal-line topological states and superconductivity can be confirmed in In_xTaSe_2 . While the interplay between nontrivial band topology and superconductivity is currently attracting tremendous research interest, the influence from CDW ordering is much less studied experimentally, despite considerable theoretical interests²⁹. At high temperature, where the system has not entered the superconducting state, the $2 \times \sqrt{3}$ CCDW and the 2×2 CCDW are detected by STM below 116 K and 77 K, respectively. The comparison between ARPES and DFT data shows the existence of Weyl rings and drumhead surface states, confirming the topological nature of its electronic structure. The CDW ordering could cause pronounced anisotropic gapping of the Weyl rings in the momentum space. Such an anisotropically gapped nodal-ring semimetal is a direct manifestation of the interplay between electronic topology and CDW order. This type of CDW-related topological state offers a new platform to search for fantastic topological states, such as 3D QHE^{20,31}, axionic quasi-particle^{29,30}, etc.

Below ~ 0.9 K, $\text{In}_{0.58}\text{TaSe}_2$ enters the superconducting state and our upper critical field measurements exhibit obvious deviation from the WHH fitting at low temperature, which suggests possibly unconventional superconductivity. Is such superconducting behavior linked to the topological nodal-line states, or is it intrinsically a TSC? These questions remain to be answered in the future. Another important question is the possible role of CDW in the superconducting state, and how it could compete or coexist with the superconductivity. It is prospective that the large and anisotropic CDW gap could have a profound effect on the (possibly topological) superconductivity in the system.

Methods

Sample preparation. The polycrystalline InTaSe_2 was prepared by the solid-state reaction. Firstly, the stoichiometric mixture of In (Alfa Aesar 99.95%), Ta (Alfa Aesar 99.95%) and Se (Alfa Aesar 99.95%) was sealed in a quartz ampoule and then heated to 1123 K for

2 days. Secondly, the resultant was reground and pressed into a pellet, which was then jacketed by an evacuated ampoule and the polycrystalline sample was obtained after heating the ampoule at 1123 K for 2 days. The $\text{In}_{0.58}\text{TaSe}_2$ single crystals were synthesized by a vapor transport method. The polycrystalline InTaSe_2 was sealed in an evacuated ampoule with a length of 16 cm using iodine/ InBr_3 as a transport agent (5 mg/cm³). Several platelike single crystals were grown in a two-zone furnace for three weeks with the powder end at 1123 K and the cooler end at 1023 K. The samples grown by the transport method have nearly the similar $x \sim 0.6$.

Measurements. The structure and composition ratio of samples were analyzed by x-ray diffraction and an energy-dispersive x-ray spectroscopy (EDS), respectively. High-resolution transmission electron microscope (HRTEM) measurement were employed at room temperature with an aberration-corrected FEI-Titan G2 80-200 ChemiSTEM. The longitudinal resistivity and Hall resistivity were measured using a standard six-probe technique on an Oxford-15T cryostat. The specific heat was measured for single crystals $\text{In}_{0.58}\text{TaSe}_2$ on a physical properties measurement system (PPMS). STM measurements were conducted in a unisoku-USM1000 STM system. High-resolution ARPES measurements were carried out on the SIS-HRPES beamline at the Swiss Light Source (SLS), Paul Scherrer Institute (Switzerland), and the Dreamline at Shanghai Synchrotron Radiation Facility. The samples were cleaved under ultrahigh vacuum and measured at low temperatures. The typical energy and momentum resolution is ~ 15 meV and $\sim 0.01 \text{ \AA}^{-1}$.

Band calculations. The DFT calculations were performed using the generalized gradient approximation (GGA) method under the Perdew-Burke-Ernzerhoff (PBE) parameterization. The band structure results were also checked by modified Becke-Johnson (mBJ) method⁵⁰. A Γ -centred $18 \times 18 \times 6$ Monkhorst-Pack k -point mesh was applied in the calculations. During the whole calculation, the lattice constants and the atomic coordinates were from the XRD Rietveld refinements. The surface states were calculated using the surface Green's function⁵¹.

Data availability

The data that support the findings of this study are available from the corresponding author upon reasonable request.

Acknowledgments

We thank Lu Li, Guang Bian, Kunliang Bu, Youting Song for insightful discussions. This work was supported by the National Key R&D Program of the China (Grant No. 2016YFA0300402, 2014CB648400 and 2016YFA0300203), the National Science Foundation of China (Grant Nos. 11774305 and 11274006) and the Fundamental Research Funds for the Central Universities of China.

Author contributions

Y.P.Li synthesized single crystals and performed the transport measurements with J.Ma. G.Yao, N.N.Liu, C.H.Liu and J.F.Jia carried out the STM measurements. Y.Wu, Y.Liu, J.Z.Ma, M. Shi and Y. B. Huang performed the ARPES measurements. C.C.Xu and C.Cao did the DFT calculations. Y. Liu helped do samples using a focused-ion-beam system to observe a atomic phase by HRTEM. B.Hua, X.H.Yang, L.Qiao and M.C.Li helped grow the samples. B.J.Lv and H.Xing performed the transport measurement at extremely low temperature. Y.P.Li, Y. Liu and Z.A.Xu wrote the manuscript. All the authors contributed to the discussion of results and improvement of the manuscript.

Additional information

Competing interests: The authors declare no competing interests.

-
- [1] Burkov, A. A., Hook, M. D. & Balents, L. Topological nodal semimetals. *Phys. Rev. B* **84**, 235126 (2011).
 - [2] Bian, G. *et al.* Topological nodal-line fermions in spin-orbit metal PbTaSe₂. *Nat. Commun.* **7**, 10556 (2016).
 - [3] Schoop, L. M. *et al.* Dirac cone protected by non-symmorphic symmetry and three-dimensional Dirac line node in ZrSiS. *Nat. Commun.* **7**, 11696 (2016).
 - [4] Wu, Y. *et al.* Dirac node arcs in PtSn₄. *Nat. Phys.* **88**, 667–671 (2016).
 - [5] Fang, C., Weng, H., Dai, X. & Fang, Z. Topological nodal line semimetals. *Chin. Phys. B* **25**, 117106 (2016).
 - [6] Carter, J.-M., Shankar, V. V., Zeb, M. A. & Kee, H.-Y. Semimetal and Topological Insulator

- in Perovskite Iridates. *Phys. Rev. B* **85**, 115105 (2012).
- [7] Weng, H., Fang, C., Fang, Z., Bernevig, B. A. & Dai, X. Weyl semimetal phase in noncentrosymmetric transition-metal monophosphides. *Phys. Rev. X* **5**, 011029 (2015).
 - [8] Lv, B. Q. *et al.* Experimental discovery of Weyl semimetal TaAs. *Phys. Rev. X* **5**, 031013 (2015).
 - [9] Xu, S.-Y. *et al.* Discovery of a Weyl fermion semimetal and topological Fermi arcs. *Science* **349**, 613–617 (2015).
 - [10] Wang, Z. *et al.* Helicity-protected ultrahigh mobility Weyl fermions in NbP. *Phys. Rev. B* **93**, 121112 (2016).
 - [11] Son, D. T. & Spivak, B. Z. Chiral anomaly and classical negative magnetoresistance of Weyl metals. *Phys. Rev. B* **88**, 104412 (2013).
 - [12] Xiong, J. *et al.* Evidence for the chiral anomaly in the Dirac semimetal Na₃Bi. *Science* **350**, 413–416 (2015).
 - [13] Li, Y. *et al.* Negative magnetoresistance in Weyl semimetals NbAs and NbP: Intrinsic chiral anomaly and extrinsic effects. *Front. Phys.* **12**, 127205 (2017).
 - [14] Bian, G. *et al.* Drumhead surface states and topological nodal-line fermions in TlTaSe₂. *Phys. Rev. B* **93**, 121113 (2016).
 - [15] Chan, Y.-H., Chiu, C.-K., Chou, M. Y. & Schnyder, A. P. Ca₃P₂ and other topological semimetals with line nodes and drumhead surface states. *Phys. Rev. B* **93**, 205132 (2016).
 - [16] Li, C. *et al.* Rules for phase shifts of quantum oscillations in topological nodal-line semimetals. *Phys. Rev. Lett.* **120**, 146602 (2018).
 - [17] Yang, H., Moessner, R. & Lim, L.-K. Quantum oscillations in nodal line systems. *Phys. Rev. B* **97**, 165118 (2018).
 - [18] Guan, S.-Y. *et al.* Superconducting topological surface states in the noncentrosymmetric bulk superconductor PbTaSe₂. *Sci. Adv.* **2**, e1600894 (2016).
 - [19] Li, Y. & Xu, Z.-A. Exploring topological superconductivity in topological materials. *Adv. Quantum Technol.* 1800112 (2019).
 - [20] Molina, R. A. & González, J. Surface and 3D quantum Hall effects from engineering of exceptional points in nodal-line semimetals. *Phys. Rev. Lett.* **120**, 146601 (2018).
 - [21] Ali, M. N., Gibson, Q. D., Klimczuk, T. & Cava, R. J. Noncentrosymmetric superconductor with a bulk three-dimensional Dirac cone gapped by strong spin-orbit coupling. *Phys. Rev. B*

- 89**, 020505 (2014).
- [22] Wang, M. X. *et al.* Nodeless superconducting gaps in noncentrosymmetric superconductor PbTaSe₂ with topological bulk nodal lines. *Phys. Rev. B* **93**, 020503 (2016).
 - [23] Pang, G. M. *et al.* Nodeless superconductivity in noncentrosymmetric PbTaSe₂ single crystals. *Phys. Rev. B* **93**, 060506(R) (2016).
 - [24] Grüner, G. The dynamics of charge-density waves. *Rev. Mod. Phys.* **60**, 1129–1181 (1988).
 - [25] Morosan, E. *et al.* Superconductivity in Cu_xTiSe₂. *Nat. Phys.* **2**, 544–550 (2006).
 - [26] Chang, J. *et al.* Direct observation of competition between superconductivity and charge density wave order in YBa₂Cu₃O_{6.67}. *Nat. Phys.* **8**, 871–876 (2012).
 - [27] Howald, C., Eisaki, H., Kaneko, N. & Kapitulnik, A. Coexistence of periodic modulation of quasiparticle states and superconductivity in Bi₂Sr₂CaCu₂O_{8+δ}. *Proc. Natl. Acad. Sci. U.S.A* **100**, 9705–9709 (2003).
 - [28] Kiss, T. *et al.* Charge-order-maximized momentum-dependent superconductivity. *Nat. Phys.* **3**, 720–725 (2007).
 - [29] Wang, Z. & Zhang, S.-C. Chiral anomaly, charge density waves, and axion strings from Weyl semimetals. *Phys. Rev. B* **87**, 161107 (2013).
 - [30] Gooth, J. *et al.* Axionic charge-density wave in the Weyl semimetal (TaSe₄)₂I. *Nature* **575**, 315–319 (2019).
 - [31] Tang, F. *et al.* Three-dimensional quantum Hall effect and metal-insulator transition in ZrTe₅. *Nature* **569**, 537–541 (2019).
 - [32] Du, Y. P. *et al.* Emergence of topological nodal lines and type-II Weyl nodes in the strong spin-orbit coupling system InNbX₂ (X=S,Se). *Phys. Rev. B* **96**, 235152 (2017).
 - [33] Harper, J. M. E., Geballe, T. H. & DiSalvo, F. J. Thermal properties of layered transition-metal dichalcogenides at charge-density-wave transitions. *Phys. Rev. B* **15**, 2943–2951 (1977).
 - [34] Li, L. *et al.* Superconducting order from disorder in 2H-TaSe_{2-x}S_x. *npj Quantum Mater.* **2**, 11 (2017).
 - [35] The detail CDW transiion will be discussed in another work .
 - [36] Hall, J. *et al.* Environmental control of charge density wave order in monolayer 2H-TaSe₂. *ACS Nano* **13**, 10210–10220 (2019).
 - [37] Soumyanarayanan, A. *et al.* Quantum phase transition from triangular to stripe charge order in NbSe₂. *Proc. Natl. Acad. Sci. U.S.A* **110**, 1623–1627 (2013).

- [38] Rossnagel, K. On the origin of charge-density waves in select layered transition-metal dichalcogenides. *J. Phys.: Condens. Matter* **23**, 213001 (2011).
- [39] Johannes, M. D. & Mazin, I. I. Fermi surface nesting and the origin of charge density waves in metals. *Phys. Rev. B* **77**, 165135 (2008).
- [40] Werthamer, N. R., Helfand, E. & Hohenberg, P. C. Temperature and purity dependence of the superconducting critical field, H_{c2} . III. electron spin and spin-orbit effects. *Phys. Rev.* **147**, 295–302 (1966).
- [41] Yokota, K.-I., Kurata, G., Matsui, T. & Fukuyama, H. Superconductivity in the quasi-two-dimensional conductor 2H-TaSe₂. *Physica B* **284-288**, 551–552 (2000).
- [42] Bai, H. *et al.* Superconductivity in tantalum self-intercalated 4Ha-Ta_{1.03}Se₂. *J. Phys.: Condens. Matter* **30**, 095703 (2018).
- [43] Bisri, S. Z., Shimizu, S., Nakano, M. & Iwasa, Y. Endeavor of iontronics: From fundamentals to applications of Ion-controlled electronics. *Adv. Mater.* **29**, 1607054 (2017).
- [44] Scharnberg, K. & Klemm, R. A. p-wave superconductors in magnetic fields. *Phys. Rev. B* **22**, 5233–5244 (1980).
- [45] Zhang, C.-L. *et al.* Superconducting properties in single crystals of the topological nodal semimetal PbTaSe₂. *Phys. Rev. B* **93**, 054520 (2016).
- [46] Bay, T. V. *et al.* Superconductivity in the Doped Topological Insulator Cu_xBi₂Se₃ under High Pressure. *Phys. Rev. Lett.* **108**, 057001 (2012).
- [47] Bay, T. V., Naka, T., Huang, Y. K. & de Visser, A. Superconductivity in noncentrosymmetric YPtBi under pressure. *Phys. Rev. B* **86**, 064515 (2012).
- [48] Nakajima, Y. *et al.* Topological RPdBi half-Heusler semimetals: A new family of noncentrosymmetric magnetic superconductors. *Sci. Adv.* **1**, e1500242 (2015).
- [49] Ran, S. *et al.* Nearly ferromagnetic spin-triplet superconductivity. *Science* **365**, 684–687 (2019).
- [50] Tran, F. & Blaha, P. Accurate band gaps of semiconductors and insulators with a semilocal exchange-correlation potential. *Phys. Rev. Lett.* **102**, 226401 (2009).
- [51] Lopez Sancho, M. P., Lopez Sancho, J. M., Sancho, J. M. L. & Rubio, J. Highly convergent schemes for the calculation of bulk and surface Green functions. *J. Phys. F: Met. Phys.* **15**, 851–858 (1985).

Supplementary Materials

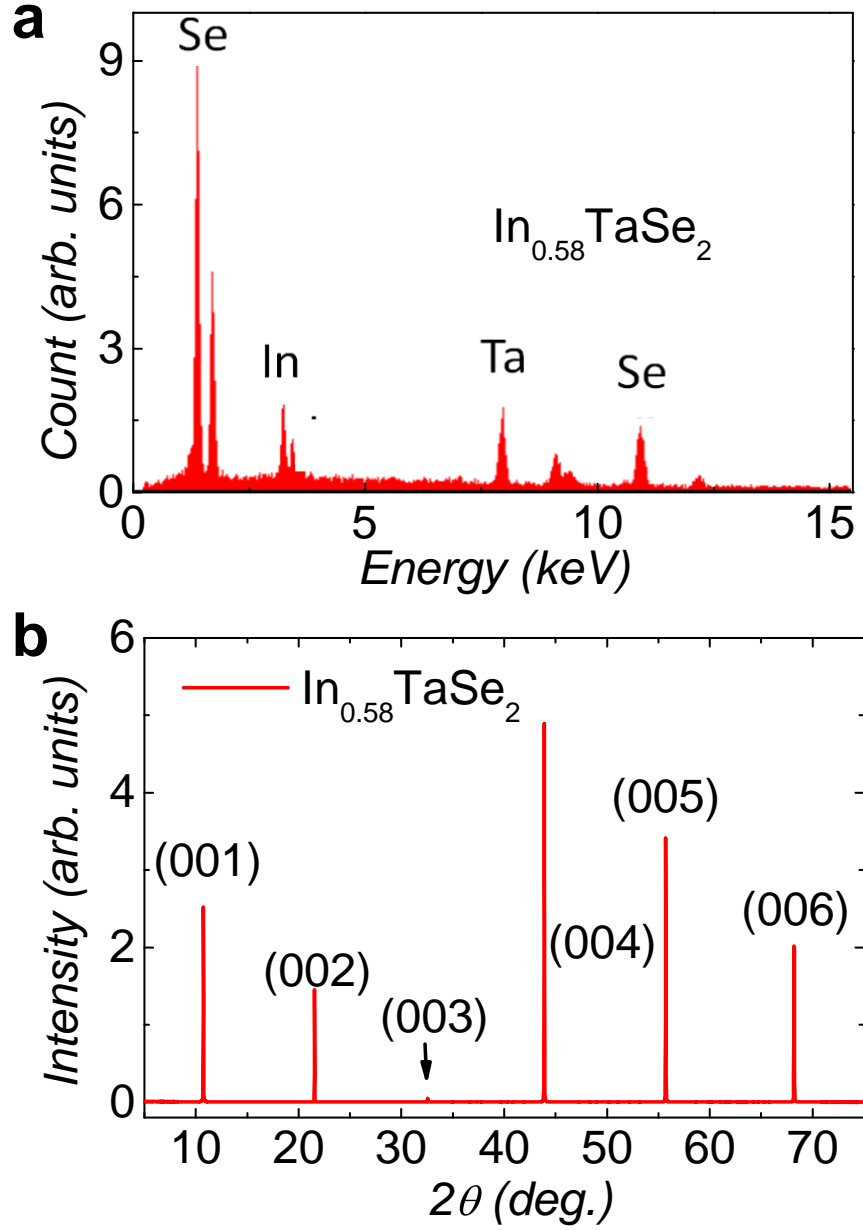


FIG.S 1. **EDS and XRD data of $\text{In}_{0.58}\text{TaSe}_2$.** **a**, The EDS spectrum of In_xTaSe_2 (S0 sample) and resultant chemical composition $\text{In}:\text{Ta}:\text{Se} = 0.58:1:2.06$. **b**, The single crystal XRD pattern for the (001) facet of $\text{In}_{0.58}\text{TaSe}_2$ (S0 sample).

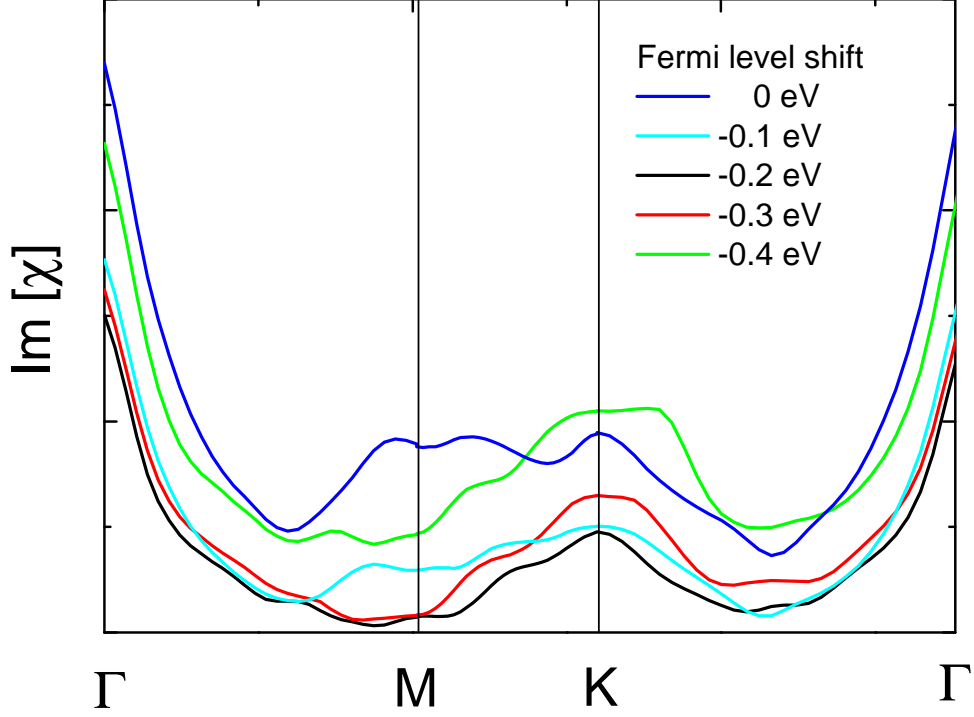


FIG.S 2. The imaginary parts of susceptibility $\lim_{\omega \rightarrow 0} \text{Im}[\chi_0(\omega, \mathbf{q})]/\omega$ of InTaSe_2 calculated with different Fermi energy shifts. These imaginary parts reflect the Fermi surface nesting. At the 0 eV shift values (blue line), a very weak peak emerging at around M , which should correspond to the 2×2 CDW wave vector observed experimentally. We also note that the imaginary part of susceptibility is also highly sensitive to the Fermi level shift, and hence the indium content x . Therefore, other mechanisms could also be relevant for the CDW formation.

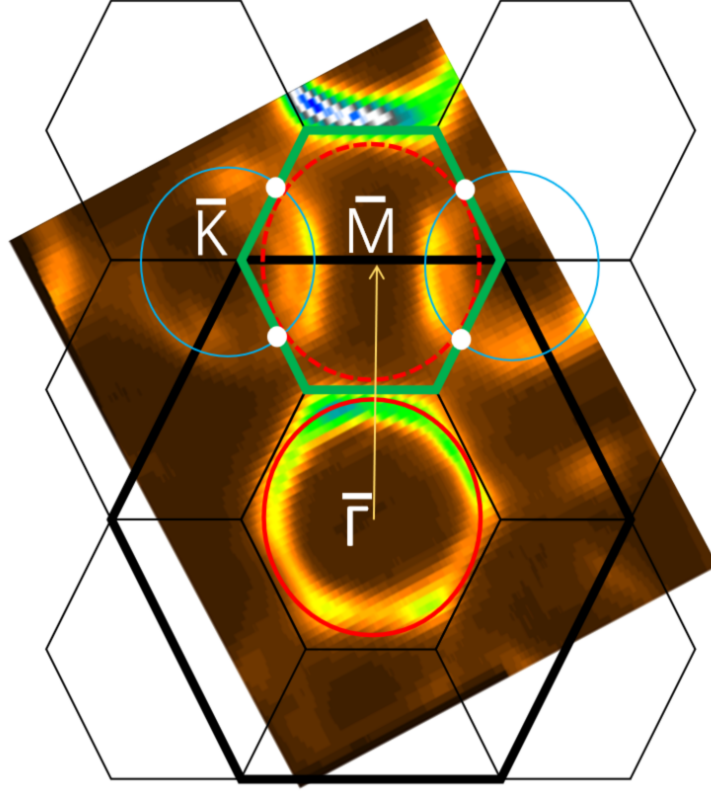


FIG.S 3. **A schematic diagram showing the possible mechanism of anisotropic CDW gap opening in In_xTaSe_2 .** The thin and thick black hexagons are the Brillouin zones for 1×1 and 2×2 superlattices, respectively. The red and blue ellipses represent the hole pocket and electron pockets, respectively. The dashed red ellipse is the CDW folded replica of the original bulk hole pocket at $\bar{\Gamma}$ point (red ellipse). The CDW ordering vector is represented by the orange arrow. The white dots highlight the crossing points of the main bands and the (weak) CDW folded bands, where the CDW gaps are observed experimentally.

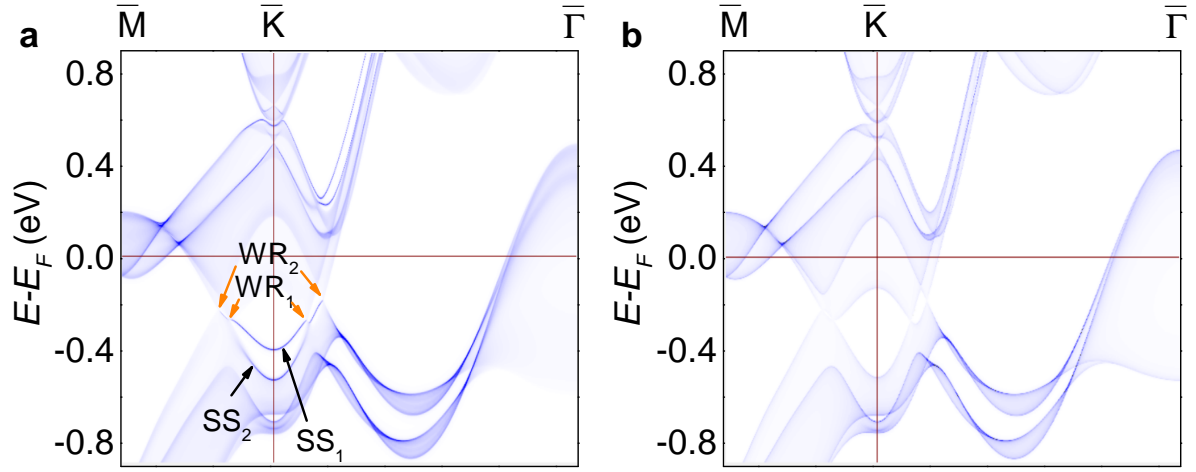


FIG.S 4. **Surface states in InTaSe₂ from the DFT calculations.** **a**, The band structures are projected on the (001) facet. **b**, Only bulk states. Compared with the bulk bands only in **b**, the surface states are marked by SS_1 and SS_2 in **a**. SS_2 is merged into the bulk continuum and therefore is difficult to identify experimentally.

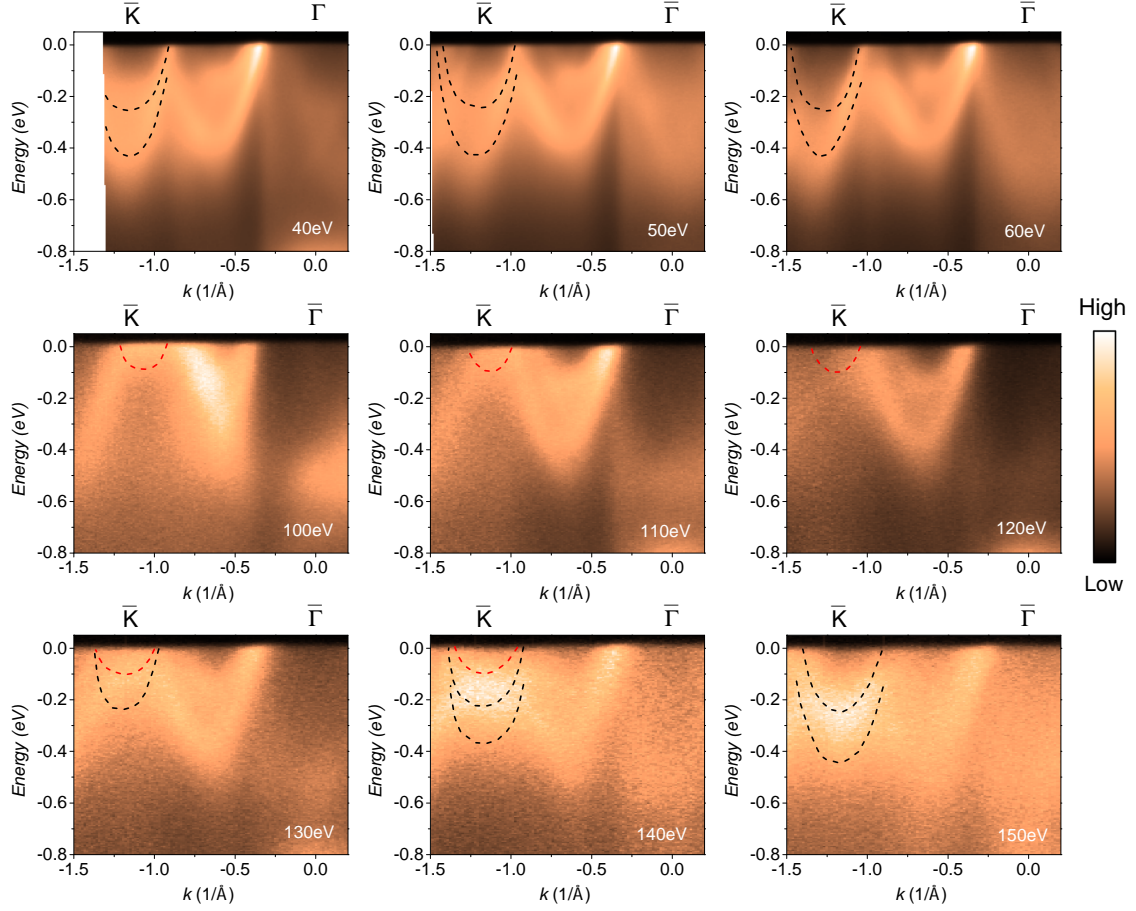


FIG.S 5. **Large-range photon energy dependent ARPES data.** The black dashed lines indicate In 5p bulk bands, which do not show large variation with the photon energy likely due to weak interlayer coupling, similar to the observations in PbTaSe_2 ¹. The red dashed line near the Fermi level indicates the possible surface state SS_1 , which could only be observed in a small photon energy window from 100 eV to 140 eV.

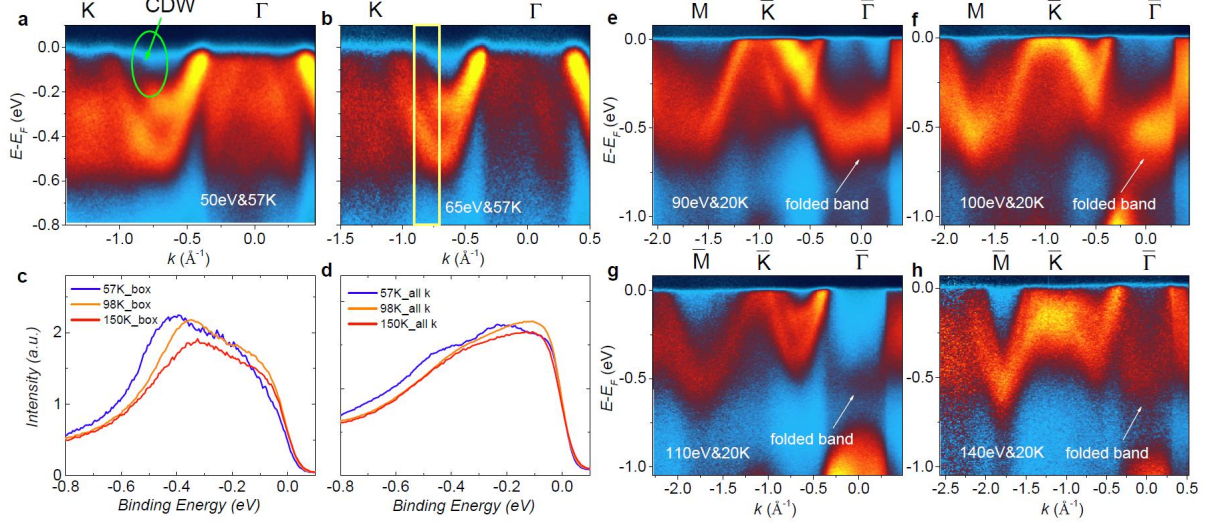


FIG.S 6. **Additional ARPES data for In_xTaSe_2 .** Energy-momentum cuts of another In_xTaSe_2 sample taken with 50 eV (a) and 65 eV photons (b) at 57 K, showing similar gapping of the outer Weyl ring along $\bar{\Gamma} - \bar{K}$ direction as in Fig. 3d. The CDW gap is marked by a green circle. c, Energy distribution curves (EDC) integrated within the yellow box in b show suppression of spectral intensity at E_F at low temperature (i.e., opening of the CDW gap) and simultaneous downward shift of the valence bands. Note that the downward shift seems to be consistent with the reduction of hole carriers at low temperature from Hall measurements shown in Fig. 2e, although its origin is still unclear at the moment. d, Integrated EDCs for all momenta in b, showing similar downward shift of the overall valence bands and not a fully opened gap at the Fermi level (due to dominant contributions from other ungapped FS regions). e,f,g,h, CDW folded bands can be detected at $\bar{\Gamma}$ (white arrows), as a result of 2×2 CDW folding from the main bands at \bar{M} point.

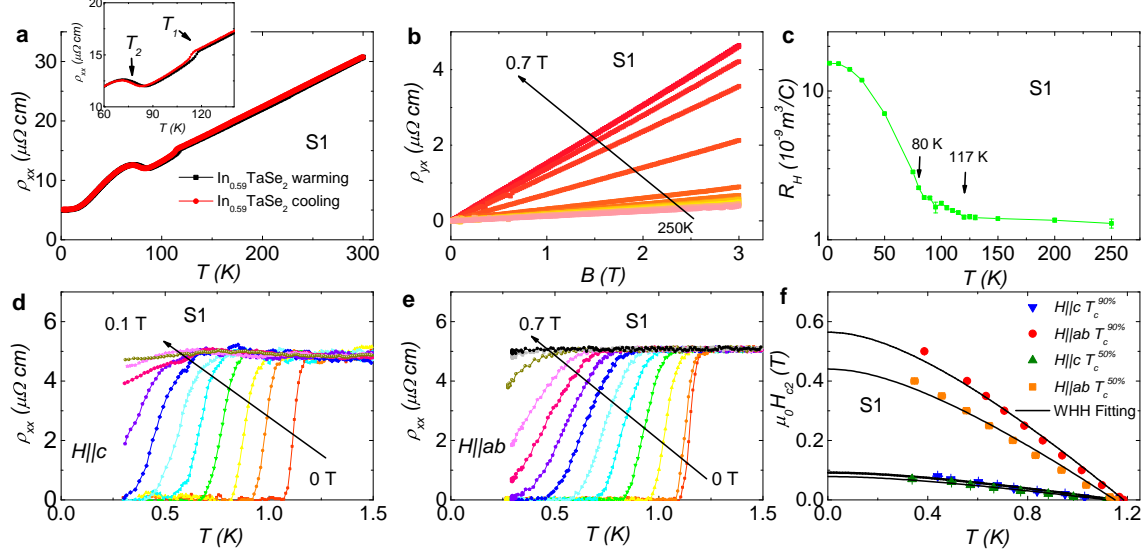


FIG.S 7. **Characterization of the sample S1.** **a**, ρ_{xx} of sample S1 for temperature warming and cooling. The inset is the enlarged view, indicating very weak hysteresis at both CCDW transitions. **b**, Magnetic-field dependent ρ_{yx} at different temperatures. **c**, Hall coefficient increases distinctly below 120 K. **d,e**, The superconducting transitions are obtained under various magnetic fields when $H||c$ and $H||ab$, respectively. **f**, Magnetic-field-dependent $T_c^{90\%}$ and $T_c^{50\%}$ are plotted for $H||ab$ and $H||c$. The upper-critical-fields are fitted by the WHH model, and the H_{c2} at low temperature deviates the fitting, which suggests the possibility of unconventional superconductivity in In_xTaSe_2 .

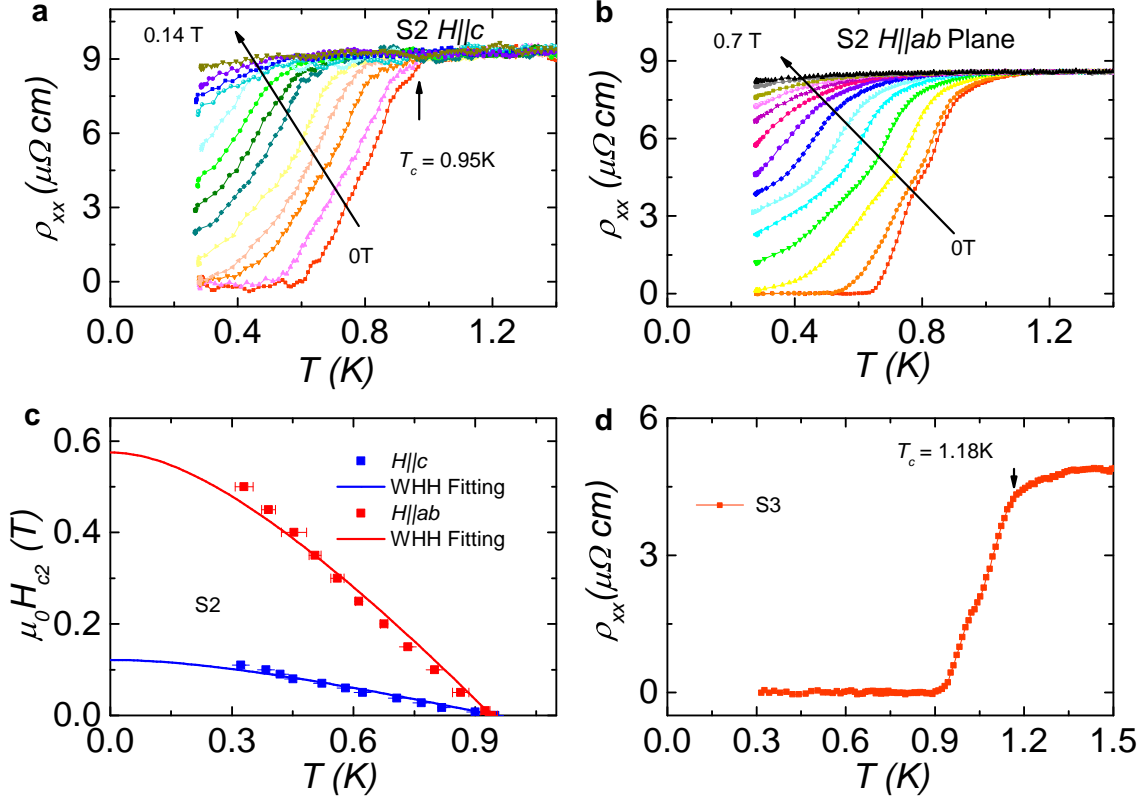


FIG.S 8. **Superconductivity in other In_xTaSe_2 samples with $x \sim 0.6$.** Superconductivity at $H||c$ (a) or $H||ab$ (b) is shown in the sample S2 with $T_c = 0.95\text{ K}$. c, Phase diagram of H_{c2} vs. T for $H||ab$ and $H||c$. The anisotropy factor $H_{c2}^{H||ab}/H_{c2}^{H||c}$ is 4.7 in the sample S2. d, Another sample (S3) also displays the superconducting transition with $T_c = 1.18\text{ K}$. More samples are summarized in the Table.I.

TABLE I. **Summary of several In_xTaSe_2 samples.** These samples grown by chemical vapor transport method almost have the same In content with $x \sim 0.6$, and the transition temperatures T_c , T_1 and T_2 vary slightly. Transport properties shown in the main text are measured on the sample S0.

Sample	x	T_1	T_2	T_c	$H_{c2}^{H\parallel ab}/H_{c2}^{H\parallel c}(0\text{ T}, T_c^{90\%})$
S0	0.58	116 K	77 K	0.91 K	4.6
S1	0.59	117 K	80 K	1.18 K	6.1
S2	0.58	114 K	78 K	0.95 K	4.7
S3	0.57	118 K	83 K	1.18 K	—
S4	0.57	117 K	80 K	1.36 K	—
S5	0.59	116 K	75 K	1.45 K	—
S6	0.59	113 K	76 K	1.45 K	—
S7	0.6	116 K	77 K	0.84 K	—

-
- [1] Bian, G. *et al.* Topological nodal-line fermions in spin-orbit metal PbTaSe₂. *Nat. Commun.* **7**, 10556 (2016).