Optimizing Energetic Light Dark Matter Searches in Dark Matter and Neutrino Experiments

Doojin Kim,^{*a,b*} Pedro A. N. Machado,^{*c*} Jong-Chul Park,^{*d*} and Seodong Shin^{*e,f*}

E-mail: doojin.kim@tamu.edu, pmachado@fnal.gov, jcpark@cnu.ac.kr, sshin@jbnu.ac.kr

ABSTRACT: Neutrino and dark matter experiments with large-volume ($\gtrsim 1$ ton) detectors can provide excellent sensitivity to signals induced by energetic light dark matter coming from the present universe. Taking boosted dark matter as a concrete example of energetic light dark matter, we scrutinize two representative search channels, electron scattering and proton scattering including deep inelastic scattering processes, in the context of elastic and inelastic boosted dark matter, in a completely detector-independent manner. In this work, a dark gauge boson is adopted as the particle to mediate the interactions between the Standard Model particles and boosted dark matter. We find that the signal sensitivity of the two channels highly depends on the (mass-)parameter region to probe, so search strategies and channels should be designed sensibly especially at the earlier stage of experiments. In particular, the contribution from the boosted-dark-matter-initiated deep inelastic scattering can be subleading (important) compared to the quasi-elastic proton scattering, if the mass of the mediator is below (above) $\mathcal{O}(\text{GeV})$. We demonstrate how to practically perform searches and relevant analyses, employing example detectors such as DarkSide-20k, DUNE, Hyper-Kamiokande, and DeepCore, with their respective detector specifications taken into consideration. For other potential detectors we provide a summary table, collecting relevant information, from which similar studies can be fulfilled readily.

^a Mitchell Institute for Fundamental Physics and Astronomy, Department of Physics and Astronomy, Texas A&M University, College Station, TX 77843, USA

^bDepartment of Physics, University of Arizona, Tucson, AZ 85721, USA

^c Theory Department, Fermi National Accelerator Laboratory, P.O. Box 500, Batavia, IL 60510, USA

^dDepartment of Physics, Chungnam National University, Daejeon 34134, Republic of Korea

^eEnrico Fermi Institute, University of Chicago, Chicago, IL 60637, USA

^f Department of Physics, Jeonbuk National University, Jeonju, Jeonbuk 54896, Republic of Korea

Contents

1	Introduction	1				
2	Benchmark Models and Detectors	4				
	2.1 Dark matter models and experimental signatures	4				
	2.2 Benchmark detectors	8				
3	Signal Cross Sections	11				
	3.1 p-scattering vs. DIS	11				
	3.2 <i>e</i> -scattering vs. <i>p</i> -scattering: basic considerations	14				
	3.3 <i>e</i> -scattering vs. <i>p</i> -scattering with realistic effects	18				
4	Example Data Analysis	24				
	4.1 DarkSide-20k vs. DUNE	24				
	4.2 DUNE vs. HK	28				
	4.3 HK vs. DeepCore	30				
5	Conclusions	32				
\mathbf{A}	Cross Section Formulas and Analysis Details					
	A.1 Incoherent scattering	34				
	A.2 Deep inelastic scattering	37				
	A.3 "Short-cut" scheme	37				
в	Information of Detectors	39				

1 Introduction

The dark matter puzzle is a clear motivation for physics beyond the Standard Model (SM). While the evidence for the existence of dark matter is all rooted in its gravitational interaction with ordinary matter, searches via its non-gravitational couplings are actively underway. Of those trials, the strategy of dark matter direct detection has been playing a role of the major driver in searching for relevant signatures. Most of direct detection experiments are designed to observe a recoil of target material (henceforth called primary signature) which is induced by the *elastic* scattering of *non*-relativistic dark matter (see e.g. Ref. [1] for a modern review on dark matter direct detection experiments).

A variation in this search scheme is to look for inelastic scattering signals – which was originally motivated by the DAMA annual modulation signature [2] –, imagining the process that a dark matter particle scatters off to an excited state along with a target recoil whose energy spectrum differs from that in the elastic scattering mentioned above [3].

By construction, the excited state may be de-excited back to the dark matter state as previously expected in [4], potentially leaving visible signals at the detector (henceforth called secondary signature): for example, X-ray photon in neutrinoless double beta decay experiments [5]. One may attempt to observe both primary and secondary signatures, but it is usually challenging for both of them to overcome the relevant detector threshold simultaneously due to inadequate dark matter kinetic energy. Indeed, the rich structure of inelastic dark matter models have endowed themselves with the potential to explain a diverse range of astrophysical phenomena [4, 6–8] and have inspired novel LHC search strategies [9–13].

A myriad of experimental efforts to observe dark matter signals have been devoted under the search schemes discussed above. However, none of them have recorded solid darkmatter-induced signatures yet, so they merely sets stringent bounds on parameter space of associated dark matter models. The null observation motivates alternative approaches. One possible direction to pursue is to look for similar experimental signatures invoked by dark matter relics of different mass scales [14, 15]. Since most of the existing direct search experiments aim at weak-scale dark matter, hence the associated detectors are designed accordingly, new detector material and/or technology are often demanded in order to perform relevant experiments [14, 15]. Alternatively, one may search for any scattering signatures of *relativistically* incoming dark matter, usually having in mind the mass scale of standard thermal dark matter.

A straightforward production mechanism is to obtain relativistic dark matter at particle accelerators, where a certain fraction of initial-state beam energy is transferred to the dark matter. The elusive nature of typical dark matter often requires highly intensified particle beam essentially to increase signal statistics, e.g., fixed target experiments [14– 16]. The larger fraction of literature studied elastic scattering of relativistically produced dark matter, e.g., Refs. [17–21], but the energetic nature of such dark matter essentially allows decent cross section for its "up"-scattering to an excited (or equivalently heavier unstable) state, under the framework of inelastic dark matter. Reference [22] pointed out the potential of detecting both the primary recoil induced by such relativistic dark matter and visible decay product(s) of the excited state and showed that it allows relevant signal searches to suffer from significantly less background contamination, hence inducing recent development in phenomenological investigations [23, 24].

Another class of mechanisms invokes production of energetic (light) dark matter in the present universe. We emphasize that our study here is straightforwardly applicable to several physics scenarios, models, or frameworks involving relativistically produced dark matter, but it is instructive to develop our argument in the context of a concrete example. Such an example is the scenario of boosted dark matter (BDM) [25]. In BDM models, it is assumed that a dark sector containing two dark matter species with a hierarchical mass spectrum [26]. Separate symmetries are usually employed to stabilize the two dark matter species, e.g., $Z_2 \times Z'_2$ or $U(1)' \times U(1)''$. The overall dark matter relic is set by the so-called "assisted freeze-out" mechanism [26]. Suppose that the heavier and the lighter species are denoted by χ_0 and χ_1 , respectively. Typical models hypothesize that χ_0 does not directly interact with SM particles but pair-annihilates into a χ_1 pair which directly couples to SM particles, i.e., the χ_0 relic abundance is determined by "assistance" of χ_1 . As a result, χ_0 usually remains as the dominant relic component, whereas χ_1 becomes subdominant. Under this setup, it is hard to detect relic χ_0 at standard dark matter direct detection experiments due to its tiny coupling strength to SM particles, while it is again hard to detect relic χ_1 due to its small statistics in the current universe.

However, the model setup allows for χ_1 production via pair-annihilation of χ_0 in the galactic halo. The produced light dark matter χ_1 acquires a significant Lorentz boost factor due to the mass gap between χ_0 and χ_1 , which opens a novel physics opportunity, the search for signatures of relativistic dark matter scattering. The signal detection prospect is deeply related to the total χ_1 flux \mathcal{F}_1 [25]:

$$\mathcal{F}_1 = 1.6 \times 10^{-8} \text{cm}^{-2} \text{s}^{-1} \left(\frac{\langle \sigma v \rangle_{0 \to 1}}{5 \times 10^{-26} \text{cm}^3 \text{s}^{-1}} \right) \left(\frac{100 \text{ GeV}}{m_0} \right)^2, \qquad (1.1)$$

where m_0 denotes the mass of χ_0 which consists of most of the dark matter relic in wellmotivated regions of parameter space. The chosen value for $\langle \sigma v \rangle_{0\to 1}$, the velocity-averaged annihilation cross section of χ_0 to χ_1 , corresponds to a correct dark matter thermal relic density of χ_0 , under the assumption that an *s*-wave process dominates the annihilation.

The above relation implies that for χ_0 of weak-scale mass (i.e., ~ 100 GeV), the incoming flux of lighter dark matter χ_1 (near the earth) is as small as $\mathcal{O}(10^{-8} \,\mathrm{cm}^{-2} \mathrm{s}^{-1})$. Thus, large-volume neutrino detectors such as Super-Kamiokande (SK), Hyper-Kamiokande (HK). Deep Underground Neutrino Experiment (DUNE), and IceCube Neutrino Observatory are preferred in the search for experimental signatures induced by χ_1 elastic scattering-off detector material [25, 27–33] or those by χ_1 inelastic scattering (which can be viewed as a combination of the original boosted dark matter scenario and the inelastic dark matter model) [34]. We call the former and the latter scenarios eBDM and iBDM, respectively, as shorthand throughout the rest of this paper. The SK Collaboration has conducted the search for high-energy electron recoil ($\geq 0.1 \text{ GeV}$) induced by χ_1 elastic scattering and reported the first results [35]. On the other hand, it was shown that sub-GeV/GeV-range m_0 can increase the χ_1 flux substantially, while keeping the resultant relic abundance consistent with the current measurement, so that ton-scale dark matter direct detection experiments such as Xenon1T and LUX-ZEPLIN can be sensitive enough to eBDM/iBDM signals [36– 38]. Recently, the COSINE-100 Collaboration has searched for the electron-positron pair in coincidence with the primary electron signal by χ_1 inelastic scattering as a signature of an *i*BDM interaction and reported the first results of direct search for *i*BDM [39]. See also a recent White Paper [40] surveying related physics opportunities in a wide range of large-volume neutrino experiments.

We remark that in terms of recoiling target particles, two channels are considered: an electron target and a proton target. The former is an elementary particle so that predicting a χ_1 scattering cross section with electrons in the detector material is rather straightforward. On the other hand, the latter is a composite object and is typically bound in nuclei, and as a result, the corresponding scattering cross section involves form factors. Moreover, since incident light dark matter χ_1 is relativistic, a deep inelastic scattering (DIS) process may arise. When it comes to *i*BDM, the proton target is often advantageous for χ_1 to "up"-scatter off to a heavier (unstable) dark-sector state [34, 37]. Considering these factors altogether, therefore, it is of great importance to choose a better channel for a given parameter region to explore. This strategical approach is highly motivated, in particular, at the earlier stage of experiments. For example, several sub-kiloton-scale neutrino detectors in Short Baseline Neutrino Program (SBN) [41, 42] and prototypical DUNE (ProtoDUNE) [43, 44] are running or ready to take data within a few months, and physics opportunities in terms of *i*BDM [45] and *e*BDM [46] have been proposed recently.

In light of this situation, we perform a dedicated study to provide useful guidance for boosted dark matter searches in this paper which can be taken as a reference search for energetic light dark matter coming from the universe. In more detail, we first show that the DIS contribution out of an entire proton scattering cross section is negligible, as long as the mass of the particle mediating the interaction between energetic light dark matter χ_1 and SM particles is not much larger than the energy scale inducing a DIS process. Therefore, in many of the well-motivated scenarios, it is sufficient to consider only contributions by genuine proton scattering. We then compare the electron channel and the proton channel through their respective scattering cross sections for both *e*BDM and *i*BDM signals, including realistic factors such as detector energy threshold, cuts, and angular resolution at several benchmark detectors.

To deliver the main ideas efficiently, our paper is organized as follows. In Section 2, we briefly discuss the scenario of boosted dark matter and an example model to describe the interactions between lighter dark matter species χ_1 and SM particles, followed by listing up several benchmark detectors and their key characteristics. We then look into scattering cross sections of an incoming χ_1 with electron and proton targets in Section 3.1, putting a particular emphasis on the proton DIS scattering. Detailed comparison between electron and proton scattering channels for both eBDM and iBDM follows in Sections 3.2 and 3.3 at the theory level and the (semi-)detector level, respectively, while we scan over the mediator mass and the χ_1 mass for a given m_0 . Example phenomenology will be discussed and demonstrated in Section 4, and our concluding remarks will appear in Section 5. For the sake of reference, we provide a couple of appendices. In Appendix A, we provide our derivation for various scattering cross section formulas and some detailed description of our data analysis. A summary of key specifications of detectors other than the benchmark ones is presented in Appendix B.

2 Benchmark Models and Detectors

We begin with setting up benchmark models and detectors with which our detailed analysis will be demonstrated. The method can be straightforwardly extended to other models and detectors, but the case studies that we are performing in this paper will provide a baseline for other applications.

2.1 Dark matter models and experimental signatures

The simplified model under consideration is divided into two parts, the one delineating the production mechanism of boosted dark matter at the universe today and the one describing

the interaction between SM particles and the boosted dark matter. Expected experimental signatures follow once the latter part is defined.

We note that there are several ways to create relativistic (or at least fast-moving) dark matter particles in the universe: for example, two-component dark matter scenario [25, 26, 47, 48], models with a Z_3 symmetry which may induce semi-annihilation processes [49], models involving anti-baryon-numbered dark matter-induced nucleon decays inside the sun [50], scenarios with decaying super-heavy particles [29, 30, 51], or energetic cosmic-ray induced (semi-)relativistic dark matter scenarios [52–54]. One can also think of various places from which boosted dark matter dominantly comes. Examples include the galactic center (GC) [25], the sun [27, 28], and dwarf galaxies [31]. Among those possibilities, we simply choose the two-component dark matter scenario in which the dominant flux of boosted dark matter comes from the GC, as our benchmark model. In this scenario, the boost factor of BDM is a free parameter, determined by the mass gap between the two dark matter species. Thus, we can change the boost factor freely and study/show the resulting phenomenological effect without any model restriction.

As briefly explained in the Introduction, one of the two dark matter species (usually the heavier χ_0) indirectly couples to SM-sector particles via the other dark matter species (usually the lighter χ_1) which directly communicates with SM particles. Assuming that dark matter relic abundance is determined thermally, we see that the χ_0 relic is set with the aid of χ_1 [26]. In more detail, χ_0 is in (indirect) contact with the thermal bath via $\chi_0\chi_0 \to \chi_1\chi_1$ followed by sufficiently large $\chi_1\chi_1 \to \text{SMSM}$, in annihilation models described by an effective operator, e.g.,

$$\mathcal{L} \supset \frac{1}{\Lambda^2} \bar{\chi}_0 \chi_0 \bar{\chi}_1 \chi_1 \,, \tag{2.1}$$

where Λ parameterizes some high-scale physics. The thermally averaged annihilation cross section of $\chi_0\chi_0 \to \chi_1\chi_1$ at the present universe is fixed to be $\sim 10^{-26} \,\mathrm{cm}^3 \,\mathrm{s}^{-1}$ yielding the observed value of dark matter relic abundance, with the assumption that an *s*-wave annihilation dominates $\chi_0\chi_0 \to \chi_1\chi_1$. The calculation procedure to find the χ_1 flux is similar to that for the photon flux via dark matter pair-annihilation, so we write it as follows:

$$\mathcal{F}_{1} = \frac{1}{2} \cdot \frac{1}{4\pi} \int d\Omega \int_{\text{l.o.s.}} ds \langle \sigma v \rangle_{0 \to 1} \left(\frac{\rho(s,\theta)}{m_{0}} \right)^{2}$$

$$\approx 1.6 \times 10^{-8} \,\text{cm}^{-2} \text{s}^{-1} \times \left(\frac{\langle \sigma v \rangle_{0 \to 1}}{5 \times 10^{-26} \,\text{cm}^{3} \text{s}^{-1}} \right) \times \left(\frac{100 \,\text{GeV}}{m_{0}} \right)^{2} ,$$

$$(2.2)$$

where ρ describes the χ_0 density distribution in terms of the line of sight (l.o.s.) *s* and solid angle Ω with θ being the angle between the direction of l.o.s. and the axis connecting the GC and the earth. We essentially reproduce the result in Eq. (1.1) in the second line of the above formula, assuming that the χ_0 is distinguishable from its anti-particle, say $\bar{\chi}_0$, and that the dark matter halo is distributed according to the Navarro-Frenk-White profile [55, 56]. In the other case in which χ_0 and $\bar{\chi}_0$ are indistinguishable, one can simply drop the prefactor 1/2 in the formula. It is noteworthy that the flux formula (2.2) is

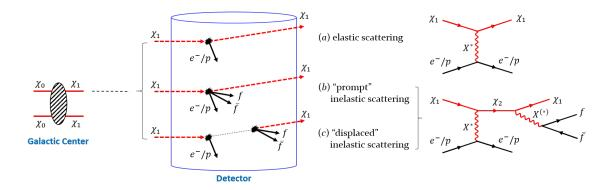


Figure 1. A two-component dark matter scenario, where the boosted χ_1 is dominantly produced at the galactic center, and possible experimental signatures based on the interactions in (2.3) together with relevant Feynman diagrams.

independent of the type of interactions between the dark sector and SM sector as we have not assumed any particular type.

As for the interactions between the dark sector and the SM sector, we adopt a dark gauge boson scenario as our reference model. For a general analysis, we take the framework of inelastic boosted dark matter [34, 37, 45] which includes an additional (unstable) dark sector state χ_2 heavier than χ_1 . We allow both diagonal interaction of χ_1 with target (i.e., *eBDM*) and off-diagonal interaction (i.e., *iBDM*). Minimal ingredients forming the relevant sector of our reference model are χ_1 , χ_2 , and a hidden massive gauge boson X^{μ} . The interaction Lagrangian includes the following operators:

$$\mathcal{L} \supset -\frac{\epsilon}{2} F_{\mu\nu} X^{\mu\nu} + g_{11} \bar{\chi}_1 \gamma^{\mu} \chi_1 X_{\mu} + g_{12} \bar{\chi}_2 \gamma^{\mu} \chi_1 X_{\mu} + \text{h.c.}, \qquad (2.3)$$

where the first term describes the kinetic mixing between $U(1)_{EM}$ and $U(1)_X$ [57–65], that is, field strength tensors for the ordinary photon and a hidden gauge boson $F_{\mu\nu}$ and $X_{\mu\nu}$ are mixed by parameter ϵ . The diagonal and off-diagonal gauge interactions are parameterized by the couplings g_{11} and g_{12} . The example realization of such interactions (in particular, flavor-changing currents) in a model construction was discussed in Refs. [3, 37].¹ Of course, one can alternatively consider Higgs portal type [71–75] or dipole type [37] interactions in replacement of X^{μ} and other types of dark sector particles such as scalars and vectors. However, the analysis method here still goes through even in those alternative scenarios.

Given the interactions in (2.3), three classes of experimental signatures can arise as shown in Figure 1.

- Scenario (a) depicts nothing but an ordinary elastic scattering process of χ_1 involving an electron or proton recoil. See also the Feynman diagram next to it.
- Scenario (b) sketches a scattering signature where the secondary process (i.e., the decay of χ_2 to χ_1 and $f\bar{f}$) happens "promptly" so that a fermion pair $f\bar{f}$ from the

¹One can also apply the idea that χ_1 and χ_2 transform under different representations of a dark gauge group with a mass mixing, inspired from Refs. [66–70]

decay of the dark gauge boson comes out of the primary vertex, within detector vertex resolution. See also the Feynman diagram next to it.

• On the other hand, in scenario (c), either X or χ_2 is relatively long-lived so that a pair of time-correlated primary and secondary vertices appear displaced, while the same Feynman diagram as for scenario (b) is relevant.

Obviously, the first one is relevant to eBDM, whereas the other two are iBDM-induced. Here we denote the decay products of X by generic fermion f, but in the detection level some clarification is needed. In particular, if f is either τ lepton or quark, its appearance can be traced back by its decay products or hadronized objects. We enumerate several well-motivated truth-level final states and briefly discuss their experimental features.

- e^+e^- : Electron (positron) is one of the easily reconstructible objects in various types of detectors including Cherenkov and Liquid Argon Time Projection Chamber (LArTPC) ones. It actively emits electromagnetic radiation while traveling through a detector medium. Such radiation manifests as a set of Cherenkov light in Cherenkov detectors and a series of showering in LArTPC detectors.
- $\mu^+\mu^-$: Muon is the cleanest object in typical detectors. Due to its massiveness relative to electron, electromagnetic radiation is less vigorous. So, muons have Cherenkov radiation rings with sharp outer edges unlike electrons having rings with blurred outer edges. In LArTPC detectors, it does not leave much showering, but ionizes atoms in the vicinity of its trajectory, creating a clean track. Furthermore, if it stops inside a detector, it decays and emits a Michel electron resulting in a "kink" at the end of the track.²
- $\pi^+\pi^-$: This channel opens up once the mass difference between χ_2 and χ_1 is greater than twice the mass of charged pion. A pion behaves similar to a muon as both have the same electric charge and similar mass values. Since a pion undergoes nuclear interactions, it typically travels a shorter distance than a muon for a given energy. Nevertheless, distinguishing a pion from a muon (or vice versa) is highly nontrivial, so that some non-conventional techniques may be desired. For example, Ref. [76] takes convolutional neural networks to differentiate charged pions from the others, in particular, muons, in a LArTPC detector, and reports 70 – 75% pion tagging efficiency (modulo ~ 20% muon contamination).

As the mass gap between χ_2 and χ_1 increases, more variety of modes (e.g., $\pi^+\pi^0\pi^-$, $\pi^+\pi^-\pi^+\pi^-$, etc.) become available. In other words, they often accompany multiples of the above bulleted particles, increasing the complexity of particle identification (PID).

Before closing this subsection, we shall make a few comments for our study with iBDM-initiated processes. First, while the analysis method is completely applicable to any SM charged leptons and quark-induced final states, we take electron and positron for

 $^{^{2}}$ Since muon is rather long-lived, high-energetic ones do not usually decay inside a detector but leave a kink*less* track until escaping from the detector.

simplicity. Kinematically, they just require a small mass difference between χ_1 and χ_2 $(\gtrsim 1 \text{ MeV})$; however, the minimum mass gap to open a dimuon channel is 211 MeV. A large boost factor of χ_1 , γ_1 is usually demanded to access a χ_2 with such a mass gap [34]. Therefore, lighter χ_2 (if exist) are preferred for a given γ_1 , or a too heavy χ_2 is inaccessible if γ_1 is not large enough. In this sense, the e^+e^- pair is highly motivated over the other signatures. Second, all three final state particles may be collimated, if an iBDM process is initiated by a χ_1 with a large boost factor. Angular resolution of the detector becomes crucial to separate the three particles. Depending on detectors, available are some features to identify or tag merged objects; for example, dE/dx in LArTPC detectors [77]. In our analysis, we consider the issue of angular separation when reporting the results for iBDMsignals. Third, given the experimental signatures shown in Figure 1, potential backgrounds should be carefully identified and assessed especially for the sensitivity calculation. While iBDM suffers far less from background contamination, eBDM actually does because of its simple signature. Our main focus is comparisons among different signal channels. So, we for the moment pretend to be safe from background issues while referring to e.g., [35, 45, 77]for more systematic discussions. Finally, even eBDM models would give rise to signatures similar to the *i*BDM ones if a secondary process is accompanied via dark gauge gauge boson radiation-off of initial/final-state χ_1 (i.e., dark-strahlung) [78]. iBDM search strategies are essentially relevant to the dark-strahlung channel, but the interpretations of experimental results need to be conducted under a proper model hypothesis.

2.2 Benchmark detectors

Numerous large-volume (≥ 1 ton) experiments are currently in operation or planned, aiming at dark matter and neutrino physics. In this work, we will choose only several benchmark experiments with various target volumes ranging $\mathcal{O}(10)$ ton $-\mathcal{O}(10)$ Mton such as DarkSide-20k [79], DUNE [80–84], HK [85–87], and DeepCore [88, 89]. For later use, we present some of the detector specifications of the benchmark experiments.

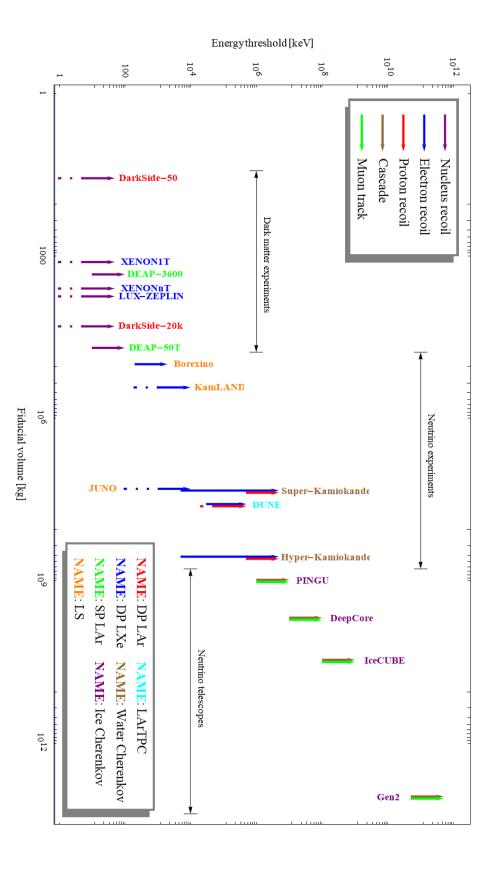
- DarkSide-20k [79]: As a unified dark matter direct detection program of the four LArbased projects (ArDM, DarkSide-50, DEAP-3600, and MiniCLEAN), the DarkSide-20k experiment has been approved due to the successful experience in operating the DarkSide-50 detector. In the framework of the DarkSide-20k experiment, a dualphase LArTPC with an active (fiducial) mass of 23 t (20 t) will be deployed at Laboratori Nazionali del Gran Sasso [a depth of ~ 3800 meter water equivalent (m.w.e.)] in Italy, where the rate of cosmic rays is reduced to ~ $1.1 \,\mathrm{m^{-2}hr^{-1}}$, in 2021. The LArTPC, i.e., the active (fiducial) volume, will be an octagonal shape with a height of 2.39 m (2.27 m) and a distance between parallel walls of 2.9 m (2.78 m).³
- DUNE [80–84]: The far detector of DUNE will consist of four LArTPC modules and be located about 1500 m (≈ 4300 m.w.e.) underground at the Sanford Underground

 $^{^{3}}$ We assume that each border of the fiducial volume is defined as the same distance inward from the corresponding border of the active volume.

Research Facility in South Dakota, USA, where the expected rate of cosmic rays is ~ $0.6 \,\mathrm{m^{-2}hr^{-1}}$. The first (second) module is planned to be ready for operations in 2026 (2027). Two LArTPC technologies, single-phase (SP) and dual-phase (DP), are planned. Each module will consist of a cryostat with internal dimensions 15.1 m (width) × 14.0 m (height) × 62.0 m (length) which will contain a total (fiducial) LAr mass of about 17.5 kt (at least 10 kt). These LArTPC detectors will have excellent angular resolution ($\theta_{\rm res}$), good PID capability, and relatively low energy threshold ($E_{\rm th}$), e.g., $\theta_{\rm res} \sim 1^{\circ}$ and $E_{\rm th} \sim 30$ MeV for an electron.

- HK [85–87]: HK is a next generation underground water Cherenkov experiment based on the very successful operation of SK and will serve as a far detector of T2HK/T2HKK, a long baseline neutrino experiment for the upgraded J-PARC beam. It will consist of two detectors, each of which will have a cylindrical water tank with 60 m (51.8 m) in height and 74 m (67.8 m) in diameter and holds a total (fiducial) water mass of 258 kt (187 kt). The first detector will be hosted at Tochibora mine (a depth of 650 m ≈ 1750 m.w.e.) near the current SK site in Japan with the expected cosmic-ray rate of $\sim 27 \,\mathrm{m}^{-2}\mathrm{hr}^{-1}$. The second one is currently considered to be constructed under the Mt. Bisul or Mt. Bohyun with about 1000 m overburden (≈ 2700 m.w.e.) in Korea with the reduced cosmic-ray rate of $\sim 5.7 \,\mathrm{m}^{-2}\mathrm{hr}^{-1}$. The operation of the first detector in Japan will be ready in 2027. For electrons, HK will be able to have quite low energy threshold of $\sim 5 \,\mathrm{MeV}$, but much higher energy threshold is required to achieve good angular resolution, e.g., $E_{\mathrm{th}} = 100 \,\mathrm{MeV}$ for $\theta_{\mathrm{res}} \sim 3^{\circ}$.
- DeepCore [88, 89]: DeepCore is a subarray of IceCube, an ice Cherenkov experiment, that has an approximately five times higher detector module density than that of the original IceCube array. It has been fully installed between 2100 and 2450 m below the surface of the icecap at the South Pole, where the expected cosmic-ray rate is ~ $21 \,\mathrm{m}^{-2}\mathrm{hr}^{-1}$, and taking physics data since May 2010. Due to a denser module array, DeepCore can lower the energy threshold by over an order of magnitude ($E_{\mathrm{th}} \approx 10 \,\mathrm{GeV}$) than that of IceCube. The effective target mass of DeepCore varies from ~ 5 Mt to ~ 30 Mt as the signal energy does from ~ 10 GeV to ~ 100 GeV since it has no clear boundary of target material. In this study, we take a cylindrical lump of ice with 350 m in height and 70 m in radius holding a total mass of 5 Mt as a conservative effective target mass with $E_{\mathrm{th}} \approx 10 \,\mathrm{GeV}$. PID is only good for the muon, and $\theta_{\mathrm{res}} \sim 1^{\circ}$ for a muon-track event while $\theta_{\mathrm{res}} \gtrsim 10^{\circ}$ for a shower event.

A summary of key characteristics of various relevant detectors including benchmark ones are tabulated in Appendix B for convenience of reference. Here we show their fiducial volumes and energy thresholds in a two-dimensional plane in Figure 2, as the two are closely related to appropriate detector selection for a given set of the signal flux and the typical energy carried. The starting points of arrows mark the values of energy threshold, while the dotted lines indicate that the energy thresholds lie within the dotted-line segments but the exact values are not specified. No particular meanings are associated with the lengths of arrows, and target materials are categorized by color-coding the name of experiments.



starting points of arrows mark the values of energy threshold, while the dotted lines indicate that the energy thresholds are lying within chamber, DP/SP: dual/single phase, LS: liquid scintillator] the dotted-line segments but not specified. The lengths of arrows have no meaning. [LAr/LXe: liquid argon/xenon, TPC: time projection Figure 2. Detectors in various dark matter and neutrino experiments in terms of their fiducial volume and energy threshold. The

3 Signal Cross Sections

The cross section formulas of the primary scattering of χ_1 with a target T – which are categorized as the quasi-elastic *e*-scattering, *p*-scattering, and DIS by the types of the primary signature – for the benchmark model are summarized in Appendix A. In this section, we compare these primary cross sections in a wide range of parameter space. Then, we take the detector effects into account and expect the preferred primary signatures in the reference experiments for any given parameter set within the range of our consideration.

3.1 *p*-scattering vs. DIS

We first contrast the (quasi-elastic) p-scattering with DIS in this scenario. In our terminology (as in much of BDM literature), the *p*-scattering means that the incoming light dark matter χ_1 scatters off proton elastically, $\chi_1 p \to \chi_1 p$ (eBDM), or inelastically, $\chi_1 p \to \chi_2 p$ (iBDM), in which the proton does not break apart, hence not accompany additional hadronized objects. In reality, it is probabilistic, competing with other scattering channels including DIS, and can be given by a function of the modulus of the spatial momentum of the recoiling proton, $p_p \equiv |\vec{p}_p|$. In this paper, we assume that it is a step function around $p_p = 2$ GeV for simplicity, i.e., the events with $p_p < 2$ GeV is categorized as p-scattering. Here the value $p_p = 2$ GeV is the boundary value for which the probability of producing a pion or a charged secondary in the water is 50% based on the Monte Carlo study by the SK Collaboration [90].⁴ As we will argue shortly, the differential cross section in p_p peaks around $p_p \ll 1$ GeV in the parameter space of interest (see also for example, FIG. 2 of Ref. [34]), and thus the precise p_p value differentiating the DIS and p-scattering regimes does not significantly affect our analysis results. In addition, we require energy threshold $E_{\rm th}$ for any recoil proton, whereas no corresponding cuts are imposed on visible particles in the DIS process as it may involve unnecessary complication. Indeed, as we shall show, the *p*-scattering is more important than the DIS in most of parameter space of interest. Therefore, this seemingly "unfair" treatment on the p-scattering nevertheless does not affect our final conclusion.

In the first two panels of the upper row of Figure 3, we show the contours of $\sigma_{\chi_1p}^{\text{cut}}/\sigma_{\text{DIS}}$ in the $m_1 - m_X$ plane for $E_1(=m_0) = 10$ GeV (upper-left) and 50 GeV (upper-middle) fixing $m_2 = m_1$ (i.e., *eBDM*). Here $\sigma_{\chi_1p}^{\text{cut}}$ denotes the primary *p*-scattering cross section with the energy threshold cut imposed. We specifically require the recoil kinetic energy of the proton to be above 21 MeV [31, 91] which would be adopted in a "DUNE-like" detector in the next section. In calculating the DIS scattering cross section, σ_{DIS} , we take the MSTW2008NNLO parton distribution functions [92] and require the energy transfer Q > 1.5 GeV. We confirm that our σ_{DIS} reproduces the shape of the differential cross section of neutrino-induced DIS in Ref. [93] after replacing the dark gauge boson by a W boson. For the neutrino scattering, it is well known that the DIS dominates over the quasi-elastic scattering (and Σ resonance) once the energy of incoming neutrino is large enough, $E_{\nu} > \mathcal{O}(10)$ GeV [93]. On the other hand, we find that the *p*-scattering cross

⁴Note that the energy threshold values are written in p_p in SK and HK, while they are kinetic energies, i.e., $\sqrt{m_p^2 + p_p^2} - m_p$ in the other reference experiments.

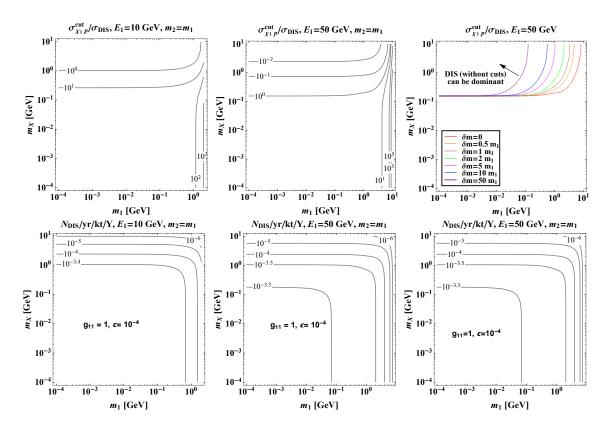


Figure 3. Upper panels: Contours of $\sigma_{\chi_1 p}^{\text{cut}}/\sigma_{\text{DIS}}$ expected at a "DUNE-like" detector. The first two plots show the results for *e*BDM (i.e., $m_2 = m_1$) with E_1 being 10 GeV (leftmost) and 50 GeV (middle). The rightmost panel displays the $\sigma_{\chi_1 p}^{\text{cut}}/\sigma_{\text{DIS}} = 1$ lines corresponding to various δm values, with E_1 being 50 GeV. Lower panels: The expected number of DIS events. The first two plots are for *e*BDM (i.e., $m_2 = m_1$) with E_1 being 10 GeV (middle), while the last one is for *i*BDM with $m_2 = 1.5m_1$ and $E_1 = 50$ GeV.

section in BDM scenarios dominates over the DIS cross section even when the energy of incident χ_1 is as large as 50 GeV (and up to 100 GeV which is not shown here), as long as the mediating particle (i.e., the dark gauge boson in our study) is lighter than $\mathcal{O}(1)$ GeV. Regarding the fact that we imposed a "penalty" to *p*-scattering cross section by an $E_{\rm th}$ cut, our statement is rather robust. In the upper-right panel of Figure 3, we display the results corresponding to non-zero δm , i.e., *i*BDM processes. Contours are defined by $\sigma_{\chi_1 p}^{\rm cut}/\sigma_{\rm DIS} = 1$ with $E_1 = 50$ GeV. The overall behavior is similar to the cases with $\delta m = 0$. However, the regime where the *p*-scattering is in favor widens as $\delta m/m_1$ increases, because an up-scattering process is easier with proton itself than with a parton inside the proton.

We can semi-analytically understand these behaviors of p scattering and DIS in this regime in the following manner. First of all, the differential p-scattering cross section in proton recoil momentum is peaking toward small $p_p(\ll m_p)$ due to the *t*-channel exchange of X (see Appendix A for details). From Eqs. (A.1) through (A.4), we obtain

$$\frac{d\sigma_{\chi_1 p}}{dp_p} \propto \frac{1}{\{2m_p(E_2 - E_1) - m_X^2\}^2} \simeq \frac{1}{(p_p^2 + m_X^2)^2},$$
(3.1)

in the limit of $p_p \ll m_p$. Here we omit the overall factor from the phase space integral and terms in the numerator of the relevant matrix element. This relation implies that the *p*-scattering cross section rises in decreasing $m_X(\ll m_p \approx 1 \text{ GeV})$ where the quartic dependence is kept as long as $p_p \lesssim m_X$. By contrast, the energy transfer Q in the DIS should be larger than ~ 1.5 GeV, and in turn, much larger than m_X under consideration. The DIS differential cross section is given by

$$\frac{d^2 \sigma_{\text{DIS}}}{dx dy} \propto \frac{1}{(Q^2 + m_X^2)^2} \approx \frac{1}{Q^4}$$
(3.2)

for $m_X \ll 1$ GeV (see also Appendix A.2). This implies that the DIS cross section does not vary much for $m_X \ll 1$ GeV. Our numerical study further suggests that σ_{DIS} be less than $\sigma_{\chi_1 p}^{\text{cut}}$ for $m_X \approx 0.1$ GeV and $E_1 \leq 50$ GeV, and therefore, the ratio of $\sigma_{\chi_1 p}^{\text{cut}}$ to σ_{DIS} should be greater than 1 for $m_X \ll 1$ GeV.

Moving onto the lower panels of Figure 3, we now show the contours of the theorylevel number of DIS-induced events N_{DIS} per year·kt·Y with Y defined by (atomic number)/(atomic weight). We calculate N_{DIS} as follows:

$$N_{\rm DIS} = \sum_{i=p,n} N_i \cdot \sigma^i_{\rm DIS} \cdot \mathcal{F}_1 \cdot t_{\rm exp}, \qquad (3.3)$$

where \mathcal{F}_1 is the χ_1 flux coming from the GC, given in Eq. (2.2), N_i is the number of protons or neutrons inside a fiducial volume of a detector, and t_{\exp} is the amount of time exposure. The leftmost and middle panels show results for *e*BDM case with $E_1 = 10$ GeV and 50 GeV, respectively. The dark-sector coupling g_{11} is assumed unity, and the kinetic mixing parameter ϵ is set to be 10^{-4} for illustration. By contrast, in the rightmost panel, we set $m_2 = 1.5 m_1$ together with $g_{12} = 1$ and $\epsilon = 10^{-4}$ for $E_1 = 50$ GeV. For simplicity, the contours are shown only in the parameter region that $\sigma_{\chi_1 p}^{\text{cut}}/\sigma_{\text{DIS}} \leq 1$, i.e., where σ_{DIS} can be at least comparable or larger. Nevertheless, we observe that N_{DIS} does not change much when $m_X \leq 1$ GeV and decreases in increasing m_X and m_1 in the entire parameter space. The former two results are consistent with our argument that the differential cross section $d\sigma_{\text{DIS}}/dxdy \propto 1/(Q^2 + m_X^2)^2$. The last result (dependence on m_1) is due to the fact that the incoming χ_1 actually scatters off a parton instead of a proton for the DIS case.

In case of HK which uses water as the target material, i.e., Y = 10/18, with the fiducial volume of 380 kt, the contour $N_{\text{DIS}} \cdot \text{yr}^{-1} \text{kt}^{-1} \text{Y}^{-1} = 10^{-3.3}$ corresponds to 0.1 yr^{-1} . Since this is the expected number without considering any detector effects such as energy threshold, angular and position resolutions, the actual N_{DIS} would be negligible even after running the HK for more than 10 years. Consequently, it is generically hard to observe DIS-induced signal events.⁵ Reminding that the *i*BDM cross section is further suppressed

⁵For some parameter space where $m_X > 100$ MeV, $\epsilon \sim 10^{-3}$ is still allowed. This can result in increasing N_{DIS} by a factor of tens, so there might be a narrow window that $N_{\text{DIS}} = a$ few per year in HK. However, we expect that the actual N_{DIS} would be still negligible, applying the detector resolutions.

for DIS, as stated previously, the aforementioned conclusion applies both for *e*BDM and *i*BDM signals. We remark that this can be avoided if a much larger detector is simply introduced or the boosted χ_1 flux is enhanced by the source close to the earth and/or dark matter (self-)interactions, e.g., solar-capture BDM scenarios [27, 28, 32, 33].

In summary, we find that the *p*-scattering is larger than the DIS as far as the mediator X is lighter than ~ 1 GeV even in the case of $E_1 \approx 50$ GeV. Furthermore, we anticipate that it is unlikely to observe DIS-initiated signal events in the near future belonging to the parameter regime where the DIS cross section dominates over the *p*-scattering cross section, modulo the χ_1 flux given by Eq. (1.1). These series of observations are truly contrasted to neutrino-initiated events. The main difference stems from the fact that the weak gauge bosons W and Z involved in neutrino scattering processes are much heavier than typical dark gauge boson considered in this work. In this context, one may wonder whether or not examining the DIS channel is motivated essentially to probe the model space where m_X is sizable (say, a few tens of GeV). In the vector portal scenario, an ϵ^2 suppression is unavoidable in any scattering channels, on top of the suppression by $\sim 1/m_X^4$. Therefore, the signal sensitivity relevant to the DIS channel, in general, quickly drops as ϵ reduces. Again this is clearly supported by our exercise shown in the lower panels of Figure 3. We henceforth focus on the (quasi-elastic) *p*-scattering and *e*-scattering processes throughout the rest of this paper unless specified otherwise.

3.2 *e*-scattering vs. *p*-scattering: basic considerations

Given our observation in the previous section that the contribution from the boosted χ_1 induced DIS is negligible as far as a light mediator (much lighter than say, W boson mass) is concerned, we can now compare the *e*-scattering (i.e., involving an electron recoil) with *p*-scattering (i.e., involving a proton recoil). The beginning discussion is devoted to pure theoretical results which would have been obtained with "perfect" detectors; that is, we include neither characteristics of a detector such as resolutions and energy threshold nor nuclear effects. Although this setup is unrealistic, the relevant exercise allows us to develop intuitions and paves a road to truth-level understanding. Once done with the theoretical investigation, we discuss, in the next section, how the preferred channels are affected by the inclusion of detector effects such as energy threshold, angular resolution, and the acceptance of the secondary signatures. Elastic BDM processes require the first effect as they accompany a target recoil only, whereas inelastic BDM ones are affected by all three. To demonstrate the difference according to detector types, we consider two representative ones, a DUNE-like LArTPC detector and a HK-like Cherenkov light detector.

We show our findings with respect to E_1 , the incoming energy of χ_1 ; again, results will be relevant for the same E_1 value, irrespective of the production mechanism of boosted χ_1 . Figure 4 demonstrates comparisons between *e*-scattering cross section and *p*-scattering cross section for four example E_1 (or equivalently the mass of χ_0 in the annihilating twocomponent dark matter scenario) values: $E_1 = 0.5$, 1, 5, and 50 GeV in the upper-left, upper-right, lower-left, and lower-right panels, respectively. Results are shown in the plane of the χ_1 mass, m_1 , vs. the dark gauge boson mass, m_X , with seven different mass gaps from $\delta m = 0$ (red) to $\delta m = 50m_1$ (purple). Note that the case with a vanishing mass gap

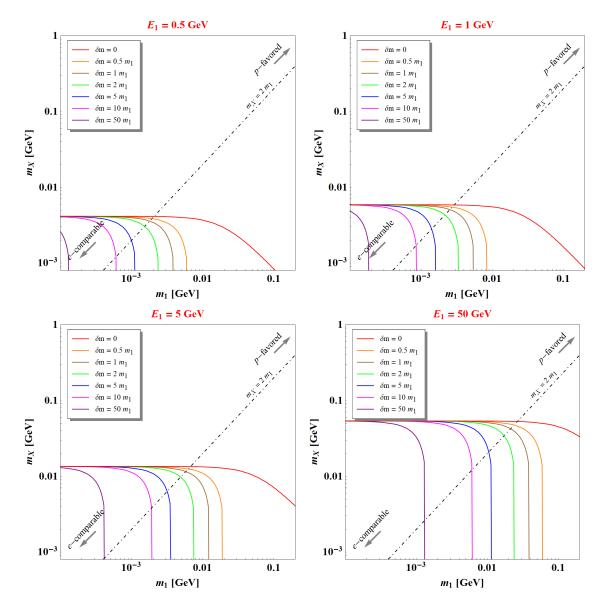


Figure 4. Comparison of e-scattering and p-scattering cross sections for $E_1 = 0.5$ GeV (upperleft), $E_1 = 1$ GeV (upper-right), $E_1 = 5$ GeV (lower-left), and $E_1 = 50$ GeV (lower-right) with a "perfect" detector where all visible final state particles are correctly tagged and reconstructed. For the proton channel, the phase space within $p_p = 2$ GeV is calculated, if phase space is allowed beyond it. In most of parameter space, the proton scattering is showing a greater cross section than the electron one is, so the contours are drawn along $\sigma_{\chi_1 e} = 0.9\sigma_{\chi_1 p}$. The proton (electron) channel becomes advantageous (comparable) as m_X and m_1 increase (decrease). The black dot-dashed lines are defined by $m_X = 2m_1$. See the text for more detailed discussions.

corresponds to the elastic BDM scenario. We essentially scan over the two-dimensional $m_1 - m_X$ parameter space, and at each scan point we compute the total scattering cross section within allowed phase space.⁶ For the proton channel, we consider it up to recoil proton

⁶We collect relevant formulas in Appendix A.

	χ χ χ ₁	X2 X1	χ_2 χ_1 χ^* χ_1 χ_1	
Scenario		Allowed?		Comment
I-i	✓	×	×	visible 3-body decay
I-ii	✓	×	✓	needs suppressed g_{11}
II-i	×	1	-	visible 2-body decay
II-ii	×	×	-	visible 3-body decay

Table 1. Different scenarios depending on the dark gauge boson decay being visible or not. We show which processes (Feynman diagrams) are allowed (check mark) or not allowed (cross mark) due to the dark sector mass spectrum in each scenario. Gray horizontal lines mean that the phenomenology is relatively independent of the respective process. The column on the right provides a comment on possible ways of having a visible signature in each scenario.

spatial momentum being 2 GeV beyond which the proton may mainly break apart and give rise to a DIS, as stated previously. While performing the scan, we observe that the proton scattering cross section is always (at least, slightly) greater than the one corresponding to electron in the scanning ranges of interest, unless $m_X \sim$ a few keV. So, we choose to divide the region to the *p*-preferred and the *e*-comparable along the boundary defined by $\sigma_{\chi_1 e} = 0.9 \sigma_{\chi_1 p}$. Above (below) the boundary, the *p*-scattering (*e*-scattering) channel comes with more (comparable) number of signal events.

Together with the boundary curves, we add black dot-dashed diagonal lines to mark the border defined by $m_X = 2m_1$. Above the line an *on*-shell X decays invisibly into dark matter pair $\chi_1 \bar{\chi_1}$, whereas below the line X is allowed to decay to visible SM particles assuming that no lighter dark-sector particle exists. We henceforth call the former and the latter scenarios I and II. In both scenarios, the mass spectrum of the dark sector will dictate how and under which circumstances the visible decays of χ_2 can take place. We list all possibilities that give rise to three visible particles below and provide a summary in Table 1.

- Scenario I-i: The mass spectrum satisfies $2m_1 < m_X$, $\delta m < m_X$, and $m_2 \leq 3m_1$. Hence, χ_2 can decay visibly via an *off*-shell X exchange.
- Scenario I-ii: The mass spectrum satisfies $2m_1 < m_X$ and $\delta m < m_X$, but $3m_1 < m_2$. If g_{11} is suppressed or vanishes (i.e., a model maximizes the off-diagonal gauge interaction $\bar{\chi}_2 \gamma^{\mu} \chi_1 X_{\mu}$ as in the examples in Ref. [37]), the channel of $\chi_2 \to 3\chi_1$ is not allowed, hence a visible decay is possible.
- Scenario II-i: The mass spectrum satisfies $m_X \leq 2m_1$ and $m_X < \delta m$ (or $\leq m_1 + m_2$ if $g_{11} = 0$). χ_2 emits an on-shell X as a decay product, and the X decays visibly.
- Scenario II-ii: The mass spectrum satisfies $\delta m < m_X \leq 2m_1$ (or $\leq m_1 + m_2$ if $g_{11} = 0$). χ_2 decays visibly via a three-body process just like Scenarios I-i and I-ii.

Looking into plots in Figure 4, first of all, we see the trend that the region, where the *e*-scattering channel stays competitive, expands as δm becomes smaller (i.e., less inelastic) and incident χ_1 comes with more energy. The revealed dependence on the former is not surprising because smashing a (lighter) χ_1 on a (heavier) proton target is much more advantageous in transiting to a much heavier χ_2 state, considering the maximally allowed m_2 for a given pair of E_1 and m_T (T = e, p). The relation is given by

$$m_2 \le \sqrt{m_T^2 + 2E_1m_T + m_1^2} - m_T,$$
(3.4)

which can be approximated to

1

$$m_2 \lesssim m_1 + \frac{m_T}{m_1} E_1 \quad \text{for } m_1 \gg m_T ,$$
 (3.5)

$$m_2 \lesssim E_1 \qquad \text{for } m_1 \ll m_T \,.$$
 (3.6)

The relation in (3.5) corresponds to the electron target case (i.e., $m_T = m_e$), whereas that in (3.6) corresponds to the proton target case (i.e., $m_T = m_p$). These formulas for the two limiting cases clearly support the fact that for a given E_1 the proton target is better to access much larger values of m_2 than the electron target.

Now defining $\delta m = r m_1$, taking the electron target, and solving the above inequality (3.4), we obtain the below inequality for m_1 in term of E_1 and r:

$$m_1 \le \frac{-(r+1)m_e + \sqrt{(r+1)^2 m_e^2 + 2r(r+2)E_1 m_e}}{r(r+2)} \xrightarrow{E_1 \gg m_e} \sqrt{\frac{2E_1 m_e}{r(r+2)}}.$$
 (3.7)

This implies that vertical drops take place below the saturation point defined in the righthand side (henceforth called kinematic "barrier"). In reality, as E_1 increases, the actual drop happens close to this kinematic "barrier". When it comes to the case of larger E_1 , the value in (3.7) increases so that the *e*-comparable area extends toward higher m_1 . There is another barrier in the m_X direction mainly due to the faster drop of $\sigma_{\chi_1 e}$ in increasing m_X , compared to $\sigma_{\chi_1 p}$. Indeed, our numerical study finds that the *p*-scattering cross section is roughly constant or independent of E_1 within the parameter space of interest, whereas the *e*-scattering one is enhanced in rising E_1 . Therefore, the "*e*-comparable" area is widened along the direction of m_X in growing E_1 .

We now close this section, summarizing the main observations as follows (see Table 2).

- If a BDM search hypothesizes a heavy dark gauge boson (but still not much above the GeV scale), the proton scattering channel expedites discovery.
- If a model conceiving *i*BDM signals allow for large mass gaps between χ_1 and χ_2 , the proton channel is more advantageous.
- On the other hand, the electron channel becomes comparable/complementary in probing the parameter regions with smaller m_1 and m_X .
- As the boosted χ_1 comes with more energy, more parameter space where the *e*-scattering is comparable opens up.

Channel	Advantageous scenarios				
<i>p</i> -scattering	Heavier dark matter & mediator masses				
	Large dark-matter particles mass gap				
e-scattering	Smaller dark matter & mediator masses				
	Small dark-matter particles mass gap				
	Larger boosts of dark matter				

Table 2. Summary of the advantages of proton and electron scattering scenarios in probing inelastic boosted dark matter models.

Again we emphasize that even if these observations are predicated upon simplified calculations, they are not too far away from the reality. As we will find out in the next section, many of generic trends are retained even in the presence of various realistic effects. Furthermore, depending on detector designs, some effects may be negligible; for example, energy threshold could be extremely small, highly collimated objects could be resolved, and so on. We will come back to this issue and make a brief discussion in Section 4.

3.3 *e*-scattering vs. *p*-scattering with realistic effects

In order to compare the *e*-scattering and the *p*-scattering channels with detector effects taken into account, a detector type is first specified because different ones are characterized by different dimensions, energy threshold, resolution, and so on. Our study in this section begins with a LArTPC detector. More specifically, we employ a "DUNE-like" experiment, meaning that it has four modules each of which comes with a cubic-shaped 17.5 kt total volume formed by {width \times height \times length} = {15.1 m \times 14.0 m \times 62.0 m}. In our analysis, we assume a fiducial volume of 10 kt for each module in a "DUNE-like" experiment. More complete DUNE detector specifications and properties are collected in Table 3 in Appendix B.

We essentially scan over a set of mass points in the $m_1 - m_X$ plane for a given pair of E_1 and m_2/m_1 . The values of m_1 are varied from 10^{-4} GeV to $10^{-0.5}$ GeV with 70 points equally spaced in the logarithmic scale, while m_X ones are varied from 10^{-4} GeV to 10^0 GeV with 80 points equally spaced in the logarithmic scale. Namely, we perform simulation for 5,600 points. In each point, we generate 5 million events using the TGenPhaseSpace class implemented in the ROOT package and reweight them with respective matrix element values. In this study, we consider the case that the secondary vertex accompanies only an e^-e^+ pair for simplicity. However, a sequence of procedures described later on are straightforwardly applicable to other channels. For the final state particles, we require the following set of criteria:

i) $p_e > 30 \text{ MeV}, 200 \text{ MeV} < p_p < 2 \text{ GeV},$

ii) $\Delta \theta_{e-i} > 1^{\circ}$, $\Delta \theta_{p-i} > 5^{\circ}$ with *i* denoting the other visible final state particles, and

iii) both primary and secondary vertices should appear in the detector fiducial volume.⁷

⁷We do not require that particle tracks are fully contained, which is beyond the scope of this work.

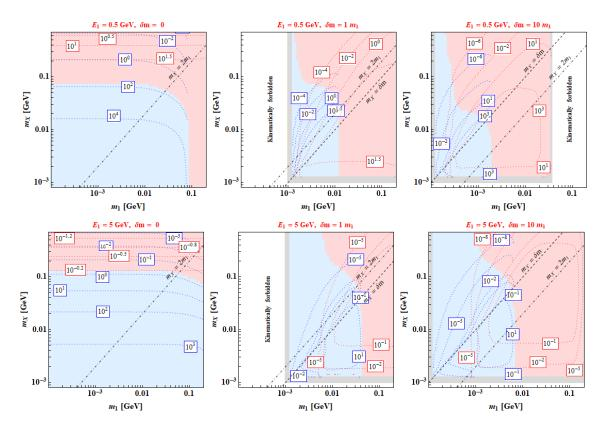


Figure 5. Comparisons between the *e*-scattering and the *p*-scattering channels at a DUNE-like detector, including various realistic effects such as energy threshold, angular separation, acceptance with respect to the displaced vertex. Contours are the numbers of signal events calculated by Eq. (3.8) with statistics of 40 kt·yr. The upper row is for $E_1 = 0.5$ GeV while the lower row is for $E_1 = 5$ GeV. From the left to the right panels, δm are set to be 0, m_1 , and $10m_1$, correspondingly. Red and blue dotted contours show the expected number of signal events in the proton and electron channels with 40 kt·yr statistics. Red-shaded and blue-shaded regions denote *p*-preferred and *e*-preferred ones, respectively, and the boundaries between them are given at $\sigma_{\chi_1 e} = \sigma_{\chi_1 p}$. The white regions are where decay process $\chi_2 \to \chi_1 e^+ e^-$ is not kinematically allowed, while the gray regions are where some or all of the final-state particles are not isolated or detected. See the text for more detailed explanations.

We warn the reader that the minimum spatial momentum for proton (i.e., $p_p^{\text{th}} = 200 \text{ MeV}$) corresponds to $E_{\text{th}} = 21 \text{ MeV}$, predicated upon the assumption that the level of E_{th} in ArgoNeuT [91] can be achievable in DUNE. The last criterion is applied if any intermediary particle (either χ_2 or X) is long-lived. However, we do not calculate the laboratory-frame decay length event-by-event because it would take an enormous amount of time. To save the time and computing resource, we instead adopt a "shortcut" but rather conservative strategy. A detailed description can be found in Appendix A.3.

The results with $E_1 = 0.5$ GeV are shown in the upper row of Figure 5. Let us first take a look at the leftmost one corresponding to the *e*BDM case. Due to the fact that the proton differential cross section $d\sigma/dp_p$ is quickly rises toward smaller p_p and the cuts harder on the proton, the fiducial cross section of the *e*-scattering now can be the same as or larger than that of the *p*-scattering unlike the comparisons in the previous section. So, we divide the entire space of interest into the *e*-preferred (blue shaded) and the *p*-preferred (red shaded) regions by $\sigma_{\chi_1 e} = \sigma_{\chi_1 p}$. In fact, we find that the fiducial cross section of the *p*-scattering varies very mildly in the *e*-preferred region. The reason is as follows. Since $m_X \ll m_p$, events densely populate toward the lower energy regime (see also Eq. (3.1) and the nearby discussion) so that the fiducial cross section is essentially given by its tail part where the m_X dependence is limited. Moreover, since $E_1 \gg m_1$ in the *e*-preferred region, the fiducial *p*-scattering cross section is roughly constant in the variation of m_1 . Just for developing the intuition on the expected number of signal events, we add contours by red and blue dotted curves corresponding to *p*-scattering and *e*-scattering events, respectively. The number of events, N_{sig} , can be calculated by

$$N_{\text{sig}} = \sigma_{\chi_1 p(e)} \cdot \mathcal{F}_1 \cdot A \cdot t_{\exp} \cdot N_{p(e)}, \qquad (3.8)$$

where \mathcal{F}_1 is the signal flux shown in Eq. (2.2), t_{\exp} is the amount of time exposure, and $N_{p(e)}$ is the number of total target protons (electrons) inside a detector fiducial volume. We assume statistics of 40 kt·yr. Here A denotes the final signal efficiency including A_{ℓ} (see Appendix A.3). As in the previous section, the diagonal black dot-dashed line describes the boundary beyond (below) which an *on*-shell dark gauge boson X predominantly decays invisibly (visibly). Therefore, any limit or interpretation with respect to the mass points above and below the line should be associated with corresponding exclusion limits in the dark gauge boson mass vs. kinetic mixing parameter. We will come back this point in Section 4.

Basically, the *e*-preferred region expands, compared to the corresponding one displayed in the upper-left panel of Figure 4. As argued in Appendix A, this is because the distribution of the differential cross section $d\sigma/dp_p$ of the *p*-scattering is steeper than that corresponding to the *e*-scattering (see also Ref. [34] for generic shapes of proton and electron recoil energy spectra). This implies that the application of the $E_{\rm th}$ cut could reject the region around which $d\sigma/dp_p$ is peaking, in particular when m_X gets much smaller than m_p [see Eq. (A.13)] and m_1 is too small to boost up the recoiling proton to overcome the energy threshold. Possible search strategies inferred from this exercise are not much different from what is summarized in the previous section; the electron channel is better in probing smaller m_1 and m_X , and the other way around. However, care should be taken here. Although many points in the above parameter space allow for quite a few signal events, *e*BDM suffers from large backgrounds such as atmospheric neutral current neutrino scattering events since it has only target recoil in the final state. Therefore, search strategies targeted at (seemingly) well-motivated parameter points should be designed with the potential of background contamination taken explicitly into account.⁸

When it comes to the *i*BDM scenario, relevant phenomenology becomes even richer. Now all selection criteria i) through iii) are imposed. The third one regarding the displaced vertex requires explicit values for kinetic mixing parameter ϵ and dark-sector gauge coupling

⁸Note also that the *e*BDM signal could be degenerate with that of WIMP pair-annihilation to neutrinos [94].

 g_{12} . Unfortunately, these factors are not completely canceled out in the ratio of $\sigma_{\chi_1 e}$ to $\sigma_{\chi_1 p}$ for a given $\{E_1, m_1, m_2\}$ because the decay length also depends on the boost factor of the slowly decaying particle which is in turn a function of target mass as well. So, we fix ϵ and g_{12} to be 10^{-4} and 1 throughout this section for illustration, but the expected results with other ϵ and g_{12} choices differ not much (i.e., the same intuition should go through).

We start by looking at the white regions. Since we focus on the case of an electronpositron pair coming out of the secondary vertex, the immediate parent particle for them should be massive enough to create them. This is translated as follows. If χ_2 decays to χ_1 and an e^-e^+ pair via an off-shell X (i.e., $m_2 < m_1 + m_X$), the mass gap between χ_2 and χ_1 , δm should be greater than $2m_e$. The relevant region of $\delta m < 2m_e$ is shown by the wider one sweeping through the space vertically.⁹ By contrast, if χ_2 decays to an on-shell X along with χ_1 (i.e., $m_2 > m_1 + m_X$), the dark gauge boson mass should be at least twice the electron mass to disintegrate to the e^-e^+ .¹⁰ This case of $m_X < 2m_e$ is mapped to the horizontally-lying white region at the bottom of the plot. Another type of white region arises in the case of $\delta m = 10m_1$ (see the rightmost panel). As discussed before, there is the kinematically allowed maximum m_2 value for a given set of E_1 , m_1 , and target mass m_T . Although the proton scattering generously allows for a wide range of δm , it also encounters the associated kinematic "barrier" which is actually realized in the right-hand side of the plot.

The gray-colored regions are somewhat different in the sense that *i*BDM events can be produced but some or all of final state particles are not isolated or detected. For the vertically-stretching gray region, the associated mass spectra marginally allows for the creation of the e^-e^+ pair in the χ_2 decay, but they are too soft to get over the threshold for electron. However, for the horizontally-extended gray region, the (too) light X is so significantly boosted that its decay products e^+ and e^- are too close to each other, hence not isolated by criteria ii). The remaining narrow gray band shown in the upper rightmost panel of Figure 5 emerges because of the threshold for protons. Remember that nearby space is already close to the kinematic "barrier" for the *p*-scattering process. As a result, most of incoming E_1 is spent for forming a massive χ_2 , but only a tiny fraction of energy is transferred to a target, inducing a soft recoiling proton.

Speaking of diagonal lines, there arises a different type denoted by the black dashed. One can easily see that with respect to the line χ_2 decays to $\chi_1 e^+ e^-$ via from on-shell X to off-shell X as moving bottom to top, or vice versa. Therefore, the signal acceptance may be affected substantially due to this kinematical transition, along the line.

Just like the *e*BDM case, the *e*-preferred region becomes wider than the corresponding theoretical prediction again because cuts on energy and angle diminish the signal accep-

⁹Of course, in this case, χ_2 may decay to χ_1 and a photon through for example, dipole-type interaction [37], but it requires an introduction of additional particles to induce the relevant operator. We do not examine this possibility for the sake of minimality.

¹⁰We do not consider the lighter on-shell X dominantly decaying to three photons, due to the Landau-Yang theorem [95], by the 8-dimensional operators with four field strength tensors. In this case, the mean decay time of X is too long to provide a secondary signature in a terrestrial detector and various cosmological and astrophysical bounds can apply [96].

tance in the *p*-scattering channel. The lower vertical drop arises because the up-scatter of χ_1 becomes kinematically challenging beyond it. Indeed, the associated $N_{\rm sig}$ contours show that the *e*-scattering cross section falls rapidly near the border. By contrast, the vertical boundary toward bigger m_X was absent in the corresponding theory prediction, but now emerges. The reason for this lies in the angular separation between the e^+ and e^- from the χ_2 decay. Since the proton is usually heavier than the other particles involved in the process, the proton recoil is not likely to carry out a large amount of energy, but χ_2 is. Thus, χ_2 is significantly boosted so that its decay products are inclined to be too collimated to satisfy the angle cut. Of course, a similar behavior is anticipated in the *e*-scattering channel. However, the recoiling electron and the e^-e^+ pair are more likely to share the incoming energy E_1 (together with the outgoing χ_1). Three electron tracks are often moving in the same direction, but some fraction of events can pass the angle cut. We see that this sort of *e*-preferred region becomes even wider as δm increases (see the upper rightmost panel of Figure 5). Basically, a wider range of low-mass m_1 is accessible so that the resultant low-mass χ_2 will give a merged e^-e^+ pair in the proton channel.

We remark that care should be taken in interpreting the results in the rightmost panels where $m_2 = 11m_1 > 3m_1$. In this case, the result above $m_X = 2m_1$ line would lose its meaning, if g_{11} in Eq. (2.3) were sizable. χ_2 would decay invisibly to three χ_1 particles. Therefore, the comparison in that regime is relevant to models with vanishing or suppressed g_{11} (see Scenarios I-ii and II-ii described in Section 3.2).

We next show the results corresponding to $E_1 = 5$ GeV in the lower panels of Figure 5. Similar behaviors and trends are essentially retained as in the case of $E_1 = 0.5$ GeV. A larger value of E_1 simply opens more accessible phase space in the χ_1 mass, so one can understand the results as some sort of "stretching" of those in the $E_1 = 0.5$ GeV case. In summary, the *e* channel is complementary to or even favored over the *p* channel toward smaller m_1 or smaller m_X . On the other hand, the *p* scattering will be a discovery channel when a search is targeting at the regime where χ_1 and *X* are heavier.¹¹ Finally, we emphasize that background-free searches for *i*BDM are possible as relevant signal events come up with several unique features. Hence, hunting for *i*BDM signals will provide complementary information in investigating dark-sector physics.

Lastly, we discuss how the phenomena that we have observed at a DUNE-like LArTPC detector are affected by different detector specifications. As advertised before, we take a "HK-like" Cherenkov detector with a fiducial mass of 380 kt, as an example. Again we refer to Table 3 in Appendix B for detailed specifications and properties. Similarly to the DUNE-like detector, we demand the final state particles to satisfy the following conditions:

- i) $p_e > 100 \text{ MeV}, 1.07 \text{ GeV} < p_p < 2 \text{ GeV},$
- ii) $\Delta \theta_{e-i} > 3^{\circ} (\Delta \theta_{e-i} > 1.2^{\circ})$ for $p_e < 1.33$ GeV ($p_e > 1.33$ GeV) and $\Delta \theta_{p-i} > 3^{\circ}$ for all p_p with *i* running over the other visible final state particles, and

¹¹The expected number of events in the *p*-scattering channel looks small because a small value of ϵ and one-year data collection are assumed. One can reach the discovery-level events by increasing the hypothesized value of ϵ and/or data collection.

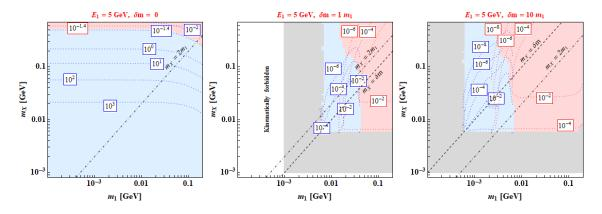


Figure 6. Comparisons between the e-scattering and the p-scattering channels at a HK-like detector, including various realistic effects such as energy threshold, angular separation, acceptance with respect to the displaced vertex. Contours are the numbers of signal events calculated by Eq. (3.8) with statistics of 380 kt-yr. See the caption in Figure 5 for more details.

iii) both primary and secondary vertices should appear in the detector fiducial volume.

Note that the minimum required energy to observe an electron in SK/HK is expected to be ~ 5 MeV, but the associated angular resolution is too poor. So, we instead adopt 100 MeV to keep a decent level of angular resolution as per the search for elastic BDM interacting with an electron performed by the SK Collaboration [35]. One should also notice that a momentum threshold of $p_p \simeq 1.07$ GeV, which corresponds to $E_{\rm th} \simeq 485$ MeV, is required for the relatively heavy proton to emit Cherenkov light. Finally, the acceptance A_{ℓ} associated with criterion iii) is evaluated in the same way as explained earlier.

The comparisons between the *e*-scattering and *p*-scattering channels are shown in Figure 6. We report the results only with $E_1 = 5$ GeV, because $E_1 = 0.5$ GeV is so small that entire events in the proton channel would not be selected due to the threshold for protons. Hence, the associated comparison is meaningless. Nevertheless, the results with $E_1 = 5$ GeV will suffice to discuss phenomenological differences. Looking at the eBDM case first (the leftmost panel), we see that the *e*-preferred region is significantly extended in comparison with the corresponding theory prediction in Section 3.2. This is because a proton should have enough kinetic energy to create Cherenkov radiation while the proton scattering cross section is typically peaking toward small energy/momentum transfer especially for $m_X \leq \mathcal{O}(1)$ GeV. Therefore, the electron channel may be considered more important in the search for BDM signals. When it comes to *i*BDM cases (see the middle and the rightmost panels of Figure 6), similar understanding goes through. A crucial difference is the fact that the gray regions become much wider for a given E_1 . This is purely due to the larger thresholds and angular resolution. Therefore, HK-like Cherenkov detectors are not ideal for probing parameter space with small m_X and/or small m_1 through the *i*BDM channel. However, at the same time, this implies that devising a search strategy getting around the threshold and resolution issues would enable to explore the above-mentioned regime.

4 Example Data Analysis

Furnished with various observations and guidelines discussed in the previous section, in this section we demonstrate how actual analyses would be conducted, focusing on *i*BDM signals. Since our benchmark model described in Eq. (2.3) involves interactions with a dark gauge boson X, it is natural to study expected experimental sensitivities in dark gauge boson parameter space with respect to the four benchmark experiments listed in Section 2.2. We essentially contrast parameter coverages for several reference model points. By doing so, we develop the intuition, what experiment and channel would be better motivated or more advantageous for a given reference point. Conversely, each experiment would design optimized search strategies and choose best-motivated parameter space, performing similar exercises demonstrated here.

A parameter scan is done in the following way. We first fix values of E_1 , m_1 , and m_2 , and then divide the expected m_X coverage into 50 segments equal-sized in the logarithmic scale. For each parameter point defined by (E_1, m_1, m_2, m_X) , one million events reweighted by the matrix element are generated and energy and angle cuts are applied in order to calculate a cut-related acceptance. We next scan ϵ space from 10^{-6} to 3×10^{-3} after chopping the range into 350 intervals equal-spaced again in the logarithmic scale. For each ϵ , the maximum laboratory-frame mean decay length of the long-lived particle (either χ_2 or X depending on the mass spectrum) $\bar{\ell}_{lab}^{max}$ is calculated with g_{12} set to be unity for simplicity. Plugging $\bar{\ell}_{lab}^{max}$ to the relevant fitted function, we extract an A_{ℓ} value. The final acceptance A can be obtained by multiplying the cut-related acceptance by A_{ℓ} . One can calculate the number of expected signal events, utilizing Eq. (3.8). Here $N_{p(e)}$ and t_{exp} can be easily determined, once one chooses a detector and the amount of time exposure. Cross sections (before imposing any selection criteria) are calculable according to the formulation detailed in Appendix A, and the flux value for a given $E_1(=m_0)$ comes from Eq. (2.2) in the annihilating two-component dark matter scenario. Labeling the 90% confidence level (C.L.) exclusion limit by N^{90} which depends on the number of expected background events, we calculate it with a modified frequentist construction [97, 98]. An experiment is said to be sensitive to a given signal if $N_{\rm sig} \ge N^{90}$, i.e., parameter points whose $N_{\rm sig}$ is greater than N^{90} will be excluded with 90% C.L. under the associated background assumption. We hereafter take a zero-background assumption for simplicity, as *i*BDM-induced events come with distinctive features that known SM processes (e.g., atmospheric neutrino-initiated ones) are hard to mimic (see also discussions in Section 2).¹²

4.1 DarkSide-20k vs. DUNE

Our first exercise is to compare DarkSide-20k and DUNE experiments. Before showing relevant results, we need to explain our event selection scheme for DarkSide-20k. It is basically designed to be best sensitive to the signatures induced by the scattering process between slowly-moving WIMP or WIMP-like dark matter and a nucleon. The scale of

¹²Nevertheless, one may argue with a few plausible possibilities such as neutrino-induced resonance and DIS events involving a handful of mesons which subsequently decay to charged particles. A more systematic discussion will be elaborated in Ref. [77].

typical recoil kinetic energy is expected to be order of 1 - 100 keV, so that detectors are most sensitive to this energy range. In particular, the ionization signal (called S2) is sort of "amplified" in the gas-phase Argon to measure such a small energy deposit. However, in many well-motivated cases, E_1 (or equivalently m_0) is of sub-GeV range, and as a consequence, the typical energy scale of final state visible particles in our signal processes will be several tens of MeV or greater. A potential problem with a large energy deposit is that photomultiplier tubes – which are the agents to measure the amount of deposited energy – may be saturated due to too much amplification beyond their measurement capacity, and thus the associated data analysis would face severe challenges. To avoid this potential issue, we here take a rather tricky strategy to look at only scintillation signal (called S1).¹³ The *i*BDM process under consideration often involves a displaced secondary vertex as discussed in Section 2. Therefore, it would be possible to identify two separated vertices by some dedicated S1-pattern analysis.¹⁴ For illustration, we assume that $a \geq 30$ cm separation is discernible at the DarkSide-20k detector.¹⁵ So, the corresponding acceptance A_{ℓ} at the DarkSide-20k detector is calculated by checking if the secondary vertex is not only within the associated detector fiducial volume but separated from the primary vertex by more than 30 cm. We find that the resultant A_{ℓ} is well accommodated by a different, empirical fit template¹⁶:

$$A_{\ell} = c_1' \exp\left[-c_2' \left(\frac{\ell}{c_3'} + \frac{c_3'}{\ell}\right)^{c_4'}\right] \text{ for } \ell \ge 0, \qquad (4.1)$$

where c'_i (i = 1, 2, 3, 4) are fit parameters. No other cuts associated with energy and angle are imposed, so that A_ℓ can be directly translated to final signal acceptance A.

The results are displayed in Figure 7, where we compare experimental sensitivities which would be achieved in the DarkSide-20k and DUNE experiments in the plane of m_X vs. ϵ . The brown-shaded covers the current excluded regions whose boundary values are extracted from Refs. [103] and [104] for Scenario I and Scenario II, respectively. We assume 1-year exposure for concreteness and apply the same selection criteria listed in the previous section, for DUNE. The upper-left panel is for Scenario I, contrasting DarkSide-20k-20t·yr (red lines) and DUNE-40kt·yr (blue lines) in the proton (solid lines) and electron (dashed lines) channels for a reference point defined by $(E_1, m_1, m_2) = (250, 5, 15)$ MeV. We see that DarkSide-20k can cover a decent range of parameter space in spite of 2,000 times smaller fiducial mass than DUNE. Being aware that the scattering cross section is quadratic in ϵ and A_{ℓ} decreases as ϵ^2 , we estimate that a 2,000 times smaller target mass would lead about 6.7 ($\approx 2000^{1/4}$) times degradation in probing ϵ values. This sort of rough estimation goes through the electron channel, as DUNE can explore down to ~ 10 times smaller ϵ for

 $^{^{13}}$ We expect that *i*BDM-induced S1 are rather strong unlike WIMP-induced ones.

¹⁴Here we do not claim or justify at all that this way of analysis is viable, which is certainly up to experimentalists' effort and not within the scope of this paper. However, we bring readers' attention to e.g., DEAP-3600 [99–101] in which an interaction vertex is identified only with a set of S1 signals.

¹⁵For example, DEAP-3600 [99–101] claims a resolution of ~ 10 cm for a single vertex. As there are two vertices in a signal event, we believe that our assumption here is reasonable.

 $^{^{16}}$ It is inspired by the fit template introduced in Ref. [102].

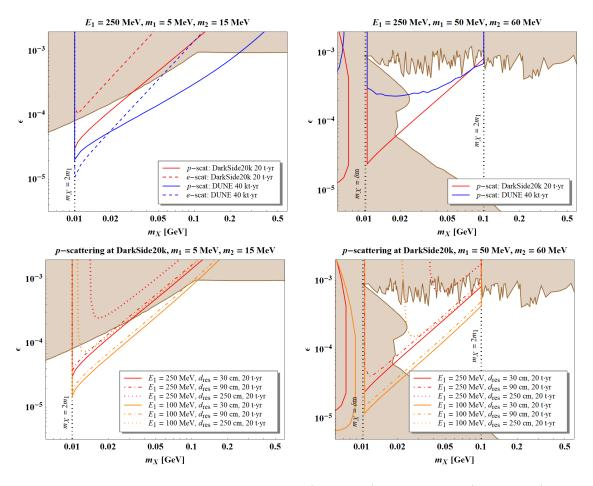


Figure 7. Experimental sensitivities for Scenario I (left panels) and Scenario II (right panels) in the $m_X - \epsilon$ plane. The brown-shaded regions are the current exclusion limits which are extracted from Refs. [103] and [104] for Scenario I and Scenario II, respectively. The upper-left panel compares DarkSide-20k-20t-yr (red lines) and DUNE-40kt-yr (blue lines) in the proton (solid lines) and electron (dashed lines) channels for $(E_1, m_1, m_2) = (250, 5, 15)$ MeV, while the upper-right panel compares them only in the proton channel for $(E_1, m_1, m_2) = (250, 50, 60)$ MeV. The lower panels compare proton-channel coverages between two E_1 values with three different $d_{\rm res}$ values only for DarkSide-20k-20t-yr. See the text for a more detailed discussion.

a given m_X . $E_{\rm th}$ for electrons at DUNE is sufficiently low relative to the chosen E_1 and effectively no minimum required length for displaced vertices (due to its mm-scale position resolution) unlike DarkSide-20k together with a bigger detector length scale. However, when it comes to the proton channel, the ϵ reach at DarkSide-20k is degraded only by a factor of ~ 2 at $m_X = 0.01$ GeV. The reason for this is that no energy and angular cuts are imposed for DarkSide-20k whereas an application of sizable energy threshold and angular separation cuts away a certain fraction of events at DUNE. On the other hand, recoil proton gets harder in increasing m_X so that threshold affects less and the difference in the ϵ coverage gets gradually larger. Another phenomenon to find here is that the proton channel is preferred over the electron one in both DarkSide-20k and DUNE experiments. In the previous section we observe that the *p*-scattering is more advantageous as E_1 decreases. Especially, in order for DarkSide-20k to attain some signal sensitivity, smaller E_1 values are necessary because the relatively small mass of DarkSide-20k can be compensated by a large flux induced by a small $m_0(=E_1)$ [see Eq. (2.2)]. Therefore, the search for BDM signals in the proton channel is better motivated at DarkSide-20k.

In the lower-left panel, we examine the expected experimental sensitivity for $E_1 = 100$ MeV. Because of energy threshold, DUNE has no sensitivity to this reference point. Since a smaller E_1 implies a larger χ_1 flux, the resultant parameter coverage becomes wider. We further investigate the dependence of experimental sensitivities on the vertex resolution (denoted by $d_{\rm res}$), employing two more different values, $d_{\rm res} = 90$ cm and $d_{\rm res} = 250$ cm. We see that $d_{\rm res} = 90$ cm still allows to explore a similar range of parameter space. By contrast, $d_{\rm res} = 250$ cm rapidly reduces the regions to probe because $d_{\rm res}$ becomes comparable to the detector length scale of DarkSide-20k.

Moving onto the experimental sensitivities for Scenario II, we demonstrate our results for $(E_1, m_1, m_2) = (250, 50, 60)$ MeV, in the upper-right panel of Figure 7. Since the chosen parameter values forbid χ_1 from up-scattering to a χ_2 of 60 MeV in the electron channel, we report only results in the proton channel. Unlike the previous case, DarkSide-20k can explore a wider range of parameter space than DUNE can, mainly due to the threshold for proton. As we argued in Section 3, recoil proton is likely to be softer in decreasing m_X so that many events at DUNE do not pass the $E_{\rm th}$ criterion for proton. Again this clearly shows how the energy threshold affects the experimental sensitivity.

An interesting phenomenon worth mentioning is that there exists a finite range of m_X near $m_X = \delta m$ for which no signal sensitivity is essentially available in both experiments. But the underlying reasons for the individual ones are quite different. Note that χ_2 decays to an on-shell X below the $m_X = \delta m$ line so that the potentially long-lived particle is $X(\chi_2)$ below (above) the line. For a given ϵ value, χ_2 (undergoing a three-body decay) is much more long-lived than the on-shell X. For DarkSide-20k, the on-shell X usually decays rather "promptly" with respect to the given $d_{\rm res}$, and as a result, two vertices are not resolvable. However, in decreasing m_X , the on-shell X becomes significantly boosted, so that the laboratory-frame life time can be significantly dilated. Hence, DarkSide-20k restores the signal sensitivity for lighter m_X . When it comes to DUNE, the electron and positron coming from the on-shell X are not energetic enough to overcome the energy threshold. For the chosen set of parameter values, the scattered χ_2 is not much boosted. Just below $m_X = \delta m$, the produced X is (roughly) as boosted as χ_2 so that its energy is no more than $m_X \times E_1/m_2 \approx 40$ MeV with $m_X = 10$ MeV and the maximal boost of χ_2 assumed (i.e., $\gamma_2 < E_1/m_2$). Therefore, each of the positron and electron carries away ~ 20 MeV which is below the threshold. However, as m_X gets smaller, the electron (positron) emission direction relative to its own boost direction and/or the boost direction of X comes into play. Therefore, a certain fraction of events can pass the selection criteria and the signal sensitivity starts to grow again.

We next show the expected sensitivity for $E_1 = 100$ MeV in the lower-right panel of Figure 7 just as in the case of Scenario I and see the potential of probing a wider range of parameter space. The dependence of experimental sensitivities on the vertex resolution is also investigated for completeness. We again find that experimental sensitivities mildly depend on $d_{\rm res}$ unless it is comparable to the detector length scale of DarkSide-20k.

One should be mindful that in this analysis we did not include a potential contribution from the coherent scattering of χ_1 off target nuclei. The reason is that the energy of incoming χ_1 is 100 MeV or more so that we expect that the majority of events happen via an incoherent scattering process. Nevertheless, it is fair to say that the chance that the momentum transfer (to the target) falls below $\mathcal{O}(10 \text{ MeV})$ may not be negligible even for $E_1 = 250 \text{ MeV}.^{17}$ In this context, our reference E_1 values may be in a regime far from concluding either a full coherent or full incoherent scattering. However, we believe that our approach using the incoherent scattering cross section $\sigma_{\chi_1 p}$ is rather conservative since the coherent nuclear scattering would be enhanced by the atomic number of a target nucleus for dark gauge boson scenarios.

4.2 DUNE vs. HK

The next exercise is to contrast DUNE and HK experiments. The total mass of HK detectors is about 10 times larger than that of DUNE far detectors. On the other hand, the DUNE detectors are expected to fulfill more precise measurements thanks to the LArTPC technology. Therefore, it is expected that they both would show a similar level of performance in the search for *i*BDM signals for a given amount of time exposure. Our main results are displayed in Figure 8.

First of all, the upper-left panel shows sensitivities with respect to Scenario I, which would be achievable in the electron (dashed lines) and proton (solid line) channels in the DUNE (blue lines) and HK (green line) experiments, for a reference point defined by $(E_1, m_1, m_2) = (500, 5, 15)$ MeV. Event selections for DUNE and HK are done according to selection criteria described in Section 3.3, and again 1-year data collection is assumed. Note that here the proton channel is not available in HK because E_1 is too small for any single recoil proton to overcome the relevant threshold. Comparing the electron channel, we see that both experiments show similar coverage. The chosen m_1 is close to m_e so that the four final state particles (i.e., e^-, e^-, e^+ , and χ_1 ,) tend to equally share the incoming energy. Therefore, in a large fraction of events, all three electrons have an energy greater than 0.1 GeV. This implies that other choices of m_1 would result in smaller coverage of HK because of harder selection cuts. Now comparing the *e*-scattering and *p*-scattering in DUNE, one should notice that the latter wins over the former as m_X increases whereas the trend is reverse toward smaller m_X . This agrees with the observation made in Sections 3.2 and 3.3 that the *e*-scattering channel becomes competitive as m_1 and m_X decrease.

We next raise E_1 , m_1 and m_2 , reporting the associated result in the lower-left panel of Figure 8. Increasing E_1 essentially means a reduction of the χ_1 flux, so one would naively expect that HK shows wider coverage due to its 10 times bigger mass. We find, however, that selection cuts indeed matter over the detector fiducial mass. Relatively larger energy threshold often forces events to fall in the collimated regime where the angular separation plays a crucial role, in turn. On the other hand, keeping a sufficient angular distance

¹⁷A more quantitative statement will be available, provided that a dedicated study is preceded. However, this is beyond the scope of our work here, so we leave it for future. See also a very recent study in Ref. [38].

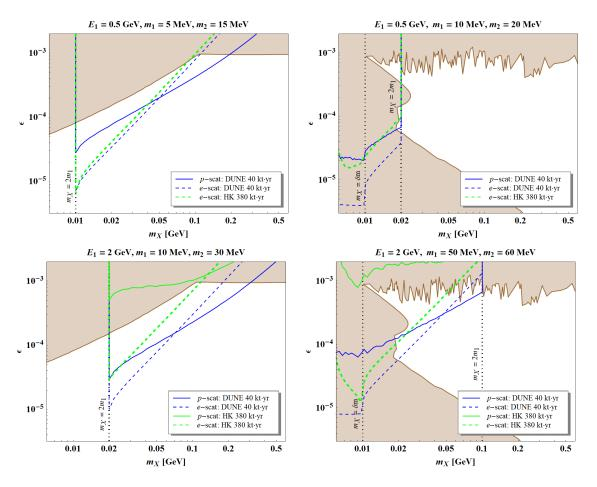


Figure 8. Experimental sensitivities achievable in the electron (dashed lines) and proton (solid lines) channels, in the $m_X - \epsilon$ plane. The left (right) panels compare DUNE-40kt-yr (blue lines) and HK-380kt-yr (green lines) for Scenario I (Scenario II) with two different reference points.

often forces (some) final state particles to be soft relative to threshold. Therefore, a right balance between the two factors, in general, would be desired like the previous case in order to accomplish better experimental sensitivities. Now the proton channel becomes available because E_1 is large enough to allow for $p_p > 1.07$ GeV. However, the same, above-described argument applies to the proton scattering more stringently, and as a result, it enables us to probe only excluded regions.

We perform similar exercises for Scenario II and present the results in the right panels of Figure 8. As before, the upper and lower ones are for $E_1 = 0.5$ GeV and $E_1 = 2$ GeV, respectively. Basically, similar interpretations are relevant here. Unlike the study in DarkSide-20k vs. DUNE, no discontinuity around the line of $m_X = \delta m$ arises because both E_1 values are sufficiently large. Nevertheless, we observe some sort of transition about the line. Interestingly, sensitivities in the proton channel get worse in decreasing m_X . For the *p* scattering, χ_2 typically takes away more energy than the proton because $m_p \gg m_1, m_2$. This implies that the on-shell *X*, which is now long-lived, becomes more boosted in decreasing m_X , so that not only resultant A_ℓ drops rapidly but the e^-e^+ pair from the X decay becomes more merged. In particular, HK is affected by the latter effect more than DUNE. On the contrary, χ_2 in the electron channel is not as much boosted as that in the proton channel so that the above-mentioned effects are not substantial.

4.3 HK vs. DeepCore

As the final exercise, the DeepCore experiment is compared to the HK experiment. Unlike DUNE and HK, DeepCore does not see charged particle-induced tracks (except muons) but measures cascade-type signatures. Therefore, if all three final state particles come out of a single point (within the detector vertex resolution), it is (almost) impossible to distinguish it from a true recoil-only event. To get around this issue, we take a rather simplified strategy; any event showing double (displaced) cascades will be tagged as signal. (See Ref. [105] for a double-cascade signal in the context of heavy neutrino-accompanying processes.) A τ neutrino would give rise to a double-cascade event, but it would have to carry (at least) sub-PeV energy which is much away from the energy scale of interest here. From a comparison between IceCube and DeepCore detector arrays, we estimate that ~ 5 meters distance is resolvable in DeepCore. The following selection criteria are applied:

- i) $p_e^{\text{recoil}} > 10 \text{ GeV}, p_{e^+e^-}^{\text{secondary}} > 10 \text{ GeV}$, and
- ii) the secondary vertex should appear in the detector fiducial volume and be at least 5 meters away from the primary vertex.

The second requirement in i) means that the energy deposit by the e^-e^+ pair should be collectively greater than 10 GeV threshold. The main spirit behind criterion ii) is similar to that for DarkSide-20k, so we adopt the same strategy to calculate the corresponding A_{ℓ} .

In this analysis, we slightly modify the selection criteria for HK as well; for a fairer comparison we do not demand an angular separation of 3° for the electron-position pair emitted from the secondary vertex. As we will show shortly, the E_1 value under consideration is as large as order several tens of GeV. In such an energy regime, potential backgrounds are expected scarce so that some selection cuts may be relaxed appropriately. However, a more detailed discussion is not a focus of this work. We simply assume that the aforementioned selections and modifications will allow for a zero-background analysis.¹⁸

Unlike the previous two exercises, we report the results only in the electron channel. In particular, any (isolated) recoil proton cannot exceed the energy threshold of the DeepCore experiment. Furthermore, considering the required energy scales relevant to DeepCore, the proton-involved (incoherent) scattering processes are not dominant. The χ_1 -induced DIS would come into play. According to our discussion in Section 3.1, however, we may have to collect the data for $\gtrsim 10$ years in much of the parameter space of interest in order to reach the expectation of having a single event, before multiplying the acceptance. Nevertheless, it is worth to look into DIS-induced events with large values of E_1 as the effective mass of DeepCore is at least ~ 5 Mt. We leave the relevant dedicated analysis to the future [106].

We finally demonstrate experimental sensitivities for Scenarios I and II in the left and right panels of Figure 9, respectively. DeepCore–5Mt·yr and HK–380kt·yr are color-coded

¹⁸Even in the case of non-zero background, the main messages that we will deliver still hold.

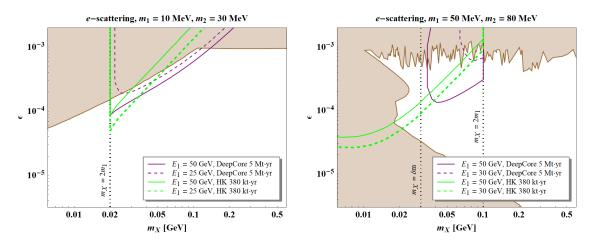


Figure 9. Experimental sensitivities achievable in the electron channel, in the $m_X - \epsilon$ plane. The left panel (right panel) compares DeepCore-5Mt·yr (purple lines) and HK-380kt·yr (green lines) for Scenario I (Scenario II) with two different reference points.

by purple and green. In the left panel, we first contrast the sensitivities with $(E_1, m_1, m_2) = (50, 0.01, 0.03)$ GeV. The incoming energy is enough to overcome the threshold in DeepCore. On the other hand, the associated χ_1 flux is not large, so DeepCore is better motivated due to its ~ 13 times larger effective mass. However, we see that as smaller E_1 (here $E_1 = 25$ GeV) is assumed, DeepCore quickly loses signal sensitivity because of the energy threshold, while HK achieves improved sensitivity due to a higher χ_1 flux.

Similar phenomenon can be observed for Scenario II (see the right panel). For larger E_1 , DeepCore would be better motivated, but for smaller E_1 hypotheses, the sensitivity of DeepCore falls rapidly, motivating detectors which are sensitive to smaller energy deposit. Here we see that DeepCore has no signal sensitivity below the $m_X = \delta m$ line. The reason is that in this regime an on-shell X is created and decays quickly within 5 meters, i.e., no double-cascade signature arises. The chosen mass spectrum indeed does not let χ_2 decay late even when $m_X > \delta m$. So, the acceptance A_ℓ at HK does not change drastically across the $m_X = \delta m$ line and both of the HK curves do not show an appreciable kink structure around the line.

Before moving on to the concluding section, we make a couple of noteworthy comments. Since DeepCore comes with an effective mass of 5 Mt, a few years of data taking could make it sensitive to parameter space with $E_1 \gtrsim 1$ TeV, which is far beyond the reach of other experiments. More interestingly, such a large E_1 allows χ_1 to up-scatter to a much heavier state so that visible particles other than an electron-positron pair can be emitted from the secondary interaction vertex (see Section 2). For example, the *e*-scattering channel with $E_1 > 100$ GeV may accompany $\mu^+\mu^-$ in the final state. This is certainly an interesting enough possibility, as it may induce a signature of a cascade plus a track (from different vertices). We reserve the subject for future work [106].

5 Conclusions

The search for boosted dark matter has received rising interest as an alternative approach to probe dark sector physics including cosmological dark matter. Several dark matter model frameworks have been proposed in order to give rise to boosted dark matter in the universe today: for example, two-component dark matter scenario [25, 26, 47, 48], Z₃stabilized dark matter models carrying semi-annihilation processes [49], models involving dark matter-induced nucleon decays [50], models with decaying super-heavy particles [29, 30, 51], or cosmic-ray induced energetic dark matter scenarios [52–54]. Many ongoing and future dark matter direct detection and neutrino experiments can observe signals induced by boosted dark matter, and a host of phenomenological studies have proposed search strategies, channels, and sources of boosted dark matter [25, 27–34, 36–38, 45– 48, 50–54, 77, 78], with regard to those experiments. The relevant field of research is rather new and systematic approaches toward devising clever search schemes are absent. A more efficient design to dig out elusive boosted dark matter signals is of great importance especially at the earlier stage of experiments, improving sensitivity to BDM models.

In light of this situation, we performed a dedicated study to address the issue above, taking a benchmark model, namely, a two-component dark matter scenario with boosted (lighter) dark matter scattering off either electron or proton. We allowed the boosted dark matter χ_1 to scatter off not only elastically (i.e., eBDM) but inelastically (i.e., iBDM) to a heavier unstable dark-sector state χ_2 which further decays back into the lighter dark matter and additional secondary (visible) particles. For each of the two possible scenarios, the scattering cross sections of boosted dark matter via electron and proton targets were carefully investigated. Deep inelastic scattering cross sections were included in association with the proton scattering.¹⁹ We have found that the DIS contribution is negligible in the total proton scattering cross section, as far as the mass of the particle mediating the interaction between boosted dark matter and SM particles is not significantly larger than the typical energy scale to induce a DIS. A parameter choice for which the DIS dominates over the proton scattering cross section typically results in a tiny total cross section so that the proton channel becomes irrelevant unless the detector of interest comes with a huge volume to compensate for the small signal rate. Therefore, treating the proton itself as a target suffices when one considers the cross section of boosted dark matter scattering-off a proton. We emphasize that the generic conclusions here readily hold for other scenarios involving boosted/relativistic dark matter (e.g., scenarios with cosmological dark matter decaying to lighter dark matter, fixed target experiments), as our study was done with respect to the energy of incoming boosted dark matter.

We then compared electron scattering and proton scattering channels in both of elastic and inelastic boosted dark matter signals. We first performed simplified comparisons assuming a perfect detector (i.e., perfect energy/angular resolutions, no energy thresholds, etc.) simply to develop our intuition. We found that the proton scattering channel is better motivated as hypothesized m_1 and m_X increase. The proton channel is also advantageous if the underlying model assumption is an *i*BDM process with a large mass difference be-

¹⁹Recently, a DIS module for eBDM is implemented in GENIE [107].

tween χ_1 and χ_2 . We then took some realistic effects into account such as energy threshold, angular resolution, and tagging efficiency for the displaced vertex. To show the dependence on detector types, we performed separate studies on a DUNE-like LArTPC detector and a HK-like Cherenkov detector. For the former type, most of the observations made in the simplified study are relevant. On the other hand, for the latter type, the electron channel becomes competitive in a broader range of kinematically allowed parameter space. We, however, observed that (relatively) hard cuts associated to the HK-like detector significantly reduce not only the range of accessible parameter space but the expected number of signal events in the search for *i*BDM. Therefore, it seems that ameliorating experimental performance relevant to the event selection is an inevitable task toward improved signal sensitivities.

We finally conducted example analyses in our benchmark detectors: DarkSide-20k, DUNE, Hyper-K, and DeepCore. Experimental data, which would be collected at those detectors, was interpreted in terms of coverage in the plane of dark gauge boson mass vs. kinetic mixing parameter, as our benchmark model to describe interactions between χ_1 and SM particles involves a dark gauge boson. We found that relevant experimental sensitivities highly depend on various detector specifications such as geometry, energy threshold, resolutions, and so on. Thus, an optimized (BDM or BDM-like signal) search scheme can be established up on multilateral considerations about those factors. Detectors with a small volume and small threshold (e.g., DarkSide-20k) are better for searching for signatures induced by less energetic boosted χ_1 , whereas those with a large volume and large threshold (e.g., DeepCore) can be sensitive to signal events coming from high energetic boosted χ_1 although the associated χ_1 flux is often small. A more precise measurement/reconstruction of final state visible particles can help smaller-volume detectors achieve experimental sensitivities comparable to larger-volume detectors.

Acknowledgments

We thank Joshua Berger, Joshua Isaacson, Anne Schukraft, Yun-Tse Tsai, and Jaehoon Yu for insightful discussions. Fermilab is operated by Fermi Research Alliance, LLC, under Contract No. DE-AC02-07CH11359 with the US Department of Energy. DK, JCP, and SS appreciate the hospitality of Fermi National Accelerator Laboratory. The work of DK was supported in part by the Department of Energy under Grant No. DE-FG02-13ER41976/DE-SC0009913 and is supported in part by the Department of Energy under Grant de-sc0010813. The work of JCP is supported by the National Research Foundation of Korea (NRF-2019R1C1C1005073 and NRF-2018R1A4A1025334). The work of SS was supported by the National Research Foundation of Korea (NRF-2017R1D1A1B03032076 and NRF-2020R111A3072747). This work was performed at the Aspen Center for Physics, which is supported by National Science Foundation grant PHY-1607611. SS would like to express a special thanks to the Mainz Institute for Theoretical Physics (MITP) of the Cluster of Excellence PRISMA+ (Project ID 39083149) for its hospitality and support.

A Cross Section Formulas and Analysis Details

A.1 Incoherent scattering

We first recall the matrix element squared for the process $\chi_1 T \to \chi_2 T$ with T being the associated target (i.e., T = e or p) [34]:

$$\overline{|\mathcal{M}|}^{2} = \frac{8(\epsilon e g_{12})^{2} m_{T}}{\{2m_{T}(E_{2} - E_{1}) - m_{X}^{2}\}^{2}} \times \left[\mathcal{M}_{0}(F_{1} + \kappa F_{2})^{2} + \mathcal{M}_{1}\left\{-(F_{1} + \kappa F_{2})\kappa F_{2} + \frac{E_{1} - E_{2} + 2m_{T}}{4m_{T}}(\kappa F_{2})^{2}\right\}\right], \quad (A.1)$$

where $E_{1(2)}$ is the $\chi_{1(2)}$ energy measured in the laboratory frame. Here \mathcal{M}_0 and \mathcal{M}_1 are defined as

$$\mathcal{M}_0 = \left[m_T(E_1^2 + E_2^2) - \frac{\delta m^2}{2} (E_2 - E_1 + m_T) + m_T^2(E_2 - E_1) + m_1^2 E_2 - m_2^2 E_1 \right], (A.2)$$

$$\mathcal{M}_{1} = m_{T} \left[\left(E_{1} + E_{2} - \frac{m_{2}^{2} - m_{1}^{2}}{2m_{T}} \right)^{2} + \left(E_{1} - E_{2} + 2m_{T} \right) \left(E_{2} - E_{1} - \frac{\delta m^{2}}{2m_{T}} \right) \right], \quad (A.3)$$

where $\delta m \equiv m_2 - m_1$. In the laboratory frame, the differential scattering cross section is

$$\frac{d\sigma}{dE_T} = \frac{m_T}{8\pi\lambda(s, m_T^2, m_1^2)} \overline{|\mathcal{M}|}^2, \qquad (A.4)$$

where $E_T = m_T + E_1 - E_2$ is the energy of the recoiling target and $\lambda(x, y, z) = (x - y - z)^2 - 4yz$. The kinematically allowed maximum and minimum of E_T , defined as E_T^+ and E_T^- , are

$$E_T^{\pm} = \frac{s + m_T^2 - m_2^2}{2\sqrt{s}} \frac{E_1 + m_T}{\sqrt{s}} \pm \frac{\lambda^{1/2}(s, m_T^2, m_2^2)}{2\sqrt{s}} \frac{p_{\chi_1}}{\sqrt{s}}, \qquad (A.5)$$

where $p_{\chi_1} = \sqrt{E_1^2 - m_1^2}$.

Let us explain how to calculate the terms in $\mathcal{M}_1 \times (\text{form factors})$, following Ref. [108]. In the matrix element, the vertex $\bar{u}(p_p)\gamma^{\mu}u(p_0)$ should be replaced by $\bar{u}(p_p)\Gamma^{\mu}u(p_0)$, where p_p is the 4-momentum of the recoiling proton while p_0 is the 4-momentum of the proton at rest before the scattering. We then express Γ^{μ} in terms of F_1 and F_2 as follows:

$$\Gamma^{\mu} = F_1(q^2)\gamma^{\mu} + \kappa F_2(q^2) \frac{i\sigma^{\mu\nu}q_{\nu}}{2m_p} , \qquad (A.6)$$

where q^{ν} is the transferred energy and momentum, i.e., $p_1^{\nu} - p_2^{\nu} = p_p^{\nu} - p_0^{\nu}$, and the anomalous magnetic moment $\kappa = 1.79$ (-1.91) for the proton (neutron). For the proton, the form factors are related with the Sachs electric and magnetic form factors G_E and G_M such that

$$F_1 = \frac{G_E + \frac{Q^2}{4m_p^2}}{1 + \frac{Q^2}{4ma_p^2}} , \qquad (A.7)$$

$$\kappa F_2 = \frac{G_M - G_E}{1 + \frac{Q^2}{4m_\pi^2}} , \qquad (A.8)$$

for $Q^2 = -q^2 = 2(E_p - m_p)m_p$. Note that q^2 is negative for $E_p > m_p$ due to the metric (1, -1, -1, -1). The Rosenbluth formula in conjunction with experimental measurements shows the following dipole approximation

$$G_E = \frac{G_M}{\mu_p} = \left(1 + \frac{Q^2}{0.71 \,\text{GeV}^2}\right)^{-2} \,, \tag{A.9}$$

up to around $Q^2 \sim 10 \,\text{GeV}^2$ with $\mu_p = (1 + \kappa_p)e/(2m_p) = 2.79 \,[109]^{20}$ The form factors are also related as

$$G_M = F_1 + \kappa_p F_2$$
, $G_E = F_1 - \frac{Q^2}{4m_p^2} \kappa_p F_2$. (A.10)

For the purpose of understanding several phenomena in a semi-analytic manner, we further provide the approximated formulas of the cross sections. Recollect that for the proton channel, the differential cross section $d\sigma_{\chi_1p}/dp_p$ is peaking toward $p_p \ll m_p$ so that the denominator of the matrix element stemming from the *t*-channel dark gauge boson exchange can be approximated to $\{2m_p(E_2 - E_1) - m_X^2\}^2 \simeq (p_p^2 + m_X^2)^2$. Also, the phase function $\lambda(s, m_p^2, m_1^2) = 4m_p^2(E_1^2 - m_1^2)$. Hence, the differential cross section is approximately written as

$$\frac{d\sigma_{\chi_{1p}}}{dp_{p}} \simeq \frac{p_{p}}{\sqrt{m_{p}^{2} + p_{p}^{2}}} \frac{m_{p}}{8\pi \cdot 4m_{p}^{2}(E_{1}^{2} - m_{1}^{2})} \frac{8(\epsilon eg_{12})^{2}m_{p}}{(p_{p}^{2} + m_{X}^{2})^{2}} \\
\times 2m_{p}E_{1}^{2} \left[1 - \frac{p_{p}^{2}}{2m_{p}E_{1}} - \frac{p_{p}^{2}}{4E_{1}} - \frac{m_{1}^{2}p_{p}^{2}}{4m_{p}^{2}E_{1}^{2}} - \frac{\delta m}{2E_{1}} \left\{ \frac{2m_{1}}{m_{p}} + \frac{\delta m}{E_{1}} \left(1 + \frac{E_{1}}{m_{p}} - \frac{p_{p}^{2}}{4m_{p}^{2}} \right) \right\} \right] \\
= \frac{p_{p}}{\sqrt{m_{p}^{2} + p_{p}^{2}}} \frac{(\epsilon eg_{12})^{2}m_{p}E_{1}^{2}}{2\pi(E_{1}^{2} - m_{1}^{2})(p_{p}^{2} + m_{X}^{2})^{2}} \left[1 - \frac{p_{p}^{2}}{2m_{p}E_{1}} - \frac{p_{p}^{2}}{4E_{1}^{2}} - \frac{m_{1}^{2}p_{p}^{2}}{4m_{p}^{2}E_{1}^{2}} - \frac{\delta m}{2E_{1}} \left\{ \frac{2m_{1}}{m_{p}} + \frac{\delta m}{E_{1}} \left(1 + \frac{E_{1}}{m_{p}} - \frac{p_{p}^{2}}{4m_{p}^{2}E_{1}^{2}} - \frac{\delta m}{4m_{p}^{2}E_{1}^{2}} - \frac{\delta m}{2E_{1}} \left\{ \frac{2m_{1}}{m_{p}} + \frac{\delta m}{E_{1}} \left(1 + \frac{E_{1}}{m_{p}} - \frac{p_{p}^{2}}{4m_{p}^{2}} \right) \right\} \right], \quad (A.11)$$

up to $\mathcal{O}(p_p^4/m_p^4)$, with the contributions by the form factors neglected. Note that we used the chain rule $d\sigma_{\chi_1p}/dp_p = (\partial E_p/\partial p_p)(d\sigma_{\chi_1p}/dE_p)$ to obtain Eq. (A.11) from Eq. (A.4). The first factor compensates the increase of $d\sigma_{\chi_1p}/dE_p$ in decreasing p_p (for $p_p < m_p$) and thus the differential cross section culminates around a value of $p_p \ll m_p$ as in FIG. 2 of Ref. [34]. Neglecting the extra terms suppressed by $p_p^2/m_p E_1$, p_p^2/E_1^2 , and p_p^2/m_p^2 , we find that the differential cross section peaks around

$$p_p = m_p \sqrt{\frac{3\left(-1 + \sqrt{1 + \frac{16m_X^2}{9m_p^2}}\right)}{8}}$$
(A.12)

$$\simeq \frac{m_X}{\sqrt{3}}, \text{ if } m_X^2 \ll m_p^2.$$
 (A.13)

²⁰Note, however, that the ratio of the electric and magnetic form factor $\mu_p G_E/G_M$ decreases from 1 for larger $Q^2 > 1 \,\text{GeV}^2$ from the high precision double polarization experiments [110, 111]. In our analysis, we assume that keeping the dipole approximation for $Q^2 \leq 4 \,\text{GeV}^2$ is reasonable in the region of elastic scattering of our proton target.

In the parameter region holding the relations $\delta m \ll E_1$ and $m_1 \ll E_1$, Eq. (A.11) can be further simplified to

$$\frac{d\sigma_{\chi_1 p}}{dp_p}\Big|_{E_1 \gg \delta m, m_1} \simeq \frac{p_p}{\sqrt{m_p^2 + p_p^2}} \frac{(\epsilon e g_{12})^2 m_p}{2\pi (p_p^2 + m_X^2)^2} \left[1 + \mathcal{O}\left(\frac{m_1^2}{E_1^2}, \frac{p_p^2}{E_1^2}, \frac{p_p^2}{m_p E_1}, \frac{\delta m m_1}{E_1 m_p}, \frac{(\delta m)^2}{E_1^2}\right) \right].$$
(A.14)

We warn that $E_1 \gg \delta m$ is, in principle, not always true in our parameter region, but the above approximation is still valid for *e*BDM and some of *i*BDM parameter space.

It is rather challenging to come up with a reasonably simple approximation for e-scattering since m_e is too small for the differential cross section to drop rapidly as increasing p_e . We nevertheless provide the following expressions for the differential cross section in E_e , namely,

$$\frac{d\sigma_{\chi_{1}e}}{dE_{e}} = \frac{m_{e}}{8\pi \cdot 4m_{e}^{2}(E_{1}^{2} - m_{1}^{2})} \frac{8(\epsilon eg_{12})^{2}m_{e}}{(2m_{e}^{2} - 2m_{e}E_{e} - m_{X}^{2})^{2}} \\
\times \left[m_{e}\left\{2E_{1}^{2} + E_{e}^{2} - 2E_{1}E_{e} + m_{1}^{2}\right\} + m_{e}^{2}\left\{2E_{1} - 3E_{e}\right\} + 2m_{e}^{3} - m_{1}^{2}E_{e} \\
+ \delta m \left\{2m_{1}E_{1} + \delta m \left(E_{1} - \frac{E_{e}}{2} + m_{e}\right)\right\}\right] \\
= \frac{(\epsilon eg_{12})^{2}m_{e}E_{1}^{2}}{2\pi(E_{1}^{2} - m_{1}^{2})(2m_{e}^{2} - 2m_{e}E_{e} - m_{X}^{2})^{2}} \\
\times \left[1 + \frac{m_{e} - E_{e}}{E_{1}} + \frac{E_{e}^{2} + m_{1}^{2} - 3m_{e}E_{e} + 2m_{e}^{2}}{2E_{1}^{2}} - \frac{m_{1}^{2}E_{e}}{2E_{1}^{2}m_{e}} \\
+ \frac{\delta m}{E_{1}}\left\{\frac{m_{1}}{m_{e}} + \frac{\delta m}{2E_{1}}\left(\frac{E_{1}}{m_{e}} + 1 - \frac{E_{e}}{m_{e}}\right)\right\}\right],$$
(A.15)

and the differential cross section in p_e ,

$$\frac{d\sigma_{\chi_1 e}}{dp_e} = \frac{p_e}{\sqrt{m_e^2 + p_e^2}} \left. \frac{d\sigma_{\chi_1 e}}{dE_e} \right|_{E_e \to \sqrt{m_e^2 + p_e^2}} \,. \tag{A.16}$$

Note that the term $p_e/\sqrt{m_e^2 + p_e^2}$ is almost one as long as $p_e \gg m_e$. Hence, the differential cross section peaks around $p_e \lesssim m_e$. Moreover, we numerically find that the distribution is rather smooth for $m_e \lesssim p_e \ll E_1$, in contrast to that of $d\sigma_{\chi_1 p}/dp_p$. Interestingly, for $E_1 \gg m_1, \delta m$ and $p_e \gg m_e, m_1$, the value of the differential cross section is almost flat up to

$$p_e = \frac{\left(E_1 + \frac{m_1^2}{2m_e} + \frac{3}{2}m_e\right)\left(m_X^2 - 2m_e^2\right) + 4m_eE_1^2 + 4m_e^2E_1 + 2m_em_1^2 + 8m_e^3}{m_X^2 + 2m_eE_1 + m_1^2 + m_e^2}$$
(A.17)

$$\simeq \frac{E_1(m_X^2 + 4m_e E_1 + 4m_e^2)}{m_X^2 + 2m_e E_1}, \quad \text{if } m_X^2 \gg m_1^2 > m_e^2, \tag{A.18}$$

as long as it is smaller than the maximum E_e^{\max} in Ref. [34]. The flat region becomes wider in increasing E_1 .

A.2 Deep inelastic scattering

We can write the amplitude squared for deep inelastic $\chi_1 + N \rightarrow \chi_2 + X$, as

$$\overline{\left|\mathcal{A}\right|}^{2} = \left(\frac{g_{12}^{2}e\epsilon}{q^{2} - m_{X}^{2}}\right)^{2} \left|D^{\mu\nu}W_{\mu\nu}\right|^{2}, \qquad (A.19)$$

where $D^{\mu\nu}$ and $W^{\mu\nu}$ are the tensors related to the $\chi_{1,2}$ and hadronic vertices, respectively. We call $p_{1,2}$ the four-momentum of $\chi_{1,2}$ and $q^{\mu} \equiv p_1^{\mu} - p_2^{\mu}$ is the momentum transfer. Taking into account non-vanishing masses for the dark sector fermions, we obtain

$$D^{\mu\nu} = g^{\mu\nu} \left[q^2 - (m_1 - m_2)^2 \right] - 2(p_1^{\mu}q^{\nu} + q^{\mu}p_1^{\nu}) + 4p_1^{\mu}p_1^{\nu}, \qquad (A.20)$$

while we parameterize $(k_{\mu}$ is the four-momentum of the target nucleon and $k^2 = M^2$)

$$W_{\mu\nu} = -W_1 \left(g_{\mu\nu} - \frac{q_{\mu}q_{\nu}}{q^2} \right) + \frac{W_2}{M^2} \left[k_{\mu} - \frac{(q \cdot k)q_{\mu}}{q^2} \right] \left[k_{\nu} - \frac{(q \cdot k)q_{\nu}}{q^2} \right].$$
(A.21)

The structure functions $W_{1,2}$ are written in terms of the parton distribution functions (PDFs):

$$W_1 = \frac{f(x)}{2M}, \qquad W_2 = \frac{xf(x)}{E_1 - E_2},$$
 (A.22)

where x is the momentum fraction carried by the parton and f(x) is the associated PDF. A sum over all partons is implicit in Eq. (A.22). Proceeding with a further calculation we obtain

$$\frac{d^2 \sigma_{\text{DIS}}}{dx \, dy} = g_{12}^2 e^2 \epsilon^2 \frac{4f(x)}{32\pi E_1 (Q^2 + m_X^2)} \times \left\{ 2E_1^2 M x (2 - 2y + y^2) - M x (m_1 - m_2)^2 + \left[(m_1^2 - m_2^2)(2 - y) - 2m_1 m_2 y - 2M^2 x^2 y \right] E_1 \right\}.$$
(A.23)

A.3 "Short-cut" scheme

We first prepare an acceptance table for the 10 kt DUNE-like detector module as a function of mean decay lengths of arbitrary long-lived particles. To this end, an arbitrary coordinate (regarded as a primary vertex) is generated in the detector fiducial volume, a random direction is generated,²¹ and then an actual flight distance is also generated according to the decay law with respect to a given mean decay length. From the coordinate, the direction, and the actual flight distance, the secondary vertex point is identified. If it is within the fiducial volume, it is accepted, otherwise rejected. For each of 10,000 decay length values, 100 million pairs of the coordinate and the direction are produced to obtain the acceptance (denoted by A_{ℓ}). Not all decay length values are probed, but we have found that the decay length vs. inverse acceptance is rather well described by a combination of a

²¹Note that an assumption behind this scheme is that the flux of incoming boosted χ_1 is cumulatively isotropic.

Dark Matter	Target	Volu	ıme [t]	Depth	$E_{\rm th}$		Resolu	tion	DID	Run	5.4	
Experiments	Material		Fiducial	[m]	[keV]	Position [cm]	Angular [°]	Energy [%]	PID	Time	Refs.	
DarkSide	LAr	46.4	36.9	3,800	(2)(1)					2012	[1 + 0]	
-50	DP-TPC	kg	kg	m.w.e.	$\mathcal{O}(1)$	$\sim 0.1 - 1$	-	$\lesssim 10$	-	2013-	[112]	
DarkSide	LAr		-	3,800	(2)(1)			< + 0		goal:	[=0]	
-20k	DP-TPC	23	20	m.w.e.	O(1)	$\sim 0.1 - 1$	—	$\lesssim 10$	-	2021-	[79]	
	LXe			3,600						2016		
XENON1T	DP-TPC 2	2.0	2.0 1.3	m.w.e.	$\mathcal{O}(1)$	$\sim 0.1 - 1$	-	-	-	-2018	[113, 114]	
	LXe			3,600						goal:		
XENONnT	DP-TPC	5.9	~ 4	m.w.e.	O(1)	$\sim 0.1 - 1$	-	-	-	2020-	[113]	
DEAP	SP LAr											
-3600	S1 only	3.26	2.2	2,000	$\mathcal{O}(10)$	< 10	-	$\sim 10 - 20$	-	2016-	[99-101]	
DEAP	SP LAr											
-50T	S1 only	150	50	2,000	O(10)	15	-	—	-	-	[99]	
LUX-	LXe									goal:		
ZEPLIN	DP-TPC	7	5.6	1,500	O(1)	$\sim 0.1 - 1$	-	2.5 MeV: 2	-	2020-	[115, 116]	
Neutrino	Target	Volu	me [kt]	Depth	$E_{\rm th}$		Resolution			Run		
Experiments	Material		Fiducial	[m]	[MeV]	Vertex [cm]	Angular [°]	Energy [%]	PID	Time	Refs.	
Experiments	organic	Active	Fiduciai	3,800	[MC V]	vertex [ciii]	Aliguiai	5		> 5.6		
Borexino	LS	0.278	0.1	m.w.e.	~ 0.2	$\sim 9\text{-}17$	-	$\frac{3}{\sqrt{E(MeV)}}$	-	year	[117]	
	LS			m.w.e.		10.10		• • •		~ 10		
KamLAND	LS	1	0.2686	1,000	0.2 - 1	$\frac{12-13}{\sqrt{E(\text{MeV})}}$	-	$\frac{6.4-6.9}{\sqrt{E (MeV)}}$	-	year?	[118, 119]	
					< 1	v = ()		v = ()	$\mu^{\pm} \text{ vs } \pi^{\pm},$	-		
IUNO	TC		00	-00	< 1,	12	μ: 	3	$\mu^- \text{ vs } \pi^-,$ $e^{\pm} \text{ vs } \pi^0:$	goal: 2021-	[100, 100]	
JUNO	LS	_	20	700	goal: 0.1	$\frac{12}{\sqrt{E(\text{MeV})}}$	L > 5 m: < 1,	$\frac{3}{\sqrt{E(\text{MeV})}}$		2021-	[120-122]	
							L > 1 m: < 10	20(E + 0.4CW)	difficult			
		m (1			90			$e: 20 \ (E < 0.4 \ \text{GeV}),$	1	10.14		
DUND	I A TDG	Total:	> 10	1500	e: 30,	< 1 0		$10 \ (E < 1.0 \ \text{GeV}),$	good +	10 kt:	[77 00 04]	
DUNE	LArTPC	17.5	$\gtrsim 10$	1500	p:	$\lesssim 1-2$	$e, \mu: 1,$	$2 + \frac{8}{\sqrt{E/\text{GeV}}} \ (E > 1.0 \text{ GeV})$	e, μ, π^{\perp}, p	2026-,	[77, 80-84]	
		$\times 4$	$\times 4$		21-50		$\pi^{\pm}, p, n: 5$	$p: 10 \ (E < 1.0 \ \text{GeV}),$	separation	20 kt:		
								$5 + \frac{5}{\sqrt{E/\text{GeV}}} \ (E > 1.0 \text{ GeV})$		2027-		
	Water	Total:			e: 5,	5 MeV: 95,	10 MeV: 25,	10 MeV: 16,	e, μ :	$\gtrsim 14$		
SK	Cherenkov	50	22.5	1,000	p:485	10 MeV: 55,	0.1 GeV: 3,	1 GeV: 2.5	good	year	[123 - 125]	
						20 MeV: 40	1.33 GeV: 1.2		0	0	. ,	
		Total:		Japan:		5 MeV: 75.			e, μ :			
	Water	258	187	650,	e:<5,	10 MeV: 45,	similar	better	good,	goal:		
HK	Cherenkov	$\times 2$	$\times 2$	Korea:	p:485	15 MeV: 40,	to SK	than SK	$\pi^0, \pi^{\pm}:$	2027-	[85 - 87]	
				1,000	1	0.5 GeV: 28			mild			
Neutrino	Target	Eff	ective	Depth	$E_{\rm th}$		Resolu	tion		Run		
Telescopes	Material		me [Mt]	[m]	[GeV]	Vertex [m]	Angular [°]	Energy [%]	PID	Time	Refs.	
relescopes	Ice		$eV: \sim 30$,	1,450	[dev]	vertical: 5,	μ -track: ~ 1,	100 GeV: 28,	only	2011-		
IceCube	Cherenkov		$eV: \sim 30$, $eV: \sim 200$	I,450 Ice	~ 100	horizontal: 15	shower: ~ 30	1 TeV: 16	μ	(2008)	[89, 126]	
	Ice		$eV: \sim 200$ $eV: \sim 5.$	2,100	~ 10			μ -track: ~1,	1 101.10	only	2011-	
DeepCore	Cherenkov		$eV: \sim 3$, $eV: \sim 30$	2,100 Ice		~ 10 better	shower: $\gtrsim 10$	-	μ	(2010)	[88, 89]	
IceCube Ice		100 G		2,150		much	$5 \text{ GeV}: \sim 20,$		only	goal:		
Upgrade	Cherenkov		_	2,150 Ice	$\mathcal{O}(1)$	better	$5 \text{ GeV} \approx 20$, 10 GeV: ~ 15	-	v	goan: 2023	[127]	
Opgrade	Ісе	1.0	$V: \geq 1$,	2,100			$10 \text{ GeV} \approx 15$ 1 GeV: 25,	1 GeV: 55,	μ only		> [128 129]	
PINGU	Cherenkov		$V: \gtrsim 1$, eV: ~ 5	2,100 Ice	~ 1	much	1 GeV: 25, 10 GeV: 10		•	> 2023		
		10 G	ev:∼ə		50	better		10 GeV: 25	μ	2023		
Gen2	Ice Cherenkov	~ 10	10 Gt	1,360 Ice	~ 50 TeV	worse	μ -track: < 1	-	only	- [13	[130]	
	L Unerenkov			Ice	Tev		shower: ~ 15		μ			

Table 3. A summary of detector specifications in various large-volume dark matter and neutrino experiments. The numbers in the Active Volume entry for DUNE, SK, and HK are the values of their total volume. Note that $p_p = 1.07$ GeV corresponds to $E_{\rm th} \simeq 485$ MeV for SK/HK. [PID: particle identification, LAr/LXe: liquid argon/xenon, DP/SP: dual/single phase, TPC: time projection chamber, S1: prompt primary scintillation, LS: liquid scintillator, m.w.e.: meter water equivalent].

second order polynomial and a straight line jointed at some point which can be determined by fit:

$$\frac{1}{A_{\ell}} = \begin{cases} c_1(\ell - c_2) + c_3 & \text{for } \ell \ge c_2\\ c_4\ell^2 + \left(\frac{c_3 - 1}{c_2} - c_2 \cdot c_4\right)\ell + 1 & \text{for } 0 \le \ell < c_2 \end{cases},$$
 (A.24)

where c_i (i = 1, 2, 3, 4) denote fit parameters. Therefore, the acceptance for any noninvestigated decay lengths can be calculated with this empirical fit function. Now for each mass point, we calculate the maximum laboratory-frame mean decay length of the associated long-lived particle (denoted by $\bar{\ell}_{lab}^{max}$), and find the corresponding acceptance by feeding $\bar{\ell}_{lab}^{max}$ to the fit function. Finally, the eventual signal efficiency is given by the product of efficiencies attached to the above-bulleted items.

B Information of Detectors

Here we collect specifications and useful information of detectors adopted at various largevolume ($\geq 1 \text{ ton}$) dark matter and neutrino experiments, and tabulate in Table 3. One can take advantage of this table in combination with the main messages of our data analyses, when designing experimental strategies for searching for BDM-induced or similar signatures.

References

- T. Marrodán Undagoitia and L. Rauch, Dark matter direct-detection experiments, J. Phys. G43 (2016) 013001, [1509.08767].
- [2] DAMA collaboration, R. Bernabei et al., Search for WIMP annual modulation signature: Results from DAMA / NaI-3 and DAMA / NaI-4 and the global combined analysis, Phys. Lett. B480 (2000) 23–31.
- [3] D. Tucker-Smith and N. Weiner, *Inelastic dark matter*, *Phys. Rev.* D64 (2001) 043502, [hep-ph/0101138].
- [4] D. P. Finkbeiner and N. Weiner, Exciting Dark Matter and the INTEGRAL/SPI 511 keV signal, Phys. Rev. D76 (2007) 083519, [astro-ph/0702587].
- [5] M. Pospelov, N. Weiner and I. Yavin, Dark matter detection in two easy steps, Phys. Rev. D89 (2014) 055008, [1312.1363].
- [6] N. Arkani-Hamed, D. P. Finkbeiner, T. R. Slatyer and N. Weiner, A Theory of Dark Matter, Phys. Rev. D79 (2009) 015014, [0810.0713].
- M. Pospelov and A. Ritz, Astrophysical Signatures of Secluded Dark Matter, Phys. Lett. B671 (2009) 391–397, [0810.1502].
- [8] D. P. Finkbeiner, T. R. Slatyer, N. Weiner and I. Yavin, PAMELA, DAMA, INTEGRAL and Signatures of Metastable Excited WIMPs, JCAP 0909 (2009) 037, [0903.1037].
- [9] R. Essig, Direct Detection of Non-Chiral Dark Matter, Phys. Rev. D78 (2008) 015004, [0710.1668].
- [10] N. Arkani-Hamed and N. Weiner, LHC Signals for a SuperUnified Theory of Dark Matter, JHEP 12 (2008) 104, [0810.0714].
- [11] Y. Bai and T. M. P. Tait, Inelastic Dark Matter at the LHC, Phys. Lett. B710 (2012) 335–338, [1109.4144].
- [12] N. F. Bell, Y. Cai and A. D. Medina, Co-annihilating Dark Matter: Effective Operator Analysis and Collider Phenomenology, Phys. Rev. D89 (2014) 115001, [1311.6169].

- [13] A. Berlin and F. Kling, Inelastic Dark Matter at the LHC Lifetime Frontier: ATLAS, CMS, LHCb, CODEX-b, FASER, and MATHUSLA, Phys. Rev. D99 (2019) 015021, [1810.01879].
- [14] J. Alexander et al., Dark Sectors 2016 Workshop: Community Report, 2016. 1608.08632.
- [15] M. Battaglieri et al., US Cosmic Visions: New Ideas in Dark Matter 2017: Community Report, in U.S. Cosmic Visions: New Ideas in Dark Matter College Park, MD, USA, March 23-25, 2017, 2017. 1707.04591.
- [16] J. LoSecco, L. Sulak, R. Galik, J. Horstkotte, J. Knauer, H. H. Williams et al., Limits on the Production of Neutral Penetrating States in a Beam Dump, Phys. Lett. 102B (1981) 209–212.
- [17] B. Batell, M. Pospelov and A. Ritz, Exploring Portals to a Hidden Sector Through Fixed Targets, Phys. Rev. D80 (2009) 095024, [0906.5614].
- [18] P. deNiverville, M. Pospelov and A. Ritz, Observing a light dark matter beam with neutrino experiments, Phys. Rev. D84 (2011) 075020, [1107.4580].
- [19] V. De Romeri, K. J. Kelly and P. A. N. Machado, DUNE-PRISM Sensitivity to Light Dark Matter, Phys. Rev. D100 (2019) 095010, [1903.10505].
- [20] B. Dutta, D. Kim, S. Liao, J.-C. Park, S. Shin and L. E. Strigari, Dark matter signals from timing spectra at neutrino experiments, Phys. Rev. Lett. 124 (2020) 121802, [1906.10745].
- [21] B. Batell, J. Berger and A. Ismail, Probing the Higgs Portal at the Fermilab Short-Baseline Neutrino Experiments, Phys. Rev. D100 (2019) 115039, [1909.11670].
- [22] E. Izaguirre, G. Krnjaic, P. Schuster and N. Toro, Physics motivation for a pilot dark matter search at Jefferson Laboratory, Phys. Rev. D90 (2014) 014052, [1403.6826].
- [23] E. Izaguirre, Y. Kahn, G. Krnjaic and M. Moschella, Testing Light Dark Matter Coannihilation With Fixed-Target Experiments, Phys. Rev. D96 (2017) 055007, [1703.06881].
- [24] A. Berlin, S. Gori, P. Schuster and N. Toro, Dark Sectors at the Fermilab SeaQuest Experiment, Phys. Rev. D98 (2018) 035011, [1804.00661].
- [25] K. Agashe, Y. Cui, L. Necib and J. Thaler, (In)direct Detection of Boosted Dark Matter, JCAP 1410 (2014) 062, [1405.7370].
- [26] G. Belanger and J.-C. Park, Assisted freeze-out, JCAP 1203 (2012) 038, [1112.4491].
- [27] J. Berger, Y. Cui and Y. Zhao, Detecting Boosted Dark Matter from the Sun with Large Volume Neutrino Detectors, JCAP 1502 (2015) 005, [1410.2246].
- [28] K. Kong, G. Mohlabeng and J.-C. Park, Boosted dark matter signals uplifted with self-interaction, Phys. Lett. B743 (2015) 256–266, [1411.6632].
- [29] A. Bhattacharya, R. Gandhi and A. Gupta, The Direct Detection of Boosted Dark Matter at High Energies and PeV events at IceCube, JCAP 1503 (2015) 027, [1407.3280].
- [30] J. Kopp, J. Liu and X.-P. Wang, Boosted Dark Matter in IceCube and at the Galactic Center, JHEP 04 (2015) 105, [1503.02669].
- [31] L. Necib, J. Moon, T. Wongjirad and J. M. Conrad, Boosted Dark Matter at Neutrino Experiments, Phys. Rev. D95 (2017) 075018, [1610.03486].

- [32] H. Alhazmi, K. Kong, G. Mohlabeng and J.-C. Park, Boosted Dark Matter at the Deep Underground Neutrino Experiment, JHEP 04 (2017) 158, [1611.09866].
- [33] J. Berger, Y. Cui, M. Graham, L. Necib, G. Petrillo, D. Stocks et al., Prospects for Detecting Boosted Dark Matter in DUNE through Hadronic Interactions, 1912.05558.
- [34] D. Kim, J.-C. Park and S. Shin, Dark Matter "Collider" from Inelastic Boosted Dark Matter, Phys. Rev. Lett. 119 (2017) 161801, [1612.06867].
- [35] SUPER-KAMIOKANDE collaboration, C. Kachulis et al., Search for Boosted Dark Matter Interacting With Electrons in Super-Kamiokande, Phys. Rev. Lett. 120 (2018) 221301, [1711.05278].
- [36] J. F. Cherry, M. T. Frandsen and I. M. Shoemaker, Direct Detection Phenomenology in Models Where the Products of Dark Matter Annihilation Interact with Nuclei, Phys. Rev. Lett. 114 (2015) 231303, [1501.03166].
- [37] G. F. Giudice, D. Kim, J.-C. Park and S. Shin, Inelastic Boosted Dark Matter at Direct Detection Experiments, Phys. Lett. B780 (2018) 543–552, [1712.07126].
- [38] D. McKeen and N. Raj, Monochromatic dark neutrinos and boosted dark matter in noble liquid direct detection, Phys. Rev. D99 (2019) 103003, [1812.05102].
- [39] COSINE-100 collaboration, C. Ha et al., The First Direct Search for Inelastic Boosted Dark Matter with COSINE-100, Phys. Rev. Lett. 122 (2019) 131802, [1811.09344].
- [40] C. A. Argüelles et al., White Paper on New Opportunities at the Next-Generation Neutrino Experiments (Part 1: BSM Neutrino Physics and Dark Matter), 1907.08311.
- [41] MICROBOONE, LAR1-ND, ICARUS-WA104 collaboration, M. Antonello et al., A Proposal for a Three Detector Short-Baseline Neutrino Oscillation Program in the Fermilab Booster Neutrino Beam, 1503.01520.
- [42] MICROBOONE collaboration, R. Acciarri et al., Design and Construction of the MicroBooNE Detector, JINST 12 (2017) P02017, [1612.05824].
- [43] I. De Bonis et al., LBNO-DEMO: Large-scale neutrino detector demonstrators for phased performance assessment in view of a long-baseline oscillation experiment, 1409.4405.
- [44] DUNE collaboration, B. Abi et al., The Single-Phase ProtoDUNE Technical Design Report, 1706.07081.
- [45] A. Chatterjee, A. De Roeck, D. Kim, Z. G. Moghaddam, J.-C. Park, S. Shin et al., Searching for boosted dark matter at ProtoDUNE, Phys. Rev. D98 (2018) 075027, [1803.03264].
- [46] D. Kim, K. Kong, J.-C. Park and S. Shin, Boosted Dark Matter Quarrying at Surface Neutrino Detectors, JHEP 08 (2018) 155, [1804.07302].
- [47] D. Kim, J.-C. Park and S. Shin, Dark matter "transporting" mechanism explaining positron excesses, JHEP 04 (2018) 093, [1702.02944].
- [48] M. Aoki and T. Toma, Boosted Self-interacting Dark Matter in a Multi-component Dark Matter Model, JCAP 1810 (2018) 020, [1806.09154].
- [49] F. D'Eramo and J. Thaler, Semi-annihilation of Dark Matter, JHEP 06 (2010) 109, [1003.5912].
- [50] J. Huang and Y. Zhao, Dark Matter Induced Nucleon Decay: Model and Signatures, JHEP 02 (2014) 077, [1312.0011].

- [51] L. Heurtier, D. Kim, J.-C. Park and S. Shin, Explaining the ANITA Anomaly with Inelastic Boosted Dark Matter, Phys. Rev. D100 (2019) 055004, [1905.13223].
- [52] W. Yin, Highly-boosted dark matter and cutoff for cosmic-ray neutrino through neutrino portal, in 20th International Symposium on Very High Energy Cosmic Ray Interactions (ISVHECRI 2018) Nagoya, Japan, May 21-25, 2018, 2018. 1809.08610.
- [53] T. Bringmann and M. Pospelov, Novel direct detection constraints on light dark matter, Phys. Rev. Lett. 122 (2019) 171801, [1810.10543].
- [54] Y. Ema, F. Sala and R. Sato, Light Dark Matter at Neutrino Experiments, Phys. Rev. Lett. 122 (2019) 181802, [1811.00520].
- [55] J. F. Navarro, C. S. Frenk and S. D. M. White, The Structure of cold dark matter halos, Astrophys. J. 462 (1996) 563–575, [astro-ph/9508025].
- [56] J. F. Navarro, C. S. Frenk and S. D. M. White, A Universal density profile from hierarchical clustering, Astrophys. J. 490 (1997) 493-508, [astro-ph/9611107].
- [57] L. B. Okun, LIMITS OF ELECTRODYNAMICS: PARAPHOTONS?, Sov. Phys. JETP 56 (1982) 502.
- [58] P. Galison and A. Manohar, TWO Z's OR NOT TWO Z's?, Phys. Lett. 136B (1984) 279–283.
- [59] B. Holdom, Two U(1)'s and Epsilon Charge Shifts, Phys. Lett. 166B (1986) 196–198.
- [60] J.-H. Huh, J. E. Kim, J.-C. Park and S. C. Park, Galactic 511 keV line from MeV milli-charged dark matter, Phys. Rev. D77 (2008) 123503, [0711.3528].
- [61] M. Pospelov, A. Ritz and M. B. Voloshin, Secluded WIMP Dark Matter, Phys. Lett. B662 (2008) 53-61, [0711.4866].
- [62] E. J. Chun, J.-C. Park and S. Scopel, Dark matter and a new gauge boson through kinetic mixing, JHEP 02 (2011) 100, [1011.3300].
- [63] J.-C. Park and S. C. Park, Radiatively decaying scalar dark matter through U(1) mixings and the Fermi 130 GeV gamma-ray line, Phys. Lett. B718 (2013) 1401–1406, [1207.4981].
- [64] G. Bélanger, A. Goudelis, J.-C. Park and A. Pukhov, *Isospin-violating dark matter from a double portal*, JCAP 1402 (2014) 020, [1311.0022].
- [65] J.-C. Park, Gauge Kinetic Mixing and Dark Matter, New Phys. Sae Mulli 66 (2016) 962–965.
- [66] J. E. Kim, M.-S. Seo and S. Shin, The D0 same-charge dimuon asymmetry and possibile new CP violation sources in the $B_s \bar{B}_s$ system, Phys. Rev. D83 (2011) 036003, [1010.5123].
- [67] R. Dermisek, J. P. Hall, E. Lunghi and S. Shin, *Limits on Vectorlike Leptons from Searches for Anomalous Production of Multi-Lepton Events*, *JHEP* **12** (2014) 013, [1408.3123].
- [68] R. Dermisek, E. Lunghi and S. Shin, Two Higgs doublet model with vectorlike leptons and contributions to $pp \rightarrow WW$ and $H \rightarrow WW$, JHEP **02** (2016) 119, [1509.04292].
- [69] R. Dermisek, E. Lunghi and S. Shin, New decay modes of heavy Higgs bosons in a two Higgs doublet model with vectorlike leptons, JHEP 05 (2016) 148, [1512.07837].
- [70] R. Dermíšek, E. Lunghi and S. Shin, *Hunting for Vectorlike Quarks*, *JHEP* 04 (2019) 019, [1901.03709].

- [71] J. McDonald, Gauge singlet scalars as cold dark matter, Phys. Rev. D50 (1994) 3637-3649, [hep-ph/0702143].
- [72] Y. G. Kim, K. Y. Lee and S. Shin, Singlet fermionic dark matter, JHEP 05 (2008) 100, [0803.2932].
- [73] Y. G. Kim and S. Shin, Singlet Fermionic Dark Matter explains DAMA signal, JHEP 05 (2009) 036, [0901.2609].
- [74] Y. G. Kim, K. Y. Lee, C. B. Park and S. Shin, Secluded singlet fermionic dark matter driven by the Fermi gamma-ray excess, Phys. Rev. D93 (2016) 075023, [1601.05089].
- [75] Y. G. Kim, C. B. Park and S. Shin, Collider probes of singlet fermionic dark matter scenarios for the Fermi gamma-ray excess, JHEP 12 (2018) 036, [1809.01143].
- [76] MICROBOONE collaboration, R. Acciarri et al., Convolutional Neural Networks Applied to Neutrino Events in a Liquid Argon Time Projection Chamber, JINST 12 (2017) P03011, [1611.05531].
- [77] A. De Roeck, D. Kim, Z. G. Moghaddam, J.-C. Park, S. Shin and L. H. Whitehead, Probing Energetic Light Dark Matter with Multi-Particle Tracks Signatures at DUNE, 2005.08979.
- [78] D. Kim, J.-C. Park and S. Shin, Searching for boosted dark matter via dark-photon bremsstrahlung, Phys. Rev. D100 (2019) 035033, [1903.05087].
- [79] C. E. Aalseth et al., DarkSide-20k: A 20 tonne two-phase LAr TPC for direct dark matter detection at LNGS, Eur. Phys. J. Plus 133 (2018) 131, [1707.08145].
- [80] DUNE collaboration, B. Abi et al., The DUNE Far Detector Interim Design Report, Volume 2: Single-Phase Module, 1807.10327.
- [81] DUNE collaboration, B. Abi et al., The DUNE Far Detector Interim Design Report, Volume 3: Dual-Phase Module, 1807.10340.
- [82] DUNE collaboration, B. Abi et al., Deep Underground Neutrino Experiment (DUNE), Far Detector Technical Design Report, Volume I Introduction to DUNE, 2002.02967.
- [83] DUNE collaboration, B. Abi et al., Deep Underground Neutrino Experiment (DUNE), Far Detector Technical Design Report, Volume II DUNE Physics, 2002.03005.
- [84] DUNE collaboration, B. Abi et al., Deep Underground Neutrino Experiment (DUNE), Far Detector Technical Design Report, Volume IV Far Detector Single-phase Technology, 2002.03010.
- [85] K. Abe et al., Letter of Intent: The Hyper-Kamiokande Experiment Detector Design and Physics Potential —, 1109.3262.
- [86] HYPER-KAMIOKANDE collaboration, K. Abe et al., Physics potentials with the second Hyper-Kamiokande detector in Korea, PTEP 2018 (2018) 063C01, [1611.06118].
- [87] HYPER-KAMIOKANDE collaboration, K. Abe et al., *Hyper-Kamiokande Design Report*, 1805.04163.
- [88] ICECUBE collaboration, R. Abbasi et al., The Design and Performance of IceCube DeepCore, Astropart. Phys. 35 (2012) 615–624, [1109.6096].
- [89] ICECUBE collaboration, M. G. Aartsen et al., The IceCube Neutrino Observatory: Instrumentation and Online Systems, JINST 12 (2017) P03012, [1612.05093].

- [90] SUPER-KAMIOKANDE collaboration, M. Fechner et al., Kinematic reconstruction of atmospheric neutrino events in a large water Cherenkov detector with proton identification, Phys. Rev. D79 (2009) 112010, [0901.1645].
- [91] ARGONEUT collaboration, R. Acciarri et al., Detection of Back-to-Back Proton Pairs in Charged-Current Neutrino Interactions with the ArgoNeuT Detector in the NuMI Low Energy Beam Line, Phys. Rev. D90 (2014) 012008, [1405.4261].
- [92] A. D. Martin, W. J. Stirling, R. S. Thorne and G. Watt, Parton distributions for the LHC, Eur. Phys. J. C63 (2009) 189–285, [0901.0002].
- [93] J. A. Formaggio and G. P. Zeller, From eV to EeV: Neutrino Cross Sections Across Energy Scales, Rev. Mod. Phys. 84 (2012) 1307–1341, [1305.7513].
- [94] C. A. Argüelles, A. Diaz, A. Kheirandish, A. Olivares-Del-Campo, I. Safa and A. C. Vincent, Dark Matter Annihilation to Neutrinos: An Updated, Consistent & Compelling Compendium of Constraints, 1912.09486.
- [95] C.-N. Yang, Selection Rules for the Dematerialization of a Particle Into Two Photons, Phys. Rev. 77 (1950) 242–245.
- [96] M. Pospelov, A. Ritz and M. B. Voloshin, Bosonic super-WIMPs as keV-scale dark matter, Phys. Rev. D78 (2008) 115012, [0807.3279].
- [97] A. L. Read, Modified frequentist analysis of search results (The CL(s) method), in Workshop on confidence limits, CERN, Geneva, Switzerland, 17-18 Jan 2000: Proceedings, pp. 81–101, 2000.
- [98] ATLAS, CMS, LHC HIGGS COMBINATION GROUP collaboration, Procedure for the LHC Higgs boson search combination in summer 2011, .
- [99] DEAP collaboration, P. A. Amaudruz et al., DEAP-3600 Dark Matter Search, Nucl. Part. Phys. Proc. 273-275 (2016) 340-346, [1410.7673].
- [100] DEAP-3600 collaboration, P. A. Amaudruz et al., First results from the DEAP-3600 dark matter search with argon at SNOLAB, Phys. Rev. Lett. 121 (2018) 071801, [1707.08042].
- [101] DEAP-3600 collaboration, P. A. Amaudruz et al., Design and Construction of the DEAP-3600 Dark Matter Detector, Astropart. Phys. 108 (2019) 1–23, [1712.01982].
- [102] K. Agashe, R. Franceschini and D. Kim, Simple "invariance" of two-body decay kinematics, Phys. Rev. D88 (2013) 057701, [1209.0772].
- [103] NA64 collaboration, D. Banerjee et al., Search for vector mediator of Dark Matter production in invisible decay mode, Phys. Rev. D97 (2018) 072002, [1710.00971].
- [104] NA64 collaboration, D. Banerjee et al., Search for a Hypothetical 16.7 MeV Gauge Boson and Dark Photons in the NA64 Experiment at CERN, Phys. Rev. Lett. 120 (2018) 231802, [1803.07748].
- [105] P. Coloma, P. A. N. Machado, I. Martinez-Soler and I. M. Shoemaker, Double-Cascade Events from New Physics in Icecube, Phys. Rev. Lett. 119 (2017) 201804, [1707.08573].
- [106] D. Kim, P. A. N. Machado, J.-C. Park and S. Shin, in progress, .
- [107] J. Berger, A Module for Boosted Dark Matter Event Generation in GENIE, 1812.05616.
- [108] E. Borie, Muon-proton Scattering, 1207.6651.

- [109] I. A. Qattan et al., Precision Rosenbluth measurement of the proton elastic form-factors, Phys. Rev. Lett. 94 (2005) 142301, [nucl-ex/0410010].
- [110] C. F. Perdrisat, V. Punjabi and M. Vanderhaeghen, Nucleon Electromagnetic Form Factors, Prog. Part. Nucl. Phys. 59 (2007) 694–764, [hep-ph/0612014].
- [111] M. V. Galynsky and E. A. Kuraev, On the physical meaning of Sachs form factors and on the violation of the dipole dependence of G_E and G_M on Q^2 , JETP Lett. **96** (2012) 6–12, [1210.0634].
- [112] DARKSIDE collaboration, P. Agnes et al., First Results from the DarkSide-50 Dark Matter Experiment at Laboratori Nazionali del Gran Sasso, Phys. Lett. B743 (2015) 456–466, [1410.0653].
- [113] XENON collaboration, E. Aprile et al., The XENON1T Dark Matter Experiment, Eur. Phys. J. C77 (2017) 881, [1708.07051].
- [114] XENON collaboration, E. Aprile et al., Dark Matter Search Results from a One Ton-Year Exposure of XENON1T, Phys. Rev. Lett. 121 (2018) 111302, [1805.12562].
- [115] B. J. Mount et al., LUX-ZEPLIN (LZ) Technical Design Report, 1703.09144.
- [116] LZ collaboration, D. S. Akerib et al., The LUX-ZEPLIN (LZ) Experiment, Nucl. Instrum. Meth. A953 (2020) 163047, [1910.09124].
- [117] BOREXINO collaboration, H. Back et al., Borexino calibrations: Hardware, Methods, and Results, JINST 7 (2012) P10018, [1207.4816].
- [118] KAMLAND collaboration, A. Gando et al., ⁷Be Solar Neutrino Measurement with KamLAND, Phys. Rev. C92 (2015) 055808, [1405.6190].
- [119] KAMLAND collaboration, K. Asakura et al., KamLAND Sensitivity to Neutrinos from Pre-Supernova Stars, Astrophys. J. 818 (2016) 91, [1506.01175].
- [120] JUNO collaboration, F. An et al., Neutrino Physics with JUNO, J. Phys. G43 (2016) 030401, [1507.05613].
- [121] JUNO collaboration, Z. Djurcic et al., JUNO Conceptual Design Report, 1508.07166.
- [122] JUNO collaboration, C. Guo, Status of the Jiangmen Underground Neutrino Observatory, 1910.10343.
- [123] SUPER-KAMIOKANDE collaboration, K. Abe et al., Solar neutrino results in Super-Kamiokande-III, Phys. Rev. D83 (2011) 052010, [1010.0118].
- [124] SUPER-KAMIOKANDE collaboration, K. Abe et al., Limits on sterile neutrino mixing using atmospheric neutrinos in Super-Kamiokande, Phys. Rev. D91 (2015) 052019, [1410.2008].
- [125] SUPER-KAMIOKANDE collaboration, E. Richard et al., Measurements of the atmospheric neutrino flux by Super-Kamiokande: energy spectra, geomagnetic effects, and solar modulation, Phys. Rev. D94 (2016) 052001, [1510.08127].
- [126] ICECUBE collaboration, M. G. Aartsen et al., Energy Reconstruction Methods in the IceCube Neutrino Telescope, JINST 9 (2014) P03009, [1311.4767].
- [127] ICECUBE collaboration, A. Ishihara, The IceCube Upgrade Design and Science Goals, PoS ICRC2019 (2020) 1031, [1908.09441].
- [128] ICECUBE PINGU collaboration, M. G. Aartsen et al., Letter of Intent: The Precision IceCube Next Generation Upgrade (PINGU), 1401.2046.

- [129] ICECUBE collaboration, M. G. Aartsen et al., PINGU: A Vision for Neutrino and Particle Physics at the South Pole, J. Phys. G44 (2017) 054006, [1607.02671].
- [130] ICECUBE collaboration, M. G. Aartsen et al., IceCube-Gen2: A Vision for the Future of Neutrino Astronomy in Antarctica, 1412.5106.