Off-policy Bandit and Reinforcement Learning

Yusuke Narita Yale University yusuke.narita@yale.edu Shota Yasui CyberAgent Inc. yasui_shota@cyberagent.co.jp Kohei Yata Yale University kohei.yata@yale.edu

Abstract

We develop a method for predicting the performance of reinforcement learning and bandit algorithms, given historical data that may have been generated by a different algorithm. Our estimator has the property that its prediction converges in probability to the true performance of a counterfactual algorithm at the fast \sqrt{N} rate, as the sample size N increases. We also show a correct way to estimate the variance of our prediction, thus allowing the analyst to quantify the uncertainty in the prediction. These properties hold even when the analyst does not know which among a large number of potentially important state variables are really important. These theoretical guarantees make our estimator safe to use. We finally apply it to improve advertisement design by a major advertisement company. We find that our method produces smaller mean squared errors than state-of-the-art methods.

1 Introduction

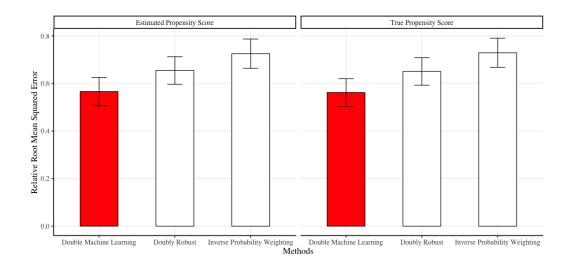
Interactive reinforcement learning (RL) and bandit systems (e.g. personalized education and medicine, ad/news/recommendation/search platforms) produce log data valuable for evaluating and redesigning the systems. For example, the logs of a news recommendation system record which news article was presented and whether the user read it, giving the system designer a chance to make its recommendation more relevant.

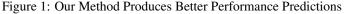
Exploiting log data is, however, more difficult than conventional supervised machine learning: the result of each log is only observed for the action chosen by the system (e.g. the presented news) but not for all the other actions the system could have taken. Moreover, the log entries are biased in that the logs over-represent actions favored by the system.

A potential solution to this problem is an A/B test that compares the performance of counterfactual systems. However, A/B testing counterfactual systems is often technically or managerially infeasible, since deploying a new policy is time- and money-consuming, and entails a risk of failure.

This leads us to the problem of *counterfactual (off-policy, offline) evaluation and learning*, where one aims to use batch data collected by a logging policy to estimate the value of a counterfactual policy or algorithm without employing it. Such evaluation allows us to compare the performance of counterfactual policies to decide which policy should be deployed in the field. This alternative approach thus solves the above problem with the naive A/B test approach. Key prior studies include Li et al. [2010], Strehl et al. [2010], Li et al. [2011, 2012], Swaminathan and Joachims [2015a,b], Wang et al. [2017], Swaminathan et al. [2017], Dimakopoulou et al. [2018], Narita et al. [2019] for bandit algorithms, and Precup et al. [2000, 2001], Bottou et al. [2013], Thomas et al. [2015], Jiang and Li [2016], Munos et al. [2016], Thomas and Brunskill [2016a], Gu et al. [2017], Liu et al. [2018], Farajtabar et al. [2018], Hanna et al. [2019], Irpan et al. [2019], Kallus and Uehara [2019a,b] for RL algorithms. See Supplementary Material B for the relationships between the above papers (especially Kallus and Uehara [2019a]) and this paper.

Method. For off-policy evaluation with log data of RL feedback, this paper develops and empirically implements a novel technique with desirable theoretical properties. To do so, we consider a class of





Notes: This figure shows root mean squared error of the predicted CTRs of the evaluation policy compared to its actual CTR. Root mean squared error is normalized by the actual CTRs for confidentiality reasons. We obtain these estimates by the inverse probability weighting estimator, Doubly Robust estimator, and Double Machine Learning estimator (our proposal) using the true logging policy (propensity score) or estimated one. These objects are defined and analyzed in Section 3. Bars indicate 95% confidence intervals based on our asymptotic variance estimators.

RL algorithms, including contextual bandit algorithms as important special cases. This class includes most of the widely-used algorithms such as (deep) Q-learning, Actor Critic, contextual ϵ -Greedy and Thompson Sampling, as well as their non-contextual analogs and random A/B testing. We allow the logging policy to be an unknown function of numerous potentially important state variables. This feature is salient in real-world applications. We also allow the evaluation target policy to be degenerate, again a key feature of real-life situations.

We consider an offline estimator for the expected reward from a counterfactual policy. Our estimator integrates a well-known doubly robust (DR) estimator (Rotnitzky and Robins [1995] and modern studies cited above) with "double/debiased machine learning" developed in econometrics and statistics [Chernozhukov et al., 2018a,b]. Building upon these prior studies, we show the following result:

Theoretical Result. Our estimator is " \sqrt{N} -consistent" in the sense that its prediction converges in probability to the true performance of a counterfactual policy at the \sqrt{N} rate as the sample size N increases. Our estimator is also "asymptotically normal." We provide a consistent estimator of its asymptotic variance, thus allowing for measuring statistical uncertainty in our prediction.

For many special cases, including all contextual bandit algorithms, our estimator is shown to have lowest variance in a wide class of estimators, achieving variance reduction relative to standard estimators. These theoretical properties suggest that our estimator is safe to use. In contrast, existing estimators lack or have not been shown to have these theoretical guarantees.

Application. We empirically apply our estimator to evaluate and optimize the design of online advertisement formats. Our application is based on proprietary data provided by CyberAgent Inc., the second largest Japanese advertisement company with about 5 billion USD market capitalization (as of February 2020). This company uses randomly chosen bandit algorithms to determine the visual design of advertisements assigned to users. This A/B test of randomly choosing an algorithm produces logged data and the ground truth for the performance of alternative algorithms.

We use this data to examine the performance of our proposed method. We use the log data from an algorithm to predict the the click through rates (CTR) of another algorithm, and assess the accuracy of our prediction by comparing it with the ground truth. This exercise shows the following:

Empirical Result. Our estimator produces smaller mean squared errors than widely-used benchmark methods in the spirit of Jiang and Li [2016] and Thomas and Brunskill [2016a].

This result is reported in Figure 1, where the mean squared errors using our estimator (Double Machine Learning; colored red) are lower than others using existing estimators (Inverse Probability Weighting or Doubly Robust). This improvement is statistically significant at the 5% level. Importantly, this result holds regardless of whether we know the data-generating logging policy or not; these two scenarios correspond to the figure's two panels, respectively. This finding shows that our estimator can substantially reduce bias and uncertainty we face in real-world decision-making.

This improved performance motivates us to use our estimator to optimize the advertisement design for maximizing the CTR. We estimate how much the CTR would be improved by a counterfactual policy of choosing the best action (advertisement) for each context (user characteristics). This exercise produces the following bottomline: Our estimator predicts the hypothetical policy to statistically significantly improve the CTR by 30% (compared to the logging policy) in one of the three campaigns we analyze. Our approach thus generates valuable managerial conclusions.

2 Setup

2.1 Data Generating Process

We consider historical data from a Markov Decision Process (MDP) as a mathematical description of RL and bandit algorithms. An MDP is given by $\mathcal{M} = \langle S, \mathcal{A}, P_{S_0}, P_S, P_R \rangle$, where S is the state space, \mathcal{A} is the action space, $P_{S_0}: S \to [0, 1]$ is the initial state distribution, $P_S: S \times \mathcal{A} \to \Delta(S)$ is the transition function with $P_S(s'|s, a)$ being the probability of seeing state s' after taking action a given state s, and $P_R: S \times \mathcal{A} \times \mathbb{R} \to [0, 1]$ be the conditional distribution of the immediate reward with $P_R(\cdot|s, a)$ being the immediate reward distribution conditional on the state and action being (s, a). Given P_R , we define the mean reward function $\mu: S \times \mathcal{A} \to \mathbb{R}$ as $\mu(s, a) = \int r dP_R(r|s, a)$, and define the reward variance function $\sigma_R^2: S \times \mathcal{A} \to \mathbb{R}_+$ as $\sigma_R^2(s, a) = \int (r - \mu(s, a))^2 dP_R(r|s, a)$. We assume that the state and action spaces S and \mathcal{A} are finite.

We call a function $\pi : S \to \Delta(A)$ a *policy*, which assigns each state $s \in S$ a distribution over actions, where $\pi(a|s)$ is the probability of taking action a when the state is s. Let $H = (S_0, A_0, R_0, ..., S_T, A_T, R_T)$ be a *trajectory*, where S_t , A_t and R_t are the state, the action, and the reward in step t, respectively, and T is the number of steps. We say that a trajectory H is generated by a policy π , or $H \sim \pi$ in short if H is generated by the following process:

- The initial state S_0 is drawn from the initial distribution P_{S_0} . Given S_0 , the action A_0 is randomly chosen based on $\pi(\cdot|S_0)$. The reward R_0 is drawn from the conditional reward distribution $P_R(\cdot|S_0, A_0)$.
- For t = 1, ..., T, the state S_t is determined based on the transition function $P_S(\cdot|S_{t-1}, A_{t-1})$. Given S_t , the action A_t is randomly chosen based on $\pi(\cdot|S_t)$. The reward R_t is drawn from the conditional reward distribution $P_R(\cdot|S_t, A_t)$.

Suppose that we observe historical data $\{H_i\}_{i=1}^N$ where trajectories are independently generated by a fixed behavior policy π_b , i.e., $H_i \sim \pi_b$ independently across *i*. The historical data is a collection of iid trajectories. Importantly, we allow the components of the data generating process \mathcal{M} and π_b to vary with the sample size *N*. Specifically, let \mathcal{M}_N and π_{bN} be the MDP and the behavior policy, respectively, when the sample size is *N*, and let \mathbb{P}_N denote the resulting probability distribution of H_i . \mathbb{P}_N is allowed to vary with *N* in a way that the functions P_{S_0N} , P_{RN} and π_{bN} are high dimensional relative to sample size *N* even when *N* is large. In some RL problems, for example, there are a large number of possible states. To capture the feature that the number of states $|\mathcal{S}_N|$ is potentially large relative to sample size *N*, we may consider a sequence of \mathbb{P}_N such that $|\mathcal{S}_N|$ is increasing with *N*. For the sake of notational simplicity, we make implicit the dependence of \mathcal{M} and π_b on *N*.

We assume that we know the state space S and the action space A but know none of the functions P_{S_0} , P_S and P_R . In some environments, we know the function π_b or observe the probability vector $(\pi_b(a|S_{it}))_{a \in A, t=1,...,T}$ for every trajectory i in the historical data. Our approach is usable regardless of the availability of such knowledge on the behavior policy.

2.2 Prediction Target

With the historical data $\{H_i\}_{i=1}^N$, we are interested in estimating the discounted value of the *evaluation* policy π_e , which might be different from π_b : with $\gamma \in [0, 1]$ as the discount factor,

$$V^{\pi_e} \coloneqq \mathbb{E}_{H \sim \pi_e} [\sum_{t=0}^T \gamma^t R_t].$$

3 Estimator and Its Properties

The estimation of V^{π_e} involves estimation of the behavior policy π_b (if unknown), the transition function P_S , and the mean reward function μ . These functions may be high dimensional. To handle the issue, we use the double/debiased machine learning (DML) by Chernozhukov et al. [2018a].

Before presenting our estimator, we introduce some notation. $H_t^{s,a} = (S_0, A_0, ..., S_t, A_t)$ is a trajectory of the state and action up to step t. $\rho_t^{\pi_e} : (S \times A)^t \to \mathbb{R}_+$ is an importance weight:

$$\rho_t^{\pi_e}(H_t^{s,a}) \coloneqq \prod_{t'=0}^t \frac{\pi_e(A_{t'}|S_{t'})}{\pi_b(A_{t'}|S_{t'})}$$

is the probability of the first t steps of H under the evaluation policy π_e divided by its probability under the behavior policy π_b . Viewing $\rho_t^{\pi_e}$ as a function of π_b , define $\rho_t^{\pi_e}(H_t^{s,a}; \tilde{\pi}_b)$ as the value of $\rho_t^{\pi_e}(H_t^{s,a})$ defined as above with the true behavior policy π_b replaced with a candidate function $\tilde{\pi}_b$,

$$\rho_t^{\pi_e}(H_t^{s,a}; \tilde{\pi}_b) \coloneqq \prod_{t'=0}^t \frac{\pi_e(A_{t'}|S_{t'})}{\tilde{\pi}_b(A_{t'}|S_{t'})}.$$

We can think of $\rho_t^{\pi_e}(H_t^{s,a}; \tilde{\pi}_b)$ as the estimated importance weight function when we use $\tilde{\pi}_b$ as the estimate of π_b . By definition, $\rho_t^{\pi_e}(H_t^{s,a}; \pi_b) = \rho_t^{\pi_e}(H_t^{s,a})$, where the left-hand side is $\rho_t^{\pi_e}(H_t^{s,a}; \tilde{\pi}_b)$ evaluated at the true π_b and the right-hand side is the true importance weight function.

Finally, let $q_t^{\pi_e}: S \times A \to \mathbb{R}$ be the action-value function under policy π_e at step t, where $q_t^{\pi_e}(s, a) \coloneqq \mathbb{E}_{H \sim \pi_e}[\sum_{t'=t}^T \gamma^{t'-t} R_{t'}|S_t = s, A_t = a]$. Using the transition function P_S and the mean reward function $\mu, q_t^{\pi_e}$ can be obtained recursively: let

$$q_T^{\pi_e}(s,a) = \mu(s,a) \tag{1}$$

$$q_t^{\pi_e}(s,a) = \mu(s,a) + \gamma \sum_{(s',a')} P_S(s'|s,a) \pi_e(a'|s') q_{t+1}^{\pi_e}(s',a') \text{ for } t = 0, ..., T - 1.$$
(2)

Our estimator is based on the following expression of V^{π_e} [Thomas and Brunskill, 2016a]:

$$V^{\pi_e} = \mathbb{E}_{H \sim \pi_b} [\psi(H; \pi_b, \{q_t^{\pi_e}\}_{t=0}^T)],$$
(3)

where for any candidate tuple $\tilde{\eta} = (\tilde{\pi}_b, \{\tilde{q}_t^{\pi_e}\}_{t=0}^T)$, we define

$$\psi(H;\tilde{\eta}) = \sum_{t=0}^{T} \gamma^{t} \{ \rho_{t}^{\pi_{e}}(H_{t}^{s,a};\tilde{\pi}_{b})(R_{t} - \tilde{q}_{t}^{\pi_{e}}(S_{t},A_{t})) + \rho_{t-1}^{\pi_{e}}(H_{t-1}^{s,a};\tilde{\pi}_{b}) \sum_{a \in \mathcal{A}} \pi_{e}(a|S_{t})\tilde{q}_{t}^{\pi_{e}}(S_{t},a) \},$$

where $\rho_{-1}^{\pi_e} = 0$. To give an intuition behind the expression, we arrange the terms as follows:

$$\psi(H;\tilde{\eta}) = \sum_{t=0}^{T} \gamma^{t} \rho_{t}^{\pi_{e}}(H_{t}^{s,a};\tilde{\pi}_{b}) R_{t} + \sum_{t=0}^{T} \gamma^{t} (-\rho_{t}^{\pi_{e}}(H_{t}^{s,a};\tilde{\pi}_{b}) \tilde{q}_{t}^{\pi_{e}}(S_{t},A_{t}) + \rho_{t-1}^{\pi_{e}}(H_{t-1}^{s,a};\tilde{\pi}_{b}) \sum_{a \in \mathcal{A}} \pi_{e}(a|S_{t}) \tilde{q}_{t}^{\pi_{e}}(S_{t},a)).$$

The first term is the expression which the well-known Inverse Probability Weighting (IPW) estimator is based on. The second term serves as a control variate that is mean zero as long as we plug in the true π_b ; the term remains mean zero whatever function we plug in for $\{\tilde{q}_t^{\pi_e}\}_{t=0}^T$. This is the key to make our estimator insensitive to $\{\tilde{q}_t^{\pi_e}\}_{t=0}^T$. We construct our estimator as follows.

- 1. Take a K-fold random partition $(I_k)_{k=1}^K$ of trajectory indices $\{1, ..., N\}$ such that the size of each fold I_k is n = N/K. Also, for each k = 1, ..., K, define $I_k^c := \{1, ..., N\} \setminus I_k$.
- 2. For each k = 1, ..., K, construct estimators $\hat{\pi}_{b,k}$ (if π_b is unknown), $\hat{\mu}_k$ and $\hat{P}_{S,k}$ of π_b , μ and P_S using the subset of data $\{H_i\}_{i \in I_k^c}$. We then construct estimator $\{\hat{q}_{t,k}^{\pi_e}\}_{t=0}^T$ of $\{q_t^{\pi_e}\}_{t=0}^T$ by plugging $\hat{\mu}_k$ and $\hat{P}_{S,k}$ into the recursive formulation (1) and (2).
- 3. Given $\hat{\eta}_k = (\hat{\pi}_{b,k}, \{\hat{q}_{t,k}^{\pi_e}\}_{t=0}^T), k = 1, ..., K$, the DML estimator $\hat{V}_{\text{DML}}^{\pi_e}$ is given by

$$\begin{split} \hat{V}_{\text{DML}}^{\pi_{e}} &= \frac{1}{K} \sum_{k=1}^{K} \frac{1}{n} \sum_{i \in I_{k}} \psi(H_{i}; \hat{\eta}_{k}) \\ &= \frac{1}{K} \sum_{k=1}^{K} \frac{1}{n} \sum_{i \in I_{k}} \sum_{t=0}^{T} \gamma^{t} \{ \rho_{t}^{\pi_{e}}(H_{it}^{s,a}; \hat{\pi}_{b,k}) (R_{it} - \hat{q}_{t,k}^{\pi_{e}}(S_{it}, A_{it})) \\ &+ \rho_{t-1}^{\pi_{e}}(H_{it-1}^{s,a}; \hat{\pi}_{b,k}) \sum_{a \in \mathcal{A}} \pi_{e}(a|S_{it}) \hat{q}_{t,k}^{\pi_{e}}(S_{it}, a) \}. \end{split}$$

Possible estimation methods for π_b , μ and P_S in Step 2 are (i) classical nonparametric methods such as kernel and series estimation, (ii) off-the-shelf machine learning methods such as random forests, lasso, neural nets, and boosted regression trees, and (iii) existing methods developed in the off-policy policy evaluation literature such as representation balancing MDPs [Liu et al., 2018]. These methods, especially (ii) and (iii), are usable even when the analyst does not know the relevant state variables and there are a large number of potentially important state variables. This DML estimator differs from the DR estimator developed by Jiang and Li [2016] and Thomas and Brunskill [2016a] in that we use the cross-fitting procedure, as explained next.

A. Cross-Fitting. The above method uses a sample-splitting procedure called *cross-fitting*, where we split the data into K folds, take the sample analogue of (3) using one of the folds (I_k) with π_b and $\{q_t^{\pi_e}\}_{t=0}^T$ estimated from the remaining folds (I_k^c) plugged in, and average the estimates over the K folds to produce a single estimator. Cross-fitting has two advantages. First, if we used instead the whole sample both for estimating π_b and $\{q_t^{\pi_e}\}_{t=0}^T$ and for computing the final estimate of V^{π_e} (the "full-data" variant of the DR estimator of Thomas and Brunskill [2016a]), substantial bias might arise due to overfitting [Chernozhukov et al., 2018a, Newey and Robins, 2018]. Cross-fitting removes the potential bias by making the estimate of V^{π_e} independent of the estimates of π_b and $\{q_t^{\pi_e}\}_{t=0}^T$. Thanks to this, the DML estimator has properties such as \sqrt{N} -consistency and asymptotic normality under milder conditions than those necessary without sample splitting.

Second, a standard sample splitting procedure uses a half of the data to construct estimates of π_b and $\{q_t^{\pi_e}\}_{t=0}^T$ and the other half to compute the estimate of V^{π_e} (the DR estimator of Jiang and Li [2016] and the "half-data" variant of the DR estimator of Thomas and Brunskill [2016a]). In contrast, cross-fitting swaps the roles of the main fold (I_k) and the rest (I_k^c) so that all trajectories are used for the final estimate, which enables us to make efficient use of data.

B. Neyman Orthogonality. There is another key ingredient important for DML to have desirable properties. The DML estimator is constructed by plugging in the estimates of π_b and $\{q_t^{\pi_e}\}_{t=0}^T$, which may be biased due to regularization if they are estimated with machine learning methods. However, the DML estimator is robust to the bias, since ψ satisfies the *Neyman orthogonality* condition [Chernozhukov et al., 2018a]. The condition requires that for any candidate tuple $\tilde{\eta} = (\tilde{\pi}_b, \{\tilde{q}_t^{\pi_e}\}_{t=0}^T)$,

$$\frac{\partial \mathbb{E}_{H \sim \pi_b} [\psi(H; \eta + r(\tilde{\eta} - \eta))]}{\partial r} \bigg|_{r=0} = 0,$$

where $\eta = (\pi_b, \{q_t^{\pi_e}\}_{t=0}^T)$ is the tuple of the true functions (see Supplementary Material G for the proof that DML satisfies this). Intuitively, the Neyman orthogonality condition means that the right-hand side of (3) is locally insensitive to the value of π_b and $\{q_t^{\pi_e}\}_{t=0}^T$. More formally, the first-order approximation of the bias caused by using $\tilde{\eta}$ instead of the true η is given by

$$\mathbb{E}_{H \sim \pi_b}[\psi(H;\tilde{\eta}))] - \mathbb{E}_{H \sim \pi_b}[\psi(H;\eta)] \approx \left. \frac{\partial \mathbb{E}_{H \sim \pi_b}[\psi(H;\eta+r(\tilde{\eta}-\eta))]}{\partial r} \right|_{r=0}$$

which is exactly zero by the Neyman orthogonality condition. As a result, plugging in noisy estimates of π_b and $\{q_t^{\pi_e}\}_{t=0}^T$ does not strongly affect the estimate of V^{π_e} .

In contrast, IPW is based on the following expression of V^{π_e} : $V^{\pi_e} = \mathbb{E}_{H \sim \pi_b}[\psi_{\text{IPW}}(H; \pi_b)]$, where for any candidate $\tilde{\pi}_b$, we define $\psi_{\text{IPW}}(H; \tilde{\pi}_b) = \sum_{t=0}^T \gamma^t \rho_t^{\pi_e}(H_t^{s,a}; \tilde{\pi}_b) R_t$. The Neyman orthogonality condition does not hold for IPW: for some $\tilde{\pi}_b \neq \pi_b$, $\frac{\partial \mathbb{E}_{H \sim \pi_b}[\psi_{\text{IPW}}(H; \pi_b + r(\tilde{\pi}_b - \pi_b))]}{\partial r}\Big|_{r=0} \neq 0$. Therefore, IPW is not robust to bias in the estimate of π_b .

3.1 \sqrt{N} -consistency and Asymptotic Normality

Let $\sigma^2 = \mathbb{E}_{H \sim \pi_b}[(\psi(H; \eta) - V^{\pi_e})^2]$ be the variance of $\psi(H; \eta)$. To derive the properties of the DML estimator, we make the following assumption.

Assumption 1. (a) There exists a constant $c_0 > 0$ such that $c_0 \le \sigma^2 < \infty$ for all N.

- (b) The estimator $\hat{\eta}_k = (\hat{\pi}_{b,k}, \{\hat{q}_{t,k}^{\pi_e}\}_{t=0}^T)$ belongs to a set \mathcal{T}_N with probability approaching one, where \mathcal{T}_N contains the true $\eta = (\pi_b, \{q_t^{\pi_e}\}_{t=0}^T)$ and satisfies the following:
 - (i) There exist constants q > 2 and $c_1 > 0$ such that $\sup_{\tilde{\eta} \in \mathcal{T}_N} (\mathbb{E}_{H \sim \pi_b}[(\psi(H; \tilde{\eta}) V^{\pi_e})^q])^{1/q} \leq c_1$ for all N.

(*ii*)
$$\sup_{\tilde{\eta}\in\mathcal{T}_N} (\mathbb{E}_{H\sim\pi_b}[(\psi(H;\tilde{\eta})-\psi(H;\eta))^2])^{1/2} = o(1).$$

(*iii*) $\sup_{r\in(0,1),\tilde{\eta}\in\mathcal{T}_N} \left| \frac{\partial^2 \mathbb{E}_{H\sim\pi_b}[\psi(H;\eta+r(\tilde{\eta}-\eta))]}{\partial r^2} \right| = o(1/\sqrt{N}).$

Assumption 1 (a) assumes that the variance of $\psi(H;\eta)$ is nonzero and finite. Assumption 1 (b) states that the estimator $(\hat{\pi}_{b,k}, \{\hat{q}_{t,k}^{\pi_e}\}_{t=0}^T)$ belongs to the set \mathcal{T}_N , a shrinking neighborhood of the true $(\pi_b, \{q_t^{\pi_e}\}_{t=0}^T)$, with probability approaching one. It requires that $(\hat{\pi}_{b,k}, \{\hat{q}_{t,k}^{\pi_e}\}_{t=0}^T)$ converge to $(\pi_b, \{q_t^{\pi_e}\}_{t=0}^T)$ at a sufficiently fast rate so that the rate conditions in Assumption 1 (b) are satisfied.

The following proposition establishes the \sqrt{N} -consistency and asymptotic normality of $\hat{V}_{\text{DML}}^{\pi_e}$ and provides a consistent estimator for the asymptotic variance.

Proposition 1. Suppose that Assumption 1 holds. Then,

$$\begin{split} \sqrt{N}\sigma^{-1}(\hat{V}_{\text{DML}}^{\pi_e} - V^{\pi_e}) & \rightsquigarrow N(0,1) \text{ (where } \rightsquigarrow \text{ denotes convergence in distribution)}, \\ \hat{\sigma}^2 &= \sigma^2 + o_p(1), \text{ and } \sqrt{N}\hat{\sigma}^{-1}(\hat{V}_{\text{DML}}^{\pi_e} - V^{\pi_e}) \rightsquigarrow N(0,1). \\ \text{where } \hat{\sigma}^2 &= \frac{1}{K}\sum_{k=1}^K \frac{1}{n}\sum_{i \in I_k} (\psi(H_i; \hat{\eta}_k) - \hat{V}_{\text{DML}}^{\pi_e})^2 \text{ is a sample analogue of } \sigma^2. \end{split}$$

The above convergence results hold under any sequence of probability distributions $\{\mathbb{P}_N\}_{N\geq 1}$ as long as Assumption 1 holds. Therefore, our approach is usable, for example, in the case where there are a growing number of possible states, that is, |S| is increasing with N.

4 Experiment

We apply our estimator described in Section 3 to empirically evaluate the design of online advertisements. This application uses proprietary data provided by CyberAgent Inc., which we described in the introduction. This company uses bandit algorithms to determine the visual design of advertisements assigned to user impressions in a mobile game.

Our data are logged data from a 7-days A/B test on ad "campaigns," where each campaign randomly uses either a multi-armed bandit (MAB) algorithm or a contextual bandit (CB) algorithm for each user impression. Both algorithms are updated every 6 hours. As the A/B test lasts for 7 days, there are 28 time periods in total. MAB and CB stay constant across rounds within each time period.

In the notation of our theoretical framework, T is zero, and a trajectory takes the form of $H = (S_0, A_0, R_0)$. Reward R_0 is a click while action A_0 is one of the possible individual advertisement designs. If the algorithm is a contextual bandit, context S_0 is user and ad characteristics used by the algorithm. Context S_0 is high dimensional and has tens of thousands of possible values.

We utilize this data to examine the performance of our method. For each campaign and time period, we regard MAB as the behavior policy π_b and CB as the evaluation policy π_e . We use the log data

	Estimated propensity score	True propensity score
Method	relative-RMSE	relative-RMSE
IPW	0.72531 (0.03077)	0.72907 (0.03061)
DR	0.65470 (0.02900)	0.65056 (0.02880)
DML	0.56623 (0.02952)	0.56196 (0.02922)
Sample size	# impressions assigned to the MAB algorithm = $40,101,050$	
-	# impressions assigned to the CB algorithm = $299,342$	

Table 1: Comparing Alternative Off-policy Predictions

Notes: This table shows the relative root mean squared error of the predicted CTRs of the evaluation policy compared to its actual CTR. The standard errors of these root mean squared errors are in parentheses.

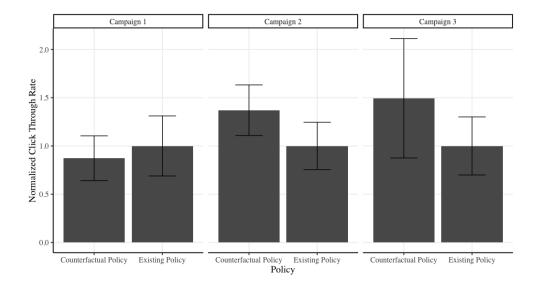


Figure 2: Improving Ad Design

Notes: This figure shows estimates of the expected CTRs of the logging policy and a counterfactual policy of choosing the best action for each context. Three panels correspond to three campaigns. CTRs are multiplied by a constant for confidentiality reasons. We obtain these estimates by our proposed estimator (the DML estimator using the estimated propensity scores). Bars indicate 95% confidence intervals based on our asymptotic variance estimators developed in Proposition 1.

from user impressions assigned to the MAB algorithm to estimate the value of the CB policy by our method. We also compute the actual value of the CB policy using the log data from user impressions assigned to the CB algorithm. We then compare the predicted value with the actual one.

We consider the relative root mean squared error (relative-RMSE) as a performance metric. Let C and T denote the number of campaigns (C = 4) and the number of time periods (T = 28), respectively. Let $N_{c,\tau}$ denote the number of user impressions assigned to the CB algorithm for campaign c in period τ . Let $\hat{V}_{c,\tau}^{\pi_e}$ and $\bar{V}_{c,\tau}^{\pi_e}$ be the estimated value and the actual value (the click rate) for campaign c in period τ . We define relative-RMSE as follows: relative – RMSE = $\sqrt{\frac{1}{\sum_{c=1}^{C}\sum_{\tau=1}^{T}N_{c,\tau}}\sum_{c=1}^{C}\sum_{\tau=1}^{\bar{T}}N_{c,\tau}\left(\frac{\hat{V}_{c,\tau}^{\pi_e}-\bar{V}_{c,\tau}^{\pi_e}}{V_{c,\tau}^{\pi_e}}\right)^2}$. As the click rate $\bar{V}_{c,\tau}^{\pi_e}$ varies across campaigns

and time periods, we normalize the prediction error $\hat{V}_{c,\tau}^{\pi_e} - \bar{V}_{c,\tau}^{\pi_e}$ by dividing it by the actual value $\bar{V}_{c,\tau}^{\pi_e}$ to equally weight every campaign-time combination.

We examine the performance of three off policy evaluators, Inverse Probability Weighting (IPW; Strehl et al., 2010), Doubly Robust (DR), and Double Machine Learning (DML; our proposal) with

2-fold cross-fitting. IPW and DR are given by

$$\hat{V}_{\text{IPW}}^{\pi_e} = \frac{1}{N} \sum_{i=1}^{N} \frac{\pi_e(A_{i0}|S_{i0})}{\hat{\pi}_b(A_{i0}|S_{i0})} R_{i0}$$
$$\hat{V}_{\text{DR}}^{\pi_e} = \frac{1}{N} \sum_{i=1}^{N} \{ \frac{\pi_e(A_{i0}|S_{i0})}{\hat{\pi}_b(A_{i0}|S_{i0})} (R_{i0} - \hat{\mu}(S_{i0}, A_{i0}) + \sum_{a \in \mathcal{A}} \pi_e(a|S_{i0})\hat{\mu}(S_{i0}, a) \}.$$

where $(\hat{\pi}_b, \hat{\mu})$ is the estimator of (π_b, μ) using the *whole* sample. $\hat{V}_{\text{IPW}}^{\pi_e}$ does not satisfy the Neyman orthogonality nor use the cross-fitting. $\hat{V}_{\text{DR}}^{\pi_e}$ satisfies the Neyman orthogonality but does not use the cross-fitting. The DML estimator is therefore expected to perform better than the other two.

For both DR and DML, we use LightGBM [Ke et al., 2017] as a reward estimator $\hat{\mu}$. For DR, we split the whole data into training and validation sets, train the reward model with the training set, and tune hyperparameters with the validation set. We then use the tuned model and the whole sample to obtain the reward estimator $\hat{\mu}$. For DML, we hold out a fold (I_k) and apply the same procedure to the rest of the data (I_k^c) to obtain the reward estimator $\hat{\mu}_k$. We repeat this for each of the K(=2) folds. We verify that increasing K to 3 or 4 changes the results little.

For the propensity score, we use the true one or an estimated one. We compute the true propensity score by Monte Carlo simulation of the beta distribution used in Thompson Sampling the MAB algorithm uses. Our estimated propensity score is the empirical share of a selected arm in the log.

We present our key empirical result in Table 1 and Figure 1. Regardless of whether the true propensity score is available or not, DML outperforms IPW by more than 20 % and outperforms DR by more than 10 % in terms of relative-RMSE. These differences are statistically significant at 5% level. This result supports the value of our proposed estimator.

Finally, we use our proposed method to measure the performance of a new counterfactual policy of choosing the ad design predicted to maximize the CTR. We obtain the counterfactual policy by training a click prediction model with LightGBM on the data from $\tau = 1$ to $\tau = \overline{T} - 1$. In the training, we set the number of leaves to 20 and the learning rate to 0.01, and decide the number of boost rounds by cross-validation. We then use our estimator to predict its performance on the data where $\tau = \overline{T}$. This final period $\tau = \overline{T}$ contains three campaigns. The resulting off-policy evaluation results are reported in Figure 2. The results show that the counterfactual policy performs better than the existing algorithms in two of the three campaigns, with a statistically significant improvement in a campaign.

5 Conclusion

This paper proposes a new off-policy evaluation method, by marrying the doubly robust estimator with double/debiased machine learning. Our estimator has two features. First, unlike the IPW estimator, it is robust to the bias in the estimates of the behavior policy and of the action-value function (Neyman orthogonality). Second, we use a sample-splitting procedure called cross-fitting. This removes overfitting bias that would arise without sample splitting but still makes full use of data, which makes our estimator better than DR estimators. Theoretically, we show that our estimator is \sqrt{N} -consistent and asymptotically normal with a consistent variance estimator, thus allowing for correct statistical inference. Our experiment shows that our estimator outperforms the standard DR and IPW estimators in terms of the root mean squared error. This result not only demonstrates the capability of our estimator to reduce prediction errors, but also suggests the more general possibility that the two features of our estimator (Neyman orthogonality and cross-fitting) may improve many variants of the DR estimator such as MAGIC [Thomas and Brunskill, 2016a], SWITCH [Wang et al., 2017] and MRDR [Farajtabar et al., 2018].

References

- Léon Bottou, Jonas Peters, Joaquin Quiñonero-Candela, Denis X Charles, D Max Chickering, Elon Portugaly, Dipankar Ray, Patrice Simard, and Ed Snelson. Counterfactual Reasoning and Learning Systems: The Example of Computational Advertising. *Journal of Machine Learning Research*, 14 (1):3207–3260, 2013.
- Victor Chernozhukov, Denis Chetverikov, Mert Demirer, Esther Duflo, Christian Hansen, Whitney Newey, and James Robins. Double/debiased machine learning for treatment and structural parameters. *The Econometrics Journal*, 21(1):C1–C68, 2018a.
- Victor Chernozhukov, Juan Carlos Escanciano, Hidehiko Ichimura, Whitney K. Newey, and James M. Robins. Locally robust semiparametric estimation. *Arxiv*, 2018b.
- Maria Dimakopoulou, Susan Athey, and Guido Imbens. Estimation Considerations in Contextual Bandits. *ArXiv*, 2018.
- Miroslav Dudík, Dumitru Erhan, John Langford, and Lihong Li. Doubly Robust Policy Evaluation and Optimization. *Statistical Science*, 29:485–511, 2014.
- Mehrdad Farajtabar, Yinlam Chow, and Mohammad Ghavamzadeh. More robust doubly robust off-policy evaluation. In *Proceedings of the 35th International Conference on Machine Learning*, pages 1447–1456, 2018.
- Shixiang Shane Gu, Timothy Lillicrap, Richard E Turner, Zoubin Ghahramani, Bernhard Schölkopf, and Sergey Levine. Interpolated policy gradient: Merging on-policy and off-policy gradient estimation for deep reinforcement learning. In *Advances in Neural Information Processing Systems*, pages 3846–3855, 2017.
- Josiah P Hanna, Scott Niekum, and Peter Stone. Importance sampling policy evaluation with an estimated behavior policy. In *Proceedings of the 36th International Conference on Machine Learning*, pages 2605–2613, 2019.
- Alex Irpan, Kanishka Rao, Konstantinos Bousmalis, Chris Harris, Julian Ibarz, and Sergey Levine. Off-policy evaluation via off-policy classification. In *Advances in Neural Information Processing Systems*, 2019.
- Nan Jiang and Lihong Li. Doubly robust off-policy value evaluation for reinforcement learning. In *Proceedings of the 33rd International Conference on Machine Learning*, pages 652–661, 2016.
- Nathan Kallus and Masatoshi Uehara. Double Reinforcement Learning for Efficient Off-Policy Evaluation in Markov Decision Processes. *arXiv preprint arXiv:1908.08526*, 2019a.
- Nathan Kallus and Masatoshi Uehara. Intrinsically efficient, stable, and bounded off-policy evaluation for reinforcement learning. In *Advances in Neural Information Processing Systems*, 2019b.
- Guolin Ke, Qi Meng, Thomas Finley, Taifeng Wang, Wei Chen, Weidong Ma, Qiwei Ye, and Tie-Yan Liu. Lightgbm: A highly efficient gradient boosting decision tree. In *Advances in Neural Information Processing Systems*, pages 3146–3154, 2017.
- Lihong Li, Wei Chu, John Langford, and Robert E Schapire. A Contextual-bandit Approach to Personalized News Article Recommendation. In *Proceedings of the 19th International Conference on World Wide Web*, pages 661–670. ACM, 2010.
- Lihong Li, Wei Chu, John Langford, and Xuanhui Wang. Unbiased Offline Evaluation of Contextualbandit-based News Article Recommendation Algorithms. In *Proceedings of the Fourth ACM International Conference on Web Search and Data Mining*, pages 297–306, 2011.
- Lihong Li, Wei Chu, John Langford, Taesup Moon, and Xuanhui Wang. An Unbiased Offline Evaluation of Contextual Bandit Algorithms with Generalized Linear Models. In *Journal of Machine Learning Research: Workshop and Conference Proceedings*, volume 26, pages 19–36, 2012.

- Yao Liu, Omer Gottesman, Aniruddh Raghu, Matthieu Komorowski, Aldo A Faisal, Finale Doshi-Velez, and Emma Brunskill. Representation balancing mdps for off-policy policy evaluation. In Advances in Neural Information Processing Systems, pages 2644–2653, 2018.
- Remi Munos, Tom Stepleton, Anna Harutyunyan, and Marc Bellemare. Safe and efficient off-policy reinforcement learning. In Advances in Neural Information Processing Systems, pages 1054–1062, 2016.
- Yusuke Narita, Shota Yasui, and Kohei Yata. Efficient counterfactual learning from bandit feedback. In *Proceedings of the 33rd AAAI Conference on Artificial Intelligence*, pages 4634–4641, 2019.
- Whitney K. Newey and James M. Robins. Cross-fitting and fast remainder rates for semiparametric estimation. *Arxiv*, 2018.
- Doina Precup, Richard S. Sutton, and Satinder Singh. Eligibility Traces for Off-Policy Policy Evaluation. In *Proceedings of the 17th International Conference on Machine Learning*, pages 759–766, 2000.
- Doina Precup, Richard S. Sutton, and Sanjoy Dasgupta. Off-Policy Temporal-Difference Learning with Function Approximation. In *Proceedings of the 18th International Conference on Machine Learning*, pages 417–424, 2001.
- Andrea Rotnitzky and James M Robins. Semiparametric regression estimation in the presence of dependent censoring. *Biometrika*, 82(4):805–820, 1995.
- Alex Strehl, John Langford, Lihong Li, and Sham M Kakade. Learning from Logged Implicit Exploration Data. In *Advances in Neural Information Processing Systems*, pages 2217–2225, 2010.
- Adith Swaminathan and Thorsten Joachims. Batch Learning from Logged Bandit Feedback through Counterfactual Risk Minimization. *Journal of Machine Learning Research*, 16:1731–1755, 2015a.
- Adith Swaminathan and Thorsten Joachims. The Self-normalized Estimator for Counterfactual Learning. In *Advances in Neural Information Processing Systems*, pages 3231–3239, 2015b.
- Adith Swaminathan, Akshay Krishnamurthy, Alekh Agarwal, Miro Dudik, John Langford, Damien Jose, and Imed Zitouni. Off-policy Evaluation for Slate Recommendation. In *Advances in Neural Information Processing Systems*, pages 3635–3645, 2017.
- Philip Thomas and Emma Brunskill. Data-efficient off-policy policy evaluation for reinforcement learning. In *Proceedings of the 33rd International Conference on Machine Learning*, pages 2139–2148, 2016a.
- Philip Thomas and Emma Brunskill. Data-efficient Off-policy Policy Evaluation for Reinforcement Learning. In Proceedings of the 33rd International Conference on Machine Learning, pages 2139–2148, 2016b.
- Philip Thomas, Georgios Theocharous, and Mohammad Ghavamzadeh. High confidence policy improvement. In *Proceedings of the 32th International Conference on Machine Learning*, pages 2380–2388, 2015.
- Yu-Xiang Wang, Alekh Agarwal, and Miroslav Dudik. Optimal and Adaptive Off-policy Evaluation in Contextual Bandits. In *Proceedings of the 34th International Conference on Machine Learning*, pages 3589–3597, 2017.

Supplementary Material

A Examples

The data generating process in our framework allows for many popular RL and bandit algorithms, as the following examples illustrate.

Example 1 (Deep Q Learning). In each round t, given state s_t , a Q Learning algorithm picks the best action based on the estimated Q-value of each actions, Q(s, a), which estimates the expected cumulative reward from taking action a (following the state and the policy). Choice probabilities can be determined with an ϵ -Greedy or soft-max rule, for instance. In the case where the soft-max rule is employed, the probability of taking each action is as follows:

$$\pi(a|s_t) = \frac{\exp(Q(s_t, a))}{\sum_{a' \in A} \exp(Q(s_t, a'))}$$

Deep Q Learning algorithms estimate Q-value functions through deep learning methods.

Example 2 (Actor Critic). An Actor Critic is a hybrid method of value-based approach such as *Q*-learning and policy-based method such as *REINFORCE*. This algorithm has two components called Actor and Critic. Critic estimates the value function and Actor updates the policy using the value of Critic. In each round t, we pick the best action according to the value of Actor with some probability. As in Deep *Q* Learning algorithms, we can use ϵ -Greedy and soft-max for determining an action.

Contextual bandit algorithms are also important examples. When T = 0, a trajectory takes the form of $H = (S_0, A_0, R_0)$. Regarding S_0 as a context, it is possible to consider $\{H_i\}_{i=1}^N$ as batch data generated by a contextual bandit algorithm. In additional examples below, the algorithms use past data to estimate the mean reward function μ and the reward variance function σ_R^2 . Let $\hat{\mu}$ and $\hat{\sigma}_R^2$ denote any given estimators of μ and σ_R^2 , respectively.

Example 3 (ϵ -Greedy). When the context is s_0 , we choose the best action based on $\hat{\mu}(s_0, a)$ with probability $1 - \epsilon$ and choose an action uniformly at random with probability ϵ :

$$\pi(a|s_0) = \begin{cases} 1 - \epsilon + \frac{\epsilon}{|\mathcal{A}|} & \text{if } a = \operatorname*{argmax}_{a' \in \mathcal{A}} \hat{\mu}(s_0, a') \\ \frac{\epsilon}{|\mathcal{A}|} & \text{otherwise.} \end{cases}$$

Example 4 (Thompson Sampling using Gaussian priors). When the context is s_0 , we sample the potential reward $r_0(a)$ from the normal distribution $N(\hat{\mu}(s_0, a), \hat{\sigma}_R^2(s_0, a))$ for each action, and choose the action with the highest sampled potential reward, $\underset{a' \in A}{\operatorname{argmax}} r_0(a')$. As a result, this

algorithm chooses actions with the following probabilities:

$$\pi(a|s_0) = \Pr\{a = \operatorname*{argmax}_{a' \in \mathcal{A}} r_0(a')\},\$$

where $(r_0(a))_{a \in \mathcal{A}} \sim N(\hat{\mu}(s_0), \hat{\Sigma}(s_0))$, $\hat{\mu}(s_0) = (\hat{\mu}(s_0, a))_{a \in \mathcal{A}}$, and $\hat{\Sigma}(s_0)$ is the diagonal matrix whose diagonal entries are $(\sigma_R^2(s_0, a))_{a \in \mathcal{A}}$.

B Related Work

Our paper mostly builds on the work by Jiang and Li [2016] and Thomas and Brunskill [2016b], who propose DR estimators. Jiang and Li [2016] are the first to apply the DR technique to off-policy evaluation for RL. Thomas and Brunskill [2016b] extends Jiang and Li [2016]'s method to the settings where the time horizon is infinite and/or unknown, and propose a new estimator which combines a model-based estimator with a DR estimator. As explained in Section 3, the DR estimators of these two papers and our DML are based on the same expression of V^{π_e} (Eq. (3)). However, they either use the full sample both for estimating π_b and $\{q_t^{\pi_e}\}_{t=0}^T$ and for computing the final estimate of V^{π_e} , or use a half of the data to construct estimates of π_b and $\{q_t^{\pi_e}\}_{t=0}^T$ and the other half to compute the estimate of V^{π_e} , whereas we use cross-fitting.

In their experiments, Jiang and Li [2016] also implement cross-fitting as one variant of the DR estimator. Their DR estimator with cross-fitting is the same as our DML estimator if we plug the



Figure 3: Examples of Visual Ad Designs

true behavior policy π_b into DML. However, we (i) allow the behavior policy to be unknown, (ii) allow for having a large number of potentially important state variables, and (iii) present statistical properties of the estimator while they do not.

The most closely related paper to ours is Kallus and Uehara [2019a], who also apply double/debiased machine learning to off-policy evaluation for RL. Their work and our work are independent and simultaneous, and their paper is unpublished. More substantively, there are several key differences between their paper and ours. Empirically, their paper does not have an application to a real dataset. In constrast, we show the estimator's practical performance in a real product setting. In addition, we provide a consistent estimator of the asymptotic variance, and allow for having a large number of potentially important state variables while they do not. Methodologically, their estimator differs from ours in that they estimate the marginal distribution ratio $\frac{\Pr_{H \sim \pi_e}(S_t, A_t)}{\Pr_{H \sim \pi_b}(S_t, A_t)}$ and plug it in place of $\rho_t^{\pi_e}(H_t^{s,a}; \pi_b)$ of our estimator. There are tradeoffs between the two approaches. Their estimator policy, however, our estimator has advantages. Our approach needs to estimate only $\{q_t^{\pi_e}\}_{t=0}^T$, while their approach needs to estimate the marginal distribution ratio as well as $\{q_t^{\pi_e}\}_{t=0}^T$. Moreover, our estimator is consistent and asymptotic normal even when the nonparametric estimator of $\{q_t^{\pi_e}\}_{t=0}^T$ is misspecified. In contrast, their estimator may not be even consistent in such a case unless we correctly specify the parametric model of the marginal distribution ratio.

Our algorithm is comparable to existing DR estimators including the ones above in terms of their time complexity. The order of the time complexity of different algorithms is determined by which supervised learning method they use for estimating the action-state value function and the behavior policy. As long as we use the same supervised learning method, our algorithm is as time-efficient as others.

C Additional Figure

We show some examples of visual ad designs in our real product application in Figure 1.

D Standard Error Calculations in Experiments

We calculate the standard error (statistical uncertainty) of relative-RMSE by a bootstrap-like procedure. This procedure is based on normal approximation of the distributions of $\hat{V}_{c,\tau}^{\pi_e}$ and $\bar{V}_{c,\tau}^{\pi_e}$: for each (c,τ) , $\hat{V}_{c,\tau}^{\pi_e} \sim N(V_{c,\tau}^{\pi_e}, \frac{\hat{\sigma}_{c,\tau}^{2,ope}}{N_{c,\tau}^{ope}})$ and $\bar{V}_{c,\tau}^{\pi_e} \sim N(V_{c,\tau}^{\pi_e}, \frac{\hat{\sigma}_{c,\tau}^{2,online}}{N_{c,\tau}})$, where $V_{c,\tau}^{\pi_e}$ is the true value of policy π_e , $\hat{\sigma}_{c,\tau}^{2,ope}$ is the estimator for the asymptotic variance of $\hat{V}_{c,\tau}^{\pi_e}$ given in Proposition 1, $N_{c,\tau}^{ope}$ is the number of impressions used to estimate $\hat{V}_{c,\tau}^{\pi_e}$, and $\hat{\sigma}_{c,\tau}^{2,online} = \bar{V}_{c,\tau}^{\pi_e}(1-\bar{V}_{c,\tau}^{\pi_e})$ is the sample variance of the click indicator among the impressions assigned to the CB algorithm.

The standard error is computed as follows. First, we compute $\hat{\sigma}_{c,\tau}^{2,ope}$ and $\hat{\sigma}_{c,\tau}^{2,online}$ for each (c,τ) . Second, we draw $\hat{V}_{c,\tau}^{\pi_e,sim}$ and $\bar{V}_{c,\tau}^{\pi_e,sim}$ independently from $N(\hat{V}_{c,\tau}^{\pi_e}, \frac{\hat{\sigma}_{c,\tau}^{2,ope}}{N_{c,\tau}^{ope}})$ and $N(\hat{V}_{c,\tau}^{\pi_e}, \frac{\hat{\sigma}_{c,\tau}^{2,online}}{N_{c,\tau}})$ for every (c,τ) , and calculate the relative-RMSE using the draws $\{(\hat{V}_{c,\tau}^{\pi_e,sim}, \bar{V}_{c,\tau}^{\pi_e,sim})\}_{c=1,\dots,C,\tau=1,\dots,T}$.

We then repeat the second step 100,000 times, and compute the standard deviation of the simulated relative-RMSEs.

E Additional Results: Contextual Bandits as A Special Case

When T = 0, a trajectory takes the form of $H = (S_0, A_0, R_0)$. Regarding S_0 as a context, it is possible to consider $\{H_i\}_{i=1}^N$ as batch data generated by a contextual bandit algorithm. In this case, the DML estimator becomes

$$\hat{V}_{\text{DML}}^{\pi_e} = \frac{1}{K} \sum_{k=1}^{K} \frac{1}{n} \sum_{i \in I_k} \{ \frac{\pi_e(A_{i0}|S_{i0})}{\hat{\pi}_{b,k}(A_{i0}|S_{i0})} (R_{i0} - \hat{\mu}_k(S_{i0}, A_{i0})) + \sum_{a \in \mathcal{A}} \pi_e(a|S_{i0})\hat{\mu}_k(S_{i0}, a) \},$$

where $(\hat{\pi}_{b,k}, \hat{\mu}_k)$ is the estimator of (π_b, μ) using the subset of data $\{H_i\}_{i \in I_k^c}$. This estimator is the same as the DR estimator of Dudík et al. [2014] except that we use the cross fitting procedure. Proposition 1 has the following implication for the contextual bandit case.

Corollary 1. Suppose that T = 0 and that Assumption 1 holds. Then,

$$\sqrt{N}\sigma_{CB}^{-1}(\hat{V}_{DML}^{\pi_e} - V^{\pi_e}) \rightsquigarrow N(0,1),$$

where

$$\sigma_{CB}^2 = \mathbb{E}_{S_0 \sim P_{S_0}} \left[\sum_{a \in \mathcal{A}} \frac{\pi_e(a|S_0)^2}{\pi_b(a|S_0)} \sigma_R^2(S_0, a) + \left(\sum_{a \in \mathcal{A}} \pi_e(a|S_0) \mu(S_0, a) - V^{\pi_e} \right)^2 \right].$$

The variance expression coincides with the "semiparametric efficiency bound" obtained by Narita et al. [2019], where the semiparametric efficiency bound is the smallest possible asymptotic variance among all consistent and asymptotically normal estimators. Hence \hat{V}_{DML}^{π} is the lowest variance estimator at a given $\mathbb{P}_N = \mathbb{P}$.

F Lemmas

Lemma 1. For t = 0, ..., T, $\mathbb{E}_{H \sim \pi_b}[\rho_t^{\pi_e}(H_t^{s,a})R_t] = \mathbb{E}_{H \sim \pi_e}[R_t]$.

Proof. Let $P^{\pi}(h_t^{s,a})$ denote the probability of observing trajectory $h_t^{s,a} = (s_0, a_0, ..., s_t, a_t)$ when $H \sim \pi$ for some policy π . Under our data generating process,

$$P^{\pi}(h_0^{s,a}) = P_{S_0}(s_0)\pi(a_0|s_0),$$

and for $t \geq 1$,

$$P^{\pi}(h_t^{s,a}) = P_{S_0}(s_0)\pi(a_0|s_0)P_S(s_1|s_0,a_0)\cdots P_S(s_t|s_{t-1},a_{t-1})\pi(a_t|s_t).$$

Hence, $P^{\pi_b}(h_t^{s,a})\rho_t^{\pi_e}(h_t^{s,a}) = P^{\pi_e}(h_t^{s,a})$ for any t = 0, ..., T. We then have that

$$\mathbb{E}_{H \sim \pi_{b}}[\rho_{t}^{\pi_{e}}(H_{t}^{s,a})R_{t}] = \mathbb{E}_{H \sim \pi_{b}}[\rho_{t}^{\pi_{e}}(H_{t}^{s,a})\mathbb{E}_{H \sim \pi_{b}}[R_{t}|H_{t}^{s,a}]]$$

$$= \mathbb{E}_{H \sim \pi_{b}}[\rho_{t}^{\pi_{e}}(H_{t}^{s,a})\mu(S_{t},A_{t})]$$

$$= \sum_{h_{t}^{s,a}}P^{\pi_{b}}(h_{t}^{s,a})\rho_{t}^{\pi_{e}}(h_{t}^{s,a})\mu(s_{t},a_{t})$$

$$= \sum_{h_{t}^{s,a}}P^{\pi_{e}}(h_{t}^{s,a})\mu(s_{t},a_{t})$$

$$= \mathbb{E}_{H \sim \pi_{e}}[\mu(S_{t},A_{t})]$$

$$= \mathbb{E}_{H \sim \pi_{e}}[\mathbb{E}_{H \sim \pi_{e}}[R_{t}|H_{t}^{s,a}]]$$

where we use $\mathbb{E}_{H \sim \pi_b}[R_t | H_t^{s,a}] = \mathbb{E}_{H \sim \pi_e}[R_t | H_t^{s,a}] = \mu(S_t, A_t)$, and we use $P^{\pi_b}(h_t^{s,a})\rho_t^{\pi_e}(h_t^{s,a}) = P^{\pi_e}(h_t^{s,a})$ for the fourth equality.

Lemma 2. $\mathbb{E}_{H \sim \pi_b} [\sum_{t=0}^T \gamma^t \rho_t^{\pi_e} (H_t^{s,a}) R_t] = V^{\pi_e}.$

Proof. This immediately follows from Lemma 1 and the definition of V^{π_e} .

Lemma 3. For t = 0, ..., T and for any measurable function $g_t : (\mathcal{S} \times \mathcal{A})^t \to \mathbb{R}$, $\mathbb{E}_{H \sim \pi_b}[\rho_t^{\pi_e}(H_t^{s,a})g_t(H_t^{s,a})] = \mathbb{E}_{H \sim \pi_e}[g_t(H_t^{s,a})].$

Proof. We have that

$$\begin{split} \mathbb{E}_{H \sim \pi_b} [\rho_t^{\pi_e}(H_t^{s,a})g_t(H_t^{s,a})] &= \sum_{h_t^{s,a}} P^{\pi_b}(h_t^{s,a})\rho_t^{\pi_e}(h_t^{s,a})g(h_t^{s,a}) \\ &= \sum_{h_t^{s,a}} P^{\pi_e}(h_t^{s,a})g(h_t^{s,a}) \\ &= \mathbb{E}_{H \sim \pi_e}[g_t(H_t^{s,a})], \end{split}$$

where we use $P^{\pi_b}(h_t^{s,a})\rho_t^{\pi_e}(h_t^{s,a})=P^{\pi_e}(h_t^{s,a})$ for the second equality.

Lemma 4. For t = 1, ..., T and for any measurable function $g_t : (\mathcal{S} \times \mathcal{A})^{t-1} \times \mathcal{S} \to \mathbb{R}$, $\mathbb{E}_{H \sim \pi_b}[\rho_{t-1}^{\pi_e}(H_{t-1}^{s,a})g_t(H_{t-1}^{s,a}, S_t)] = \mathbb{E}_{H \sim \pi_e}[g_t(H_{t-1}^{s,a}, S_t)].$

Proof. We have that

$$\begin{split} \mathbb{E}_{H \sim \pi_b} \big[\rho_{t-1}^{\pi_e}(H_{t-1}^{s,a}) g_t(H_{t-1}^{s,a}, S_t) \big] &= \sum_{\substack{(h_{t-1}^{s,a}, s_t)}} P^{\pi_b}(h_{t-1}^{s,a}) P_S(s_t | s_{t-1}, a_{t-1}) \rho_{t-1}^{\pi_e}(h_{t-1}^{s,a}) g(h_{t-1}^{s,a}, s_t) \\ &= \sum_{\substack{(h_{t-1}^{s,a}, s_t)}} P^{\pi_e}(h_{t-1}^{s,a}) P_S(s_t | s_{t-1}, a_{t-1}) g(h_{t-1}^{s,a}, s_t) \\ &= \mathbb{E}_{H \sim \pi_e} [g_t(H_{t-1}^{s,a}, S_t)], \end{split}$$

where we use $P^{\pi_b}(h_{t-1}^{s,a})\rho_{t-1}^{\pi_e}(h_{t-1}^{s,a}) = P^{\pi_e}(h_{t-1}^{s,a})$ for the second equality.

G Proof of Proposition 1

We use Theorems 3.1 and 3.2 of Chernozhukov et al. [2018a] for the proof. We verify that $\mathbb{E}_{H \sim \pi_b}[\psi(H;\eta)] = V^{\pi_e}$ and that ψ satisfies the Neyman orthogonality condition. For the first part,

$$\begin{split} & \mathbb{E}_{H \sim \pi_{b}}[\psi(H;\eta)] \\ &= \sum_{t=0}^{T} \gamma^{t} \mathbb{E}_{H \sim \pi_{b}}[\rho_{t}^{\pi_{e}}(H_{t}^{s,a})(R_{t} - q_{t}^{\pi_{e}}(S_{t},A_{t})) + \rho_{t-1}^{\pi_{e}}(H_{t-1}^{s,a}) \sum_{a \in \mathcal{A}} \pi_{e}(a|S_{t})q_{t}^{\pi_{e}}(S_{t},a)] \\ &= V^{\pi_{e}} - \sum_{t=0}^{T} \gamma^{t} \{\mathbb{E}_{H \sim \pi_{e}}[q_{t}^{\pi_{e}}(S_{t},A_{t})] - \mathbb{E}_{H \sim \pi_{e}}[\sum_{a \in \mathcal{A}} \pi_{e}(a|S_{t})q_{t}^{\pi_{e}}(S_{t},a)]\} \\ &= V^{\pi_{e}} - \sum_{t=0}^{T} \gamma^{t} \{\mathbb{E}_{H \sim \pi_{e}}[q_{t}^{\pi_{e}}(S_{t},A_{t})]\mathbb{E}_{H \sim \pi_{e}}[q_{t}^{\pi_{e}}(S_{t},A_{t})]\} \\ &= V^{\pi_{e}}, \end{split}$$

where we use Lemmas 2, 3 and 4 for the second equality.

We now show that ψ satisfies the Neyman orthogonality condition. Let

$$D\rho_t^{\pi_e}(H_t^{s,a})[\tilde{\pi}_b] \coloneqq \left. \frac{\partial \rho_t^{\pi_e}(H_t^{s,a}; \pi_b + r(\tilde{\pi}_b - \pi_b))}{\partial r} \right|_{r=0}$$

for any candidate $\tilde{\pi}_b$. Note that by Lemmas 3 and 4,

$$\mathbb{E}_{H \sim \pi_b} \left[-\rho_t^{\pi_e}(H_t^{s,a}) \tilde{q}_t^{\pi_e}(S_t, A_t) + \rho_{t-1}^{\pi_e}(H_{t-1}^{s,a}) \sum_{a \in \mathcal{A}} \pi_e(a|S_t) \tilde{q}_t^{\pi_e}(S_t, a) \right]$$

$$= \mathbb{E}_{H \sim \pi_e} \left[-\tilde{q}_t^{\pi_e}(S_t, A_t) + \sum_{a \in \mathcal{A}} \pi_e(a|S_t) \tilde{q}_t^{\pi_e}(S_t, a) \right]$$
$$= \mathbb{E}_{H \sim \pi_e} \left[-\tilde{q}_t^{\pi_e}(S_t, A_t) \right] + \mathbb{E}_{H \sim \pi_e} \left[\tilde{q}_t^{\pi_e}(S_t, A_t) \right]$$
$$= 0$$

for t = 0, ..., T. We then have that for any candidate $\tilde{\eta} = (\tilde{\pi}_b, \{\tilde{q}_t^{\pi_e}\}_{t=0}^T)$,

$$\begin{aligned} \frac{\partial \mathbb{E}_{H \sim \pi_{b}} [\psi(H; \eta + r(\tilde{\eta} - \eta))]}{\partial r} \bigg|_{r=0} \\ &= \sum_{t=0}^{T} \gamma^{t} \mathbb{E}_{H \sim \pi_{b}} [D\rho_{t}^{\pi_{e}}(H_{t}^{s,a})[\tilde{\pi}_{b}](R_{t} - q_{t}^{\pi_{e}}(S_{t}, A_{t})) - \rho_{t}^{\pi_{e}}(H_{t}^{s,a})\tilde{q}_{t}^{\pi_{e}}(S_{t}, A_{t}) \\ &+ D\rho_{t-1}^{\pi_{e}}(H_{t-1}^{s,a})[\tilde{\pi}_{b}] \sum_{a \in \mathcal{A}} \pi_{e}(a|S_{t})q_{t}^{\pi_{e}}(S_{t}, a) + \rho_{t-1}^{\pi_{e}}(H_{t-1}^{s,a}) \sum_{a \in \mathcal{A}} \pi_{e}(a|S_{t})\tilde{q}_{t}^{\pi_{e}}(S_{t}, a)] \\ &= \sum_{t=0}^{T} \gamma^{t} \mathbb{E}_{H \sim \pi_{b}} [D\rho_{t}^{\pi_{e}}(H_{t}^{s,a})[\tilde{\pi}_{b}](R_{t} - q_{t}^{\pi_{e}}(S_{t}, A_{t})) + D\rho_{t-1}^{\pi_{e}}(H_{t-1}^{s,a})[\tilde{\pi}_{b}] \sum_{a \in \mathcal{A}} \pi_{e}(a|S_{t})q_{t}^{\pi_{e}}(S_{t}, a)] \\ &= \gamma^{T} \mathbb{E}_{H \sim \pi_{b}} [D\rho_{T}^{\pi_{e}}(H_{T}^{s,a})[\tilde{\pi}_{b}](R_{T} - q_{T}^{\pi_{e}}(S_{T}, A_{T}))] \\ &+ \sum_{t=0}^{T-1} \gamma^{t} \mathbb{E}_{H \sim \pi_{b}} [D\rho_{t}^{\pi_{e}}(H_{t}^{s,a})[\tilde{\pi}_{b}](R_{t} - q_{t}^{\pi_{e}}(S_{t}, A_{t}) + \gamma \sum_{a \in \mathcal{A}} \pi_{e}(a|S_{t+1})q_{t+1}^{\pi_{e}}(S_{t+1}, a))]. \end{aligned}$$

Since $\mathbb{E}_{H \sim \pi_b}[R_T | H_T^{s,a}] = \mu(S_T, A_T)$ and $q_{T_e}^{\pi}(S_T, A_T) = \mu(S_T, A_T)$, the first term is zero by the law of iterated expectations. The second term is also zero, since for t = 0, ..., T - 1,

$$\begin{split} & \mathbb{E}_{H \sim \pi_{b}} [D\rho_{t}^{\pi_{e}}(H_{t}^{s,a})[\tilde{\pi}_{b}](R_{t} + \gamma \sum_{a \in \mathcal{A}} \pi_{e}(a|S_{t+1})q_{t+1}^{\pi_{e}}(S_{t+1},a))] \\ &= \mathbb{E}_{H \sim \pi_{b}} [D\rho_{t}^{\pi_{e}}(H_{t}^{s,a})[\tilde{\pi}_{b}]\mathbb{E}_{H \sim \pi_{b}}[R_{t} + \gamma \sum_{a \in \mathcal{A}} \pi_{e}(a|S_{t+1})q_{t+1}^{\pi_{e}}(S_{t+1},a)|H_{t}^{s,a}]] \\ &= \mathbb{E}_{H \sim \pi_{b}} [D\rho_{t}^{\pi_{e}}(H_{t}^{s,a})[\tilde{\pi}_{b}](\mu(S_{t},A_{t}) + \gamma \sum_{s \in \mathcal{S}} P_{S}(s|S_{t},A_{t}) \sum_{a \in \mathcal{A}} \pi_{e}(a|s)q_{t+1}^{\pi_{e}}(s,a))] \\ &= \mathbb{E}_{H \sim \pi_{b}} [D\rho_{t}^{\pi_{e}}(H_{t}^{s,a})[\tilde{\pi}_{b}]q_{t}^{\pi_{e}}(S_{t},A_{t})], \end{split}$$

where we use the recursive formulation of q^{π}_t for the last equality.

The convergence results then follow from Theorems 3.1 and 3.2 of Chernozhukov et al. [2018a]. \Box