# Representations for the largest Extension of a closure system

Karima Ennaoui\*

Khaled Maafa<sup>†</sup>

Lhouari Nourine<sup>‡</sup>

October 23, 2021

#### Abstract

We consider extension of a closure system on a finite set S as a closure system on the same set S containing the given one as a sublattice. A closure system can be represented in different ways, e.g. by an implicational base or by the set of its meetirreducible elements. When a closure system is described by an implicational base, we provide a characterization of the implicational base for the largest extension. We also show that the largest extension can be handled by a small modification of the implicational base of the input closure system. This answers a question asked in [12]. Second, we are interested in computing the largest extension when the closure system is given by the set of all its meet-irreducible elements. We give an incremental polynomial time algorithm to compute the largest extension of a closure system, and left open if the number of meet-irreducible elements grows exponentially.

**keywords** Closure system, Lattice, Implicational base, Largest extension, Incremental polynomial enumeration algorithm.

## 1 introduction

An extension (weak-extension) of a closure system on a finite set S is a closure system on the same set S containing the given one as a sublattice (subset). Extensions of closure systems have been studied by several authors [1, 2, 5, 11] and it was established that every closure system has a largest extension. Motivated by the computation of the Guigues-Duquenne base (GD-base for short) for a closure system given by its set of meet-irreducible elements, Gély and Nourine [7] investigate the family of all closure systems on the same set having the same non-unitary implications in their GD-base. This family of closure systems is characterized by the addition of unitary implications to the GD-base. Given the set of

<sup>\*</sup>Université Clermont-Auvergne, France, LIMOS, UMR 6158 CNRS

<sup>&</sup>lt;sup>†</sup>Université de Bejaia, Unité de Recherche LaMOS. Faculté des Sciences Exactes, Algérie.

<sup>&</sup>lt;sup>‡</sup>Université Clermont-Auvergne, France, LIMOS, UMR 6158 CNRS

meet-irreducible elements of a closure system, they provide a polynomial time algorithm to compute the maximal set of unitary implications that can be added by keeping the same set of non-unitary implications of the GD-base. They also characterize the set of meetirreducible elements for the new closure system when such unitary implications are added to its GD-base. Clearly the new closure system has a smaller number of closed sets and meet-irreducible elements than the given one, and thus accelerate existing algorithms (e.g; Next-closure [4]) for computing the GD-base from the set of meet-irreducible elements. It is worth noticing that an extension of a closure system can be obtained from its GD-base by removing one or more unitary implications from the basis. Ganter and Reppe [5] show that an extension of a closure system can be described by the non-unitary implications. They also characterize the lattice of all extensions of a closure system and show that it corresponds to an interval in the lattice of all closure systems.

Motivated by join-semidistributive lattices and convex geometry embedding, Adaricheva and Nation [1, 2] provide a construction which yields the largest extension. It has been observed in [12] that the direct use of the characterization of the largest extension given in [1] leads to an exponential time algorithm for building the largest extension of a closure system, since one has to check a condition for every element of every subset of the universe. Thus, the main motivation of the present paper is to study different representations for the largest extension of a given closure system. However, computing meet-irreducible sets representation of the largest extension has remained a challenging task.

Our contribution in the present paper consists in giving an efficient algorithm for computing a representation of the largest extension of a closure system. We consider that the input closure system is either described by any implicational base or its set of meet-irreducible elements. When a closure system is described by an implicational base, we give a characterization of an implicational base for the largest extension. It uses a smaller number of implications than the input. This answers a question asked in [12].

Second, when the closure system is given by the set of all its meet-irreducible elements, we give an incremental polynomial time algorithm to compute the set of meet-irreducible elements of the largest extension of a closure system. We left open if the number of meetirreducible elements of the largest extension grows exponentially in the number of meetirreducible elements of the input closure system.

### 2 Preliminaries

The objects considered in this paper are supposed finite. We refer to [6, 8] for more details on posets and lattices.

**Closure system** A closure system over a finite set S is a family  $\mathbb{F}$  of subsets over S, containing S and closed under intersection. The elements in  $\mathbb{F}$  are called closed sets. A

closure operator  $\Phi$  is a map from and to the powerset of S, satisfying that  $\Phi$  is extensive  $(X \subseteq \Phi(X))$ , increasing (if  $X \subseteq Y$  then  $\Phi(X) \subseteq \Phi(Y)$ ) and idempotent  $(\Phi(\Phi(X)) = \Phi(X))$ . When  $\Phi(X) = X$ , then X is called  $\Phi$ -closed set. The family of  $\Phi$ -closed sets is a closure system. It is well known that closure operators are in one-to-one correspondence with closure systems. Moreover, a closure system ordered under set-inclusion  $(\mathbb{F}, \subseteq)$  is a lattice.

There are numerous ways to represent a closure system such as implicational bases or meet-irreducible sets in  $\mathbb{F}$ .

**Implicational base** An implicational base  $\Sigma$  over S is defined by a set of implications or rules  $L \to R$  with  $(L, R) \in 2^S \times 2^S$ . The  $\Sigma$ -closure of a set  $X \subseteq S$  is the smallest set denoted by  $X^{\Sigma}$  containing X and verifying for every  $L \to R \in \Sigma$  that if  $L \subseteq X^{\Sigma}$  then  $R \subseteq X^{\Sigma}$ . The set of all  $\Sigma$ -closed sets form a closure system  $\mathbb{F}$  over S. Many equivalent implicational bases yield to a same closure system. For example, the Guigues-Duquenne implicational base (GD-base for short) [9] is among implicational bases that contain minimum number of implications. Given an implicational base  $\Sigma$ , we will identify the closure operator  $\Phi$  with the  $\Sigma$ -closure of X, i.e.  $\Phi(X) = X^{\Sigma}$ .

**Meet-irreducible sets** The meet-irreducible sets of a closure system  $\mathbb{F}$  is the smallest subset  $\mathbb{M} \subseteq \mathbb{F}$ , such that any closed set  $F \neq S$  of  $\mathbb{F}$  is the intersection of a subset of  $\mathbb{M}$ . In other words, a set M is a meet-irreducible of  $\mathbb{F}$  if and only if for every of X and Y in  $\mathbb{F}$  we have:  $M = X \cap Y$  implies that M = X or M = Y.

**Covering relation** Let F and F' in  $\mathbb{F}$  such that  $F \subset F'$ . We say that F' covers F if for any  $F'' \in \mathbb{F}$  with  $F \subset F'' \subseteq F'$  then F' = F''. Note that a closed set is a meet-irreducible set in  $\mathbb{F}$  if and only if it has a unique cover in  $\mathbb{F}$  denoted by  $F^*$ .

**Closure system Extension** The extension of a closure system  $\mathbb{F}$  is a closure system containing  $\mathbb{F}$  as a subset. Among all possible extensions of a closure system, we will distinguish those that preserve the sublattice property (the closure of any two closed sets in  $\mathbb{F}$  remains unchanged in the extension). A reader can be referred to [1, 2] for other properties that can be preserved by extentions such as join-semidistributivity or convex geometry.

**Definition 1.** Let  $\mathbb{F}$ ,  $\mathbb{F}'$  be two closure systems and their respectively corresponding closure operators  $\Phi$ ,  $\Phi'$ . We say that  $\mathbb{F}'$  is an **extension** of  $\mathbb{F}$  if  $\mathbb{F} \subseteq \mathbb{F}'$  and for every  $F_1$  and  $F_2$  in  $\mathbb{F}$ ,  $\Phi(F_1 \cup F_2) = \Phi'(F_1 \cup F_2)$ .

Let  $\mathcal{C}(S)$  be the set of all closure systems over a finite set S. It is well known that  $(\mathcal{C}(S), \subseteq)$  is a lattice [3]. The set of all extensions of a closure system  $\mathbb{F}$  is an interval in  $\mathcal{C}(S)$  [1]. So, every closure system  $\mathbb{F}$  over S has a unique largest extension  $\mathbb{F}_{max}$ . This largest

extension has been characterized in [1] by the following property:  $F \subseteq S$  is in  $\mathbb{F}_{max}$  if and only if for any  $A \subseteq S$  we have:

$$(\forall a \in A, \ \Phi_{max}(a) \subseteq F) \Rightarrow \Phi_{max}(A) \subseteq F.$$

Note that the verification of this property can take an exponential time, since it invokes every subset  $A \subseteq S$ .

**Notation** We consider in the rest of this paper:

- A closure system  $\mathbb{F}$  over a finite set S, either described by its implicational base  $\Sigma$  or its meet-irreducible sets  $\mathbb{M} \subseteq \mathbb{F}$ . In both cases, we use a closure operator  $\Phi$  corresponding to the closure system  $\mathbb{F}$  defined for any  $X \subseteq S$  by: either  $\Phi(X) = X^{\Sigma}$  if  $\Sigma$  is given, or  $\Phi(X) = \bigcap \{M \in \mathbb{M} \mid X \subseteq M\}$  when  $\mathbb{M}$  is given.
- We denote by  $U_{\Phi}$  the subset  $\{x \in S \mid \Phi(x) \neq \{x\}\}$ . For each  $x \in U_{\Phi}$ ,  $\Phi_*(x)$  denotes the set  $\Phi(x) \setminus \{x\}$ . It is worth noticing that  $\Phi_*(x)$  is not closed, whenever there are  $x, y \in S$  with  $\Phi(x) = \Phi(y)$ .
- $\Sigma_u = \{x \to \Phi(x), x \in U_{\Phi}\}$  is a subset of  $\Sigma$ , and each implication in  $\Sigma_u$  is called unitary. Let  $\Sigma_{nu} = \Sigma \setminus \Sigma_u$  the set of non-unitary implications, verifying each |L| > 1. We denote  $\mathbb{F}_u$  (respectively  $\mathbb{F}_{nu}$ ) and  $\Phi_u$  (respectively  $\Phi_{nu}$ ) the closure system and closure operator corresponding to  $\Sigma_u$  (respectively  $\Sigma_{nu}$ ).

For the sake of readability, when it is not confusing we use x instead of  $\{x\}$ , for example  $\Phi(x)$  instead of  $\Phi(\{x\})$ .

### 3 Implicational base of the largest extension

Given a closure system  $\mathbb{F}$  by an implicational base  $\Sigma$  over a finite set S. We give a necessary and sufficient condition for the implicational base of the largest extension of  $\mathbb{F}$ .

The following lemma shows that any closure system not containing the empty set cannot correspond to a largest extension. In other words, the largest extension must contain the empty set.

**Lemma 1.** Any implicational base  $\Sigma$  for the largest extension cannot contain an implication  $L \to R$  with  $L = \emptyset$ .

**Proof:** Let  $\Sigma$  be an implicational base of the largest extension of a closure system. Suppose that  $\Sigma$  contains an implication  $L \to R$  with  $L = \emptyset$ . We show that  $\mathbb{F}_{\Sigma}$  is not the largest extension. Then any closed set contains  $\Phi(\emptyset) \neq \emptyset$  whenever  $R \neq \emptyset$ . Thus adding the empty set is still an extension which contradicts the fact that is the largest.  $\Box$  Now we show that the largest extension is atomistic, i.e. it cannot contain a unitary implication.

**Lemma 2.** Any implicational base  $\Sigma$  for the largest extension cannot contain a unitary implication  $x \to R$  for some  $x \in S$ .

**Proof:** Indeed, adding the set  $\{x\}$  to  $\mathbb{F}$  is still an extension, since  $\{x\}$  cannot be the closure of two closed sets.  $\Box$ 

Thus, to obtain the largest extension we eliminate all unitary implications from the original closure system's base  $\Sigma$ , with  $\Sigma$  respecting certain conditions which necessity is illustrated in the following example.

First, consider  $\Sigma^1 = \{ab \to c, c \to d\}$ . Then  $\Sigma_{nu}^1 = \{ab \to c\}$  and  $\Sigma_u^1 = \{c \to d\}$ . The set  $\{a, b, c, d\} = \Phi^1(\{a\} \cup \{b\}) \neq \Phi_{nu}^1(\{a\} \cup \{b\}) = \{a, b\}^{\Sigma_{nu}^1} = \{a, b, c\}$ . So  $\mathbb{F}_{nu}^1$  is not an extension of  $\mathbb{F}^1$ , the closure of the closed sets  $\{a\}$  and  $\{b\}$  has changed, i.e. the lattice  $(\mathbb{F}, \subseteq)$  is not a sublattice of  $(\mathbb{F}^1, \subseteq)$ .

Second, let  $\Sigma^2 = \{ab \to c, b \to d\}$ . We have  $\Sigma_{nu}^2 = \{ab \to c\}$  and  $\Sigma_u^2 = \{b \to d\}$ . However,  $\mathbb{F}_{nu}^2 \cup \{a, b\}$  is a strict extension of  $\mathbb{F}_{nu}^2$  and  $\mathbb{F}^2$ , and therefore  $\mathbb{F}_{nu}^2$  is not the largest extension of  $\mathbb{F}^2$ .

In theorem 1, we give a necessary and sufficient condition for implicational base that represents the largest extension. An implicational base  $\Sigma$  is said *ideal-closed* if for any  $L \to R \in \Sigma$ ,  $\Phi_{nu}(L)$  is  $\Sigma_u$ -closed.

**Theorem 1.** Let  $\Sigma$  be an implicational base for a closure system  $\mathbb{F}$ . Then  $\Sigma_{nu}$  is an implicational base of the largest extension  $\mathbb{F}_{max}$  if and only if  $\Sigma$  is ideal-closed and for every  $L \to R$  and  $x \in L$ ,  $\Phi_*(x) \subseteq \Phi_{nu}(L \setminus \{x\})$ .

#### **Proof:**

First, suppose that  $\Sigma_{nu}$  is an implicational base of the largest extension  $\mathbb{F}_{max}$  and does not satisfy one of the conditions of the theorem.

We distinguish two cases:

1.  $\Sigma_{nu}$  is not ideal-closed. Then, there exists  $L \to R$  in  $\Sigma_{nu}$  such that  $\Phi_{nu}(L)$  is not  $\Sigma_u$ -closed. We suppose that  $L \to R$  is not trivial<sup>1</sup>, i.e.  $R \not\subseteq L$ , otherwise it can be dropped from  $\Sigma_{nu}$ . We distinguish two cases: (a) There are two maximal closed sets  $F_1 \neq F_2$  with  $F_1 \cup F_2 \subseteq \Phi_{nu}(L)$ , then  $\Phi_{nu}(F_1 \cup F_2) \neq \Phi(F_1 \cup F_2)$  since  $\Phi_{nu}(L)$  is not  $\Sigma_u$ -closed. This contradicts that  $\mathbb{F}_{nu}$  is an extension of F; (b) There exists a unique maximal closed set  $F_L \in \mathbb{F}$  that verifies  $F_L \subseteq \Phi_{nu}(L)$ . Then, for two maximal closed set  $F_1 \neq F_2$  with  $F_1 \cup F_2 \subseteq L$ , we have  $F_1 \cup F_2 \subseteq F_L$  and thus  $\Phi(F_1 \cup F_2) \subseteq F_L$ . Hence, adding L to  $\mathbb{F}_{nu}$  is still an extension since  $F_L \neq L$ . This contradicts that  $\mathbb{F}_{nu}$  is the largest extension of F.

<sup>&</sup>lt;sup>1</sup>Removing trivial implication does not change the closure system

2. Exists  $L \to R \in \Sigma_{nu}$  and  $x \in L$  verifying  $\Phi_*(x) \not\subseteq \Phi_{nu}(L \setminus \{c\})$ . This implies that  $\Phi(x) \neq \{x\}$ . Let  $K = \{x\} \cup \Phi_{nu}(L \setminus \{x\})$ , we prove that  $K \notin \mathbb{F}_{nu}$  and yet  $K \in \mathbb{F}_{max}$ . First, note that since  $\Sigma$  is ideal closed and  $x \in L$ , then  $\Phi_*(x) \subseteq \Phi_{nu}(L)$ . And since  $L \subseteq K$  then  $\Phi_*(x) \subseteq \Phi_{nu}(L) \subseteq \Phi_{nu}(K)$ . However, the hypothesis assumes that  $\Phi_*(x) \not\subseteq K$ . Therefore  $K \neq \Phi_{nu}(K)$ , equivalently K is not in  $\mathbb{F}_{nu}$ . Second, for every  $F_1$  and  $F_2$  in  $\mathbb{F}$ ,  $(F_1 \cup F_2) \subseteq K$  implies that  $(F_1 \cup F_2) \subseteq \Phi_{nu}(L \setminus \{x\})$ or  $x \in (F_1 \cup F_2)$ . However, since  $\Phi(x) \not\subseteq K$  then  $\Phi(x) \not\subseteq (F_1 \cup F_2)$ , which implies

or  $x \in (F_1 \cup F_2)$ . However, since  $\Phi(x) \not\subseteq K$  then  $\Phi(x) \not\subseteq (F_1 \cup F_2)$ , which implies  $x \notin (F_1 \cup F_2)$ . We conclude that for every  $F_1$  and  $F_2$  in  $\mathbb{F}$ ,  $(F_1 \cup F_2) \subseteq K$  implies that  $(F_1 \cup F_2) \subseteq \Phi_{nu}(L \setminus \{x\})$ . We recall that  $\{x\}$  is not in  $\mathbb{F}$ . Hence, adding K to  $\mathbb{F}_{nu}$  is still an extension of  $\mathbb{F}$ . This contradicts that  $\mathbb{F}_{nu}$  is the largest extension of F.

Conversely, suppose that  $\Sigma_{nu}$  is ideal-closed, where every  $L \to R$  verifies  $\Phi_*(x) \subseteq \Phi_{nu}(L \setminus \{x\})$  for each  $x \in L$ . We prove that  $\mathbb{F}_{nu}$  is the largest extension of  $\mathbb{F}$ . First, we prove that  $\mathbb{F}_{nu}$  is an extension of  $\mathbb{F}$  and then it is the largest one.

First, we show that  $\mathbb{F}_{nu}$  is an extension of  $\mathbb{F}$ :

- 1.  $\mathbb{F} \subseteq \mathbb{F}_{nu}$ ; Every closed set  $F \in \mathbb{F}$  is also  $\Sigma_{nu}$ -closed, and therefore  $F \in \mathbb{F}_{nu}$ .
- 2. For every  $X \neq Y$  in  $\mathbb{F}$ ,  $\Phi(X \cup Y) = \Phi_{nu}(X \cup Y)$ . Assume  $\Sigma_{nu} = \{L_1 \to R_1, ..., L_n \to R_n\}$ , and recall the set closure algorithm of a subset  $Z \subseteq S$  by an implicational base. There exists a sequence of k implications

$$Z = Z_0 \xrightarrow{L_1 \to R_1} Z_1 = Z_0 \cup R_1 \to \dots \to Z_{k-1} \xrightarrow{L_k \to R_k} Z_k = Z_{k-1} \cup R_k = \Phi_{nu}(Z)$$

Obtained by iteratively applying the closure of an implication  $L_i \to R_i$  in to the current set  $Z_{i-1}$ , until it is closed. This implies that  $\Phi_{nu}(X \cup Y) = (X \cup Y) \cup (\bigcup_{1 \le i \le k} R_i)$ .

We prove that  $\Phi_{nu}(X \cup Y)$  is  $\Sigma_u$ -closed, i.e. for any  $a \in \Phi_{nu}(X \cup Y)$ ,  $\Phi(a) \subseteq \Phi_{nu}(X \cup Y)$ . We have two cases: (1)  $x \in X \cup Y$  and then  $\Phi(a) \subseteq X \cup Y$  since X and Y are  $\Sigma_u$ -closed, (2)  $x \in \Phi_{nu}(X \cup Y) \setminus (X \cup Y)$ . Then exists  $x \in R_i$  for some implication  $L_i \to R_i \in \Sigma_{nu}$ . Since  $\Sigma_{nu}$  is ideal-closed, we have  $\Phi(a) \subseteq \Phi_{nu}(L_i)$  and then  $\Phi(a) \subseteq \Phi_{nu}(X \cup Y)$ .

Since  $\Phi_{nu}(X \cup Y)$  is  $\Sigma_{nu}$ -closed, we conclude that  $\Phi_{nu}(X \cup Y)$  is  $\Sigma$ -closed. Hence,  $\Phi(X \cup Y) = \Phi_{nu}(X \cup Y).$ 

Second,  $\mathbb{F}_{nu}$  is the largest extension of  $\mathbb{F}$ , i.e.  $\mathbb{F}_{max} \subseteq \mathbb{F}_{nu}$ :

Suppose that  $\mathbb{F}_{max} \setminus \mathbb{F}_{nu} \neq \emptyset$ . Let F be a minimal element in  $\mathbb{F}_{max} \setminus \mathbb{F}_{nu}$ . Since  $F \notin \mathbb{F}_{nu}$ , then the implications subset  $\Sigma_{nu} = \{L' \to R' \in \Sigma_{nu} | L' \subseteq F \text{ and } R' \not\subseteq F\}$  is not empty. Let  $L \to R$  be an implication in  $\Sigma_{nu}$  with L is minimal, *i.e.* for every  $L' \to R'$  in  $\Sigma_{nu}$ ,  $L' \not\subset L$ . We distinguish two cases:

- $F \not\subseteq \Phi(L)$ : We have F and  $\Phi(L)$  are both in  $\mathbb{F}_{max}$ , then  $K = F \cap \Phi(L)$  is in  $\mathbb{F}_{max}$ . However  $L \subseteq K$  and  $R \not\subseteq K$ . Hence, K is in  $\mathbb{F}_{max} \setminus \mathbb{F}_{nu}$  and  $K \subset F$ . This contradicts the fact that F is minimal in  $\mathbb{F}_{max} \setminus \mathbb{F}_{nu}$ .
- $F \subseteq \Phi(L)$ : we distinguish two cases (1)  $\Phi_u(L) \subseteq F \subset \Phi(L)$ , in this case we have  $\Phi_u(L) = \bigcup_{x \in L} \Phi(x)$  and  $\Phi_{max}(\bigcup_{x \in L} \Phi(x)) \subseteq F \subset \Phi(\bigcup_{x \in L} = \Phi(L))$ . Hence,  $\Phi_{max}(\bigcup_{x \in L} \Phi(x)) \neq \Phi(\bigcup_{x \in L} \Phi(x))$ . This contradicts the fact that  $\mathbb{F}_{max}$  is an extension of  $\mathbb{F}$ . (2)  $L \subseteq F \subset \Phi_u(L)$ . Since  $\Phi_u(L) \not\subseteq F$ , then there exists  $x \in L$  with  $\Phi_*(x) \not\subseteq F$ . We recall that for every  $x \in L$ ,  $\Phi_*(x) \subseteq \Phi_{nu}(L \setminus \{x\})$ . This contradicts the fact that L is minimal in  $\Sigma_{nu}$ .

We conclude that  $\mathbb{F}_{max} = \mathbb{F}_{nu}$ .  $\Box$ 

Based on theorem 1, we deduce that recognizing if  $\Sigma_{nu}$  corresponds to the largest extension can be done in polynomial time.

**Corollary 1.** Given an implicational base  $\Sigma$ , we can check in polynomial time if  $\Sigma_{nu}$  corresponds to the largest extension.

**Proof:** It suffices to check conditions in theorem 1, where computing the closure of a set can be done in polynomial time [10].  $\Box$ 

#### 4 Approach for computing the largest extension

Recall that the implicational base of the largest extension does not contain implications with a premise empty or singleton, see lemmas 1 and 2. Theorem 2 describes each iteration, where we drop a unitary implication from  $\Sigma$  and generate the new added closed sets. Compliantly to theorem 1, we suppose that  $\Sigma_{nu}$  is ideal-closed and for every implication  $L \to R$  in  $\Sigma_{nu}$ and for every  $x \in L$ ,  $\Phi_*(x) \subseteq \Phi_{nu}(L \setminus \{x\})$ .

Let x be an element in  $U_{\Phi}$ , we note in the following (see figure 1):  $\Delta_x(\mathbb{F}) = \{F \in \mathbb{F} | \Phi_*(x) \notin F\}, \Delta_x^c(\mathbb{F}) = \{F \cup \{x\} | F \in \Delta_x(\mathbb{F})\}, \mathbb{F}_{\overline{x}} = \mathbb{F} \cup \Delta_x(\mathbb{F}) \text{ and } \Sigma_{\overline{x}} = \Sigma \setminus \{x \to \Phi(x)\}$ and denote  $\Phi_{\overline{x}}$  its closure operator.

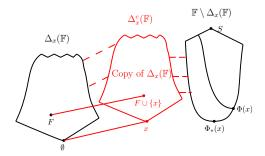


Figure 1: Decomposition of closed sets of  $\mathbb{F}_{\overline{x}}$ 

We prove in theorem 2 that  $\mathbb{F}_{\overline{x}}$  is a closure system, an extension of  $\mathbb{F}$  and  $\Sigma_{\overline{x}}$  is its implicational base.

**Theorem 2.** Let  $\Sigma$  be an implicational base satisfying conditions of theorem 1, and x be an element in  $U_{\Phi}$ . Then:

- 1.  $\mathbb{F}_{\overline{x}} = \mathbb{F} \cup \Delta_x^c(\mathbb{F})$  is a closure system.
- 2.  $\mathbb{F}_{\overline{x}}$  is an extension of  $\mathbb{F}$ .
- 3.  $\Sigma_{\overline{x}}$  is an implicational base of  $\mathbb{F}_{\overline{x}}$ .

#### **Proof:**

- 1. Let  $F_1$  and  $F_2$  be two sets in  $\mathbb{F}_{\overline{x}}$ , we prove that  $F_1 \cap F_2$  is in  $\mathbb{F}_{\overline{x}}$ . If  $F_1$  and  $F_2$  in  $\mathbb{F}$ , then  $F_1 \cap F_2$  is in  $\mathbb{F} \subseteq \mathbb{F}_{\overline{x}}$ . Now suppose  $F_1, F_2$  are in  $\Delta_x^c(\mathbb{F})$ . Then  $F_1 \setminus \{x\}$  and  $F_2 \setminus \{x\}$  are in  $\mathbb{F}$ . Since the intersection  $F_1 \setminus \{x\}$  and  $F_2 \setminus \{x\}$  does not contain  $\Phi_*(x)$ , then  $F_1 \cap F_2$  is in  $\Delta_x^c(\mathbb{F}) \subseteq \mathbb{F}_{\overline{x}}$ . Finally, suppose  $F_1 \in \mathbb{F}$  and  $F_2 \in \Delta_x^c(\mathbb{F})$ . We have two cases :
  - $x \notin F_1$  then  $F_1 \cap F_2 = F_1 \cap (F_2 \setminus \{x\})$  is in  $\mathbb{F}$ .
  - $x \in F_1$  then  $F_1 \cap (F_2 \setminus \{x\})$  is in  $\mathbb{F}$ . Moreover  $F_1 \cap (F_2 \setminus \{x\})$  does not contain  $\Phi_*(x)$ , and hence  $F_1 \cap F_2 \in \Delta_x^c(\mathbb{F})$ .
- 2. We prove that the closure of  $F_1 \cup F_2$  is preserved for  $F_1$  and  $F_2$  in  $\mathbb{F}$ . Let F be the closure of  $F_1 \cup F_2$  in  $\mathbb{F}_{\overline{x}}$ . If  $\Phi_*(x)$  is a subset of  $F_1$  or  $F_2$  then F contains  $\Phi_*(x)$  and thus by definition of  $\mathbb{F}_{\overline{x}} F$  belongs to  $\mathbb{F}$ . If  $\Phi_*(x)$  is not a subset of  $F_1$  and  $F_2$  then  $F_1$  and  $F_2$  do not contain x. Suppose that F is in  $\Delta_x^c(\mathbb{F})$ . By definition  $\Delta_x^c(\mathbb{F}), F \setminus \{x\} \in \mathbb{F}$  which is a contradiction, since  $F_1 \cup F_2 \subseteq F \setminus \{x\} \in \mathbb{F}$ .

3. We prove that  $\Sigma_{\overline{x}} = \Sigma \setminus \{x \to \Phi(x)\}$  is the implicational base of  $\mathbb{F}_{\overline{x}}$ , i.e. for every  $F \subseteq S, F \in \mathbb{F}_{\overline{x}}$  if and only if F is  $\Sigma_{\overline{x}}$ -closed.

First, let F be in  $\mathbb{F}_{\overline{x}}$ . If  $F \in \mathbb{F}$  then F is  $\Sigma$ -closed and then  $\Sigma_{\overline{x}}$ -closed. Now suppose that  $F \in \Delta_x^c(\mathbb{F})$ . Thus  $F' = (F \setminus x) \in \mathbb{F}$  and F' is  $\Sigma_{\overline{x}}$ -closed. Now let  $L \to R \in \Sigma_{\overline{x}}$  with  $L \subseteq F$ . We distinguish two cases:

- $x \in L$ : since  $L \to R$  is in  $\Sigma_{\overline{x}} = \Sigma \setminus \{x \to \Phi(x)\}$  and  $x \in L$ , then  $L \neq \{x\}$ . Therefore  $L \to R$  is non-unitary implication that contains x. We recall that  $\Sigma_{nu} \subseteq \Sigma_{\overline{x}}$  is ideal closed. Thus,  $\Phi_*(x)$  is a subset of  $L^{\Sigma_{\overline{x}}} \subseteq F$ , which contradicts the fact that  $\Phi_*(x) \not\subseteq F$  by definition of  $\Delta_x^c(\mathbb{F})$ .
- $x \notin L$ : then we have  $L \subseteq F'$ , and since F' is  $\Sigma$ -closed then R is a subset of F' and therefore of  $R \subseteq F$ .

Second, suppose that F is  $\Sigma_{\overline{x}}$ -closed. We prove that F is either in  $\mathbb{F}$  or in  $\Delta_x^c(\mathbb{F})$ . We distinguish the following cases:

- $\Phi_*(x) \subseteq F$ : Then F satisfies  $x \to \Phi(x)$ , and thus F is  $\Sigma$ -closed.
- $\Phi_*(x) \not\subseteq F$ : We consider  $F' = F \setminus \{x\}$ . Let  $L \to R$  in  $\Sigma_{\overline{x}}$  with  $L \subseteq F' \subseteq F$ . Then  $\Phi_{\overline{x}}(L) \subseteq F$ . Note that if  $x \in L^{\Sigma_{\overline{x}}}$ , then  $\Phi_*(x) \subseteq \Phi_{\overline{x}}(L) \subseteq F$  (because  $\Sigma_{nu} \subseteq \Sigma_{\overline{x}}$ ), and since  $\Phi_*(x) \not\subseteq F$  then  $x \notin \Phi_{\overline{x}}(L)$ . We conclude that  $R \subseteq \Phi_{\overline{x}}(L) \subseteq F'$ . Hence, F' is  $\Sigma_{\overline{x}}$ -closed and since  $x \notin F'$  then F' is  $\Sigma$ -closed. Therefore, F is in  $\Delta_x^c(\mathbb{F})$ .

We conclude that F is in  $\mathbb{F}_{\overline{x}}$  if and only if it is  $\Sigma_{\overline{x}}$ -closed.  $\Box$ 

In [5], it is shown that the lattice of all extensions is an interval of the lattice of all closure systems, and thus it is a convex geometry. It follows that any permutation of  $U_{\Phi} = \{x_1, ..., x_k\}$  corresponds to a path from  $\mathbb{F}$  to  $\mathbb{F}_{max}$ . This justifies that the order of removing the unitary implications is an invariant.

Let  $\Phi$  be a closure operator over a finite set S,  $\mathbb{F}$  be its corresponding closure system and  $U_{\Phi} = \{x_1, ..., x_k\}$ . We define the recursively composed closure operator  $\Phi_{\overline{i}}$  corresponding to  $\mathbb{F}_{\overline{i}}$  after removing the  $i^{th}$  first unitary implications  $\{x_j \to \Phi(x_j) | 1 \le j \le i\}$ . Using this notation  $\Phi_{\overline{0}}$  corresponds to  $\mathbb{F}_{\overline{0}} = \mathbb{F}$  and  $\Phi_{\overline{k}}$  corresponds to  $\mathbb{F}_{\overline{k}} = \mathbb{F}_{max}$ .

**Corollary 2.** Let  $\Phi$  be a closure operator over a finite set S,  $\mathbb{F}$  be its corresponding closure system and  $U_{\Phi} = \{x_1, ..., x_k\}$ . Then  $\mathbb{F}_{\overline{k}}$  is the largest extension of  $\mathbb{F}$ .

**Proof:** By theorem 2, we deduce that  $\mathbb{F}_{\overline{k}}$  is an extension of  $\mathbb{F}$ , and theorem 1 proves that removing all unitary implications yields a maximal extension. Thus  $\mathbb{F}_{\overline{k}} = \mathbb{F}_{max}$ .  $\Box$ 

The following example illustrates the strategy for building the largest extension of a closure system.

**Example 1.** Consider the closure system  $\mathbb{F} = \{\emptyset, a, b, ac, ad, abcd\}$  pictured in Figure 2(a) as a lattice. Its implicational base is  $\Sigma = \{c \rightarrow a, d \rightarrow a, ab \rightarrow cd, acd \rightarrow b\}$  and  $U_{\Phi} = \{c, d\}$ . Figure 2(b) shows the extension  $\mathbb{F}_{\overline{c}}$  when removing  $c \rightarrow a$  and Figure 2(b) shows the largest extension of  $\mathbb{F}$  when removing both  $c \rightarrow a$  and  $d \rightarrow a$ . We can verify that its implicational base is  $\Sigma = \{ab \rightarrow cd, acd \rightarrow b\}$ .

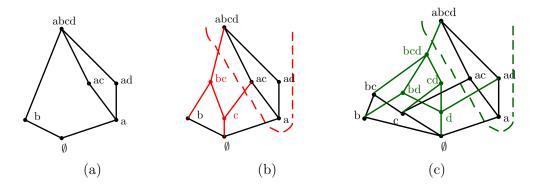


Figure 2: Successive applications of theorem 2 to compute the largest extension

### 5 Meet irreducible sets of the largest extension

According to theorem 2, given  $x \in U_{\Phi}$  then any closed set  $F \in \Delta_x(\mathbb{F})$  yields a new element  $F \cup \{x\} \in \Delta_x^c(\mathbb{F})$ . Thus meet-irreducible elements of  $\mathbb{F}_{\overline{x}}$  are either in  $\mathbb{M}$  or in  $\Delta_x^c(\mathbb{F})$ . Since  $\Delta_x^c(\mathbb{F})$  is a copy of  $\Delta_x(\mathbb{F})$ , then any meet-irreducible F in  $\Delta_x^c(\mathbb{F})$ ,  $F \setminus \{x\}$  has at most one cover in  $\Delta_x(\mathbb{F})$ . Thus, to obtain meet-irreducible sets in  $\Delta_x^c(\mathbb{F})$ , we need to locate closed sets that have at most one cover in  $\Delta_x(\mathbb{F})$ .

In this section we will give a characterization of meet-irreducible elements in  $\mathbb{M}$  that remain meet-irreducible in  $\mathbb{F}_{\overline{x}}$ , and the new meet-irreducible elements in  $\Delta_x^c(\mathbb{F})$ . Given  $x \in U_{\Phi}$ , we define a partition of  $\mathbb{M}_{\mathbb{F}}$  (see figure 3 where  $\mathbb{F}$  is pictured as a lattice) as follows.

- $\mathbb{M}^1$  are meet-irreducible sets that contain  $\Phi(x)$ ;
- $\mathbb{M}^2$  are meet-irreducible sets that contain  $\Phi_*(x)$  but not x;
- $\mathbb{M}^3$  are meet-irreducible sets that are covered by closed sets containing x, i.e.  $M \in \mathbb{M}^3$  if and only if for any  $a \in S \setminus M$ ,  $\Phi(M \cup a)$  contains x and thus  $\Phi(x)$ .
- $\mathbb{M}^4$  are meet-irreducible sets that are covered by closed sets containing  $\Phi_*(x)$  but not x, i.e.  $M \in \mathbb{M}^4$  if and only if exists  $a \in S \setminus M$ ,  $\Phi(M \cup a)$  contains  $\Phi_*(x)$  but not x.
- $\mathbb{M}^5$  are meet-irreducible sets that do not contain  $\Phi_*(x)$  and are not in  $\mathbb{M}^3 \cup \mathbb{M}^4$ .

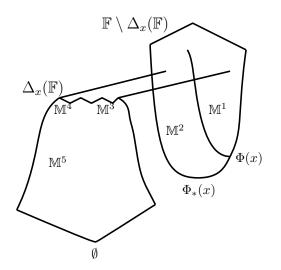


Figure 3: Partition of meet-irreducible sets of  $\mathbb{F}$  relative to  $x \in U_{\Phi}$ 

**Example 2.** The meet-irreducible sets of the closure system in figure 2(a) are  $\mathbb{M} = \{\{b\}, \{a,c\}, \{a,d\}\}$ . The Partition relative to c of  $\mathbb{M}$  is  $\mathbb{M}^1 = \{\{a,c\}\}, \mathbb{M}^2 = \{\{a,d\}\}, \mathbb{M}^3 = \{\{b\}\}$  and  $\mathbb{M}^4 = \mathbb{M}^5 = \emptyset$ .

**Corollary 3.** Meet-irreducible elements of  $\mathbb{F}_{\overline{x}}$  are either meet-irreducible in  $\mathbb{F}$  or are in  $\Delta_x^c(\mathbb{F})$ .

**Proof:** If a closed set  $F \in \mathbb{F}$  has two covers in  $\mathbb{F}$  then it has at least two covers in  $\mathbb{F}_{\overline{x}}$ .  $\Box$ 

The following properties describe meet-irreducible sets of  $\mathbb{F}$  that remain meet-irreducible in the extension  $\mathbb{F}_{\overline{x}}$ .

**Proposition 1.** Let  $F \in M_{\mathbb{F}}$ . Then F is a meet-irreducible in  $\mathbb{F}_{\overline{x}}$  if and only if  $F \in (\mathbb{M}^1 \cup \mathbb{M}^2 \cup \mathbb{M}^3)$ .

**Proof:** Let  $F \in M_{\mathbb{F}}$  be a meet-irreducible in  $\mathbb{F}_{\overline{x}}$ , and suppose  $F \notin (\mathbb{M}^1 \cup \mathbb{M}^2 \cup \mathbb{M}^3)$ . Then  $F \in (\mathbb{M}^4 \cup \mathbb{M}^5)$ . This means that the unique cover of F in  $\mathbb{F}$  does not contain x. Moreover  $F \cup \{x\}$  is also a cover of F in  $\mathbb{F}_{\overline{x}}$ , which means that F has at least two covers in  $\mathbb{F}_{\overline{x}}$ . This is a contradiction.

Conversely suppose  $F \in (\mathbb{M}^1 \cup \mathbb{M}^2 \cup \mathbb{M}^3)$ . We show that F has a unique cover in  $\mathbb{F}_{\overline{x}}$  and thus remains meet-irreducible. If F is in  $\mathbb{M}^1 \cup \mathbb{M}^2$ , it implies that F contains  $\Phi_*(x)$  and thus is still having one cover in  $\mathbb{F}_{\overline{x}}$ . If  $F \in \mathbb{M}^3$  then  $\Phi(M \cup x)$  is the unique cover of F and it contains  $\Phi(x)$ . Thus  $F \cup \{x\} \in \Delta_x^c(F)$  and  $F \subseteq F \cup \{x\} \subseteq \Phi(M \cup \{x\})$ . Thus  $\Phi(M \cup \{x\})$  is the unique cover of  $F \cup \{x\}$  in  $\mathbb{F}_{\overline{x}}$ . Since F is a meet-irreducible in  $\mathbb{F}$  then  $F \cup \{x\}$  is the unique cover of F in  $\mathbb{F}_{\overline{x}}$ .  $\Box$ 

Notice that if  $F \in \Delta_x^c(\mathbb{F})$  is a new meet-irreducible in  $\mathbb{F}_{\overline{x}}$ , then  $F \setminus \{x\}$  must have at most one cover in  $\Delta_x(\mathbb{F})$ . There are two kinds for such meet-irreducible sets, those for which  $F \setminus \{x\}$  is a meet-irreducible in  $\mathbb{F}$  and those for which  $F \setminus \{x\}$  is not, denoted by  $\mathbb{M}^6$ .

 $\mathbb{M}^6 = \{ F \in \Delta_x(\mathbb{F}) \mid F \notin \mathbb{M}_{\mathbb{F}}, F' \text{ is the unique cover of } F \text{ in } \Delta_x(\mathbb{F}), \Phi(F \cup \{x\}) = \Phi(F' \cup \{x\}) \}.$ 

**Example 3.** The Partition relative to d of  $\mathbb{M}_c$  of the closure system in figure 2(b) is  $\mathbb{M}^1 = \{\{a, d\}\}, \mathbb{M}^2 = \{\{a, c\}\}, \mathbb{M}^3 = \{\{b, c\}\}, \mathbb{M}^4 = \emptyset, \mathbb{M}^5 = \{\{b\}\} \text{ and } \mathbb{M}^6 = \{\{c\}\}.$  Thus  $\{c, d\}$  is a new meet-irreducible in  $\Delta^c_d(\mathbb{F}_{\overline{c}})$  as shown in figure 2(c).

**Proposition 2.** Let  $F \in \Delta_x^c(\mathbb{F})$ . Then F is a meet-irreducible in  $\mathbb{F}_{\overline{x}}$  if and only if  $F \setminus \{x\}$  is in  $\mathbb{M}^3 \cup \mathbb{M}^4 \cup \mathbb{M}^5 \cup \mathbb{M}^6$ .

**Proof:** Let  $F \in \Delta_x^c(\mathbb{F})$  be a meet-irreducible in  $\mathbb{F}_{\overline{x}}$ . Then  $F \setminus \{x\} \in \Delta_x(\mathbb{F})$  and has at most one cover in  $\Delta_x(\mathbb{F})$  otherwise F will have two covers in  $\Delta_x^c(\mathbb{F})$  and thus is not a meet-irreducible in  $\mathbb{F}_{\overline{x}}$ . Suppose  $F \setminus \{x\}$  is not in  $\mathbb{M}^3 \cup \mathbb{M}^4 \cup \mathbb{M}^5$  and F' the unique cover of  $F \setminus \{x\}$  in  $\Delta_x(\mathbb{F})$ . Since F is a meet-irreducible then its unique cover is  $F' \cup \{x\}$  and thus any closed set that contain F contains also  $F' \cup \{x\}$ . Hence  $\Phi(F) = \Phi(F' \cup \{x\})$  and  $F \in \mathbb{M}^6$ .

Conversely, suppose  $F \setminus \{x\}$  is in  $\mathbb{M}^3 \cup \mathbb{M}^4 \cup \mathbb{M}^5 \cup \mathbb{M}^6$ . We have the following cases:

- 1.  $F \setminus \{x\} \in \mathbb{M}^3 \cup \mathbb{M}^4$ : Suppose F has two covers  $F_1$  and  $F_2$  in  $\mathbb{F}_{\overline{x}}$ . Thus  $\Phi(F) \subseteq F_1$ and  $\Phi(F) \subseteq F_2$  and then  $\Phi(F) \subseteq F_1 \cap F_2$ . Since  $F_1 \cap F_2 \in \mathbb{F}_{\overline{x}}$  then  $F_1$  and  $F_2$  are not covers of F, which is a contradiction.
- 2.  $F \setminus \{x\} \in \mathbb{M}^5$ : Suppose F has two covers  $F_1$  and  $F_2$  in  $\mathbb{F}_{\overline{x}}$ . Without loss of generality suppose  $F_1 \in \Delta_x^c(\mathbb{F})$  and thus  $F_2$  contains  $\Phi_*(x)$ . Then  $F_1 \setminus \{x\}$  is a cover of  $F \setminus \{x\}$  in  $\mathbb{F}$ . Moreover  $F_2$  is also a cover of  $F \setminus \{x\}$  in  $\mathbb{F}$ . So  $F \setminus \{x\}$  has two covers in  $\mathbb{F}$  which contradicts that is a meet-irreducible.
- 3.  $F \setminus \{x\} \in \mathbb{M}^6$ : Let F' be the unique cover of  $F \setminus \{x\}$  in  $\Delta_x(\mathbb{F})$  with  $\Phi(F) = \Phi(F' \cup \{x\})$ . Then  $F' \cup \{x\}$  is a cover of F in  $\Delta_x^c(\mathbb{F})$ . Since  $\Phi(F) = \Phi(F' \cup \{x\})$ , then any closed set in  $\mathbb{F}_{\overline{x}}$  that contains F contains also  $F' \cup \{x\}$ . Thus  $F' \cup \{x\}$  is the unique cover of F in  $\mathbb{F}_{\overline{x}}$ .

The following property shows how to compute the set  $\mathbb{M}^6$  from known meet-irreducible sets in  $\mathbb{F}$ .

**Property 1.** Let F in  $\mathbb{M}^6$ . Then exists  $M' \in \mathbb{M}^3 \cup \mathbb{M}^4$  and  $M'' \in \mathbb{M}^2$  such that  $F = M' \cap M''$ .

**Proof:** Let  $F \in \mathbb{M}^6$  and  $F_1$  be its unique cover in  $\Delta_x(\mathbb{F})$ . Then F cannot have two covers containing  $\Phi_*(x)$ , otherwise their intersection will be F and contains  $\Phi_*(x)$ , which contradicts that F in  $\mathbb{M}^6$ . Let  $F_2$  be the cover of F that contains  $\Phi_*(x)$ .

First, since  $\Phi_*(x) \not\subseteq F_1$  then there exists M' in  $\mathbb{M}^3 \cup \mathbb{M}^4$  that contains  $F_1$ . Since  $F_2$  contains  $\Phi_*(x)$  and it is not a subset of  $F_1$ , then there exists M'' in  $\mathbb{M}^1 \cup \mathbb{M}^2$  such that M'' contains  $F_2$  and  $F_1 \not\subseteq M''$ . Now suppose that  $M'' \in \mathbb{M}^1$ . Then  $x \in M''$ , and, by definition of  $\mathbb{M}^6$ , we have  $\Phi(F \cup \{x\}) = \Phi(F_1 \cup \{x\}) \subseteq M''$ . Thus  $F \neq M' \cap M''$  and conclude that  $F_2$  must be in  $\mathbb{M}^2$ .

Now we show that  $F = M' \cap M''$ . We have  $F \subseteq M' \cap M''$  since  $F \subseteq F_1 \subseteq M'$  and  $F \subseteq F_2 \subseteq M''$ . Suppose  $F \neq M' \cap M''$ . Since  $F_1 \not\subseteq M' \cap M''$  and  $\Phi_*(x) \not\subseteq M' \cap M''$  then exists another cover  $F_3 \in \Delta_x(\mathbb{F})$  with  $F_3 \subseteq M' \cap M''$ . This contradicts that  $F \in \mathbb{M}^6$ .  $\Box$ 

From propositions 1 and 2, we can characterize exactly the meet-irreducible sets in  $\mathbb{F}_{\overline{x}}$ .

**Corollary 4.** Let  $\mathbb{F}$  be a closure system given by its meet-irreducible sets  $\mathbb{M}$  and  $x \in U_{\Phi}$ . Then the meet-irreducible sets of  $\mathbb{F}_{\overline{x}}$  are given by:

 $\mathbb{M}_{\overline{x}} = \mathbb{M}^1 \cup \mathbb{M}^2 \cup \mathbb{M}^3 \cup \{M \cup \{x\} \mid M \in \cup_{j=4}^6 \mathbb{M}^j\}$ 

### 6 Computing the largest extension

Given meet-irreducible sets  $\mathbb{M}$  of a closure system  $\mathbb{F}$  over a set S, we propose a polynomial incremental algorithm to compute meet-irreducible sets  $\mathbb{M}_{max}$  of the largest extension  $\mathbb{F}_{max}$ of  $\mathbb{F}$ . We assume that  $U_{\Phi} = \{x_1, x_2, ..., x_k\}$  and let  $\mathbb{M}_{\overline{i}}$  be the set of meet-irreducible sets of  $\mathbb{F}_{\overline{i}}$ , with  $\mathbb{M}_{\overline{0}} = \mathbb{M}$ . So, it suffices to start with  $\mathbb{M}_{\overline{0}}$ , and at each step i, the algorithm constructs  $\mathbb{M}_{\overline{i}}$  the meet-irreducible sets of the extension  $\mathbb{F}_{\overline{i}}$  from  $\mathbb{M}_{\overline{i-1}}$  in order to obtain  $\mathbb{M}_{max} = \mathbb{M}_{\overline{k}}$  the set of meet-irreducible sets of the largest extension.

It is worth noticing that from Corollary 4, we have  $\mathbb{M}_{\overline{0}} \subseteq \mathbb{M}_{\overline{1}} \subseteq ... \subseteq \mathbb{M}_{\overline{k}} = \mathbb{M}_{max}$ . Thus the complexity of the algorithm depends on the complexity of the computation of  $\mathbb{M}_{\overline{i}}$  from  $\mathbb{M}_{\overline{i-1}}$ . According to Propositions 1 and 2, whenever the partition  $\{\mathbb{M}^1, ..., \mathbb{M}^6\}$  of the meet-irreducible sets of  $\mathbb{M}_{\overline{i-1}}$  is known, then  $\mathbb{M}_{\overline{i}}$  is computed in linear time according to corollary 4

Given the meet-irreducible sets  $\mathbb{M}$  and  $U_{\Phi}$ , we show how to compute the partition  $\{\mathbb{M}^1, ..., \mathbb{M}^6\}$  of  $\mathbb{M}$  in polynomial time. Algorithm 1 follows definitions of the partition given in the previous section.

**Theorem 3.** Given meet-irreducible sets  $\mathbb{M}$  of a closure system  $\mathbb{F}$  over S, the largest extension of the closure system  $\mathbb{F}$  can be computed in incremental-polynomial time.

**Proof:** We assume that the ground set S has n elements and the number of meetirreducible sets in  $\mathbb{M}$  is m. Given a set  $X \subseteq S$ , the closure of S can be computed using the closure operator  $\Phi(X) = \bigcap \{M \in \mathbb{M} \mid X \subseteq M\}$  in O(nm). Moreover for  $F \in \mathbb{F}$ , closed sets

**Algorithm 1** Partition of Meet-irreducible sets of  $\mathbb{M}$  and  $x \in U_{\Phi}$ .

 $\mathbf{begin}$ 

for  $M \in \mathbb{M}$  do 1 if  $\Phi_*(x) \subseteq M$  then if  $x \in M$  then Add M to  $\mathbb{M}^1$ ; else Add M to  $\mathbb{M}^2$ ; else if  $x \in M^*$  then Add M to  $\mathbb{M}^3$ ; else if  $\Phi_*(x) \subseteq M^*$  then Add M to  $\mathbb{M}^4$ ; else Add M to  $\mathbb{M}^5$ ; Computing  $\mathbb{M}^6$ for  $M' \in (\mathbb{M}^3 \cup \mathbb{M}^4)$  and  $M'' \in \mathbb{M}^2$  do  $\mathbf{2}$  $F = M' \cap M'';$ if F has a unique cover  $F_1$  not containing  $\Phi_*(x)$  and  $\Phi(F \cup \{x\}) = \Phi(F_1 \cup \{x\})$ 3 then Add F to  $\mathbb{M}^6$ ; end

that cover F are given by  $Cover(F) = Min_{\subseteq} \{\Phi(F \cup \{a\}), a \in S \setminus F\}$ . If Cover(F) is a singleton we denote it by  $F^*$ . Clearly the set Cover(F) can be computed in  $O(n^2m)$ .

The complexity of the loop in Line 1 of the partition algorithm takes  $O(n^2m^2)$ . Indeed, for each meet-irreducible M, we compute its cover. The complexity of the loop in line 2 is bounded by the complexity of the cover computation for each  $M' \cap M''$ . Thus the complexity of the partition algorithm is in  $O(n^2m^3)$ .

Finally, for each step i, there is a polynomial time algorithm to compute  $\mathbb{M}_{\overline{i}}$  from  $\mathbb{M}_{\overline{i-1}}$ . Since the number of meet-irreducible sets is increasing at each step, then the algorithm is incremental polynomial.  $\Box$ 

The proposed algorithm to enumerate meet-irreducible sets of the largest extension distinguishes at each step *i* three kinds of meet-irreducible sets: (1) Meet-irreducible sets in  $\mathbb{M}_{\overline{i-1}}$  that remain in  $\mathbb{M}_{\overline{i}}$ , (2) Meet-irreducible sets in  $\mathbb{M}_{\overline{i-1}}$  that are modified in  $\mathbb{M}_{\overline{i}}$ , and (3) New meet-irreducible sets that are created from the duplication of elements in  $\mathbb{M}^3$  and the ones in  $\mathbb{M}^6$ . The following question remains open.

**Question 1.** Is the number of meet-irreducible sets of the largest extension a polynomial in the size of  $\mathbb{M}$ ?

Notice that if a meet-irreducible  $M \in \mathbb{M}^3$  in the partition of  $\mathbb{F}_{\overline{i}}$  then M cannot be in  $\mathbb{M}^3$  for  $\mathbb{F}_{\overline{i}}$ , j > i. Indeed, in the second duplication, M will have two covers and it loses the

property of being meet-irreducible. Thus answering this question is to bound the number of meet-irreducible sets created by  $\mathbb{M}^6$ .

## 7 Conclusion

We have given a characterization of an implicational base for the largest extension, and shown that it can be recognized in polynomial time. We have also described in this paper a polynomial time incremental algorithm that builds the set of meet-irreducible sets of the largest extension of a closure system given by its set of meet-irreducible sets. The question whether the number of meet-irreducible sets of the largest extension is polynomial in the number of meet-irreducible sets of the input closure system remains open. Moreover, the existence of a polynomial space algorithm that enumerates the set of meet-irreducible sets of the largest extension is more challenging.

**Acknowledgements** The authors acknowledge the support received from Tassili Project TASSILI  $N^{o}15$  MDU944.

#### References

- K. V. Adaricheva and J. B. Nation. Largest extension of a finite convex geometry. algebra universalis, 52(2):185–195, 2004.
- [2] K.V. Adaricheva, V.A. Gorbunov, and V.I. Tumanov. Join-semidistributive lattices and convex geometries. Advances in Mathematics, 173(1):1 – 49, 2003.
- [3] N. Caspard and B. Monjardet. The lattices of closure systems, closure operators, and implicational systems on a finite set: a survey. *Discrete Applied Mathematics*, 127(2):241 - 269, 2003. Ordinal and Symbolic Data Analysis (OSDA '98), Univ. of Massachusetts, Amherst, Sept. 28-30, 1998.
- [4] B. Ganter. Two basic algorithms in concept analysis. In L. Kwuida and B. Sertkaya, editors, *Formal Concept Analysis*, pages 312–340, Berlin, Heidelberg, 2010. Springer Berlin Heidelberg.
- [5] B. Ganter and H. Reppe. Base points, non-unit implications, and convex geometries. In International Conference on Formal Concept Analysis, pages 210–220. Springer, 2007.
- [6] B. Ganter and R. Wille. Formal Concept Analysis: Mathematical Foundations. Springer-Verlag Berlin Heidelberg, 1999.

- [7] A. Gély and L. Nourine. About the family of closure systems preserving non-unit implications in the guigues-duquenne base. In Rokia Missaoui and Jürg Schmidt, editors, Formal Concept Analysis: 4th International Conference, ICFCA 2006, Dresden, Germany, February 13-17, 2006. Proceedings, pages 191–204, Berlin, Heidelberg, 2006. Springer Berlin Heidelberg.
- [8] G. Gratzer. Lattice Theory: Foundation. Springer Basel, 2011.
- [9] J.L. Guigues and V. Duquenne. Familles minimales d'implications informatives résultant d'un tableau de données binaires. *Mathématiques et Sciences humaines*, 95:5–18, 1986.
- [10] D. Maier. Theory of Relational Databases. Financial Times Prentice Hall, 1983.
- [11] J. B. Nation. Closure operators and lattice extensions. Order, 21(1):43–48, Feb 2004.
- [12] H. Yoshikawa, H. Hirai, and K. Makino. A representation of antimatroids by horn rules and its application to educational systems. *Journal of Mathematical Psychology*, 77:82 – 93, 2017.