Quality Assurance Technologies of Big Data Applications: A Systematic Literature Review

Pengcheng Zhang^{a,*}, Wennan Cao^a, Henry Muccini^b

^aCollege of Computer and Information, Hohai University, Nanjing 211110, P.R.China ^bInformation Engineering and Computer Science and Mathematics Department, University of LAquila, Italy

Abstract

Big data applications are currently used in many application domains, ranging from statistical applications to prediction systems and smart cities. However, the quality of these applications is far from perfect, leading to a large amount of issues and problems. Consequently, assuring the overall quality for big data applications plays an increasingly important role. This paper aims at summarizing and assessing existing quality assurance (QA) technologies addressing quality issues in big data applications. We have conducted a systematic literature review (SLR) by searching major scientific databases, resulting in 83 primary and relevant studies on QA technologies for big data applications. The SLR results reveal the following main findings: 1) the impact of the big data attributes of volume, velocity, and variety on the quality of big data applications; 2) the quality attributes that determine the quality for big data applications include correctness, performance, availability, scalability, reliability and so on; 3) the existing QA technologies, including analysis, specification, model-driven architecture (MDA), verification, fault tolerance, testing, monitoring and fault & failure prediction; 4) existing strengths and limitations of each kind of QA technology; 5) the existing empirical evidence of each QA technology. This study provides a solid foundation for research on QA technologies of big data applications. However, many challenges of big data applications regarding quality still remain.

Keywords: Quality Assurance, Big Data Application, Systematic Literature Review, Analysis, Specification, Model-driven Architecture, Fault Tolerance, Verification, Testing, Monitoring, Prediction,

and smart cities. However, Consequently, assuring the marizing and assessing exit conducted a systematic liter on QA technologies for big attributes of *volume*, *veloci* for big data applications in nologies, including *analysi fault & failure prediction;* of each QA technology. The many challenges of big dat *Keywords:* Quality Assura Architecture, Fault Toleran 2010 MSC: 00-01, 99-00 **1. Introduction** The big data technology annual growth rate (CAGR will reach over 203 billion cation systems [3, 4], abbi fer to the software system or predict a large amount forms, tools and mechanis increasing being used in n systems, monitoring syster Big data applications are a tributes, e.g., *volume*, *velo*-the large amount of genera The big data technology market grows at a 27% compound annual growth rate (CAGR), and big data market opportunities will reach over 203 billion \$ in 2020 [1, 2]. Big data application systems [3, 4], abbreviated as big data applications, refer to the software systems that can collect, process, analyze or predict a large amount of data by means of different platforms, tools and mechanisms. Big data applications are now increasing being used in many areas, such as recommendation systems, monitoring systems, and statistical applications [5, 6]. Big data applications are associated with the so-called 4V attributes, e.g., volume, velocity, variety and veracity [7]. Due to the large amount of generated data, the fast velocity of arriving data, and the various types of heterogeneous data, the quality of data is far from ideal, which makes the software quality of big data applications far from perfect [8]. For example, due to the volume and velocity attributes [9, 10], the generated data of big data applications are extremely large and increasing with high speed, which may affect *data accuracy* and *data timeliness* [11], and consequently lead to software quality problems, such as

Email addresses: pchzhang@hhu.edu.cn (Pengcheng Zhang),

henry.muccini@univaq.it (Henry Muccini)

performance and availability issues [11, 12]. Due to the huge variety of heterogeneous data [13, 14], data types and formats are increasingly rich, including structured, semi-structured, and unstructured, which may affect data accessibility and data scalability, and hence lead to usability and scalability problems.

In general, quality assurance (QA) is a general way to detect or prevent mistakes or defects in manufactured software/products and avoid problems when solutions or services are delivered to customers [15]. However, compared with traditional software systems, big data applications raise new challenges for QA technologies due to the four big data attributes (for example, the *velocity* of arriving data, and the *volume* of data) [16]. Many scholars have illustrated current QA problems for big data applications [17], [P39]. For example, it is a hard task to validate the *performance*, availability and accuracy of a big data prediction system due to the large-scale data size and the feature of timeliness. Because of the volume and variety attributes, keeping big data recommendation systems scalable is very difficult. Therefore, QA technologies of big data applications is now becoming a hot research topic currently.

Compared with traditional applications, big data applications have the following special characteristics: a) statistical computation based on large-scale, diverse formats, with structured and non-structured data; b) machine learning and knowledge-based system evolution; c) intelligent decision-making with uncertainty and d) more complex visualization requirements. These

^{*}I am corresponding author

URL: author-one-homepage.com (Pengcheng Zhang)

Numbers	Key findings	Implications
F1	The three main big data attributes (<i>volume veloc-ity</i> , and <i>variety</i>) have a direct impact on the quality of the applications.	The <i>volume</i> , <i>velocity</i> and <i>variety</i> can affect data quality, and thus also affect the quality of big data applications.
F2	Some quality attributes, such as <i>correctness</i> , <i>per-formance</i> , <i>availability</i> , <i>scalability</i> and <i>reliability</i> , can determine the quality of big data applications.	Through our research, we can identify the most important quality attributes that state-of-the-art works address.
F3	Existing QA technologies include Analysis, Spec- ification, Model-Driven Architecture (MDA), Test- ing, Fault tolerance, Fault and Failure Prediction, Monitoring and Verification.	Surveying and summarizing existing quality assurance technologies for big data applications.
F4	Existing strengths and limitations of each kind of QA technique.	Through the systematic review, strengths and limitations of each kind of QA technique are discussed and com- pared.
F5	Existing empirical evidence of each kind of QA technique.	Validating the proposed QA technologies through real cases and providing a reference for big data practitioners.

Table 1: Key Findings and Implications of this Research

new features of big data applications need novel QA technologies to ensure quality. For example, compared with data in traditional applications (such as graphics, images, sounds, documents, etc.), there is a substantial amount of unstructured data in big data applications. These data are usually heterogeneous and lack of integration. Consequently, traditional testing processes lack testing methods for unstructured data and cannot adapt to the diversity of data processing requirements. Some novel QA technologies are urgently needed to solve these problems.

In the literature, many scholars have investigated the use of different QA technologies to assure the quality of big data applications [18, 19, 16, 20]. Some papers have presented overviews on quality problems of big data applications. Zhou et al. [18] presented the first comprehensive study on the quality of the big data platform. For example, they have investigated the common symptoms, causes, and mitigation of quality issues, including hardware faults, code defects and so on. Juddoo [19] et al. have systematically studied the challenges of data quality in the context of big data. Gao et al. [16] did a profound research on validation of big data and QA, including the basic concepts, issues, and validation process. They also discussed the big data QA focuses, challenges and requirements. Zhang et al. [20] introduced big data attributes and quality attributes, some quality assurance technologies like testing and monitoring were also discussed. Although these authors have proposed a few QA technologies for big data applications, publications on QA technologies for big data applications remain scattered in the literature, and this hampers the analysis of the advanced technologies and the identification of novel research directions.

Therefore, a systematic study of QA technologies for big data applications is still necessary and critical.

In this paper, we provide an exhaustive survey of QA technologies that perform a significant role in big data applications, covering 83 papers published from Jan. 2012 to Dec. 2019. The major purpose of this paper is to look into literature that is related to QA technologies for big data applications. Then, a comprehensive reference concerning challenges of QA technologies for big data applications is also proposed. In summary, the major contributions of the paper are described in the following:

- The elicitation of big data attributes, and the quality problems they introduce to big data applications;
- The identification of the most frequently used big data QA technologies, together with an analysis of their strengths and limitations;
- A discussion of existing strengths and limitations of each kind of QA technologies.
- The proposed QA technologies are generally validated through real cases, which provides a reference for big data practitioners.

Our research results in five overall main findings that are summarized in Table 1.

The findings of this paper contribute general information for future research as the quality of big data applications becomes increasingly more important. Existing QA technologies have a certain effect on the quality of big data applications; however, some challenges still exist, such as the lack of quantitative models and algorithms.

The rest of the paper is structured as follows. The next section reviews related background and previous studies. Section 3 describes our systematic approach for conducting the review. Section 4 reports the results of themes based on five research questions raised in Section 3. Section 5 provides the main findings of the survey and provides existing research challenges. Section 6 describes some threats in this study. Conclusions and future research directions are given in the final section.

2. Related work

To begin our study, we searched Google Scholar, Baidu Scholar, Bing Academic, IEEE, ACM and other search engines and databases (using the search strings: (systematic study OR literature review OR SLR OR SMS OR systematic literature review OR systematic mapping study) AND (Big data) AND (application OR system) AND (quality OR performance OR quality assurance OR QA))). We finally found that there is no systematic literature review (including a systematic mapping study, a systematic study, and a literature review) that focuses on QA technologies for big data applications. However, quality issues are prevalent in big data [21], and the quality of big data applications has attracted attention and been the focus of research in previous studies. In the following, we first try to describe all the relevant reviews that are truly related to the quality of big data applications.

Zhou et al. [18] firstly present comprehensive study on the quality of the big data platform. They have investigated the familiar symptoms, causes, and mitigation of quality problems. In addition, big data computing also presents different types of problems, including hardware failure, code defects and so on. Their discovery is of great significance to the design and maintenance of big data platforms in the future.

Juddoo et al. [19] systematically study the challenges of data quality in the context of big data. They mainly analyze and propose the data quality technologies that would be more suitable for big data in a general context. Their goal is to probe diverse components and activities forming part of data quality management, metrics, dimensions, data quality rules, data profiling, and data cleansing. In addition, the volume, velocity, and variety of data may make it impossible to determine the data quality rules. They believe that the measurement of big data attributes is very important to the users' decision-making. Finally, they also list existing data quality challenges.

Gao and Tao [5, 16] first provide detailed discussions for QA problems and big data validation, including the basic concepts and key points. Then they discuss big data applications influenced by big data features. Furthermore, they also discuss big data validation processes, including data collection, data cleaning, data cleansing, data analysis, etc. In addition, they summarize the big data QA issues, challenges and needs.

Zhang et al. [20] further consider QA of big data applications, combined QA technologies with big data attributes, and explore the big data 4V attributes of existing QA technologies. Liu et al. [22] point out and summarize the issues faced by big data research in data collection, processing and analysis in the current big data area, including uncertain data collection, incomplete information, and big data noise, representability, consistency, reliability and so on.

To sum up, big data applications offer many opportunities to adjust businesses and enhance promotion models. In addition, big data applications can also help governments perform accurate prediction, such as weather forecasts, preventing natural disasters, and developing appropriate policies to improve the quality of human life. The survey of existing literature (such as paper [17, 18, 19, 20, 22]) shows that there have been many studies to introduce big data QA, but little scientific research has focused on comprehending, defining, classifying and communicating QA technologies for big data applications. Consequently, there is no definite way to address QA of big data applications. As a result, it is necessary to conduct a systematic study of QA technologies for big data applications.

3. Research Method

In this work, a systematic literature review (SLR) approach proposed by Kitchenham et al. [23] is used to extract QA technologies for big data applications and related questions. Based on the SLR and our research problem, research steps can be raised as shown in Fig. 1. Through these research steps, we can obtain the desired results.

3.1. Research Questions

We used the Goal-Question-Metric (GQM) perspectives (i.e., purpose, issue, object, and viewpoint)[24] to draw up the aim of this study. The result of the application of the Goal-Question-Metric approach is the specification of a measurement system targeting the given set of problems and a set of rules for understanding the measurement data [25]. Table 2 provides the purpose, issue, object and viewpoint of the research topics.

Research questions can usually help us to perform an indepth study and achieve purposeful research. Based on this research, there are five research questions. Table 3 shows the research questions that we translated from Table 2. The five research questions are in Table 3, and their subresearch questions are detailed below. For each research question, we also propose the primary objective of the investigation.

RQ1: How do the big data attributes affect the quality of big data applications? Generally, this problem involves all big data attributes.

Objective: Discuss the influence of the big data attributes on the quality of big data applications.

RQ2: Which kind of important quality attributes do big data applications need to ensure?

Objective: Identify and classify existing common quality attributes and understand the implication of them.

RQ3: Which kinds of technologies are used to guarantee the quality of big data applications?

Objective: Identify and classify existing QA technologies and understand the effect of them.



Figure 1: SLR Protocol

		Table 2: Goal of this Research	Table 4: Studies Resource		
	Purpose	Identify, analyze and extract QA technologies	Source	Address	
Goal	Issue	for big data applications, and then understand	ACM Digital Library	http://dl.acm.org/	
Obai	Object	the features and challenges of technologies	IEEE Xplore	1	
	viewpoint	in existence from a researcher's viewpoint.	Digital Library	http://ieeexplore.ieee.org/	
			Springer Link	http://link.springer.com/	
	Table 3: Research Questions		Science Direct	http://www.sciencedirect.com/	
ID	Researc	ch Question	Scopus	http://www.scopus.com/	
RQ1		the big data attributes affect the quality of applications?	Engineering Village	http://www.engineeringvillage.com/	
PO2	Which 1	kind of important quality attributes do big	ISI Web of Science	http://isiknowledge.com/	

Before we carried out automatic searches, the first step was the definition and validation of the search string to be used for automated search. This process started with pilot searches on seven databases as shown in Table 4. We combined different keywords that are related to research questions. Table 5 shows the search terms we used in the seven databases, and the search string is defined in the following:

(a AND (b OR c) AND (d OR e OR f OR g)) IN (Title or Abstract or Keyword).

We used a "quasi-gold standard"[27] to validate and guarantee the search string,. We use IEEE and ACM libraries as representative search engines to perform automatic search and refine the search string until all the search items meet the requirements and the number of remaining papers was minimal. Then, we use the defined search string to carry out automatic searches. We choose ACM Digital Library, IEEE Xplore Digital Library, Engineering Village, Springer Link, Scopus, ISI Web of Science and Science Direct because these seven databases are the largest and most complete scientific databases that include computer science. We manually downloaded and searched the proceedings if venues not included in the digital libraries. After the automatic search, a total of 3328 papers were collected.

Stage 2: Grey literature.

To cover grey literature, some alternative sources were investigated as follows:

• Google Scholar

In order to adapt the search terms to Google Scholar and improve the efficiency of the search process, search terms

RO2

RQ3

RO4

RO5

technologies?

technologies.

3.2. Search Strategy

gies?

stages.

Which kind of important quality attributes do big

Which kinds of technologies are used to guarantee

What are the strengths and limitations of the pro-

What are the real cases of using the proposed tech-

RQ4: What are the strengths and limitations of the proposed

Objective: Analyze the strengths and limitations of those QA

RQ5: What are the real cases of using the proposed technolo-

Objective: Validate the proposed QA technologies through real

The goal of this systematic review is thoroughly examin-

ing the literature on QA technologies for big data applications.

Three main phases of SLR are presented by EBSE (evidence-

based software engineering) [26] guidelines that include plan-

ning, execution, and reporting results. Moreover, the search

cases and provide a reference for big data practitioners.

data applications need to guarantee?

the quality of big data applications?

posed technologies?

nologies?

Stage 1: Database search.

Table 5: Search Terms					
Search ID	Database Search Terms				
a	big data				
b	application				
с	system				
d	quality				
e performance					
f	quality assurance				
g	QA				

were slightly modified. We searched and collected 1220 papers according to the following search terms:

- (big data AND (application OR system) AND ((quality OR performance OR QA) OR testing OR analysis OR verification OR validation))

- (big data AND (application OR system) AND (quality OR performance OR QA) AND (technique OR method))
- (big data AND (application OR system) AND (quality OR performance OR QA) AND (problem OR issue OR question))

• Checking the personal websites of all the authors of primary studies, in search of other related sources (e.g., unpublished or latest progress).

Through two stages, we found 4548 related papers. Only 102 articles met the selection strategy (discussed below) and are chosen in the next stage. Then, we scanned all the related results according to the snowball method [28], and we referred to the references cited by the selected paper and include them if they are appropriate. We expanded the number of papers to 121; for example, we used this technique to find P72, which corresponds to our research questions from the references in P10.

To better manage the paper data, we used NoteExpress ¹, which is a professional-level document retrieval and management system. Its core functions cover all aspects of "knowledge acquisition, management, application, and mining". It is a perfect tool for academic research and knowledge management. However, the number of these results is too large and therefore detrimental to the study. Consequently, we filtered the results by using the selection strategy described in the next section.

3.3. Selection Strategy

In this subsection, we focus on the selection of research literature. According to the search strategy, much of the returned **Step 1:** Combination and duplicates removal. In this step, we sort out the results that we obtain from stage 1 and stage 2 and remove the duplicate content.

Step 2: Selection of studies. In this step, the main objective is to filter all the selected literature in the light of a set of rigorous inclusion and exclusion criteria. There are five inclusion and four exclusion selection criteria we have defined as described below.

Step 3: Exclusion of literature during data extraction. When we read a study carefully, it can be selected or rejected according to the inclusion and exclusion criteria in the end.

When all inclusion criteria are met, the study is selected; otherwise, it is discarded if any exclusion criteria are met. According to the research questions and research purposes, we identified the following inclusion and exclusion criteria.

Inclusion criteria: a study should be chosen if it satisfies each inclusion criteria.

1) The study of the literature focuses on the quality of big data applications or big data systems, in order to be aligned with the theme of our study.

2) One or more of our research questions must be directly answered.

3) The selected literature must be in English.

4) The literature must consist of journal papers or papers published as part of conference or workshop proceedings.

5) Studies are published in or after 2012. From a simple search (for which we use the search item "big data application") in the EI (engineering index) search library, we can see that most of the papers on big data applications or big data systems are published after 2011, as shown in Fig. 2. The literature published before 2012 rarely takes into account the quality of big data applications or systems. By reading the relevant literature abstracts, we found that these earlier papers were not relevant to our subject, so we excluded them.

The main objective of our study is to determine the current technologies of ensuring the quality of big data applications and the challenges associated with the quality of big data applications. This means that the content of the article should be related to the research questions of this paper.

Exclusion criteria: a study should be discarded if it satisfies any one of the following exclusion criteria.

1) It is related to big data but not related to the quality of big data applications. Our goal is to study the quality of big data applications or services, rather than the data quality of big data, although data quality can affect application quality.

2) It does not explicitly discuss the quality of big data applications and the impact of big data applications or quality factors of big data systems.

3) Duplicated literature. Many articles have been included in different databases, and the search results contain repeated articles. For conference papers that meet our selection criteria but are also extended to journal publications, we choose journal publications because they are more comprehensive in content.

literature is unnecessary. It is essential to define the selection criteria (inclusion and exclusion criteria) for selecting the related literature. We describe each step of our selection process in the following:

¹https://noteexpress.apponic.com/

4) Studies that are not related to the research questions.

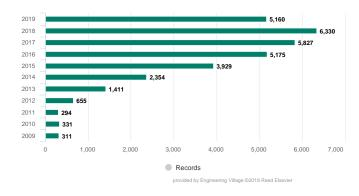


Figure 2: Distribution of Papers in EI until Dec 2019

Inclusion criteria and exclusion criteria are complementary. Consequently, both the inclusion and exclusion criteria are considered. In this way, we can achieve the desired results. A detailed process of identifying relevant literature is presented in Figure 3. Obviously, the analysis of all the literature presents a certain degree of difficulty. First, by applying these inclusion and exclusion criteria, two researchers separately read the abstracts of all studies selected in the previous step to avoid prejudice as much as possible. Of the initial studies, 488 were selected in this process. Second, for the final selection, we read the entire initial papers and then selected 102 studies. Third, we expanded the number of final studies to 121 according to our snowball method. Conflicts were resolved by extensive discussion. We excluded numbers of papers because they were not related and had 83 primary studies at the end of this step. Details of the selected papers are shown in Table 17 of Appendix Β.

In the process, the first author and the second author worked together to develop research questions and search strategies, and the second author and four students of the first author executed the search plan together. During the process of finalizing the primary articles, all members of the group had a detailed discussion on whether the articles excluded by only few researchers are in line with our research topic.

3.4. Quality Assessment

After screening the final primary studies by inclusion and exclusion criteria, the criteria for the quality of the study were determined according to the guidelines proposed by Kitchenham and Charters[29]. The corresponding quality checklist is shown in Table 6. The table includes 12 questions that consider four research quality dimensions, including research design, behavior, analysis, and conclusions. For each quality item we set a value of 1 if the authors put forward an explicit description, 0.5 if there is a vague description, and 0 if there is no description at all. The author and his research assistant applied the quality assessment method to each major article, compared the results, and discussed any differences until a consensus was reached. We scored each possible answer for each question in the main article and converted it into a percentage after coming to an agreement. The presentation quality assessment results of the

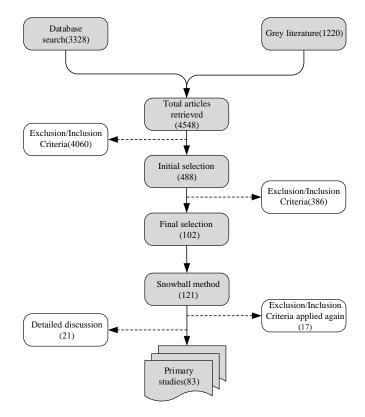


Figure 3: The Search Process

preliminary study indicate that most studies have a deep description of the problem and its background, and most studies have fully and clearly described the contributions and insights. Nevertheless, some studies do not describe the specific division of labor in the method introduction, and there is a lack of discussion of the limitations of the proposed method. However, the total average score of 8.8 out of 12 indicates that the quality of the research report is good, supporting the validity of the extracted data and the conclusions drawn therefrom.

3.5. Data Extraction

The goal of this step is to design forms to identify and collect useful and relevant information from the selected primary studies so that it can answer our research questions proposed in Section 3.1. To carry out an in-depth analysis, we can apply the data extraction form to all selected primary studies. Table 7 shows the data extraction form. According to the data extraction form, we collect specific information in an excel file ². In this process, the first author and the second author jointly developed an information extraction strategy to lay the foundation for subsequent analysis. In addition, the third author validated and confirmed this research strategy.

3.6. Data Synthesis

Data synthesis is used to collect and summarize the data extracted from primary studies. Moreover, the main goal is to understand, analyze and extract current QA technologies for big

²https://github.com/QXL4515/QA-techniques-for-big-data-application

ID	Question		Percentage	
ID	Question	Yes	partially	No
Design				
Q1	Are the aims of the study clearly stated?	100%	0%	0%
Q2	Are the chosen quality attributes distinctly stated and defined?	55.4%	43.2%	0.4%
Q3	Was the sample size reasonable?	32.4%	45.9%	21.7%
Conduct				
Q4	Are research methods adequately described?	90.5%	9.5%	0%
Q5	Are the datasets completely described (source, size, and programming languages)?	32.4%	43.2%	24.4%
Q6	Are the observation units or research participants described in the study?	2.7%	0%	97.3%
Analysis				
Q7	Is the purpose of the analysis clear?	98.6%	1.4%	0%
Q8	Are the statistical methods described?	14.9%	5.4%	79.7%
Q9	Is the statistical significance of the results reported?	14.9%	5.4%	79.7%
Conclusion				
Q10	Are the results compared with other methods?	27.0%	1.4%	71.6%
Q11	Do the results support the conclusions?	100%	0%	0%
Q12	Are validity threats discussed?	18.9%	28.4%	52.7%

Table 6: Quality Assessment Questions and Results

data applications. Our data synthesis is specifically divided into two main phases.

Phase 1: We analyze the extracted data (most of which are included in Table 7 and some are indispensable in the research process) to determine the trends and collect information about our research questions and record them. In addition, we classify and analyze articles according to the research questions proposed in Section 3.1.

Phase 2: We classify the literature according to different research questions. The most important task is to classify the articles according to the QA technologies through the relevant analysis.

4. Results

This section, by deeply analyzing the primary studies listed in Appendix B, provides an answer to the five research questions presented in Section 3. For readability, we use [Px] refers to a surveyed paper listed in Appendix B.

In addition, Figures 4, 5, and 6 provide some simple statistics. Figure 4 presents how our primary studies are distributed over the years. Figure 5 groups the primary studies according to the type of publication. Figure 6 counts the number or studies retrieved from different databases.

While Section 4.1 provides an overview of the main concepts discussed in this section, Sections 4.2 to 4.6 report the answer to the research questions.

4.1. Overview of the main concepts

While answering the five research questions identified in previous sections, we will utilize and correlate three different dimensions: *big data attributes, data quality parameters*, and

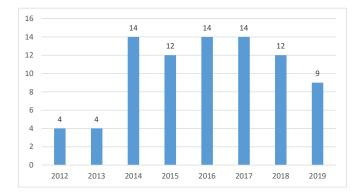


Figure 4: Distribution of Papers during Years 2012-2019



Figure 5: Distribution of the Types of Literature

Data Item	Extracted data	Description	Туре
1	Study title	Reflect the relevant research direction	Whole research
2	Publication year	Indicating the trend of research	Whole research
3	Journal/Conference	The type of study: the conference or the journal	Whole research
4	Authors	Research author's other relevant studies	Whole research
5	Context study	Understand the full text	Whole research
6	Existing challenges	The limitations of the approaches and the challenges	Whole research
0	Existing chancinges	of big data application	whole research
7	Big data attributes	Related 4V attributes	RQ1
8	Quality requirements	The attributes of the demand	RQ2
9	Quality attributes	Quality attributes of big data application	RQ2
10	Technology	Application technology	RQ3
11	Quality assurance technologies	Application domain	RQ3
12	Experimental results	The effectiveness of the methods	RQ3
13	Strengths	The advantages of the approaches	RQ4
14	Empirical Evidence	Real cases of the methods	RQ5

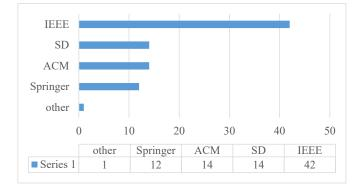


Figure 6: The Number Papers from Different Databases

software quality attributes. (The output of this analysis is reported in Section 5.2 and Figure 9).

Big data attributes: big data applications are associated with the so-called 4V attributes, e.g., *volume*, *velocity*, *variety* and *veracity* [7]. In this study, we take into account only three of the 4V big data attributes (excluding the *veracity* one) for the following reasons: First, through the initial reading of the literature, many papers are not concerned about the *veracity*. Second, big data currently have multi-V attributes; only three attributes (*volume*, *variety* and *velocity*) are recognized extensively[30][31].

Data quality parameters: data quality parameters describe the measure of the quality of data. Since data are an increasingly vital part of applications, data quality becomes an important concern. Poor data quality could affect enterprise revenue, waste company resources, introduce lost productivity, and even lead to wrong business decisions [16]. According to the Experian Data Quality global benchmark report³, U.S. organizations claim that 32 percent of their data is wrong on average. Since data quality parameters are not universally agreed upon, we extracted them by analyzing papers [16, 32, 33].

Software quality attributes: software quality attributes describe the attributes that software systems shall expose. We start from the list provided in the ISO/IEC 25010:2011 standard and select those quality attributes that are mostly recurrent in the primary studies. Improved software quality attributes definitions are as follows:

1) A quality model consists of five characteristics (correctness, performance, availability, scalability, and reliability) that relate to the outcome of the interaction when a product is used in a particular context of use. This system model is applicable to the complete human-computer system, including both computer systems in use and software products in use.

2) A product quality model composed of eight characteristics

³Erin Haselkorn, New Experian Data Quality research shows inaccurate data preventing desired customer insight", Posted on Jan 29 2015 at URL http://www.experian.com/blogs/news/2015/01/29/data-quality-research-study/

(specification, analysis, MDA, fault tolerance, verification, testing, monitoring, fault and failure prediction) that relate to static attributes of software and dynamic attributes of the computer system. The model is applicable to both computer systems and software products.

4.2. Identify the Effect of Big Data Properties (RQ1)

The goal of this section is to answer RQ1 (*how do the big data attributes affect the quality of big data applications?*). Table 8 lists the general challenges proposed by big data attributes. These challenges produce great difficulties regarding the quality of the data, thus affecting the quality of big data applications.

The *volume* data property poses storage and scale challenges. The size of data sets used in industrial environments is huge, usually measured in terabytes, or even exabytes. Various types of data sets need a huge space to be stored and processed [P40]. Application *performance* will decline as data *volume* grows. When the amount of data reaches a certain size, the application crashes and cannot provide mission services [P41]. Therefore, massive amounts of data will inevitably affect the processing *performance* of big data applications.

The *velocity* data property poses fast analysis and processing challenges. With the flood of data generated quickly from smart phones and sensors, the new trend of big data analysis has shifted the focus to "what can we do with data" [34]. Rapid analysis and processing of data need to be considered [P52]. The data generates and processes quickly and is therefore prone to errors. Mapping MapReduce frameworks to the cloud architecture became imperative in recent years because of the need to manage large data sets in a fast, reliable (and as cheap as possible) way [P22].

The *variety* property poses the heterogeneity challenge, which leads to higher requirements on the data processing capacity of big data applications [17, 18]. The increasing amount of sensors that are deployed on the Internet makes the generated data complex. It is impossible for human beings to write every rule for each type of data to identify relevant information. As a result, most of the events in these data are unknown, abnormal and indescribable. The collection, analysis, auditing, management and testing of such a complex amount of data by industry, researchers, government and media has become a major problem [P39].

To answer RQ1, we extracted the relationships existing between the big data attributes and the data quality parameters. Table 9 identifies the primary studies discussing the relationship between couples of big data attributes and data quality parameters. The relationships that we found on the primary studies are reported in Table 9 and discussed below.

- Volume-Data Correctness: According to [P39] and [P42], the larger the *volume* of the data, the greater the probability that the data will be modified, deleted, and so on. In other words, a large volume of data has a high probability of errors in transmission, processing, and storage.
- Volume-Data Completeness: Data completeness is a quantitative measurement that is used to evaluate how

much valid analytical data are obtained compared to the planned number [16]. Data completeness is usually expressed as a percentage of usable analytical data. In general, increased data reduces data completeness [P23][P54].

- Volume-Data Timeliness: In the era of big data, people are not only concerned with the size of data but also with the way to process data. Because the amount of data to be processed is too large, the business needs and competitive pressures require a real-time and effective data processing [P24], and response time is critical in most situations [P53]. Thus how to deal with a massive amount of data in a very short time is a vast challenge. If these data cannot be processed in a timely manner, the value of these data will decrease and the original goal of building big data systems will be lost [P41].
- Variety-Data Accuracy: For big data applications, the sources of data are varied, including *structured*, *semi-structured*, and *unstructured* data. A part of these data has no statistical significance, which greatly influences the accuracy of big data application results [P55]. In addition, the contents of the database became corrupted by erroneous programs storing incorrect values and deleting essential records. It is hard to recognize such quality erosion in large databases, but over time, it spreads similar to a cancerous infection, causing ever-increasing big data system failures. Thus, not only data quality but also the quality of applications suffers under erosion [P42].
- Variety-Data Consistency: Data consistency is useful to evaluate the consistency of given data sets from different perspectives [P33]. The consistency of various data has a positive impact on the content validity and consistency of large data application systems [P42], [P55]. *Unstructured* data will produce the consistency problem such as continuous availability and data security issues in big data applications [P39].
- Velocity-Data Timeliness: How to effectively handle high-speed data transmission and ensure the timeliness of data processing are very important. These data must be analyzed in time because the *velocity* of data generation is very quick, [P65], [P23]. Generally, the greater the *velocity* with which data can be analyzed is, the larger the profit for the organization [P39]. Low-speed data may result in the fact that the big data systems are unable to respond effectively to any negative change (speed)[P56]. Therefore, the *velocity* engenders challenges to data timeliness.
- Velocity-Data Correctness: It is vital to optimize the use of limited computing resources to transfer data [P7]. Data in the high-speed transmission process will greatly increase the data failure rate. Abnormal or missing data will affect the correctness and availability of big data applications [P54].

Overall, as summarized in Table 9, the *volume* property has a significant impact on all aspects of data quality, including *data*

Properties Challenge		Description
Volume	Storage/Scale	The data scale has a significant effect on the performance of big data applications.
Velocity	Fast Processin	g The data generates quickly, the data are processed quickly, and the data are prone to errors.
Variety	Heterogeneity	Multitype data need higher requirements on the data processing capacity of big data applications.

Table 9: Distribution of the Relation between Big Data Properties and Data Quality Parameters

Relation	Paper ID
Volume-Data Correctness	[P39], [P42]
Volume-Data Completeness	[P23], [P54]
Volume-Data Timeliness	[P41], [P53], [P24]
Variety-Data Accuracy	[P42], [P55]
Variety-Data Consistency	[P39], [P55], [P42], [P33]
Velocity-Data Timeliness	[P39], [P65], [P23], [P56]
Velocity-Data Correctness	[P54], [P7]

correctness, data timeliness, data completeness, and so on. Variety affects the data consistency, data accuracy, etc. Velocity plays an important role in *data timeliness* and *data correctness.*

We mainly determine the influences of big data attributes on big data applications. Specifically, the major data quality issues are mostly because of *volume*, and we have finalized five major quality parameters, including *data timeliness*, *data completeness*, *data correctness*, *data accuracy* and *data consistency*.

4.3. Identify the Important Quality Attributes in Big Data Applications (RQ2)

The goal of this section is to answer RQ2 (*which kind of important quality attributes do big data applications need to ensure?*). We use the ISO/IEC 25010:2011 to extract the quality attributes of big data applications.

Table 11 provides the statistical distribution of different quality attributes. According to statistics, we identify related quality attributes, as shown in Figure 7. For some articles that may involve more than one quality attribute, such as [P41] and [P58], we choose the main quality attribute that they convey.

From the 83 primary studies, some quality attributes are discussed, including *correctness*, *performance*, *availability*, *scalability*, *reliability*, *efficiency*, *flexibility*, *robustness*, *stability*, *interoperability*, and *consistency*.

From Fig. 7, we can see that the five main quality attributes have been discussed in the 83 primary studies. However, there are fewer articles focused on other attributes, such as *stability*,

Table 10: Techniques for Addressing Quality Attributes

Attributes	Techniques		
Correctness	Fault-tolerance mechanism		
Performance	Parallel architecture, Multicloud cross-layer cloud monitoring framework, Cache, Model- driven architecture, Write buffer, Performance analysis model		
Availability	Multicloud cross-layer cloud monitoring framework, Fault-tolerance mechanism, BigQueue		
Scalability	Flexible data analytic framework, distributed storage system, bloat-aware design and so on		
Reliability	Fault-tolerance mechanism, Heterogeneous NoSQL databases, Condition monitoring		

consistency, *efficiency*, and so on. In addition, from the relevant literature, we can analyze which technologies can affect the corresponding quality attributes, although there is no clear statement in the relevant literature. Table 10 shows some of the technologies that may affect *correctness*, *performance*, *availability*, *scalability*, and *reliability*. These technologies can help us to further understand these quality attributes. We will now focus on the main quality attributes.

- **Correctness:** *Correctness* measures the probability that big data applications can 'get things right'. If the big data application cannot guarantee the correctness, then it will have no value at all. For example, a weather forecast system that always provides the wrong weather is obviously not of any use. Therefore, correctness is the first attribute to be considered in big data applications. The papers [P25] and [P23] provide the fault tolerance mechanism to guarantee the normal operation of applications. If the big data application runs incorrectly, it will cause inconvenience or even loss to the user. The papers [P40] and [P43] provide the testing method to check the fault of big data applications to assure the correctness.
- **Performance:** *Performance* refers to the ability of big data applications to provide timely services, specifically in three areas, including the average response time, the number of transactions per unit time and the ability to

maintain high-speed processing. However, volume, variety and velocity attributes of big data attributes have an impact on these three aspects. Due to the large amounts of data, performance is a key topic in big data applications. In Table 11, we show the many relative papers that refer to the performance of big data applications. The major purpose of focusing on the *performance* problem is to handle big data with limited resources in big data applications. To be precise, the processing performance of big data applications under massive data scenarios is its major selling point and breakthrough. According to the relevant literature, we can see that common performance optimization technologies for big data applications are generally divided into two parts [P57], [P56], [P52], [P26], [P25], [P14]. The first one is hardware and system-level observations to find specific bottlenecks and make hardware or system-level adjustments. The second one is to achieve optimization mainly through adjustments to specific software usage methods.

- Availability: Availability refers to the ability of big data applications to run without any issue for a long time. The rapid growth of data has made it necessary for big data applications to manage data streams and handle an impressive *volume*, and since these data types are complex (*variety*), the operation process may create different kinds of problems. Consequently, it is important to ensure the *availability* of big data applications.
- Scalability: Scalability refers to the ability of large data applications to maintain service quality when users and data volumes increase. The volume of big data attributes will inevitably bring about the scalability issue of big data applications. Specifically, the scalability of big data applications includes system scalability and data scalability. For a continuous stream of big data, processing systems, storage systems, etc. should be able to handle these data in a scalable manner. Moreover, the system would be very complex for big data applications. For better improvement, the system must be scalable. Paper P7 proposes a flexible data analytic framework for big data applications, and the framework can flexibly handle big data with scalability.
- **Reliability:** *Reliability* refers to the ability of big data applications to apply the specified functions within the specified conditions and within the specified time. *Reliability* issues are usually caused by unexpected exceptions in the design and undetected code defects. For example, paper [P58] uses a monitoring technique to monitor the operational status of big data applications in real time so that failures can occur in real time and developers can effectively resolve these problems.

Although big data applications have many other related quality attributes, the most important ones are the five mentioned above. Therefore, these five quality attributes are critical to ensuring the quality of big data applications and are the main focus of this survey.

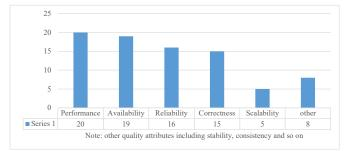


Figure 7: The Frequency Distribution of the Quality Attributes

Table 11: Distribution of the Quality Attributes

Attributes	Studies
Correctness	[P40], [P23], [P32], [P33], [P25], [P43], [P28], [P45], [P48], [P50], [P63], [P71], [P72], [P73], [P74]
Performance	 [P39], [P41], [P55], [P26], [P57], [P66], [P34], [P35], [P8], [P1], [P36], [P4], [P64], [P11], [P19], [P62], [P70], [P75], [P77], [P78]
Availability	[P52], [P14], [P27], [P15], [P4], [P6], [P12], [P13], [P17], [P20], [P29], [P37], [P44], [P46], [P47], [P69], [P76], [P79], [P80]
Scalability	[P7], [P2], [P59], [P21], [P60]
Reliability	[P56], [P58], [P16], [P36], [P10], [P5], [P18], [P22], [P30], [P31], [P38], [P49], [P51], [P61], [P68], [P74]
Others	[P24], [P54], [P67], [P9], [P3], [P81], [P82], [P83]

4.4. Technologies for Assuring the QA of Big Data Applications (RQ3)

This section answers RQ3 (which kinds of technologies are used to guarantee the quality of big data applications?). We extracted the quality assurance technologies used in the primary articles. In Fig. 8, we show the distribution of papers for these different types of QA technologies. These technologies cover the entire development process for big data applications. According to the papers we collected, we identified eight technologies in our study, i.e., specification, analysis, model-driven architecture (MDA), fault tolerance, testing, verification, monitoring, and fault and failure prediction.

In fact, quality assurance is an activity that applies to the entire big data application process. The development of big data applications is a system engineering task that includes requirements, analysis, design, implementation, and testing. Accordingly, we mainly divide the QA technologies into design time and runtime. Based on the papers we surveyed and the development process of big data applications, we divide the quality

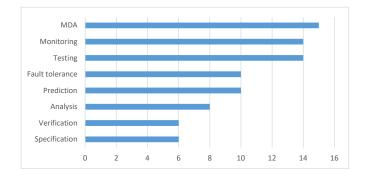


Figure 8: Distribution of Different QA Technologies

assurance technologies for big data applications into the above eight types. In Table 12, we have listed the simple descriptions of different types of QA technologies for big data applications. Detailed explanations of the eight technologies are provided in Appendix A.

4.5. Existing Strengths and Limitations (RQ4)

The main purpose of RQ4 (*what are the advantages and limitations of the proposed technologies?*) is to comprehend the strengths and limitations of QA approaches. To answer RQ4, we first compare quality assurance technologies from six aspects. Finally, we discuss the strengths and limitations of each technique.

4.5.1. Comparison

We compare the quality assurance technologies from six different aspects, including *suitable stage*, *application domain*, *quality attribute*, *effectiveness*, *usability* and *efficiency*, according to the study published by Patel and Hierons [35].

Suitable stage refers to the possible stage using these quality assurance technologies, including design time, runtime or both. Application domain means the specific area that big data applications belong to, such as recommendations systems and prediction systems. *Quality attribute* identifies the most used quality attributes being addressed by the corresponding technologies. Effectiveness means that big data application quality assurance technologies can guarantee the quality of big data applications to a certain extent. Usability refers to the extent to which quality assurance technology can guarantee the quality of big data applications in the quality assurance environment of big data applications to achieve specific goals, such that effectiveness, efficiency, and satisfaction are achieved. Efficiency refers to the improvement of the quality of big data application through the QA technologies. For better comparisons, we present the results in Table 13^4 .

From Table 13, we can see that *specification*, *analysis*, *verification* and *MDA* are used at design time. *Testing*, *monitoring* and *fault and failure prediction* are used at runtime. *Fault tol-erance* covers both design time and runtime. Design-time technologies are commonly used in MapReduce, which is a great

help when designing big data application frameworks. The runtime technologies are usually used after the generation of big data applications, and their application is very extensive, including intelligent systems, storage systems, cloud computing, etc.

For quality attributes, while most technologies can contend with *performance* and *reliability*, some technologies focus on correctness, scalability, etc. To a certain extent, these eight quality assurance technologies assure the quality of big data applications during their application phase, although their effectiveness, usability, and efficiency are different. To better illustrate these three quality parameters, we carry out a specific analysis through two quality assurance technologies. Specification establishes complete descriptions of information, detailed functional and behavioral descriptions, and performance requirements for big data applications to ensure the quality. Therefore, it can guarantee the integrity of the function of big data applications to achieve the designated goal of big data applications and guarantee satisfaction. Although it does not guarantee the quality of the application runtime, it guarantees the quality of the application in the initial stage. As a vital technology in the QA of big data applications, the main function of testing is to test big data applications at runtime. As a well-known concept, the purpose of testing is to detect errors and measure quality, thus ensuring effectiveness and usability. In addition, the efficiency of testing is largely concerned with testing methods and testing tools. The detailed description of other technologies is shown in Table 13.

4.5.2. Strengths and Limitations

- **Specification**: Due to the large amounts of data generated for big data applications, suitable specifications can be used to select the most useful data at hand. This technology can effectively improve the efficiency, performance and scalability of big data applications by using UML [P5], ADL [P4] and so on. The quality of the system can be guaranteed at the design stage. In addition, the specification is also used to ensure that system functions in big data applications can be implemented correctly. However, all articles are aimed at a specific application or scenario, and do not generalize to different types of big data applications [P4], [P2].
- Analysis: The main factors that affect the big data applications' quality analysis are the size of the data, the speed of data processing, and data diversity. Analysis technologies can analyze major factors that may affect the quality of software operations during the design phase of big data applications. Current approaches only focus on analyzing performance attributes [P8], [P7]. There is a need to develop approaches for analyzing other quality attributes. In addition, it is impossible to analyze all quality impact factors for big data applications. The specific conditions should be specified before analysis.
- MDA: MDA uses a single model to generate and export most codes for big data applications and can greatly reduce

⁴the QA are those presented in Table 11.

	Table 12: Identified QA Technologies	
QA technolo- gies	Description	References
Specification	A specification refers to a type of technical standard to ensure the quality in the design time.	[P1], [P2], [P3], [P4], [P5], [P6]
Analysis	This technique can analyze the performance and other quality attributes of big data applications to determine the main factors that affect their quality.	[P7], [P8], [P9], [P10], [P11], [P12], [P13], [P75]
Model-Driven Architecture (MDA)	MDA provides a way (through related tools) to standard- ize a platform-independent application and select a spe- cific implementation platform for the application, trans- forming application specifications to a specific imple- mentation platform.	[P14], [P15], [P16], [P17], [P18], [P19], [P20], [P21], [P22], [P76], [P77], [P78], [P81], [P82], [P83]
Fault tolerance	Fault tolerance serves as an effective means to address reliability and availability concerns of big data applica- tions.	[P23], [P24], [P25], [P26], [P27], [P28], [P29], [P30], [P31], [P32]
Verification	The purpose of verification is to verify that the design of the output ensures that the design phase of the input requirements is met.	[P33], [P34], [P35], [P36], [P37], [P38]
Testing	The purpose of testing is not only acknowledging appli- cation levels of correctness, performance and other qual- ity attributes but also checking the testability of big data applications.	[P39], [P40], [P41], [P42], [P43], [P44], [P45], [P46], [P47], [P48], [P49], [P50], [P51], [P79]
Monitoring	Monitoring can detect failures or potential anomalies at runtime and is an effective method to guarantee the qual- ity of big data applications.	[P52], [P53], [P54], [P55], [P56], [P57], [P58], [P59], [P60], [P61], [P62], [P63], [P64], [P80]
Fault and Fail- ure Prediction	The goal is to achieve the prediction of the performance status and potential anomalies of big data applications and to provide the important and abundant information for real-time control.	[P65], [P66], [P67], [P68], [P69], [P70], [P71], [P72], [P73], [P74]

human error. To date, MDA metamodels and model mappings are only targeted for very special kinds of systems, e.g., MapReduce [P15], [P14]. Metamodels and model mapping approaches for other kinds of big data applications are also urgently needed.

- Fault tolerance: Fault tolerance is one of the staple metrics of quality of service in big data application. Faulttolerant mechanisms permit big data applications to allow or tolerate the occurrence of mistakes within a certain range. If a minor error occurs, the big data application can still offer stable operation [P30], [P24]. Nevertheless, fault tolerance cannot always be optimal. Furthermore, fault tolerance can introduce performance issues, and most current approaches neglect this problem.
- Verification: Due to the complexity of big data applications, there is no uniform verification technology in general. Verification technologies verify or validate quality

attributes by using logical analysis, theorem proving and model checking. There is a lack of formal models and corresponding algorithms to verify attributes of big data applications [P35], [P34]. Due to the existence of big data attributes, traditional software verification standards are no more meet the quality requirements[36].

• **Testing**: In contrast to verification, the testing technique is always performed during the execution of big data applications. Due to the large amounts of data, automatic testing is an efficient approach for big data applications. Current research always applies traditional testing approaches in big data applications [P45]. However, novel approaches for testing big data attributes are urgently needed because testing focuses are different between big data application testing and conventional testing. Conventional testing focuses on diverse software errors regarding structures, functions, UI, and connections to the external systems. In con-

Technologies	Stage	Application Domain	Quality Attributes	Effectiveness	Usability	Efficiency
Specification	Design time	General	Efficiency, Perfor- mance, Scalability	Establishing detailed func- tional and behavioral de- scriptions, performance re- quirements, and so on to ensure the quality.	Ensure that all quality require- ments of the user are met during the design phase.	Normally, specifi- cation can achieve highly efficient re- sults.
Analysis	Design time	General	Performance, Scalability, Flexibility	Analyzes the main factors that affect the quality, pro- vides a basis for testing of big data applications.	Analyze the qual- ity impact factors of a given appli- cation as much as possible	According to the analysis results, different levels of efficiency can be achieved.
MDA	Design time	Hadoop Framework or MapRe- duce, Database application	Reliability, Efficiency, Perfor- mance, Availabil- ity	Use models to guide the design, development, and maintenance of systems, providing ease of big data application quality.	The model deter- mines the quality of the follow-up.	It can achieve high efficiency due to the big data appli- cation framework.
Fault- tolerance	Design and Runtime	Hadoop, Distributed Storage Sys- tem, Artificial Intelligence System	Performance, Correct- ness, Reliability, Scalability	Allow big data applica- tions within a certain range to allow or tolerate the oc- currence of mistakes. Even if a minor error occurs, the big data application can still offer stable operation.	Allows the sys- tem to make a small number of errors, effectively guaranteeing quality.	For any big data application with fault tolerance, its quality is bound to be better.
Verification	Design and Runtime	Big Data Classifica- tion System, MapReduce and so on	Correctness, Reliability, Perfor- mance	Verification is based on the test of the entire system analysis, especially func- tional analysis.	Identify features that should not be implemented and reduce the com- plexity of big data applications.	Depends on the verification approaches, dif- ferent approaches achieve different efficiency effects.
Testing	Design and Runtime	Large Databases, Geographic Se- curity Control System and Bioinformatics Software	Correctness, Scalability, Perfor- mance, Scalability	Under specified con- ditions, it can operate applications to detect errors, measure software quality, and evaluate whether they meet design requirements.	Detect the big data application error created in the development stage.	Depends on the testing method.
Monitoring	Runtime	Hadoop, MapReduce, and General	Performance, Avail- ability, Reliability	Monitoring the occurrence of errors in big data ap- plications and providing alerts that allow managers to spot errors and fix them.	Effectively moni- tor the occurrence of errors	Monitoring is only an approach that provides aid and can also lead to a high load.
Fault and Failure Prediction	Runtime	Cloud plat- forms, Au- tomated IT System and so on	Reliability, Perfor- mance	Predicting errors that may occur in the operation of big data applications, so that errors can be pre- vented in advance.	May predict errors that were not discovered before.	Based on the prediction results, varying degrees of effectiveness can be achieved.

	Table 13:	Comparison	of QA	Technologies
--	-----------	------------	-------	--------------

trast, big data application testing focuses on involute algorithms, large-scale data input, complicated models and so on. Furthermore, conventional testing and big data application testing are different in the test input, the testing execution and the results. As an example, learning-based testing approaches [P73] can test the *velocity* attribute of big data applications.

- Monitoring: Monitoring can obtain accurate status and behavior information for big data applications in a real operating environment. For big data applications running in a complex and variable network environment, their operating environment will affect the operation of the software system and produce some unexpected problems. Therefore, monitoring technologies will be more conducive to the timely response to the emergence of anomalies to prevent failures [P59], [P52]. A stable and reliable big data application relies on monitoring technologies that not only monitor whether the service is alive or not but also monitor the operation of the system and data quality. The high *velocity* of big data engendered the challenge of monitoring accuracy issues and may produce overhead problems for big data applications.
- Fault and Failure Prediction: Prediction technologies can predict errors that may occur in the operation of big data applications so that errors can be prevented in advance. Due to the complexity of big data applications, the accuracy of prediction is still a substantial problem that we need to consider in the future. Deep learning-based approaches [P28], [P26], [P25] can be combined with other technologies to improve prediction accuracy due to the large amounts of data.

4.6. Empirical Evidence (RQ5)

The goal of RQ5 (*what are the real cases of using the proposed technologies?*) is to elicit empirical evidence on the use of QA technologies. We organize the discussion along the QA technologies discussed in Section 4.4.

- *Specification.* The approach in [P4] is explained by a case study of specifying and modeling a Vehicular Ad hoc NETwork (VANET). The major merits of the posed method are its capacity to take into consideration big data attributes and cyber physical system attributes through customized concepts and models in a strict, simple and expressive approach.
- Analysis. The experiments in [P7] show that the two factors that are the most important concern the quality of scientific data compression and remote visualization, which are analyzed by latency and throughput. Experiments in [P8] were conducted to analyze the connection between the performance measures of several MapReduce applications and performance concepts, such as CPU processing time. The consequences of performance analysis illustrate that the major performance measures are processing time, job turnaround and so on. Therefore, in order to improve

the performance of big data applications, we must take into consideration these measures.

- *MDA*. In [P15], the investigators demonstrate the effectiveness of the proposed approach by using a case study. This approach can overcome accidental complexities in analytics-intensive big data applications. Paper P18 conducts a series of tests using Amazon's AWS cloud platform to evaluate performance and scalability of the observable architecture by considering the CPU, memory, and network utilization levels. Paper P19 uses a simple case study to evaluate the proposed architecture and a metamodel in the Word Count Application.
- *Fault tolerance*. The experiments in paper [P26] show that DAP architecture can improve the performance of joining two-way streams by analyzing the time consumption and recover ratio. In addition, all data can be reinstated if the newly started VMs can be reinstated in a few seconds while nonadjacent nodes fail; meanwhile, if neighboring nodes fail, some data can be reinstated. Through analyzing the CPU utilization, memory footprint, disk throughput and network throughput, experiments in paper [P28] show that the performance of all cases (MapReduce data computing applications) can be significantly improved.
- *Verification.* In [P33], the author uses CMA(cell morphology assay) as an example to describe the design of the framework. Verifying and validating datasets, software systems and algorithms in CMA demonstrates the effectiveness of the framework.
- *Testing.* In [P41], the authors use a number of virtual users to simulate real users and observe the average response time and CPU performance in a network public opinion monitoring system. In [P50], the experiment verifies the effectiveness and correctness of the proposed technique in alleviating the Oracle problem in a region growth program. The testing method successfully detects all the embedded mutants.
- *Monitoring*. The experiments in [P56] show that a large queue can increase the write speed and that the proposed framework supports a very high throughput in a reasonable amount of time in a cloud monitoring system. The authors also provide comparative tests to show the effectiveness of the framework. In [P55], the comparison experiment shows that the method is reliable and fast, especially with the increase of the data volume, and the speed advantage is obvious.
- *Fault and Failure Prediction.* In [P67], the authors implement the proactive failure management system and test the performance in a production cloud computing environment. Experimental results show that the approach can reach a high true positive rate and a low false positive rate for failure prediction. In [P65], the authors provide emulation-based evaluations for different sets of data traces, and the results show that the new prediction system is accurate and efficient.

Ref	Techniques	Case Type	Domain	Metric	Experimental Results
[P4]	Specification	Small Case	Traffic forecasting system	Delay time	Rigorous, easy and expressive
[P7]	Analysis	Real-world Case	Scientific data compression and remote visualization	Latency, Throughput	Obtain two factors
[P8]	Analysis	Large Case	MapReduce application	Processing time, Job turnaround, Hard disk bytes written	Improve the performance
[P15]	MDA	Small Case	Analytics-intensive big data applications	Accidental complexities, Cycle	The effectiveness of MDD for accidental complexities
[P18]	MDA	Small Case	Not mentioned	CPU, memory, network utilization levels	Improve the scalability
[P19]	MDA	Small Case	Word Count application	Not mentioned	High degree of automation
[P26]	Fault tolerance	Real-world Case	Join bidirectional data streams	Time Consuming, Recover Ratio	Improve the performance of joining two-way streams
[P28]	Fault tolerance	Real-world Case	MapReduce data computing applications	CPU utilization, Memory footprint, Disk throughput, Network throughput	Transparently enable fault tolerance for applications
[P41]	Testing	Small Case	Network public opinion monitoring system	Response time	No specific instructions
[P50]	Testing	Small Case	Image Processing	Error detection rate	Detects all the embedded mutants
[P33]	Verification	Small Case	Cell Morphology Assay	MRs	Its effectiveness for testing ADDA
[P56]	Monitoring	Real-world Case	Cloud monitoring system	Insert operation time	Achieves a response time of a few hundred
[P55]	Monitoring	Real-world Case	Big data public opinion monitoring platform	Accuracy Rate, Elapsed time /MS	High accuracy and meeting the requirements of real time
[P53]	Monitoring	Large Case	No specific instructions	Throughput, Read latency, Write latency	Improve the performance by changing various tuning parameters
[P58]	Monitoring	Small Case	Big data-based condition monitoring of power apparatuses	No specific instructions	Improve the accuracy of condition monitoring
[P67]	Prediction	Small Case	Cloud computing system	False Positive Rate, true positive rate	Achieve high true positive rate, low false positive rate for failure prediction
[P65]	Prediction	Small Case	Different applications	Prediction accuracy	New prediction system is accurate and efficient

5. Discussion

The key findings are already provided in Table 1. In this Section, we mainly discuss the cross-cutting findings and existing challenges of this review.

5.1. Cross-cutting Findings

This subsection discusses some cross-cutting findings deduced from the key findings.

- *Relations between big data attributes and quality attributes.* The collected results based on main findings show that big data attributes sometimes have contradictory impacts on quality attributes. Some big data attributes are found to improve some quality attributes and weaken others. These findings lead to a conclusion that big data attributes do not always improve all quality attributes of big data applications. To a certain extent, this conclusion matches the definition of big data attributes stated by most of the researchers involved in a study regarding the challenges and benefits between big data attributes and quality attributes in practice.
- Relations among big data attributes, quality attributes and big data applications. In this study, researchers have proposed some quality attributes to effectively assess the impact of big data attributes on applications. Therefore, we believe that it is incorrect to limit the research on the quality of big data applications to a certain big data property, obtain some negative results, and then state a general conclusion that comprehensive consideration of big data attributes causes big data applications' quality to weaken. For example, considering that the data that the system need to process has a large volume, fast velocity, and huge variety, a number of companies have built sophisticated monitoring and analyzing tools that go far beyond simple resource utilization reports. The continuous improvement of monitoring and analyzing tools enables big data application systems to occupy more resources, which means longer response times and lower performance[P53]. Consequently, most big data applications that take into account big data attributes can cause the system to be more complex. We believe that it is incorrect to draw a general conclusion that comprehensive consideration of big data attributes negatively affects big data applications' quality. Moreover, such a conclusion does not consider other quality attributes such as reliability, scalability, and correctness.
- *Relations between quality attributes and QA technologies.* It is important to note that researchers may also use different QA technologies when considering the same quality attributes. That is, there may be some empirical experience enlisted in practice. It can be inferred that the relations between quality attributes and QA technologies is not one-to-one. For example, *correctness* can be achieved through a variety of QA technologies, including *testing*,

fault tolerance, verification, monitoring, and fault and failure prediction, as analyzed from Tables 11 and 12. On the other hand, when using the same QA technology, different researchers design different methods and evaluation indicators. Therefore, when a study finds that there is a negative or a positive relation between quality attributes and QA technologies, we cannot conclude a specific finding regarding the relation between them. We need to consider investigating this problem for various types of big data applications. For example, for big data applications concerned with privacy, monitoring technologies can improve the reliability of the system, but in some common big data applications, an excessive emphasis on monitoring technologies may degrade the performance of the system. Therefore, the specification of QA technologies and the relationship between QA technologies and quality attributes need to be further studied.

5.2. Existing Challenges

Based on the key findings and cross-cutting findings aforementioned, we discuss some research challenges in this subsection.

• Challenge 1: The existing problems brought by big data attributes.

Despite that many technologies have been proposed to address big data attributes, existing technologies cannot provide adequate scalability and face major difficulties. Based on the SLR results, Table 15 summarizes the challenges and the possible solutions for 3V attributes. For example, the distributed file system has a high fault tolerance, high throughput and other excellent characteristics. It can use multiple storage servers to share the storage load to store a large amount of data and support linear expansion. When the storage space is insufficient, it can use hot swap to increase storage devices and expand conveniently. These capabilities address the storage and scalability challenges of big data applications caused by the *volume* attribute. Many studies [37, 38] show that distributed file systems can handle large-scale data very well.

For large-scale optimization and high-speed data transmission of big data applications, a decomposition-based distributed parallel programming algorithm [39] is proposed and an online algorithm is designed to dynamically adjust data partitioning and aggregation. Dobre et al. [40] review various parallel and distributed programming paradigms, analyze how they fit into the big data era, and present modern emerging paradigms and frameworks. Consequently, parallel programming is particularly effective in big data applications, especially for addressing thevelocity of data. In addition, the NoSQL [41] database is created to solve the challenges brought by the multiple data types of large-scale data collection, especially the big data application problems. NoSQL's flexible storage structure fundamentally solves the problem of variety and unstructured data storage [P23]. At the same time, distributed file systems solve the problem of data storage and greatly reduce costs. It can be seen that these technologies can be combined with existing QA technologies for big data applications in the future.

Table 15: Properties, Challenges and Technologies						
Properties	Challenge	Possible Solutions				
Volume	Storage/Scale	Distributed File Systems				
Velocity	Fast Processing	Parallel Programming				
Variety	Heterogeneity	NoSQL Databases				

• Challenge 2: Lack of the awareness and good understanding of QA technologies for big data applications.

As mentioned in Section 5.1, because different professional skills and understanding of the field exist, big data practitioners tend to use different QA technologies when considering the same quality attributes; therefore, the QA technologies that are chosen according to experience may not be the most appropriate. Moreover, an incorrect application of QA technologies may cause extensive losses. For example, because of an incorrect transaction algorithm, the electronic trading system led to the purchase of 150 different stocks at a low price by the United States KCP (Knight Capital Group) financial companies, resulting in the company suffering a loss of 440 million US dollars with the day shares falling 62%⁵. Therefore, a clear understanding of QA technologies can reduce the implementation of incorrect algorithms and technologies in big data applications, thus avoiding huge losses. Nevertheless, the variety and diversity of big data applications makes it difficult to enact a theory of QA technologies to normalize them, which creates the challenge regarding a lack of awareness of QA technologies. In general, fully understanding the capabilities and limitations of QA technologies can address the specific needs of big data applications. Consequently, researchers are advised to fill this gap by deeply exploring theoretical research, considering more mature QA technologies, and making use of the studies frequently applied in practice.

• Challenge 3: Lack of quantitative models and algorithms to measure the relations among big data attributes, data quality parameters and software quality attributes.

The SLR results show that big data attributes are related to the quality of software. However, big data attributes should first affect multiple data quality parameters; then, the quality of data attributes affects the quality of software. Figure 9 shows our primary study on the relations among big data attributes, data quality parameters, and software quality attributes. However, the change of an attribute is often accompanied by the change of multiple attributes. More detailed theories, models and algorithms are needed to precisely understand the different kinds of relations. To specify quality requirements in the context of big

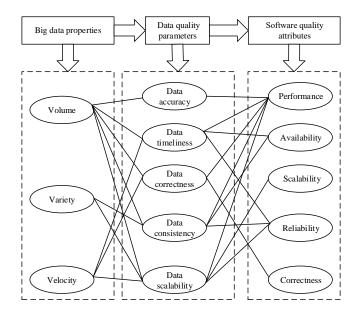


Figure 9: Relations among Big Data Properties, Data Quality Parameters and Software Quality Attributes

data applications, paper P1 presents a novel approach to address some unique requirements of engineering challenges in big data to specify quality requirements in the context of big data applications. The approach intersects big data attributes with software quality attributes, and then it identifies the system quality requirements that apply to the intersection. Nevertheless, the approach is still in the early stages and has not been applied to the development environment of big data applications. Hence, it is still a considerable challenge and a trending research issue.

• Challenge 4: Lack of mature tools for QA technologies for big data applications.

In Section 4.4, we have summed up eight QA technologies for big data applications based on the selected 83 primary studies. Nevertheless, many authors discussed existing limitations and needed improvements. Therefore, existing technologies can solve quality problems to a certain extent. From Table 16, we can see that the 3V properties will result in software quality issues, and the corresponding technologies can partially address those problems.

However, with the wide application of machine learning in the field of big data application, the quality attributes of big data application gradually appear some new non functional attributes, such as fairness and interpretability. Processing a large amount of data needs to consume more resources of the application system. The performance of big data application is an urgent matter to be considered. Fair distribution of the resources of big data application can greatly improve the quality of big data application. For example, in distributed cloud computing, storage and bandwidth resources are usually limited, and such resources are usually very expensive, so collaborative users need to use resources fairly [P81]. In [P82], an elastic online scheduling framework is proposed to guarantee big data applications fairness. Another attribute is interpretability. Inter-

⁵https://dealbook.nytimes.com/2012/08/02/knight-capital-says-tradingmishap-cost-it-440-million/

3V properties	Software quality attributes	Technologies
Velocity, Variety, Volume	Reliability	Specification
Velocity, Volume	Performance	Analysis
Volume	Performance, Scalability	MDA
Variety, Volume	Performance, Scalability	Fault tolerance
Volume, Variety	Performance, Reliability	Verification
Variety, Velocity	Availability, Performance	Testing
Variety, Velocity	Performance, real time	Monitoring
Variety	Performance, Dependability	Fault and Failure Prediction

Table 16: 3V Properties, Software Quality Attributes and Techniques of Big Data Application

pretability is a subjective concept which is hard to reach a consensus. Considering the two different dimensions of semantics and complexity, when dealing with big data, researchers often pay attention to the performance indicators of big data applications, such as accuracy, but these indicators can only explain some problems, and the black box part of big data applications is still difficult to explain clearly. Due to the rapid increase of the amount of data to be processed as time goes by, the structure of big data application will gradually become more complex, which increases the difficulty of interpretation system. At this time, it is very important to study the interpretability of big data applications[P83]. However, we have collected few papers about these non functional attributes so far, and the research is still in its infancy, lacking mature tools or technologies.

In addition, although there are many mature QA tools for traditional software systems, none of the surveyed approaches discusses any mature tools that are dedicated to big data applications. Indeed, if practitioners want to apply QA technologies for big data applications today, they would have to implement their own tool, as there are no publicly available and maintained tools. This is also a very significant obstacle for the widespread use of QA technologies for big data applications in empirical research as well as in practice.

6. Threats to Validity

In the design of this study, several threats are encountered. Similar to all SLR studies, a common threat to validity regards the coverage of all relevant studies. In the following, we discuss the main threats of our study and the ways we mitigated them. **External validity:** In the data collection process, most of the data are collected by three researchers; this may lead to incomplete data collection, as some related articles may be missing. Although all authors have reduced the threat by determining unclear questions and discussing them together, this threat still exists. In addition, each researcher may be biased and inflexible when he extracts the data, so at each stage of the study, we have ensured that at least two other reviewers have reviewed the work. Another potential threat is the consideration of studies which are only published in English. However, since the English language is the main used language for academical papers, this threat is considered as as minimal reasonably.

Internal validity: This SLR may have missed some related novel research papers. To alleviate this threat, we have searched for papers in big data-related journals/conferences/workshops. In total, 83 primary studies are selected by using the SLR. The possible threat is that QA technologies are not clearly shown for the selected primary studies. In addition, we endeavored as much as possible to extract information to analyze each article, which helps to avoid missing important information. This approach can minimize the threats as much as possible.

Construct validity: This concept relates to the validity of obtained data and the research questions. For the systematic literature review, it mainly addresses the selection of the main studies and how they represent the population of the questions. We have taken steps to reduce this threat in several ways. For example, the automatic search is performed on several electronic databases so as to avoid the potential biases.

Reliability: Reliability focuses on ensuring that the results are the same if our review would be conducted again. Different researchers who participated in the survey may be biased in collecting and analyzing data. To solve this threat, the two researchers simultaneously extracted and analyzed data strictly according to the screening strategy, and further discussed the differences of opinions in order to enhance the objectivity of the research results. Nevertheless, the background and experience of the researchers may have produced some prejudices and introduced a certain degree of subjectivity in some cases. This threat is also related to replicating the same findings, which in turn affects the validity of the conclusion.

7. Conclusions and Future Work

In this paper, we conducted a systematic literature review on QA technologies for big data applications. It mainly discusses the state-of-art technologies to ensure the quality of big data applications. Based on this, we present five research questions. To reach our goal, we applied a database search approach to identify the most relevant studies on the topic of study, and 83 primary studies are selected. Finally, we analyze the data collected from these studies to answer the research questions presented earlier in Section 3.1.

Using the SLR, a list of eight QA technologies has been identified. These technologies not only play an important role in the research of big data applications but also impact actual big data applications. Although researchers have proposed these technologies to ensure quality, the research on big data quality is, however, still in its infancy stage, and problems regarding quality still exist in big data applications. The results of this study are useful for future research in QA technologies for big data applications. Based on our discussions, the following topics may be part of our future work:

- Considering quality attributes with big data properties together to ensure the quality of big data applications.
- Understanding and tapping into the limitations, advantages and applicable scenarios of QA technologies.
- Researching quantitative models and algorithms to measure the relations among big data properties, data quality attributes and software quality attributes.
- Developing mature tools to support QA technologies for big data applications.

References

- [1] https://www.i-scoop.eu/big-data-action-value-context/big-data-2020future-growth-challenges-big-data-industry/, - IDC.
- [2] H.-N. Dai, R. C.-W. Wong, H. Wang, Z. Zheng, A. V. Vasilakos, Big data analytics for large-scale wireless networks: Challenges and opportunities, ACM Computing Surveys (CSUR) 52 (5) (2019) 1–36.
- [3] C. P. Chen, C.-Y. Zhang, Data-intensive applications, challenges, techniques and technologies: A survey on big data, Information Sciences 275 (2014) 314–347.
- [4] Z. Allam, Z. A. Dhunny, On big data, artificial intelligence and smart cities, Cities 89 (2019) 80–91.
- [5] C. Tao, J. Gao, Quality assurance for big data applications: Issues, challenges, and needs, in: The Twenty-Eighth International Conference on Software Engineering and Knowledge Engineering, 2016.
- [6] B. Jan, H. Farman, M. Khan, M. Imran, I. U. Islam, A. Ahmad, S. Ali, G. Jeon, Deep learning in big data analytics: a comparative study, Computers & Electrical Engineering 75 (2019) 275–287.
- [7] M. Hilbert, Big data for development: A review of promises and challenges, Development Policy Review 34 (1) (2016) 135–174.
- [8] N. Laranjeiro, S. N. Soydemir, J. Bernardino, A survey on data quality: Classifying poor data, in: IEEE Pacific Rim International Symposium on Dependable Computing, 2015.
- [9] I. Anagnostopoulos, S. Zeadally, E. Exposito, Handling big data: research challenges and future directions, Journal of Supercomputing 72 (4) (2016) 1494–1516.
- [10] V. N. Gudivada, R. Baezayates, V. V. Raghavan, Big data: Promises and problems, Computer 48 (3) (2015) 20–23.
- [11] S. Montagud, S. Abrahão, E. Insfran, A systematic review of quality attributes and measures for software product lines, Software Quality Journal 20 (3-4) (2012) 425–486.
- [12] A. Nguyen-Duc, D. S. Cruzes, R. Conradi, The impact of global dispersion on coordination, team performance and software quality–a systematic literature review, Information and Software Technology 57 (2015) 277–294.
- [13] H. Wang, Z. Xu, H. Fujita, S. Liu, Towards felicitous decision making: An overview on challenges and trends of big data, Information Sciences 367-368 (2016) 747–765.
- [14] S. Bagriyanik, A. Karahoca, Big data in software engineering: A systematic literature review 6 (1).
- [15] G. G. Schulmeyer, J. I. McManus, Handbook of software quality assurance, Van Nostrand Reinhold Co., 1992.
- [16] J. Gao, C. Xie, C. Tao, Big data validation and quality assurance issuses, challenges, and needs, in: Service-Oriented System Engineering, 2016, pp. 433–441.
- [17] S. T. Lai, F. Y. Leu, Data Preprocessing Quality Management Procedure for Improving Big Data Applications Efficiency and Practicality, Springer International Publishing, 2016.

- [18] H. Zhou, J. G. Lou, H. Zhang, H. Lin, H. Lin, T. Qin, An empirical study on quality issues of production big data platform, in: IEEE/ACM IEEE International Conference on Software Engineering, 2015, pp. 17–26.
- [19] S. Juddoo, Overview of data quality challenges in the context of big data, in: International Conference on Computing, Communication and Security, 2016.
- [20] P. Zhang, X. Zhou, J. Gao, C. Tao, A survey on quality assurance techniques for big data applications, in: IEEE BigDataService 2017 - International Workshop on QUALITY ASSURANCE AND VALIDATION FOR BIG DATA APPLICATIONS, 2017.
- $\cite{21}$ M. Ge, V. Dohnal, Quality management in big data, Informatics 5 (2).
- [22] J. Liu, J. Li, W. Li, J. Wu, Rethinking big data: A review on the data quality and usage issues, Isprs Journal of Photogrammetry & Remote Sensing 115 (2016) 134–142.
- [23] B. Kitchenham, R. Pretorius, D. Budgen, O. P. Brereton, M. Turner, M. Niazi, S. Linkman, Systematic literature reviews in software engineering: A tertiary study, Information & Software Technology 51 (1) (2009) 7–15.
- [24] B. Kitchenham, Procedures for performing systematic reviews, Keele 33.
- [25] V. R. Basili, G. Caldiera, H. D. Rombach, The goal question metric approach, Encyclopedia of Software Engineering.
- [26] B. A. Kitchenham, T. Dyba, M. Jorgensen, Evidence-based software engineering, in: International Conference on Software Engineering, 2004. ICSE 2004. Proceedings, 2004, pp. 273–281.
- [27] H. Zhang, M. Ali Babar, On searching relevant studies in software engineering, in: International Conference on Evaluation and Assessment in Software Engineering, 2010.
- [28] L. A. Goodman, Snowball sampling, Annals of Mathematical Statistics 32 (1) (1961) 148–170.
- [29] B. Kitchenham, S. Charters, Guidelines for performing systematic literature reviews in software engineering.
- [30] A. Aggarwal, Identification of quality parameters associated with 3v's of big data, in: International Conference on Computing for Sustainable Global Development, 2016.
- [31] D. Fasel, Potentials of big data for governmental services, in: First International Conference on Edemocracy and Egovernment, 2014.
- [32] D. Becker, T. D. King, B. McMullen, Big data, big data quality problem, in: Big Data (Big Data), 2015 IEEE International Conference on, IEEE, 2015, pp. 2644–2653.
- [33] R. Clarke, Big data, big risks, Information Systems Journal 26 (1) (2016) 77–90.
- [34] I. IT center, Big data in the cloud: Converging technologies.
- [35] K. Patel, R. M. Hierons, A mapping study on testing non-testable systems, Software Quality Journal (6) (2017) 1–41.
- [36] M. Hussain, M. B. Al-Mourad, S. S. Mathew, Collect, scope, and verify big data – a framework for institution accreditation, in: International Conference on Advanced Information Networking and Applications Workshops, 2016.
- [37] P. M. Elkafrawy, A. M. Sauber, M. M. Hafez, Hdfsx: Big data distributed file system with small files support, in: Computer Engineering Conference, 2017, pp. 131–135.
- [38] k. R. Radha, S. Karthik, Efficient handling of big data volume using heterogeneous distributed file systems, International Journal of Computer Trends and Technology 15 (4).
- [39] H. Ke, P. Li, S. Guo, M. Guo, On traffic-aware partition and aggregation in mapreduce for big data applications, IEEE Transactions on Parallel and Distributed Systems 27 (3) (2016) 818–828.
- [40] C. Dobre, F. Xhafa, Parallel programming paradigms and frameworks in big data era, International Journal of Parallel Programming 42 (5) (2014) 710–738.
- [41] V. Reniers, D. V. Landuyt, A. Rafique, W. Joosen, On the state of nosql benchmarks, in: Acm/spec on International Conference on PERFOR-MANCE Engineering Companion, 2017, pp. 107–112.

Appendix A.

• Specification A specification refers to a type of technical standard. The specification includes requirements specification, functional specification, and non-functional specification of big data applications. Paper P3 thinks that many useless data may lead to a lot of time for data processing. Only the correct specifications can collect valuable data and improve the efficiency of big data applications. Paper P4 proposes an approach which integrates Architecture Analysis & Design Language (AADL) to consider big data properties through customized concepts and models in a rigorous way. Paper P5 uses UML 2.3 with formal methods to standardize cloud-based applications. The semantic models can fully describe cloud security functions and ensure the secrecy of data which are stored in the cloud. Paper P6 defines a vocabulary that can integrate security requirements specifications into cloud architecture based on the unified modeling language model, which significantly improves the productivity and success rate of distributed cloud application and system development. Paper P1 presents a novel approach to address requirement engineering challenges in big data scopes. The approach intersects the big data properties with quality attributes, and then it identifies the system quality requirements that apply to the intersection. Paper P2 proposes a bloat-ware design paradigm for the development of efficient and scalable big data applications in object-oriented Garbage Collection enabled languages.

• Analysis

The analysis technique is used to analyze the main factors which can affect the big data application quality such as performance, correctness, and others, which plays an important role in the design phase of big data applications.

Paper P13 conducts a comprehensive survey on threat analysis techniques of existing software systems and analyze their applicability. Paper P8 proposes a performance analysis model based on the concept of metrology and aspects of software quality that is directly related to performance. Paper P7 proposes a framework to find the best strategy to reduce data movement in specific situations created by the large volume of data. Paper P12 restores the architecture of the system and guarantees the quality of the data intensive systems through different methods based on static analysis. Paper P9 proposes the data confidentiality challenges in big data applications. Paper P10 uses the fault tree model to model the reliability of big data applications on the cloud. The fault tree analysis (FTA) technology can provide good references for the fault processing as well as quality assurance of big data applications. Paper P11 focuses on security aspects of data acquisition, transmission, storage, decision making and other control phases. The approach is validated on some industrial big data applications with security risk. Paper P75 develops a system called OntoDMA, which is based on the cloud environment via big data analysis technique.

• Model-Driven Architecture (MDA)

Model-driven architecture (MDA) refers to quality assurance (QA) techniques for helping developers creating software that meets not functional properties, such as, reliability, safety and efficiency [P16].

Paper P14 proposes an extension tool which can automate the integration of the Hadoop platform. The main idea is to divide each problem into several sub-tasks based on a simple programming model (MapReduce). Paper P21 proposes an approach via MDA to support semi-automatic development of big data applications. Due to the fact that existing models and QA techniques often ignore big data properties osuch as volume and velocity, paper P16 presents the research agenda of DICE (DICE aims at defining a framework for the quality-driven development of Big Data applications). To overcome accidental complexities of big data application, paper P15 presents a MapReduce meta-model and proposes a model-driven development approach for MapReduce based applications which can improve the availability and reliability of a system. Paper P22 designs, validates, and develops MapReduce applications on cloud systems using MDA which can ensure the robustness and reliability of services from early design to runtime. Paper P20 describes a model-driven and step-by-step approach for efficient and reliable design or optimization based on data intensive applications executed over clouds. Paper P18 presents an architecture that automates metric collection processes, and a model-driven approach is used to configure a distributed framework at runtime. Paper P19 designs an architecture to support MDA for big data applications, explaining with a case study.

Paper P76 provides a goal-oriented architecture to reduce the risk of wrong decision. Paper P77 proposes a management framework to continuously monitor and manage the operation of big data system, which ensures the stability of the whole system. Paper P78 systematically investigates big data tools, technologies(such as Hadoop and Spark), case studies on distributed machine learning tools such as Mahout, Spark MLlib and so on. Paper P81 proposes a novel optimization framework for fair allocation of resources in a distributed cloud environment, which is illustrated by conducting experiments by simulations. Paper P82 proposes an elastic and online scheduling framework for big data applications. Paper P83 optimizes the rule base as well as the fuzzy set parameters, a distributed multi-objective evolutionary learning scheme that has also been extended.

• Fault-tolerance

Paper P26 presents a novel architecture called dualassembly-pipeline (DAP) which enabled with faulttolerance technique. To avoid losing data in case of hardware failure, paper P25 suggests introducing a cache in the distributed storage system. Paper P32 proposes a new fault-tolerant mechanism supporting iterative graph processing for distributed big data systems, which reduces checkpoint cost and recovery time. Paper P27 discusses typical fault features in cloud services and fault-tolerant solutions that are useful for system reliability and availability. Paper P23 poses a data migration method that is efficient and fault-tolerance, and it can ensure that the result is correct. Paper P24 introduces the fault-tolerance in big data including batch computing, spark, and SDN due to the big data properties. Paper P29 presents BeTL (Beneath the Task Level) which adds slight changes to MapReduce, and makes it possible to support fault-tolerance. Paper P28 proposes a Library-level fault tolerance mechanism with global persistent state model, which can transparently implement application fault tolerance in the framework of MPI and MapReduce. Paper P30 proposes a novel datadriven integrated solution, which combines learning and optimizing ability of the monitored data to assure the faulttolerance and also ensure the efficiency of the systems.

Verification

Verification relies on existing technologies to validate whether the big data applications satisfy desired quality attributes. Many challenges for big data applications appear due to the 3V properties. For example, the *volume* and the *velocity* of data may bring a difficult task to validate the correctness attribute of big data applications.

To solve the challenges brought by volume and velocity of big data, paper P33 has developed a big data system called CMA (Cell Morphology Assay), and have developed a framework that rigorously can verify large-scale image data software systems and the corresponding machine learning algorithms. Paper P34 presents MtMR (merkle tree-based MapReduce), which utilize existing verification method to verify the integrity of MapReduce applications. Their analysis shows that MtMR can give a high result integrity while incurring a moderate performance overhead. Paper P35 proposes a dynamic security framework via a shared key which is driven from some synchronized numbers. Paper P37 proposes a distributed approach which exploits cloud computing facilities to verify complex systems. Paper P38 has worked with BDA application developers in industry for three years to find that traditional verification methods cannot solve the runtime and debugging problems of the applications during deployment phase. Consequently, they propose a lightweight approach which can uncover the differences between some pseudo and the large-scale cloud deployments. In this way, the efficiency and accuracy of deployment verification are improved.

• Testing

The SLR results show that different kinds of testing techniques are used to validate whether big data applications conform to requirements specification. Using this techniques, inconsistent or contradictory with the requirements specification can be identified.

Paper P42 gives an overview of the technologies and challenges of existing system testing. By analyzing the

changes of data attributes, it comes to the conclusion that because of pure data and various kinds of data, it is impossible to test manually and only can test big data application automatically. To address these problems, Paper P40 proposes a novel big data framework using testing technology, which can improve the correctness and scalability of the applications.

The performance plays a particularly important role in big data applications. Performance testing is a typical test technique for non-functional testing. Paper P41 proposes a novel performance testing technology, which provides testing goal, analysis, design, and load design for big data applications. Paper P39 presents the challenges and techniques for testing. They describe the need of testing in big data, methodologies for testing of big data, problems faced and challenges in the testing of big data in detail. Paper P43 poses that the search-based software testing techniques that can be extended to big data applications. Paper P45 presents two black-box testing techniques that automatically detect faults. In addition, they performed an empirical study to evaluate the effectiveness and efficiency of the testing techniques proposed (MRTest Random and MRTest-t-Wise) compared to the MRUnit. The method does not need to know the expected output during the test process, which is very suitable for testing of big data applications. According to an evolving set of features and usage patterns, constantly updated data often leads to "outdated" testing. Paper P46 presents an automated approach to validate performance tests by comparing workload signatures from tests and the field using execution logs. Paper P51 describes the current situation of the software testing technology under the background of big data based on the UML model. Paper P47 proposes a software system test method based on a formal model. The use of formal models for software system testing has the advantages of a clear test process, easy determination of test adequacy standards, suitability for static detection, and ease of automation. To solve the high input and output scale, paper P48 proposes an AI software testing method based on scene deduction method. Due to the uncertainty of operation and large volume of data, it is difficult to obtain the test oracle of image region growth program. For mobile bank Apps testing in Hybrid-Cloud, paper P49 presents a cloud-based testing framework, which can improve the Apps quality. To alleviate the test oracle problem, paper P50 applies the metamorphic testing method into image region growth program testing and proposes a series of metamorphic relations by analyzing the geometric properties. Paper P79 proposes a new system in order to test three key properties, availability, consistency and efficiency (ACE) of SQL and NoSQL systems.

• Monitoring

Plenty of structured, unstructured, and semi-structured data are generated in big data applications. These data are very complex, huge, as well as rapidly changing. If the data is not filtered, it is difficult to achieve runtime monitoring. As a result, one of the biggest challenges for such applications is the real-time analysis and processing of the data. Runtime monitoring is an effective way to ensure the overall quality of big data applications. However, Runtime monitoring may occur additional loading problems for big data applications. Hence, it is necessary to improve the performance of big data monitoring.

To improve the overall performance of monitoring technology, paper P55 presents a dual cloud architecture that can take the full advantage of network bandwidth and cloud resources. Paper P59 proposes an adaptive algorithm for monitoring big data applications to accommodate updated intervals, data characteristics and administrator requirements. Paper P63 proposes a general purpose MAD (monitoring, alerting and diagnosis) system for big data applications in order to keep data freshness and reduce maintenance cost. Paper P57 summarizes the existing monitoring techniques and tools in big data. In addition, they particularly focus on performance monitoring. Paper P54 introduces the data quality issues and discuss ways to monitor and control data quality. Because of the flood of data generated from smart phones and sensors, paper P52 proposes a service framework for the implementation of cloud surveillance. This framework supports realtime QoS monitoring to ensure the availability and performance of big data applications. Paper P64 proposes a system-level monitoring method for a heterogeneous big data streaming system to flexibly meet the quality of the systems used in different environments. Paper P56 proposes a monitoring framework based on big data solutions for efficiently storing and managing the data. This makes monitoring big data applications a challenging task due to the lack of standards and techniques for modeling and analysis of execution data (i.e., logs) generated by big data applications. Paper P61 presents their monitoring solution that performs real-time fault detection in big data applications. They analyze the complexity, scalability and availability of the proposed solution, which proves that it can efficiently monitor in big data applications. Based on the characteristics of big data and big data of power system, paper P58 proposes an integrated condition monitoring system of the transformer, GIS and power cable to assess system status. The technique greatly improves the accuracy of condition monitoring and diagnostics of power equipment. Paper P80 uses the Elasticsearch system to monitor and analyze big data application.

• Fault and Failure Prediction

Big data applications faces many failures. If the upcoming failure can be predicted, he overall quality of big data applications may be greatly improved.

To address this problem, Paper P72 makes a detailed failure analysis on unsuccessful execution and develops three online prediction models to improve the accuracy of fault prediction for big data systems. Paper P74 proposes a fast

data update protocol for distributed storage systems that handle big data. The fault prediction mechanism proposed in this protocol improves the data update performance by 30% and the prediction accuracy reaches 80% Paper P66 proposes a method to disk failure prediction that combines manufacturer telemetry data with performance counters of the server and then converts them and use a two-stage machine learning model to achieve a high degree of accuracy in predicting disk failures. Paper P67 presents an unsupervised failure detection approach using Bayesian models. It can not only characterize the normal system execution states but also can detect the anomalous behaviors. Paper P68 designs a prediction system based on a recurrent neural network (LSTM), which is a log-driven failure prediction system. Many machine learning methods apply to fault prediction in big data application, paper P69 aims at the comparison of 14 machine learning techniques for development of effective defect prediction models. Paper P73 analyses and compares six kinds of machine learning fault prediction methods, and confirmed the predictive ability of machine learning methods for software fault prediction in big data applications. To solve the macro integrity of software programs in software defect prediction and the correlation between local defects and surrounding program elements, paper P71 introduces complex network technology into defect prediction, establishes a software network model, and uses complex network metrics to design a set of defects that can reflect local and global measure of features, and a dynamic predictive model based on threshold filtering algorithm is proposed.

Appendix B.

Paper Authors Year			Title	Source
P1	Ibtehal Noorwali, Darlan Arruda	2016	Understanding quality requirements in the context of big data systems	International Workshop on BIG Data Software Engineering
P2	Yingyi Bu, Vinayak Borkar, Guoqing Xu, Michael J. Carey.	2013	A bloat-aware design for big data applica- tions	ACM SIGPLAN Notices
Р3	Noufa Al-Najran, Ajantha Dahanayake	2015	A Requirements Specification Framework for Big Data Collection and Capture	East European Conference on Ad- vances in Databases and Informa- tion Systems
P4	Lichen Zhang	2014	A framework to specify big data driven complex cyber physical control systems	IEEE International Conference on Information and Automation
Р5	Kunding Fang, Xiaohong Li, Jianye Hao, Zhiyong Feng	2016	Formal modeling and verification of security protocols on cloud computing systems based on UML 2.3	IEEE International Conference On Big Data Science And Engineering
P6	Massimo Ficco, Francesco Palmieri, Aniello Cas- tiglione	2015	Modeling security requirements for cloud- based system development	Concurrency and Computation Practice and Experience
P7	Hongbo Zou, Yongen Yu, Wei Tang, Hsuan-Wei Michelle Chen	2014	FlexAnalytics: A Flexible Data Analytics Framework for Big Data Applications with I/O Performance Improvement	Big Data Research
P8	Luis Eduardo Bautista Vil- lalpando, Alain April	2014	Performance analysis model for big data applications in cloud computing	Journal of Cloud Computing
P9	Jian Yin, Dongfang Zhao	2015	Data confidentiality challenges in big data applications	IEEE International Conference on Big Data
P10	Rui Cao, Jing Gao	2018	Research on reliability evaluation of big data system	IEEE International Conference on Cloud Computing and Big Data Analysis
P11	Xiaorong Feng, Shizhun Jia, Songtao Mai	2018	The research on industrial big data infor- mation security risks	IEEE International Conference on Big Data Analysis
P12	Csaba Nagy	2013	Static Analysis of Data-Intensive Applica- tions	European Conference on Software Maintenance and Reengineering
P13	Katja Tuma, Gul Calikli, Riccardo Scandariato	2018	Threat Analysis of Software Systems: A Systematic Literature Review	Journal of Systems and Software
P14	Mohammed Alodib, Zaki Malik	2015	A Big Data approach to enhance the inte- gration of Access Control Policies for Web services	IEEE International Conference on Computer and Information Science
P15	Asha Rajbhoj, Vinay Kulka- rni, Nikhil Bellarykar	2014	Early Experience with Model-Driven De- velopment of MapReduce Based Big Data Application	Software Engineering Conference
P16	Giuliano Casale, Danilo Ardagna, Matej Artac	2015	DICE: Quality-Driven Development of Data-Intensive Cloud Applications	IEEE International Workshop on Modeling in Software Engineering
P17	Noriko Etani	2015	Database application model and its service for drug discovery in Model-driven archi- tecture	Journal of Big Data

Table B.17: Selected papers

Pape	er Authors	Year	Title	Source
P18	John Klein, Ian Gorton, Laila Alhmoud, Joel Gao, Caglayan	2016	Model-Driven Observability for Big Data Storage	IEEE Conference on Software Ar- chitecture
P19	Michele Guerriero, Saeed Tajfar, Damian Andrew Tamburri	2016	Towards a model-driven design tool for big data architectures	International Workshop on Big Data Software Engineering
P20	Rafael Tolosana-Calasanz, Jose Angel Banares, Jose- Manuel Colom	2018	Model-driven development of data inten- sive applications over cloud resources	Future Generation Computer Systems
P21	S. Sousa Osvaldo Jr, Deni- valdo Lopes, Aristfanes C. Silva, Zair Abdelouahab	2017	Developing Software Systems to Big Data Platform based on MapReduce model: an Approach based on Model Driven Engi- neering	Information and Software Technol- ogy
P22	Flora Amatoa, Francesco Moscatob	2016	Model transformations of MapReduce De- sign Patterns for automatic development and verification	Journal of Parallel and Distributed Computing
P23	Marco Scavuzzo, Damian A, Tamburri, Elisabetta Di Nitto	2016	Providing Big Data Applications with Fault-Tolerant Data Migration across Het- erogeneous NoSQL Databases	International Workshop on BIG Data Software Engineering
P24	Xing Wu, Zhikang Du, Shuji Dai, Yazhou Liu	2017	The Fault Tolerance of Big Data Systems	Communications in Computer and Information Science
P25	Lars Lundberg, Hakan Grahn, Dragos Ilie, Chris- tian Melander	2015	Cache Support in a High Performance Fault-Tolerant Distributed Storage System for Cloud and Big Data	IEEE International Parallel and Distributed Processing Symposium Workshops
P26	Xinchun Liu, Xiaopeng Fan, Jing Li	2013	A Novel Parallel Architecture with Fault- Tolerance for Joining Bi-Directional Data Streams in Cloud	International Conference on Cloud Computing and Big Data
P27	R. Jhawar, V. Piuri	2014	Fault Tolerance and Resilience in Cloud Computing Environments	Computer and Information Security Handbook
P28	Jian Lin, Fan Liang, Xiaoyi Lu, Li Zha, Zhiwei Xu	2015	Modeling and Designing Fault-Tolerance Mechanisms for MPI-Based MapReduce Data Computing Framework	IEEE First International Confer- ence on Big Data Computing Ser- vice and Applications
P29	Hao Wang, Haopeng Chen, Zhenwei Du, Fei Hu	2017	BeTL: MapReduce Checkpoint Tactics Be- neath the Task Level	IEEE Transactions on Services Computing
P30	Amin Majd, Elena Troubit- syna	2017	Data-Driven Approach to Ensuring Fault Tolerance and Efficiency of Swarm Sys- tems	IEEE International Conference on Big Data
P31	Hongliang Li, JieWu, Zhen Jiang, Xiang Li, Xiaohui Wei	2017	Minimum Backups for Stream Processing With Recovery Latency Guarantees	IEEE Transactions on Reliability
P32	Chen Xu, Markus Holze- mer, Manohar Kauly, Volker Markl	2016	Efficient fault-tolerance for iterative graph processing on distributed dataflow systems	IEEE International Conference on Data Engineering
P33	Junhua Ding, Xinhua Hu, Venkat Gudivada	2017	A Machine Learning Based Framework for Verification and Validation of Massive Scale Image Data	IEEE Transactions on Big Data
P34	Yongzhi Wang, Yulong Shen, Hua Wang, Jinli Cao	2016	MtMR: Ensuring MapReduce Computa- tion Integrity with Merkle Tree-based Ver- ifications	IEEE Transactions on Big Data

Paper Authors 7		Year	Title	Source
P35	Deepak Puthal, Surya Nepal, Rajiv Ranjan, Jinjun Chen	2016	DLSeF: A Dynamic Key-Length-Based Efficient Real-Time Security Verification Model for Big Data Stream	ACM Transactions on Embedded Computing Systems
P36	Chang Liu, Chi Yang, Xuyun Zhang, Jinjun Chen	2015	External integrity verification for out- sourced big data in cloud and IoT	Future Generation Computer Systems
P37	Matteo Camilli	2014	Formal verification problems in a big data world: towards a mighty synergy	Companion International Confer- ence on Software Engineering
P38	Weiyi Shang, Zhenming Jiang, Hadi Hemmati, Bram Adams	2013	Assisting developers of Big Data Analytics Applications when deploying on Hadoop clouds	International Conference on Soft- ware Engineering
P39	Naveen Garg, Sanjay Singla, Surender Jangra	2016	Challenges and Techniques for Testing of Big Data	Procedia Computer Science
P40	Nan Li, Anthony Escalona, Yun Guo, Jeff Offutt	2015	A Scalable Big Data Test Framework	IEEE International Conference on Software Testing
P41	Zhenyu Liu	2014	Research of performance test technology for big data applications	IEEE International Conference on Information and Automation
P42	Harry M. Sneed, Katalin Er- does	2015	Testing big data (Assuring the quality of large databases)	IEEE International Conference on Software Testing
P43	Erik M. Fredericks, Rei- haneh H. Hariri	2017	Extending search-based software testing techniques to big data applications	IEEE International Workshop on Search-Based Software Testing
P44	Raghunath Nambiar, Meikel Poess, Akon Dey, Paul Cao	2014	Introducing TPCx-HS: The First Industry Standard for Benchmarking Big Data Sys- tems	Technology Conference on Perfor- mance Evaluation and Benchmark- ing
P45	5 Jesus Moran, Antonia Bertolino, Claudio de la Riva, Javier Tuya		Automatic Testing of Design Faults in MapReduce Applications	IEEE Transactions on Reliability
P46	Mark D. Syer, Weiyi Shang, Zhenming Jiang	2017	Continuous validation of performance test workloads	Automated Software Engineering
P47	Weixiang Zhang, Wenhong Liu, Bo Wei	2017	Software system testing method based on formal model	IEEE International Conference on Cloud Computing and Big Data Analysis
P48	Xinghan Zhao, Xiangfei Gao	2018	An AI Software Test Method Based on Scene Deductive Approach	IEEE Conference on Software Quality, Reliability and Security Companion
P49	Chaonian Guo, Shaomin Zhu, Tongsen Wang, Hao Wang		FeT: Hybrid Cloud-Based Mobile Bank Application Testing	IEEE Conference on Software Quality, Reliability and Security Companion
P50	Chao Jiang, Song Huang, 20 Zhanwei Hui		Metamorphic Testing of Image Region Growth Programs in Image Processing Ap- plications	IEEE Conference on Software Quality, Reliability and Security Companion
P51	Jing Wang, Dayong Ren	2018	Research on Software Testing Technology Under the Background of Big Data	IEEE Advanced Information Management, Communicates, Electronic and Automation Control Conference

Paper Authors 67		Year	Title	Source	
P52	Khalid Alhamazani, Rajiv Ranjan, Prem Prakash Jayaraman	2014	Real-Time QoS Monitoring for Cloud- Based Big Data Analytics Applications in Mobile Environments	IEEE International Conference on Mobile Data Management	
P53	Tilmann Rabl, Mohammad Sadoghi, HansArno Jacobsen	2012	Solving big data challenges for enterprise application performance management	Proceedings of the VLDB Endow- ment	
P54	Benjamin T.Hazen, ChristopherA.Boone, JeremyD.Ezell, L.AllisonJones-Farmer	2014	Data quality for data science, predictive analytics, and big data in supply chain management: An introduction to the prob- lem and suggestions for research and ap- plications	International Journal of Production Economics	
P55	Hongwei Wang, Guowei Shi	2016	Research on Big Data Real-Time Pub- lic Opinion Monitoring under the Double Cloud Architecture	IEEE Second International Confer- ence on Multimedia Big Data	
P56	Saeed Zareian, Marios Fokaefs, Hamzeh, Xi Zhang	2016	A big data framework for cloud monitoring	International Workshop on BIG Data Software Engineering	
P57	Gabriel Iuhasz, Ioan Dragan	2015	An Overview of Monitoring Tools for Big Data and Cloud Applications	International Symposium on Sym- bolic and Numeric Algorithms for Scientific Computing	
P58	Jinxin Huang, Lin Niu, Jie Zhan	2015	Technical aspects and case study of big data based condition monitoring of power apparatuses	Power and Energy Engineering Conference	
P59	Mauro Andreolini, Michele Colajanni, Marcello Pietri	2015	Adaptive, scalable and reliable monitoring of big data on clouds	Journal of Parallel and Distributed Computing	
P60	Jonatan Enes, Roberto R. Exposito, Juan Tourino	2018	BDWatchdog: Real-time monitoring and profiling of Big Data applications and frameworks	Future Generation Computer Systems	
P61	M. Omair Shafiq, Maryam Fekri, Rami Ibrahim	2017	MapReduce based Classification for Fault Detection in Big Data Applications	IEEE International Conference on Machine Learning and Applica- tions	
P62	Mauro Andreolini, Marcello Pietri, Stefania Tosi	2014	Monitoring Large Cloud-Based Systems	International Conference on Cloud Computing and Services Science	
P63	Mingruo Shi, Ruiping Yuan	2015	MAD: A Monitor System for Big Data Applications	Intelligence Science and Big Data Engineering.	
P64	Holger Eichelberger	2018	Flexible System-Level Monitoring of Het- erogeneous Big Data Streaming Systems	Euromicro Conference on Software Engineering and Advanced Appli- cations	
P65	Dong Dai, Yong Chen, Dries Kimpe, Rob Ross	2015	Provenance-based object storage predic- tion scheme for scientific big data applica- tions	IEEE International Conference on Big Data	
P66	Sandipan Ganguly, Ashish Consul	2016	A Practical Approach to Hard Disk Failure Prediction in Cloud Platforms: Big Data Model for Failure Management in Data- centers	IEEE Second International Confer- ence on Big Data Computing Ser- vice and Applications	
P67	Qiang Guan, Ziming Zhang, Song Fu	2012	Ensemble of Bayesian Predictors and De- cision Trees for Proactive Failure Manage- ment in Cloud Computing Systems	Journal of Communications	
P68	Ke Zhang, Jianwu Xu, Martin Renqiang Min	2017	Automated IT system failure prediction: A deep learning approach	IEEE International Conference on Big Data	

Paper Authors		Year	Title	Source	
P69	Ruchika Malhotra, Laavanye Bahl	2017	Empirical comparison of machine learn- ing algorithms for bug prediction in open source software	International Conference on Big Data Analytics and Computational Intelligence	
P70	Chao Shen, Weiqin Tong, Kim-Kwang Raymond Choo	2017	Performance prediction of parallel com- puting models to analyze cloud-based big data applications	Cluster Computing	
P71	Yiwen Yang, Jun Ai, Fei Wang	2018	Defect Prediction Based on the Character- istics of Multilayer Structure of Software Network	IEEE Conference on Software Quality, Reliability and Security Companion	
P72	Andrea Rosa, Walter Binder	2017	Failure Analysis and Prediction for Big- Data Systems	IEEE Transactions on Services Computing	
P73	Ruchika Malhotra	2014	Comparative analysis of statistical and machine learning methods for predicting faulty modules	Applied Soft Computing Journal	
P74	G. J. Akash, Ojus Thomas Lee, Sd Madhu Kumar	2017	RAPID: A Fast Data Update Protocol in Erasure Coded Storage Systems for Big Data	IEEE/ACM International Sympo- sium on Cluster	
P75	Hsuehyuan Lin, Shengyuan Yang	2019	A cloud-based energy data mining infor- mation agent system based on big data analysis technology	Microelectronics Reliability	
P76	Mahdi Fahmideh, Ghassan Beydoun	2019	Big data analytics architecture designlan application in manufacturing systems	Computers and Industrial Engineer- ing	
P77	Kwok Leung Tsui, Yang Zhao, Dong Wang	2019	Big Data Opportunities: System Health Monitoring and Management	IEEE Access	
P78	T.Ramalingeswara Rao, Pabitra Mitra, Ravindara Bhatt, A.Goswami	2019	The big data system, components, tools, and technologies: a survey	Knowledge and Information Sys- tems	
P79	Maria Teresa Gonzalez Aparicio, Muhammad Younas	2019	Evaluation of ACE properties of traditional SQL and NoSQL big data systems	ACM/SIGAPP Symposium on Applied Computing	
P80	Vlad Andrei Zamfir, Mihai Carabas, Costin Carabas, Nicolae Tapus	2019	Systems Monitoring and Big Data Analy- sis Using the Elasticsearch System	IEEE International Conference on Control Systems and Computer Sci- ence	
P81	Qiufen Xia, Weifa Liang, Albert Y. Zomaya	2019	Collaboration- and Fairness-Aware Big Data Management in Distributed Clouds	IEEE Transactions on Information Forensics and Security	
P82	Dawei Sun, Hongbin Yan, 2 Shang Gao, Xunyun Liu, Rajkumar Buyya		Rethinking elastic online scheduling of big data streaming applications over high- velocity continuous data streams	Journal of Supercomputing	
P83	Marco Barsacchi, Alessio Bechini, Pietro Ducange, Francesco Marcelloni	2019	Optimizing Partition Granularity, Member- ship Function Parameters, and Rule Bases of Fuzzy Classifiers for Big Data by a Multi-objective Evolutionary Approach	Cognitive Computation	