Learning Sparse Classifiers: Continuous and Mixed Integer Optimization Perspectives

Antoine Dedieu* Hussein Hazimeh[†] Rahul Mazumder^{‡§}
Massachusetts Institute of Technology

November 14, 2021

Abstract

We consider a discrete optimization based approach for learning sparse classifiers, where the outcome depends upon a linear combination of a small subset of features. Recent work has shown that mixed integer programming (MIP) can be used to solve (to optimality) ℓ_0 regularized problems at scales much larger than what was conventionally considered possible in the statistics and machine learning communities. Despite their usefulness, MIP-based approaches are significantly slower compared to relatively mature algorithms based on ℓ_1 regularization and relatives. We aim to bridge this computational gap by developing new MIP-based algorithms for ℓ_0 -regularized classification. We propose two classes of scalable algorithms: an exact algorithm that can handle $p \approx 50,000$ features in a few minutes, and approximate algorithms that can address instances with $p \approx 10^6$ in times comparable to fast ℓ_1 -based algorithms. Our exact algorithm is based on the novel idea of integrality generation, which solves the original problem (with p binary variables) via a sequence of mixed integer programs that involve a small number of binary variables. Our approximate algorithms are based on coordinate descent and local combinatorial search. In addition, we present new estimation error bounds for a class of ℓ_0 -regularized estimators. Experiments on real and synthetic data demonstrate that our approach leads to models with considerably improved statistical performance (especially, variable selection) when compared to competing toolkits.

1 Introduction

We consider the problem of sparse linear classification, where the output depends upon a linear combination of a small subset of features. This is a core problem in high-dimensional statistics [24] where the number of features p is comparable to or exceeds the number of samples n. In such settings, sparsity can be useful from a statistical viewpoint and can lead to more interpretable models. We consider the typical binary classification problem with samples $(\mathbf{x}_i, y_i), i = 1, \ldots, n$, features $\mathbf{x}_i \in \mathbb{R}^p$, and outcome $y_i \in \{-1, +1\}$. In the spirit of best-subset selection in linear

^{*}MIT Operations Research Center (now at Vicarious AI), adedieu@mit.edu

[†]MIT Operations Research Center, hazimeh@mit.edu

[‡]MIT Sloan School of Management, Operations Research Center and MIT Center for Statistics, rahulmaz@mit.edu

[§]Author names are listed in alphabetical order.

regression [32], we consider minimizing the empirical loss (i.e., a surrogate for the misclassification error) while penalizing the number of non-zero coefficients:

$$\min_{\boldsymbol{\beta} \in \mathbb{R}^p} \frac{1}{n} \sum_{i=1}^n f\left(\langle \mathbf{x}_i, \boldsymbol{\beta} \rangle, y_i\right) + \lambda_0 \|\boldsymbol{\beta}\|_0, \tag{1}$$

where $f: \mathbb{R} \times \{-1, +1\} \to \mathbb{R}$ is the loss function (e.g., hinge or logistic loss), $\|\beta\|_0$ (i.e., the ℓ_0 -norm of β) equals the number of non-zeros in β , and $\lambda_0 > 0$ is a regularization parameter which controls the sparsity (i.e., number of non-zeros) in β . We ignore the intercept term in the above and throughout the paper to simplify the presentation. Problem (1) poses computational challenges [33]. In this paper, we introduce scalable algorithms for this optimization problem using techniques based on both continuous and discrete optimization (i.e., mixed integer programming).

There is an impressive body of work on obtaining approximate solutions to Problem (1): popular candidates include greedy (aka stepwise) procedures [1], proximal gradient methods [29], among others. The ℓ_1 -penalty [45] is often used as a convex surrogate to the ℓ_0 -norm, leading to a convex optimization problem. Non-convex continuous penalties (e.g., MCP, SCAD) [51] provide better approximations of the ℓ_0 -penalty but lead to non-convex problems, for which gradient-based methods [36] and coordinate descent [13, 31] are often used. These algorithms may not deliver optimal solutions for the associated non-convex problem. Fairly recently, there has been considerable interest in exploring Mixed Integer Program (MIP)-based methods [49, 10, 46, 43] to solve Problem (1) to optimality¹: despite their appeal in delivering near-optimal solutions to (1), they are usually computationally expensive compared to convex relaxations or greedy (heuristic) algorithms [26, 25] — possibly, limiting their use in practice.

The vanilla version of best-subset selection is often perceived as a gold-standard for high-dimensional sparse linear regression, when the signal-to-noise ratio (SNR) is high. However, it suffers from overfitting when the SNR becomes moderately low [19, 30, 25]. To mitigate this, additional continuous regularization needs to be imposed—see for example, [30, 26] for studies in the (linear) regression setting. Thus, we consider an extended family of estimators which combines ℓ_0 and ℓ_q (for $q \in \{1, 2\}$) regularization:

$$\min_{\boldsymbol{\beta} \in \mathbb{R}^p} \quad \frac{1}{n} \sum_{i=1}^n f(\langle \mathbf{x}_i, \boldsymbol{\beta} \rangle, y_i) + \lambda_0 \|\boldsymbol{\beta}\|_0 + \lambda_q \|\boldsymbol{\beta}\|_q^q, \tag{2}$$

where the regularization parameter $\lambda_0 \geq 0$ explicitly controls for the sparsity in $\boldsymbol{\beta}$; and $\lambda_q \geq 0$ controls the amount of continuous shrinkage on the non-zero coefficients of $\boldsymbol{\beta}$ (e.g., the margin for linear SVMs). In other words, $\lambda_0 \|\boldsymbol{\beta}\|_0$ performs selection and $\lambda_q \|\boldsymbol{\beta}\|_q^q$ performs shrinkage; while balancing the data-fidelity term.

A primary focus of our work is to propose new scalable algorithms for solving Problem (2), with certificates of optimality (suitably defined). Problem (2) can be expressed as a MIP—however, it leads to computational challenges for modern commercial MIP solvers (e.g., Gurobi, CPLEX). To this end, we propose a new MIP-based algorithm that we call "integrality generation", which allows for solving instances of Problem (2) with $p \approx 50,000$ (where n is small) to optimality within

¹MIP-based methods create a branch and bound tree that simultaneously leads to feasible solutions and corresponding lower-bounds (aka dual bounds) — therefore delivering optimality certificates for the non-convex optimization problem.

a few minutes. This is well-beyond the capabilities of state-of-the-art MIP solvers, including recent MIP-based approaches (as outlined below). To obtain high-quality solutions for larger problem instances, in times comparable to the fast ℓ_1 -based solvers [20, 13], we propose approximate algorithms based on coordinate descent (CD) [50] and local combinatorial optimization², where the latter leads to higher quality solutions compared to coordinate descent. Our CD and local combinatorial optimization algorithms are publicly available through our fast C++/R toolkit L0Learn 3 .

From a statistical viewpoint, we establish new upper bounds on the estimation error for ℓ_0 -based estimators (2). These error bounds are better than current known bounds for ℓ_1 regularization; and have rates similar to the optimal minimax rates for ℓ_0 -based least squares regression [40].

Related Work and Contributions: There is a vast body of work on developing optimization algorithms and understanding the statistical properties of various sparse estimators [24, 14]. We present a brief overview of work that relates to our paper.

Computation: An impressive body of work has developed fast algorithms for minimizing the empirical risk regularized with convex or non-convex proxies to the ℓ_0 -norm (e.g., [20, 13, 31, 35]). We discuss related work that directly optimize objective functions involving an ℓ_0 norm (in the objective or constraint).

Until recently, global optimization with ℓ_0 -penalization was rarely used beyond p > 30 as popular software packages for subset selection (e.g., leaps, bestglm) cannot handle larger instances. [10] demonstrated that ℓ_0 -regularized regression problems could be solved to near-optimality for $p \approx 10^3$ by leveraging advances in first order methods and capabilities of modern MIP-solvers (e.g., Gurobi). [8, 43] extend the work of [10] to solve ℓ_0 -regularized logistic regression by using an outer-approximation approach that can address problems with p in the order of a few hundred. [9] propose a cutting plane algorithm for ℓ_0 -constrained least squares problem with additional ridge regularization—they can handle problems with $n \approx p$, when the feature correlations are low and/or the amount of ridge regularization is taken to be sufficiently large. [7] adapt [9]'s work to solve classification problems (e.g., logistic and hinge loss)—the approach of [7] works with a fairly high amount of ridge regularization.

A separate line of research investigates algorithms to obtain feasible solutions for ℓ_0 -regularized problems—they do not provide dual bounds like MIP-based algorithms, but can be computationally much faster. These include the popular Iterative Hard Thresholding (IHT) algorithm [12], greedy coordinate descent [2], random coordinate descent [37], and algorithms inspired by the Newton method [48].

[26] present algorithms that offer a bridge between MIP-based global optimization and good feasible solutions for ℓ_0 -regularized problems, by using a combination of CD and local combinatorial optimization. The current paper is similar in spirit, but makes new contributions. We extend the work of [26] (which is tailored to the least squares loss function) to address the more general class of problems (2). Our algorithms can deliver solutions with better statistical performance (e.g., in terms of variable selection and prediction error) compared to the popular fast algorithms for sparse learning (e.g., based on ℓ_1 and MCP-regularizers). Unlike heuristics that simply deliver an upper bound, MIP-based approaches attempt to solve (2) to optimality. They can (i) certify

²These are based on solving MIP problems over restricted search-spaces; and are usually much faster to solve compared to the full problem (2).

³Available on CRAN and at https://github.com/hazimehh/LOLearn

(via dual bounds) the quality of solutions obtained by our CD and local search algorithms; and (ii) improve the solution if it is not optimal. However, as off-the-shelf MIP-solvers do not scale well, we present a new method: the *Integrality Generation Algorithm* (IGA) (see Section 3) that allows us to *solve* (to optimality) the MIP problems for instances that are larger than current methods [10, 8, 9, 7]. The key idea behind our proposed IGA is to solve a (sequence of) relaxations of (2) by allowing only a subset of variables to be binary. On the contrary, a direct MIP-formulation for (2) requires p many binary variables; and can be prohibitively expensive for moderately large values of p.

Statistical Properties: Statistical properties of high-dimensional linear regression have been widely studied [16, 40, 15, 17, 11]. One important statistical performance measure is the ℓ_2 estimation error defined as $\|\boldsymbol{\beta}^* - \hat{\boldsymbol{\beta}}\|_2$, where $\boldsymbol{\beta}^*$ is the k-sparse vector used in generating the true model and $\hat{\beta}$ is an estimator. For regression problems, [16, 40] established a $(k/n)\log(p/k)$ lower bound on the ℓ_2 -estimation error. This optimal minimax rate is known to be achieved by a global minimizer of an ℓ_0 -regularized estimator [15]. It is well known that the Dantzig Selector and Lasso estimators achieve a $(k/n)\log(p)$ error rate [17, 11] under suitable assumptions. Compared to regression, there has been limited work in deriving estimation error bounds for classification tasks. [44] study margin adaptation for ℓ_1 -norm SVM. A sizable amount of work focuses on the analysis of generalization error and risk bounds [21, 47]. [52] study variable selection consistency of a non-convex penalized SVM estimator, using a local linear approximation method with a suitable initialization. Recently, [38] proved a $(k/n)\log(p)$ upper-bound for the ℓ_2 -estimation error of ℓ_1 -regularized support vector machines (SVM); where, k is the number of nonzeros in the estimator that minimizes the population risk. [41] obtained a similar bound for a ℓ_1 -regularized logistic regression estimator for a binary Ising graph model. [39] showed that one can obtain an error rate of $k/n\log(p/k)$ for 1-bit compressed sensing problems. In this paper, we present (to our knowledge) new ℓ_2 -estimation error bounds for a (global) minimizer of Problem (1)—our framework applies for a family of loss functions including the hinge and logistic loss functions.

Our Contributions: We summarize our contributions below:

- We develop fast first order algorithms based on cyclic CD and local combinatorial search to (approximately) solve Problem (2) (see Section 2). We prove a new result which establishes the convergence of cyclic CD under an asymptotic linear rate. We show that combinatorial search leads to solutions of higher quality than IHT and CD-based methods. We discuss how solutions from the ℓ_0 -penalized formulation, i.e., Problem (2), can be used to obtain solutions to the cardinality constrained variant of (2). We open sourced these algorithms through our sparse learning toolkit L0Learn.
- We propose a new algorithm: IGA, for solving Problem (2) to optimality. Our algorithm reduces the time for solving a MIP formulation of Problem (2) from the order of hours to seconds, and it can solve high-dimensional instances with $p \approx 50,000$ and small n. The algorithm is presented in Section 3.
- We establish upper bounds on the squared ℓ_2 -estimation error for a cardinality constrained variant of Problem (2). Our $(k/n) \log(p/k)$ upper bound matches the optimal minimax rate known for regression.
- On a series of high-dimensional synthetic and real datasets (with $p \approx 10^5$), we show that

our proposed algorithms can achieve significantly better statistical performance in terms of prediction (AUC), variable selection accuracy, and support sizes, compared to state-of-theart algorithms (based on ℓ_1 and MCP regularizers). Our proposed CD algorithm can run faster than current popular toolkits [20, 13] for sparse classification.

1.1 Notation and Preliminaries

For convenience, we introduce the following notation:

$$g(\boldsymbol{\beta}) \stackrel{\mathsf{def}}{=} \frac{1}{n} \sum_{i=1}^{n} f\left(\langle \mathbf{x}_i, \boldsymbol{\beta} \rangle, y_i\right) \quad \text{and} \quad G(\boldsymbol{\beta}) \stackrel{\mathsf{def}}{=} g(\boldsymbol{\beta}) + \lambda_1 \|\boldsymbol{\beta}\|_1 + \lambda_2 \|\boldsymbol{\beta}\|_2^2.$$

Thus, Problem (2) can be equivalently written as:

$$\min_{\boldsymbol{\beta} \in \mathbb{R}^p} P(\boldsymbol{\beta}) \stackrel{\text{def}}{=} G(\boldsymbol{\beta}) + \lambda_0 \|\boldsymbol{\beta}\|_0. \tag{3}$$

We denote the set $\{1, 2, ..., p\}$ by [p] and the canonical basis for \mathbb{R}^p by $e_1, ..., e_p$. For $\beta \in \mathbb{R}^p$, we use $\operatorname{Supp}(\beta)$ to denote the support of β , i.e., the indices of its non-zero entries. For $S \subseteq [p]$, $\beta_S \in \mathbb{R}^{|S|}$ denotes the subvector of β with indices in S. Moreover, for a differentiable function $g(\beta)$, we use the notation $\nabla_S g(\beta)$ to refer to the subvector of $\nabla g(\beta)$ restricted to coordinates in S. We let \mathbb{Z} and \mathbb{Z}_+ denote the set of integers and non-negative integers, respectively. A convex function $g(\beta)$ is said to be μ -strongly convex if $\beta \mapsto g(\beta) - \mu \|\beta\|_2^2/2$ is convex. A function $h(\beta)$ is said to be Lipschitz with parameter L if $\|h(\beta) - h(\alpha)\|_2 \le L\|\beta - \alpha\|_2$ for all β , α in the domain of the function.

1.2 Examples of Loss Functions Considered

In Table 1, we give examples of popular classification loss functions that fall within the premise of our algorithmic framework and statistical theory. The column "FO & Local Search" indicates whether these loss functions are amenable to our first order and local search algorithms⁴ (discussed in Section 2). The column "MIP" indicates whether the loss function leads to an optimization problem that can be solved (to optimality) via the MIP methods discussed in Section 3. Finally, the column "Error Bounds" indicates if the statistical error bounds (estimation error) discussed in Section 4 apply to this loss function.

Loss	$f(\hat{v},v)$	FO & Local Search	MIP	Error Bounds
Logistic	$\log(1 + e^{-\hat{v}v})$	✓	✓	✓
Squared Hinge	$\max(0, 1 - \hat{v}v)^2$	✓	✓	X
Hinge	$\max(0, 1 - \hat{v}v)$	√ *	✓	✓

Table 1: Examples of loss functions we consider. "*" denotes that our proposed first order & local search methods apply upon using Nesterov's smoothing [35] on the non-smooth loss function.

⁴That is, these algorithms are guaranteed to converge to a stationary point (or local minimum) for the corresponding optimization problems.

2 First Order and Local Combinatorial Search Algorithms

Here we present fast cyclic CD and local combinatorial search algorithms for obtaining highquality local minima (we make this notion precise later) for Problem (2). Our framework assumes that $g(\beta)$ is differentiable and has a Lipschitz continuous gradient. We first present a brief overview of the key ideas presented in this section, before diving into the technical details.

Due to the non-convexity of (2), the quality of the solution obtained depends upon the algorithm—with local search and MIP-based algorithms leading to solutions of higher quality. The fixed points of these algorithms satisfy certain necessary optimality conditions for (2), leading to different classes of local minima. In terms of solution quality, there is a hierarchy among these classes. We show that for Problem (2), the minima corresponding to the different algorithms satisfy the following hierarchy:

$$MIP Minima \subseteq Local Search Minima \subseteq CD Minima \subseteq IHT Minima.$$
 (4)

The fixed points of the IHT algorithm contain the fixed points of the CD algorithm. As we move to the left in the hierarchy, the fixed points of the algorithms satisfy more strict necessary optimality conditions. At the top of the hierarchy, we have the global minimizers, which can be obtained by solving a MIP formulation of (2).

Our CD and local search algorithms can run in times comparable to the fast ℓ_1 -regularized approaches [20]. They serve as high-quality warm-starts to the MIP-based algorithms and help in reducing their overall run times. The MIP framework of Section 3 can be used to certify the quality of these solutions (via dual bounds) and to improve over sub-optimal solutions available from CD and local search methods.

In Section 2.1, we introduce cyclic CD for Problem (2) and study its convergence properties. Section 2.2 discusses how the solutions of cyclic CD can be improved by local search and presents a fast heuristic for performing local search in high dimensions. In Section 2.3, we discuss how our algorithms can be used to obtain high-quality (feasible) solutions to the *cardinality constrained*⁵ counterpart of (2). Finally, in Section 2.4, we briefly present implementation aspects of our toolkit LOLearn.

2.1 Cyclic Coordinate Descent: Algorithm and Computational Guarantees

We describe a cyclic CD algorithm for Problem (3) and establish its convergence to stationary points of (3). To our knowledge, our convergence analysis is novel.

Why cyclic CD? We briefly discuss our rationale for choosing cyclic CD. Cyclic CD has been shown to be among the fastest algorithms for fitting generalized linear models with convex and non-convex regularization (e.g., ℓ_1 , MCP, and SCAD) [20, 31, 13]. Indeed, it can effectively exploit sparsity and active-set updates, making it suitable for solving high-dimensional problems (e.g., with $p \sim 10^6$ and small n). Algorithms that require evaluation of the full gradient at every iteration (e.g., proximal gradient, stepwise, IHT or greedy CD) have difficulties in scaling with p [35]. Earlier work [37] has proposed random CD for problems similar to (3) (without an ℓ_1 -regularization term in the objective). However, recent studies have shown that cyclic CD can be faster than random CD [3, 22, 26]. Furthermore, for ℓ_0 -regularized regression problems, cyclic

⁵In this version, the complexity measure $\|\beta\|_0$ appears as a constraint and not a penalty as in (2)

CD is empirically seen to obtain solutions of higher quality (e.g., in terms of optimization and statistical performance) [26] compared to randomized CD.

Setup. Our cyclic CD algorithm for (3) applies to problems where $g(\beta)$ is convex, continuously differentiable, and non-negative. Moreover, we will assume that the gradient of $\beta \mapsto g(\beta)$ is coordinate-wise Lipschitz continuous, i.e., for every $i \in [p]$, $\beta \in \mathbb{R}^p$ and $s \in \mathbb{R}$, we have:

$$|\nabla_i g(\beta + e_i s) - \nabla_i g(\beta)| \le L_i |s|, \tag{5}$$

where $L_i > 0$ is the Lipschitz constant for coordinate *i*. This leads to the block Descent Lemma [6], which states that:

$$g(\beta + e_i s) \le g(\beta) + s \nabla_i g(\beta) + \frac{1}{2} L_i s^2. \tag{6}$$

Several popular loss functions for classification fall under the above setup. For example, logistic loss and squared hinge loss satisfy (5) with $L_i = \|\boldsymbol{X}_i\|_2^2/4n$ and $L_i = 2\|\boldsymbol{X}_i\|_2^2/n$, respectively (here, \boldsymbol{X}_i denotes the *i*th column of the data matrix \boldsymbol{X}).

CD Algorithm. Cyclic CD [6] updates one coordinate at a time (with others held fixed) in a cyclical fashion. Given a solution $\beta \in \mathbb{R}^p$, we attempt to find a new solution by changing the ith coordinate of β — i.e., we find α such that $\alpha_j = \beta_j$ for all $j \neq i$ and α_i minimizes the one-dimensional function: $\beta_i \mapsto P(\beta)$. However, for the examples we consider (e.g., logistic and squared hinge losses), there is no closed-form expression for this minimization problem. This makes the algorithm computationally inefficient compared to g being the squared error loss [26]. Using (6), we consider a quadratic upper bound $\tilde{g}(\alpha; \beta)$ for $g(\alpha)$ as follows:

$$g(\boldsymbol{\alpha}) \leq \tilde{g}(\boldsymbol{\alpha}; \boldsymbol{\beta}) \stackrel{\text{def}}{=} g(\boldsymbol{\beta}) + (\alpha_i - \beta_i) \nabla_i g(\boldsymbol{\beta}) + \frac{\hat{L}_i}{2} (\alpha_i - \beta_i)^2, \tag{7}$$

where \hat{L}_i is a constant which satisfies $\hat{L}_i > L_i$. Let us define the function

$$\psi(\boldsymbol{\alpha}) = \sum_{i} \psi_i(\alpha_i) \text{ where } \psi_i(\alpha_i) = \lambda_0 \mathbb{1}(\alpha_i \neq 0) + \lambda_1 |\alpha_i| + \lambda_2 \alpha_i^2.$$

Adding $\psi(\alpha)$ to both sides of equation (7), we get:

$$P(\boldsymbol{\alpha}) \leq \widetilde{P}_{\hat{L}_{\epsilon}}(\boldsymbol{\alpha}; \boldsymbol{\beta}) \stackrel{\text{def}}{=} \widetilde{g}(\boldsymbol{\alpha}; \boldsymbol{\beta}) + \psi(\boldsymbol{\alpha}).$$
 (8)

Following [35], we can approximately minimize $P(\boldsymbol{\alpha})$ w.r.t. α_i (with other coordinates held fixed) by minimizing its upper bound $\widetilde{P}_{\hat{L}_i}(\boldsymbol{\alpha};\boldsymbol{\beta})$ w.r.t. α_i . A solution $\hat{\alpha}_i$ for this one-dimensional optimization problem is given by

$$\hat{\alpha}_i \in \underset{\alpha_i}{\operatorname{argmin}} \ \widetilde{P}_{\hat{L}_i}(\boldsymbol{\alpha}; \boldsymbol{\beta}) = \underset{\alpha_i}{\operatorname{argmin}} \ \frac{\hat{L}_i}{2} \left(\alpha_i - \left(\beta_i - \frac{1}{\hat{L}_i} \nabla_i g(\boldsymbol{\beta}) \right) \right)^2 + \psi_i(\alpha_i). \tag{9}$$

Let $\hat{\alpha}$ be a vector whose *i*th component is $\hat{\alpha}_i$, and $\hat{\alpha}_j = \beta_j$ for all $j \neq i$. Note that $P(\hat{\alpha}) \leq P(\beta)$ — i.e., updating the *i*th coordinate via (9) with all other coefficients held fixed, leads to a decrease in the objective value $P(\beta)$. A solution of (9) can be computed in closed-form; and is given by the thresholding operator $T : \mathbb{R} \to \mathbb{R}$ defined as follows:

$$T(c; \boldsymbol{\lambda}, \hat{L}_i) = \begin{cases} \frac{\hat{L}_i}{\hat{L}_i + 2\lambda_2} \left(|c| - \frac{\lambda_1}{\hat{L}_i} \right) \operatorname{sign}(c) & \text{if } \frac{\hat{L}_i}{\hat{L}_i + 2\lambda_2} \left(|c| - \frac{\lambda_1}{\hat{L}_i} \right) \ge \sqrt{\frac{2\lambda_0}{\hat{L}_i + 2\lambda_2}} \\ 0 & \text{otherwise} \end{cases}$$
(10)

where $c = \beta_i - \nabla_i g(\boldsymbol{\beta})/\hat{L}_i$ and $\boldsymbol{\lambda} = (\lambda_0, \lambda_1, \lambda_2)$. Algorithm 1 below, summarizes our cyclic CD algorithm.

Algorithm 1: Cyclic Coordinate Descent (CD)

- Input: Initialization β^0 and constant $\hat{L}_i > L_i$ for every $i \in [p]$
- Repeat for $l=0,1,2,\ldots$ until convergence:
 - 1. $i \leftarrow 1 + (l \mod p)$ and $\beta_j^{l+1} \leftarrow \beta_j^l$ for all $j \neq i$
 - 2. $\beta_i^{l+1} \leftarrow \operatorname{argmin}_{\beta_i} \widetilde{P}_{\hat{L}_i}(\beta_1^l, \dots, \beta_i, \dots, \beta_p^l; \boldsymbol{\beta}^l)$ using (10) with $c = \beta_i^l \nabla_i g(\boldsymbol{\beta}^l) / \hat{L}_i$

Computational Guarantees. Theorem 1 establishes that Algorithm 1 converges at an (asymptotic) linear rate; and presents a characterization of the corresponding solution. Theorem 1 is established under the following assumption:

Assumption 1 Problem (3) satisfies either one of the following conditions:

- 1. Strong convexity of the continuous regularizer, i.e., $\lambda_2 > 0$.
- 2. Restricted Strong Convexity: For some $u \in [p]$, the function $\beta_S \mapsto g(\beta_S)$ is strongly convex for every $S \subseteq [p]$ such that $|S| \leq u$. Moreover, λ_0 and the initial solution β^0 are chosen such that $P(\beta^0) < u\lambda_0$.

Theorem 1 Let $\{\beta^l\}$ be the sequence of iterates generated by Algorithm 1. Suppose that Assumption 1 holds, then:

- 1. The support of β^l stabilizes in a finite number of iterations, i.e., there exists an integer N and support $S \subset [p]$ such that $Supp(\beta^l) = S$ for all $l \geq N$.
- 2. The sequence $\{\beta^l\}$ converges to a solution β^* with support S, satisfying:

$$\beta_{S}^{*} \in \underset{\beta_{S}}{\operatorname{argmin}} G(\beta_{S})$$

$$|\beta_{i}^{*}| \geq \sqrt{\frac{2\lambda_{0}}{\hat{L}_{i} + 2\lambda_{2}}} \quad \text{for } i \in S$$

$$|\nabla_{i}g(\beta^{*})| - \lambda_{1} \leq \sqrt{2\lambda_{0}(\hat{L}_{i} + 2\lambda_{2})} \quad \text{for } i \in S^{c}.$$

$$(11)$$

3. Let us define $H(\beta_S) \stackrel{\text{def}}{=} g(\beta_S) + \lambda_2 \|\beta_S\|_2^2$. Let σ_S be the strong convexity parameter of $\beta_S \mapsto H(\beta_S)$, and let L_S be the Lipschitz constant of $\beta_S \mapsto \nabla_S H(\beta_S)$. Denote $\hat{L}_{\max} = \max_{i \in S} \hat{L}_i$ and $\hat{L}_{\min} = \min_{i \in S} \hat{L}_i$. Then, there exists an integer N' such that the following holds for all t > N':

$$F(\boldsymbol{\beta}^{(t+1)p}) - F(\boldsymbol{\beta}^*) \le \left(1 - \frac{\sigma_S}{\gamma}\right) \left(F(\boldsymbol{\beta}^{tp}) - F(\boldsymbol{\beta}^*)\right), \tag{12}$$

where $\gamma^{-1} = 2\hat{L}_{\text{max}}(1 + |S|L_S^2\hat{L}_{\text{min}}^{-2}).$

We provide a proof of Theorem 1 in the appendix. The proof is different from that of CD for ℓ_0 regularized regression [26] since we use inexact minimization for every coordinate update, whereas
[26] uses exact minimization. On a high level the proof proceeds as follows. We first prove a
sufficient decrease condition which establishes that the support stabilizes in a finite number of
iterations. Then, we show that under Assumption 1, the objective function is strongly convex
when restricted to the stabilized support, which leads to convergence. To arrive at part (3) of
Theorem 1 (note that this establishes an asymptotic linear rate of convergence of Algorithm 1),
we extend the linear rate of convergence of cyclic CD for smooth strongly convex functions in
[3] to our objective function (note that due to the presence of the ℓ_1 -norm, our objective is not
smooth even after support stabilization).

Stationary points of CD versus IHT: The conditions in (11) describe a fixed point of the cyclic CD algorithm and are necessary optimality conditions for Problem (3). We now show that the stationary conditions (11) are strictly contained within the class of stationary points arising from the IHT algorithm [12, 2, 10]. Recall that IHT can be interpreted as a proximal gradient algorithm, whose updates for Problem (3) are given by:

$$\boldsymbol{\beta}^{l+1} \in \underset{\boldsymbol{\beta}}{\operatorname{argmin}} \left\{ \frac{1}{2\tau} \|\boldsymbol{\beta} - (\boldsymbol{\beta}^l - \tau \nabla g(\boldsymbol{\beta}^l))\|_2^2 + \psi(\boldsymbol{\beta}) \right\}, \tag{13}$$

where $\tau > 0$ is a step size. Let L be the Lipschitz constant of $\beta \mapsto \nabla g(\beta)$, and let \hat{L} be any constant satisfying $\hat{L} > L$. Update (13) is guaranteed to converge to a stationary point if $\tau = 1/\hat{L}$ (e.g., see [26, 29]). Note that $\tilde{\beta}$ is a fixed point for (13) if it satisfies (11) with \hat{L}_i replaced with \hat{L} . The component-wise Lipschitz constant L_i always satisfies $L_i \leq L$. For high-dimensional problems, we may have $L_i \ll L$ (see discussions in [2, 26] for problems where L grows with p but L_i is constant). Hence, the CD optimality conditions in (11) are more restrictive than IHT—justifying a part of the hierarchy mentioned in (4). An important practical consequence of this result is that CD may lead to solutions of higher quality than IHT.

Remark 1 A solution β^* that satisfies the CD or IHT stationarity conditions is a local minimizer in the traditional sense used in non-linear optimization⁶. Thus, we use the terms stationary point and local minimizer interchangeably in our exposition.

2.2 Local Combinatorial Search

We propose a local combinatorial search algorithm to improve the quality of solutions obtained by Algorithm 1. Given a solution from Algorithm 1, the idea is to perform small perturbations to its support in an attempt to improve the objective. This approach has been recently shown to be very effective (e.g., in terms of statistical performance) for ℓ_0 -regularized regression [26], especially under difficult statistical settings (high feature correlations or n is small compared to p). Here, we extend the approach of [26] to general loss functions, discussed in Section 2.1. As we consider a general loss function, performing exact local minimization becomes computationally expensive—we thus resort to an approximate minimization scheme. This makes our approach different from the least squares setting considered in [26].

We perform the following two steps at every iteration t:

⁶That is, given a stationary point β^* , there is a small $\epsilon > 0$ such that any β lying in the set $\|\beta - \beta^*\|_2 \le \epsilon$ will have an objective that is at least as large as the current objective value $P(\beta^*)$.

- 1. Coordinate Descent: We run cyclic CD (Algorithm 1) initialized from the current solution, to obtain a solution β^t with support S.
- 2. Combinatorial Search: We attempt to improve β^t by making a change to its current support S via a *swap* operation. In particular, we search for two subsets of coordinates $S_1 \subset S$ and $S_2 \subset S^c$, each of size at most m, such that removing coordinates S_1 from the support, adding S_2 to the support, and then optimizing over the coefficients in S_2 , improves the current objective value.

To present an optimization formulation for the combinatorial search step (discussed above), we introduce some notation. Let U^S denote a $p \times p$ matrix whose *i*th row is e_i^T if $i \in S$ and zero otherwise. Thus, for any $\beta \in \mathbb{R}^p$, $(U^S\beta)_i = \beta_i$ if $i \in S$ and $(U^S\beta)_i = 0$ if $i \notin S$. The combinatorial search step solves the following optimization problem:

$$\min_{S_1, S_2, \beta} P(\beta^t - U^{S_1}\beta^t + U^{S_2}\beta) \quad \text{s.t.} \quad S_1 \subset S, S_2 \subset S^c, |S_1| \le m, |S_2| \le m, \quad (14)$$

where the optimization variables are the subsets S_1 , S_2 and the coefficients of $\boldsymbol{\beta}$ restricted to S_2 . If there is a feasible solution $\hat{\boldsymbol{\beta}}$ to (14) satisfying $F(\hat{\boldsymbol{\beta}}) < F(\boldsymbol{\beta}^t)$, then we move to $\hat{\boldsymbol{\beta}}$. Otherwise, the current solution $\boldsymbol{\beta}^t$ cannot be improved by swapping coordinates, and the algorithm terminates. We summarize the algorithm below.

Algorithm 2: CD with Local Combinatorial Search

- Input: Initialization $\hat{\boldsymbol{\beta}}^0$ and swap subset size m.
- Repeat for $t = 1, 2, \ldots$:
 - 1. $\boldsymbol{\beta}^t \leftarrow \text{Output of cyclic CD initialized from } \hat{\boldsymbol{\beta}}^{t-1}$. Let $S \leftarrow \text{Supp}(\boldsymbol{\beta}^t)$.
 - 2. Find a feasible solution $\hat{\beta}$ to (14) satisfying $F(\hat{\beta}) < F(\beta^t)$.
 - 3. If Step 2 succeeds, then set $\hat{\boldsymbol{\beta}}^t \leftarrow \hat{\boldsymbol{\beta}}$. Otherwise, if Step 2 fails, **terminate**.

Theorem 2 shows that Algorithm 2 terminates in a finite number of iterations and provides a description of the resulting solution.

Theorem 2 Let $\{\beta^t\}$ be the sequence of iterates generated by Algorithm 2. Then, under Assumption 1, β^t converges in finitely many steps to a solution β^* (say). Let $S = Supp(\beta^*)$. Then, β^* satisfies the stationary conditions in (11) (see Theorem 1). In addition, for every $S_1 \subset S$ and $S_2 \subset S^c$ with $|S_1| \leq m$, $|S_2| \leq m$, the solution β^* satisfies the following condition:

$$P(\boldsymbol{\beta}^*) \le \min_{\boldsymbol{\beta}} P(\boldsymbol{\beta}^* - U^{S_1} \boldsymbol{\beta}^* + U^{S_2} \boldsymbol{\beta}). \tag{15}$$

Algorithm 2 improves solutions obtained from Algorithm 1. This observation along with the discussion in Section 2.1, establishes the hierarchy of local minima in (4). The choice of m in Algorithm 2 controls the quality of the local minima returned—larger values of m will lead to solutions with better objectives. For a sufficiently large value of m, Algorithm 2 will deliver a global minimizer of Problem (3). The computation time of solving Problem (14) increases with m. We have observed empirically that small choices of m (e.g., m = 1) can actually lead to a global

minimizer of Problem (3) even for challenging high-dimensional problems where the features are highly correlated (see the experiments in Section 5).

Problem (14) can be formulated as a MIP—this is discussed in Section 3, where we also present methods to solve it for large problems. The MIP-based framework allows us to (i) obtain good feasible solutions (if they are available) or (ii) certify (via dual bounds) that the current solution cannot be improved by swaps corresponding to size m. Note that due to a restricted search space, solving (14) for small values of m is typically much easier than solving Problem (3) using MIP solvers. A solution β^* obtained from Algorithm 2 has an appealing interpretation: being a fixed point of (15), β^* cannot be improved by locally perturbing its support. This serves as a certificate describing the quality of the current solution β^* .

We present a fast method to obtain a good solution to Problem (14) for the special case of m = 1.

Speeding up Combinatorial Search when m=1: In this case, Problem (14) requires solving:

$$\min_{\beta_j} G(\boldsymbol{\beta}^t - e_i \boldsymbol{\beta}^t + e_j \beta_j) \tag{16}$$

for every pair $S_1 = \{i\}$ and $S_2 = \{j\}$. Performing the full minimization in (16) for every (i, j) can be expensive—so we propose an approximate scheme that is found to work well in our numerical experience.

For (16), we first check if $\beta_j = 0$ leads to an objective value smaller than $P(\beta^t)$. If such a j is available, we declare a success in Step 2 (Algorithm 2). Otherwise, we perform a few proximal gradient updates (by applying the thresholding operator defined in (10) with the choice $\hat{L}_j = L_j$ and $\lambda_0 = 0$) to approximately minimize (16)—this helps us identify if the inclusion of coordinate j leads to a success in Step 2.

The method outlined above requires approximately solving Problem (16) for |S|(p-|S|) many (i,j)-pairs (in the worst case). This cost can be further reduced if we select j from a small subset of coordinates outside the current support S — i.e., $j \in J \subset S^c$ where, |J| . We choose <math>J so that it corresponds to the q largest (absolute) values of the gradient $|\nabla_j g(\beta^t - e_i\beta^t)|$, $j \in S^c$. As explained in Section A.4, this choice of J ensures that we search among coordinates $j \in S^c$ that lead to the maximal decrease in the current objective with one step of a proximal coordinate update initialized from $\beta_j = 0$. We summarize our algorithm below:

Algorithm 3: Fast Heuristic for Local Search when m=1

- Input: Restricted set size $q \in \mathbb{Z}_+$ such that $q \leq p |S|$.
- For every $i \in S$:
 - 1. If $P(\boldsymbol{\beta}^t e_i \boldsymbol{\beta}^t) < P(\boldsymbol{\beta}^t)$ then **terminate** and return $\boldsymbol{\beta}^t e_i \boldsymbol{\beta}^t$.
 - 2. Compute $\nabla_{S^c}g(\boldsymbol{\beta}^t e_i\boldsymbol{\beta}^t)$ and let J be the set of indices of the q components with the largest values of $|\nabla_j g(\boldsymbol{\beta}^t e_i\boldsymbol{\beta}^t)|$ for $j \in S^c$.
 - 3. For every $j \in J$: Solve $\hat{\beta}_j \in \operatorname{argmin}_{\beta_j \in \mathbb{R}} G(\beta^t - e_i \beta^t + e_j \beta_j)$ by iteratively applying the thresholding operator in (10) (with $\hat{L}_i = L_i$ and $\lambda_0 = 0$). If $P(\beta^t - e_i \beta^t + e_j \hat{\beta}_j) < P(\beta^t)$, **terminate** and return $\beta^t - e_i \beta^t + e_j \hat{\beta}_j$.

The cost⁷ of applying the thresholding operator in step 3 of Algorithm 3 is $\mathcal{O}(n)$. For squared error loss, the cost can be improved to $\mathcal{O}(1)$ by reusing precomputed quantities from CD (see [26] for details). Our numerical experience suggests that using the above heuristic with values of $q \approx 0.05 \times p$ typically leads to the same solutions returned by full exhaustive search. Moreover, when some of the features are highly correlated, Algorithm 2 with the heuristic above (or solving (14) exactly) performs better in terms of variable selection and prediction performance compared to state-of-the-art sparse learning algorithms (e.g., see Section 5.2).

2.3 Solutions for the Cardinality Constrained Formulation

Algorithms 1 and 2 deliver good solutions for the ℓ_0 -penalized problem (3). We now discuss how they can be used to obtain solutions to the cardinality constrained version:

$$\min_{\boldsymbol{\beta} \in \mathbb{R}^p} G(\boldsymbol{\beta}) \quad \text{s.t.} \quad \|\boldsymbol{\beta}\|_0 \le k, \tag{17}$$

where k controls the support size of β . While the unconstrained formulation (2) is amenable to fast CD-based algorithms, some support sizes are often skipped as λ_0 is varied. For example, if we decrease λ_0 to λ'_0 , the support size of the new solution can differ by more than one, even if λ'_0 is taken to be arbitrarily close to λ_0 . Formulation (17) on the other hand, can typically return a solution with any desired support size⁸; and may be preferable over the unconstrained formulation in some applications.

Suppose we wish to obtain a solution to Problem (17) for a support size k, that is not available from a sequence of solutions from (3). We propose to apply the IHT algorithm on Problem (17), initialized by a solution from Algorithm 1 or 2. This leads to the following update sequence

$$\beta^{l+1} \leftarrow \underset{\|\boldsymbol{\beta}\|_{0} \leq k}{\operatorname{argmin}} \left\{ \frac{1}{2\tau} \left\| \boldsymbol{\beta} - \left(\boldsymbol{\beta}^{l} - \tau \nabla g(\boldsymbol{\beta}^{l}) \right) \right\|_{2}^{2} + \lambda_{1} \|\boldsymbol{\beta}\|_{1} + \lambda_{2} \|\boldsymbol{\beta}\|_{2}^{2} \right\}, \tag{18}$$

for $l \geq 0$, with initial solution β^0 (available from the ℓ_0 -penalized formulation) and $\tau > 0$ is a step size (e.g., see Theorem 3).

[2] has shown that greedy CD-like algorithms perform better than IHT for a class of problems similar to (17) (without ℓ_1 -regularization). However, it is computationally expensive to apply greedy CD methods to (17) for the problem sizes we study here. Note that as we initialize IHT with a solution from Problem (3), it converges rapidly to a high-quality solution for Problem (17).

Theorem 3, which follows from [30], establishes that IHT is guaranteed to converge, and provides characterization of its fixed points.

Theorem 3 Let $\{\beta^l\}$ be a sequence generated by the IHT algorithm updates (18). Let L be the Lipschitz constant of $\nabla g(\beta)$ and let $\hat{L} > L$. Then, the sequence $\{\beta^l\}$ converges for a step size $\tau = 1/\hat{L}$. Moreover, β^* with support S is a fixed point of (18) iff $\|\beta^*\|_0 \leq k$,

$$\boldsymbol{\beta}_S^* \in \underset{\boldsymbol{\beta}_S}{\operatorname{argmin}} \ G(\boldsymbol{\beta}_S) \quad \ and \quad \ |\nabla_i g(\boldsymbol{\beta}^*)| \leq \delta_{(k)} \quad \ for \ i \in S^c,$$

where, $\delta_j = |\hat{L}\beta_j^* - \nabla_j g(\boldsymbol{\beta}^*)|$ for $j \in [p]$ and $\delta_{(k)}$ is the kth largest value of $\{\delta_j\}_{1}^{p}$.

⁷Assuming the the derivative of f(.,v) can be computed in $\mathcal{O}(1)$, which is the case for common loss functions. ⁸Exceptions can happen if for a subset $T \subset [p]$ of size k, the minimum of $\beta_T \mapsto G(\beta_T)$ has some coordinates in β_T exactly set to zero — however, with noisy data and as long as k is sufficiently small compared to n, p this is unlikely to happen.

Lemma 1 shows that if a solution obtained by Algorithm 1 or 2 has a support size k, then it is a fixed point for the IHT update (18).

Lemma 1 Let $\gamma > 1$ be a constant and β^* with support size k be a solution for Problem (3) obtained by using Algorithm 1 or 2 with $\hat{L}_i = \gamma L_i$. Set $\hat{L} = \gamma L$ and $\tau = 1/\hat{L}$ in (18). Then, β^* is a fixed point of the update (18).

The converse of Lemma 1 is not true—i.e., a fixed point of update (18) may not be a fixed point⁹ for Algorithm 1 or 2 (see our earlier discussion around the hierarchy (4)). Thus, we can expect the solutions returned by Algorithm 1 or 2 to be of higher quality than those returned by IHT. The following summarizes our procedure to obtain a path of solutions for Problem (17) (while assuming (λ_1, λ_2) are fixed):

- 1. Run Algorithm 1 or 2 for a sequence of λ_0 values to obtain a regularization path.
- 2. To obtain a solution to Problem (17) with a support size (say k) that is not available in Step 1, we run the IHT updates (18). The IHT updates are initialized with a solution from Step 1 having a support-size smaller than k.

As the above procedure uses high-quality solutions obtained by Algorithm 1 or 2 as advanced initializations for IHT, we obtain significant performance benefits as compared to using IHT alone for generating the regularization path. Also, note that if a support size k is available from Step 1, then there is no need to run IHT (see Lemma 1).

2.4 L0Learn: A Fast Toolkit for ℓ_0 -regularized Learning

We implemented the algorithms discussed above in LoLearn: a fast sparse learning toolkit written in C++ along with an R interface. We currently support logistic and squared-hinge loss functions¹⁰, but the toolkit is extensible and we intend to incorporate additional loss functions in the future. Following [26, 20], we used several computational tricks to speed up the algorithms and improve the solution quality—they include: warm starts, active sets, correlation screening, a (partially) greedy cyclic order, and efficient methods for updating the gradients by exploiting sparsity. Note that Problem (3) can lead to the same solution if two values of λ_0 are close to one another. To avoid this issue, we dynamically select a sequence of λ_0 -values—this is an extension of an idea appearing in [26] for the least squares loss function.

3 Mixed Integer Programming Algorithms

We present MIP formulations and a new scalable algorithm: IGA, for solving Problem (3) to optimality. Compared to off-the-shelf MIP solvers (e.g., the commercial solver Gurobi), IGA leads to certifiably optimal solutions in significantly reduced computation times. IGA also applies to the local search problem of Section 2.2. We remind the reader that while Algorithm 1 (and Algorithm 2 for small values of m) leads to good feasible solutions quite fast, it does not deliver certificates of optimality (via dual bounds). The MIP framework can be used to certify the quality of solutions obtained by Algorithms 1 or 2 and potentially improve upon them.

⁹Assuming that we obtain the same support sizes for both the constrained and unconstrained formulations.

¹⁰This builds upon our earlier functionality for least squares loss [26].

3.1 MIP Formulations

Problem (3) admits the following MIP formulation:

$$\min_{\boldsymbol{\beta}, \mathbf{z}} \quad G(\boldsymbol{\beta}) + \lambda_0 \sum_{i=1}^{p} z_i \quad \text{s.t.} \quad |\beta_i| \le \mathcal{M} z_i, \ z_i \in \{0, 1\}, \ i \in [p]$$
 (19)

where \mathcal{M} is a constant chosen large enough so that some optimal solution β^* to (2) satisfies $\|\beta^*\|_{\infty} \leq \mathcal{M}$. Algorithms 1 and 2 can be used to obtain good estimates of \mathcal{M} —see [10, 30] for possible alternatives on choosing \mathcal{M} . In (19), the binary variable z_i controls whether β_i is set to zero or not. If $z_i = 0$ then $\beta_i = 0$, while if $z_i = 1$ then $\beta_i \in [-\mathcal{M}, \mathcal{M}]$ is allowed to be free. For the hinge loss with q = 1, the problem is a Mixed Integer Linear Program (MILP). For q = 2 and the hinge loss function, (19) becomes a Mixed Integer Quadratic Program (MIQP). Similarly, the squared hinge loss leads to a MIQP (for both $q \in \{1, 2\}$). MILPs and MIQPs can be solved by state-of-the-art MIP solvers (e.g., Gurobi and CPLEX) for small-to-moderate sized instances. For other non-linear convex loss functions such as logistic loss, two approaches are possible: (i) non-linear branch and bound (e.g., see [5]) or (ii) outer-approximation¹¹ in which a sequence of MILPs are iteratively solved until convergence (see [7, 9, 43])—we refer the reader to [28] for a review of related approaches.

The local combinatorial search problem in (14) can be cast as a variant of (19) with additional constraints; and is given by the following MIP:

$$\min_{\boldsymbol{\beta}, \mathbf{z}, \boldsymbol{\theta}} \quad G(\boldsymbol{\theta}) + \lambda_0 \sum_{i=1}^{p} z_i \tag{20a}$$

s.t.
$$\boldsymbol{\theta} = \boldsymbol{\beta}^t - \sum_{i \in S} e_i \beta_i^t (1 - z_i) + \sum_{i \in S^c} e_i \beta_i$$
 (20b)

$$|\beta_i| \le \mathcal{M}z_i, \quad i \in S^c \tag{20c}$$

$$\sum_{i \in S} z_i \ge |S| - m \tag{20d}$$

$$\sum_{i \in S^c} z_i \le m \tag{20e}$$

$$z_i \in \{0, 1\}, \quad i \in [p]$$
 (20f)

where $S = \operatorname{Supp}(\beta^t)$. The binary variables $z_i, i \in [p]$ perform the role of selecting the subsets $S_1 \subset S$ and $S_2 \subset S^c$ (described in (14)). Particularly, for $i \in S$, $z_i = 0$ means that $i \in S_1$ —i.e., variable i should be removed from the current support. Similarly, for $i \in S^c$, $z_i = 1$ means that $i \in S_2$ —i.e., variable j should be added to the support in (20). Constraints (20d) and (20e) enforce $|S_1| \leq m$ and $|S_2| \leq m$, respectively. The constraint in (20b) forces the variable θ to be equal to $\beta^t - U^{S_1}\beta^t + U^{S_2}\beta$.

Note that (20) has a smaller search space compared to the full formulation in (19) – there are additional constraints in (20d) and (20e), and the number of free continuous variables is $|S^c|$ (as opposed to p in (19)). This reduced search space usually leads to significant reductions in the runtime compared to solving Problem (19).

¹¹In this method, one obtains a convex piece-wise linear lower bound to a non-linear convex problem — in other words, this leads to a polyhedral outer approximation (aka outer approximation) to the epigraph of the non-linear convex function.

3.2 Scaling up the MIP via the Integrality Generation Algorithm (IGA)

State-of-the-art MIP solvers and outer-approximation based MILP approaches [7, 43] often have long run times when solving high-dimensional problems with large p and small n (e.g., p = 50,000 and n = 1000). Our newly proposed algorithm: IGA can solve (19) to global optimality for these high-dimensional instances. IGA solves a sequence of MIP-based relaxations of Problem (19); and exits upon obtaining a global optimality certificate for (19). The aforementioned MIP subproblems are obtained by relaxing a subset of the binary variables z_i to lie within [0,1], while the remaining variables are retained as binary. Upon solving the relaxed problem and examining the integrality of the continuous z_i 's, we create another (tighter) relaxation by allowing more variables to be binary — we continue in this fashion till convergence. The algorithm is formally described below.

The first step in our algorithm is to obtain a good upper bound for Problem (19) — this can be obtained by Algorithms 1 or 2. Let \mathcal{I} denote the corresponding support of this solution. We then consider a relaxation of Problem (19) by allowing the binary variables in \mathcal{I}^c to be continuous:

$$\min_{\boldsymbol{\beta}, \mathbf{z}} \quad G(\boldsymbol{\beta}) + \lambda_0 \sum_{i=1}^{p} z_i \tag{21a}$$

s.t.
$$|\beta_i| \le \mathcal{M}z_i, \quad i \in [p]$$
 (21b)

$$z_i \in [0, 1], \quad i \in \mathcal{I}^c \tag{21c}$$

$$z_i \in \{0, 1\}, \quad i \in \mathcal{I}. \tag{21d}$$

The relaxation (21) is a MIP (and thus not convex). The optimal objective of Problem (21) is a lower bound 12 to Problem (19). In formulation (21), we place integrality constraints on $z_i, i \in \mathcal{I}$ —all remaining variables $z_i, i \in \mathcal{I}^c$ are continuous. Let $\boldsymbol{\beta}^u, \mathbf{z}^u$ be the solution obtained from the uth iteration of the algorithm, then in iteration (u+1), we set $\mathcal{I} \leftarrow \mathcal{I} \cup \{i \mid z_i^u \neq 0\}$ and solve Problem (21) (with warm-starting enabled). If at some iteration u, the vector \mathbf{z}^u is integral, then solution $\boldsymbol{\beta}^u, \mathbf{z}^u$ must be optimal for Problem (19) and the algorithm terminates. We note that along the iterations, we obtain tighter lower bounds on the optimal objective of Problem (19). Depending upon the available computational budget, we can decide to terminate the algorithm at an early stage with a corresponding dual certificate. The algorithm is summarized below:

Algorithm 4: Integrality Generation Algorithm (IGA)

- Initialize \mathcal{I} to the support of a solution obtained by Algorithm 1 or 2.
- For $u = 1, 2, \ldots$ perform the following steps till convergence:
 - 1. Solve the relaxed MIP (21) to obtain a solution β^u , \mathbf{z}^u .
 - 2. Update $\mathcal{I} \leftarrow \mathcal{I} \cup \{i \mid z_i^u \neq 0\}$.

As we demonstrate in Section 5, Algorithm 4 can lead to significant speed-ups: it reduces the time to solve sparse classification problems from the order of *hours* to *seconds*. This allows us to solve problems with $p \approx 50,000$ and $n \approx 1000$ within reasonable computation times — these

 $^{^{12}}$ As problem (21) provides a valid lower bound to (19), our approach is different from the popular reweighted ℓ_1 minimization method [18] commonly used to obtain good feasible solutions for non-convex penalized problems.

instances are much larger than what has been reported in the literature prior to this work (see for e.g., [9, 43]). A main reason behind the success of Algorithm 4 is that Problem (21) leads to a solution \mathbf{z} with very few non-zero coordinates—hence, a small number of indices are added to \mathcal{I} in step 2 of the algorithm. Since \mathcal{I} is typically small, (21) can be usually solved significantly faster than the full MIP in (19)—the branch-and-bound algorithm has a smaller number of variables to branch on. Lemma 2 provides some intuition on why the solutions of (21) are sparse.

Lemma 2 Problem (21) can be equivalently written as:

$$\min_{\boldsymbol{\beta}, \mathbf{z}_{\mathcal{I}}} G(\boldsymbol{\beta}) + \frac{\lambda_0}{\mathcal{M}} \sum_{i \in \mathcal{I}^c} |\beta_i| + \lambda_0 \sum_{i \in \mathcal{I}} z_i$$
 (22a)

s.t.
$$|\beta_i| \le \mathcal{M}z_i, \quad i \in \mathcal{I}$$
 (22b)

$$|\beta_i| \le \mathcal{M}, \quad i \in \mathcal{I}^c$$
 (22c)

$$z_i \in \{0, 1\}, \quad i \in \mathcal{I}. \tag{22d}$$

In (22), the ℓ_1 -regularization term $\sum_{i \in \mathcal{I}^c} |\beta_i|$ leads to sparse solutions, i.e., many of the components $\beta_i, i \in \mathcal{I}^c$ are set to zero. Consequently, the corresponding z_i 's in (21) are all zero at an optimal solution. The sparsity level is controlled by the regularization parameter λ_0/\mathcal{M} – larger values will lead to more z_i 's being set to zero in (21). Thus, we expect Algorithm 4 to work well when λ_0 is set to a sufficiently large value (to obtain sufficiently sparse solutions). Note that Problem (22) is different from the Lasso as it involves additional integrality constraints.

Optimality Gap and Early Termination: Each iteration of Algorithm 4 provides us with an improved lower bound to Problem (19). This lower bound, along with a good feasible solution (e.g., obtained from Algorithm 1 or 2), leads to an optimality gap¹³ (or certificate). Hence, an early termination of Algorithm 4 leads to a solution with a certificate of optimality.

Choice of \mathcal{I} : The performance of Algorithm 4 depends on the initial set \mathcal{I} . If the initial \mathcal{I} is close to the support of an optimal solution to (19), then our numerical experience suggests that Algorithm 4 can terminate within a few iterations. Moreover, our experiments (see Section 5.2) suggest that Algorithm 2 can obtain an optimal or a near-optimal solution to Problem (19) quickly—leading to a high-quality initialization for \mathcal{I} .

In practice, if at iteration u of Algorithm 4, the set $\{i \mid z_i^u \neq 0\}$ is large, then we add only a small subset of it to \mathcal{I} (in our implementation, we choose the 10 largest fractional z_i 's). Alternatively, while expanding \mathcal{I} , we can use a larger cutoff for the fractional z_i 's, i.e., we can take the indices $\{i \mid z_i^u \geq \tau\}$ for some value of $\tau \in (0,1)$. This usually helps in maintaining a small size of \mathcal{I} which allows for solving the MIP subproblem (21) relatively quickly.

IGA for local combinatorial search: While the discussion above was centered around the full MIP (19)—the IGA framework (and in particular, Algorithm 4) readily extends to the local combinatorial search problem in (20).

4 Statistical Properties: Error Bounds

We derive non-asymptotic upper bounds on the coefficient estimation error for a family of ℓ_0 constrained classification estimators (this includes the loss functions discussed in Section 1.2,

¹³Given an upper bound UB and a lower bound LB, the gap is defined by (UB - LB)/LB.

among others). For our analysis, we assume that: $(\mathbf{x}_i, y_i), i \in [n]$ are iid draws from an unknown distribution \mathbb{P} . Using the notation of Section 2, we consider a loss function f and define its population risk $\mathcal{L}(\boldsymbol{\beta}) = \mathbb{E}(f(\langle \mathbf{x}, \boldsymbol{\beta} \rangle; y))$, where the expectation is w.r.t. the (population) distribution \mathbb{P} . We let $\boldsymbol{\beta}^*$ denote a minimizer of the risk:

$$\boldsymbol{\beta}^* \in \underset{\boldsymbol{\beta} \in \mathbb{R}^p}{\operatorname{argmin}} \ \mathcal{L}(\boldsymbol{\beta}) := \mathbb{E}\left(f\left(\langle \mathbf{x}, \boldsymbol{\beta} \rangle; y\right)\right).$$
 (23)

In the rest of this section, we let $k = \|\boldsymbol{\beta}^*\|_0$ and $R = \|\boldsymbol{\beta}^*\|_2$ — i.e., the number of non-zeros and the euclidean norm (respectively) of $\boldsymbol{\beta}^*$. We assume $R \geq 1$. To estimate $\boldsymbol{\beta}^*$, we consider the following estimator¹⁴

$$\hat{\boldsymbol{\beta}} \in \underset{\|\boldsymbol{\beta}\|_{0} < k, \|\boldsymbol{\beta}\|_{2} < 2R}{\operatorname{argmin}} \frac{1}{n} \sum_{i=1}^{n} f\left(\langle \mathbf{x}_{i}, \boldsymbol{\beta} \rangle; y_{i}\right), \tag{24}$$

which minimizes the empirical loss with a constraint on the number of non-zeros in β and a bound on the ℓ_2 -norm of β . The ℓ_2 -norm constraint in (24) makes β^* feasible for Problem (24); and ensures that $\hat{\beta}$ lies in a bounded set (which is useful for the technical analysis).

Section 4.1 presents assumptions needed for our analysis. In Section 4.2, we establish a high probability upper bound on $\|\hat{\boldsymbol{\beta}} - \boldsymbol{\beta}^*\|_2^2$. The bound depends upon n, p, k, R, and is derived under assumptions similar to those in the literature, e.g., [38], [41] and [4]—different from earlier work, our estimator is based on ℓ_0 -minimization.

4.1 Assumptions

We first present some assumptions needed for establishing the error bounds.

Loss function. We list our basic assumptions on the loss function.

Assumption 2 The function $t \mapsto f(t;y)$ is non-negative, convex, and Lipschitz continuous with constant L, that is $|f(t_1;y) - f(t_2;y)| \le L|t_1 - t_2|$, $\forall t_1, t_2$.

We let $\partial f(t;y)$ denote a subgradient of $t \mapsto f(t;y)$ —i.e., $f(t_2;y) - f(t_1;y) \ge \partial f(t_1;y)(t_2 - t_1)$, $\forall t_1, t_2$. Note that the hinge loss satisfies Assumption 2 with L = 1; and has a subgradient given by $\partial f(t;y) = \mathbf{1} (1 - yt \ge 0) y$. The logistic loss function satisfies Assumption 2 with L = 1; and its subgradient coincides with the gradient.

Differentiability of the population risk. The following assumption is on the uniqueness of β^* and differentiability of the population risk \mathcal{L} .

Assumption 3 Problem (23) has a unique minimizer. The population risk $\mathcal{L}(\beta)$ is twice differentiable, with gradient $\nabla \mathcal{L}(\beta)$ and Hessian $\nabla^2 \mathcal{L}(\beta)$. In addition, the following holds:

$$\nabla \mathcal{L}(\boldsymbol{\beta}) = \mathbb{E}\left(\partial f\left(\langle \mathbf{x}, \boldsymbol{\beta} \rangle; y\right) \mathbf{x}\right). \tag{25}$$

Assumption 3 holds in a straightforward fashion when f is the logistic loss function. When f is the hinge loss, [27] present (minor) conditions under which Assumption 3 holds true.

¹⁴We drop the dependence of $\hat{\boldsymbol{\beta}}$ on R,k for notational convenience.

Restricted eigenvalue conditions. Assumption 4 is a restricted eigenvalue condition similar to that used in regression problems [11]. For an integer $\ell > 0$, we assume that the quadratic forms associated with the Hessian matrix $\nabla^2 \mathcal{L}(\boldsymbol{\beta}^*)$ and the covariance matrix $n^{-1}\mathbf{X}^T\mathbf{X}$ are respectively lower-bounded and upper-bounded on the set of 2ℓ -sparse vectors.

Assumption 4 Let $\ell > 0$ be an integer. Assumption $4(\ell)$ is said to hold if there exists constants $\kappa(\ell), \lambda(\ell) > 0$ such that almost surely the following holds:

$$\kappa(\ell) \leq \inf_{\mathbf{z} \neq 0, \|\mathbf{z}\|_0 \leq 2\ell} \left\{ \frac{\mathbf{z}^T \nabla^2 \mathcal{L}(\boldsymbol{\beta}^*) \mathbf{z}}{\|\mathbf{z}\|_2^2} \right\} \qquad and \qquad \lambda(\ell) \geq \sup_{\mathbf{z} \neq 0, \|\mathbf{z}\|_0 \leq 2\ell} \left\{ \frac{\|\mathbf{X}\mathbf{z}\|_2^2}{n\|\mathbf{z}\|_2^2} \right\}.$$

In the rest of this section, we consider Assumption 4 with $\ell=k$. Assumption (A4) in [38] for linear SVM is similar to our Assumption 4. For logistic regression, related assumptions appear in the literature, e.g., Assumptions A1 and A2 in [41] (in the form of a dependency and an incoherence condition on the population Fisher information matrix).

Growth condition. As β^* minimizes the population risk, we have $\nabla \mathcal{L}(\beta^*) = 0$. In particular, when Assumption 4(k) is satisfied, the population risk is lower-bounded by a quadratic function in a neighborhood of β^* . By continuity, we let r(k) denote the maximal radius for which the following lower bound holds:

$$r(k) = \max \left\{ r > 0 \mid \mathcal{L}(\boldsymbol{\beta}^* + \mathbf{z}) \ge \mathcal{L}(\boldsymbol{\beta}^*) + \frac{1}{4}\kappa(k) \|\mathbf{z}\|_2^2 \quad \forall \mathbf{z} \quad \text{s.t.} \quad \|\mathbf{z}\|_0 \le 2k, \|\mathbf{z}\|_2 \le r \right\}. \quad (26)$$

Note that a similar definition appears in the proof of Lemma 3.7 in [4]. Below we make an assumption on the growth condition.

Assumption 5 Let $\delta \in (0, 1/2)$. We say that Assumption $5(\delta)$ holds if the parameters n, p, k, R satisfy:

$$\frac{24L}{\kappa(k)}\sqrt{\frac{\lambda(k)}{n}\left(k\log\left(Rp/k\right) + \log\left(1/\delta\right)\right)} \le r(k),$$

and the following holds: $(k/n)\log(p/k) \le 1$ and $7ne \le 3L\sqrt{\lambda(k)}p\log(p/k)$.

Assumption 5 is similar to Equation (17) in [41] for logistic regression. [4] also makes use of a growth condition for their analysis. We now proceed to derive an upper bound on the error in coefficient estimation.

4.2 Main Result

We first show (in Theorem 4) that the loss function f satisfies a form of restricted strong convexity [34] around β^* , a minimizer of (23).

Theorem 4 Let $h = \hat{\beta} - \beta^*$, $\delta \in (0, 1/2)$, and $\tau = 6L\sqrt{\frac{\lambda(k)}{n}} \left(k \log (Rp/k) + \log (1/\delta)\right)$. If Assumptions 2, 3, 4(k) and $5(\delta)$ are satisfied, then with probability at least $1 - \delta$ it holds:

$$\frac{1}{n} \sum_{i=1}^{n} f\left(\langle \mathbf{x}_{i}, \boldsymbol{\beta}^{*} + \mathbf{h} \rangle; y_{i}\right) - \frac{1}{n} \sum_{i=1}^{n} f\left(\langle \mathbf{x}_{i}, \boldsymbol{\beta}^{*} \rangle; y_{i}\right) \\
\geq \frac{1}{4} \kappa(k) \left\{ \|\mathbf{h}\|_{2}^{2} \wedge r(k) \|\mathbf{h}\|_{2} \right\} - \tau \|\mathbf{h}\|_{2} \vee \tau^{2}. \tag{27}$$

Theorem 4 is used to derive the error bound presented in Theorem 5, which is the main result in this section.

Theorem 5 Let $\delta \in (0, 1/2)$ and assume that Assumptions 2, 3, 4(k) and $5(\delta)$ hold. Then the estimator $\hat{\beta}$ defined as a solution of Problem (24) satisfies with probability at least $1 - \delta$:

$$\|\hat{\boldsymbol{\beta}} - \boldsymbol{\beta}^*\|_2^2 \lesssim L^2 \lambda(k) \tilde{\kappa}^2 \left(\frac{k \log(Rp/k)}{n} + \frac{\log(1/\delta)}{n} \right)$$
 (28)

where, $\widetilde{\kappa} = \max\{1/\kappa(k), 1\}.$

In (28), the symbol " \lesssim " stands for " \leq " up to a universal constant. The proof of Theorem 5 is presented in Appendix A.7. The rate appearing in Theorem 5, of the order of $k/n\log(p/k)$, is the best known rate for a (sparse) classifier; and this coincides with the optimal scaling in the case of regression. In comparison, [38] and [41] derived a bound scaling as $k/n\log(p)$ for ℓ_1 -regularized SVM (with hinge loss) and logistic regression, respectively. Note that the bound in Theorem 5 holds for $\delta > 0$ sufficient small. Consequently, by integration, we obtain the following result in expectation.

Corollary 1 Suppose Assumptions 2, 3, 4(k) hold true and Assumption $5(\delta)$ is true for δ small enough, then:

$$\mathbb{E}\|\hat{\boldsymbol{\beta}} - \boldsymbol{\beta}^*\|_2^2 \lesssim L^2 \lambda(k) \tilde{\kappa}^2 \frac{k \log(Rp/k)}{n},$$

where $\widetilde{\kappa}$ is defined in Theorem 5.

5 Experiments

In this section, we compare the statistical and computational performance of our proposed algorithms versus the state-of-the-art, on both synthetic and real datasets.

5.1 Experimental Setup

Data Generation. For the synthetic datasets, we generate a multivariate Gaussian data matrix $\mathbf{X}_{n\times p} \sim \text{MVN}(\mathbf{0}, \mathbf{\Sigma})$ and a sparse vector of coefficients $\boldsymbol{\beta}^{\dagger}$ with k^{\dagger} non-zero entries, such that $\boldsymbol{\beta}_i^{\dagger} = 1$ for k^{\dagger} equi-spaced indices $i \in [p]$. Every coordinate y_i of the outcome vector $\mathbf{y} \in \{-1, 1\}^n$ is then sampled independently from a Bernoulli distribution with success probability: $P(y_i = 1|\mathbf{x}_i) = (1 + \exp(-s\langle \boldsymbol{\beta}^{\dagger}, \mathbf{x}_i \rangle))^{-1}$, where \mathbf{x}_i denotes the *i*th row of \mathbf{X} , and s is a parameter that controls the signal-to-noise ratio. Specifically, smaller values of s increase the variance in the response s, and when $s \to \infty$ the generated data becomes linearly separable.

Algorithms and Tuning. We compare our proposal with ℓ_1 -regularized logistic regression (glmnet package) and MCP-regularized logistic regression (ncvreg package). Tuning is done on a separate validation set under the fixed design setting. The chosen tuning parameters minimize the loss function on the validation set (e.g., for regularized logistic regression, we minimize the unregularized negative log-likelihood).

We use ℓ_0 - ℓ_q as a shorthand to denote the penalty $\lambda_0 \|\boldsymbol{\beta}\|_0 + \lambda_q \|\boldsymbol{\beta}\|_q^q$ for $q \in \{1, 2\}$. For all penalties that involve 2 tuning parameters—i.e., ℓ_0 - ℓ_q (for $q \in \{1, 2\}$) and MCP, we sweep the parameters over a two-dimensional grid. For ℓ_0 - ℓ_1 , the λ_0 values are chosen as described in Section 2.4, and

we choose a sequence of λ_1 -values in [a,b] where, a corresponds to a zero solution and $b=10^{-4}a$. Similarly, for ℓ_0 - ℓ_2 , we sweep λ_2 between 10^{-4} and 100 for the experiment in Section 5.2; and between 10^{-8} and 10^{-4} for that in Section 5.3. For MCP, the sequence of λ values is set to the default values selected by ncvreg, and we vary the second parameter γ between 1.5 and 25. For the ℓ_1 -penalty, the grid of 100 λ values is set to the default sequence chosen by glmnet.

Performance Measures. We use the following measures to evaluate the performance of an estimator $\hat{\beta}$:

- AUC: The area under the curve of the ROC plot.
- Recovery F1 Score: This is the F1 score for support recovery, i.e., it is the harmonic mean of precision and recall: F1 Score = 2PR/(P+R), where P is the precision given by $|\operatorname{Supp}(\hat{\boldsymbol{\beta}}) \cap \operatorname{Supp}(\boldsymbol{\beta}^{\dagger})|/|\operatorname{Supp}(\hat{\boldsymbol{\beta}})|$, and R is the recall given by $|\operatorname{Supp}(\hat{\boldsymbol{\beta}}) \cap \operatorname{Supp}(\boldsymbol{\beta}^{\dagger})|/|\operatorname{Supp}(\boldsymbol{\beta}^{\dagger})|$. An F1 Score of 1 implies full support recovery; and a value of zero implies that the supports of the true and estimated coefficients have no overlap.
- Support Size: The number of non-zeros in $\hat{\beta}$.
- False Positives: This is equal to $|\operatorname{Supp}(\hat{\beta}) \setminus \operatorname{Supp}(\beta^{\dagger})|$.

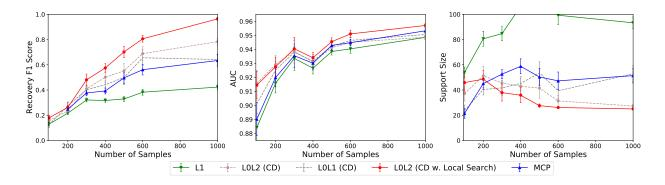


Figure 1: Performance for varying $n \in [100, 10^3]$ and $\Sigma_{ij} = 0.9^{|i-j|}, p = 1000, k^{\dagger} = 25, s = 1$. In this high correlation setting, our proposed algorithm (using local search) for the ℓ_0 - ℓ_2 penalized estimator—denoted as L0L2 (CD w. Local Search) in the figure—seems to significantly outperform state-of-the-art estimators (e.g., MCP and ℓ_1 regularized estimators) in terms of both variable selection and prediction. Local search with CD shows benefits compared to its variants that do not employ local search (denoted as L0L1(CD) and L0L2(CD) in the figure).

5.2 Performance for varying sample sizes

In this experiment, we fix p and vary the number of samples n to study its effect on the performance of the different algorithms and penalties. We hypothesize that when the statistical setting is difficult (e.g., features are highly correlated and/or n is small), good optimization schemes for ℓ_0 -regularized problems lead to estimators that can significantly outperform estimators obtained from convex regularizers and common (heuristic) algorithms for non-convex regularizers. To demonstrate our hypothesis, we perform experiments on the following datasets:

- High Correlation: $\Sigma_{ij} = 0.9^{|i-j|}, p = 1000, k^{\dagger} = 25, s = 1$
- Medium Correlation: $\Sigma_{ij} = 0.5^{|i-j|}, p = 1000, k^{\dagger} = 25, s = 1$

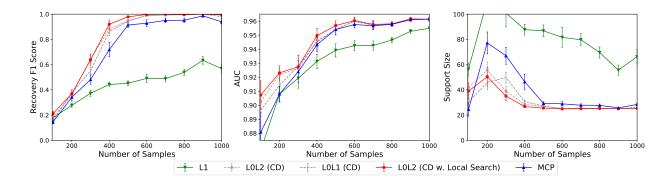


Figure 2: Performance for varying n and $\Sigma_{ij} = 0.5^{|i-j|}, p = 1000, k^{\dagger} = 25, s = 1$. In contrast to Figure 1, this is a medium correlation setting. Once again Algorithm 2 (CD with local search) for the ℓ_0 - ℓ_2 penalty seems to perform the best. In this example however, local search does not seem to offer much improvement over pure CD (i.e., Algorithm 1) — their statistical performance is similar.

For each of the above settings, we use the logistic loss function and consider ten replications. We report the averaged results for the high correlation setting in Figure 1 and for the medium correlation setting in Figure 2. Figure 1 shows that in the high correlation setting, Algorithm 2 (with m=1) for the ℓ_0 - ℓ_2 penalty—denoted by L0L2 (CD w. Local Search) in the figure—achieves the best support recovery and AUC for all n. We note that in this example, the best F1 score falls below 0.8 for n smaller than 600—suggesting that none of the algorithms can do full support recovery. For larger values of n, the difference between Algorithm 2 and others become more pronounced in terms of F1 score—suggesting an important edge in terms of variable selection performance. Moreover, L0L2 (CD w. Local Search) selects the smallest support size (i.e., the most parsimonious model) for all n > 100. In contrast, ℓ_1 selects significantly larger support sizes (exceeding 100 in some cases) and suffers in terms of support recovery. In this case, Algorithm 1 (i.e., CD) using the ℓ_0 - ℓ_2 and ℓ_0 - ℓ_1 penalties marginally outperform MCP.

For the medium correlation setting (see Figure 2), we see that Algorithms 1 and 2 perform similarly: local search does not seem to offer much improvement over CD — Algorithm 1 can recover the correct support with around 500 samples. In this case, the performance of MCP becomes similar to the ℓ_0 - ℓ_q penalized estimators. Compared to Figure 1, we observe that ℓ_1 performs better in this example, but is still outperformed by other algorithms in terms of all measures.

Figures 1 and 2 seem to suggest that when the correlations are high, local search with ℓ_0 can significantly outperform competing methods. When the correlations are medium to low, the differences across the different non-convex methods/algorithms become less pronounced. The performance of non-convex penalized estimators (especially, the ℓ_0 -based estimators) generally remains better than ℓ_1 -based estimators in the examples considered.

5.3 Performance on Larger Instances

We now study the performance of the different algorithms for some large values of p under the following settings:

- Setting 1: $\Sigma = I$, n = 1000, $p = 10^5$, s = 1000, and $k^{\dagger} = 30$
- Setting 2: $\Sigma_{ij} = 0.3$ for $i \neq j$, $\Sigma_{ii} = 1$, n = 1000, $p = 10^5$, s = 1000, and $k^{\dagger} = 20$.

Table 2 reports the results available from Algorithm 1 (for the ℓ_0 - ℓ_2 penalized problems) versus other toolkits for different loss functions.

Setting 1			Setting 2		
Penalty/Loss	FP	$\ \hat{oldsymbol{eta}}\ _0$	FP	$\ \hat{oldsymbol{eta}}\ _0$	
ℓ_0 - ℓ_2 /Logistic	0.0 ± 0.0	30.0 ± 0.0	21.6 ± 0.9	26.2 ± 0.5	
ℓ_0 - ℓ_2 /Sq. Hinge	2.8 ± 0.3	32.8 ± 0.3	23.9 ± 0.7	27.0 ± 0.4	
$\ell_1/{\rm Logistic}$	617.2 ± 8.3	647.2 ± 8.3	242.2 ± 4.8	256.9 ± 5.3	
MCP/Logistic	0.0 ± 0.0	30.0 ± 0.0	80.1 ± 10.9	91.5 ± 12.1	

Table 2: Variable selection performance for different penalty and loss combinations, under high-dimensional settings. FP refers to the number of false positives. We consider ten replications and report the averages (and standard errors) across the replications.

In Settings 1 and 2 above, all methods achieve an AUC of 1, and the main differences across the algorithms/methods lie in variable selection. For Setting 1, both Algorithm 1 applied to the ℓ_0 - ℓ_2 penalized logistic loss; and ncvreg for the MCP penalty (with logistic loss) correctly recover the support—whereas, ℓ_1 captures a large number of false positives. None of the algorithms correctly recovered the support under Setting 2; this setting is more difficult than Setting 1 as it has higher correlation. However, we note that in this setting, our proposed algorithm selects supports with roughly 3 times fewer non-zeros than the MCP penalized problem, and 10 times fewer non-zeros than those delivered by the ℓ_1 -penalized problem.

5.4 Performance on Real Datasets

We compare the performance of ℓ_1 and ℓ_0 - ℓ_2 regularization with the logistic loss function¹⁵. We consider the following three binary classification datasets taken from the NIPS 2003 Feature Selection Challenge [23]:

- Arcene: This dataset is used to identify cancer vs non-cancerous patterns in mass-spectrometric data. The data matrix is dense with p = 10,000 features. We used 140 samples for training and 40 samples for testing.
- **Dorothea**: This dataset is used to distinguish active chemical compounds in a drug. The data matrix is sparse with p = 100,000 features. We used 805 samples for training and 230 samples for testing.

¹⁵We also tried MCP regularization using ncvreg, however it ran into convergence issues and did not terminate in over an hour.

• **Dexter:** The task here is to identify text documents discussing corporate acquisitions. The data matrix is sparse with p = 20,000 features. We used 420 samples for training and 120 samples for testing.

We ran Algorithm 2 with m=1 for the ℓ_0 - ℓ_2 penalized problem to obtain a regularization path with 100 solutions, for every value of λ_2 in the set $\{10^{-2}, 10^{-1}, 1, 10\}$. We also ran glmnet (for the ℓ_1 penalty) to obtain a regularization path with 100 solutions. In Figure 3, we plot the support size versus the AUC on the testing data for the three datasets. For the Arcene dataset, ℓ_0 - ℓ_2

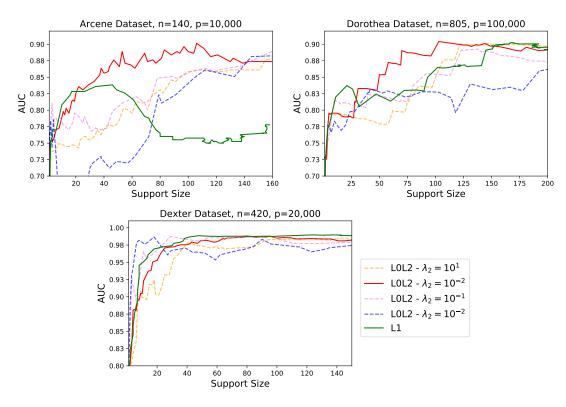


Figure 3: Plots of the AUC versus the support size for the Arcene, Dorothea, and Dexter datasets. The green curves correspond to logistic regression with ℓ_1 regularization. The other curves correspond to logistic regression with ℓ_0 - ℓ_2 regularization (using Algorithm 2 with m=1) for different values of λ_2 (see legend).

with $\lambda_2 = 1$ (i.e., the red curve) outperforms ℓ_1 (the green curve) for most of the support sizes, and it reaches a peak AUC of 0.9 whereas ℓ_1 does not exceed 0.84. The other choices of λ_2 also achieve a higher peak AUC than ℓ_1 but do not uniformly outperform it. A similar pattern occurs for the Dorothea dataset, where ℓ_0 - ℓ_2 with $\lambda_2 = 1$ achieves a peak AUC of 0.9 at around 100 features, whereas ℓ_1 needs around 160 features to achieve the same peak AUC. For the Dexter dataset, ℓ_0 - ℓ_2 with $\lambda_2 = 10^{-2}$ achieves a peak AUC of around 0.98 using less than 10 features, whereas ℓ_1 requires around 40 features to achieve a similar AUC. In this case, larger choices of λ_2 do not lead to any significant gains in AUC. This phenomenon is probably due to the high signal in this dataset compared to the previous two. Overall, we conclude that for all the three datasets, Algorithm 2 for ℓ_0 - ℓ_2 can achieve higher AUC-values with (much) smaller support sizes.

5.5 Timings

In this section, we report timings for Algorithms 1 and 4 versus state-of-the-art algorithms.

5.5.1 Obtaining good solutions: Upper Bounds

We compare the running time of Algorithm 1 (implemented in L0Learn) versus two popular toolkits: glmnet and ncvreg, for the case of logistic regression. We generate synthetic data as described in Section 5.1, with $n=1000, s=1, \Sigma=I, k^\dagger=5$, and we vary p. For all toolkits, we set the convergence threshold to 10^{-6} and solve for a regularization path with 100 solutions. For L0Learn, we use a grid of λ_0 -values varying between λ_0^{\max} (the value which sets all coefficients to zero) and $0.001\lambda_0^{\max}$, and we set $\lambda_2=10^{-7}$. For glmnet and ncvreg, we use the default choices of tuning parameters (we compute a path of 100 solutions). The experiments were carried out on a machine with a 6-core Intel Core i7-8750H and 16GB of RAM, running OSX 10.14.4 and R 3.5.1 (with R's default BLAS implementation). The running times are reported in Figure 4. The timings (Figure 4) indicate that L0Learn can run faster than the competing toolkits. However, we note that the toolkits are optimizing for different objective functions, and the speed-ups are partly due to the nature of ℓ_0 -regularization which selects fewer non-zeros compared to those available from ℓ_1 or MCP regularization.

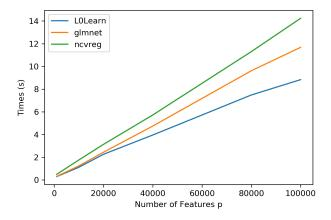


Figure 4: Time (s) for obtaining a regularization path (with 100 solutions) for different values of p (as discussed in Section 5.5.1).

5.5.2 Timings for MIP Algorithms: Global Optimality Certificates

We compare the running time to solve Problem (19) by Algorithm 4 (IGA) versus solving (19) directly (i.e., without IGA). We consider the hinge loss and take q=2. We use Gurobi's MIP solver for our experiments. We set $\Sigma = \mathbf{I}$ and $k^{\dagger} = 5$ as described in Section 5.1. We then generate $\epsilon_i \stackrel{\text{iid}}{\sim} N(0, \sigma^2)$ and set $y_i = \text{sign}(\mathbf{x}_i'\boldsymbol{\beta}^{\dagger} + \epsilon_i)$, where the signal-to-noise ratio SNR=Var($\mathbf{X}\boldsymbol{\beta}^{\dagger}$)/ $\sigma^2 = 10$. We set n=1000 and vary $p \in \{1 \times 10^4, 2 \times 10^4, 3 \times 10^4, 4 \times 10^4, 5 \times 10^4\}$. For a fixed $\lambda_2 = 10$, λ_0 is chosen such that the final (optimal) solution has 5 non-zeros. The parameter \mathcal{M} is set to $1.2\|\tilde{\boldsymbol{\beta}}\|_{\infty}$, where $\tilde{\boldsymbol{\beta}}$ is the warm start obtained from Algorithm 2. We note that in all cases, the optimal solution recovers the support of the true solution $\boldsymbol{\beta}^{\dagger}$.

For this experiment, we use a machine with a 12-core Intel Xeon E5 @ 2.7 GHz and 64GB of RAM, running OSX 10.13.6 and Gurobi v8.1. The timings are reported in Table 3. The results

Tookit/p	10000	20000	30000	40000	50000
IGA (this paper)	35	80	117	169	297*
Gurobi	4446	21817	-	-	-

Table 3: Time(s) for solving an ℓ_0 -regularized problem with a hinge loss function, to optimality. "-" denotes that the algorithm does not terminate in a day. "*" indicates that the algorithm is terminated with a 0.05% optimality gap.

indicate significant speed-ups: for example, for p = 20,000 our algorithm terminates in 80 seconds whereas Gurobi takes 6 hours to solve (19) (to global optimality). For larger values of p, Gurobi cannot terminate in a day, while our algorithm can terminate to optimality in few minutes.

Acknowledgements

The authors acknowledge research funding from the Office of Naval Research ONR-N000141512342, ONR-N000141812298 (Young Investigator Award) and the National Science Foundation (NSF-IIS-1718258).

References

- [1] S. Bahmani, B. Raj, and P. T. Boufounos. Greedy sparsity-constrained optimization. *Journal of Machine Learning Research*, 14(Mar):807–841, 2013.
- [2] A. Beck and Y. C. Eldar. Sparsity constrained nonlinear optimization: Optimality conditions and algorithms. SIAM Journal on Optimization, 23(3):1480–1509, 2013.
- [3] A. Beck and L. Tetruashvili. On the convergence of block coordinate descent type methods. SIAM Journal on Optimization, 23(4):2037–2060, 2013.
- [4] A. Belloni and V. Chernozhukov. 11-penalized quantile regression in high-dimensional sparse models. *The Annals of Statistics*, 39(1):82–130, 2011.
- [5] P. Belotti, C. Kirches, S. Leyffer, J. Linderoth, J. Luedtke, and A. Mahajan. Mixed-integer nonlinear optimization. *Acta Numerica*, 22:1–131, 2013.
- [6] D. Bertsekas. Nonlinear Programming. Athena scientific optimization and computation series. Athena Scientific, 2016. ISBN 9781886529052.
- [7] D. Bertsimas, J. Pauphilet, and B. Van Parys. Sparse Classification and Phase Transitions: A Discrete Optimization Perspective. *ArXiv e-prints*, October 2017.
- [8] D. Bertsimas and A. King. Logistic regression: From art to science. *Statistical Science*, 32 (3):367–384, 2017.
- [9] D. Bertsimas and B. Van Parys. Sparse high-dimensional regression: Exact scalable algorithms and phase transitions. arXiv preprint arXiv:1709.10029, 2017.
- [10] D. Bertsimas, A. King, and R. Mazumder. Best subset selection via a modern optimization lens. *The Annals of Statistics*, 44(2):813–852, 2016.
- [11] P. J. Bickel, Y. Ritov, and A. B. Tsybakov. Simultaneous analysis of lasso and dantzig selector. *The Annals of Statistics*, pages 1705–1732, 2009.

- [12] T. Blumensath and M. E. Davies. Iterative hard thresholding for compressed sensing. *Applied and computational harmonic analysis*, 27(3):265–274, 2009.
- [13] P. Breheny and J. Huang. Coordinate descent algorithms for nonconvex penalized regression, with applications to biological feature selection. *The annals of applied statistics*, 5(1):232, 2011.
- [14] P. Bühlmann and S. Van De Geer. Statistics for high-dimensional data: methods, theory and applications. Springer Science & Business Media, 2011.
- [15] F. Bunea, A. B. Tsybakov, and M. H. Wegkamp. Aggregation for gaussian regression. *The Annals of Statistics*, 35(4):1674–1697, 2007.
- [16] E. Candes and M. A. Davenport. How well can we estimate a sparse vector? *Applied and Computational Harmonic Analysis*, 34(2):317–323, 2013.
- [17] E. J. Candes and T. Tao. The Dantzig selector: Statistical estimation when p is much larger than n. *The Annals of Statistics*, pages 2313–2351, 2007.
- [18] E. J. Candes, M. B. Wakin, and S. P. Boyd. Enhancing sparsity by reweighted ℓ_1 minimization. *Journal of Fourier analysis and applications*, 14(5-6):877–905, 2008.
- [19] J. Friedman, T. Hastie, and R. Tibshirani. *The elements of statistical learning*, volume 1. Springer series in statistics New York, NY, USA:, 2001.
- [20] J. Friedman, T. Hastie, and R. Tibshirani. Regularization paths for generalized linear models via coordinate descent. *Journal of Statistical Software*, 33(1):1–22, 2010.
- [21] E. Greenshtein. Best subset selection, persistence in high-dimensional statistical learning and optimization under 11 constraint. *The Annals of Statistics*, 34(5):2367–2386, 2006.
- [22] M. Gurbuzbalaban, A. Ozdaglar, P. A. Parrilo, and N. Vanli. When cyclic coordinate descent outperforms randomized coordinate descent. In *Advances in Neural Information Processing Systems*, pages 6999–7007, 2017.
- [23] I. Guyon, S. Gunn, A. Ben-Hur, and G. Dror. Result analysis of the nips 2003 feature selection challenge. In *Advances in neural information processing systems*, pages 545–552, 2005.
- [24] T. Hastie, R. Tibshirani, and M. Wainwright. Statistical Learning with Sparsity: The Lasso and Generalizations. CRC Press, FL, 2015.
- [25] T. Hastie, R. Tibshirani, and R. J. Tibshirani. Extended comparisons of best subset selection, forward stepwise selection, and the lasso. arXiv preprint arXiv:1707.08692, 2017.
- [26] H. Hazimeh and R. Mazumder. Fast Best Subset Selection: Coordinate Descent and Local Combinatorial Optimization Algorithms. *Operations Research (to appear)*, 2019.
- [27] J.-Y. Koo, Y. Lee, Y. Kim, and C. Park. A Bahadur representation of the linear support vector machine. *Journal of Machine Learning Research*, 9(Jul):1343–1368, 2008.
- [28] J. Lee and S. Leyffer. *Mixed integer nonlinear programming*, volume 154. Springer Science & Business Media, 2011.
- [29] Z. Lu. Iterative hard thresholding methods for l0 regularized convex cone programming. *Mathematical Programming*, 147(1):125–154, Oct 2014.
- [30] R. Mazumder, P. Radchenko, and A. Dedieu. Subset Selection with Shrinkage: Sparse Linear Modeling when the SNR is low. *ArXiv e-prints*, August 2017.
- [31] R. Mazumder, J. H. Friedman, and T. Hastie. Sparsenet: Coordinate descent with nonconvex penalties. *Journal of the American Statistical Association*, 106(495):1125–1138, 2011. PMID: 25580042.
- [32] A. Miller. Subset selection in regression. CRC Press Washington, 2002.

- [33] B. K. Natarajan. Sparse approximate solutions to linear systems. SIAM journal on computing, 24(2):227–234, 1995.
- [34] S. Negahban, B. Yu, M. J. Wainwright, and P. K. Ravikumar. A unified framework for high-dimensional analysis of *m*-estimators with decomposable regularizers. In *Advances in Neural Information Processing Systems*, pages 1348–1356, 2009.
- [35] Y. Nesterov. Efficiency of coordinate descent methods on huge-scale optimization problems. SIAM Journal on Optimization, 22(2):341–362, 2012.
- [36] N. Parikh and S. Boyd. *Proximal Algorithms*. Now Foundations and Trends, 2014. ISBN 9781601987167.
- [37] A. Patrascu and I. Necoara. Random coordinate descent methods for ℓ_0 regularized convex optimization. *IEEE Transactions on Automatic Control*, 60(7):1811–1824, July 2015.
- [38] B. Peng, L. Wang, and Y. Wu. An error bound for l1-norm support vector machine coefficients in ultra-high dimension. *Journal of Machine Learning Research*, 17:1–26, 2016.
- [39] Y. Plan and R. Vershynin. Robust 1-bit compressed sensing and sparse logistic regression: A convex programming approach. *IEEE Transactions on Information Theory*, 59(1):482–494, 2013.
- [40] G. Raskutti, M. J. Wainwright, and B. Yu. Minimax rates of estimation for high-dimensional linear regression over l_q -balls. *IEEE transactions on information theory*, 57(10):6976–6994, 2011.
- [41] P. Ravikumar, M. J. Wainwright, and J. D. Lafferty. High-dimensional ising model selection using 1-regularized logistic regression. *The Annals of Statistics*, 38(3):1287–1319, 2010.
- [42] P. Rigollet. 18. s997: High dimensional statistics. Lecture Notes), Cambridge, MA, USA: MIT OpenCourseWare, 2015.
- [43] T. Sato, Y. Takano, R. Miyashiro, and A. Yoshise. Feature subset selection for logistic regression via mixed integer optimization. *Computational Optimization and Applications*, 64 (3):865–880, 2016.
- [44] B. Tarigan and S. A. Van De Geer. Classifiers of support vector machine type with 11 complexity regularization. *Bernoulli*, 12(6):1045–1076, 2006.
- [45] R. Tibshirani. Regression shrinkage and selection via the lasso. *Journal of the Royal Statistical Society. Series B (Methodological)*, pages 267–288, 1996.
- [46] B. Ustun and C. Rudin. Supersparse linear integer models for optimized medical scoring systems. *Machine Learning*, 102(3):349–391, 2016.
- [47] S. A. Geer. High-dimensional generalized linear models and the lasso. *The Annals of Statistics*, pages 614–645, 2008.
- [48] R. Wang, N. Xiu, and S. Zhou. Fast newton method for sparse logistic regression. arXiv preprint arXiv:1901.02768, 2019.
- [49] L. A. Wolsey and G. L. Nemhauser. *Integer and combinatorial optimization*, volume 55. John Wiley & Sons, 1999.
- [50] S. J. Wright. Coordinate descent algorithms. Mathematical Programming, 151(1):3–34, 2015.
- [51] C.-H. Zhang. Nearly unbiased variable selection under minimax concave penalty. *The Annals of statistics*, 38(2):894–942, 2010.
- [52] X. Zhang, Y. Wu, L. Wang, and R. Li. Variable selection for support vector machines in moderately high dimensions. *Journal of the Royal Statistical Society: Series B (Statistical Methodology)*, 78(1):53–76, 2016.

A Proofs

A.1 Proof of Theorem 1

We first present Lemma 3, which establishes that after updating a single coordinate, there is a sufficient decrease in the objective function. The result of this Lemma will be used in the proof of the theorem.

Lemma 3 Let $\{\beta^l\}$ be the sequence of iterates generated by Algorithm 1. Then, the following holds for any l and $i = 1 + (l \mod p)$:

$$P(\boldsymbol{\beta}^{l}) - P(\boldsymbol{\beta}^{l+1}) \ge \frac{\hat{L}_i - L_i}{2} (\beta_i^{l+1} - \beta_i^l)^2.$$
 (29)

Proof: Consider some $l \ge 0$ and fix $i = 1 + (l \mod p)$ (this corresponds to the coordinate being updated via CD). Applying (6) to $\boldsymbol{\beta}^l$ and $\boldsymbol{\beta}^{l+1}$ and adding $\psi(\boldsymbol{\beta}^{l+1})$ to both sides, we have:

$$P(\boldsymbol{\beta}^{l+1}) \leq g(\boldsymbol{\beta}^l) + (\beta_i^{l+1} - \beta_i^l) \nabla_i g(\boldsymbol{\beta}^l) + \frac{L_i}{2} (\beta_i^{l+1} - \beta_i^l)^2 + \psi(\boldsymbol{\beta}^{l+1}).$$

By writing $\frac{L_i}{2}(\beta_i^{l+1} - \beta_i^l)^2$ as the sum of two terms: $\frac{L_i - \hat{L}_i}{2}(\beta_i^{l+1} - \beta_i^l)^2 + \frac{\hat{L}_i}{2}(\beta_i^{l+1} - \beta_i^l)^2$ and regrouping the terms we get:

$$P(\boldsymbol{\beta}^{l+1}) \le \widetilde{P}_{\hat{L}_i}(\boldsymbol{\beta}^{l+1}; \boldsymbol{\beta}^l) + \frac{L_i - \hat{L}_i}{2} (\beta_i^{l+1} - \beta_i^l)^2, \tag{30}$$

where, in the above equation, we used the definition of \widetilde{P} from (8). Recall from the definition of Algorithm 1 that $\beta_i^{l+1} \in \operatorname{argmin}_{\beta_i} \widetilde{P}_{\hat{L}_i}(\beta_1^l, \dots, \beta_i, \dots, \beta_p^l; \boldsymbol{\beta}^l)$ which implies that $\widetilde{P}_{\hat{L}_i}(\boldsymbol{\beta}^l; \boldsymbol{\beta}^l) \geq \widetilde{P}_{\hat{L}_i}(\boldsymbol{\beta}^{l+1}; \boldsymbol{\beta}^l)$. But $\widetilde{P}_{\hat{L}_i}(\boldsymbol{\beta}^l; \boldsymbol{\beta}^l) = P(\boldsymbol{\beta}^l)$ (this follows directly from (8)). Therefore, we have $P(\boldsymbol{\beta}^l) \geq \widetilde{P}_{\hat{L}_i}(\boldsymbol{\beta}^{l+1}; \boldsymbol{\beta}^l)$. Plugging the latter inequality into (30) and rearranging the terms, we arrive to the result of the lemma.

Next, we present the proof of Theorem 1.

Proof:

• Part 1: We will show that $\operatorname{Supp}(\beta^l) \neq \operatorname{Supp}(\beta^{l+1})$ cannot happen infinitely often. Suppose for some l we have $\operatorname{Supp}(\beta^l) \neq \operatorname{Supp}(\beta^{l+1})$. Then, for $i=1+(l \mod p)$, one of the following two cases must hold: (I) $\beta_i^l = 0 \neq \beta_i^{l+1}$ or (II) $\beta_i^l \neq 0 = \beta_i^{l+1}$. Let us consider case (I). Recall that the minimization step in Algorithm 1 is done using the thresholding operator defined in (10). Since $\beta_i^{l+1} \neq 0$, (10) implies that $|\beta_i^{l+1}| \geq \sqrt{\frac{2\lambda_0}{\hat{L}_i + 2\lambda_2}}$. Plugging the latter bound into the result of Lemma 3, we arrive to

$$P(\boldsymbol{\beta}^l) - P(\boldsymbol{\beta}^{l+1}) \ge \frac{\hat{L}_i - L_i}{\hat{L}_i + 2\lambda_2} \lambda_0, \tag{31}$$

where the r.h.s. of the above is positive, due to the choice $\hat{L}_i > L_i$. The same argument can be used for case (II) to arrive to (31). Thus, whenever the support changes, (31) applies, and consequently the objective function decreases by a constant value. Therefore, the support cannot change infinitely often (as $P(\beta)$ is bounded below).

• Part 2: First, we will show that under Assumption 1, the function $\beta_S \mapsto G(\beta_S)$ is strongly convex. This holds for the first case of Assumption 1, i.e., when $\lambda_2 > 0$. Next, we will consider the second case of Assumption 1 which states that $P(\beta^0) < \lambda_0 u$ and $g(\beta)$ is strongly convex when restricted to a support of size at most u. Since Algorithm 1 is a descent algorithm, we get $P(\beta^l) < \lambda_0 u$ for any $l \geq 0$. This implies $\|\beta^l\|_0 < u$ for any $l \geq 0$, and thus |S| < u. Consequently, the function $\beta_S \mapsto g(\beta_S)$ is strongly convex (and so is $\beta_S \mapsto G(\beta_S)$).

After support stabilization (from Part 1), the iterates generated by Algorithm 1 are the same as those generated by CD for minimizing the strongly convex function $G(\beta_S)$, which is guaranteed to converge (e.g., see [6]). Therefore, we conclude that $\{\beta^l\}$ converges to a stationary solution β^* satisfying $\beta_S^* \in \operatorname{argmin}_{\beta_S} G(\beta_S)$ and $\beta_{S^c}^* = \mathbf{0}$.

Finally, we will prove the two inequalities in (11). Fix some $i \in S$. Then, from the definition of the thresholding operator in (10), the following holds for every l > N (i.e., after support stabilization) at which coordinate i is updated:

$$|\beta_i^l| \ge \sqrt{\frac{2\lambda_0}{\hat{L}_i + 2\lambda_2}}. (32)$$

Taking the limit as $l \to \infty$ we arrive to the first inequality in (11), which also implies that $\operatorname{Supp}(\beta^*) = S$. Now let us fix some $i \in S^c$. For every l > N at which coordinate i is updated, we have $\beta_i^l = 0$ and the following condition holds by the definition of the thresholding operator in (10):

$$\frac{\hat{L}_i}{\hat{L}_i + 2\lambda_2} \left(\left| \frac{\nabla_i g(\boldsymbol{\beta}^l)}{\hat{L}_i} \right| - \frac{\lambda_1}{\hat{L}_i} \right) < \sqrt{\frac{2\lambda_0}{\hat{L}_i + 2\lambda_2}}.$$
 (33)

Taking the limit as $l \to \infty$ in the above and simplifying, we arrive to the second inequality in (11).

• Part 3: The support stabilization on S (from Part 1) and the fact that $\beta^l \to \beta^*$ where $\operatorname{Supp}(\beta^*) = S$ (from Part 2), directly imply that $\operatorname{sign}(\beta^l_S)$ stabilizes in a finite number of iterations. That is, there exists an integer N' and a vector $\mathbf{t} \in \{-1,1\}^{|S|}$ such that $\operatorname{sign}(\beta^l_S) = \mathbf{t}$ for all $l \geq N'$. Therefore, for $l \geq N'$, the iterates of Algorithm 1 are the same as those generated by running coordinate descent to minimize the continuously differentiable function:

$$g(\beta) + \lambda_0 |S| + \lambda_1 (\sum_{i:t_i > 0} \beta_i - \sum_{i:t_i < 0} \beta_i) + \lambda_2 ||\beta||_2^2.$$
 (34)

The paper [3] established a linear rate of convergence for the case of CD applied to a class of strongly convex and continuously differentiable functions (which includes (34)). Applying [3]'s result to our problem leads to (12).

A.2 Proof of Theorem 2

Proof: First, we will show that the algorithm terminates in a finite number of iterations. Suppose the algorithm does not terminate after T iterations. Then, we have a sequence $\{\beta^t\}_0^T$ of stationary

solutions (since these are the outputs of Algorithm 1 – see Theorem 1). Let $S_t = \operatorname{Supp}(\beta^t)$. Each stationary solution β^t is a minimizer of the convex function $\beta_{S_t} \mapsto G(\beta_{S_t})$, and consequently $P(\beta^t) = \min\{P(\beta) \mid \beta \in \mathbb{R}^p, \operatorname{Supp}(\beta) = S_t\}$. Moreover, the definition of Step 2 and the descent property of cyclic CD imply $P(\beta^T) < P(\beta^{T-1}) < \cdots < P(\beta^0)$. Therefore, the same support cannot appear more than once in the sequence $\{\beta^t\}_0^T$, and we conclude that the algorithm terminates in a finite number of iterations with a solution β^* . Finally, we note that β^* is the output of Algorithm 1 so it must satisfy the characterization given in Theorem 1. Moreover, the search in Step 2 must fail at β^* (otherwise, the algorithm does not terminate), and thus (15) holds. \square

A.3 Proof of Lemma 1

Proof: First, we recall that $\delta_j = |\hat{L}\beta_j^* - \nabla_j g(\boldsymbol{\beta}^*)|$ for any $j \in [p]$. Let $S = \operatorname{Supp}(\boldsymbol{\beta}^*)$ and fix some $j \in S$. By Theorem 1, we have $\boldsymbol{\beta}_S^* \in \operatorname{argmin}_{\boldsymbol{\beta}_S} G(\boldsymbol{\beta}_S)$, which is equivalent to $0 \in \partial G(\boldsymbol{\beta}_S^*)$. The zero subgradient condition directly implies that $\nabla_j g(\boldsymbol{\beta}_S^*) = -\lambda_1 \operatorname{sign}(\beta_j^*) - 2\lambda_2 |\beta_j^*|$. Substituting this expression into δ_j , we get:

$$\delta_{j} = |(\hat{L} + 2\lambda_{2})\beta_{j}^{*} + \lambda_{1}\operatorname{sign}(\beta_{j}^{*})|$$

$$= (\hat{L} + 2\lambda_{2})|\beta_{j}^{*}| + \lambda_{1}$$

$$\geq \sqrt{2\lambda_{0}(\hat{L} + 2\lambda_{2})} + \lambda_{1},$$
(35)

where (35) follows from inequality $|\beta_j^*| \ge \sqrt{\frac{2\lambda_0}{\hat{L}_j + 2\lambda_2}}$ (due to Theorem 1) and the fact that $\hat{L} \ge \hat{L}_j$. Now fix some $i \notin S$. Using Theorem 1 and $\hat{L} \ge \hat{L}_i$:

$$\delta_i = |\nabla_i g(\boldsymbol{\beta}^*)| \le \sqrt{2\lambda_0(\hat{L}_i + 2\lambda_2)} + \lambda_1 \le \sqrt{2\lambda_0(\hat{L} + 2\lambda_2)} + \lambda_1. \tag{36}$$

Inequalities (35) and (36) imply that $\delta_j \geq \delta_i$ for any $j \in S$ and $i \notin S$. Since $\|\beta^*\|_0 = k$, we have $\delta_{(k)} \geq \delta_i$ for any $i \notin S$, which combined with the fact that $\beta_S^* \in \operatorname{argmin}_{\beta_S} G(\beta_S)$ (from Theorem 1) implies that β^* satisfies the fixed point conditions for IHT stated in Theorem 3.

A.4 Choice of J: sorted gradients

Let β_j^1 denote the solution obtained after the first application of the thresholding operator to minimize the function in (16). Note that we are interested in coordinates with non-zero β_j^1 (because in step 1 of Algorithm 3, we check whether β_j should be zero). Coordinates with non-zero β_j^1 must satisfy $|\nabla_j g(\beta^t - e_i \beta^t)| - \lambda_1 > 0$ (this follows from (10) with $\lambda_0 = 0$). Using (6), it can be readily seen that we have the following lower bound on the improvement in the objective if $|\nabla_j g(\beta^t - e_i \beta^t)| - \lambda_1 > 0$:

$$P(\boldsymbol{\beta}^t - e_i \boldsymbol{\beta}^t) - P(\boldsymbol{\beta}^t - e_i \boldsymbol{\beta}^t + e_j \beta_j^1) \ge \frac{1}{2(L_j + 2\lambda_2)} (|\nabla_j g(\boldsymbol{\beta}^t - e_i \boldsymbol{\beta}^t)| - \lambda_1)^2 - \lambda_0.$$
 (37)

The choices of $j \in S^c$ with larger $|\nabla_j g(\boldsymbol{\beta}^t - e_i \boldsymbol{\beta}^t)|$ have a larger r.h.s. in inequality (37) and thus are expected to have lower objectives. Therefore, instead of searching across all values of $j \in S^c$ in Step 2 of Algorithm 2, we restrict $j \in J$.

A.5 Proof of Lemma 2

Proof: Problem (21) can be rewritten as

$$\min_{\boldsymbol{\beta}, \boldsymbol{z}_{I}} \left[\min_{\boldsymbol{z}_{\mathcal{I}^{c}}} \quad G(\boldsymbol{\beta}) + \lambda_{0} \sum_{i=1}^{p} z_{i} \right]$$
$$|\beta_{i}| \leq \mathcal{M}z_{i}, \quad i \in [p]$$
$$z_{i} \in [0, 1], \quad i \notin \mathcal{I}$$
$$z_{i} \in \{0, 1\}, \quad i \in \mathcal{I}.$$

Solving the inner minimization problem leads to $z_i = |\beta_i|/\mathcal{M}$ for every $i \in \mathcal{I}^c$. Plugging the latter solution into the objective function, we arrive to the result of the lemma.

A.6 Proof of Theorem 4

A.6.1 A useful proposition

Proposition 1 (stated below) is an essential step in the proof of Theorem 4. This allows us to control the supremum of a random variable (of interest) over a bounded set of 2k sparse vectors.

Proposition 1 Let $\delta \in (0, 1/2)$, $\tau = 6L\sqrt{\frac{\lambda(k)}{n}\left(k\log\left(Rp/k\right) + \log\left(1/\delta\right)\right)}$ and define

$$\Delta(\mathbf{z}) = \frac{1}{n} \sum_{i=1}^{n} f(\langle \mathbf{x}_i, \boldsymbol{\beta}^* + \mathbf{z} \rangle; y_i) - \frac{1}{n} \sum_{i=1}^{n} f(\langle \mathbf{x}_i, \boldsymbol{\beta}^* \rangle; y_i), \quad \forall \mathbf{z}.$$
 (38)

If Assumptions 2, 4(k) and $5(\delta)$ hold then:

$$\mathbb{P}\left(\sup_{\substack{\mathbf{z} \in \mathbb{R}^p \\ \|\mathbf{z}\|_0 \leq 2k, \ \|\mathbf{z}\|_2 \leq 3R}} \left\{ |\Delta(\mathbf{z}) - \mathbb{E}\left(\Delta(\mathbf{z})\right)| - \tau \|\mathbf{z}\|_2 \vee \tau^2 \right\} \geq 0 \right) \leq \delta.$$

Proof: We divide the proof into 3 steps. First, we upper-bound the quantity $|\Delta(\mathbf{z}) - \mathbb{E}(\Delta(\mathbf{z}))|$ for any 2k sparse vector with Hoeffding inequality. Second, we extend the result to the maximum over an ϵ -net. We finally control the maximum over the compact set and derive our proposition.

Step 1: We fix $\mathbf{z} \in \mathbb{R}^p$ such that $\|\mathbf{z}\|_0 \leq 2k$ and introduce the random variables $Z_i, \forall i$ as follows

$$Z_i = f(\langle \mathbf{x}_i, \boldsymbol{\beta}^* + \mathbf{z} \rangle; y_i) - f(\langle \mathbf{x}_i, \boldsymbol{\beta}^* \rangle; y_i).$$

Assumption 2 guarantees that $f(\cdot;y)$ is Lipschitz with constant L, which leads to:

$$|Z_i| \leq L |\langle \mathbf{x}_i, \mathbf{z} \rangle|.$$

Note that $\Delta(\mathbf{z}) = \frac{1}{n} \sum_{i=1}^{n} Z_i$. We introduce a small quantity $\eta > 0$ later explicited in the proof.

Using Hoeffding's inequality and Assumption 4(k) it holds: $\forall t > 0$,

$$\mathbb{P}\left(|\Delta(\mathbf{z}) - \mathbb{E}\left(\Delta(\mathbf{z})\right)| \ge t \left(\|\mathbf{z}\|_{2} \lor \eta\right) \middle| \mathbf{X}\right) \le 2 \exp\left(-\frac{2n^{2}t^{2} \left(\|\mathbf{z}\|_{2} \lor \eta\right)^{2}}{\sum_{i=1}^{n} L^{2} \langle \mathbf{x}_{i}, \mathbf{z} \rangle^{2}}\right)$$

$$= 2 \exp\left(-\frac{2n^{2}t^{2} \left(\|\mathbf{z}\|_{2}^{2} \lor \eta^{2}\right)}{L^{2} \|\mathbf{X}\mathbf{z}\|_{2}^{2}}\right)$$

$$\le 2 \exp\left(-\frac{2nt^{2} \left(\|\mathbf{z}\|_{2}^{2} \lor \eta^{2}\right)}{L^{2} \lambda(k) \|\mathbf{z}\|_{2}^{2}}\right)$$

$$\le 2 \exp\left(-\frac{2nt^{2}}{L^{2} \lambda(k)}\right).$$
(39)

Note that in the above display, the r.h.s. bound does not depend upon X (the conditioning event in the l.h.s. of display (39)).

Step 2: We consider an ϵ -net argument to extend the result to any 2k sparse vector satisfying $\|\mathbf{z}\|_2 \leq 3R$. We recall that an ϵ -net of a set \mathcal{I} is a subset \mathcal{N} of \mathcal{I} such that each element of \mathcal{I} is at a distance at most ϵ of \mathcal{N} .

Lemma 1.18 in [42] proves that for any value $\epsilon \in (0,1)$, the ball $\{\mathbf{z} \in \mathbb{R}^d : \|\mathbf{z}\|_2 \leq 3R\}$ has an ϵ -net of cardinality $|\mathcal{N}| \leq \left(\frac{6R+1}{\epsilon}\right)^d$. Consequently, we can fix an ϵ -net $\mathcal{N}_{k,R}$ of the set $\mathcal{I}_{k,R} = \{\mathbf{z} \in \mathbb{R}^p : \|\mathbf{z}\|_0 = 2k \; ; \; \|\mathbf{z}\|_2 \leq 3R\}$ with cardinality $\binom{p}{2k} \left(\frac{6R+1}{\epsilon}\right)^{2k}$. This along with equation (39) leads to: $\forall t > 0$,

$$\mathbb{P}\left(\sup_{\mathbf{z}\in\mathcal{N}_{k,R}} \left(|\Delta(\mathbf{z}) - \mathbb{E}\left(\Delta(\mathbf{z})\right)| - t\left(\|\mathbf{z}\|_{2} \vee \eta\right) \right) \geq 0 \right) \\
\leq \left(\frac{p}{2k}\right) \left(\frac{6R+1}{\epsilon}\right)^{2k} 2 \exp\left(-\frac{2nt^{2}}{L^{2}\lambda(k)}\right). \tag{40}$$

Step 3: We finally extend the result to any vector in $\mathcal{I}_{k,R}$. This is done by expressing the supremum of the random variable $|\Delta(\mathbf{z}) - \mathbb{E}(\Delta(\mathbf{z}))|$ over the entire set $\mathcal{I}_{k,R}$ with respect to its supremum over the ϵ -net $\mathcal{N}_{k,R}$.

For $\mathbf{z} \in \mathcal{I}_{k,R}$, there exists $\mathbf{z}_0 \in \mathcal{N}_{k,R}$ such that $\|\mathbf{z} - \mathbf{z}_0\|_2 \le \epsilon$. With Assumption 2 and Cauchy-Schwartz inequality, we obtain:

$$|\Delta(\mathbf{z}) - \Delta(\mathbf{z}_0)| \le \frac{1}{n} \sum_{i=1}^{n} L |\langle \mathbf{x}_i, \mathbf{z} - \mathbf{z}_0 \rangle| \le \frac{1}{\sqrt{n}} L ||\mathbf{X}(\mathbf{z} - \mathbf{z}_0)||_2 \le L \sqrt{\lambda(k)} \epsilon.$$
 (41)

For a fixed value of t, we define the operator

$$f_t(\mathbf{z}) = |\Delta(\mathbf{z}) - \mathbb{E}(\Delta(\mathbf{z}))| - t(\|\mathbf{z}\|_2 \vee \eta), \ \forall \mathbf{z}.$$

Using the (reverse) triangle inequality, it holds that:

$$|\Delta(\mathbf{z}) - \Delta(\mathbf{z}_0)| \ge |\Delta(\mathbf{z}) - \mathbb{E}(\Delta(\mathbf{z}))| - |\Delta(\mathbf{z}_0) - \mathbb{E}(\Delta(\mathbf{z}_0))| - |\mathbb{E}(\Delta(\mathbf{z})) - \mathbb{E}(\Delta(\mathbf{z}_0))|. \tag{42}$$

In addition, note that:

$$(\|\mathbf{z} - \mathbf{z}_0\|_2 \vee \eta) + (\|\mathbf{z}\|_2 \vee \eta) \geq \|\mathbf{z}_0\|_2 \vee \eta. \tag{43}$$

Using (42) and (43) in $f_t(\mathbf{z})$ we have:

$$f_t(\mathbf{z_0}) \ge f_t(\mathbf{z}) - |\Delta(\mathbf{z}) - \Delta(\mathbf{z_0})| - |\mathbb{E}\left(\Delta(\mathbf{z}) - \Delta(\mathbf{z_0})\right)| - t\left(\|\mathbf{z} - \mathbf{z_0}\|_2 \vee \eta\right). \tag{44}$$

Now using (41) and Jensen's inequality, we have:

$$|\Delta(\mathbf{z}) - \Delta(\mathbf{z}_0)| \le L\sqrt{\lambda(k)}\epsilon$$

$$|\mathbb{E}(\Delta(\mathbf{z}) - \Delta(\mathbf{z}_0))| \le L\sqrt{\lambda(k)}\epsilon.$$
(45)

Applying (45) and $\|\mathbf{z} - \mathbf{z}_0\|_2 \le \epsilon$ to the right hand side of (44), we have:

$$f_t(\mathbf{z}_0) \ge f_t(\mathbf{z}) - 2L\sqrt{\lambda(k)}\epsilon - t(\epsilon \vee \eta).$$
 (46)

Suppose we choose

$$\eta = 4L\sqrt{\frac{\lambda(k)}{n}k\log{(p/k)}}$$

$$\epsilon = \frac{\eta^2}{4L\sqrt{\lambda(k)}} = \sqrt{\lambda(k)}\frac{4Lk\log{(p/k)}}{n}$$

$$t \ge \eta/4.$$

This implies that:

 $\epsilon \le \eta$ (using $k/n \log(p/k) \le 1$ by Assumption 5),

$$L\sqrt{\lambda(k)}\epsilon \le t\eta$$
 (using $t \ge \eta/4 \implies t\eta \ge \frac{\eta^2}{4} = L\sqrt{\lambda(k)}\epsilon$).

Using the above, we obtain a lower bound to the r.h.s. of (46). This leads to the following chain of inequalities:

$$f_{t}(\mathbf{z}) - 2L\sqrt{\lambda(k)}\epsilon - t(\epsilon \vee \eta) \ge f_{t}(\mathbf{z}) - 3t\eta$$

$$= |\Delta(\mathbf{z}) - \mathbb{E}(\Delta(\mathbf{z}))| - t(\|\mathbf{z}\|_{2} \vee \eta) - 3t\eta$$

$$\ge |\Delta(\mathbf{z}) - \mathbb{E}(\Delta(\mathbf{z}))| - 4t(\|\mathbf{z}\|_{2} \vee \eta)$$

$$= f_{4t}(\mathbf{z}).$$
(47)

Consequently, Equations (46) and (47) lead to:

$$\forall t > \eta/4, \ \forall \mathbf{z} \in \mathcal{I}_{k,R}, \ \exists \mathbf{z}_0 \in \mathcal{N}_{k,R}: \ f_{4t}(\mathbf{z}) < f_t(\mathbf{z}_0),$$

which can be equivalently written as:

$$\sup_{\mathbf{z}\in\mathcal{I}_{k,R}} f_t(\mathbf{z}) \le \sup_{\mathbf{y}\in\mathcal{N}_{k,R}} f_{t/4}(\mathbf{y}), \ \forall t \ge \eta.$$
(48)

Lemma 2.7 in [42] gives the relation $\binom{p}{2k} \leq \left(\frac{pe}{2k}\right)^{2k}$. Using equation (48) along with the union-bound (40), it holds that: $\forall t \geq \eta$,

$$\mathbb{P}\left(\sup_{\mathbf{z}\in\mathcal{I}_{k,R}} f_{t}(\mathbf{z}) \geq 0\right) \leq \mathbb{P}\left(\sup_{\mathbf{z}\in\mathcal{N}_{k,R}} f_{t/4}(\mathbf{z}) \geq 0\right) \\
\leq \binom{p}{2k} \left(\frac{6R+1}{\epsilon}\right)^{2k} 2 \exp\left(-\frac{2nt^{2}}{16L^{2}\lambda(k)}\right) \\
\leq \left(\frac{pe}{2k}\right)^{2k} \left(\frac{6R+1}{\epsilon}\right)^{2k} 2 \exp\left(-\frac{2nt^{2}}{16L^{2}\lambda(k)}\right) \\
\leq 2\left(\frac{pe}{2k} \frac{7R}{\epsilon}\right)^{2k} \exp\left(-\frac{2nt^{2}}{16L^{2}\lambda(k)}\right).$$
(49)

By Assumption 5 we have $7en \leq 3L\sqrt{\lambda(k)}p\log{(p/k)}$; and using the definition of ϵ (above), it follows that:

$$\frac{7e}{2\epsilon} \le \frac{p}{k} \le \frac{Rp}{k},$$

where in the last inequality we used the assumption $R \geq 1$. Using this in (49) we have:

$$\mathbb{P}\left(\sup_{\mathbf{z}\in\mathcal{I}_{k,R}} f_t(\mathbf{z}) \ge 0\right) \le 2\left(\frac{Rp}{k}\right)^{4k} \exp\left(-\frac{2nt^2}{16L^2\lambda(k)}\right), \ \forall t \ge \eta.$$
 (50)

We want the right-hand side of Equation (50) to be smaller than δ . To this end, we need to select $t^2 \geq \frac{16L^2\lambda(k)}{2n} \left[4k\log\left(\frac{Rp}{k}\right) + \log(2) + \log\left(\frac{1}{\delta}\right) \right]$ and $t \geq \eta$. A possible choice for t that we use is:

$$\tau = 6L\sqrt{\frac{\lambda(k)}{n} \left(k \log \left(Rp/k\right) + \log \left(1/\delta\right)\right)}.$$

We conclude that with probability at least $1 - \delta$:

$$\sup_{\mathbf{z}\in\mathcal{I}_{k,R}} f_{\tau}(\mathbf{z}) \le 0.$$

Note that

$$f_{\tau}(\mathbf{z}) = |\Delta(\mathbf{z}) - \mathbb{E}(\Delta(\mathbf{z}))| - \tau(\|\mathbf{z}\|_{2} \vee \eta) \ge |\Delta(\mathbf{z}) - \mathbb{E}(\Delta(\mathbf{z}))| - \tau\|\mathbf{z}\|_{2} \vee \tau^{2}.$$

It then holds with probability at least $1 - \delta$ that:

$$\sup_{\substack{\mathbf{z} \in \mathbb{R}^p \\ \|\mathbf{z}\|_0 \le 2k, \ \|\mathbf{z}\|_2 \le 3R}} \left\{ |\Delta(\mathbf{z}) - \mathbb{E}\left(\Delta(\mathbf{z})\right)| - \tau \|\mathbf{z}\|_2 \vee \tau^2 \right\} \le 0,$$

which concludes the proof.

A.6.2 Proof of Theorem 4

Proof: The 2k sparse vector $\mathbf{h} = \hat{\boldsymbol{\beta}} - \boldsymbol{\beta}^*$ satisfies: $\|\mathbf{h}\|_2 \leq \|\hat{\boldsymbol{\beta}}\|_2 + \|\boldsymbol{\beta}^*\|_2 \leq 3R$. Thus applying Proposition 1 to $\Delta(\mathbf{h})$ (see definition in (38)) it holds with probability at least $1 - \delta$ that:

$$\Delta(\mathbf{h}) \geq \mathbb{E}(\Delta(\mathbf{h})) - \tau \|\mathbf{h}\|_{2} \vee \tau^{2}$$

$$= \frac{1}{n} \mathbb{E}\left(\sum_{i=1}^{n} f(\langle \mathbf{x}_{i}, \boldsymbol{\beta}^{*} + \mathbf{h} \rangle; y_{i}) - \sum_{i=1}^{n} f(\langle \mathbf{x}_{i}, \boldsymbol{\beta}^{*} \rangle; y_{i})\right) - \tau \|\mathbf{h}\|_{2} \vee \tau^{2}$$

$$= \mathbb{E}\left[f(\langle \mathbf{x}_{i}, \boldsymbol{\beta}^{*} + \mathbf{h} \rangle; y_{i}) - f(\langle \mathbf{x}_{i}, \boldsymbol{\beta}^{*} \rangle; y_{i})\right] - \tau \|\mathbf{h}\|_{2} \vee \tau^{2}$$

$$= \mathcal{L}(\boldsymbol{\beta}^{*} + \mathbf{h}) - \mathcal{L}(\boldsymbol{\beta}^{*}) - \tau \|\mathbf{h}\|_{2} \vee \tau^{2}.$$
(51)

To control the difference $\mathcal{L}(\boldsymbol{\beta}^* + \mathbf{h}) - \mathcal{L}(\boldsymbol{\beta}^*)$ we consider the following two cases.

Case 1 ($\|\mathbf{h}\|_2 \le r(k)$): If $\|\mathbf{h}\|_2 \le r(k)$ then by definition of r(k) in (26) it holds that

$$\mathcal{L}(\boldsymbol{\beta}^* + \mathbf{h}) - \mathcal{L}(\boldsymbol{\beta}^*) \ge \frac{1}{4} \kappa(k) \|\mathbf{h}\|_2^2.$$
 (52)

Case 2: We consider the case when $\|\mathbf{h}\|_2 > r(k)$. Since $\boldsymbol{\beta} \mapsto \mathcal{L}(\boldsymbol{\beta})$ is convex, the one-dimensional function $t \to \mathcal{L}(\boldsymbol{\beta}^* + t\mathbf{z})$ is convex and it holds:

$$\mathcal{L}(\boldsymbol{\beta}^{*} + \mathbf{h}) - \mathcal{L}(\boldsymbol{\beta}^{*}) \geq \frac{\|\mathbf{h}\|_{2}}{r(k)} \left\{ \mathcal{L} \left(\boldsymbol{\beta}^{*} + \frac{r(k)}{\|\mathbf{h}\|_{2}} \mathbf{h} \right) - \mathcal{L}(\boldsymbol{\beta}^{*}) \right\}$$

$$\geq \frac{\|\mathbf{h}\|_{2}}{r(k)} \inf_{\mathbf{z}: \|\mathbf{z}\|_{0} \leq 2k} \left\{ \mathcal{L}(\boldsymbol{\beta}^{*} + \mathbf{z}) - \mathcal{L}(\boldsymbol{\beta}^{*}) \right\}$$

$$\geq \frac{\|\mathbf{h}\|_{2}}{r(k)} \frac{1}{4} \kappa(k) r(k)^{2}$$

$$= \frac{1}{4} \kappa(k) r(k) \|\mathbf{h}\|_{2}.$$
(53)

In (53), the first inequality follows by observing that the one-dimensional function $x \mapsto (g(a + x) - g(a))/x$ defined on x > 0 is increasing for any one-dimensional convex function $x \mapsto g(x)$. The last inequality in display (53) follows from the definition of r(k) as in (26).

Combining Equations (51), (52) and (53), we obtain the following restricted strong convexity property (which holds with probability at least $1 - \delta$):

$$\Delta(\mathbf{h}) \ge \frac{1}{4} \kappa(k) \left\{ \|\mathbf{h}\|_{2}^{2} \wedge r(k) \|\mathbf{h}\|_{2} \right\} - \tau \|\mathbf{h}\|_{2} \vee \tau^{2}.$$

A.7 Proof of Theorem 5

Proof: Using the observation that $\hat{\boldsymbol{\beta}}$ is a minimizer of Problem (24); and the representation $\hat{\boldsymbol{\beta}} = \boldsymbol{\beta}^* + \mathbf{h}$, it holds that:

$$\frac{1}{n}\sum_{i=1}^{n} f\left(\langle \mathbf{x}_{i}, \boldsymbol{\beta}^{*} + \mathbf{h} \rangle; y_{i}\right) \leq \frac{1}{n}\sum_{i=1}^{n} f\left(\langle \mathbf{x}_{i}, \boldsymbol{\beta}^{*} \rangle; y_{i}\right).$$

This relation is equivalent to saying that $\Delta(\mathbf{h}) \leq 0$. Consequently, by combining this relation with (27) (cf Theorem 4), it holds with probability at least $1 - \delta$:

$$\frac{1}{4}\kappa(k) \left\{ \|\mathbf{h}\|_{2}^{2} \wedge r(k)\|\mathbf{h}\|_{2} \right\} \le \tau \|\mathbf{h}\|_{2} \vee \tau^{2}. \tag{54}$$

We now consider two cases.

Case 1: Let $\|\mathbf{h}\|_2 \leq \tau$. Then we have that

$$\|\mathbf{h}\|_2 \le \tau = 6L\sqrt{\frac{\lambda(k)}{n}\left(k\log\left(Rp/k\right) + \log\left(1/\delta\right)\right)}.$$

Case 2: We consider the case where $\|\mathbf{h}\|_2 > \tau$. With probability $1 - \delta$ it holds (from (54)) that:

$$\frac{1}{4}\kappa(k) \left\{ \|\mathbf{h}\|_{2}^{2} \wedge r(k) \|\mathbf{h}\|_{2} \right\} \leq \tau \|\mathbf{h}\|_{2},$$

which can be simplified to:

$$\|\mathbf{h}\|_{2} \wedge r(k) \le \frac{4\tau}{\kappa(k)} = \frac{24L}{\kappa(k)} \sqrt{\frac{\lambda(k)}{n} \left(k \log\left(\frac{Rp}{k}\right) + \log\left(\frac{1}{\delta}\right)\right)}.$$
 (55)

Note that by Assumption $5(\delta)$, the r.h.s. of the above is smaller than r(k). The l.h.s. of (55) is the minimum of two terms $\|\mathbf{h}\|_2$ and r(k); and since this is lower than r(k), we conclude that

$$\|\mathbf{h}\|_2 \le \frac{24L}{\kappa(k)} \sqrt{\frac{\lambda(k)}{n} \left(k \log\left(Rp/k\right) + \log\left(1/\delta\right)\right)}.$$

Combining the results from Cases 1 and 2, we conclude that with probability at least $1 - \delta$, the following holds:

$$\|\mathbf{h}\|_2 \leq CL \max\left\{1, \frac{1}{\kappa(k)}\right\} \sqrt{\frac{\lambda(k)}{n} \left(k \log\left(Rp/k\right) + \log\left(1/\delta\right)\right)}$$

where, C is an universal constant. This concludes the proof of the theorem.

A.8 Proof of Corollary 1:

Proof: Let us define the random variable:

$$W = \frac{1}{L^2 \widetilde{\kappa}^2 \lambda(k)} \| \hat{\boldsymbol{\beta}} - \boldsymbol{\beta}^* \|_2^2.$$

Since the difference $\hat{\beta} - \beta^*$ is bounded, then W is upper-bounded by a constant. In addition, because Assumption 5 is satisfied for $\delta > 0$ small enough, Theorem 5 leads to the existence of a constant C such that

$$\mathbb{P}\left(W \le \frac{C}{n} \left(k \log(Rp/k) + \log(1/\delta)\right)\right) \ge 1 - \delta, \ \forall \delta \in (0, 1).$$

This relation can be equivalently expressed as

$$\mathbb{P}\left(W/C \ge \frac{k\log(p/k)}{n} + t\right) \le e^{-nt}, \ \forall t \ge 0.$$

Let us define $H=(k/n)\log(p/k).$ By integration it holds:

$$\mathbb{E}(W) = \int_{0}^{+\infty} C\mathbb{P}\left(|W|/C \ge t\right) dt$$

$$\le \int_{0}^{+\infty} C\mathbb{P}\left(|W|/C \ge t + H\right) dt + CH$$

$$\le \int_{0}^{+\infty} Ce^{-nt} dt + CH = \frac{C}{n} + CH \le 2CH$$

$$(56)$$

We finally conclude:

$$\mathbb{E}\|\hat{\boldsymbol{\beta}} - \boldsymbol{\beta}^*\|_2^2 \lesssim L^2 \lambda(k) \widetilde{\kappa}^2 \frac{k \log(p/k)}{n}.$$