Towards the ultimate differential SMEFT analysis

Shankha Banerjee, Rick S. Gupta, Joey Y. Reiness, Satyajit Seth and Michael Spannowsky

Institute for Particle Physics Phenomenology, Durham University, South Road, Durham, DH1 3LE

ABSTRACT: We obtain SMEFT bounds using an approach that utilises the complete multidimensional differential information of a process. This approach is based on the fact that at a given EFT order, the full angular distribution in the most important electroweak processes can be expressed as a sum of a fixed number of basis functions. The coefficients of these basis functions - the so-called angular moments - and their energy dependance, thus form an ideal set of experimental observables that encapsulates the complete multi-dimensional differential information of the process. This approach is generic and the observables constructed allow to avoid blind directions in the SMEFT parameter space. While this method is applicable to many of the important electroweak processes, as a first example we study the $pp \to V(\ell \ell)h(bb)$ process $(V \equiv Z/W^{\pm}, \ell \ell \equiv \ell^+ \ell^-/\ell^{\pm} \nu)$, including QCD NLO effects, differentially. We show that using the full differential data in this way plays a crucial role in simultaneously and maximally constraining the different vertex structures of the Higgs coupling to gauge bosons. In particular, our method yields bounds on the $hV_{\mu\nu}V^{\mu\nu}$, $hV_{\mu\nu}\tilde{V}^{\mu\nu}$ and $hVff~(ff \equiv f\bar{f}/f\bar{f}')$ couplings, stronger than projected bounds reported in any other process. This matrix-element-based method can provide a transparent alternative to complement machine learning techniques that also aim to disentangle correlations in the SMEFT parameter space.

Contents

1	Introduction			1
2	The	The $pp \rightarrow V(\ell \ell)h(b\bar{b})$ process in the Dimension 6 SMEFT		
3	Angular moments for the $pp \rightarrow V(\ell \ell)h(b\bar{b})$ process in the Dimension-6			
	SMEFT			7
	3.1	Angu	lar moments at the $ff \to Vh$ level	8
	3.2	Angu	lar moments for the $pp \to Z(\ell \ell) h(b\bar{b})$ process	11
	3.3	Angul	lar moments for the $pp \to W(\ell \ell) h(b\bar{b})$ process	15
4	The Method of Moments			16
	4.1	Basic	idea	16
	4.2	Alterr	native weight functions for a_{LL} and a_{TT}^2	18
	4.3		ction of angular moments and uncertainty estimate	19
5	Collider Simulation			20
	5.1	.1 The Zh channel		21
	5.2	5.2 The $W^{\pm}h$ channels		23
6	Analysis and Results			24
	6.1	Bound	ds on contact terms	25
	6.2	2 Angular Moment analysis		25
		6.2.1	Zh mode	26
		6.2.2	$W^{\pm}h$ modes	27
		6.2.3	Combination of Zh and $W^{\pm}h$ modes	28
		6.2.4	Comparison with bounds from WZ and WW production	28
7	Conclusions			29

1 Introduction

The data being collected by the LHC is the first record of interactions of the Higgs and other Standard Model (SM) particles at the sub-attometre (multi TeV) scale. As long as beyond SM (BSM) physics is significantly heavier than the mass of electroweak particles, these interactions can be described in a model independent way by the Standard Model Effective Field Theory (SMEFT) Lagrangian. The SMEFT Lagrangian is thus a statement of the laws of nature at the most fundamental scale ever probed. The measurement of (or constraints on) the SMEFT parameters [1–40] may well turn out to be the main legacy of the LHC after the Higgs discovery.

It is thus of great importance to maximally exploit all the data that the LHC would provide us. To constrain the SMEFT Lagrangian, it is especially important to extract the full multi-dimensional differential information available in a process. This is because the effect of new vertex structures arising at the dimension-6 (D6) level is often more pronounced in certain regions of the phase space, the most common example being the growth of EFT rates at high energies. A more subtle example is that of operators whose contributions do not interfere with the SM amplitude at the inclusive level [41]. These operators can generate large excesses differentially [34, 40, 42-45] in certain regions of the phase space, which are cancelled by corresponding deficits in other regions. These effects can, therefore, get lost unless a sophisticated study is carried out to isolate these phase space regions. As discussed in Ref. [40], and as we will also see in this work, sometimes in order to resurrect these interference terms one has to go even beyond differential distributions with respect to a single variable and use multidimensional distributions. More generally, using the full differential information enlarges the list of observables and lifts flat directions in EFT space that can otherwise remain unconstrained. In order to optimally reconstruct the SMEFT lagrangian, it is thus essential to systematically and completely extract all the available differential information.

In the way experimental measurements are communicated, there is a large reduction in differential information, as often only a few intuitively chosen distributions are presented. To estimate this, consider a three body final state where the phase space in the center of mass frame can be completely described by four variables: an energy variable and three angles. For a given energy, taking for instance 10 bins for each of the angular variables results in 1000 units of data to capture the entire information contained in this process, at this level of experimental precision. However, often individual angles are analysed in isolation and the correlations contained in the full set of data are projected onto only 30 units of data, *i.e.*, 10 for each angle, resulting in a loss of accessible information to search for new physics contributions.

Interestingly, for many important processes the 1000 units of data, contain redundant information. We argue, that with an understanding of the underlying theoretical structure of process the number of physical quantities required to completely characterise the full differential distribution can be drastically reduced. The main fact that we will utilise in this work is that, for some of the most important processes in Higgs and electroweak physics, the full angular distribution at a given energy can be expressed as a sum of a fixed number of basis functions as long as we limit ourselves to a certain order in the EFT expansion. The reason for this is that only a finite number of helicity amplitudes get corrections up to the given EFT order, see for instance Ref. [46, 47]. The coefficients of these basis functions, the so called angular moments [48–51], and their energy dependance, thus, contain the full differential information available in a process. The effect of EFT operators on differential distributions can therefore be summarised by their contribution to these angular moments. As such angular moments can be used to construct any possible differential distribution, an analysis utilising them has the potential to reach maximal sensitivity in probing EFT coefficients.

While similar approaches have been used for some isolated studies in Higgs and flavour

physics [42, 49–51, 53? ? ? –56], we believe the suitability of these techniques in globally constraining the SMEFT lagrangian have not been sufficiently recognised.

These methods would complement other techniques that aim to employ a maximuminformation approach, e.g. the matrix element method [57-65] or machine learning techniques that have recently gained popularity [66-70]. One advantage of this approach over other multivariate techniques is its more physical and transparent nature. The angular moments described above can be directly related to physical experimental quantities, *e.g.* they have well defined symmetry properties, than the abstract neural network outputs used in machine learning approaches. Another important distinction of the methods proposed here from some multivariate approaches like the matrix element method, is that the process of extraction of the angular moments is hypothesis-independent; for instance it would be independent of our assumptions about whether electroweak symmetry is linearly or non-linearly realised.

In this work we will show how these angular moments can be extracted and mapped back to the EFT lagrangian. While in this study we will focus on Higgs-strahlung at the LHC as a first example, this approach can be extended to all the important Higgs/electroweak production and decay processes, namely weak boson fusion, Higgs decay to weak bosons and diboson production. For the Higgs-strahlung process at the partonic level there are 9 angular moments, although a smaller number of these are measurable at the LHC for the final states that we are interested in. We will see that extracting all the experimentally available angular moments can simultaneously constrain all the possible $hVV^*/hVff$ $(V \equiv Z/W^{\pm}, ff \equiv f\bar{f}/f\bar{f}')$ tensor structures. An essential prerequisite for our methods to be applicable is that the final angular distributions measured by the experiments should preserve, to a large extent, the initial theoretical form of EFT signal governed by the angular moments. To truly establish the usefulness of our methods, we therefore carry out a detailed and realistic collider study. In particular we include differentially QCD NLO effects that can potentially improve partonic contributions to the EFT signal reducing scale uncertainties. In our final results we find, despite these effects, a marked improvement in sensitivity compared to existing projections for most of the EFT couplings.

The paper is divided as follows. In Sec. 2, we write the most general Lagrangian for the $pp \rightarrow V(\ell\ell)h(b\bar{b})$ at Dimension 6 in SMEFT and list the relevant operators in the Warsaw basis. Sec. 3 is dedicated in deriving the most general angular moments for the $pp \rightarrow Vh$ processes in the SMEFT. In Sec. 4, we discuss the method of moments. In Sec. 5, we detail the collider studies that we undertake for the $pp \rightarrow Vh$ processes. Sec. 6 is where we discuss the details of the angular analyses and obtain the bounds on the various couplings. We finally conclude in Sec. 7.

2 The $pp \rightarrow V(\ell \ell)h(b\bar{b})$ process in the Dimension 6 SMEFT

We want to study the process $pp \to V(\ell\ell)h(b\bar{b})$ where $\ell\ell$ denotes $\ell^+\ell^-(\ell^+\nu,\ell^-\bar{\nu})$ for V = Z ($V = W^{\pm}$). The EFT corrections to $pp \to V(\ell\ell)h(b\bar{b})$ are either due to corrections of the Vff, $hb\bar{b}$ and $hVV/hZ\gamma$ vertices or due to the new hVff contact terms. In the unitary

$$\begin{split} \mathcal{O}_{H\Box} &= (H^{\dagger}H)\Box(H^{\dagger}H) \\ \mathcal{O}_{HD} &= (H^{\dagger}D_{\mu}H)^{*}(H^{\dagger}D_{\mu}H) \\ \mathcal{O}_{Hu} &= iH^{\dagger}\overset{\leftrightarrow}{D}_{\mu}H\bar{u}_{R}\gamma^{\mu}u_{R} \\ \mathcal{O}_{Hu} &= iH^{\dagger}\overset{\leftrightarrow}{D}_{\mu}H\bar{d}_{R}\gamma^{\mu}d_{R} \\ \mathcal{O}_{Hd} &= iH^{\dagger}\overset{\leftrightarrow}{D}_{\mu}H\bar{d}_{R}\gamma^{\mu}d_{R} \\ \mathcal{O}_{He} &= iH^{\dagger}\overset{\leftrightarrow}{D}_{\mu}H\bar{d}_{R}\gamma^{\mu}e_{R} \\ \mathcal{O}_{HQ}^{(1)} &= iH^{\dagger}\overset{\leftrightarrow}{D}_{\mu}H\bar{Q}\gamma^{\mu}Q \\ \mathcal{O}_{HQ}^{(3)} &= iH^{\dagger}\sigma^{a}\overset{\leftrightarrow}{D}_{\mu}H\bar{Q}\sigma^{a}\gamma^{\mu}Q \\ \mathcal{O}_{HL}^{(1)} &= iH^{\dagger}\overset{\leftrightarrow}{D}_{\mu}H\bar{L}\gamma^{\mu}L \\ \end{split}$$

Table 1. Dimension-6 operators in the Warsaw basis that contribute to the anomalous $hVV^*/hV\bar{f}f$ couplings in Eq. (2.1). Other details regarding the notation can be found in [3].

gauge all these corrections are contained in the following Lagrangian [14, 71]),

$$\begin{split} \Delta \mathcal{L}_{6} \supset \delta \hat{g}_{WW}^{h} \frac{2m_{W}^{2}}{v} h W^{+\mu} W_{\mu}^{-} + \delta \hat{g}_{ZZ}^{h} \frac{2m_{Z}^{2}}{v} h \frac{Z^{\mu} Z_{\mu}}{2} + \delta g_{Q}^{W} \left(W_{\mu}^{+} \bar{u}_{L} \gamma^{\mu} d_{L} + h.c.\right) \\ &+ \delta g_{L}^{W} \left(W_{\mu}^{+} \bar{\nu}_{L} \gamma^{\mu} e_{L} + h.c.\right) + g_{WL}^{h} \frac{h}{v} \left(W_{\mu}^{+} \bar{\nu}_{L} \gamma^{\mu} e_{L} + h.c.\right) \\ &+ g_{WQ}^{h} \frac{h}{v} \left(W_{\mu}^{+} \bar{u}_{L} \gamma^{\mu} d_{L} + h.c.\right) + \sum_{f} \delta g_{f}^{Z} Z_{\mu} \bar{f} \gamma^{\mu} f + \sum_{f} g_{Zf}^{h} \frac{h}{v} Z_{\mu} \bar{f} \gamma^{\mu} f \\ &+ \kappa_{WW} \frac{h}{v} W^{+\mu\nu} W_{\mu\nu}^{-} + \tilde{\kappa}_{WW} \frac{h}{v} W^{+\mu\nu} \tilde{W}_{\mu\nu}^{-} + \kappa_{ZZ} \frac{h}{2v} Z^{\mu\nu} Z_{\mu\nu} \\ &+ \tilde{\kappa}_{ZZ} \frac{h}{2v} Z^{\mu\nu} \tilde{Z}_{\mu\nu} + \kappa_{Z\gamma} \frac{h}{v} A^{\mu\nu} Z_{\mu\nu} + \tilde{\kappa}_{Z\gamma} \frac{h}{v} A^{\mu\nu} \tilde{Z}_{\mu\nu} + \delta \hat{g}_{b\bar{b}}^{h} \frac{\sqrt{2}m_{b}}{v} h b\bar{b}, \end{split}$$

where for brevity we have only included the first generation for the couplings involving W^{\pm}, Z bosons, so that $f = u_L, d_L, u_R, d_R, e_L, e_R, \nu_L^e$; F = Q(L), the first generation quark (lepton) doublet. We assume that the above Lagrangian is extended to the other generations in a way such that the couplings $\delta g_f^{Z,W}$ and $g_{Zf,Wf}^h$ are flavour diagonal and universal in the interaction basis, allowing us to impose strong constraints on them [12, 72] (this is well motivated theoretically and can be obtained, for instance, by including the leading terms after imposing Minimal Flavour Violation [73]). If we limit ourselves to only universal corrections, the contact terms above must be replaced by $hV_{\mu}\partial_{\nu}V^{\mu\nu}$ (note that $\partial_{\mu}hV_{\nu}V^{\mu\nu}$ is equivalent to this vertex and the $hV_{\mu\nu}V^{\mu\nu}$ vertices via integration by parts). The above parametrisation can be used even for non-linearly realised electroweak symmetry (see for eg., [74]) and in this case all the above couplings should be thought of as independent.

If electroweak symmetry is linearly realised, the above vertices arise in the unitary gauge from electroweak invariant operators containing the Higgs doublet. For instance, the operators of the Warsaw basis [3] in Table 1, give the following contributions to these

vertices,

$$\begin{split} \delta g_{f}^{W} &= \frac{g}{\sqrt{2}} \frac{v^{2}}{\Lambda^{2}} c_{HF}^{(3)} + \frac{\delta m_{Z}^{2}}{m_{Z}^{2}} \frac{\sqrt{2}gc_{\theta_{W}}^{2}}{4s_{\theta_{W}}^{2}} \\ g_{Wf}^{h} &= \sqrt{2}g \frac{v^{2}}{\Lambda^{2}} c_{HF}^{(3)} \\ \delta \dot{g}_{WW}^{h} &= \frac{v^{2}}{\Lambda^{2}} \left(c_{H\Box} - \frac{c_{HD}}{4} \right) \\ \kappa_{WW} &= \frac{2v^{2}}{\Lambda^{2}} c_{HW} \\ \tilde{\kappa}_{WW} &= \frac{2v^{2}}{\Lambda^{2}} c_{HW} \\ \delta g_{f}^{T} &= -\frac{gY_{f}s_{\theta_{W}}}{c_{\theta_{W}}^{2}} \frac{v^{2}}{\Lambda^{2}} c_{WB} - \frac{g}{c_{\theta_{W}}} \frac{v^{2}}{\Lambda^{2}} (|T_{3}^{f}||c_{HF}^{(1)} - T_{3}^{f}c_{HF}^{(3)} + (1/2 - |T_{3}^{f}|)c_{Hf}) \\ &+ \frac{\delta m_{Z}^{2}}{m_{Z}^{2}} \frac{g}{2c_{\theta_{W}}s_{\theta_{W}}^{2}} (T_{3}c_{\theta_{W}}^{2} + Y_{f}s_{\theta_{W}}^{2}) \\ \delta \dot{g}_{ZZ}^{h} &= \frac{v^{2}}{\Lambda^{2}} \left(c_{H\Box} + \frac{c_{HD}}{4} \right) \\ g_{Zf}^{h} &= -\frac{2g}{c_{\theta_{W}}} \frac{v^{2}}{\Lambda^{2}} (|T_{3}^{f}||c_{HF}^{(1)} - T_{3}^{f}c_{HF}^{(3)} + (1/2 - |T_{3}^{f}|)c_{Hf}) \\ \kappa_{ZZ} &= \frac{2v^{2}}{\Lambda^{2}} \left(c_{\theta_{W}}^{2} c_{HW} + s_{\theta_{W}}^{2} c_{HB} + s_{\theta_{W}} c_{\theta_{W}} c_{HWB} \right) \\ \kappa_{ZZ} &= \frac{2v^{2}}{\Lambda^{2}} \left(c_{\theta_{W}}^{2} c_{H\bar{W}} + s_{\theta_{W}}^{2} c_{H\bar{B}} + s_{\theta_{W}} c_{\theta_{W}} c_{H\bar{W}B} \right) \\ \kappa_{Z\gamma} &= \frac{v^{2}}{\Lambda^{2}} \left(2c_{\theta_{W}} s_{\theta_{W}} (c_{HW} - c_{HB}) + (s_{\theta_{W}}^{2} - c_{\theta_{W}}^{2})c_{H\bar{W}B} \right) \\ \tilde{\kappa}_{Z\gamma} &= \frac{v^{2}}{\Lambda^{2}} \left(2c_{\theta_{W}} s_{\theta_{W}} (c_{H\bar{W}} - c_{H\bar{B}}) + (s_{\theta_{W}}^{2} - c_{\theta_{W}}^{2})c_{H\bar{W}B} \right) \\ \delta \dot{g}_{b\bar{b}}^{h} &= -\frac{v^{2}}{\Lambda^{2}} \frac{v}{\sqrt{2m_{b}}} c_{yb} + \frac{v^{2}}{\Lambda^{2}} (c_{H\Box} - \frac{c_{HD}}{\Lambda} \right), \tag{2.1}$$

where we have used $(m_W, m_Z, \alpha_{em}, m_b)$ as our input parameters. In the equations for $\delta g_f^{W,Z}$ above, the term,

$$\frac{\delta m_Z^2}{m_Z^2} = \frac{v^2}{\Lambda^2} (2t_{\theta_W} c_{WB} + \frac{c_{HD}}{2}), \qquad (2.2)$$

makes explicit the contribution to the shift in the input parameter, m_Z , due to the above operators.

The $pp \to W^{\pm}(\ell\nu)h(b\bar{b})$ process directly constrains the couplings $\delta \hat{g}_{WW}^h, \kappa_{WW}$ and g_{WQ}^h , whereas the $pp \to Z(l^+l^-)h(b\bar{b})$ process constrains the couplings $\delta \hat{g}_{ZZ}^h$, a linear combination of κ_{ZZ} and $\kappa_{Z\gamma}$, and the following linear combination of the contact terms [35],

$$g_{Z\mathbf{p}}^{h} = g_{Zu_{L}}^{h} - 0.76 \ g_{Zd_{L}}^{h} - 0.45 \ g_{Zu_{R}}^{h} + 0.14 \ g_{Zd_{R}}^{h} \,.$$
(2.3)

This linear combination arises by summing over the polarisations of the initial quarks as well as including the possibility of both up and down type initial-state quarks weighted by their respective PDF luminosities; the precise linear combination changes very little with energy.

For the case of linearly realised electroweak symmetry, the *CP*-even couplings involved in $W^{\pm}h$ production can be correlated to those involved in *Zh* production using the fact that the same set of operators in Table 1 generate all the anomalous couplings as shown in Eq. (2.1). To derive these correlations we can trade the 13 *CP*-even Wilson coefficients above for the 13 independent (pseudo-)observables $\delta \hat{g}_{b\bar{b}}^h$, δg_f^Z (7 couplings), g_{WQ}^h , $\delta \hat{g}_{WW}^h$, κ_{WW} , $\kappa_{Z\gamma}$ and $\kappa_{\gamma\gamma}$, the coefficient of $\frac{h}{2v}A_{\mu\nu}A^{\mu\nu}$ ¹. This can be done using the expressions in Eq. (2.1) and the corresponding expression for $\kappa_{\gamma\gamma}$,

$$\kappa_{\gamma\gamma} = \frac{2v^2}{\Lambda^2} (s_{\theta_W}^2 c_{HW} + c_{\theta_W}^2 c_{HB} - s_{\theta_W} c_{\theta_W} c_{HWB}).$$
(2.4)

The rest of the anomalous couplings can then be expressed as functions of these independent ones; for example we obtain,

$$\delta \hat{g}_{ZZ}^{h} = \delta \hat{g}_{WW}^{h} - \left(\kappa_{WW} - \kappa_{\gamma\gamma} - \kappa_{Z\gamma} \frac{c_{\theta_{W}}}{s_{\theta_{W}}}\right) \frac{s_{\theta_{W}}^{2}}{c_{\theta_{W}}^{2}} + \left(\sqrt{2}c_{\theta_{W}}(\delta g_{u_{L}}^{Z} - \delta g_{d_{L}}^{Z}) - g_{WQ}^{h}\right) \frac{s_{\theta_{W}}^{2}}{\sqrt{2}gc_{\theta_{W}}^{2}}$$

$$\kappa_{ZZ} = \frac{1}{c_{\theta_{W}}^{2}} (\kappa_{WW} - 2c_{\theta_{W}}s_{\theta_{W}}\kappa_{Z\gamma} - s_{\theta_{W}}^{2}\kappa_{\gamma\gamma}).$$

$$(2.5)$$

Some of the couplings on the right-hand side of the above equations can be measured extremely precisely. For instance, the two couplings, $\kappa_{Z\gamma}$ and $\kappa_{\gamma\gamma}$, can be bounded very strongly (below per-mille level) by measuring the $h \to \gamma\gamma/\gamma Z$ branching ratios [10, 72]². In addition, the Z-coupling deviations, δg_f^Z , are constrained at the per-mille level by LEP data [12]. As we will see later, studying $W^{\pm}h$ production at high energies would allow us to constrain g_{WQ}^h at the per-mille level. On the other hand, the couplings κ_{VV} and $\delta \hat{g}_{VV}^h$ can be constrained at most at the 1-10% level. Thus, one can safely ignore the strongly-constrained couplings to obtain the direct relationships,

$$\delta \hat{g}_{ZZ}^{h} \approx \delta \hat{g}_{WW}^{h} - \frac{s_{\theta_{W}}^{2}}{c_{\theta_{W}}^{2}} \kappa_{WW},$$

$$\kappa_{ZZ} \approx \frac{\kappa_{WW}}{c_{\theta_{W}}^{2}},$$
(2.6)

which hold up to a very good approximation. We will utilise these relationships in order to combine our results from $W^{\pm}h$ and Zh modes to obtain our final bounds on the CP-even vertices.

As far as the *CP*-odd couplings are concerned there are 4 of them including those corresponding to $\frac{\hbar}{2v}A_{\mu\nu}\tilde{A}^{\mu\nu}$ and $\frac{\hbar}{2v}A_{\mu\nu}\tilde{Z}^{\mu\nu}$. The latter two couplings are, however, not

¹This analysis is in the spirit of Ref. [14] but with a different choice of primary/independent observables. Indeed, we include in our list the anomalous Higgs couplings, g_{WQ}^h and κ_{ZZ} , rather than the anomalous triple gauge couplings (TGC) $\delta \kappa_{\gamma}$ and δg_1^Z . As we will see, the bounds on the anomalous Higgs couplings are comparable or better than those expected for the TGCs.

²This might seem surprising, as the branching ratios themselves are not constrained at this level. Recall, however, that the SM $h \to \gamma \gamma / \gamma Z$ rates are loop suppressed, so that even an $\mathcal{O}(10\%)$ uncertainty in the branching ratios translate to per-mille level bounds on these couplings.

precisely measurable as in the *CP*-even case. Thus an analog of the above procedure to correlate $\tilde{\kappa}_{WW}$ and $\tilde{\kappa}_{ZZ}$ is not possible.

Finally we also have the correlation,

$$g_{Zf}^{h} = 2\delta g_{f}^{Z} + \frac{2gY_{f}t_{\theta_{W}}^{2}}{c_{\theta_{W}}} \left(\kappa_{WW} - \kappa_{\gamma\gamma} - \kappa_{Z\gamma}\frac{c_{\theta_{W}}}{s_{\theta_{W}}}\right) - \left(2(\delta g_{u_{L}}^{Z} - \delta g_{d_{L}}^{Z}) - \frac{\sqrt{2}}{c_{\theta_{W}}}g_{WQ}^{h}\right)(T_{3} + Y_{f}t_{\theta_{W}}^{2}), \qquad (2.7)$$

which can also be translated to a correlation between the coupling $g_{Z\mathbf{p}}^{h}$ in Eq. (2.3) and those in the right hand side above.

Connection to anomalous Triple Gauge Couplings The operators in Table 1 also contribute to anomalous Triple Gauge Couplings (TGC) as follows,

$$\delta g_1^Z = \frac{1}{2s_{\theta_W}^2} \frac{\delta m_Z^2}{m_Z^2} \tag{2.8}$$

$$\delta\kappa_{\gamma} = \frac{1}{t_{\theta_W}} \frac{v^2}{\Lambda^2} c_{HWB} \,. \tag{2.9}$$

Using the above equation together with Eq. 2.1 and Eq. 2.4 we can obtain the following correlations between the and TGCs and the Higgs couplings to gauge bosons,

$$g_{WQ}^{h} = \sqrt{2}c_{\theta_{W}} \left(\delta g_{u_{L}}^{Z} - \delta g_{d_{L}}^{Z} - gc_{\theta_{W}}\delta g_{1}^{Z}\right)$$
(2.10)

$$\kappa_{WW} = \delta \kappa_{\gamma} + \kappa_{\gamma\gamma} + \kappa_{Z\gamma} \frac{c_{\theta_W}}{s_{\theta_W}}.$$
(2.11)

While Wh production at high energies constrains g_{WQ}^h , the linear combination in the right hand side of Eq. (2.10) is precisely the EFT direction constrained by high energy WZproduction. This connection between Wh and WZ production is a consequence of the Goldstone boson equivalence theorem as explained in Ref. [75]. In Sec. 6.2.4 we will use the above relations to compare our bounds with TGC bounds obtained from double gauge boson production.

3 Angular moments for the $pp \to V(\ell \ell)h(b\bar{b})$ process in the Dimension-6 SMEFT

In this section we come to the central topic of this work and discuss how the full angular distributions in the $pp \rightarrow V(\ell\ell)h(b\bar{b})$ processes, at a given energy, can be expressed in terms of a finite number of basis functions, both in the SM and D6 SMEFT. The corresponding coefficients of these functions are the so called angular moments for these processes. We start at the level of $ff \rightarrow V(\ell\ell)h(b\bar{b})$ and then discuss the experimental subtleties that arise in the extraction of these angular moments for $pp \rightarrow W^{\pm}(\ell\nu)h(b\bar{b})$ and $pp \rightarrow Z(\ell^{+}\ell^{-})h(b\bar{b})$. As we will require the two *b*-jets arising from the Higgs decay to form a fat jet in our analysis, we will effectively consider the three body final state of the fat jet and two leptons in this section.

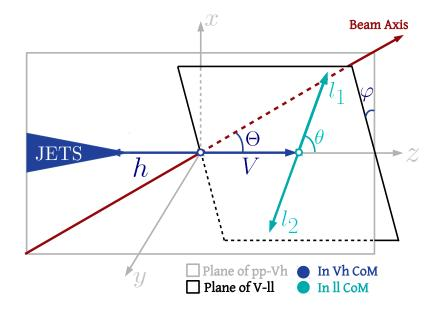


Figure 1. Diagram showing the angles that can completely characterise our final state. Note the use of two different frames of reference: the CoM frame of the Vh system (in which φ and Θ are defined) and the CoM frame of V (in which θ is defined). The Cartesian axes $\{x, y, z\}$ are defined by the Vh centre-of-mass frame, with z identified as the direction of the V-boson; y identified as the normal to the plane of V and the beam axis; x defined so that it completes the right-handed set.

3.1 Angular moments at the $ff \rightarrow Vh$ level

The helicity amplitude formalism is the most convenient way to arrive at the full angular and energy dependance of the $ff \to V(\ell\ell)h(b\bar{b})$ amplitude. Starting at the $2\to 2$ level, $f(\sigma)\bar{f}(-\sigma) \to Vh$, these helicity amplitudes are given by,

$$\mathcal{M}_{\sigma}^{\lambda=\pm} = \sigma \frac{1 + \sigma \lambda \cos \Theta}{\sqrt{2}} G_V \frac{m_V}{\sqrt{\hat{s}}} \left[1 + \left(\frac{g_{Vf}^h}{g_f^V} + \hat{\kappa}_{VV} - i\lambda \hat{\tilde{\kappa}}_{VV} \right) \frac{\hat{s}}{2m_V^2} \right]$$
$$\mathcal{M}_{\sigma}^{\lambda=0} = -\frac{\sin \Theta}{2} G_V \left[1 + \delta \hat{g}_{VV}^h + 2\hat{\kappa}_{VV} + \delta g_f^Z + \frac{g_{Vf}^h}{g_f^V} \left(-\frac{1}{2} + \frac{\hat{s}}{2m_V^2} \right) \right], \qquad (3.1)$$

where,

$$\hat{\kappa}_{WW} = \kappa_{WW},$$

$$\hat{\kappa}_{ZZ} = \kappa_{ZZ} + \frac{Q_f e}{g_f^Z} \kappa_{Z\gamma},$$

$$\hat{\tilde{\kappa}}_{ZZ} = \tilde{\kappa}_{ZZ} + \frac{Q_f e}{g_f^Z} \tilde{\kappa}_{Z\gamma},$$
(3.2)

and $G_{Z,W} = \frac{gg_f^2}{c_{\theta_W}}, \frac{g^2}{\sqrt{2}}, \lambda = \pm 1$ and $\sigma = \pm 1$ are, respectively, the helicities of the Z-boson and initial-state fermions, and $g_f^Z = g(T_3^f - Q_f s_{\theta_W}^2)/c_{\theta_W}$ and $g_f^W = g/\sqrt{2}$; $\sqrt{\hat{s}}$ is the partonic centre-of-mass energy. The above expressions hold both for quark and leptonic initial states. In Eq. (3.1) above, we have kept only the terms with leading powers of $\sqrt{\hat{s}}/m_V$ both for the SM and D6 SMEFT (the subdominant terms are smaller by, at least, factors of m_V^2/\hat{s}). We have, however, retained the next-to-leading EFT contribution for the $\lambda = 0$ mode, as an exception, in order to keep the leading effect amongst the terms proportional to $\delta \hat{g}_{VV}^h$. The full expressions for the helicity amplitudes including the SMEFT corrections can be found in Ref. [76]. The above expressions assume that the fermion momentum is in the positive z-direction of the lab frame. The expressions for the case where the anti-fermion has momentum in the positive z-direction can be obtained by making the replacement $\sigma \to -\sigma$. Above, we have not included the effect of a Vff coupling deviation $(\delta g_f^V$ in Eq. (2.1)) above which we will incorporate at the end of this section.

It is worth emphasising that for both the SM and D6 SMEFT, only contributions up to the J = 1 helicity amplitude appear. For the SM this is because the $ff \rightarrow Vh$ process is mediated by a spin-1 gauge boson. For the D6 SMEFT, in addition to diagrams with spin 1 exchange, there is also the contribution from the contact term in Eq. (2.1). As this contact term is exactly the vertex that would arise by integrating out a heavy spin-1 particle, even in the D6 SMEFT only contributions up to J = 1 exist. This fact will no longer be true at higher orders in the EFT expansion where higher-J amplitudes will also get contributions.

At the $2 \rightarrow 3$ level, the amplitude can be most conveniently written in terms of φ and θ , the azimuthal and polar angle of the of the negatively charged lepton for $V = W^-, Z$ and the neutrino for $V = W^+$, in the V rest frame in the coordinate system defined in Fig. 2,

$$\mathcal{A}(\hat{s},\Theta,\theta,\varphi) = \frac{-ig_{\ell}^{V}}{\Gamma_{V}} \sum_{\lambda} \mathcal{M}_{\sigma}^{\lambda}(\hat{s},\Theta) d_{\lambda,1}^{J=1}(\theta) e^{i\lambda\hat{\varphi}}, \qquad (3.3)$$

where g_{ℓ}^{V} is defined below Eq. (3.1), Γ_{V} is the V-width, and $d_{\lambda,1}^{J=1}(\hat{\theta})$ are the Wigner functions,

$$d_{\pm 1,1}^{J=1} = \tau \frac{1 \pm \tau \cos \theta}{\sqrt{2}}, \ d_{0,1}^{J=1} = \sin \theta,$$
(3.4)

with τ being the lepton helicity. We have assumed a SM amplitude for the V-decay; modifications due to a $V\ell\ell$ coupling deviation will be included at the end of this section. For $V = W^{\pm}$ we always have $\tau = -1$. We can now obtain the squared amplitude with the full angular dependence using Eq.(3.1-3.4),

$$\sum_{\tau} |\mathcal{A}(\hat{s}, \Theta, \theta, \varphi)|^2 = \sum_{i} a_i(\hat{s}) f_i(\Theta, \theta, \varphi) , \qquad (3.5)$$

where we have summed over the final lepton helicity. The $f_i(\Theta, \theta, \varphi)$ are the 9 functions we obtained by squaring the sum of the 3 helicity amplitudes in the right-hand side of Eq. (3.3), see also [38, 77, 78]. Explicitly these are,

$$f_{LL} = S_{\Theta}^2 S_{\theta}^2,$$

$$f_{TT}^1 = C_{\Theta} C_{\theta},$$

$$f_{TT}^2 = (1 + C_{\Theta}^2)(1 + C_{\theta}^2),$$

$$f_{LT}^1 = C_{\varphi} S_{\Theta} S_{\theta},$$

$$f_{LT}^2 = C_{\varphi} S_{\Theta} S_{\theta} C_{\Theta} C_{\theta},$$

$$\tilde{f}_{LT}^1 = S_{\varphi} S_{\Theta} S_{\theta},$$

$$\tilde{f}_{LT}^2 = S_{\varphi} S_{\Theta} S_{\theta} C_{\Theta} C_{\theta},$$

$$f_{TT'}^2 = C_{2\varphi} S_{\Theta}^2 S_{\theta}^2,$$

$$\tilde{f}_{TT'} = S_{2\varphi} S_{\Theta}^2 S_{\theta}^2,$$

(3.6)

where $S_{\alpha} = \sin \alpha$, $C_{\alpha} = \cos \alpha$. The subscripts of the above functions denote the Vpolarisation of the two interfering amplitudes, with TT' denoting the interference of two transverse amplitudes with opposite polarisations. The corresponding coefficients a_i are the so-called angular moments for this process, which completely characterise the multidimensional angular dependance of this process at a given energy \hat{s} . The expressions for these angular moments in terms of the vertex couplings in Eq. (2.1) are given in Table 2. Note the factor,

$$\epsilon_{RL} = \frac{(g_{l_R}^V)^2 - (g_{l_L}^V)^2}{(g_{l_R}^V)^2 + (g_{l_L}^V)^2}, \qquad (3.7)$$

in some of the moments, which arises from the sum over τ in Eq. (3.5).

It is worth emphasising an important conceptual point here. The cross-helicity moment functions, *i.e.*, the last six functions in Eq. (3.6), integrate to zero over the full phase space of the V-decay products. This is expected as the two amplitudes corresponding to different helicities at the level of the V-boson cannot interfere. If we look at the phase space of the decay products differentially, however, the corresponding angular moments carry very useful information. As one can verify from Table 2, for instance, the leading contribution of the κ_{ZZ} ($\tilde{\kappa}_{ZZ}$) coupling is to to the moment a_{LT}^2 (\tilde{a}_{LT}^2). As pointed out in Ref. [40], this effect can be recovered only if we study the triple differential with respect to all three angles, *i.e.*, an integration over any of the three angles makes the basis functions f_{LT}^2 and \tilde{f}_{LT}^2 vanish. This is an example of an 'interference resurrection' study, see also Refs. [34, 42–45], where interference terms absent at the inclusive level are 'recovered' by analysing the phase space of the decay products differentially.

It is possible that not all of these angular moments will be relevant or observable for a given initial and final state. Before considering in detail the case of the $pp \to V(ll)h$ process, our main focus, let us briefly comment on which of these angular moments are accessible to lepton colliders. For the $e^+e^- \to Z(\ell^+\ell^-)h$ process in lepton colliders, all nine angular moments can be measured. However, three of them, namely a_{TT}^1 , a_{LT}^1 and \tilde{a}_{LT}^1 , are suppressed by the factor of $|\epsilon_{RL}| = 0.16$, which is accidentally small due to the numerical closeness of the couplings $g_{l_L}^Z$ and $g_{l_R}^Z$.

$$\begin{array}{c|c} a_{LL} & \frac{\mathcal{G}_{V}^{2}}{4} \Big[1 + 2\delta \hat{g}_{VV}^{h} + 4\hat{\kappa}_{VV} + 2\delta g_{f}^{Z} + \frac{g_{Vf}^{h}}{g_{f}^{Y}} (-1 + 4\gamma^{2}) \Big] \\ a_{TT}^{1} & \frac{\mathcal{G}_{V}^{2}\sigma\epsilon_{RL}}{2\gamma^{2}} \Big[1 + 4 \left(\frac{g_{Vf}^{h}}{g_{f}^{Y}} + \hat{\kappa}_{VV} \right) \gamma^{2} \Big] \\ a_{TT}^{2} & \frac{\mathcal{G}_{V}^{2}}{8\gamma^{2}} \Big[1 + 4 \left(\frac{g_{Vf}^{h}}{g_{f}^{Y}} + \hat{\kappa}_{VV} \right) \gamma^{2} \Big] \\ a_{LT}^{1} & -\frac{\mathcal{G}_{V}^{2}\sigma\epsilon_{RL}}{2\gamma} \Big[1 + 2 \left(\frac{2g_{Vf}^{h}}{g_{f}^{Y}} + \hat{\kappa}_{VV} \right) \gamma^{2} \Big] \\ a_{LT}^{2} & -\frac{\mathcal{G}_{V}^{2}}{2\gamma} \Big[1 + 2 \left(\frac{2g_{Vf}^{h}}{g_{f}^{Y}} + \hat{\kappa}_{VV} \right) \gamma^{2} \Big] \\ \tilde{a}_{LT}^{1} & -\mathcal{G}_{V}^{2}\sigma\epsilon_{RL}\hat{\kappa}_{VV}\gamma \\ \tilde{a}_{LT}^{2} & -\mathcal{G}_{V}^{2}\hat{\kappa}_{VV}\gamma \\ \tilde{a}_{TT'}^{2} & \frac{\mathcal{G}_{V}^{2}}{8\gamma^{2}} \Big[1 + 4 \left(\frac{g_{Vf}^{h}}{g_{f}^{Y}} + \kappa_{VV} \right) \gamma^{2} \Big] \\ \tilde{a}_{TT'}^{2} & \frac{\mathcal{G}_{V}^{2}}{8\gamma^{2}} \Big[1 + 4 \left(\frac{g_{Vf}^{h}}{g_{f}^{Y}} + \kappa_{VV} \right) \gamma^{2} \Big] \\ \tilde{a}_{TT'}^{2} & \frac{\mathcal{G}_{V}^{2}}{8\gamma^{2}} \Big[1 + 4 \left(\frac{g_{Vf}^{h}}{g_{f}^{Y}} + \kappa_{VV} \right) \gamma^{2} \Big] \\ \end{array}$$

Table 2. Expressions for the angular moments as a function of the different anomalous couplings in Eq. (2.1) up to linear order. Contributions subdominant in $\gamma = \sqrt{\hat{s}}/(2m_V)$ are neglected, with the exception of the next-to-leading EFT contribution to a_{LL} , which has been retained in order to keep the leading effect of the $\delta \hat{g}_{VV}^h$ term. The factor ϵ_{RL} is defined in text and $\mathcal{G}_V =$ $gg_f^V \sqrt{(g_{l_L}^V)^2 + (g_{l_R}^V)^2/(c_{\theta_W} \Gamma_V)}$, Γ_V being the V-width. The SM part of our results can also be found in [79].

Let us now compare our method, that parametrises the tree-level analytical amplitude in terms of angular moments, to other methods that construct observables/discriminants using the full analytical amplitude such as the Matrix Element Likelihood Analysis (MELA) [105] framework which is closely related to Optimal Observables [???] and the Matrix-Element Method [57, 58]. These approaches are similar in spirit to ours but in all these cases the amplitude is expressed in terms of amplitude coefficients that are ultimately anomalous couplings or Wilson coefficients. This makes the corresponding observables more complicated and less intuitive. The optimal observable for a given coupling, for instance, will involve the full interference term due to that coupling and will be a linear combination over many moments. It will thus have a complicated distribution that cannot be easily visualised. On the other hand, our approach using angular moments is very transparent physically. If moment shows a deviation we can pinpoint the experimental distribution as well as the helicity amplitudes that are being affected.

3.2 Angular moments for the $pp \rightarrow Z(\ell \ell)h(b\bar{b})$ process

The first thing to note about the LHC is that the direction of the quark is not always in the same direction in the lab frame. The expressions in Table 2 are for the case where the quark moves in the positive z-direction. For the other case where the antiquark momentum is in the z-direction, as stated below Eq. (3.2), one can obtain the corresponding expressions for the angular moments by making the substitution $\sigma \to -\sigma$. The angular moments a_{TT}^1 , a_{LT}^1

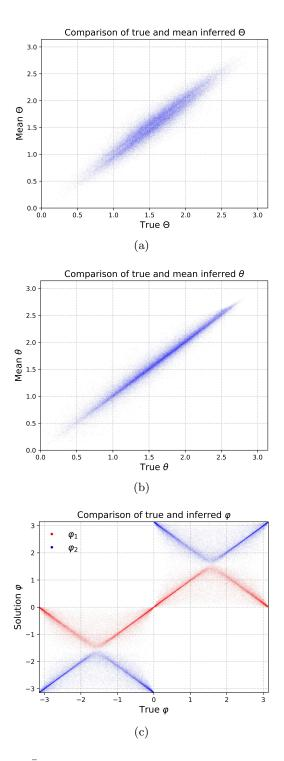


Figure 2. In the $W^{\pm}(l\nu)h(b\bar{b})$ process, the ambiguity in the *z* momentum of the neutrino leads to two possible values of each of the three angles. Plots (a) and (b) above show the scatter plot for the mean of the solutions for Θ and θ vs the true value. Plot (c) includes two solutions for φ (shown in red and blue) in a scatter plot vs the true value.

and \tilde{a}_{LT}^1 thus vanish once we average over both these possibilities. It should be possible to recover some of this information by keeping track of the direction of the Zh system as this is strongly correlated with the direction of the quark as the (valence) quark is generally more energetic than the anti-quark at high invariant masses. Thus, if the dataset is split into two parts according to the direction of the Zh system it should be possible to extract these three moments also . We will explore this possibility in future work.³

We are thus left with the 6 moments. At high energy, a_{LL} dominates over all other moments in the SM. The largest BSM contribution at high energies is also to a_{LL} from the linear combination $g_{Z\mathbf{p}}^h$, see Eq. (2.3), that arises from averaging over the initial state flavour and polarisation [35]. The contribution due to $g_{Z\mathbf{p}}^h$ grows quadratically with energy and this coupling can thus be measured very precisely as we will see in Sec. 6.2, this was also discussed in detail in Ref. [35].

Once $g_{Z\mathbf{p}}^h$ has been precisely measured we can use the remaining information in the angular moments to constrain the coupling $\delta \hat{g}_{ZZ}^h$ and the linear combinations,

$$\begin{aligned} \kappa_{ZZ}^{\mathbf{p}} &= \kappa_{ZZ} + 0.3 \ \kappa_{Z\gamma} \\ \tilde{\kappa}_{ZZ}^{\mathbf{p}} &= \tilde{\kappa}_{ZZ} + 0.3 \ \tilde{\kappa}_{Z\gamma} \,, \end{aligned} \tag{3.8}$$

that enter, respectively, the *CP*-even and odd angular moments at the $pp \to Z(\ell\ell)h(b\bar{b})$ level. The coefficient of $\kappa_{Z\gamma}$ and $\tilde{\kappa}_{Z\gamma}$ above arise again by appropriately averaging Eq. (3.2) over the initial-state flavours and polarisations. Recall, however, that there is a very strong bound on $\kappa_{Z\gamma}$, see Sec. 2, so that the above linear combination effectively reduces to only κ_{ZZ} to a very good approximation.

Consider now the angular moment a_{TT}^2 and the contribution to a_{LL} sub-dominant in γ , see Table 2, which is unconstrained even after the strong bound on g_{Zp}^h . First of all, the total rate of the $pp \to Z(l^+l^-)h(b\bar{b})$ process depends only on the two moments a_{LL} and a_{TT}^2 as all other non-vanishing moments are coefficients of cross-helicity terms that vanish upon integration over φ , see Eq. (3.6). The rate itself can constrain a linear combination of $\delta \hat{g}_{ZZ}^h$ and $\kappa_{ZZ}^{\mathbf{p}}$. Additionally, these two moments also carry the information of the joint distribution of the events with respect to (θ, Θ) , which, along with the total rate, can in principle be used to constrain $\delta \hat{g}_{ZZ}^h$ and $\kappa_{ZZ}^{\mathbf{p}}$ simultaneously. We find in our final analysis, however, that the joint (θ, Θ) distribution in the events surviving our cuts is not very effective in simultaneously constraining these couplings. The main reason for this is that the Θ -distribution gets distorted with respect to the original theoretical form because of the experimental cuts necessary for our boosted Higgs analysis. In particular, we require $p_T^h > 150 \text{ GeV}$, which eliminates forward events. Another effect that could further distort the distribution is radiation of hard jets.⁴ As θ and Θ appear in a correlated way in the amplitude, these effects also deform the θ -distribution, but to a smaller extent. For this

³We thank the anonymous referee for suggesting this idea.

⁴If required, this effect can be mended by applying an active boost of the ZH system to be on the collision axis, or by requiring that the transverse momentum of all the final-state particles, excluding additional jets, is small compared to the hard scale of the event. The latter is preferable compared to a jet veto as it avoids jet reconstruction uncertainties [75].

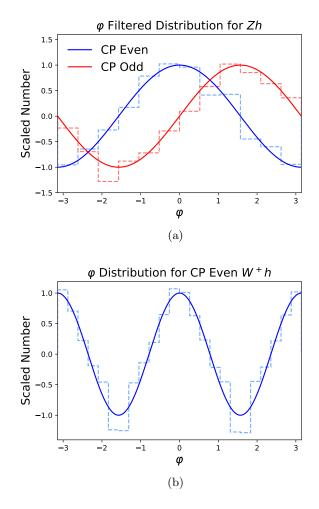


Figure 3. (a) Weighted φ -distributions for two different Monte-Carlo samples for the Zh mode with the EFT couplings, κ_{ZZ} and $\tilde{\kappa}_{ZZ}$, respectively, turned on. The events used include showering and hadronisation and are those passing all selection cuts. To show the effect of the angular moments, a_{LT}^1 and \tilde{a}_{LT}^1 , we take the weight of each event to be the sign of $\sin(2\theta)\sin(2\Theta)$. We then show the histogram with respect to φ and obtain the expected shapes for the two samples; (b) Regular φ -distributions for a Monte-Carlo sample for the Wh mode with a non-zero value for the EFT coupling κ_{WW} . We see the effect of the angular moment $a_{TT'}$, the only angular moment that survives after integrating over θ and Θ , and averaging over the two solutions. The events used are those passing all cuts. The angular moment \tilde{a}_{LT}^1 can also be extracted in Wh production but its effect can be seen only in a weighted distribution like in (a).

reason, as discussed in Sec. 4.2, we will isolate a_{LL} and a_{TT}^2 using only the θ -distribution in our final analysis, in order to obtain better bounds.

Much more reliable are the φ distributions, which preserve their original shape to a large extent. We show in Fig. 3(a), for instance, the φ distributions corresponding to an enhanced a_{LT}^2 and \tilde{a}_{LT}^2 , for events that include the effect of jet radiation and pass all experimental cuts to be described in Sec. 5. We see the expected sinusoidal and cosinusoidal φ -dependences despite all these effects.

The information for the φ -dependence is carried by the angular moments a_{LT}^2 and $a_{TT'}$ in the *CP*-even case, which can be measured to constrain the linear combination $\kappa_{ZZ}^{\mathbf{p}}$, assuming again that g_{Vf}^{h} is already precisely constrained. Among these, as identified in Ref. [40], the leading contribution is from a_{LT}^2 , as it is larger relative to $a_{TT'}$ by a factor of γ , see Table 2. This moment provides the strongest bound on the above linear combination in our analysis but can be accessed only by looking at the joint distribution of $(\theta, \Theta, \varphi)$. A standard analysis that integrates over any of these three angles would miss this effect completely.

Finally the *CP*-odd coupling, $\tilde{\kappa}_{ZZ}^{\mathbf{p}}$, cannot be constrained without using φ information contained in \tilde{a}_{LT}^2 and $\tilde{a}_{TT'}$. Again, the leading effect contained in \tilde{a}_{LT}^2 is highly non-trivial and can only be accessed by utilising the triple differential distribution with respect to $(\theta, \Theta, \varphi)$.

Before moving to the next subsection, we would like to comment that the distortion of the distribution due to experimental cuts and jet radiation does not invalidate our analysis. That is to say, while these effects perhaps reduce our sensitivity compared to the idealised case, as we will discuss later, these effects will already be factored into our uncertainty estimates. Moreover, our final analysis does not depend too much on the precise shape of the Θ -distribution, as we rely more on the θ and especially φ distributions.

3.3 Angular moments for the $pp \to W(\ell \ell)h(b\bar{b})$ process

Much of the discussion in the previous section is also relevant here. Once again averaging over the initial quark-antiquark direction gets rid of the angular moments a_{TT}^1 , a_{LT}^1 and $\tilde{a}_{LT}^{1.5}$. The high energy amplitude is again dominated by a_{LL} both in the SM and EFT. In the EFT case, the quadratically growing contribution due to g_{WQ}^h can be used to strongly constrain it. The discussion about the distortion of the Θ -distributions and its effect on extracting the moments a_{LL} and a_{TT}^2 also holds for this case.

The main difference from $pp \to Z(\ell\ell)h(b\bar{b})$ arises in the φ -distributions. A complication arises from the fact that the neutrino four momentum is experimentally inaccessible. Imposing energy and momentum condition and assuming an on-shell W-boson yields two possible solutions for the neutrino four momentum, *i.e.*, two solutions for the z-component of the neutrino momentum in the lab frame, the p_T being equal for both solutions. While Θ, θ and the final-state invariant mass converge for the two solutions, especially at high energies [34], the values of φ for the two solutions do not converge, and in fact are related to each other as $\varphi_2 = \pi - \varphi_1$ to a very good approximation. In our analysis we average over Θ, θ and the final-state invariant mass, but keep both φ solutions with equal weight. This has the consequence that the functions $\cos \varphi$ and $\sin 2\varphi$ vanish when averaged over these two possibilities, resulting in the vanishing of the moments a_{LT}^1 , a_{LT}^2 and $\tilde{a}_{TT'}$, see Eq. (3.6).

⁵As in the previous section keeping track of the direction of the Wh system will help us recover some of this information. In this case, however, there is the further complication that this direction is unknown because of the two-fold ambiguity in the p_z of the neutrino. Thus only events, where both solutions for the neutrino p_z yield the same Wh direction, can be used to recover the effect of these moments.

In Fig. 2(a)-2(c) we show, for the three angles, a scatter plot between the truth and reconstructed values obtained after our collider analysis described in Sec. 5. For Θ and θ , we use for the reconstructed value the mean of the two solutions, whereas for φ , we populate the scatter plot with both solutions. It is clear from Fig. 2(c) that we have $\varphi_1 + \varphi_2 = \pi$ to a very good approximation. While Fig. 2(a)-2(c) show that the angles can be reconstructed quite well, the procedure is not exact, as we have assumed that W is on-shell and did not properly take into account radiation of hard extra jets. In fact, for some rare events the virtuality of the W-boson is so high that no real solutions exist for the neutrino p_z , if we assume an on-shell W-boson; we neglect such events in our analysis.

In Fig. 3(b) we show the φ -distribution for EFT events that finally survive the collider analysis discussed in Sec. 5. We again see the expected $\cos(2\varphi)$ shape corresponding to $a_{TT'}$, which is the only moment that survives integration over the other two angles and the averaging over the two solutions (see also [80]). The difference in the true and reconstructed distributions at $\varphi = \pm \pi/2$ is related to fact that we discard events where the neutrino four momentum solutions are complex [34].

So far we have not considered the effect of Vff, Vll and hbb coupling deviations due to D6 operators. All these coupling deviations are like $\delta \hat{g}_{VV}^h$ in that they simply rescale the SM amplitude and thus all SM distributions. Their effect can thus be incorporated by making the replacement in Table 2 and elsewhere,

$$\delta \hat{g}_{VV}^h \to \delta \hat{g}_{VV}^h + \delta \hat{g}_{bb}^h + \frac{2\delta g_f^V}{g_f^V} + \frac{2\delta g_l^V}{g_l^V}.$$
(3.9)

Of the above couplings, while the $\delta g_{f,l}^V$ couplings are very precisely constrained to be close to zero, the effect of $\delta \hat{g}_{bb}^h$ cannot be ignored.

4 The Method of Moments

 \Rightarrow

4.1 Basic idea

As we have seen in Sec. 3, the squared amplitudes for our processes can be decomposed into a set of angular structures, $f_i(\Theta, \theta, \varphi)$, whose contributions are parameterised by the associated coefficients, the so-called angular moments, a_i . We would like to extract these coefficients in a way that best takes advantage of all the available angular information. In principle, this can be done by a full likelihood fit, but here we use the method of moments [48, 50, 51]. This method has its advantages – especially if the number of events is not too large [51]. This method involves the use of an analog of Fourier analysis to extract the angular moments. Essentially, we look for weight functions, $w_i(\Theta, \theta, \varphi)$, that can uniquely extract the coefficients, a_i , i.e.,

$$\int_{0}^{\pi} d\theta \int_{0}^{\pi} d\Theta \int_{0}^{2\pi} d\varphi \sum_{i} (a_{i}f_{i})w_{j}\sin\theta\sin\Theta = a_{j},$$
$$\int_{0}^{\pi} d\theta \int_{0}^{\pi} d\Theta \int_{0}^{2\pi} d\varphi f_{i}w_{j}\sin\theta\sin\Theta = \delta_{ij}.$$
(4.1)

Assuming that the weight functions are linear combinations of the original basis functions,

$$w_i = \lambda_{ij} f_j, \tag{4.2}$$

we can use Eq. (4.1) to show that the matrix $\lambda_{ij} = M_{ij}^{-1}$, where,

$$M_{ij} = \int_0^\pi d\theta \int_0^\pi d\Theta \int_0^{2\pi} d\varphi f_i f_j \sin \theta \sin \Theta.$$
(4.3)

For the set of basis functions in Eq. (3.6), the resulting matrix is given by,

$$M = \begin{pmatrix} \frac{512\pi}{225} & 0 & \frac{128\pi}{25} & 0 & 0 & 0 & 0 & 0 & 0 \\ 0 & \frac{8\pi}{9} & 0 & 0 & 0 & 0 & 0 & 0 & 0 \\ \frac{128\pi}{25} & 0 & \frac{6272\pi}{225} & 0 & 0 & 0 & 0 & 0 & 0 \\ 0 & 0 & 0 & \frac{16\pi}{9} & 0 & 0 & 0 & 0 \\ 0 & 0 & 0 & 0 & \frac{16\pi}{9} & 0 & 0 & 0 \\ 0 & 0 & 0 & 0 & 0 & \frac{16\pi}{225} & 0 & 0 \\ 0 & 0 & 0 & 0 & 0 & 0 & \frac{256\pi}{225} & 0 \\ 0 & 0 & 0 & 0 & 0 & 0 & 0 & \frac{256\pi}{225} \end{pmatrix},$$
(4.4)

where we have organised the basis functions in the order in which they appear in Eq. (3.6).

It is convenient to go to a basis such that M_{ij} and thus its inverse λ_{ij} , are diagonal. This can be achieved by an orthogonal rotation,

$$\hat{f}_1 = \cos\beta f_{LL} - \sin\beta f_{TT}^2,$$

$$\hat{f}_3 = \sin\beta f_{LL} + \cos\beta f_{TT}^2,$$
(4.5)

by an angle,

$$\tan\beta = -\frac{1}{2}(5+\sqrt{29}). \tag{4.6}$$

In the new fully-orthogonal basis, $\vec{f} = \{\hat{f}_1, f_{TT}^1, \hat{f}_3, f_{LT}^1, f_{LT}^2, \tilde{f}_{LT}^1, \tilde{f}_{LT}^2, f_8, f_9\}$, the rotated matrix $M \to \hat{M}$ reads,

$$\hat{M} = \operatorname{diag}\left(\frac{64\pi}{225}\xi_{+}, \frac{8\pi}{9}, \frac{64\pi}{225}\xi_{-}, \frac{16\pi}{9}, \frac{16\pi}{225}, \frac{16\pi}{9}, \frac{16\pi}{225}, \frac{256\pi}{225}, \frac{256\pi}{225}\right)$$
(4.7)

with $\xi_{\pm} = (53 \pm 9\sqrt{29})$. This is the matrix $\hat{\lambda}_{ij}^{-1}$, so that the weight functions in the rotated basis are,

$$w_i = \hat{M}_{ij}^{-1} f_j. (4.8)$$

We are now able to convolute our event distributions with these weight functions to extract values for the coefficients in the new basis,

$$\{\hat{a}_1, a_{TT}^1, \hat{a}_3, a_{LT}^1, a_{LT}^2, \tilde{a}_{LT}^1, \tilde{a}_{LT}^2, a_{TT'}, \tilde{a}_{TT'}\}$$
(4.9)

which can then be rotated back if we are interested in the moments in the original basis.

4.2 Alternative weight functions for a_{LL} and a_{TT}^2

The above algorithm to extract the moments, systematically generates the set of weight functions, but this set is not unique. For instance, a function proportional to $\cos 2\varphi$ can also be the weight function for $f_{TT'}$. As we mentioned in Sec. 3, the Θ distribution suffers distortions to its original shape due to experimental cuts and other effects. For this reason, the extraction of a_{LL} and a_{TT}^2 using the weight functions derived above does not give optimal results. To avoid this, we can use weight functions only involving θ to extract these two moments.

Let us integrate Eq. (3.5) over the Θ and φ to keep only the θ dependance,

$$\int d\varphi d\Theta \sin \Theta \sum_{\tau} |\mathcal{A}(\hat{s}, \Theta, \theta, \varphi)|^2 = a'_{LL} f'_{LL}(\theta) + a^{2'}_{TT} f^{2'}_{TT}(\theta)$$
$$= a'_{LL} \sin^2 \theta + a^{2'}_{TT} (1 + \cos^2 \theta), \qquad (4.10)$$

where a'_{LL} and $a^{2'}_{TT}$ are related to the original moments a_{LL} and a^2_{TT} as follows,

$$a'_{LL} = \frac{8\pi}{3}a_{LL}, \qquad a^{2'}_{TT} = \frac{16\pi}{3}a^2_{TT}.$$
 (4.11)

Now, following the steps in Sec. 4.1, we carry out a rotation,

$$\hat{f'}_{1} = \cos\beta' f'_{LL} - \sin\beta' f^{2'}_{TT}, \hat{f'}_{3} = \sin\beta' f'_{LL} + \cos\beta' f^{2'}_{TT},$$
(4.12)

to diagonalise the matrix in Sec. 4.3. In this case, the angle of rotation is given by $\tan \beta' = 1$. In this basis, the weight functions are proportional to $\hat{f'}_1$ and $\hat{f'}_3$, given by,

$$\hat{w}_{1}'(\theta) = \hat{f}_{1}'(\theta) \frac{3(\sqrt{61} - 9)}{16},$$

$$\hat{w}_{3}'(\theta) = \hat{f}_{3}'(\theta) \frac{3(\sqrt{61} + 9)}{16}.$$
 (4.13)

Convoluting the observed distribution with these weight functions yields \hat{a}'_1 and \hat{a}'_3 , which can be rotated back to give a'_{LL} and $\hat{a}^{2'}_{TT}$ and finally a_{LL} and \hat{a}^2_{TT} using Eq. (4.11). Using these alternative weight functions is equivalent to using only the information in the θ distribution to extract these two moments and ignoring the distorted Θ distribution. This will improve the final bounds we obtain in Sec. 6.2. For clarity, we denote the full set of angular moments in this particular orthonormal basis,

$$\{\hat{a}'_1, a^1_{TT}, \hat{a}'_3, a^1_{LT}, a^2_{LT}, \tilde{a}^1_{LT}, \tilde{a}^2_{LT}, a_{TT'}, \tilde{a}_{TT'}\}.$$
(4.14)

Note that the other moment functions corresponding to a_{LT}^2 , \tilde{a}_{LT}^2 , $a_{TT'}$ and $\tilde{a}_{TT'}$ also depend on Θ but we did not choose alternate weight functions for them because we checked that these moments can be accurately determined despite the deformations in the Θ distributions. The reason for this is probably the fact that the φ -distributions are well preserved even after showering, hadronisation and experimental cuts and the moment functions include simple trigonometric functions of φ , such as $\sin 2\varphi$ and $\cos 2\varphi$, that can be neatly separated just using the φ distributions. As far as a_{LT}^2 and \tilde{a}_{LT}^2 are concerned it is impossible to chose weight functions independent of θ and Θ because the corresponding functions vanish when integrated over these angles. It is still possible to accurately determine these angular moments because despite the deformations, the final θ and Θ distributions are still odd under the two transformations $\Theta \to \pi - \Theta$ and $\theta \to \pi - \theta$ so that these angular moments can still be extracted by convoluting the observed distributions with the existing weight functions.

4.3 Extraction of angular moments and uncertainty estimate

To obtain our sensitivity estimates for the anomalous couplings, we will take as the SM as the null-hypothesis and the expected value of the angular moments would be given by a_i^{SM} . We assume that the experiments would finally measure angular moments that deviate from the SM predictions because of the presence of the EFT couplings. We are interested in the deviation, $(a_i^{EFT} - a_i^{SM})$, where a_i^{EFT} are the experimentally measured angular moments,

$$a_i^{EFT}(M) = \sum_{n=1}^{\hat{N}} w_i(\Theta_n, \theta_n, \varphi_n), \qquad (4.15)$$

that are functions of the EFT couplings. Notice that the convolution in Eq. (4.1) becomes a simple summation over all \hat{N} events in the experimental dataset.

In the absence of the true experimental dataset we will use our simulated SM and EFT samples (see Sec. 5) to estimate the expected value of a_i^{EFT} , a_i^{SM} and the associated statistical uncertainties. We will also take a flat systematic uncertainty on the SM prediction given by $\kappa_{\text{syst}}a_i^{SM}$ where we will take $\kappa_{\text{syst}} = 0.05$ in this work. Again, Eq. (4.1) becomes a simple summation over all the events in our sample,

$$a_i(M) = \frac{\hat{N}}{N} \sum_{n=1}^N w_i(\Theta_n, \theta_n, \varphi_n), \qquad (4.16)$$

where depending on the case at hand we will use either the basis in Eq. (4.9) or the one in Eq. (4.14) for our final analysis. In order to also take energy dependance into account, we have split the events into bins of the final-state invariant mass, with M being the central value of a given bin. Here, N = N(M) is the number of Monte-Carlo events in the sample and $\hat{N} = \hat{N}(M)$ the actual number of events expected, both in the particular invariant-mass bin for a given integrated luminosity. Note that we have changed the normalisation of the angular moments in Eq. (4.16); now $\sum_i a_i f_i$, in any given basis, yields the distribution of the actual number of events expected at a certain integrated luminosity and not the squared amplitude as in Eq. (3.5). For a sufficiently-large number of events, N, the weight functions, w_i , converge to a multivariate Gaussian distribution with a mean and covariance

matrix given by,

$$\bar{w}_{i} = \frac{1}{N} \sum_{n=1}^{N} w_{i}(\Theta_{n}, \theta_{n}, \varphi_{n}),$$

$$\sigma_{ij} = \frac{1}{N-1} \sum_{n=1}^{N} [w_{i} - \bar{w}_{i}] [w_{j} - \bar{w}_{j}]. \qquad (4.17)$$

We find that if we keep increasing N, as soon as it is large enough (say 100), the \bar{w}_i and σ_{ij} approach fixed values. In the orthonormal bases of Eq. (4.9) and Eq. (4.14) we find a covariance matrix that is nearly diagonal.

For a fixed N, if we assume a diagonal covariance matrix, the angular moments in the orthonormal basis converge to Gaussians with mean and standard deviation given by,

$$a_i \pm \delta a_i = \hat{N}\bar{w}_i \pm \sqrt{\hat{N}\sigma_{ii}} \,. \tag{4.18}$$

As a cross-check, we also computed the second term above, δa_i , by splitting our Monte-Carlo sample into parts with \hat{N} events each and computing a_i in each case; the standard deviation of the a_i obtained matches the second term above very closely. This way of estimating the error also shows that any deformation of the original angular distribution due to experimental or QCD effects (see Eq. (3.2)), has been already factored into our uncertainty estimate.

To estimate the final uncertainty on the a_i one must also consider the fact that, N, the expected number of events in the given bin, itself fluctuates statistically. Finally there is the systematic uncertainty on the SM prediction that we mentioned above. Adding all these errors in quadrature we obtain, for the uncertainty in the SM Prediction, a_i^{SM} ,

$$\Sigma_i = \sqrt{\left(\left(\frac{\sqrt{\hat{N}}}{\hat{N}}\right)^2 + \kappa_{\text{syst}}^2\right)(a_i^{SM})^2 + \hat{N}\sigma_{ii}^{SM}}.$$
(4.19)

5 Collider Simulation

In this study, we take into account NLO QCD effects. We work under the MG5_AMC@NLO [81] environment to generate NLO events showered using PYTHIA8 [82, 83]. Inside this framework, real emission corrections are performed following the FKS subtraction method [84], whereas virtual corrections are done using the OPP reduction technique [85]. The MC@NLO formalism [86] takes care of the matching between the LO matrix element and parton shower, thus avoiding double counting. Decay of heavy bosons has been carried out with the help of MADSPIN [87], which retains spin information at tree-level accuracy. We construct our NLO model using FEYNRULES [88] and then employ NLOCT [89] to compute the UV and R_2 counterterms, which are required for the one-loop calculation. UV counterterms are essential to remove ultraviolet divergences that appear at the loop level, whereas R_2 terms originate from the one-loop integrands that carry (n - 4)-dimensional

pieces in the numerators and *n*-dimensional terms in the denominators. As and when required, we manually insert the R_2 terms in the NLO model as the usage of publicly-available NLOCT version is restricted to renormalisable interactions only.

In this work, we focus on three different processes, *i.e.*, $pp \to Zh$ and $pp \to W^{\pm}h$, with the Higgs decaying to a pair of *b*-quarks and the Z/W decaying leptonically. Thus, for the Zh (*Wh*) process, we study the $\ell^+\ell^-b\bar{b}$ ($\ell\nu b\bar{b}$) final states, where $\ell = e, \mu, \tau$. The $q\bar{q} \to Zh$ and $q\bar{q}' \to W^{\pm}h$ processes are generated at NLO QCD, whereas the $gg \to Zh$ channel is generated at LO (which is at one loop). The following analyses are performed at 14 TeV centre-of-mass energy and the predictions are shown for the HL-LHC for an integrated luminosity of 3 ab⁻¹.

5.1 The Zh channel

First we outline the generations of the signal and background samples for the $pp \rightarrow Zh \rightarrow$ $b\bar{b}\ell^+\ell^-$ analysis. While generating the signal samples, *i.e.*, $q\bar{q} \to Zh$, we use the aforementioned NLO model file and interface it with PYTHIA8. We choose dynamic renormalisation and factorisation scales, $\mu_F = \mu_R = m_{Zh}$. We choose NNPDF2.3@NLO as our parton distribution function (PDF) for the NLO signal samples. As mentioned above, for the NLO signal samples we use MADSPIN [87] to decay the heavy bosons. This step is done at LO and hence we correct for the branching ratios following the Higgs working group recommendations. We follow Refs. [35, 40] while generating the background samples. All background samples are generated at LO with NNPDF2.3@LO as the PDF. The dominant backgrounds comprises the $Zb\bar{b}$ and the irreducible SM Zh production. For the $Zb\bar{b}$ production, we consider the tree-level mode as well as the $gg \rightarrow ZZ$ mode at one-loop. Furthermore, we consider reducible backgrounds like Z+ jets and the light jets are misidentified as b-tagged jets (c-jet misidentification is not considered separately), and the fully leptonic decay of $t\bar{t}$. Rather than performing a standard resolved analysis, where one would consider two separate narrow b-tagged jets, here we require a fat jet with its jet parameter R = 1.2. We utilise a modified version of the BDRS algorithm [90] in order to maximise sensitivity. This procedure helps us in maximising the signal by retaining extra radiations and in discriminating electroweak-scale resonant signals from strong QCD backgrounds, see also [91, 92].

To briefly review the BDRS approach, the jets are recombined upon using the Cambridge-Aachen (CA) algorithm [93, 94] with a considerably large cone radius in order to contain the maximum number of decay products ensuing from a resonance. The jet clustering process is then read through backwards and one stops when the mass of a subjet, $m_{j_1} < \mu m_j$ with $\mu = 0.66$, where m_j is the mass of the fatjet. This step is called the *mass drop* and is required to occur without a significant asymmetric splitting,

$$\frac{\min(p_{T,j_1}^2, p_{T,j_2}^2)}{m_j^2} \Delta R_{j_1,j_2}^2 > y_{\text{cut}}$$

where $y_{\text{cut}} = 0.09$. When this condition is not satisfied, the softer subjet, j_2 , is removed from the list and the subjets of j_1 are subjected to the aforementioned criteria. This procedure is repeated iteratively until the aforementioned condition is met. This algorithm terminates when one obtains two subjets, $j_{1,2}$ which abide by the mass drop condition. However, the mass drop algorithm does not improve the resonance reconstruction significantly and more fine-tuning is necessary to segregate the signal from the background. A further step is performed: *filtering*. In this algorithm, the constituents of the subjets j_1 and j_2 are further recombined using the CA algorithm but with a cone radius $R_{\text{filt}} = \min(0.3, R_{b\bar{b}}/2)$. This algorithm chooses only the hardest three filtered subjets in order to reconstruct the resonance. In the original paper [90], the resonance in question is the SM-like Higgs boson and thus the hardest two filtered subjets are required to be *b*-tagged. In the present work, we find that the filtered cone radius $R_{\text{filt}} = \max(0.2, R_{b\bar{b}}/2)$ performs better in reducing the backgrounds. As shown in Ref. [90], the filtering step significantly reduces the active area of the initial fatjet. Finally, we require the hardest two filtered subjets to be *b*-tagged with tagging efficiencies of 70%. Moreover, the misidentification rate of light subjets faking as *b*-subjets is taken as 2%.

One of our goals is to look for new physics effects in high-energy bins and hence it is imperative to generate the signal and background samples with certain generation-level cuts in order to improve statistics. For the $q\bar{q} \rightarrow Zh$ samples generated at NLO, we require a cut on the p_T of the Higgs boson, $p_{T,h} > 150$ GeV. The $Zb\bar{b}$ and $t\bar{t}$ samples are generated with the following cuts: $p_{T,(j,b)} > 15$ GeV, $p_{T,\ell} > 5$ GeV, $|y_j| < 4$, $|y_{b/\ell}| < 3$, $\Delta R_{b\bar{b}/bj/b\ell} > 0.2$, $\Delta R_{\ell\ell} > 0.15$, 70 GeV $< m_{\ell\ell} < 110$ GeV, 75 GeV $< m_{b\bar{b}} < 155$ GeV and $p_{T,\ell\ell} > 150$ GeV. The $Zb\bar{b}$ sample is generated upon merging with an additional matrix element (ME) parton upon using the MLM merging scheme [95]. For the Z+ jets samples, we do not impose any invariant mass cuts in the jets. Furthermore, the sample is merged with three additional partons. Since the backgrounds are generated at LO, we use flat K-factors to bring them at a similar footing to the signal. For the tree-level $Zb\bar{b}$, one loop $gg \rightarrow ZZ$, one loop $gg \rightarrow Zh$ and Z+ jets, we respectively use K-factor values of 1.4 (computed within MG5_AMC@NLO), 1.8 [96], 2 [97] and 1.13, computed within MCFM [98–100].

A cut-based analysis has been done in Ref. [35] and it has been shown that the prowess of a multivariate analysis exceeds that of a simple cut-and-count analysis. Thus, in this work we do not revisit the cut-and-count analysis and delve directly into the multivariate formulation. We start by constructing fatjets with cone radii of R = 1.2. Furthermore, we require these fatjets to have $p_T > 80$ GeV and to lie within a rapidity, |y| < 2.5. We employ FASTJET [101] in constructing the jets. Moreover, we isolate the leptons (e, μ) upon demanding that the total hadronic activity deposited around a cone radius of R = 0.3 can at most be 10% of its transverse momentum. The leptons are also required to have $p_T > 20$ GeV and have rapidity, |y| < 2.5. In our setup, every non-isolated object is considered to be part of the fatjet construction. Before performing the multivariate analysis, we require each event to have exactly two oppositely charged same flavour (OSSF) isolated leptons. Moreover, we apply loose cuts on certain kinematic variables. We require the invariant mass of the leptons to be in the range 70 GeV $< m_{\ell\ell} < 110$ GeV, the transverse momentum of the di-lepton system, $p_{T,\ell\ell} > 160$ GeV. We also require $\Delta R_{\ell\ell} > 0.2^6$, $p_{T,\text{fatjet}} > 60$ GeV,

 $^{{}^{6}\}Delta R = \sqrt{(\Delta \phi)^2 + (\Delta y)^2}$, where $\Delta \phi$ and Δy are respectively the separation in azimuthal angle and

the reconstructed Higgs mass, 95 GeV $< m_h < 155$ GeV, $\Delta R_{b_i,\ell_j} > 0.4$ (i = 1, 2) and $E_T < 30$ GeV. We also require that there is at least one fat jet with at least two B-meson tracks, there are exactly two mass-drop subjets and at least three filtered subjets. We also require that the hardest two filtered subjets are b-tagged. Owing to the smallness of the Z+ jets and $t\bar{t}$ backgrounds compared to $Zb\bar{b}$, we train our boosted decision tree (BDT) upon only considering the NLO Zh and the tree-level $Zb\bar{b}$ samples. We use the following variables to train the BDT: p_T of both isolated leptons, ΔR between the b-subjets and the isolated leptons (four combinations), between the isolated leptons and also between the two b-subjets in the fatjet, the reconstructed dilepton mass and its p_T , the $\Delta \phi$ separation between the fatjet and the reconstructed dilepton system, the missing transverse energy, E_T , the mass of the Higgs fatjet and its transverse momentum, p_T of the two b-tagged filtered subjets, the ratio of the p_T of these b-tagged subjets and finally the rapidity of the reconstructed Higgs fatjet. During our training process, we do not require variables that are 100% correlated but retain every other variable. Given that one of our final variables of interest is the reconstructed Zh invariant mass, we refrain from using it as an input variable. For the BDT analysis, we use the TMVA [102] package in the root framework. During the analysis, we use 50% of the samples for training and always ensure that there is no overtraining by requiring that the Kolmogorov-Smirnov statistic is at least $\mathcal{O}(0.1)$ [103]. After optimising the cut on the BDT variable, one finds that there are around 463 $q\bar{q} \rightarrow Zh$ (SM) and 820 $Zb\bar{b}$ events at 3 ab⁻¹, which amounts to the SM $qq \rightarrow Zh$ (SM) over rest of the background (B) ratio, $SM/B \sim 0.56$. Using the same training, we have respectively 44, 7 and 57 Z+ jets, $gg \rightarrow ZZ$ and $gg \rightarrow Zb\bar{b}$ backgrounds after the BDT cut. This yields $SM/B \sim 0.5$.

5.2 The $W^{\pm}h$ channels

For the $W^{\pm}h \rightarrow b\bar{b}\ell\nu$ analysis, we follow a very similar framework as before. The dominant backgrounds are the irreducible SM $W^{\pm}h$ and the reducible $W^{\pm}b\bar{b}$ channels. We also consider the fully and semi-leptonic $t\bar{t}$ events, $W^{\pm}+$ jets and Z+ jets, where $Z \to \ell^+ \ell^-$. The W^{\pm} samples are generated at NLO QCD using the aforementioned method. The $W^{\pm}b\bar{b}$ samples are generated upon merging with an additional parton as described above. Unlike the Zh channel, the $W^{\pm}h$ channel only has quark-initiated production mode. For the Zh channel, it was quite simple to reduce the $t\bar{t}$ background by imposing a lower cut on $\not\!\!\!E_T$. For the W^{\pm} study, the signal itself contains a final state with a neutrino and hence demanding a cut on $\not\!\!\!E_T$ will not only reduce the $t\bar{t}$ backgrounds but also a significant fraction of the signal. The signal samples are generated with $p_{T,h} > 150$ GeV and the invariant mass of the Wh system, $m_{Wh} > 500$ GeV (we clarify this choice later). We use the same PDF choice as for the Zh samples and the scales are chosen to be $\mu_F = \mu_R = m_{Wh}$. The backgrounds are generated with the same PDF choice at LO. The scales chosen for the background generation are m_W for the $Wb\bar{b}$ and W+ jets samples and $2m_t$ for the $t\bar{t}$ samples. Moreover, weak cuts are imposed on the background samples at the generation level. These include, $p_{T,(j,b)} > 15$ GeV, $p_{T,\ell} > 5$ GeV, $|y_{b/\ell}| < 3$, $|y_j| < 5$, $\Delta R_{b\bar{b}} > 0.1$,

rapidities of the two objects.

 $\Delta R_{b\ell} > 0.2$ and 70 GeV $m_{b\bar{b}} < 155$ GeV. For the tree-level $W^+ b\bar{b}$, $W^- b\bar{b}$, $t\bar{t}$, $W^+ + jets$, W^- +jets and Z+ jets, we respectively use K-factor values of 2.68, 2.49, 1.35, 1.23, 1.18 and 1.13, computed within MCFM [98–100]. The $W^{\pm}b\bar{b}$ samples are generated upon merging with an additional parton, whereas the W^{\pm} +jets samples are merged with up to two additional partons. We separate the Wh analysis into two parts depending on the charge of the isolated lepton. For the analysis, we require one isolated charged lepton. In contrast to the Zh analysis, the $W^{\pm}h$ has a known ambiguity in the form of the p_z component of the neutrino momentum. We deal with this by requiring that the invariant mass of the neutrino and the isolated lepton peaks around the W-boson mass. This gives us two solutions to $p_{z,\nu}$ and we demand that the solutions are always real. We discard events where complex solutions are encountered. We construct two invariant masses for the Wh system for the two neutrino p_z solutions, $m_{\text{fatjet}\ell\nu_{1,2}}$. Before implementing the BDT analysis, we employ certain loose cuts like $p_{T,\text{fatjet}} > 150 \text{ GeV}, 95 \text{ GeV} < m_h < 155 \text{ GeV}, m_{\text{fatjet}\ell\nu_{1,2}} > 500$ GeV and $\Delta R_{b_i,\ell} > 0.4$. On top of this we require certain number of fatjets, mass-drop and filtered subjets as discussed for the Zh scenario. For the BDT analyses (one for W^+h and another for $W^{-}h$), we train the samples upon considering the SM Wh sample as the signal and the Wbb, semi-leptonic and fully leptonic $t\bar{t}$ samples as backgrounds. Owing to multiple backgrounds, we impose relative weight factors to these backgrounds which are defined as $1/\mathcal{L}_{gen}$, where \mathcal{L}_{gen} is the generated luminosity that depends on the production cross-section, including the K-factors, and the number of Monte Carlo generated events. Besides, NLO samples also contain negative weights for certain events, which we include while training the BDT samples. We also find that the effect of including the weight factor in our training is small, owing to the very small number of signal events having negative weights (less than 4% percent). We optimise the BDT analysis for W^+h (W^-h) and find 1326 (901) events for the signal and 4473 (3476) $W^+ b\bar{b}$ ($W^- b\bar{b}$) events at 3 ab⁻¹. The number of surviving events for $t\bar{t}$, W+ jets and Z+ jets are much smaller. Ultimately, we find $SM/B \sim 0.28$ (0.24) for W^+h (W^-h).

6 Analysis and Results

In this section we describe how we obtain our final sensitivity estimates and present our main results. We will consider only the interference contribution in this study which in any case is expected to be dominant piece below the EFT cut-off. There is no conceptual hurdle in including also the squared terms, as Eq. (3.5) is still equally valid, and the reasons for neglecting them are only practical. We first consider the contact terms, g_{Vf}^h , which can be very precisely constrained in the high energy bins. Once these couplings are very precisely constrained we will turn to the lower energy bins where there are a sufficient number of events to carry out an angular moment analysis to constrain the other couplings. All the results we will present in this section will be for an integrated luminosity of 3 ab^{-1} .

6.1 Bounds on contact terms

As already discussed, at high energies the EFT deviations are dominated by the contribution of the contact interactions, g_{Vf}^h , to a_{LL} . Because this contribution grows quadratically with energy relative to the SM Vh contribution, it can be very precisely constrained by probing high energy bins. Unfortunately some of the bins providing maximum sensitivity have too few events for an angular moment analysis. We thus constrain these couplings simply using the final state invariant mass distribution. Following Ref. [35], where this procedure was carried out for the Zh mode, we construct a bin-by-bin χ^2 function assuming the expected number of events is given by the SM and the observed by the SMEFT. To ensure that we do not violate EFT validity we neglect any event with a final state invariant mass above the cut-off, which is evaluated for a given value of the anomalous couplings, by setting the Wilson coefficients in Eq. (2.1) to unity. For an integrated luminosity of 3 ab⁻¹, we obtain the sub-per-mille level bounds at the one sigma level, ⁷

$$|g_{WQ}^{h}| < 6 \times 10^{-4} |g_{Z\mathbf{p}}^{h}| < 4 \times 10^{-4}.$$
(6.1)

6.2 Angular Moment analysis

Now that g_{WQ}^h and g_{Zp}^h are strongly constrained from the higher energy bins, we turn to the lower energy bins with enough events to perform an angular moment analysis to constrain the other couplings. Ideally we should marginalise over the effect of contact terms also in the lower bins, but as we will see the expected bounds on the contact terms are almost two orders of magnitude smaller than that of the other couplings, and thus their effect is negligible in the lower energy bins. Therefore we will ignore them in further analysis. We first split our simulated events into 200 GeV bins of the final state invariant mass. To obtain the angular moments we first convolute the events in each energy bin with the weight functions using Eq. (4.16). As the *CP*-even and odd couplings contribute to a mutually exclusive set of angular moments we construct two separate bin-by-bin χ^2 functions as follows,

$$\chi^{2}(\delta \hat{g}_{VV}^{h}, \kappa_{VV}^{\mathbf{p}}) = \sum_{ij} \frac{\left(a_{i}^{EFT}(M_{j}) - a_{i}^{SM}(M_{j})\right)^{2}}{(\Sigma_{i}(M_{j}))^{2}}$$
$$\tilde{\chi}^{2}(\tilde{\kappa}_{VV}^{\mathbf{p}}) = \sum_{ij} \frac{\left(\tilde{a}_{i}^{EFT}(M_{j}) - \tilde{a}_{i}^{SM}(M_{j})\right)^{2}}{(\Sigma_{i}(M_{j}))^{2}}$$
(6.2)

where $\kappa_{VV}^{\mathbf{p}}$, $\tilde{\kappa}_{VV}^{\mathbf{p}}$ are the same as κ_{WW} , $\tilde{\kappa}_{WW}$ for V = W and defined in Eq. (3.8) for V = Z. In the above equation, we include only the *CP*-even (*CP*-odd) angular moments in χ^2 ($\tilde{\chi}^2$), the index *i* indicates the different moments and M_i labels the invariant mass bins. The

⁷Note the small difference in the bound on $g_{Z\mathbf{p}}^{h}$, compared to the one obtained in Ref. [35] because of a more rigorous inclusion of NLO effects and other variations in the analysis strategy.

squared error in the denominator is computed using Eq. (4.19) on the background sample (which includes the SM Vh contribution) where \hat{N} in this case is the total number of background events in the *j*-th bin.

Once again the contributions due to $\kappa_{VV}^{\mathbf{p}}$ and $\tilde{\kappa}_{VV}^{\mathbf{p}}$ grow with energy and one must be careful about EFT validity. For a given value of the coupling we estimate the cut-off Λ using Eq. (2.1) putting the all the Wilson coefficients to unity. We ignore any event that has final state invariant mass above 1500 GeV, a value smaller than the cut-off corresponding to the size of the couplings we will eventually constrain. The most sensitive bins for the analysis of the contact term, on the other hand, are bins higher than 1500 GeV. The contribution due to \hat{g}_{VV}^h does not grow with energy with respect to the SM and thus the bounds on this coupling are in any case dominated by the contribution from the lowest energy bins in our analysis.

We now discuss the results for the Zh and $W^{\pm}h$ modes separately before presenting our combined bounds. The individual bounds are important as they do not assume Eq. (2.6) which has been derived assuming that electroweak symmetry is linearly realised. In fact, the independent measurement of couplings involving the Z and W can be used to verify Eq. (2.6) as a prediction of linearly realised electroweak symmetry.

6.2.1 Zh mode

The bound obtained for the two CP-even couplings is shown in Fig. 4(a). To show the power of our method we show the progression of the bounds obtained as the differential information used is gradually increased. The bound obtained, if one uses only total rate to constrain a linear combination of the two couplings, $\delta \hat{g}_{ZZ}^h$ and $\kappa_{ZZ}^{\mathbf{p}}$ is shown by the two dashed lines. Next we include distributions of the final state invariant mass and other differential information at the level of Z-boson four momentum, *i.e.*, the decay products of the Z-boson are treated inclusively, and obtain the excluded region shown in purple; for this we include only the angular moments \hat{a}_1 and \hat{a}_3 , extracted using the weights in Sec. 4.1, thus using information of the Θ -distribution. The analysis at this stage is comparable to a regular SMEFT analysis that includes a few standard differential distributions. Finally to obtain our final bound shown in red we include in Eq. (6.2), the moments $\hat{a}'_1, \hat{a}'_3, a^2_{LT}$ and $a_{TT'}$ in χ^2 (see Sec. 3.2). Recall that \hat{a}'_1 and \hat{a}'_3 are linear combinations of the original angular moments a_{LL} and a_{TT}^2 defined in Sec. 4.2. The main improvement in sensitivity in the final bounds comes from a_{LT}^2 the effect of which can be captured only by a careful study of the joint $(\Theta, \theta, \varphi)$ distribution as pointed out in Ref. [40]. While this is clearly something beyond the scope of a regular cut-based analysis, as one would need to take into account all the correlations of the final state phase space, the angular moment approach captures it effortlessly.

We show also the projected bounds from the $h \to ZZ \to 4\ell$ process in Fig. 4(a). The blue band shows the bound from the $h \to ZZ \to 4\ell$ rate whereas the green bar is the bound obtained using the Matrix Element Likelihood Analysis (MELA) framework [105]. As far as $\kappa_{ZZ}^{\mathbf{p}}$ is concerned, we see that the bound obtained from Zh production using our methods surpass the other existing projections shown in Fig. 4(a) ⁸. In the horizontal

⁸A bound using the matrix element method for $pp \rightarrow Zh$ may potentially match our bounds but the

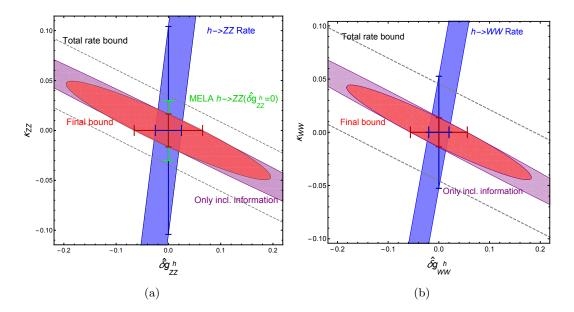


Figure 4. (a) Bounds at 65% CL on the CP-even anomalous couplings from Zh production with 3 ab⁻¹ integrated luminosity, assuming that the contact term has been very precisely constrained (see Eq. (6.1)). We show the improvement of the bounds as more and more differential information is included in the fit. The dashed lines show the bound just from the total rate. The purple region includes differential information at the level of the Z-boson four momentum such as the final state invariant mass distribution and Θ -distribution. Finally the red region includes information from all the angular moments including the cross-helicity interference terms. The blue band shows the bound from $h \to ZZ \to 4\ell$ rate using the results of Ref. [104]. The bars show the bound obtained using the Matrix Element Likelihood Analysis (MELA) in Ref. [105] and assuming $\delta \hat{g}_{ZZ}^{h} = 0$. (b) Same as in (a) but for the $W^{\pm}h$ mode where there is no bound from MELA.

direction our bounds might seem redundant once the $h \to ZZ \to 4\ell$ process is taken into account, but if one allows for *hbb* coupling deviations our bounds become the measurement of a truly independent effect, see Eq. (3.9).

The CP odd coupling, $\tilde{\kappa}_{ZZ}^{\mathbf{p}}$ is constrained using the function $\tilde{\chi}^2$ in Eq. (6.2) which includes the moments \tilde{a}_{LT}^1 and $\tilde{a}_{TT'}$. We finally obtain the one sigma level bound,

$$\left|\tilde{\kappa}_{ZZ}^{\mathbf{p}}\right| < 0.03. \tag{6.3}$$

6.2.2 $W^{\pm}h$ modes

We show the progression of the bounds for the CP-even case at different stages of inclusion of differential information in Fig. 4(b). The dashed lines show bounds from the total rate and the purple region shows the bound obtained by including only the angular moments, a_{LL} and a_{TT}^2 , using the weights in Sec. 4.1, that encapsulate the differential information at

results in Ref. [105] are unfortunately not comparable to ours as these studies include high energy phase space regions where the EFT contribution is many times that of the SM. The methodology iused to obtain these bounds, thus, violate our assumption of $\mathcal{O}(1)$ Wilson coefficients.

the level of the Z-boson treating its decay products inclusively. For our final bound in the CP-even case shown in red we include the effect of all the relevant angular moments for this case, namely, a_{LL}, a_{TT}^2 and $a_{TT'}$ (see Sec. 3.3) where for the first two moments we extract the linear combinations \hat{a}'_1 and \hat{a}'_3 described in Sec. 4.2. We show also the projected bounds from the $h \to WW \to 2l2\nu$ decay rate in blue to which our bounds are complementary (recall again that, what our bounds actually probe is a linear combination also involving $hb\bar{b}$ coupling deviations, see Eq. (3.9)). In this case there is no competing bound on κ_{WW} from the $h \to WW$ mode presumably because the neutrinos in the final state make much of the differential information inaccessible in this case. Thus our bounds on κ_{WW} from the $pp \to W^{\pm}h$ process is likely to be the best bound on this coupling possible.

Again the CP odd coupling, $\tilde{\kappa}_{WW}$ is constrained by including the moment \tilde{a}_{LT1} in the function $\tilde{\chi}^2$ in Eq. (6.2). We finally obtain the one sigma level bound,

$$|\tilde{\kappa}_{WW}| < 0.04. \tag{6.4}$$

We see that we obtain bounds of similar size from the $pp \to Wh$ and $pp \to Zh$ processes on the respective anomalous couplings. The fact that the couplings can be independently measured is very important as we can then use these measurements to test the correlations in Eq. (2.6) which in turn tests whether electroweak symmetry is linearly realised or not. An alternative approach would be to use the correlation to combine the bounds from Whand Zh production as we show in the next subsection.

6.2.3 Combination of Zh and $W^{\pm}h$ modes

In Fig. 5 we show the bounds obtained after combining the results of using Eq. (2.6), thus assuming electroweak symmetry is linearly realised. Again, we show the bound obtained at various levels of inclusion of differential data. The dashed lines show the bound just from the total rate, the purple region includes differential information at the level of the Z/W-boson four momentum and the red region is our final bound including all angular moments. The blue band shows the bound from a combination of $h \to WW \to 2l2\nu$ and $h \to ZZ \to 4\ell$ rate. The green bar shows the MELA bound from Ref. [105] on κ_{ZZ} assuming $\delta \hat{g}^h_{ZZ} = 0$, translated to this plane.

6.2.4 Comparison with bounds from WZ and WW production

If electroweak symmetry is linearly realised bounds on κ_{WW} and g_{WQ}^h can be extracted also from double gauge boson production using Eq. (2.10) and Eq. (2.11). For instance WZproduction at high energies constrains precisely the linear combination of Z-pole couplings and TGCs that appears in the right hand side of Eq. (2.10) at the sub per-mille level [75]. This bound is of the same size as the one obtained in Eq. (6.1) in this work. Combining the two bounds will thus yield a significantly improved bound compared to the individual ones. This is also true for Eq. (2.11) where the least constrained coupling in the right hand side, $\delta \kappa_{\gamma}$, can be bounded at the level of a few percent in WW production [36]; this is comparable to our bound on κ_{WW} in Fig. 4(b) and Fig. 5 once we marginalise over $\delta \hat{g}_{WW}^h$. In making the last statement we used the fact that Z couplings to quarks that appear

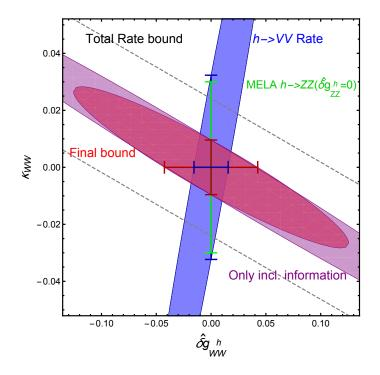


Figure 5. Bounds at 65% CL on the *CP*-even anomalous couplings, with 3 ab⁻¹ integrated luminosity, after combining results from *Zh* and *Wh* production using Eq. (2.6) and assuming that the contact terms have been very precisely constrained (see Eq. (6.1)). Again, we show the progression of the bounds as more and more differential information is included in the fit. The dashed lines show the bound just from the total rate in both processes. The purple region includes differential information at the level of the Z/W-boson four momentum. The red region is our final bound and includes information from all the angular moments. The blue band shows the bound from a combination of $h \to WW \to 2l2\nu$ and $h \to ZZ \to 4\ell$ rate using the results of Ref. [104]. The bars show the bounds on one of the couplings when the other coupling is zero. The green bar shows the bound implied by the bound on κ_{ZZ} using the Matrix Element Likelihood Analysis (MELA) in Ref. [105] and assuming $\delta \hat{g}_{ZZ}^h = 0$.

in the right hand side of Eq. (2.11) and also affect WW production are measured more precisely at the per-mille level [12].

Alternatively, the fact that the left and right hand sides of Eq. (2.10) and Eq. (2.11) can be measured with similar precision, in double gauge boson and Higgs-strahlung processes, means that one can actually verify Eq. (2.10) as a test of linearly realised electroweak symmetry at the HL-LHC.

7 Conclusions

The precise measurement of Higgs boson properties will be one of the legacies of the LHC's scientific achievements. Potential deformations of the Higgs boson's couplings to other particles compared to Standard Model predictions can be cast into limits on Wilson coefficients of effective operators originating in the SMEFT framework. To obtain predictive

limits on the highly complex system of SMEFT operators, it is necessary to measure Higgs interactions in various production and decay channels. One of the most important ones to establish the nature of the Higgs boson and its embedding into the scalar sector are its couplings to massive gauge bosons, *i.e.*, the W and Z bosons.

We proposed a novel method to probe the full structure of the Higgs-gauge boson interactions in Higgs-associated production. Using the helicity amplitude formalism and expanding the squared matrix elements into angular moments the whole process can be expressed in terms of nine trigonometric functions. This is true not only in the SM but also in the D6 SMEFT. Extracting the coefficients of these functions, the so called angular moments, is a powerful and predictive way of encapsulating the full differential information of this process. As differential information can encode signatures of EFT operators in subtle ways, maximally mining the differential information is essential to obtain the best possible bounds on the EFT operators. As the actual interpretation of the measurement relies now on a shape analysis of a small number of trigonometric functions, strong constraints can be obtained, provided experiments are going to publicise measurements of these functions. Thus, we encourage the experimental collaborations to provide such measurements for various Higgs production processes⁹.

The efficacy of this method relies crucially on whether the theoretical form of the original angular distribution can be preserved despite effects like experimental cuts, showering and hadronisation. In this article, we carried out a detailed collider simulation of the Higgs-strahlung process, including these effects, before applying the method of angular moments. The results we find are encouraging, indicating that a shape analysis using the trigonometric basis functions can set the most sensitive limits on effective operators within the SMEFT framework. While the high energy behaviour of the process results in the strongest possible bounds on the hVff contact terms (see Eq. (6.1)), the full angular moment analysis leads to the strongest reported bounds on the $hV_{\mu\nu}V^{\mu\nu}$ (see Figs. 4(a), 4(b) and 5) and $hV_{\mu\nu}\tilde{V}^{\mu\nu}$ (see Eq. (6.3) and Eq. (6.4)).

We aim to extend this method to various other Higgs/electroweak production and decay processes such as weak boson fusion [107], the $h \rightarrow ZZ \rightarrow 4\ell$ decay [108] and diboson production [109]. One can then perform a full global fit including this enlarged set of observables to obtain the best possible bounds on the SMEFT lagrangian.

Acknowledgements

RSG would like to thank Amol Dighe for pointing out that the method of moments may be very suitable for differential SMEFT analyses of this kind. We would also like to thank Shilpi Jain and Marek Schönherr for helpful discussions. S.B. was supported by a Durham Junior Research Fellowship COFUNDed by Durham University and the European Union, under grant agreement number 609412.

⁹The provision of measurements of the moments and basis functions will allow for an ideal approach to perform hypothesis testing for effective operators. As such it will improve on current initiatives of using so-called simplified cross section measurements [106] in global fits.

References

- [1] W. Buchmuller and D. Wyler, Nucl. Phys. B268 (1986) 621–653.
- [2] G. F. Giudice, C. Grojean, A. Pomarol and R. Rattazzi, <u>JHEP</u> 06 (2007) 045, [hep-ph/0703164].
- [3] B. Grzadkowski, M. Iskrzynski, M. Misiak and J. Rosiek, <u>JHEP</u> 10 (2010) 085, [1008.4884].
- [4] R. S. Gupta, Phys. Rev. **D85** (2012) 014006, [1111.3354].
- [5] R. S. Gupta, H. Rzehak and J. D. Wells, Phys. Rev. D86 (2012) 095001, [1206.3560].
- [6] S. Banerjee, S. Mukhopadhyay and B. Mukhopadhyaya, JHEP 10 (2012) 062, [1207.3588].
- [7] R. S. Gupta, M. Montull and F. Riva, JHEP 04 (2013) 132, [1212.5240].
- [8] S. Banerjee, S. Mukhopadhyay and B. Mukhopadhyaya, <u>Phys. Rev.</u> D89 (2014) 053010, [1308.4860].
- [9] R. S. Gupta, H. Rzehak and J. D. Wells, Phys. Rev. D88 (2013) 055024, [1305.6397].
- [10] J. Elias-Miró, C. Grojean, R. S. Gupta and D. Marzocca, <u>JHEP</u> 05 (2014) 019, [1312.2928].
- [11] R. Contino, M. Ghezzi, C. Grojean, M. Muhlleitner and M. Spira, <u>JHEP</u> 07 (2013) 035, [1303.3876].
- [12] A. Falkowski and F. Riva, JHEP 02 (2015) 039, [1411.0669].
- [13] C. Englert and M. Spannowsky, Phys. Lett. B740 (2015) 8–15, [1408.5147].
- [14] R. S. Gupta, A. Pomarol and F. Riva, Phys. Rev. **D91** (2015) 035001, [1405.0181].
- [15] G. Amar, S. Banerjee, S. von Buddenbrock, A. S. Cornell, T. Mandal, B. Mellado et al., JHEP 02 (2015) 128, [1405.3957].
- [16] M. Buschmann, D. Goncalves, S. Kuttimalai, M. Schonherr, F. Krauss and T. Plehn, <u>JHEP</u> 02 (2015) 038, [1410.5806].
- [17] N. Craig, M. Farina, M. McCullough and M. Perelstein, JHEP 03 (2015) 146, [1411.0676].
- [18] J. Ellis, V. Sanz and T. You, JHEP 07 (2014) 036, [1404.3667].
- [19] J. Ellis, V. Sanz and T. You, JHEP 03 (2015) 157, [1410.7703].
- [20] S. Banerjee, T. Mandal, B. Mellado and B. Mukhopadhyaya, <u>JHEP</u> 09 (2015) 057, [1505.00226].
- [21] C. Englert, R. Kogler, H. Schulz and M. Spannowsky, <u>Eur. Phys. J.</u> C76 (2016) 393, [1511.05170].
- [22] D. Ghosh, R. S. Gupta and G. Perez, Phys. Lett. B755 (2016) 504–508, [1508.01501].
- [23] J. Cohen, S. Bar-Shalom and G. Eilam, Phys. Rev. D94 (2016) 035030, [1602.01698].
- [24] S.-F. Ge, H.-J. He and R.-Q. Xiao, JHEP 10 (2016) 007, [1603.03385].
- [25] R. Contino, A. Falkowski, F. Goertz, C. Grojean and F. Riva, <u>JHEP</u> 07 (2016) 144, [1604.06444].
- [26] A. Biekötter, J. Brehmer and T. Plehn, Phys. Rev. D94 (2016) 055032, [1602.05202].

- [27] J. de Blas, M. Ciuchini, E. Franco, S. Mishima, M. Pierini, L. Reina et al., <u>JHEP</u> 12 (2016) 135, [1608.01509].
- [28] H. Denizli and A. Senol, Adv. High Energy Phys. **2018** (2018) 1627051, [1707.03890].
- [29] T. Barklow, K. Fujii, S. Jung, R. Karl, J. List, T. Ogawa et al., <u>Phys. Rev.</u> D97 (2018) 053003, [1708.08912].
- [30] I. Brivio and M. Trott, Phys. Rept. 793 (2019) 1–98, [1706.08945].
- [31] T. Barklow, K. Fujii, S. Jung, M. E. Peskin and J. Tian, <u>Phys. Rev.</u> D97 (2018) 053004, [1708.09079].
- [32] H. Khanpour and M. Mohammadi Najafabadi, <u>Phys. Rev.</u> D95 (2017) 055026, [1702.00951].
- [33] C. Englert, R. Kogler, H. Schulz and M. Spannowsky, <u>Eur. Phys. J.</u> C77 (2017) 789, [1708.06355].
- [34] G. Panico, F. Riva and A. Wulzer, Phys. Lett. **B776** (2018) 473–480, [1708.07823].
- [35] S. Banerjee, C. Englert, R. S. Gupta and M. Spannowsky, <u>Phys. Rev.</u> D98 (2018) 095012, [1807.01796].
- [36] C. Grojean, M. Montull and M. Riembau, JHEP 03 (2019) 020, [1810.05149].
- [37] A. Biekötter, T. Corbett and T. Plehn, 1812.07587.
- [38] D. Goncalves and J. Nakamura, Phys. Rev. D99 (2019) 055021, [1809.07327].
- [39] F. F. Freitas, C. K. Khosa and V. Sanz, 1902.05803.
- [40] S. Banerjee, R. S. Gupta, J. Y. Reiness and M. Spannowsky, <u>Phys. Rev.</u> D100 (2019) 115004, [1905.02728].
- [41] A. Azatov, R. Contino, C. S. Machado and F. Riva, <u>Phys. Rev.</u> D95 (2017) 065014, [1607.05236].
- [42] K. Hagiwara, R. D. Peccei, D. Zeppenfeld and K. Hikasa, <u>Nucl. Phys.</u> B282 (1987) 253–307.
- [43] A. Azatov, R. Contino, C. S. Machado and F. Riva, <u>Phys. Rev.</u> D95 (2017) 065014, [1607.05236].
- [44] A. Azatov, J. Elias-Miro, Y. Reyimuaji and E. Venturini, <u>JHEP</u> 10 (2017) 027, [1707.08060].
- [45] A. Azatov, D. Barducci and E. Venturini, JHEP 04 (2019) 075, [1901.04821].
- [46] B. Bellazzini and F. Riva, Phys. Rev. D98 (2018) 095021, [1806.09640].
- [47] B. Henning and T. Melia, Phys. Rev. D100 (2019) 016015, [1902.06754].
- [48] I. Dunietz, H. R. Quinn, A. Snyder, W. Toki and H. J. Lipkin, <u>Phys. Rev.</u> D43 (1991) 2193–2208.
- [49] A. S. Dighe, I. Dunietz and R. Fleischer, <u>Eur. Phys. J.</u> C6 (1999) 647–662, [hep-ph/9804253].
- [50] F. James, Statistical methods in experimental physics. World Scientific Singapore, 2006.
- [51] F. Beaujean, M. Chrzaszcz, N. Serra and D. van Dyk, <u>Phys. Rev.</u> D91 (2015) 114012, [1503.04100].

- [52] B. Grzadkowski, Z. Hioki, K. Ohkuma and J. Wudka, <u>Phys. Lett.</u> B593 (2004) 189–197, [hep-ph/0403174].
- [53] R. M. Godbole, D. J. Miller and M. M. Muhlleitner, JHEP **12** (2007) 031, [0708.0458].
- [54] R. Godbole, D. J. Miller, K. Mohan and C. D. White, <u>Phys. Lett.</u> B730 (2014) 275–279, [1306.2573].
- [55] R. M. Godbole, D. J. Miller, K. A. Mohan and C. D. White, <u>JHEP</u> 04 (2015) 103, [1409.5449].
- [56] J. Gratrex, M. Hopfer and R. Zwicky, Phys. Rev. D93 (2016) 054008, [1506.03970].
- [57] K. Kondo, J. Phys. Soc. Jap. 57 (1988) 4126–4140.
- [58] J. S. Gainer, J. Lykken, K. T. Matchev, S. Mrenna and M. Park, in Proceedings, 2013 Community Summer Study on the Future of U.S. Particle Physics: Snowmass on the Mississ 2013. 1307.3546.
- [59] D. E. Soper and M. Spannowsky, Phys. Rev. D89 (2014) 094005, [1402.1189].
- [60] J. Brehmer, K. Cranmer, F. Kling and T. Plehn, <u>Phys. Rev.</u> D95 (2017) 073002, [1612.05261].
- [61] J. Brehmer, F. Kling, T. Plehn and T. M. P. Tait, <u>Phys. Rev.</u> D97 (2018) 095017, [1712.02350].
- [62] J. Brehmer, G. Louppe, J. Pavez and K. Cranmer, 1805.12244.
- [63] J. Brehmer, S. Dawson, S. Homiller, F. Kling and T. Plehn, <u>JHEP</u> 11 (2019) 034, [1908.06980].
- [64] J. Brehmer, F. Kling, I. Espejo and K. Cranmer, <u>Comput. Softw. Big Sci.</u> 4 (2020) 3, [1907.10621].
- [65] S. Prestel and M. Spannowsky, Eur. Phys. J. C79 (2019) 546, [1901.11035].
- [66] J. Brehmer, K. Cranmer, F. Kling and T. Plehn, <u>Phys. Rev.</u> D95 (2017) 073002, [1612.05261].
- [67] J. Brehmer, K. Cranmer, G. Louppe and J. Pavez, <u>Phys. Rev. Lett.</u> **121** (2018) 111801, [1805.00013].
- [68] C. Englert, P. Galler, P. Harris and M. Spannowsky, <u>Eur. Phys. J.</u> C79 (2019) 4, [1807.08763].
- [69] R. T. D'Agnolo and A. Wulzer, <u>Phys. Rev.</u> **D99** (2019) 015014, [1806.02350].
- [70] CMS collaboration, S. Chatrchyan et al., Phys. Lett. B716 (2012) 30-61, [1207.7235].
- [71] A. Pomarol, in <u>Proceedings, 2014 European School of High-Energy Physics (ESHEP 2014): Garderen, The Netherlands, June</u> pp. 59–77, 2016. 1412.4410.
- [72] A. Pomarol and F. Riva, <u>JHEP</u> 01 (2014) 151, [1308.2803].
- [73] G. D'Ambrosio, G. F. Giudice, G. Isidori and A. Strumia, <u>Nucl. Phys.</u> B645 (2002) 155–187, [hep-ph/0207036].
- [74] G. Isidori and M. Trott, JHEP 02 (2014) 082, [1307.4051].
- [75] R. Franceschini, G. Panico, A. Pomarol, F. Riva and A. Wulzer, <u>JHEP</u> 02 (2018) 111, [1712.01310].

- [76] J. Nakamura, JHEP 08 (2017) 008, [1706.01816].
- [77] J. C. Collins and D. E. Soper, Phys. Rev. **D16** (1977) 2219.
- [78] K. Hagiwara, K.-i. Hikasa and N. Kai, Phys. Rev. Lett. 52 (1984) 1076.
- [79] V. D. Barger, K.-m. Cheung, A. Djouadi, B. A. Kniehl and P. M. Zerwas, <u>Phys. Rev.</u> D49 (1994) 79–90, [hep-ph/9306270].
- [80] C. Delaunay, G. Perez, H. de Sandes and W. Skiba, <u>Phys. Rev.</u> D89 (2014) 035004, [1308.4930].
- [81] J. Alwall, R. Frederix, S. Frixione, V. Hirschi, F. Maltoni, O. Mattelaer et al., <u>JHEP</u> 07 (2014) 079, [1405.0301].
- [82] T. Sjostrand, L. Lonnblad and S. Mrenna, hep-ph/0108264.
- [83] T. Sjöstrand, S. Ask, J. R. Christiansen, R. Corke, N. Desai, P. Ilten et al., <u>Comput. Phys.</u> <u>Commun.</u> 191 (2015) 159–177, [1410.3012].
- [84] S. Frixione, Z. Kunszt and A. Signer, Nucl. Phys. B467 (1996) 399-442, [hep-ph/9512328].
- [85] G. Ossola, C. G. Papadopoulos and R. Pittau, <u>Nucl. Phys.</u> B763 (2007) 147–169, [hep-ph/0609007].
- [86] S. Frixione and B. R. Webber, JHEP 06 (2002) 029, [hep-ph/0204244].
- [87] P. Artoisenet, R. Frederix, O. Mattelaer and R. Rietkerk, <u>JHEP</u> 03 (2013) 015, [1212.3460].
- [88] A. Alloul, N. D. Christensen, C. Degrande, C. Duhr and B. Fuks, <u>Comput. Phys. Commun.</u> 185 (2014) 2250–2300, [1310.1921].
- [89] C. Degrande, Comput. Phys. Commun. 197 (2015) 239-262, [1406.3030].
- [90] J. M. Butterworth, A. R. Davison, M. Rubin and G. P. Salam, <u>Phys. Rev. Lett.</u> 100 (2008) 242001, [0802.2470].
- [91] D. E. Soper and M. Spannowsky, JHEP 08 (2010) 029, [1005.0417].
- [92] D. E. Soper and M. Spannowsky, Phys. Rev. D84 (2011) 074002, [1102.3480].
- [93] Y. L. Dokshitzer, G. D. Leder, S. Moretti and B. R. Webber, <u>JHEP</u> 08 (1997) 001, [hep-ph/9707323].
- M. Wobisch and T. Wengler, in <u>Monte Carlo generators for HERA physics. Proceedings, Workshop, Hamburg, Germany, 1998-1999</u>, pp. 270–279, 1998. hep-ph/9907280.
- [95] M. L. Mangano, M. Moretti, F. Piccinini and M. Treccani, <u>JHEP</u> 01 (2007) 013, [hep-ph/0611129].
- [96] S. Alioli, F. Caola, G. Luisoni and R. Röntsch, <u>Phys. Rev.</u> D95 (2017) 034042, [1609.09719].
- [97] L. Altenkamp, S. Dittmaier, R. V. Harlander, H. Rzehak and T. J. E. Zirke, <u>JHEP</u> 02 (2013) 078, [1211.5015].
- [98] J. M. Campbell and R. K. Ellis, Phys. Rev. D60 (1999) 113006, [hep-ph/9905386].
- [99] J. M. Campbell, R. K. Ellis and C. Williams, JHEP 07 (2011) 018, [1105.0020].
- [100] J. M. Campbell, R. K. Ellis and W. T. Giele, Eur. Phys. J. C75 (2015) 246, [1503.06182].

- [101] M. Cacciari, G. P. Salam and G. Soyez, Eur. Phys. J. C72 (2012) 1896, [1111.6097].
- [102] A. Hoecker, P. Speckmayer, J. Stelzer, J. Therhaag, E. von Toerne, H. Voss et al., <u>ArXiv</u> Physics e-prints (Mar., 2007), [physics/0703039].
- [103] D. Ciupke, .
- [104] M. Cepeda et al., CERN Yellow Rep. Monogr. 7 (2019) 221–584, [1902.00134].
- [105] I. Anderson et al., Phys. Rev. D89 (2014) 035007, [1309.4819].
- [106] N. Berger et al., 1906.02754.
- [107] J. Anderson, S. Banerjee, R. S. Gupta and M. Spannowsky, in preparation .
- [108] S. Banerjee, R. S. Gupta, M. Spannowsky, O. Valeriano and E. Venturini, in preparation .
- [109] S. Banerjee, R. S. Gupta, S. Seth, M. Spannowsky and O. Valeriano, in preparation .