Bivariate, Cluster and Suitability Analysis of NoSQL Solutions for Different Application Areas

Samiya Khan^{a,1}, Xiufeng Liu^b, Syed Arshad Ali^a, Mansaf Alam^{a,2}

^aJamia Millia Islamia, New Delhi, India ^bTechnical University of Denmark, Denmark

Highlights

- Performs feature analysis of 80 NoSQL solutions in view of technology selection criteria for big data systems and evaluates applications that use one of more of the mentioned NoSQL solutions.
- Presents quantitative analysis of a dataset created from qualitative analysis of 80 NoSQL solutions, investigating relationships between the chosen features.
- Proposes a classification scheme that uses 9 features, which are 'supported data model' (document-oriented, graph, key-value and wide-column), CAP (consistency, availability and partition tolerance) characteristics and free/proprietary ownership, on the basis of results obtained for k-modes clustering of the dataset.
- Determines relevant features for each class of applications and proposes a prediction model for determining the suitability of a NoSQL solution for a class of applications.

Abstract

Big data systems' development is full of challenges in view of the variety of application areas and domains that this technology promises to serve. Typically, fundamental design decisions involved in big data systems' design include choosing appropriate storage and computing infrastructures. In this age of heterogeneous systems that integrate different technologies for development of an optimized solution to a specific real-world problem, big data systems are not an exception to any such rule. As far as the storage aspect of any big data system is concerned, the primary facet in this regard is a storage infrastructure and NoSQL is the right technology that fulfills its requirements. However, every big data application has variable data characteristics and thus, the corresponding data fits into a different data model. Moreover, the requirements of different applications vary on the basis of budget and functionality. This paper presents a feature analysis of 80 NoSQL solutions, elaborating on the criteria and points that a developer must consider while making a possible choice. Bivariate analysis of dataset created for the identified NoSQL solutions was performed to establish relationship between 9 features. Furthermore, cluster analysis of redifferent solutions were reviewed and classified under domain-specific categories. Random forest classification was used to determine the most relevant features for applications and correspondingly a decision tree-based prediction model was proposed, implemented and deployed in the form of a web application to determine the suitability of a NoSQL solution for an application area.

Keywords: Big Data Storage, NoSQL, Big Data System, Storage Solution, Bivariate analysis, Cluster analysis, Classification

1.0 Introduction

Data is processed to generate information, which can later be used for varied purposes. Knowledge discovery and data mining are two fields that have been actively working towards deriving useful information from raw data to create applications that can make predictions, identify patterns and facilitate decision making [1]. However, with the

rise of social media and smart devices, data is no longer a simple dataset that traditional tools and technologies can handle [2].

Digitization and rising popularity of modern technologies like smart phones and gadgets has contributed immensely towards 'data deluge'. Moreover, this data is not just high on volume, but it also includes data of varied kinds that is generated on a periodic basis. The biggest challenge in dealing with this 'big data problem' is that the present or traditional systems are unable to store and process data of this kind. Therefore, this gave rise to the need for scalable systems that can store varied forms of data and process the same to generate useful analytical solutions [3].

The present era can rightly be called the era of analytics where organizations are tapping the business potential of data by processing and analyzing it. A plethora of technologies are available for this purpose and organizations are smoothly drifting towards heterogeneous environments, which include data stores like HBase [4], HDFS [5] and MongoDB [6], execution engines like Impala [7] and Spark [8], and programming languages like R [9] and Python [10].

Big data storage [11] is a general term used for describing storage infrastructures designed for storage, management and retrieval of data that is typically high in velocity, diverse in variety and large in volume. In such infrastructures, data is stored in such a manner that its usage, processing and access become easier. Moreover, such infrastructures can scale as per the requirement of the application or service.

The primary task of big data storage is to support input and output operations on stored data in addition to storage of a large number of files and objects. Typically, the architectures used for storage of big data include a cluster of network-attached storage, pools of direct attached storage or storage based on object storage format [11]. Computing server nodes are used at the heart of these infrastructures in order to provide support for retrieval and processing of big data. Most of these storage infrastructures provide support for big data storage solutions like Hadoop [12] and NoSQL [13].

The storage needs of a big data problem are influenced by many factors. Scalability is undoubtedly one of the fundamental requirements in view of the ever-growing size of data. Any solution made for big data must be able to accommodate the growing data in an optimal manner. Considering the fact that most big data solutions require real-time analysis of data and its visualization, the allowable time in which data must be accessed is extremely low. Moreover, data needs to be accessed in a frequent and efficient manner, making availability a crucial system requirement. Big data solutions may make use of organization-specific data. One of the biggest concerns of organizations in the adoption of such solutions is the security of their data. There may be a need for big data solutions to interact with other technologies and applications. Therefore, big data solutions must be able to integrate with these technologies to create a complete application.

Technologies or solutions must be chosen on the basis of the specific requirements of a business or application. The available big data technologies offer different degrees of performance, security, data capacity and integration capabilities [14]. Therefore, if the requirements are clear and precise, choosing a solution or combination of solutions to satisfy the needs should not be difficult. This paper performs a comparative study of 80 NoSQL solutions available for use in big data systems and elaborates on how requirements must be analyzed to determine the best solution for a concerned application.

The qualitative study of NoSQL solutions was transformed into a dataset with 9 features namely, documentoriented, graph, key-value, wide-column, consistent, available, partition-tolerant, free and proprietary. It is important to mention that database type is not a single feature and the work takes document-oriented, graph, key-value and wide-column as four different features because a NoSQL solution can support multiple data models. Bivariate analysis of the dataset was performed to explore relationships between the different features. The results of this analysis indicated dependency between features and therefore, in order to propose a classification scheme, cluster analysis was performed. Applications supported by different NoSQL solutions were identified and reviewed. This analysis was further used to determine relevant features for specific classes of applications, which was in turn used to propose a prediction model for determination of suitability of a NoSQL solution for an area of application.

There are many studies on NoSQL stores. However, most of the existing literature compares the performance of a few NoSQL stores [73, 114] or provide a qualitative study of the technology [18, 19, 20, 32, 47, 81, 133]. None of

the available studies in this field have elaborated upon applications of NoSQL solutions. Moreover, none of the available studies provide statistical analysis of NoSQL solutions' dataset or propose a suitability model for NoSQL applications. This paper performs exploratory analysis of the NoSQL dataset to explore the relationships between different features. Moreover, the coverage of this study, in terms of the number of NoSQL solutions used, is largest among available papers.

The rest of the paper has been organized in the manner discussed below. A brief outline of the study is presented in Section 2.0 while Section 3.0 describes NoSQL and its characteristics. It aims to answer how NoSQL solves the multiple issues presented by the big data problem to traditional systems. Classification criteria have been discussed in Section 4.0. It includes elaborate explanation on data models, CAP characteristics and other miscellaneous features of NoSQL solutions. Application domains have been discussed in Section 5.0. A dataset of 80 NoSQL solutions along with their features, which include data model, CAP characteristics and ownership, was created. Exploratory analysis of this dataset is presented in Section 6.0. A model to solve the problem of choosing a NoSQL solution for a big data system has been proposed in Section 7.0 and Section 8.0 provides an intensive discussion on technical and non-technical aspects of choosing a NoSQL solution for a big data system. Lastly, the paper concludes and summarizes the findings in Section 9.0, providing insights for future work in this field.

2.0 Outline of Study

This study evaluates existing NoSQL solutions from qualitative as well as quantitative perspectives. Existing literature suggests that NoSQL solutions are commonly classified on the basis of supported data model [41] and CAP characteristics [63]. Therefore, the qualitative study focuses on feature identification of 80 NoSQL solutions. These features were divided into three categories namely, supported data model, CAP characteristics and others, which included any other features that a solution supports. This analysis was used to create a dataset for NoSQL solutions and their features. The features chosen include document-oriented, graph, key-value, wide-column, consistent, available, partition-tolerant, free and proprietary. Exploratory analysis of this dataset was performed to reveal existence of relationships between features. The techniques used were Spearman's rank correlation [292] coefficient and Chi-square test [293]. Moreover, cluster analysis using k-modes clustering [297] was also performed to form groups of solutions that can further be used for classification of NoSQL solutions.

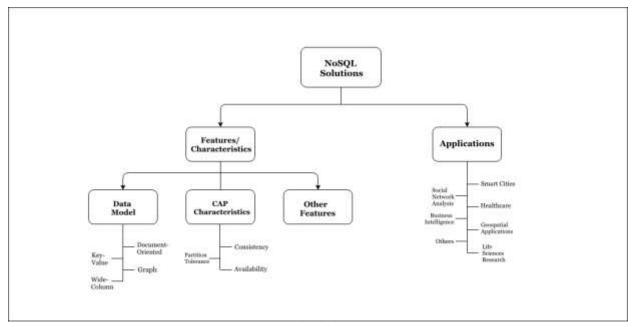


Fig. 1. Overview of Areas Covered

Besides this, applications supported by individual solutions used for analysis, were identified. On the basis of qualitative analysis of applications, they were classified under 7 categories namely, 'smart cities', 'business intelligence', 'life sciences research', 'healthcare', 'social network analysis', 'geospatial applications' and 'others'. Dataset was enhanced to incorporate supported application area. Relevant features for each application area were determined and a prediction model for determining if a NoSQL solution is suitable for an application area was proposed. The techniques used for this purpose were random forest classification [299] and decision tree classification [155]. Fig. 1 gives an overview of the areas covered in this study of NoSQL solutions.

3.0 NoSQL – A Solution for Big Data Storage Issues

The idea behind the development of relational databases was to provide a data storage approach that makes use of structured query language or SQL [23]. The introduction of these databases dates back to the 1970s when data schemas were not as complicated as they are today. Moreover, storage was expensive and data archival incurred high costs. With the rise of social media platforms, the amount of data being stored about events, objects and people has risen exponentially. The use of data in this time and age is not just limited to data archival, but it also extends to frequent data retrieval and processing, in order to serve purposes like generation of real-time feeds [24] and customized advertisements [25], in addition to many others.

Owing to the complexity of information being processed and the need to treat multiple database requests to answer a single API request or render a webpage, the demands from modern database systems are ever-increasing. Some of the key drivers in this domain are the need for interactivity, increasing complexity and ever-evolving networks of users [26]. In order to serve these growing demands, sophisticated deployment strategies and improved computing infrastructure [188] are being put to use. With that said, single server deployments are expensive and highly complex, which has caused a drift towards the use of cloud hardware [27] for this purpose. Besides this, the use of agile methods has also reduced the development and deployment time [28], allowing quicker response to user needs.

Relational databases were not created to manage the agility and scalability requirements of modern-day systems. Moreover, they are also not equipped to work with the cloud and take optimum advantage of its cheaper storage and processing capabilities. These shortcomings can be addressed using two main technical approaches, which are discussed below:

• Manual Sharding

In order to make use of the distributed paradigm, tables need to be segmented into smaller units, which must then be stored across different machines. This process of splitting is called manual sharding [29]. However, this functionality is not available in a traditional database and needs to be implemented by the developer. Moreover, the storage of data on each instance is performed in an anonymous mode.

It is the responsibility of the application code to segment data, store it in a distributed manner, and perform query management and aggregate results to be presented to the user. Additional code shall be required for supporting data rebalancing, performing join operations, handling of resource failures and replication. It is crucial to mention that manual sharding may downgrade some of the benefits of relational databases like transactional integrity.

Distributed Cache

Caching [30] is a commonly used process, which is primarily employed for improving the read performance of a system. It is noteworthy that the use of a cache has no impact on the write performance and is capable of adding substantially to the complexity of the overall system. Therefore, if the requirements from the system are read-intensive, then the use of distributed cache must be considered. On the other hand, write-intensive or read/write intensive applications do not require a distributed cache [31].

NoSQL databases [13] are known to mitigate the challenges associated with traditional databases. In addition, they also unleash the true power of cloud by making use of commodity hardware, which reduces the cost, and simplifies deployment, making the life of a developer much easier as there is no need to maintain multiple layers of cache anymore. NoSQL is an umbrella term used to describe a plethora of technologies, all of which entail some

common characteristics, which have been discussed later in this section. Some of the advantages of NoSQL solutions over traditional databases are as follows:

• Scalability

NoSQL allows systems to scale out horizontally [13]. Moreover, this can be done quickly without affecting the overall performance of the system with the help of cloud technologies. Scaling traditional databases require manual sharding that involves high costs and complexity. On the other hand, NoSQL solutions offer automatic sharding, reducing complexity as well as cost of the system [13].

• Performance

As mentioned previously, NoSQL systems can be scaled out as required. With the increase in the number of systems, the performance of a system is also correspondingly improved. The fact that these systems involve automatic sharding means that the overhead associated with the same is also eliminated, which further contributes to the improved performance of the system.

• High and Global Availability

Relational databases depend on primary and secondary nodes to fulfill the availability requirements. This not only adds to the complexity of the system, but it also makes the system moderately available. On the contrary, NoSQL solutions make use of master-less architecture and data is distributed across multiple machines [13]. Therefore, even upon the failure of a node, the availability of the application remains unaffected for read as well as write operations.

NoSQL solutions offer data replication across resources [13]. Consequently, user experience is consistent irrespective of the location of the user. Moreover, it also plays a significant role in reducing latency with the added advantage of shifting the developer's focus from database administration to business primacies.

• Flexible Data Modeling

It is possible to implement fluid and flexible data models in NoSQL [13]. This allows developers to implement query options and data types that befit the application instead of those that suit the schema. In the process, the interaction between database and application is simplified, making this approach a better option for agile development.

3.1 Dynamic Schemas

Relational databases [33] have an inherent requirement to create schemas in advance. Data is added to the database only after this requirement is fulfilled. For instance, if a system needs to store employee data like name, department, age, gender and salary, then the table created for the same must have the corresponding schema. Such a requirement is unfit for agile development environments, as the fields of data might need to be changed over time. A new requirement may be added, as part of iteration, and subsequently, the schema may have to be altered. This is a time-consuming task if the database is large.

As a result, the database may have to be made unavailable for any use for a considerable amount of time to make required changes. Moreover, if the development process requires several iterations, the database may have to be shut rather frequently for significant amounts of time. Evidently, relational databases are inappropriate for storing data that are large, unstructured and unknown [33].

NoSQL satisfies this requirement since it has no predefined schemas. Moreover, data insertion does not require the developer to define a schema well in advance. As a result, changes to the data structure and data can be made in real-time without the need to shut the database for any other use [32]. There are several advantages of using this approach. Apart from the fact that it reduces administrator time, such an approach also reduces the time required for development and simplifies the process of code integration.

3.2 Auto-Sharding

Relational databases are structured in such a manner that they need to have a server that controls the rest of the systems to provide reliability and availability requirements of a database solution. Therefore, such a system can only support vertical scaling [32], which is not just expensive, but it leads to creation of small number of points of failure.

Besides this, it also places a limit on the amount of scaling that a system can support.

In view of the system requirements, a database solution must support horizontal scaling [13]. Therefore, it must be possible to add servers to the ensemble and get rid of the limitation that focuses on testing the capability of a single server. Cloud computing offers the best solution in this regard by providing on-demand services and unlimited scaling capacity [34]. So, the system no longer needs to rely on one server to fulfill its needs. Another important facet of using the Cloud is its inbuilt database administration facility. Moreover, the developer no longer needs to create complex platforms and can simply focus on writing the application code. Lastly, the use of Cloud-based, multiple servers cost significantly lesser than a high-capacity, single server.

In order to perform sharding of a database spanning across multiple servers, complex arrangements to make multiple servers act a single system, need to be put in place. On the other hand, NoSQL databases support autosharding. The database automatically distributes data across multiple systems without the need for the administrator to be aware of the server pool composition. Load balancing [35] for data and query are also automatically performed by the system. This allows the system to offer high availability. As and when the server goes down, it can be conveniently replaced and operations remain unaffected.

3.3 Automatic Replication

Replication is performed automatically for any NoSQL system [32]. Therefore, the system can recover from disasters rather easily, also allowing high degrees of availability. From the developer's point of view, he or she no longer needs to cater for these facets of development in the application code.

3.4 Integrated Caching

The integrated caching abilities [32] of NoSQL systems are rather well equipped and most of the frequently used data is kept in the system memory to ensure quick access. Therefore, there is no need to maintain multiple caching layers at the application level.

4.0 Classification Criteria for NoSQL Solutions

NoSQL is a technology that is developed to counter the issues presented by relational databases, which is implemented in multiple ways by different models. Common characteristics of NoSQL models include efficient storage, reduced operational costs, high availability, high concurrency, minimal management, high scalability and low latency [36]. NoSQL solutions have been classified using multiple criteria. The most commonly used classification criteria include supported data model (document-oriented, graph, key-value and wide-column) [41] and CAP characteristics (consistency, availability and partition tolerance) [63]. In view of the fact that the most commonly used classification criteria makes use of supported data model(s), big data models are discussed elaborately in this section. This section also includes CAP theorem and other relevant features and applications. These aspects of NoSQL solutions have been summarized in Table 2 for 80 identified NoSQL solutions.

4.1 Big Data Models

Yen [13] provided a detailed classification of NoSQL solutions dividing them into nine categories, which include Wide Columnar Store, Document Store, Object Database, Tuple Store, Data Structures Server, Key Value Store, Key-Value Cache, Ordered Key Value Store and Eventually Consistent Key Value Store. Another taxonomical study was performed by North [13], which gave a comprehensive classification and included cloud-based solutions as well for the analysis. Solutions have been classified under six categories namely Entity-Attribute-Value Data Stores, Amazon Platform Column Stores, Key-Value Data Stores and Distributed Hash Table Document Stores.

Cattell [39] and Leavitt [40] proposed a data model-based classification. Catel [39] divides NoSQL solutions into three categories namely key value stores, document stores and extensible record stores. On the other hand, Leavitt [40] proposed the use of three categories namely document-based, key value stores and column-oriented stores. Scofield [41] gave the most accepted categorization scheme by classifying databases into relational, graph, document, column and key value stores. This paper uses the above-mentioned basis for classification and covers

document-oriented stores, graph data model, key value store and wide column store in this section.

4.1.1 Document-Oriented Data Model

Document-oriented data model uses documents for storage and retrieval of data. [42]. Other names of this NoSQL data model are document database [43] and document store [44]. It is primarily used for management of semistructured data because of its flexibility and support for variable schema. As mentioned previously, document databases use documents for their working. These documents may be in PDF or Microsoft Word format. However, blocks of JSON and XML are the more commonly used document formats.

A relational database contains columns, which are described by their names and data types. On the contrary, in case of document databases, data type description and value for the concerned description are provided in a document [42]. The structure of different documents making up a database may be similar or different. Since, the document metadata does not store schema, there is no need to alter the metadata for adding distinct data elements to the database.

Documents are grouped together to form a structure called collection [42]. There may be multiple collections in a database. This structure is similar in functions to tables, which are present in relational databases [33]. Document-oriented databases provide a mechanism to execute queries on collections and retrieve documents that satisfy the attribute-specific requests. There are several advantages of using this approach, which include:

- Most of the growing data comes from IoT devices [302] and social media [303]. However, this data does not fit into standard application data models. Document-oriented databases offer flexible data modeling [42], in contrast to relational databases that force applications to fit data into existing models irrespective of their needs.
- The write performance of document-oriented databases is better than conventional systems [45]. In order to make a system available for writing, the database can compromise on data consistency as well. Therefore, even if a system fails and replication takes longer than expected, the write operation will be fast.
- The indexing features and query engines of databases available in this category are known to be fast and efficient [42]. Therefore, they offer better query performance.

Document databases work around documents. Therefore, a document is the basic atomic unit of storage in such databases. Any domain model that allows splitting and partitioning of its data across documents can use a document database. Some common use cases include CMS, blog-software and wiki-software [58]. However, when considering this data model, you may come across use cases where a relational model may be just as good an option to use as the non-relational database. The use cases are summarized in Table 1.

Big Data Model	Preferred for Use Cases	Not Preferred for Use Cases		
Document-Oriented [42]	1. Content management systems	1. Applications requiring complex search queries.		
	2. E-commerce platforms	2. Applications requiring complex transactions with		
	3. Blogging platforms	multiple operations.		
	4. Analytics platforms			
Key-Value [53]	1. Storage of user preferences.	1. Specific data value needs to be queried.		
	2. Maintenance of user profiles that don't have	2. Multiple unique keys need to be worked upon.		
	a specific schema.	3. Frequent update of a part of the value.		
	3. Storage of session data for users.	4. Data values have established relationships with each		
	4. Storage of shopping carts' data for multiple	other and the application requires exploitation of the		
	users.	same.		
Graph [49]	1. Network and IT operations	Such a model is inappropriate for any application for		
	2. Graph based searches	which the data cannot be modeled as a graph.		
	3. Social networks	Transactional data, which is disconnected and in which		
	4. Fraud detection	relationship between data is not important, is an example.		
Wide-Column [54]	1. Blogging platforms	1. Application requires complex querying.		
	2. Content management systems	2. Application has varying patterns of queries.		
	3. Counter-based systems	3. In scenarios where the database requirement is not		

T.1.1.1.	II. C.	D'CC	D' D.	
I apre 1:	Use Case	s for Differ	ent Big Dai	a wodels

4.1.2 Graph Data Model

This NoSQL data model is tailor made to support storage and processing of voluminous data, which may be semistructured, structured or unstructured, in type. Therefore, data can be accessed and acquired from different sources. As a result, the graph data model [46] is popularly used in social media analytics [47] and different specialized fields of big data analytics [48]. It is noteworthy that relational databases were developed for storing structured information available in and generated by enterprises. Therefore, the schema of data to be stored is available beforehand. On the contrary, data generated by IoT (Internet of Things) and social media is unstructured. Moreover, it is generated in real time.

Graph databases [49] are a good option for storing unstructured data generated by such diverse sources at high velocity. There is no need to define a schema before storing data, which makes the database rather flexible. Besides this, graph databases are cost-effective and dynamic when it comes to integration of data coming from different sources [49]. Moreover, graph databases are better equipped to handle, store and process high-velocity data as compared to relational databases.

The aforementioned applications like social media analytics and IoT-based analytical solutions [187] require the base technology to integrate data coming from heterogeneous sources and establish links between the different datasets created. Application data of this kind can best be handled using a semantic graph database or RDF triplestore [50]. Semantic graph database is a type of graph database that focuses on relationships between different elements of the database and generate analytics on this basis. These graph databases are primarily used for real time analytics because of their ability to handle large datasets, without the need to define a schema in advance. The benefits of using semantic graph database can be summarized as follows:

- 1. Integration of inbound data from different sources is limited when the schema needs to be defined before adding data because the addition of a new source might require a change in schema, which is both time-consuming as well as complicated. In databases where there is no such need, data integration is limitless, simple and cost-effective [51].
- 2. Semantic graph databases offer an additional support to ontologies or semantically rich data schemas [51]. Therefore, organizations can create logical models in any way they desire.
- 3. Semantic graph databases use international standards for data representation on the web [51]. This results in easier integration and sharing of data. Uniform Resource Identifier (URI) [52] is one of the standards used for data representation in semantic graph databases. URI is a unique ID, which is used to distinguish between linked entities. The presence of such a clear approach for entity identification makes access and search easier, making the approach cost-effective. Moreover, it also makes data sharing easier as far as mapping data to Linked (Open) Data is concerned. In addition, challenges like vendor lock-in can be avoided.

Graph databases offer an effective way to manage and combine data. Enterprise data is typically linked and graph databases for their storage ensure easier management of content. Moreover, personalization can also be achieved in a simpler manner. In addition to this, the concept of connected world, which has particularly picked up pace after the rise of social media and IoT, can take advantage of the fact that graph databases allow integration of heterogeneous, interlinked data from different sources. The use cases corresponding to graph databases are summarized in Table 1.

4.1.3 Key-Value Data Model

Key-Value Store [53] implements schema-less policy by having no schema and making the data value opaque, which makes it the most flexible data model. The data value can store strings, numbers, images, binaries, counters, XML, JSON, HTML and videos, in addition to many others [53]. The stored values can be accessed with the help of a key. The flexibility of the database is manifested in the fact that the application controls the data value, completely. Key benefits of key-value stores are as follows:

1. The database does not force the application to structure its data in a specific form. Therefore, the

application is free to model its data in accordance with the requirements of the use case.

- 2. Objects can simply be accessed with the help of a key assigned to the object. When using this database, there is no need to perform operations like union, join and lock on objects [53], which make this data model, most efficient and high performing.
- 3. Most of the available key-value databases allow scale out as and when the demand for the same arises. Moreover, this can be done using commodity hardware without the need for any redesigning.
- 4. Providing high availability is much easier and uncomplicated with key-value stores. The distributed architecture and master-less configuration of some of the available databases of this type ensures higher resilience [53].
- 5. The design of these databases is such that it is simple to add and remove capacity. Moreover, these databases are better equipped to deal with network failures and hardware malfunctions [53], lowering the downtime considerably.

Key-value stores are commonly used data models, preferred for application areas surrounding data like user profile, emails, blog/article comments, session information, shopping cart data, product reviews, product details and Internet Protocol (IP) forwarding tables [59], in addition to many others. It is crucial to understand that a key-value store can be used to store complete webpages [60]. In this case, URL can be used as the key, and webpage content, as value. However, other data models may be better suited for this purpose if the application requires so. The use cases are mentioned in Table 1.

4.1.4 Wide-Column Data Model

Wide Column Stores [54] have columns and column families, as base entities. Facts or data are grouped together to form columns, which are further organized in the form of column families that are constructs similar to tables in relational databases. For example, data about an individual like name, account name and address are facts about the individual and can be grouped together to form a row in a relational database. On the contrary, same facts are organized in the form of columns in a wide-column store and each of the columns includes multiple groups. Therefore, a single wide-column can store data equivalent to the same stored by many rows in a relational database. Other names of such databases include column-oriented DBMS [55], columnar databases [56] and column families [57].

Key advantages [54] of using wide column store databases include:

- 1. Partitioning and data compression can be performed efficiently using wide column store databases.
- 2. Aggression queries like AVG, SUM and COUNT can be performed effectively and efficiently because of the column-oriented structure of this database.
- 3. This database type is highly scalable and well suited for massively parallel processing (MPP) systems.
- 4. Tables with huge amounts of data can be loaded and queried with relatively lesser response time.

Wide-column stores form the last category of big data models. These databases are deemed most appropriate for distributed systems [61]. In other words, if the data available is large and can be split across machines, then a wide-column store database can be extremely useful. Some of the primary advantages of using this database is reduced query time for some queries. However, this point must be clearly investigated before a decision in favor of such a solution is taken. For some queries, the time may be same or higher than that offered by conventional RDBMS solutions [62]. Typical use cases are recapitulated in Table 1.

4.2 CAP Theorem

While discussing the applicability of NoSQL solutions to real-world problems, it is important to mention CAP Theorem [63]. This theorem introduces the concept of Consistency (C), Availability (A) and Partition Tolerance (P) for distributed systems and states that all these three characteristics cannot be ensured by a solution simultaneously. In fact, a solution can provide at most two characteristics. Consistency is a characteristic that ensures that all the nodes of the distributed system must read the same value of data at all times. If a change in data value is made, then the change must be consistent for all nodes. However, if the change results in an error, then a rollback must be

performed to ensure consistency.

Availability defines the operational requirement of the system that ensures that as and when a user makes a request to the system, it must respond to it despite its state. Partition tolerance refers to a system's ability to operate despite failure of a partition and message loss. It can also be described as the ability of a system to operate irrespective of network failure. Different database solutions and their CAP status have been described in the following sections. It has been stated that a distributed system can only possess two characteristics at a time. On the basis of this assertion, NoSQL systems can be CA (Consistent-Available), AP (Available-Partition Tolerant) or CP (Consistent-Partition Tolerant) [64].

4.3 Other Features

In addition to the above mentioned, there are many other features that can be considered for classification of NoSQL solutions. Some of these include ownership (free and proprietary), concurrency control, replication model, partitioning scheme, supported programming languages, compression support and indexing [291], among others. Out of these features, ownership has been considered in this paper. Other features can be considered in future work to enhance the proposed classification scheme (Section 6.0) and solution-application suitability model (Section 7.0).

5.0 Applications

Big data technologies are applicable to varied fields and domains. In view of this, 152 related resources were reviewed to determine the applications of different NoSQL solutions (mentioned in Table 2). Applications, in this context, can broadly be divided into the categories given below. The objective of this categorization was to determine popular application areas where NoSQL solutions have been put to use. This categorization has been used in Section 7.0 for further analysis.

1. Smart Cities

Existing literature [296] suggests that smart cities is an application of Internet of Things (IoT) and includes applications that are focused towards improvement of quality of life of citizens involved. Considering the wide realm of this application area, a majority of the research studies reviewed belonged to this category. Applications include smart education [236, 222, 229, 154, 158, 170, 184, 278], intelligent waste management [255], smart agriculture [191], smart governance [282, 150], intelligent natural resources management [226, 70] and intelligent traffic control systems [257, 220, 148], in addition to many others.

2. Social Networks Analysis

The rise of Internet has popularized social networking to such a high degree that this technological development has revolutionized the way people connect and communicate. With that said, this application area is one of the leading data generators with data being generated every second in huge volumes that includes not just textual data, but different forms of multimedia data as well. Research studies related to social network analysis include storage systems for social network data [213, 201], data management for social networks [214], processing [180], graph analysis [156], real-time processing [185] and analysis [241], and social intelligence applications[150, 277]. Papers related to microblogging and sentiment analysis have also been included in this category. Applications related to microblogging include data management [147] and text extraction and real-time sentiment analysis [216].

3. Geospatial Data Analysis

Geo-data is another typically large dataset that needs to be analyzed to gain useful insights and make predictions that are crucial for mission critical applications and projects. The applications associated with this domain span across data representation [223], semantic data management [212], big geospatial raster data management [215] and geospatial/GIS applications [224, 264].

4. Life Sciences

Life Sciences research remains one of the most impacted domain with the evolution of big data technologies as many applications like genomics and database maintenance are largely dependent on them

in the modern scenario. In view of the fact that biologists and scientists working in this domain deal with mammoth-sized datasets that conventional systems fail to store and manage, big data technologies have reduced management effort and system response time considerably. Most of the papers identified for this application area were centered on database management, storage and analysis [198, 207, 204, 205, 152, 166, 206] with only one of the papers that elaborated upon comparative genomics application [227].

5. Healthcare

The rapid development in new-age technologies like Internet of Things (IoT), Cloud and Big Data has greatly impacted heathcare. The literature surveyed for the use of NoSQL technologies in healthcare included varied applications. Data is typically collected from IoT-based sensors and collected for medical applications [242]. Clinical databases [169] are being developed with specific focus on Electronic Medical Records (EMR) database [182]. Data analysis and monitoring applications include real-time analysis of Electrocardiogram (ECG) [176], medical imaging applications [182], breast imaging analysis [171], health information systems [208], mining of biomedical networks [284], biomedical applications [273], clinical big data analysis [261], specific applications for radiology [244]. Some problem-specific solutions like health danger prediction [258], prediction of health issues based on evaluation of toxicity [251, 252, 253, 254], patient safety application and estimation of calorific expenditure [163] were also identified.

6. Business Intelligence

These big data applications are focused towards improving decision making and operational efficiency of organizations. Applications associated with this domain include data management [218, 96, 280], problem-specific applications for areas like financial services [232] and service performance management [233], and general applications [69, 286, 150, 167, 181] for improving the operational efficiency of the system. It is important to mention that applications related to industries and company-specific applications like logs analysis for IT companies are not included in business intelligence. They are classified under 'Others' category.

7. Others

Many industry-specific applications like an application for proactive semiconductor equipment maintenance [199] and analytical solutions for construction [153] and insurance industry [209], have been classified under this category. Moreover, Internet of Things (IoT) applications that do not fall under the above mentioned categories have also been classified under this category. Lastly, task-specific systems like document management systems [245, 262, 263, 265, 269], indexing engine [202] and biometric system [250], in addition to many such others have also been put in this category.

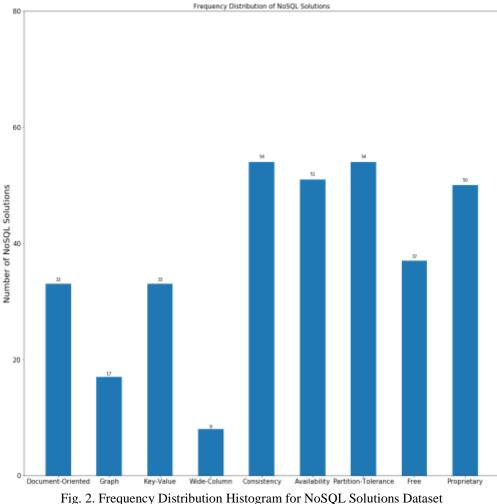
6.0 Analysis of NoSQL Solutions

This paper identifies 80 NoSQL solution and presents a qualitative assessment of available literature for the same to determine the corresponding data model, CAP characteristics, ownership and existing applications, details of which have been described in the previous section. Table 2 provides a summary of this qualitative assessment. If a NoSQL solution supports the data model, CAP characteristics or ownership model, then the value corresponding to that cell was set to 1. On the other hand, in the absence of support, the value was reset to 0. Therefore, the dataset contains data of NoSQL solutions corresponding to 9 features, which are described below. It is noteworthy that creation of this dataset is purely done on the basis of literature review.

Quantitative analysis of this dataset was done using many techniques. This analysis is divided into two parts namely, bivariate analysis and cluster analysis, which have been discussed in the following sections. Fig. 2 shows a histogram of the frequency distribution of data for different features. Corresponding to this analysis, a base dataset was created with the following columns:

- 1. Document-Oriented Indicates support for document-oriented data model
- 2. Graph Indicates support for graph data model
- 3. Key-Value Indicates support for key-value data model
- 4. Wide-Column Indicates support for wide-column data model

- 5. Consistent - Symbolic of consistency from CAP characteristics
- 6. Available - Symbolic of availability from CAP characteristics
- 7. Partition-Tolerant - Symbolic of partition tolerance from CAP characteristics
- 8. Free – Represents if the solution is available free of cost or is open source
- 9. Proprietary - Represents if the solution is available at a price or subscription





6.1 Bivariate Analysis

Bivariate analysis [295] between pairs of variables or features used in the dataset was performed to examine relationship between different features. In view of the fact that available data is categorical in nature, the techniques chosen were spearman's rank correlation [292] and the chi-square test [293]. Pearson correlation between the rank values of two variables is computed to determine the spearman's rank correlation. This measure is used for quantification of statistical dependence between two variables. The value of spearman's rank correlation coefficient lies in the range $\{-1, 1\}$. While the negative sign represents reciprocal association, a positive value is indicative of direct association. Values greater than 0.4, whether positive or negative, indicate moderate to strong association [292]. The heatmap for coefficient values between pairs of features is shown in Fig. 3. Computations performed for the given dataset show four moderate (negative) correlations. The feature-pair and coefficient value, greater than 0.4 (positive or negative), are provided in Fig. 3.

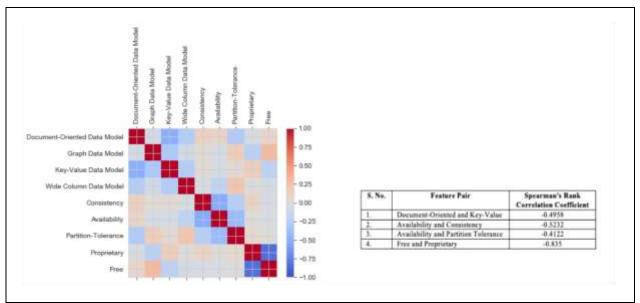


Fig. 3. Heatmap of Spearman's Rank Correlation Coefficient

In order to explore the existence of statistically significant relationships between different features, chi-square test was performed. The calculated p-values are compared with the threshold value of 0.05 [293]. If p < 0.05, null hypothesis is rejected and it is concluded that a relationship exists between the two variables. In other words, the value of one variable can help in predicting the value of the other variable and they can be referred to as 'dependent'. On the other hand, if the p-value is significantly high, the null hypothesis is confirmed and it is inferred that no relationship exists between the variables. The heatmap for p-values corresponding to pairs of features is shown in Fig. 4. Computations performed for the given dataset establish relationship between 9 pairs of features. The feature-pair and corresponding p-value for these 9 pairs is provided in Fig. 4.

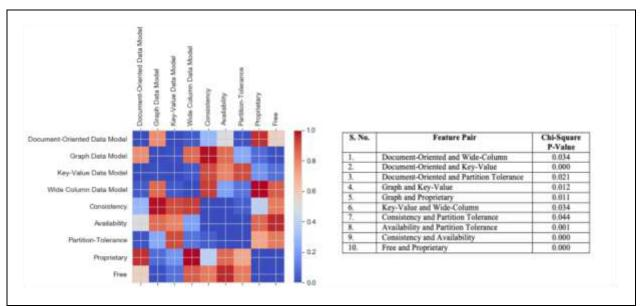


Fig. 4. Heatmap of Chi-Square P-Value

Table 2: Comparison of NoSQL Solutions

S. No.	NoSQL Solution	Supported	CAP	Other Features	Applications
		Data Models	Characteristics		
1	AllegroGraph [65]	Document – Oriented and Graph	Consistent and Partition- Tolerant	 Proprietary Supports RDF, JSON and JSON-LD Provides Multi-Master Replication Supports ACID Transactions, two-phase commit and full-text search 	 Biological Database Creation [198] Semantic Indexing Engine [202] Context-driven analysis in cultural heritage environments [203] Big Data Analytics for Insurance Industry [209] Geospatial Semantic Data Management [212] Data management and query handling for the social networks, Friendfeed [214]
2	Accumulo [66]	Wide-Column	Consistent and Partition- Tolerant	 Free Scalable and distributed It is built over and above Hadoop [8], Thrift [74] and Zookeeper [107] Provides cell-level security and mechanisms for server-side programming 	1. Backend Storage for life sciences databases [207]
3	Aerospike [67]	Key-Value	Consistent and Partition- Tolerant	 Free Highly scalable Flash-optimized, in-memory Reliable and consistent Used for applications like dynamic web portals, user profiling and fraud detection 	1. Data management and query handling for the social networks, LinkedIn and Foursquare for deployment of Voldemort and Riak respectively [214]
4	Amazon Neptune [68]	Graph	Consistent and Partition- Tolerant	 Proprietary Fully managed database Provided as a web service Supports RDF and property graph models Supports SPARQL [196] and TinkerPop Gremlin [197] query languages 	 Metadata repository for Smart Energy Services or Intelligent Energy Management [217] Data Management Systems for BI Applications [218]
5	AnzoGraph [69]	Graph	Consistent and Partition- Tolerant	 Proprietary Massively parallel Graph Online Analytics Processing (GOLAP) database Supports SPARQL [196] and Cypher [145] Originally designed to analyze semantic triple data interactively 	1. Business Intelligence Applications [69]
6	ArangoDB [65]	Document – Oriented, Key-Value and Graph	Consistent and Available	 Free Supports multiple database models with a single core Possesses unified query language, called ArangoDB Query Language (AQL), which enables a single query for accessing multiple data stores. 	 Android application for controlling traffic [220] Progressive web application that maintains a database of coins and historical figures [139] Predictive analytics involving collaboration platform between academia and industry [222] Representation and enrichment of Geo-data [223]

7	Azure Tables [71]	Wide Column	Available Partition- Tolerant	and	 Proprietary Provisioned as a service where storage of data is allowed into collections that can be partitioned. Data is accessed by means of primary and partition keys. 	 GIS Application [224] Processing of Seismograms [225] Ground water simulation and related applications [226]
8	BaseX [72]	Document- Oriented	Consistent Available	and	 Free Provides support for JSON, XML and binary formats Implements master-slave architecture Provides support for concurrent structural and full-text update/search 	4. Comparative Genomics applications [227]1. Annotation and retrieval in digital humanities research [228]
9	BerkeleyDB [73]	Key-Value	Consistent Partition- Tolerant	and	 Free (with commercial versions also available) High performing and scalable Supports complex data management Most appropriate for applications requiring embeddable database. 	 E-learning system [229] Collaborative web search [230]
10	BigTable [75]	Wide-Column	Consistent Partition- Tolerant	and	Proprietary High performance Provides data compression	1. Management of sensor network data [231] 2. 2. Financial services application like audit trail [232]
11	Cache [76]	Document – Oriented	Available		 Proprietary Data is stored in multi-dimensional arrays. Therefore, structured data that is hierarchical in nature can be stored. Commonly used for business and health-related applications 	 Service performance management [233] EMR database [182]
12	Cassandra [77]	Wide-Column	Available Partition- Tolerant	and	 Free Distributed Highly available Master-less replication with robust support for clusters across multiple datacenters 	 Analytics for proactive semiconductor equipment maintenance [199] Context-driven analysis in cultural heritage environments [203] Storage and management of Life Sciences Databases using CumulusRDF, which performs linked data management on nested key-value stores [204] Management of data and query handling for the social networks, Facebook, Friendfeed, Foursquare and Twitter [214] IoT applications [79]
13	CDB or Constant Database [78]	Key-Value	Consistent Available	and	 Free library On-disk associative array that maps keys to values, allowing a key to have multiple values It can be used as a shared library. 	During literature review, no applications were found for this NoSQL solution.
14	Cloudant [68]	Document- Oriented	Available Partition- Tolerant	and	 Proprietary Distributed database service Uses BigCouch [189] and JSON model, at backend 	 Environmental sensing applications [234] Application that finds and ranks researchers [235] Smart campus application [236]
15	Clusterpoint Database [80]	Document- Oriented and	Consistent Partition-	and	 Proprietary Distributed JSON/XML database platform 	 Medical Database Analysis [237] Enterprise content management [238]

16		Key-Value	Tolerant		 Transactions are compliant with ACID properties Highly available Provides sharding and replication Uses SQL or JS as query language 	
16	Coherence [81]	Key-Value	Consistent Available	and	 Proprietary In-memory data grid and distributed cache Appropriate for systems requiring high scalability and availability keeping latency at lower levels 	1. IoT-based analytical applications [239]
17	CouchBase Server [82]	Document- Oriented and Key-Value	Consistent Partition- Tolerant	and	 Free Distributed database Uses SQL as querying language Uses JSON model 	 Traffic forecasting application that works in real time for environments, which implement the fog computing concept [240] Social network analytics [241] Collection of sensor data for medical applications [242] Decentralized social networking application [243]
18	CouchDB [83]	Document- Oriented	Available Partition- Tolerant	and	 Free Supports JSON over HTTP/REST Provides limited support for ACID transactions Supports multi-version concurrency control 	 Data management and query handling for the social networks, Foursquare [214] Analytical solutions for radiology [244] Document management system for software projects [245] Querying system for graphical music documents [246] Web-based application for monitoring and visualizing energy consumption of a house for improving energy efficiency [247]
19	CrateIO [84]	Document- Oriented	Available Partition- Tolerant	and	 Free It is based on the Elasticsearch/Lucene ecosystem Supports objects that are binary or are also called BLOBs. Makes use of SQL syntax for distributed querying of the system in real time 	1. Industrial IoT applications [248]
20	CosmosDB [85]	Document- Oriented	Available Partition- Tolerant	and	 Proprietary Provisioned as Platform-as-a-Service Based on DocumentDB [87] 	 Applications like assessment of risk for nuclear power plants [249] Iris-based biometric system [250] Screening of chemicals for liver toxicity [251], dose toxicity [252, 254] and non-cancer threshold of toxicological concern [253] Smart city applications like automated waste management [255], traffic monitoring system [257] and automated ticketing system for public transport [256] Prediction of dangers related to human health using IoT-based framework [258]
21	DataStax Enterprise	Graph	Available	and	1. Proprietary	1. Data Management Systems for BI Applications
1	Graph [86]		Partition-		2. Scalable, distributed database	[218]

[259] ns [260] m for patent nt system [263] system [265] ng for the social r Smart City usic documents
m for patent nt system [263] system [265] ng for the social r Smart City
nt system [263] system [265] ng for the social r Smart City
nt system [263] system [265] ng for the social r Smart City
system [265] ng for the social r Smart City
system [265] ng for the social r Smart City
r Smart City
r Smart City
r Smart City
·
·
·
·
·
·
usic documents
usic documents
66]
for computing
for linguistic
lingual digital
] and clustering
-
ectronic health
ectronic health
.1

					4. Supports replication and database encrytion	
30	Hazelcast [95]	Key-Value	Available Partition- Tolerant	and	 Free MapStore can be defined by the user MapStore can be persistent High consistency and supports sharing in the form of consistent hashing 	 Bug prediction system for GitHub projects database [274] Prediction of performance of IoT applications [275]
31	HBase [4]	Wide-Column	Consistent Partition- Tolerant	and	 Free Distributed database It runs on top of Hadoop and provides capabilities similar to that of BigTable. It is fault-tolerant for scenarios where a large amount of sparse data is being dealt with. 	 Analytics for proactive semiconductor equipment maintenance [199] SPARQL query engine, Jena HBase, for life sciences databases [205] Data management and query handling for the social networks, Facebook, Twitter, Friendfeed and LinkedIn [214] Real-Time Sentiment Analysis and Text Extraction for microblogging applications [216]
32	Hibari [96]	Key-Value	Available Partition- Tolerant	and	 Free Distributed big data store Highly available Strongly consistent 	 Classification and clustering of visual online information [276] Social big data applications [277] Management of data for digital economy [96] and business intelligence [280] Data collection and classification from wireless sensor networks [279]
33	HyperGraphDB [97]	Graph	Available Partition- Tolerant	and	 Free Schemas are dynamic and flexible Knowledge representation and data modeling are efficient Non-blocking concurrency Appropriate for semantic web and arbitrary graph use cases 	 Document-centric information systems' analysis [281] E-government applications like citizen relationship management [282] Intelligent manufacturing applications [283] Mining of biomedical networks [284] Applications in Governance [285]
34	HyperTable [98]	Wide-Column	Consistent Partition- Tolerant	and	 Proprietary It is based on BigTable Massively scalable 	 Business intelligence applications [286] Applications in digital forensics [287] Smart applications like online vehicle tracking system [288]
35	IBM Informix [99]	Document- Oriented	Consistent Available	and	 Proprietary RDBMS that supports JSON Complies with ACID rules Supports sharding and replication 	1. Enterprise applications for business intelligence [289]
36	IBM Informix C-ISAM [100]	Key-Value	Consistent Available	and	 This API complies with Open Standards [304] Allows management of data files, which have been organized using B+ indexing It is the file storage used by Informix [99]. 	1. Development of effective handheld solutions [290]
37	Ignite [101]	Key-Value	Consistent, Available	and	 Free Distributed, in-memory computing platform 	 Data management of microblogs [147] Data analysis of live traffic for intelligent city

			Partition- Tolerant	 Provides caching and processing platform Provides support for ACID transactions and MapReduce 	traffic management systems [148]
				jobs5. Allows partitioning, clustering and replication6. Highly consistent	
38	InfiniteGraph [102]	Graph	Consistent and Partition- Tolerant	 Proprietary Cloud-enabled Distributed It is scalable and cross-platform It is capable of handling high throughput 	 Smart Grid applications [149] Applications for business, social and government intelligence [150]
39	InfinityDB [103]	Key-Value	Consistent, Available and Partition- Tolerant	 Proprietary Completely developed in Java and includes DBMS and database engine Based on B-tree architecture Provides high performance Reduces risks associated with failures 	1. On-device database for mobiles [151]
40	Jackrabbit [104]	Document- Oriented	Consistent and Available	 Free Implementation of Java Content Repository 	 Data management of biological investigations of systems biology [152] Database of work-related accidents in construction industry [153]
41	JanusGraph [105]	Graph	Available and Partition- Tolerant	 Free Distributed Scalable and integrates well with backend databases like HBase [4], Cassandra [77], BigTable [75] and BerkleyDB [73] Integrates well with platforms like Giraph [144], Spark [8] and Hadoop [12] Provides support for full text search by external integration with Solr [137] and Elasticsearch [89] 	 Exploration of scholarly networks [154, 158] Smart City applications [155] Analysis of social graph data [156] Applications like network security analytics [157]
42	KAI [106]	Key-Value	Available and Partition- Tolerant	 Free Scalable Highly fault-tolerant Provides low latency Used for social networks and web repositories 	1. Analytical applications for IoT [239]
43	LevelDB [108]	Key-Value	Consistent and Partition- Tolerant	 Free Maintains byte arrays for storing key and value pairs. Data compression is supported by means of Snappy Supports forward/backward iteration and batch writing Used as a library 	 Analytical applications for IoT [160] Web-based system to explore tourist network in New Delhi [161] Mission critical applications like call for fire [162] Secondary storage for blockchain [94]
44	Lightening Memor1- Mapped Database (LMDB) [109]	Key-Value	Consistent and Available	 Free Embedded database High performance Provides API bindings for many programming languages. Employs multi-version concurrency control is offers high 	 Application that provides an estimate of an individual's calorific expenditure [163] Database of violent audio-video content [164] Aerial sensing applications that process image data in real time [165]

					levels of reliability	4. Searching, mapping and visualizing bioinformatics identifiers and keywords [166]
45	Lotus Domino [110]	Document- Oriented	Consistent ar Available	nd	 Proprietary It is a multi-value database [54] 	 Business intelligence applications [167] Application to ensure safety of patients by improving supervision [168] Development of Clinical database for varied purposes [169] Decision support system for management of graduated student employment [170]
46	Marklogic [111]	Document- Oriented and Graph	Consistent, Available an Partition- Tolerant	nd	 Free Supports XML, JSON and RDF triples Distributed Provides high availability, full-text search, ACID compliance and security 	 Breast Imaging applications [171] Search applications on Bilingual lingual digital libraries [172]
47	Memcached [112]	Key-Value	Consistent an Partition- Tolerant	nd	 Free Memory caching system that is general purpose and distributed Scalable architecture Supports sharding 	 Filesystem for eScience applications [173] Used on Wikipedia backend to reduce load on database [174] Used in call centers to alleviate load on database [175]
48	MemcacheDB [113]	Key-Value	Consistent an Partition- Tolerant	nd	 Free A version of memcached that has persistence It is a memory caching system that is distributed and general purpose. Development has halted on this solution. 	1. Applications related to IoT [160]
49	Microsoft SQL Server [114]	Graph	Consistent an Available	nd	 Proprietary Typically used for modeling many-to-many relationships between data Integration of relationships are done into Transact-SQL and the foundation DBMS is SQL Server 	1. Management of scientific database and related applications [177]
50	MongoDB [6]	Document- Oriented	Consistent ar Partition- Tolerant	nd	 Free Supports BSON or binary JSON [305] Allows replication and sharding 	 Biological Database Creation [198] Analytics for proactive semiconductor equipment maintenance [199] Storage of Real-time Data from Sensors [200] Context-driven analysis in cultural heritage environments [203] Data Storage for Smart City Applications [210] Data management and query handling for the social networks, LinkedIn, Flickr, Foursquare and MySpace [214] Handling of Big Geospatial Raster Data [215] Secondary storage for blockchain [94]
51	MUMP Database [115]	Document- Oriented	Available		 Proprietary MUMPS is a programming language with inbuilt database 	1. Automated management system for dairy farms [178]

					3. Used for applications related to health sector	2. Healthcare applications [179, 180]
52	Neo4j [116]	Graph	Available Partition- Tolerant	and	 Free Can be used for ACID transactions Supports clustering and high availability Provides complete administrative support Provides inbuilt REST API for interface with other programming languages 	 Analytics for proactive semiconductor equipment maintenance [199] Storage model for healthcare information systems [208] Storage of social network data [213] Data management and query handling for the social networks, Facebook, Twitter, Flickr and MySpace [214] Metadata repository for Smart Energy Services or Intelligent Energy Management [217] Representation and enrichment of Geodata [223] Bug prediction system for GitHub projects database [274] Application in supply chain management [159]
53	NoSQLz [117]	Key-Value	Consistent		 Proprietary Complies with ACID properties Allows CRUD (Create, Read, Update, Delete) operations Easy to implement 	-
54	ObjectDatabase++ [118]	Document- Oriented	Consistent Available	and	 Proprietary Binary Structure of native C++ class 	-
55	OpenLink Virtuoso [119]	Document- Oriented, Graph and Key-Value	Consistent Partition- Tolerant	and	 Proprietary Hybrid of database engine and middleware High performance and secure Supports SQL [23] and SPARQL [196] for performing operations on SQL tables and RDF JSON, XML and CSV document types are supported 	 Big Data Analytics for Insurance Industry [209] Geospatial Semantic Data Management [212] Metadata repository for Smart Energy Services or Intelligent Energy Management [217]
56	Oracle NoSQL Database [120]	Key-Value	Consistent Available	and	 Proprietary Supports horizontal scalability and transparent load balancing Supports replication and sharding It is highly available and fault-tolerant 	 Business intelligence applications [181] Analysis of medical imaging data [182]
57	Oracle Spatial and Graph [121]	Graph	Available Partition- Tolerant	and	 Proprietary Capable for handling RDF and property graphs 	 Big Data Analytics for Insurance Industry [209] Data Management Systems for BI Applications [218]
58	OrientDB [122]	Document- Oriented and Graph	Consistent, Available Partition- Tolerant	and	 Free Supports JSON over HTTP Supports SQL-type language use Can be used for ACID transactions Supports sharding, multi-master replication, security features and schema-less modes 	 Community detection and related applications [183] Smart education application [184] Bug prediction system for GitHub projects database [274] Real time social networking applications [185]

59	PostgreSQL [123]	Document-	Consistent and	1. Free	1. Storing configuration parameters and catalogs for
		Oriented	Available	 Supports JSONB, JSON function and JSON store Supports HStore 2 and HStore [192] 	Context-driven analysis in cultural heritage environments [203] 2. IoT Application [275]
60	Project Voldemort [124]	Key-Value	Available and Partition- Tolerant	 Free Supports horizontal scalability Availability is high for read/write operations Fault recovery is transparent Supports automatic partitioning and replication Considered appropriate for applications with read-intensive operations 	 Data management and query handling for the social networks, LinkedIn [214] Applications related to IoT [160]
61	Qizx [103]	Document- Oriented	Consistent and Available	 Proprietary Distributed XML database Supports text, JSON and binaries Provides integrated full text search 	1. Applications of the linguistic domain [186]
62	RavenDB [126]	Document- Oriented	Consistent, Available and Partition- Tolerant	 Free Fully transactional and high performance Highly available Multi-platform and easy to use Multi-model architecture that allows it to work well with SQL systems 	1. Storage system for social networks [201]
63	Redis [127]	Key-Value	Consistent and Partition- Tolerant	 Free Read/write operations and access to data are efficient Fault-tolerant Supports automatic partitioning Appropriate for applications involving structured strings 	1. Context-driven analysis in cultural heritage environments [203]
64	RethinkDB [128]	Document- Oriented	Consistent and Partition- Tolerant	 Free Distributed database Supports JSON Provides sharding and replication 	 Data analytical applications for IoT-based green house system [219] Application that implements an agent-based Platform for Autonomous Sailing [221] Real time data management of aquarium data [268] Database for learning environment [278] IoT-based Real time ECG monitoring for healthcare applications [176] Agriculture IoT application [191]
65	Riak [45]	Key-Value	Available and Partition- Tolerant	 Free Highly available and fault-tolerant Highly scalable and easy to operate Cloud storage and enterprise versions of Riak are also available It supports automatic data distribution and replication for resilience and improved performance. 	 Applications based on transactional services like Automatic Vehicle Location System [102] Data management and query handling for the social networks, Foursquare [214]
66	RocketU2 [130]	Document- Oriented	Consistent	 Proprietary Provides dynamic support 	-

			1		2.6.111	1
					3. Scalable	
					4. Reliable and efficient	
					5. Appropriate for business information management	
67	RocksDB [131]	Key-Value	Consistent	and	1. Free	1. Facebook's real time data processing [190]
			Partition-		2. Embedded database that assures high performance	2. Matric computation for big data applications [129]
			Tolerant		3. Supports all the features of LevelDB [108]. In addition, it	3. Tagging system for blockchain analysis [125]
					also supports geospatial indexing, universal compaction,	4. Blockchain-based Library circulation system [90]
					column families and transactions.	
68	SAP HANA [132]	Document-	Consistent	and	1. Proprietary	1. Web-scale data management for business
		Oriented and	Available		2. Supports JSON only	applications [211]
		Graph			3. Can be used for ACID transactions	
69	Scalaris [133]	Key-Value	Consistent	and	1. Free	1. Applications related to IoT [160]
			Partition-		2. Highly available and fault-tolerant	
			Tolerant		3. Offers high scalability	
					4. Consistent	
					5. Self-managing	
					6. Minimal maintenance overhead	
					7. Considered appropriate for applications that are read/write	
					intensive	
70	ScyllaDB [134]	Wide-Column	Available	and	1. Free	1. IoT applications [79]
			Partition-		2. Distributed	2. Biogas data analytics [70]
			Tolerant		3. Designed for integration with Cassandra for reducing	3. Logs analysis for IT establishments [37]
					latency and improving throughput	
					4. It supports Thrift and CQL, protocols also supported by	
					Cassandra	
71	Sedna [135]	Document-	Consistent	and	1. Free	1. IoT applications [239]
		Oriented	Available		2. XML database	
72	SimpleDB [136]	Document-	Available	and	1. Proprietary	1. Large-scale RDF Store development and
	· · ·	Oriented	Partition-		2. Distributed database	management for life sciences databases [206]
			Tolerant		3. Used as web service with Amazon EC2 [193] and S3 [194]	
					4. Provides availability and partition tolerance	
73	Solr [137]	Document-	Available	and	1. Free	1. Creation of digital libraries with the help of web
		Oriented	Partition-		2. Search engine written in Java	crawl [38]
			Tolerant		3. Supports real-time indexing, full text search, database	
					integration, dynamic clustering and rich document handling	
					4. Provides index replication and distributed search	
					5. Scalable and fault tolerant	
74	Sparksee [138]	Graph	Consistent	and	1. Proprietary	1. Social networking applications [21]
	1	*	Partition-		2. Scalable	2. Smart City applications [22]
			Tolerant		3. High performance	3. IoT applications [239]
					4. First graph database for mobile devices	TTTTTTTTTTTTTTTTTTTTTTTTTTTTTTTTTTTTTT
					5. Bindings available for C++, C#, Objective C, Python and	
					Java	
			1		Juru	

75	Sqrrl [139]	Graph	Consistent	and	1. Proprietary	1. Progressive web application that maintains a
			Partition-		2. Distributed	database of coins and historical figures [139]
			Tolerant		3. Mass-scalable	
					4. Real-time database	
					5. Provides cell-level security	
76	Tarantool [140]	Key-Value	Consistent	and	1. Free	1. Corpus management system [15]
			Available		2. Provides crash resistance with the help of maintenance of	2. IoT applications [16]
					write ahead logs	
					3. Can be integrated with other applications and frameworks	
					written in different programming languages.	
77	TokuMX [141]	Document-	Consistent	and	1. Free	1. Server-based monitoring of energy storage systems
		Oriented	Partition-		2. Version of MongoDB [6]	like Lithium-Ion battery packs for mobile as well as
			Tolerant		3. Supports fractal tree indexing [195]	stationary applications [17]
78	TerraStore [143]	Document-	Consistent	and	1. Free	1. IoT applications [239]
		Oriented	Partition-		2. In-memory storage	2. Storage system for social networks [331]
			Tolerant		3. Dynamic cluster configuration	
					4. Persistent	
					5. Supports load balancing and automatic data redistribution	
					6. Used for structured big data	
79	Tokyo Cabinet and	Key-Value	Available	and	1. Free	1. Applications related to IoT [160]
	Kyoto Cabinet [142]		Partition-		2. Provides two libraries for database management	
			Tolerant		3. Storage is done via hash tables and B+ trees	
					4. Provides limited support for transactions	
80	XAP [146]	Key-Value	Available	and	1. Proprietary	1. Business intelligence applications [181]
			Partition-		2. Software platform for in-memory computing	
			Tolerant		3. Appropriate use cases for this solution include real-time	
					analytics and transaction processing requiring low latency and	
					high-performance levels.	

6.2 Cluster Analysis

In the previous section, interdependency of different features was analyzed. Statistically, it can be seen that relationships exist between different features and none of the existing classification schemes are independent enough to classify NoSQL solutions. Therefore, a combination of features must be used to create discrete categories for classification. In order to create categories, k-modes clustering [294] technique is used considering the fact that the dataset contains purely categorical data. In contrast to k-means clustering that clusters data points on the basis of Euclidean distance between them, k-modes clustering technique forms clusters depending on matching category values for different data points in the cluster [297]. The implementation of k-modes clustering makes use of Cao's initialization scheme [298]. Moreover, as there is no established scheme for deciding the number of clusters, data distribution across clusters was used to decide this value.

n = 3	C0	C1	C2					
All	37	28	15					
DMCAP	37	20	23					
CAPFP	49	18	13					
DMFP	52	25	3					
n=4	C0	C1	C2	C3				
All	37	18	14	11				
DMCAP	32	25	13	10				
CAPFP	46	18	13	3				
DMFP	39	22	3	16				
n=5	C0	C1	C2	C3	C4			
All	26	12	20	13	9			
DMCAP	32	20	13	10	5			
CAPFP	45	18	13	3	1			
DMFP	38	22	3	16	1			
n=6	C0	C1	C2	C3	C4	C5		
All	22	18	15	11	9	5	1	
DMCAP	29	15	13	9	5	9	-	
CAPFP	43	18	13	3	1	2	-	
DMFP	30	22	3	16	1	8	-	
n=7	C0	C1	C2	C3	C4	C5	C6	1
All	24	14	11	11	9	5	6	
DMCAP	29	15	13	9	3	9	2	1
CAPFP	41	18	13	3	1	2	2	
DMFP	28	22	3	14	1	8	4	-
n=8	C0	C1	C2	C3	C4	C5	C6	C7
All	22	14	11	11	6	5	6	5
DMCAP	28	15	13	9	3	9	2	1

Table 3: Data distribution for different cluster counts

CAPFP	26	18	13	3	1	2	2	15	
DMFP	26	18	13	3	1	2	2	15	
n=9	C0	C1	C2	C3	C4	C5	C6	C7	C8
All	22	14	11	10	6	5	6	5	1
DMCAP	27	15	13	9	3	9	2	1	1
CAPFP	15	18	12	3	1	2	2	15	12
DMFP	15	18	12	3	1	2	2	15	12

Table 3 provides insights into the distribution of data across clusters for different cluster counts. In the table, n is the number of clusters. 'All' represents execution results when all the 9 features were considered for clustering. 'DMCAP' represents execution results when 7 features (Document-oriented, Graph, Key-Value, Wide-Column, Consistency, Availability and Partition Tolerance) were considered for clustering. 'CAPFP' represents execution results when 5 features (Consistency, Availability, Partition Tolerance, Free and Proprietary) were considered for clustering. 'DMFP' represents execution results when 6 features (Document-oriented, Graph, Key-Value, Wide-Column, Free and Proprietary) were considered for clustering.

Table 4: Cluster Composition.

Class I	Class II	Class III	Class IV	Class V	Class VI
Aerospike [67]	AllegroGraph [65]	Amazon Neptune [68]	ArangoDB [70]	Accumulo [66]	BerkeleyDB [73]
Cassandra [77]	Cache [76]	AnzoGraph [69]	BaseX [72]	Clusterpoint Database [80]	BigTable [75]
CDB or Constant Database [78]	Cloudant [79]	Azure Tables [71]	CouchDB [83]	CouchBase Server [82]	GridGain Systems [93]
etcd [90]	Coherence [81]	DataStax Enterprise Graph [86]	CrateIO [84]	HBase [4]	NoSQLz [117]
FoundationDB [92]	CosmosDB [85]	Dynamo [88]	ElasticSearch [89]	HyperTable [98]	OpenLink Virtuoso [119]
GT.M [54]	DocumentDB [87]	Hazelcast [95]	eXist [91]	MongoDB [6]	
Hibari [96]	IBM Informix [99]	HyperGraphDB [97]	Jackrabbit [104]	RethinkDB [128]	
IBM Informix C- ISAM [100]	Lotus Domino [110]	InfiniteGraph [102]	OrientDB [122]	TokuMX [141]	
Ignite [101]	Marklogic [111]	JanusGraph [105]	PostgreSQL [123]	TerraStore [143]	
InfinityDB [103]	Microsoft SQL Server [114]	KAI [106]	Sedna [135]		-
LevelDB [108]	MUMP Database [115]	Neo4j [116]	Solr [137]		
Lightening Memory- Mapped Database (LMDB) [109]	ObjectDatabase++ [118]	Oracle Spatial and Graph [121]			
Memcached [112]	Oracle NoSQL Database [120]	Sparksee [138]			
MemcacheDB [113]	Qizx [125]	Sqrrl [139]			
Project Voldemort [124]	RavenDB [126]	XAP [146]			
Redis [127]	RocketU2 [130]		-		
Riak [129]	SAP HANA [132]	1			
RocksDB [131]	SimpleDB [136]				
Scalaris [133]		=			
ScyllaDB [134]					
Tarantool [140]					
Tokyo Cabinet and					
Kyoto Cabinet [142]					

Cluster counts for the four configurations presented in Table 3 namely, All, DMCAP, CAPFP and DMFP, were analyzed to infer that the same for 'All' were more evenly distributed as compared to others. This re-validates the fact that all the features must be considered for proposing a good classification scheme. Analysis of data shows that

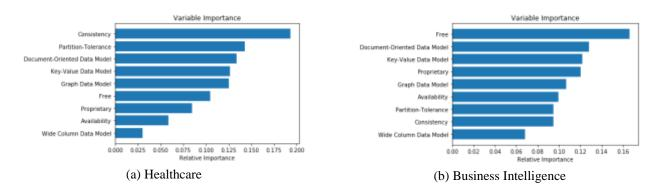
the count of Cluster 0 for 'All', which is the largest among all the other clusters decreases from n=3 to n=6 and then again, increases for n=7. Moreover, for n=7, the counts for Cluster 3, 4 and 5 remain the same. Therefore, n = 6 is taken as the best value for number of clusters. The created clusters are named classes and are shown in Table 4. Analysis of the cluster components reveals that the key features of each of the cluster are as follows:

- Class I contains NoSQL solutions that support key-value or wide-column data models and are proprietary.
- Class II contains NoSQL solutions that do not support wide-column data model and are free.
- Class III contains NoSQL solutions that do not support document-oriented data model and ensure partition tolerance.
- Class IV contains NoSQL solutions that support document-oriented data model, ensure availability and are
 proprietary.
- Class V contains NoSQL solutions that do not support graph data model, ensure consistency and partition tolerance and are proprietary.
- Class VI contains NoSQL solutions that ensure consistency and are free.

7.0 Choosing a NoSQL Solution for a Big Data System

As mentioned previously, for the sake of analysis, applications have been divided into 7 categories out of which 6 categories are specific application domains while the last category includes all unclassified works. All of the reviewed application papers used one or more of the listed NoSQL solutions. The base dataset was correspondingly appended with a column name 'Application Supported'. If the application type is supported by the NoSQL solution, then the data value of 'Application Supported' column for the cell corresponding to NoSQL solution was set to 1. On the other hand, if existing literature does not support the use of a particular NoSQL solution for an application category, then the corresponding value is set to 0. Such datasets were made for all the categories of applications.

Random Forest Classification [299] was performed for 6 application-specific datasets to compute feature importance of the 9 features with respect to six categories of applications namely smart cities, social network analysis, geospatial applications, life sciences research, healthcare and business intelligence. For all the experiments, the data was split into 75% and 25% for training and testing, respectively. In the Random Forest Classification performed for the dataset, Gini Importance [301] was used for determination of feature importance. This measure calculates the ratio of tree splits in which the feature is included and sample count for the split. The sum of these values is calculated for all the trees created in Random Forest to compute the final value of feature importance. Bar charts representing relative feature importance of the 9 features for each of these application areas are given in Fig. 5.



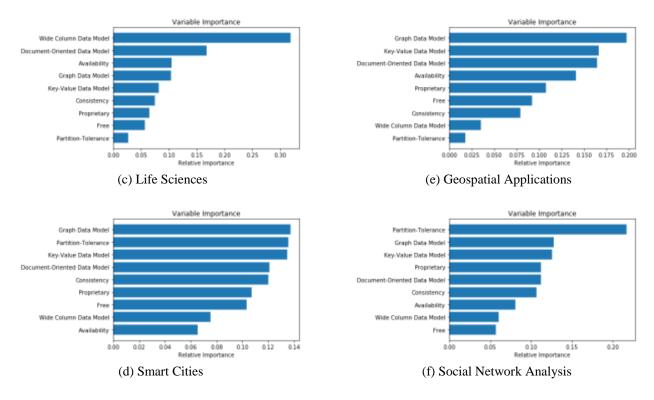
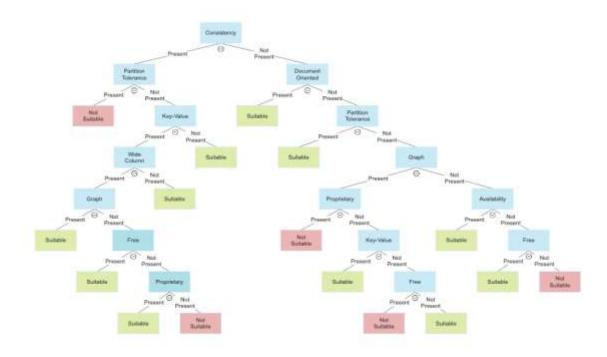


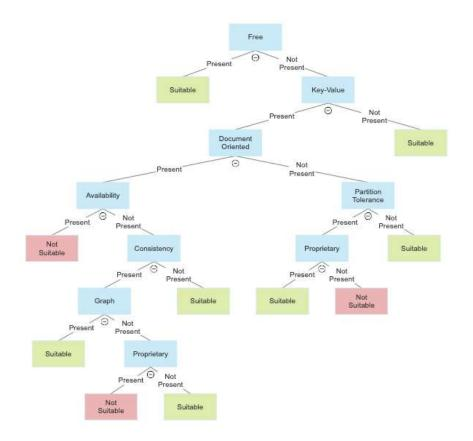
Fig. 5. Feature Importance for Different Application Areas

It is important to mention that feature importance values for all features are comparable for business intelligence (BI) applications, except for 'Free', which can be explained by the fact that budget is one of most crucial requirements in a BI application. Moreover, all the features show comparable values for smart cities. Theoretically, comparable feature importance values can be linked to the fact that business intelligence entails organizational as well as business-specific solutions. Similarly, smart cities also include a range of applications from waste management to smart manufacturing. Therefore, solution design can be of varied types and interests. Moreover, consistency, wide-column data model, partition tolerance and document-oriented data model are identified as the most relevant feature for healthcare, life sciences, social network analysis and geospatial applications, respectively.

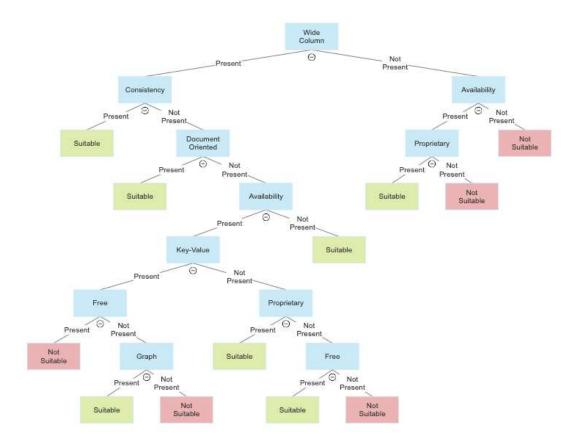
Decision tree classification [155] was used as classification model for prediction of a NoSQL solution's suitability for an application area. Fig. 6 shows a visualization of the decision trees for respective applications. The blocks are symbolic of testing if a feature is present or absent. The labels 'Present' and 'Not Present' are indicative of whether the solution being tested has the feature specified in the preceding block. 'Suitable' and 'Not Suitable' are used as classes that indicate if the NoSQL solution being tested is found suitable or not suitable for the application area concerned. The accuracy obtained for decision tree classification outperformed the same for random forest classification, which means that the created trees for random forest had lesser correlation between them. Therefore, it has been established that decision tree classification is an appropriate prediction model for determining suitability of a NoSQL solution for a specific application area. The accuracy value comparison is provided in Table 5 and illustrated in Fig. 7.



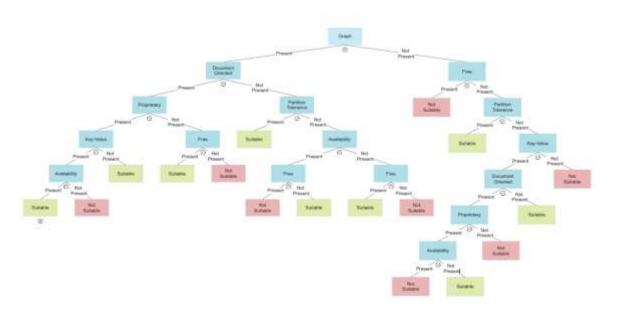
(a) Healthcare



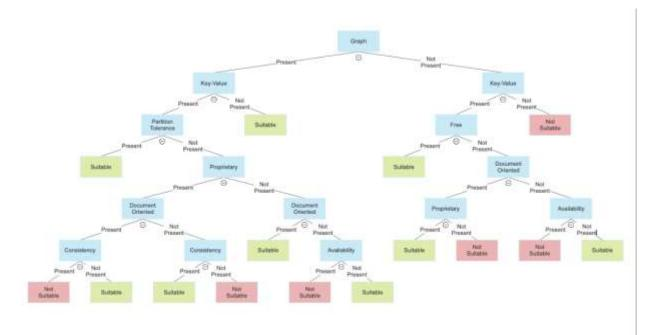
(b) Business Intelligence



(c) Life Sciences



(d) Smart Cities





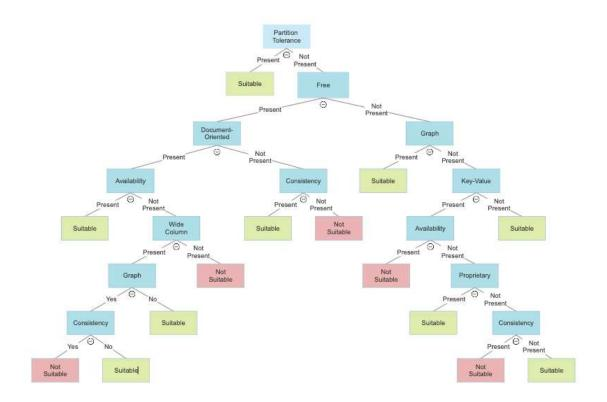




Fig. 6. Decision Trees for Different Application Areas

Application	Random Forest	Decision Tree		
Business Intelligence	81.66%	86.67%		
Geospatial Applications	88.33%	93.33%		
Healthcare	75%	88.33%		
Life Sciences	85%	86.67%		
Smart Cities	65%	78.33%		
Social Network Analysis	65%	80%		

Table 5: Decision Tree Classification vs. Random Forest Classification

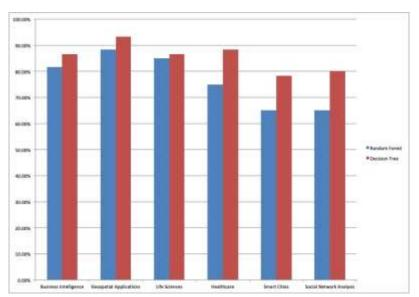


Fig. 7. Comparison of Accuracy for Decision Tree and Random Forest Classifications

8.0 Discussion

Design and development of a big data application that can resolve real world problems and prove to be a viable solution is dependent on the base technologies chosen for the creation of a heterogeneous storage and computing environment. This paper's scope is limited to comparison and analysis of NoSQL solutions available for big data systems. In view of specific storage challenges posed by big data like scalability, availability, integration and security, traditional systems are deemed incapable to handle the existing data scenario. NoSQL has proven to be a viable solution in this regard. Few of the significant features of NoSQL that prove the feasibility of its usage for big data storage and management include aspects like easily scalable systems, flexible data modeling, high availability and provisioning of required performance considering the fact that most modern systems handle static as well as real-time data. Features of NoSQL like dynamic schema, auto-sharding, automatic replication and integrated caching abilities mitigate the challenges posed by big data to traditional systems.

Understandably, data is the heart of the system and modeling data is the most important design activity for optimum system performance and functionality. In view of this, one of the most crucial technological decisions to be made while designing a big data application includes selecting a NoSQL solution. This decision requires determination of the data model of the application. The right data model for an application depends on the structure and composition of application data. The success of a big data application can be greatly impacted by a mismatch in the data model of the application and that of the chosen NoSQL solution. For instance, if the application's data can be represented in the form of a graph, then the graph model is most appropriate data model for the application. Each

data model best suits to a specific set of applications and requirements.

The CAP theorem also suffers from several shortcomings because of the simplistic definitions of consistency, availability and partition-tolerance. For instance, transactions involving multiple objects are not dealt with when considering consistency [300]. Moreover, only partition tolerance is considered while other kinds of faults might also occur in the system and there is no contemplation on latency. Table 2 shows that there are some exceptions to the CAP theorem. While solutions like Solr provide only availability, RavenDB, MarkLogic, FoundationDB and Ignite provide all the three characteristics. There also exist some solutions like CosmosDB that provide variable and configurable consistency. This brings us to the conclusion that the existing classification schemes are insufficient when considered independently. Considering this, a novel classification scheme that uses identified features of the concerned NoSQL solution is proposed in this paper.

The market is flooded with solutions and technologies that provision a combination of customizable storage, acquisition, processing and visualization [188] facilities to the developer. This decision is based on many factors that can be technical and non-technical in nature. Once the right data model is determined for a big data problem, a solution that supports the data model along with the desired features as per the requirements of the big data system need to be found. An application may have specific requirements with respect to features like scalability and security. Choosing the right distribution model becomes an important consideration for an application that requires scalability as a fundamental requirement.

Scaling of read operations is supported by master-slave architecture. However, if scaling of both read and write operations is desired, then peer-to-peer architecture is a better option. Some NoSQL solutions can scale well like Cassandra whereas others may be memory-based and fail to scale across machines. Moreover, the use of NoSQL databases also has some security issues that must be considered and mitigated before a solution can be developed and deployed using the same. Therefore, adding more features to the proposed classification scheme and prediction model can be useful in making the model generic and this is proposed as future work. A decision-tree based prediction model is proposed in this paper for determining the suitability of NoSQL solution for an application area on the basis of the features it supports.

This work suffers from some limitations. Firstly, possible applications are grouped at a very coarse granularity while applications within these categories may be very different. Smart city and health have a variety of data processing needs including data privacy concerns, streaming data ingestion and complex analytic query processing requirements. For instance, there are healthcare and smart city applications which uses network related data and require graph data model. There are also applications in healthcare and agriculture that requires real-time or search analytics storage needs. In order to accommodate these, the comparative analysis can be further performed for lower level details such as read-write efficiency and storage structure. Some of the low level features such as sharding and caching have been discussed briefly but not included in the feature set.

Besides this, the generation of dataset is purely based on literature survey, which may raise some data quality concerns. Moreover, most application areas now deploy hybrid storage systems and have a variety of computational aspects, which require different types of storage systems. These concerns can be addressed by improving the data generation process. A field study based on some industry use cases can be used for this purpose. As NoSQL database systems and their applications evolve rapidly, the results of this paper were published at http://www.p-nasa.com/, and any updates on dataset and prediction model will be regularly updated on the website.

In addition, technological decisions are also driven by technical expertise. It has been found that developers accustomed of working on a technology are expected to choose it over solutions that might provide better performance. However, owing to project requirements, they might have to switch to better solution, but this wastes development time and effort. Efforts must be made to alleviate such issues.

9.0 Conclusion and Future Work

Review of existing literature suggests that both data model-based classification and CAP theorem are insufficient to provide discrete classification criteria for NoSQL solutions. It is proposed that hybrid feature categories must be used for discrete classification of solutions to make the decision-making process simpler for use-cases that include

multi-dimensional data, which might require multiple base data models to design. In line with this, cluster analysis of 9 features (document-oriented data model, graph data model, key-value data model, wide-column data model, consistency, availability, partition tolerance, free and proprietary) of identified NoSQL solutions is used to create a unique classification scheme. Cluster analysis is used as the basis for creation of cluster categories.

This paper provides feature analysis of 80 NoSQL solutions to facilitate decision making in this regard. Moreover, this work also analyzes applications of individual NoSQL solutions and presents a prediction model that can be used to predict if a NoSQL solution is appropriate for a class of applications. The results are published at http://www.p-nasa.com. The website is in its preliminary phase of development and shall be improved in aesthetics and functionality in due course of time. The accuracy of the decision tree classification-based prediction model is more than 78% for all application areas. However, efforts to improve the accuracy of the prediction model shall be made in the future. Besides this, benchmarking of these solutions and their performance analysis for a complete quantitative comparison can be performed as future work. Identifying more features and adding more NoSQL solutions to the dataset can enhance the classification scheme and prediction model. This shall improve the quality and size of dataset used for development of prediction model.

Acknowledgements

This work was supported by a grant from "Young Faculty Research Fellowship" under Visvesvaraya PhD Scheme for Electronics and IT, Department of Electronics & Information Technology (DeitY), Ministry of Communications & IT, Government of India.

References

- [1] Khan, S., Shakil, K. A., Alam, M, 2016. Educational intelligence: applying cloud-based big data analytics to the Indian education sector. In 2016 2nd international conference on contemporary computing and informatics (IC31), IEEE, 29-34.
- [2] Assunção, M. D., Calheiros, R. N., Bianchi, S., Netto, M. A., Buyya, R, 2015. Big Data computing and clouds: Trends and future directions. *Journal of Parallel and Distributed Computing*, 79, 3-15.
- [3] Chen, C. P., Zhang, C. Y., 2014. Data-intensive applications, challenges, techniques and technologies: A survey on Big Data. *Information sciences*, 275, 314-347.
- [4] L. George. *HBase: the definitive guide: random access to your planet-size data.* " O'Reilly Media, Inc." 2011.
- [5] Shvachko, K., Kuang, H., Radia, S., Chansler, R., 2010. The hadoop distributed file system. In *MSST*, Vol. 10, 1-10.
- [6] K. Chodorow. *MongoDB: the definitive guide: powerful and scalable data storage*. " O'Reilly Media, Inc.", 2013.
- [7] Kornacker, M., Behm, A., Bittorf, V., Bobrovytsky, T., Ching, C., Choi, A., ... Joshi, I., 2015. Impala: A Modern, Open-Source SQL Engine for Hadoop. In Cidr, 1, 9-9.
- [8] Zaharia, M., Chowdhury, M., Franklin, M. J., Shenker, S., Stoica, I., 2010. Spark: Cluster computing with working sets. *HotCloud*, 10(10-10), 95.
- [9] Ihaka, R., Gentleman, R., 1996. R: a language for data analysis and graphics. *Journal of computational and graphical statistics*, *5*(3), 299-314.
- [10] Oliphant, T. E., 2007. Python for scientific computing. *Computing in Science & Engineering*, 9(3), 10-20.
- [11] Gu, M., Li, X., Cao, Y., 2014. Optical storage arrays: a perspective for future big data storage. *Light: Science & Applications*, *3*(5), e177.
- [12] T. White. *Hadoop: The definitive guide*. " O'Reilly Media, Inc.", 2012.
- [13] Strauch, C., Sites, U. L. S., Kriha, W., 2011. NoSQL databases. Lecture Notes, Stuttgart Media University, 20.

- [14] Khan, N., Yaqoob, I., Hashem, I. A. T., Inayat, Z., Ali, M., Kamaleldin, W., ... Gani, A., 2014. Big data: survey, technologies, opportunities, and challenges. *The Scientific World Journal*, 2014.
- [15] Nevzorova, O., Mukhamedshin, D., Gataullin, R., 2017. Developing Corpus Management System: Architecture of System and Database. In *Proceedings of the International Conference on Information and Knowledge Engineering (IKE)*(pp. 108-112). The Steering Committee of The World Congress in Computer Science, Computer Engineering and Applied Computing (WorldComp).
- [16] Perl, I. A. 2017. Efficient Storage Mechanisms for Internet of Things Solutions in ESB. In *Exploring Enterprise Service Bus in the Service-Oriented Architecture Paradigm*. IGI Global, 206-215.
- [17] Sachenbacher, M., Blankenburg, M., Leucker, M., 2014. CeLiM: Centralized Runtime Monitoring of Lithium-Ion Battery Packs.
- [18] Han, J., Haihong, E., Le, G., Du, J., 2011. Survey on NoSQL database. In 2011 6th international conference on pervasive computing and applications. IEEE, 363-366.
- [19] Moniruzzaman, A. B. M., Hossain, S. A., 2013. Nosql database: New era of databases for big data analytics-classification, characteristics and comparison. *arXiv preprint arXiv:1307.0191*.
- [20] Namdeo, B., Nagar, N., Shrivastava, V., 2018. Survey on RDBMS and NoSQL Databases. *International Journal of Innovative Knowledge Concepts*, 6(6), 261-264.
- [21] Erling, O., Averbuch, A., Larriba-Pey, J., Chafi, H., Gubichev, A., Prat, A., ... Boncz, P., 2015. The LDBC social network benchmark: Interactive workload. In *Proceedings of the 2015 ACM SIGMOD International Conference on Management of Data*. ACM, 619-630.
- [22] Brugnara, M., Lissandrini, M., Velegrakis, Y, 2016. Graph Databases for Smart Cities.
- [23] Köhler, H., Link, S. 2018. SQL schema design: foundations, normal forms, and normalization. *Information Systems*, *76*, 88-113.
- [24] Rathore, P., Rao, A. S., Rajasegarar, S., Vanz, E., Gubbi, J., Palaniswami, M. 2018. Real-time urban microclimate analysis using internet of things. *IEEE Internet of Things Journal*, 5(2), 500-511.
- [25] Albayrak, N., Özdemir, A., Zeydan, E., 2019. An Artificial Intelligence Enabled Data Analytics Platform for Digital Advertisement. In 2019 22nd Conference on Innovation in Clouds, Internet and Networks and Workshops (ICIN), IEEE, 239-241.
- [26] Rao, T. R., Mitra, P., Bhatt, R., Goswami, A., 2018. The big data system, components, tools, and technologies: a survey. *Knowledge and Information Systems*, 1-81.
- [27] Stergiou, C., Psannis, K. E., Kim, B. G., Gupta, B., 2018. Secure integration of IoT and cloud computing. *Future Generation Computer Systems*, 78, 964-975.
- [28] Lous, P., Tell, P., Michelsen, C. B., Dittrich, Y., Ebdrup, A., 2018. From Scrum to Agile: a journey to tackle the challenges of distributed development in an Agile team. In *Proceedings of the 2018 International Conference on Software and System Process*, ACM, 11-20.
- [29] Cordeiro, J. R., Postolache, O., 2018. Big Data Storage for a Health Predictive System. In 2018 International Symposium in Sensing and Instrumentation in IoT Era (ISSI), IEEE, 1-6.
- [30] Zhao, J., Lai, M., Tian, H., Chang, Y., 2019. U.S. Patent Application No. 10/205,673.
- [31] Reddy, K. S., Moharir, S., Karamchandani, N., 2018. Effects of storage heterogeneity in distributed cache systems. In 2018 16th International Symposium on Modeling and Optimization in Mobile, Ad Hoc, and Wireless Networks (WiOpt), IEEE, 1-8.
- [32] Acharya, B., Jena, A. K., Chatterjee, J. M., Kumar, R., Le, D. N., 2019. NoSQL Database Classification: New Era of Databases for Big Data. *International Journal of Knowledge-Based Organizations* (*IJKBO*), 9(1), 50-65.
- [33] R. Batra, A History of SQL and Relational Databases. In SQL Primer (pp. 183-187). Apress, Berkeley, CA, 2018.
- [34] Varghese, B., Buyya, R., 2018. Next generation cloud computing: New trends and research directions. *Future Generation Computer Systems*, 79, 849-861.
- [35] Ragmani, A., El Omri, A., Abghour, N., Moussaid, K., Rida, M., 2018. A performed load balancing algorithm for public Cloud computing using ant colony optimization. *Recent Patents on Computer*

Science, 11(3), 179-195.

- [36] Zheng, X., 2018. Database as a Service-Current Issues and Its Future. *arXiv preprint arXiv:1804.00465*.
- [37] Vega, C., Roquero, P., Leira, R., Gonzalez, I., Aracil, J., 2017. Loginson: a transform and load system for very large-scale log analysis in large IT infrastructures. *The Journal of Supercomputing*, *73*(9), 3879-3900.
- [38] Teregowda, P. B., Councill, I. G., Ramírez, J. P. F., Khabsa, M., Zheng, S., Giles, C. L., 2010. SeerSuite: Developing a Scalable and Reliable Application Framework for Building Digital Libraries by Crawling the Web. WebApps, 10, 14-14.
- [39] Cattell, R., 2011. Scalable SQL and NoSQL data stores. Acm Sigmod Record, 39(4), 12-27.
- [40] Leavitt, N., 2010. Will NoSQL databases live up to their promise?. Computer, 43(2), 12-14.
- [41] Scofield, B., 2010. NoSQL–Death to Relational Databases. CodeMash Presentation
- [42] Soransso, R. A. S. N., Cavalcanti, M. C., 2018. Data modeling for analytical queries on document-oriented DBMS. In *Proceedings of the 33rd Annual ACM Symposium on Applied Computing*, ACM, 541-548.
- [43] Sun, J., Milani, C. V. B., 2018. U.S. Patent Application No. 15/406,643.
- [44] Geissinger, S., 2018. U.S. Patent Application No. 15/354,921.
- [45] Kumar, M. S., 2018. Comparison of NoSQL Database and Traditional Database-An emphatic analysis. *JOIV: International Journal on Informatics Visualization*, 2(2), 51-55.
- [46] Colaso, A., Prieto, P., Herrero, J. A., Abad, P., Menezo, L. G., Puente, V., Gregorio, J. A., 2018. Memory Hierarchy Characterization of NoSQL Applications through Full-System Simulation. *IEEE Transactions on Parallel and Distributed Systems*, 29(5), 1161-1173.
- [47] Bathla, G., Rani, R., Aggarwal, H., 2018. Comparative study of NoSQL databases for big data storage. *International Journal of Engineering & Technology*, 7(26), 83.
- [48] da Silva, W. M., Wercelens, P., Walter, M. E. M., Holanda, M., Brígido, M., 2018. Graph Databases in Molecular Biology. In *Brazilian Symposium on Bioinformatics* (pp. 50-57). Springer, Cham.
- [49] Khin, N. T. W., Yee, N. N., 2018. Query Classification based Information Retrieval System. In 2018 International Conference on Intelligent Informatics and Biomedical Sciences (ICIIBMS), 3, 151-156. IEEE.
- [50] Elzein, N. M., Majid, M. A., Hashem, I. A. T., Yaqoob, I., Alaba, F. A., Imran, M., 2018. Managing big RDF data in clouds: Challenges, opportunities, and solutions. *Sustainable Cities and Society*, *39*, 375-386.
- [51] R. Angles, C. Gutierrez, 2018. An introduction to Graph Data Management. In Graph Data Management. Springer, Cham, 1-32
- [52] Liu, Q., Cao, K., Bang, F. U., 2018. U.S. Patent Application No. 10/110,640.
- [53] P. Atzeni, L. Cabibbo, R. Torlone. Data Modeling Across the Evolution of Database Technology. In A Comprehensive Guide Through the Italian Database Research Over the Last 25 Years (pp. 221-234). Springer, Cham, 2018.
- [54] Chen, J. K., Lee, W. Z., 2018. A study of NoSQL Database for enterprises. In 2018 International Symposium on Computer, Consumer and Control (IS3C), IEEE, 436-440.
- [55] Celesti, A., Fazio, M., Romano, A., Bramanti, A., Bramanti, P., Villari, M., 2018. An oais-based hospital information system on the cloud: Analysis of a nosql column-oriented approach. *IEEE journal of biomedical and health informatics*, 22(3), 912-918.
- [56] Kamath, S. J., Kanagaratnam, K., Keenleyside, J. D., Meraji, S. S., 2018. U.S. Patent No. 9,971,808. Washington, DC: U.S. Patent and Trademark Office.
- [57] Rudnicki, R., Cox, A. P., Donohue, B., Jensen, M., 2018. Towards a methodology for lossless data exchange between NoSQL data structures. In Ground/Air Multisensor Interoperability, Integration, and Networking for Persistent ISR IX (Vol. 10635, p. 106350R). International Society for Optics and Photonics.
- [58] P. Raj, G. C. Deka. A Deep Dive into NoSQL Databases: The Use Cases and Applications (Vol. 109). Academic Press, 2018.
- [59] Ding, X., Chen, L., Gao, Y., Jensen, C. S., Bao, H., 2018. UlTraMan: A unified platform for big trajectory data management and analytics. *Proceedings of the VLDB Endowment*, *11*(7), 787-799.
- [60] Miller, A. H., Fisch, A. J., Dodge, J. D., Karimi, A. H., Bordes, A., Weston, J. E., 2018. U.S. Patent

Application No. 16/002,463.

- [61] Nguyen, P. A. P., Kryze, D., Vassilakis, T., Lerios, A., 2019. U.S. Patent Application No. 10/176,236.
- [62] N. Das, S. Paul, B. B. Sarkar, S. Chakrabarti. NoSQL Overview and Performance Testing of HBase Over Multiple Nodes with MySQL. In *Emerging Technologies in Data Mining and Information Security*. Springer, Singapore, 2019, 269-279.
- [63] Muñoz-Escoí, F. D., de Juan-Marín, R., García-Escrivá, J. R., González de Mendívil, J. R., Bernabéu-Aubán, J. M., 2019. CAP Theorem: Revision of Its Related Consistency Models. *The Computer Journal*.
- [64] Rijo, A. D. R. M., 2018. Building Tunable CRDTs (Doctoral dissertation).
- [65] Fernandes, D., Bernardino, J., 2018. Graph Databases Comparison: AllegroGraph, ArangoDB, InfiniteGraph, Neo4J, and OrientDB. In Proceedings of the 7th International Conference on Data Science, Technology and Applications, 373-380.
- [66] Demirci, G. V., Aykanat, C., 2019. Scaling sparse matrix-matrix multiplication in the accumulo database. Distributed and Parallel Databases, 1-32.
- [67] Lee, M., Jeon, S., Song, M., 2018. Understanding User's Interests in NoSQL Databases in Stack Overflow. In Proceedings of the 7th International Conference on Emerging Databases (pp. 128-137). Springer, Singapore.
- [68] Iancu, B., Georgescu, T. M., 2018. Saving Large Semantic Data in Cloud: A Survey of the Main DBaaS Solutions. Informatica Economica, 22(1).
- [69] Cambridge Semantics Inc., 2007. Anzograph. Retrieved from: https://dbdb.io/db/anzograph
- [70] Pieper, R., Griebler, D., Lovato, A., 2016. Towards a Software as a Service for Biodigestor Analytics. *Revista Eletrônica Argentina-Brasil de Tecnologias da Informação e da Comunicação*, 1(5).
- [71] Reagan, R., 2018. Azure Data Storage Overview. In Web Applications on Azure (pp. 61-76). Apress, Berkeley, CA.
- [72] Gujral, H., Sharma, A., Kaur, P., 2018. Empirical Investigation of Trends in NoSQL-Based Big-Data Solutions in the Last Decade. In 2018 Eleventh International Conference on Contemporary Computing (IC3), IEEE, 1-3.
- [73] Ul-Haque, A., Mahmood, T., Ikram, N., 2018. Performance Comparison of State of Art NoSql Technologies Using Apache Spark. In Proceedings of SAI Intelligent Systems Conference (pp. 563-576). Springer, Cham.
- [74] Anvari, M., Takht, M. D., Sefid-Dashti, B., 2018. Thrift Service Composition: Toward Extending BPEL. In *Proceedings of the international conference on smart cities and internet of things* (p. 13). ACM.
- [75] Maity, B., Acharya, A., Goto, T., Sen, S., 2018. A Framework to Convert NoSQL to Relational Model. In Proceedings of the 6th ACM/ACIS International Conference on Applied Computing and Information Technology, ACM, 1-6.
- [76] Daniel, G., Sunyé, G., Cabot, J., 2018. Advanced prefetching and caching of models with PrefetchML. Software & Systems Modeling, 1-22.
- [77] Gupta, S., Narsimha, G., 2018. Miscegenation of scalable and DEP3K performance evaluation of nosqlcassandra for bigdata applications deployed in cloud. International Journal of Business Process Integration and Management, 9(1), 12-21.
- [78] Hung, H., Rajamani, K., Lee, J., Jain, S., Ravipati, G., McHugh, J., ... Huang, J. C., 2019. U.S. Patent Application No. 16/135,769.
- [79] Mahgoub, A., Ganesh, S., Meyer, F., Grama, A., Chaterji, S., 2017. Suitability of NoSQL systems— Cassandra and ScyllaDB—For IoT workloads. In 2017 9th International Conference on Communication Systems and Networks (COMSNETS), IEEE, 476-479.
- [80] Mahmood, A. A., 2018. Automated Algorithm for Data Migration from Relational to NoSQL Databases. ALNAHRAIN JOURNAL FOR ENGINEERING SCIENCES, 21(1), 60-65.
- [81] P. Lathar, K. G. Srinivasa, A. Kumar, N. Siddiqui, Comparison Study of Different NoSQL and Cloud Paradigm for Better Data Storage Technology. In Handbook of Research on Cloud and Fog Computing Infrastructures for Data Science. IGI Global, 2018, 312-343.

- [82] Chang, J., Gutsche, O., Mandrichenko, I., Pivarski, J., 2018. Striped Data Server for Scalable Parallel Data Analysis. In Journal of Physics: Conference Series, 1085 (4), 042035. IOP Publishing.
- [83] Smith, Z., 2018. Joining and aggregating datasets using CouchDB (Doctoral dissertation, University of Cape Town).
- [84] Kepner, J., Gadepally, V., Milechin, L., Samsi, S., Arcand, W., Bestor, D., ... Jones, M., 2019. A Billion Updates per Second Using 30,000 Hierarchical In-Memory D4M Databases. arXiv preprint arXiv:1902.00846.
- [85] R. Reagan, Cosmos DB. In Web Applications on Azure. Apress, Berkeley, CA, 2018, 187-255.
- [86] Angles, R., Arenas, M., Barceló, P., Boncz, P., Fletcher, G., Gutierrez, C., ... van Rest, O., 2018. G-CORE: A core for future graph query languages. In Proceedings of the 2018 International Conference on Management of Data (pp. 1421-1432). ACM.
- [87] Noghabi, S. A., Kolb, J., Bodik, P., Cuervo, E., 2018. Steel: Simplified development and deployment of edge-cloud applications. In 10th {USENIX} Workshop on Hot Topics in Cloud Computing (HotCloud 18).
- [88] Montella, R., Di Luccio, D., Kosta, S., Giunta, G., Foster, I., 2018. Performance, resilience, and security in moving data from the fog to the cloud: The DYNAMO transfer framework approach. In International Conference on Internet and Distributed Computing Systems. Springer, Cham, 197-208.
- [89] Seda, P., Hosek, J., Masek, P., Pokorny, J., 2018. Performance testing of NoSQL and RDBMS for storing big data in e-applications. In 2018 3rd International Conference on Intelligent Green Building and Smart Grid (IGBSG), IEEE, 1-4.
- [90] Wu, Y., 2018. Research and Implementation of Library Circulation System Based on Block Chain. In Proceedings of the 2nd International Conference on Computer Science and Application Engineering, ACM, 36-36.
- [91] Sánchez-de-Madariaga, R., Muñoz, A., Castro, A. L., Moreno, O., Pascual, M., 2018. Executing Complexity-Increasing Queries in Relational (MySQL) and NoSQL (MongoDB and EXist) Size-Growing ISO/EN 13606 Standardized EHR Databases. JoVE (Journal of Visualized Experiments), (133), e57439.
- [92] Chrysafis, C., Collins, B., Dugas, S., Dunkelberger, J., Ehsan, M., Gray, S., ... McMahon, M., 2019. FoundationDB Record Layer: A Multi-Tenant Structured Datastore. arXiv preprint arXiv:1901.04452.
- [93] M. Imran, M. V. Ahamad, M. Haque, M. Shoaib. Big Data Analytics Tools and Platform in Big Data Landscape. In Handbook of Research on Pattern Engineering System Development for Big Data Analytics, IGI Global, 2018, 80-89.
- [94] Shrivas, M. K., & Yeboah, T., 2018. The Disruptive Blockchain: Types, Platforms and Applications.
- [95] Yuzuk, S., Aktas, M. G., Aktas, M. S., 2018. On the Performance Analysis of Map-Reduce Programming Model on In-Memory NoSQL Storage Platforms: A Case Study. In 2018 International Congress on Big Data, Deep Learning and Fighting Cyber Terrorism (IBIGDELFT). IEEE, 45-50.
- [96] Jayagopal, V., Basser, K. K., 2019. Data Management and Big Data Analytics: Data Management in Digital Economy. In Optimizing Big Data Management and Industrial Systems With Intelligent Techniques. IGI Global, 1-23.
- [97] Vonitsanos, G., Kanavos, A., Mylonas, P., Sioutas, S., 2018. A NoSQL Database Approach for Modeling Heterogeneous and Semi-Structured Information. In 2018 9th International Conference on Information, Intelligence, Systems and Applications (IISA), IEEE, 1-8.
- [98] Marinov, M., Georgiev, G., Popova, E., 2018. NoSQL approach for sensor data storage and retrieval. In 2018 41st International Convention on Information and Communication Technology, Electronics and Microelectronics (MIPRO), IEEE, 1427-1432.
- [99] Kondratenko, Y., Kondratenko, G., Sidenko, I., 2018. Multi-criteria decision making for selecting a rational IoT platform. In 2018 IEEE 9th International Conference on Dependable Systems, Services and Technologies (DESSERT), IEEE, 147-152.
- [100] IBM, n.d., IBM Informix C-ISAM. Retrieved from: https://www.ibm.com/in-en/marketplace/ibm-informixcisam
- [101] S. Acharya. Apache Ignite Quick Start Guide: Distributed data caching and processing made easy. Packt

Publishing Ltd, 2018.

- [102] González-Aparicio, M. T., Younas, M., Tuya, J., Casado, R., 2018. Testing of transactional services in NoSQL key-value databases. Future Generation Computer Systems, 80, 384-399.
- [103] Płaza, M., Deniziak, S., Płaza, M., Belka, R., Pięta, P., 2018. Analysis of parallel computational models for clustering. In Photonics Applications in Astronomy, Communications, Industry, and High-Energy Physics Experiments 2018. International Society for Optics and Photonics, 10808, 1080810.
- [104] M. Agarwal, G. M. S. Srivastava, 2019. "Big" Data Management in Cloud Computing Environment. In Harmony Search and Nature Inspired Optimization Algorithms, Springer, Singapore, 707-716.
- [105] Kovács, T., Simon, G., Mezei, G., 2018. Benchmarking Graph Database Backends—What Works Well with Wikidata? In the 11th Conference of PhD Students in Computer Science, 154-154.
- [106] Ahmad, K., Alam, M. S., Udzir, N. I., 2019. Security of NoSQL Database Against Intruders. Recent Patents on Engineering, 13(1), 5-12.
- [107] Erraissi, A., Belangour, A., 2018. Meta-modeling of Zookeeper and MapReduce processing. In 2018 International Conference on Electronics, Control, Optimization and Computer Science (ICECOCS), IEEE, 1-5.
- [108] Qader, M. A., Cheng, S., Hristidis, V., 2018. A comparative study of secondary indexing techniques in LSM-based NoSQL databases. In Proceedings of the 2018 International Conference on Management of Data, ACM, 551-566.
- [109] Johnsirani Venkatesan, N., Nam, C., Shin, D. R., 2019. Deep Learning Frameworks on Apache Spark: A Review. IETE Technical Review, 36(2), 164-177.
- [110] DelGaudio, C. I., Hicks, S. D., Houston, W. M., Kurtz, R. S., Hanrahan, V. A., Martin Jr, J. A., ... Rauch, D. C., 2018. U.S. Patent No. 9,928,480. Washington, DC: U.S. Patent and Trademark Office.
- [111] Eshtay, M., Sleit, A., Aldwairi, M., 2019. Implementing Bi-Temporal Properties into Various NoSQL Database Categories. International Journal of Computing, 18(1), 45-52.
- [112] Li, J., Li, J., 2018. Research on NoSQL Database Technology. In 2018 2nd International Conference on Management, Education and Social Science (ICMESS 2018). Atlantis Press.
- [113] Patel, Y., Verma, M., Arpaci-Dusseau, A. C., Arpaci-Dusseau, R. H., 2018. Revisiting concurrency in highperformance NoSQL databases. In 10th {USENIX} Workshop on Hot Topics in Storage and File Systems (HotStorage 18).
- [114] Flores, A., Ramírez, S., Toasa, R., Vargas, J., Urvina-Barrionuevo, R., Lavin, J. M., 2018. Performance Evaluation of NoSQL and SQL Queries in Response Time for the E-government. In 2018 International Conference on eDemocracy & eGovernment (ICEDEG), IEEE, 257-262.
- [115] Chutea, C. G., Huffb, S. M., 2018. The pluripotent rendering of clinical data for precision medicine. In MEDINFO 2017: Precision Healthcare Through Informatics: Proceedings of the 16th World Congress on Medical and Health Informatics (Vol. 245, p. 337). IOS Press.
- [116] Webber, J., Robinson, I., 2018. A programmatic introduction to neo4j. Addison-Wesley Professional.
- [117] BigOpenData.eu, 2017. NoSQLz. Retrieved from: https://www.bigopendata.eu/tag/nosqlz-developers/
- [118] EkkySoftware, 2012. ObjectDatabase++. Retrieved from: https://web.archive.org/web/20120926131201/http://www.ekkysoftware.com/ODBPP
- [119] Yao, J., 2018. A comparison of different graph database types.
- [120] Bugiotti, F., 2018. Modeling Strategies for Storing Data in Distributed Heterogeneous NoSQL Databases. In Conceptual Modeling: 37th International Conference, ER 2018, Xi'an, China, October 22–25, 2018, Proceedings, Springer, 11157, 488-488.
- [121] Agrawal, D., Ganti, R. K., Lee, K., Srivatsa, M., 2018. U.S. Patent No. 9,886,785. Washington, DC: U.S. Patent and Trademark Office.
- [122] Yamaguchi, T., Brain, M., Ryder, C., Imai, Y., Kawamura, Y., 2019. Application of Abstract Interpretation to the Automotive Electronic Control System. In International Conference on Verification, Model Checking, and Abstract Interpretation, Springer, Cham, 425-445.
- [123] Makris, A., Tserpes, K., Spiliopoulos, G., Anagnostopoulos, D., 2019. Performance Evaluation of

MongoDB and PostgreSQL for spatio-temporal data.

- [124] Banane, M., Belangour, A., 2018. A Survey on RDF Data Store Based on NoSQL Systems for the Semantic Web Applications. In International Conference on Advanced Intelligent Systems for Sustainable Development, Springer, Cham, 444-451.
- [125] Boshmaf, Y., Jawaheri, H. A., Sabah, M. A., 2018. BlockTag: Design and applications of a tagging system for blockchain analysis. *arXiv preprint arXiv:1809.06044*.
- [126] Eini, O., 2018. Inside RavenDB 4.0.
- [127] Diogo, M., Cabral, B., Bernardino, J., 2019. Consistency Models of NoSQL Databases. Future Internet, 11(2), 43.
- [128] Wingerath, W., Gessert, F., Witt, E., Friedrich, S., Ritter, N., 2018. Real-Time Data Management for Big Data. In EDBT, 524-527.
- [129] Huangfu, Y., Cao, J., Lu, H., Liang, G., 2015. Matrixmap: Programming abstraction and implementation of matrix computation for big data applications. In 2015 IEEE 21st International Conference on Parallel and Distributed Systems (ICPADS), IEEE, 19-28.
- [130] Rocket, n.d., RocketU2. Retrieved from: https://www.rocketsoftware.com/products/rocketu2/documentation
- [131] Papaioannou, A., Magoutis, K., 2018. Replica-group leadership change as a performance enhancing mechanism in NoSQL data stores. In 2018 IEEE 38th International Conference on Distributed Computing Systems (ICDCS), IEEE, 1448-1453.
- [132] Hwang, M., 2018. Graph Processing Using SAP HANA: A Teaching Case. e-Journal of Business Education and Scholarship of Teaching, 12(2), 155-165.
- [133] Davoudian, A., Chen, L., Liu, M., 2018. A survey on NoSQL stores. ACM Computing Surveys (CSUR), 51(2), 40.
- [134] Segeljakt, K., 2018. A Scala DSL for Rust code generation.
- [135] Swami, D., Sahoo, B., 2018. Storage size estimation for schemaless big data applications: A JSON-based overview. In Intelligent Communication and Computational Technologies. Springer, Singapore, 315-323.
- [136] Martins, P., Abbasi, M., Sá, F., 2019. A Study over NoSQL Performance. In World Conference on Information Systems and Technologies, Springer, Cham, 603-611.
- [137] Deka, G. C., 2018. NoSQL Web Crawler Application. In Advances in Computers (Vol. 109, pp. 77-100). Elsevier.
- [138] Franciscus, N., Ren, X., Stantic, B., 2018. Precomputing architecture for flexible and efficient big data analytics. Vietnam Journal of Computer Science, 5(2), 133-142.
- [139] Hu, K., Zhu, J., 2018. A Progressive Web Application on Ancient Roman Empire Coins and Relevant Historical Figures with Graph Database. In Euro-Mediterranean Conference (pp. 235-241). Springer, Cham.
- [140] Kalyonova, O., Akparaliev, N., Perl, I., 2018. Design Of Specialized Storage for Heterogeneous Project Data. In Proceedings of the 23rd Conference of Open Innovations Association FRUCT, FRUCT Oy, 21-21.
- [141] Malki, M. E. L., Hamadou, H. B., El Malki, N., Kopliku, A., 2018. MPT: suite tools to support performance tuning in NoSQL systems.
- [142] Yin, X., Luo, Q., 2018. Research and Application of Large Data Query Technology Based on NoSQL Database. In 2018 3rd International Workshop on Materials Engineering and Computer Sciences (IWMECS 2018). Atlantis Press.
- [143] Rai, R., Chettri, P., 2018. NoSQL Hands On. In Advances in Computers, Elsevier, 109, 157-277.
- [144] Fernandes, K., Melhem, R., Hammoud, M., 2018. Dynamic Elasticity for Distributed Graph Analytics. In 2018 IEEE International Conference on Cloud Computing Technology and Science (CloudCom), IEEE, 145-148.
- [145] Francis, N., Green, A., Guagliardo, P., Libkin, L., Lindaaker, T., Marsault, V., ... Taylor, A., 2018. Cypher: An evolving query language for property graphs. In *Proceedings of the 2018 International Conference on Management of Data*. ACM, 1433-1445.

- [146] Rahman, H. U., Khan, R. U., Ali, A., 2018. Programming and Pre-Processing Systems for Big Data Storage and Visualization. In *Handbook of Research on Big Data Storage and Visualization Techniques*. IGI Global, 228-253.
- [147] Magdy, A., Mokbel, M. F., 2017. Demonstration of kite: A scalable system for microblogs data management. In 2017 IEEE 33rd International Conference on Data Engineering (ICDE), IEEE, 1383-1384.
- [148] Weibach, M., 2018. Live Traffic Data Analysis Using Stream Processing. In 2018 IEEE/ACM International Conference on Utility and Cloud Computing Companion (UCC Companion), IEEE, 65-70.
- [149] Aung, Z., 2013. Database systems for the smart grid. In Smart Grids, Springer, London, 151-168.
- [150] van der Lans, R. F., 2010. InfiniteGraph: Extending Business, Social and Government Intelligence with Graph Analytics, Technical report, 20.
- [151] Wong, H., 2013. U.S. Patent No. 8,478,772. Washington, DC: U.S. Patent and Trademark Office.
- [152] Boyle, J., Rovira, H., Cavnor, C., Burdick, D., Killcoyne, S., Shmulevich, I., 2009. Adaptable data management for systems biology investigations. *BMC bioinformatics*, *10*(1), 79.
- [153] Hoła, B., Szóstak, M., 2017. A Computer Knowledge Database of accidents at work in the construction industry. In *IOP Conference Series: Materials Science and Engineering*. IOP Publishing, 251 (1), 012049.
- [154] Durand, G. C., Janardhana, A., Pinnecke, M., Shakeel, Y., Krüger, J., Leich, T., Saake, G., 2018. Exploring Large Scholarly Networks with Hermes. In *EDBT*, 650-653.
- [155] Safavian, S. R., Landgrebe, D., 1991. A survey of decision tree classifier methodology. IEEE transactions on systems, man, and cybernetics, 21(3), 660-674.
- [156] C. F. Reilly. Storing and Querying Social Graph Data on a Variety of Distributed Systems, 2019.
- [157] Noel, S., 2018. A Review of Graph Approaches to Network Security Analytics. In From Database to Cyber Security. Springer, Cham, 300-323.
- [158] Nedumov, Y., Babichev, A., Mashonsky, I., Semina, N., 2019. Scinoon: Exploratory search system for scientific groups.
- [159] Gajendra, S., 2016. Product recall in supply chain management using Neo4j graph database.
- [160] Copie, A., Fortiş, T. F., Munteanu, V. I., 2013. Benchmarking cloud databases for the requirements of the Internet of Things. In *Proceedings of the ITI 2013 35th International Conference on Information Technology Interfaces*. IEEE, 77-82.
- [161] Maccioni, A., Collina, M., 2016. Graph databases in the browser: using levelgraph to explore new delhi. Proceedings of the VLDB Endowment, 9(13), 1469-1472.
- [162] Diallo, M. H., August, M., Hallman, R., Kline, M., Au, H., Beach, V., 2015. Nomad: A framework for developing mission-critical cloud-based applications. In 2015 10th International Conference on Availability, Reliability and Security, IEEE, 660-669.
- [163] Wang, B., Tao, L., Burghardt, T., Mirmehdi, M., 2018. Calorific Expenditure Estimation Using Deep Convolutional Network Features. In 2018 IEEE Winter Applications of Computer Vision Workshops (WACVW). IEEE, 69-76.
- [164] Martínez, J. L. R., Cruz, M. H. M., Vázqu, M. A. R., Espejo, L. R., Obeso, A. M., Vázquez, M. S. G., Acosta, A. Á. R., 2017. BDVC (Bimodal Database of Violent Content): A database of violent audio and video. In *Applications of Digital Image Processing XL*. International Society for Optics and Photonics, 10396, 1039610.
- [165] Padgett, C., 2012. Real-time image processing in support of aerial sensing applications.
- [166] Gur, T., 2019. Biobtree: A tool to search, map and visualize bioinformatics identifiers and special keywords. *F1000Research*, 8.
- [167] Mohan, C., Barber, R., Watts, S., Somani, A., Zaharioudakis, M., 2000. Evolution of groupware for business applications: A database perspective on Lotus Domino/Notes. In VLDB, 684-687.
- [168] Chacko, V., Varvarelis, N., Kemp, D. G., 2006. eHand-offs: An IBM® lotus® domino® application for ensuring patient safety and enhancing resident supervision in hand-off communications. In AMIA Annual Symposium Proceedings. American Medical Informatics Association, 874-874.

- [169] Marcelli, D., Kirchgessner, J., Amato, C., Steil, H., Mitteregger, A., Moscardò, V., ... Gatti, E., 2001. EuCliD (European Clinical Database): a database comparing different realities. *Journal of nephrology*, 14, S94-S100.
- [170] Wu, H. P., Ma, J. Q., 2008. Research on Application of Graduated Student Employment Management Based on Decision Support System [J]. *Heilongjiang Researches on Higher Education*, 6.
- [171] Margolies, L. R., Pandey, G., Horowitz, E. R., Mendelson, D. S., 2016. Breast imaging in the era of big data: structured reporting and data mining. *American journal of roentgenology*, 206(2), 259-264.
- [172] Stanković, R., Krstev, C., Vitas, D., Vulović, N., Kitanović, O., 2016. Keyword-based search on bilingual digital libraries. In *Semanitic Keyword-based Search on Structured Data Sources*. Springer, Cham, 112-123.
- [173] Uta, A., Sandu, A., Costache, S., Kielmann, T., 2015. MemEFS: an elastic in-memory runtime file system for escience applications. In 2015 IEEE 11th International Conference on e-Science, IEEE, 465-474.
- [174] Chalamalasetti, S. R., Lim, K., Wright, M., AuYoung, A., Ranganathan, P., Margala, M., 2013. An FPGA memcached appliance. In *Proceedings of the ACM/SIGDA international symposium on Field* programmable gate arrays. ACM, 245-254.
- [175] Li, F., Zhan, S., Li, L., 2011. Research on using memcached in call center. In Proceedings of 2011 International Conference on Computer Science and Network Technology. IEEE, 3, 1721-1723.
- [176] Granados, J., Westerlund, T., Zheng, L., Zou, Z., 2017. IoT Platform for Real-Time Multichannel ECG Monitoring and Classification with Neural Networks. In *International Conference on Research and Practical Issues of Enterprise Information Systems*. Springer, Cham, 181-191.
- [177] Ivanova, M., Nes, N., Goncalves, R., Kersten, M., 2007. Monetdb/sql meets skyserver: the challenges of a scientific database. In 19th International Conference on Scientific and Statistical Database Management (SSDBM 2007). IEEE, 13-13.
- [178] Noordhuizen, J. P. T. M., Buurman, J., 1984. VAMPP: a veterinary automated management and production control programme for dairy farms (the application of MUMPS for data processing). *Veterinary Quarterly*, 6(2), 66-72.
- [179] Mes, L., 2014. EMR Database Upgrade from MUMPS to CACHE: Lessons Learned. Integrating Information Technology and Management for Quality of Care, 202, 142.
- [180] Wiederhold, G., 1981. Database technology in health care. *Journal of medical systems*, 5(3), 175-196.
- [181] Duda, J., 2012. Business intelligence and NoSQL databases. *Information Systems in Management*, 1(1), 25-37.
- [182] Byczkowska-Lipińska, L., Wosiak, A., 2013. Multimedia NoSQL database solutions in the medical imaging data analysis. *Przegląd Elektrotechniczny*, (12), 234-237.
- [183] Beis, S., Papadopoulos, S., Kompatsiaris, Y., 2015. Benchmarking graph databases on the problem of community detection. In *New Trends in Database and Information Systems II* (pp. 3-14). Springer, Cham.
- [184] Hwang, J. S., Lee, S., Lee, Y., Park, S., 2015. A Selection Method of Database System in Bigdata Environment: A Case Study From Smart Education Service in Korea. *International Journal of Advances in Soft Computing & Its Applications*, 7(1).
- [185] Pacaci, A., Zhou, A., Lin, J., Özsu, M. T., 2017. Do we need specialized graph databases?: benchmarking real-time social networking applications. In *Proceedings of the Fifth International Workshop on Graph Data-management Experiences & Systems*. ACM, 12-12.
- [186] Stührenberg, M., Goecke, D., 2008. SGF–an integrated model for multiple annotations and its application in a linguistic domain. In *Proceedings of Balisage: The Markup Conference*, 1.
- [187] Khan, S., Liu, X., Shakil, K. A., Alam, M., 2017. A survey on scholarly data: From big data perspective. Information Processing & Management, 53(4), 923-944.
- [188] Khan, S., Shakil, K. A., Alam, M., 2017. Big Data Computing Using Cloud-Based Technologies: Challenges and Future Perspectives In: Networks of the Future: Architectures, Technologies, and Implementations. Chapman and Hall/CRC.
- [189] Wilcox, T., Jin, N., Flach, P., Thumim, J., 2019. A Big Data platform for smart meter data

analytics. Computers in Industry, 105, 250-259.

- [190] Chen, G. J., Wiener, J. L., Iyer, S., Jaiswal, A., Lei, R., Simha, N., ... Yilmaz, S., 2016. Realtime data processing at Facebook. In *Proceedings of the 2016 International Conference on Management of Data*. ACM, 1087-1098.
- [191] Chien, H. Y., Tseng, Y. M., Hung, R. W., 2018. Some Study of Applying Infra-Red in Agriculture IoT. In 2018 9th International Conference on Awareness Science and Technology (iCAST). IEEE, 1-5.
- [192] Pal, D., Triyason, T., Padungweang, P., 2018. Big Data in Smart-Cities: Current Research and Challenges. *Indonesian Journal of Electrical Engineering and Informatics (IJEEI)*, 6(4), 351-360.
- [193] Portella, G., Rodrigues, G. N., Nakano, E., Melo, A. C., 2018. Statistical analysis of Amazon EC2 cloud pricing models. *Concurrency and Computation: Practice and Experience*, e4451.
- [194] Daher, Z., Hajjdiab, H., 2018. Cloud Storage Comparative Analysis Amazon Simple Storage vs. Microsoft Azure Blob Storage. *International Journal of Machine Learning and Computing*, 8(1).
- [195] Khobragade, S. V., Nalbalwar, S. L., Nandgaonkar, A. B., 2018. Fusion Execution of NaCl on Tree-Shaped MSA. *International Journal of Antennas and Propagation*, 2018.
- [196] Bielefeldt, A., Gonsior, J., Krötzsch, M., 2018. Practical linked data access via SPARQL: the case of wikidata. In Proc. WWW2018 Workshop on Linked Data on the Web (LDOW-18). CEUR Workshop Proceedings, CEUR-WS. org.
- [197] Thakkar, H., Punjani, D., Keswani, Y., Lehmann, J., Auer, S., 2018. A Stitch in Time Saves Nine--SPARQL querying of Property Graphs using Gremlin Traversals. arXiv preprint arXiv:1801.02911.
- [198] Gundla, N. K., Chen, Z., 2016. Creating NoSQL biological databases with ontologies for query relaxation. *Procedia Computer Science*, 91, 460-469.
- [199] Munirathinam, S., Ramadoss, B., 2014. Big data predictive analtyics for proactive semiconductor equipment maintenance. In 2014 IEEE International Conference on Big Data (Big Data). IEEE, 893-902.
- [200] Mehmood, N. Q., Culmone, R., Mostarda, L., 2017. Modeling temporal aspects of sensor data for MongoDB NoSQL database. *Journal of Big Data*, 4(1), 8.
- [201] Gašpar, D., Mabić, M., 2017. NoSQL Databases as Social Networks Storage Systems. In 2017 ENTRENOVA Conference Proceedings.
- [202] Aasman, J., Hadfield, M. C., Mirhaji, P., 2017. U.S. Patent No. 9,679,041. Washington, DC: U.S. Patent and Trademark Office.
- [203] Castiglione, A., Colace, F., Moscato, V., Palmieri, F., 2018. CHIS: A big data infrastructure to manage digital cultural items. *Future Generation Computer Systems*, 86, 1134-1145.
- [204] Ladwig, G., Harth, A., 2011. CumulusRDF: linked data management on nested key-value stores. In *The 7th International Workshop on Scalable Semantic Web Knowledge Base Systems (SSWS 2011)* (Vol. 30).
- [205] Khadilkar, V., Kantarcioglu, M., Thuraisingham, B., Castagna, P., 2012, Jena-HBase: A distributed, scalable and efficient RDF triple store. In *Proceedings of the 11th International Semantic Web Conference Posters & Demonstrations Track, ISWC-PD. Citeseer*, 85-88.
- [206] Stein, R., Zacharias, V. 2010. RDF on cloud number nine. In 4th Workshop on New Forms of Reasoning for the Semantic Web: Scalable and Dynamic, 11-23.
- [207] Punnoose, R., Crainiceanu, A., Rapp, D., 2012. Rya: a scalable RDF triple store for the clouds. In *Proceedings of the 1st International Workshop on Cloud Intelligence*, ACM, 4-4.
- [208] Singh, M., Kaur, K., 2015. Sql2neo: Moving health-care data from relational to graph databases. In 2015 IEEE International Advance Computing Conference (IACC). IEEE, 721-725.
- [209] Koutsomitropoulos, D. A., Kalou, A. K., 2017. A standards-based ontology and support for Big Data Analytics in the insurance industry. *ICT Express*, *3*(2), 57-61.
- [210] Medvedev, A., Zaslavsky, A., Indrawan-Santiago, M., Haghighi, P. D., Hassani, A., 2016. Storing and indexing IoT context for smart city applications. In *Internet of Things, Smart Spaces, and Next Generation Networks and Systems*. Springer, Cham, 115-128.
- [211] Faerber, F., Dees, J., Weidner, M., Baeuerle, S., Lehner, W., 2015. Towards a web-scale data management ecosystem demonstrated by SAP HANA. In 2015 IEEE 31st International Conference on Data

Engineering. IEEE, 1259-1267.

- [212] Patroumpas, K., Giannopoulos, G., Athanasiou, S., 2014. Towards GeoSpatial semantic data management: strengths, weaknesses, and challenges ahead. In *Proceedings of the 22nd ACM SIGSPATIAL International Conference on Advances in Geographic Information Systems*. ACM, 301-310.
- [213] Holzschuher, F., Peinl, R., 2014. Performance optimization for querying social network data. In *EDBT/ICDT Workshops*, 232-239.
- [214] Mathew, A. B., Kumar, S. M., 2015. Analysis of data management and query handling in social networks using NoSQL databases. In 2015 International Conference on Advances in Computing, Communications and Informatics (ICACCI), IEEE, 800-806.
- [215] Hu, F., Xu, M., Yang, J., Liang, Y., Cui, K., Little, M., ... Yang, C., 2018. Evaluating the open source data containers for handling big geospatial raster data. *ISPRS International Journal of Geo-Information*, 7(4), 144.
- [216] Martínez-Castaño, R., Pichel, J. C., Gamallo, P., 2018. Polypus: a Big Data Self-Deployable Architecture for Microblogging Text Extraction and Real-Time Sentiment Analysis. *arXiv preprint arXiv:1801.03710*.
- [217] Marinakis, V., Doukas, H., Tsapelas, J., Mouzakitis, S., Sicilia, Á., Madrazo, L., Sgouridis, S., 2018. From big data to smart energy services: An application for intelligent energy management. *Future Generation Computer Systems*.
- [218] Ghrab, A., Romero, O., Jouili, S., Skhiri, S., 2018. Graph BI & analytics: current state and future challenges. In *International Conference on Big Data Analytics and Knowledge Discovery*. Springer, Cham, 3-18.
- [219] Chen, Y. J., Chien, H. Y., 2017. IoT-based green house system with splunk data analysis. In 2017 IEEE 8th International Conference on Awareness Science and Technology (iCAST). IEEE, 260-263.
- [220] Yeshani, R. B. (2018). Ridesharing android application for traffic control.
- [221] Alves, B., Veloso, B., Malheiro, B., 2018. APASail—An Agent-Based Platform for Autonomous Sailing Research and Competition. In *Robotic Sailing 2017*. Springer, Cham, 31-38.
- [222] Nicolaescu, S. S., Palade, H. C., Kifor, C. V., Florea, A., 2018. Collaborative Platform for Transferring Knowledge from University to Industry-A Bridge Grant Case Study.
- [223] Agoub, A., Kunde, F., Kada, M. A. R. T. I. N., 2016. Potential of graph databases in representing and enriching standardized Geodata. *Tagungsband der*, *36*.
- [224] Agarwal, D., Prasad, S. K., 2012. Lessons learnt from the development of gis application on azure cloud platform. In 2012 IEEE Fifth International Conference on Cloud Computing. IEEE, 352-359.
- [225] Subramanian, V., Wang, L., Lee, E. J., Chen, P., 2010. Rapid processing of synthetic seismograms using windows azure cloud. In 2010 IEEE Second International Conference on Cloud Computing Technology and Science. IEEE, 193-200.
- [226] Behzad, B., Padmanabhan, A., Liu, Y., Liu, Y., Wang, S., 2011. Integrating CyberGIS gateway with Windows Azure: a case study on MODFLOW groundwater simulation. In Proceedings of the ACM SIGSPATIAL Second International Workshop on High Performance and Distributed Geographic Information Systems. ACM, 26-29.
- [227] Kim, I., Jung, J. Y., DeLuca, T. F., Nelson, T. H., Wall, D. P., 2012. Cloud computing for comparative genomics with windows azure platform. *Evolutionary Bioinformatics*, 8, EBO-S9946.
- [228] Mahlow, C., Grün, C., Holupirek, A., Scholl, M. H., 2012. A framework for retrieval and annotation in digital humanities using XQuery full text and update in BaseX. In *Proceedings of the 2012 ACM* symposium on Document engineering. ACM, 195-204.
- [229] Song, B., Li, M., 2012. An e-Learning system based on GWT and Berkeley DB. In *International Conference in Swarm Intelligence*. Springer, Berlin, Heidelberg, 26-32.
- [230] Lele, N., Wu, L. S., Akavipat, R., Menczer, F., 2009. Sixearch. org 2.0 peer application for collaborative web search. In *Proceedings of the 20th ACM conference on Hypertext and hypermedia*. ACM, 333-334.
- [231] Yu, B., Cuzzocrea, A., Jeong, D., Maydebura, S., 2012. On managing very large sensor-network data using bigtable. In Proceedings of the 2012 12th IEEE/ACM International Symposium on Cluster, Cloud and Grid

Computing (ccgrid 2012). IEEE Computer Society, 918-922.

- [232] Palmer, N., Sherman, M., Wang, Y., Just, S., 2015. Scaling to Build the Consolidated Audit Trail: A Financial Services Application of Google Cloud Bigtable. *Fidelity National Information Services Inc.*
- [233] Chalkiadaki, M., Magoutis, K., 2012. Managing service performance in NoSQL distributed storage systems. In *Proceedings of the 7th workshop on middleware for next generation internet computing*. ACM, 5-5.
- [234] Andari, S., Caruso, M., Ganis, M., Robbins, C. B., Whit, C., Zada, A. J., 2016. Web Application for Environmental Sensing.
- [235] Häggander, H., Letterkrantz, R., Rahn, F., Sievers, E., 2016. EIRA-An Application for Finding and Ranking Researchers.
- [236] Husni, E., 2017. Front-End and Back-End Application Development for uBeacon Smart Campus System. *Advanced Science Letters*, 23(4), 3786-3791.
- [237] Suh, S. C., Saffer, S., Adla, N. K., 2008. Extraction of Meaningful Rules in a Medical Database. In 2008 Seventh International Conference on Machine Learning and Applications. IEEE, 450-456.
- [238] Rats, J., Ernestsons, G., 2013. Using of cloud computing, clustering and document-oriented database for enterprise content management. In 2013 Second International Conference on Informatics & Applications (ICIA). IEEE, 72-76.
- [239] Rao, A. V. S. R., Devarajan, J. P., 2017. Optimization of Databases for Distributed Internet of Things Analytical applications. *Optimization*.
- [240] Pérez, J. L., Gutierrez-Torre, A., Berral, J. L., Carrera, D., 2018. A resilient and distributed near real-time traffic forecasting application for Fog computing environments. *Future Generation Computer Systems*, 87, 198-212.
- [241] Cea, D., Nin, J., Tous, R., Torres, J., Ayguadé, E., 2014. Towards the cloudification of the social networks analytics. In *International Conference on Modeling Decisions for Artificial Intelligence*. Springer, Cham, 192-203.
- [242] Wadhwa, R., Singh, P., Singh, M., Kumar, S., 2015. An EMR-enabled medical sensor data collection framework. In 2015 7th International Conference on Communication Systems and Networks (COMSNETS). IEEE, 1-6.
- [243] Lai, R., Shinjo, Y., 2016. Sweets: A decentralized social networking service application using data synchronization on mobile devices. In *International Conference on Collaborative Computing: Networking, Applications and Worksharing*. Springer, Cham, 188-198.
- [244] Rascovsky, S. J., Delgado, J. A., Sanz, A., Calvo, V. D., Castrillón, G., 2012. Informatics in radiology: use of CouchDB for document-based storage of DICOM objects. *Radiographics*, 32(3), 913-927.
- [245] Zhang, S., 2013. Application of document-oriented NoSQL database technology in web-based software project documents management system. In 2013 IEEE Third International Conference on Information Science and Technology (ICIST). IEEE, 504-507.
- [246] Thompson, J., Hankinson, A., Fujinaga, I., 2011. Searching the Liber Usualis: Using COUCHDB and ELASTICSEARCH to query graphical music documents. In *Proceedings of the 12th International Society* for Music Information Retrieval Conference. Canada: International Society for Music Information Retrieval.
- [247] Ghidini, G., Das, S. K., 2012. Improving home energy efficiency with E 2 Home: A Web-based application for integrated electricity consumption and contextual information visualization. In 2012 IEEE Third International Conference on Smart Grid Communications (SmartGridComm). IEEE, 471-475.
- [248] Martinviita, M., 2018. Time series database in Industrial IoT and its testing tool.
- [249] Kuramoto, T., 2014. Risk monitoring for nuclear power plant applications using Probabilistic Risk Assessment. In *Progress of Nuclear Safety for Symbiosis and Sustainability*. Springer, Tokyo, 145-151.
- [250] Bharadi, V. A., Mestry, H. A., Mhaskar, N. N., Karanjavkar, P. S., 2018. Cloud based NoSQL Database for Iris based Biometric System Azure based Cosmos DB implementation.
- [251] Tsakovska, I., Al Sharif, M., Fioravanzo, E., Bassan, A., Kovarich, S., Vitcheva, V., ... Cronin, M., 2015.

In silico approaches to support liver toxicity screening of chemicals: Case study on molecular modelling of ligands-nuclear receptors interactions to predict potential steatogenic effects. *Toxicology Letters*, 2(238), S173.

- [252] Richarz, A. N., Berthold, M. N., Fioravanzo, E., Neagu, D., Pery, A., Worth, A. P., ... Cronin, M., 2014. New computational approaches for repeated dose toxicity prediction in view of the safety assessment of cosmetic ingredients. In 16. International Workshop on Quantitative Structure-Activity Relationship in Environmental and Health Sciences (QSAR 2014), 68-68.
- [253] Hollnagel, H. M., Arvidson, K., Barlow, S., Boobis, A., Cronin, M. T., Felter, S. P., ... Yang, C., 2016. Final report on the Development of a Non-Cancer Threshold of Toxicological Concern (TTC) Database to Support Alternative Assessment Methods for Cosmetics-Related Chemicals. *Toxicologist*, 150(1), 349.
- [254] Cronin, M., Richarz, A. N., Neagu, D., Yang, C., Pavan, M., Zaldívar-Comenges, J. M., Meinl, T., 2016. COSMOS: Integrated in silico Models for the Prediction of Human Repeated Dose Toxicity of COSMetics to Optimise Safety.
- [255] Popa, C., Carutasu, G., Cotet, C., Carutasu, N., Dobrescu, T. 2017. Smart City Platform Development for an Automated Waste Collection System. *Sustainability*, 9(11), 2064.
- [256] Sulander, S., 2018. Microservices Architecture in Open Retail Interface for Public Transport Tickets.
- [257] Pawłowicz, B., Salach, M., Trybus, B., 2018. Smart city traffic monitoring system based on 5G cellular network, RFID and machine learning. In *KKIO Software Engineering Conference*. Springer, Cham, 151-165.
- [258] Gołosz, M., Mrozek, D., 2019. Detection of Dangers in Human Health with IoT Devices in the Cloud and on the Edge. In *International Conference: Beyond Databases, Architectures and Structures*. Springer, Cham, 40-53.
- [259] Samundeeswari, S., Seetharam, S., Pavithra, K., 2016. Big Data Analytics of solar system centre using DataStax and Cross Correlation methods.
- [260] Gutfraind, A., Genkin, M., 2017. A graph database framework for covert network analysis: An application to the Islamic State network in Europe. *Social Networks*, *51*, 178-188.
- [261] Mohammed, E. A., Far, B. H., Naugler, C., 2014. Applications of the MapReduce programming framework to clinical big data analysis: current landscape and future trends. *BioData mining*, 7(1), 22.
- [262] Uchio, H., Kaneda, T., Motohasi, S., 2002. U.S. Patent Application No. 09/852,563.
- [263] Konishi, K., Ikeda, N. F., 2007. Data model and architecture of a paper-digital document management system. In *Proceedings of the 2007 ACM symposium on Document engineering*. ACM, 29-31.
- [264] Baralis, E., Dalla Valle, A., Garza, P., Rossi, C., Scullino, F., 2017. SQL versus NoSQL databases for geospatial applications. In 2017 IEEE International Conference on Big Data (Big Data). IEEE, 3388-3397.
- [265] Shi, G., Su, M., Li, F., Lou, J., Huang, Q., 2014. A User-Based Document Management Mechanism in Cloud. In 2014 Tenth International Conference on Computational Intelligence and Security. IEEE, 377-381.
- [266] Rotter, C., Farkas, L., Nyíri, G., Csatári, G., Jánosi, L., Springer, R., 2016. Using Linux containers in telecom applications. In *Proc. ICIN*, 234-241.
- [267] Evans, K., Jones, A., Preece, A., Quevedo, F., Rogers, D., Spasić, I., ... Suciu, G., 2015. Dynamically reconfigurable workflows for time-critical applications. In *Proceedings of the 10th Workshop on Workflows* in Support of Large-Scale Science. ACM, 7-7.
- [268] Sink, D., 2017. A Real-time Database System for Managing Aquarium Data (Doctoral dissertation, Appalachian State University).
- [269] E. Siegel, A. Retter, *eXist: A NoSQL Document Database and Application Platform.* " O'Reilly Media, Inc.", 2014.
- [270] Yuan, X., Yuan, X., Li, B., Wang, C., 2019. Toward Secure and Scalable Computation in Internet of Things Data Applications. *IEEE Internet of Things Journal*.
- [271] Samovsky, M., Kacur, T., 2012. Cloud-based classification of text documents using the Gridgain platform. In 2012 7th IEEE International Symposium on Applied Computational Intelligence and Informatics (SACI).

IEEE, 241-245.

- [272] Sarnovsky, M., Ulbrik, Z., 2013. Cloud-based clustering of text documents using the GHSOM algorithm on the GridGain platform. In 2013 IEEE 8th international symposium on applied computational intelligence and informatics (SACI). IEEE, 309-313.
- [273] Meystre, S., Müller, H., 2005. Open source software in the biomedical domain: Electronic health records and other useful applications. *Swiss Medical Informatics*, *55*(3), 1-25.
- [274] Tóth, Z., Gyimesi, P., Ferenc, R., 2016. A public bug database of github projects and its application in bug prediction. In *International Conference on Computational Science and Its Applications*. Springer, Cham, 625-638.
- [275] Duttagupta, S., Kumar, M., Ranjan, R., Nambiar, M., 2016. Performance prediction of iot application: An experimental analysis. In *Proceedings of the 6th International Conference on the Internet of Things*. ACM, 43-51.
- [276] Shiftan, N. A., Gupta, A. S., Lowry, B. W., Kratz III, L., 2016. U.S. Patent Application No. 14/773,703.
- [277] Matilda, S., 2017. Big Data in Social Media Environment: A Business Perspective. In Decision Management: Concepts, Methodologies, Tools, and Applications. IGI Global, 1876-1899.
- [278] Kautsar, I. A., Kubota, S. I., Musashi, Y., Sugitani, K. 2016. The use of RethinkDB and Lecturer Based Supportive Tool (LBST) as Database Learning Environment.
- [279] Giri, M., Jyothi, S., 2018. Big Data Collection and Correlation Analysis of Wireless Sensor Networks Yielding to Target Detection and Classification. In Proceedings of International Conference on Computational Intelligence and Data Engineering. Springer, Singapore, 201-213.
- [280] Lukić, J., 2017. The Impact of Big Data Technologies on Competitive Advantage of Companies. FACTA UNIVERSITATIS-Economics and Organization, 14(3), 255-264.
- [281] Béleczki, A., Molnár, B., 2016. Modeling framework for designing and analyzing document-centric information systems based on HypergraphDB. In CEUR Workshop Proceedings (ISSN: 1613-0073), 2046, 17-22.
- [282] Iordanov, B., Alexandrova, A., Abbas, S., Hilpold, T., Upadrasta, P., 2013. The semantic web as a software modeling tool: an application to citizen relationship management. In International Conference on Model Driven Engineering Languages and Systems. Springer, Berlin, Heidelberg, 589-603.
- [283] Zhou, C. H., Yao, K., Jiang, Z. Y., Bai, W. X., 2017. Research on the Application of NoSQL Database in Intelligent Manufacturing. In Wearable Sensors and Robots. Springer, Singapore, 423-434.
- [284] Tagore, S., Chowdhury, N., De, R. K., 2014. Analyzing methods for path mining with applications in metabolomics. Gene, 534(2), 125-138.
- [285] Molnár, B., Béleczki, A., Benczúr, A., 2016. Application of legal ontologies based approaches for procedural side of public administration. In International conference on electronic government and the information systems perspective. Springer, Cham, 135-149.
- [286] Sandoval, L. J., 2015. Design of business intelligence applications using big data technology. In 2015 IEEE Thirty Fifth Central American and Panama Convention (CONCAPAN XXXV). IEEE, 1-6.
- [287] Ugen, M., 2013. Scalable performance for a forensic database application (Master's thesis, University of Twente).
- [288] Hnich, B., Al-Osaimi, F. R., Sasmaz, A., Sayın, Ö., Lamine, A., Alotaibi, M. (2016, December). Smart online vehicle tracking system for security applications. In 2016 IEEE International Conference on Big Data (Big Data). IEEE, 1724-1733.
- [289] White, C. J., 2001. IBM enterprise analytics for the intelligent e-business. Retrieved at: ftp://129.35.224.112/software/data/informix/pubs/papers/bisolution/bisolution.PDF
- [290] Coughlan, S., Breslin, J. G., 2003. The application of modern PDA technology for effective handheld solutions in the retail industry. In IEEE International Conference on Industrial Technology, 2003, 1. IEEE, 411-415.
- [291] NoSQL, n.d., NoSQL Databases. Retrieved from: http://nosql-database.org/
- [292] Barcelona Field Studies Center, 2019. Spearman's Rank Correlation Coefficient Rs and Probability (p)

Value Calculator. Retrieved from: https://geographyfieldwork.com/SpearmansRankCalculator.html

- [293] Statistics by Jim, 2019. Chi-Square Test of Independence and an Example. Retrieved from: https://statisticsbyjim.com/hypothesis-testing/chi-square-test-independence-example/
- [294] Chaturvedi, A., Green, P. E., & Caroll, J. D., 2001. K-modes clustering. Journal of classification, 18(1), 35-55.
- [295] Prematunga, R. K., 2012. Correlational analysis. Australian Critical Care, 25(3), 195-199.
- [296] Silva, B. N., Khan, M., Han, K., 2018. Towards sustainable smart cities: A review of trends, architectures, components, and open challenges in smart cities. Sustainable Cities and Society, 38, 697-713.
- [297] Huang, Z., 1998. Extensions to the k-means algorithm for clustering large data sets with categorical values. Data mining and knowledge discovery, 2(3), 283-304.
- [298] Cao, F., Liang, J. & Bai, L., 2009. A new initialization method for categorical data clustering. Expert Systems with Applications, 36(7), 10223-10228.
- [299] Liaw, A. & Wiener, M., 2002. Classification and regression by randomForest. R news, 2(3), 18-22.
- [300] Kleppmann, M., 2015. A Critique of the CAP Theorem. arXiv preprint arXiv:1509.05393.
- [301] Strobl, C., Boulesteix, A. L., & Augustin, T. (2007). Unbiased split selection for classification trees based on the Gini index. Computational Statistics & Data Analysis, 52(1), 483-501.
- [302] Liton, M. 2018. How much data comes from the Internet of Things?. Retrieved from: https://www.sumologic.com/blog/iot-devices-data-volume/
- [303] Dhawan, V. & Zanini, N. 2014. Big Data and Social Media Analytics. Research Matters: A Cambridge Assessment Publication. Retrieved from: https://www.cambridgeassessment.org.uk/Images/465808-bigdata-and-social-media-analytics.pdf
- [304] Open Source Initiative. n.d. Open Standards Compliance. Retrieved from: <u>https://opensource.org/osr-compliance</u>
- [305] Sutter, J., Sons, K. & Slusallek, P., 2014. Blast: A binary large structured transmission format for the web. In Proceedings of the 19th International ACM Conference on 3D Web Technologies. ACM. 45-52.