Signatures of the $d^*(2380)$ hexaquark in $d(\gamma, p\vec{n})$

M. Bashkanov, D.P. Watts, * S.J.D. Kay, S. Abt, P. Achenbach, P. Adlarson, F. Afzal, Z. Ahmed, C.S. Akondi, J.R.M. Annand, H.J. Arends, R. Beck, M. Biroth, N. Borisov, A. Braghieri, W.J. Briscoe, D. Cividini, C. Collicott, G. Costanza, A. Denig, E.J. Downie, D. Drexler, A. S. Gardner, D. Ghosal, D.I. Glazier, I. Gorodnov, W. Gradl, M. Günther, D. Gurevich, L. Heijkenskjöld, D. Hornidge, G.M. Huber, A. Käser, V.L. Kashevarov, M. Korolija, E. Krusche, A. Lazarev, K. Livingston, S. Lutterer, I.J.D. MacGregor, D.M. Manley, P.P. Martel, D. Paudyal, R. Miskimen, M. Korolija, A. Neiser, M. Ostrick, P.B. Otte, D. Paudyal, P. Pedroni, A. Powell, S.N. Prakhov, G. Ron, A. Sarty, C. Sfienti, V. Sokhoyan, K. Spieker, O. Steffen, I.I. Strakovsky, T. Strub, I. Supek, A. Thiel, M. Thiel, A. Thomas, Yu.A. Usov, S. Wagner, N.K. Walford, D. Werthmüller, J. Wettig, M. Wolfes, N. Zachariou, and L.A. Zana²⁰ (A2 Collaboration at MAMI)

¹Department of Physics, University of York, Heslington, York, Y010 5DD, UK University of Regina, Regina, SK S4S0A2 Canada ³Department of Physics, University of Basel, Ch-4056 Basel, Switzerland ⁴Institut für Kernphysik, University of Mainz, D-55099 Mainz, Germany ⁵ Helmholtz-Institut für Strahlen- und Kernphysik, University Bonn, D-53115 Bonn, Germany ⁶Kent State University, Kent, Ohio 44242, USA ⁷SUPA School of Physics and Astronomy, University of Glasgow, Glasgow, G12 8QQ, UK ⁸ Joint Institute for Nuclear Research, 141980 Dubna, Russia ⁹INFN Sezione di Pavia, I-27100 Pavia, Pavia, Italy ¹⁰Center for Nuclear Studies, The George Washington University, Washington, DC 20052, USA ¹¹Department of Astronomy and Physics, Saint Mary's University, E4L1E6 Halifax, Canada ¹²Dipartimento di Fisica, Università di Pavia, I-27100 Pavia, Italy ¹³II. Physikalisches Institut, University of Giessen, D-35392 Giessen, Germany ¹⁴Institute for Nuclear Research, RU-125047 Moscow, Russia ¹⁵Mount Allison University, Sackville, New Brunswick E4L1E6, Canada ¹⁶Rudjer Boskovic Institute, HR-10000 Zagreb, Croatia ¹⁷University of Massachusetts, Amherst, Massachusetts 01003, USA ¹⁸University of California Los Angeles, Los Angeles, California 90095-1547, USA ¹⁹Racah Institute of Physics, Hebrew University of Jerusalem, Jerusalem 91904, Israel ²⁰ Thomas Jefferson National Accelerator Facility, Newport News, VA 23606, USA (Dated: November 20, 2019)

We report a measurement of the spin polarisation of the recoiling neutron in deuterium photo-disintegration, utilising a new large acceptance polarimeter within the Crystal Ball at MAMI. The measured photon energy range of 300 – 700 MeV provides the first measurement of recoil neutron polarisation at photon energies where the quark substructure of the deuteron plays a role, thereby providing important new constraints on photodisintegration mechanisms. A very high neutron polarisation in a narrow structure centred around $E_{\gamma} \sim 570$ MeV is observed, which is inconsistent with current theoretical predictions employing nucleon resonance degrees of freedom. A Legendre polynomial decomposition suggests this behaviour could be related to the excitation of the $d^*(2380)$ hexaquark.

PACS numbers:

I. INTRODUCTION

The photodisintegration of the deuteron is one of the simplest reactions in nuclear physics, in which a well understood and clean electromagnetic probe leads to the breakup of a few-body nucleonic system. However, despite experimental measurements of deuteron photodisintegration spanning almost a century [1], many key ex-

perimental observables remain unmeasured. This is particularly evidenced at distance scales (photon energies) where the quark substructure of the deuteron can be excited. This limits a detailed assessment of the reaction mechanism, including the contributions of nucleon resonances and meson exchange currents as well as potential roles for more exotic QCD possibilities, such as the $d^*(2380)$ hexaquark recently evidenced in a range of nucleon-nucleon scattering reactions [2–9]. The $d^*(2380)$ has inferred quantum numbers $I(J^P) = 0(3^+)$ and a mass ~ 2380 MeV, which in photoreactions would correspond to a pole at $E_{\gamma} \sim 570$ MeV. Constraints on the existence, properties end electromagnetic coupling of the $d^*(2380)$

^{*}Electronic address: daniel.watts@york.ac.uk

would have important ramifications for the emerging field of non-standard multiquark states and our understanding of the dynamics of condensed matter systems such as neutron stars [10].

Although cross sections for deuterium photodisintegration have been determined [11], polarisation observables provide different sensitivities to the underlying reaction processes and are indispensable in constraining the basic photoreaction amplitudes. Of all the single-polarisation variables, the ejected nucleon polarisation (P_y) is probably the most challenging experimentally, requiring the characterisation of a sufficient statistical quantity of events where the ejectile nucleon subsequently undergoes a (spin-dependent) nuclear scattering reaction in an analysing medium. Nucleon polarisation measurements of sufficient quality have therefore only recently become feasible with the availability of sufficiently intense photon beams. Efforts to date have focused on recoil proton polarisation (P_n^p) [12, 13], exploiting proton polarimeters in the focal planes of (small acceptance) magnetic spectrometers. The data have good statistical accuracy but with a discrete and sparse coverage of incident photon energy and breakup kinematics [12, 13], with most data restricted to a proton polar angle of $\Theta_p^{CM} \sim 90^\circ$ in the photon-deuteron centre-of-mass (CM) frame. However, these available P_y^p data do exhibit a distinct behaviour, reaching ~ -1 (i.e. around -100% polarisation), in a narrow structure centred on $E_{\gamma} \sim 550$ MeV. Due to the inability to describe this behaviour with theoretical calculations including only the established nucleon resonances, it was speculated [12, 14] that it would be consistent with a then unknown 6-quark resonance, with inferred properties having a striking similarity to the $d^*(2380)$ hexaguark discovered later in NN scattering.

Clearly, measurement of the ejected neutron polarisation (P_y^n) would be important to establish a role for the $d^*(2380)$ in photodisintegration. In $d^*(2380) \to pn$ decays, the spins of the proton and neutron would be expected to be aligned [37]. Therefore, if the P_y^p anomaly originates from a $d^*(2380)$ contribution, the neutron polarisation should mimic this anomalous behaviour. Measurements of P_y^n are even more challenging experimentally than P_y^p , due to the inability to track the uncharged neutron into the scattering medium, and have only been obtained below $E_\gamma \sim 30$ MeV [16, 17]. The experimental difficulties even led to attempts to extract P_y^n from studies of the inverse reaction $\vec{n} + p \to d + \gamma$, using detailed balance [18, 19].

This new work provides the first measurement of P_y^n in deuterium photodisintegration for E_γ sensitive to the quark substructure of the deuteron, covering $E_\gamma = 300-700$ MeV and neutron breakup angles in the photon-deuteron CM frame of $\Theta_n^{CM} = 60-120^\circ$.

II. EXPERIMENTAL DETAILS

The measurement employed a new large acceptance neutron polarimeter [20] within the Crystal Ball detector at the A2@MAMI [22] facility during a 300 hour beamtime. An 1557 MeV longitudinally polarised electron beam impinged on either a thin amorphous (cobaltiron alloy) or crystalline (diamond) radiator, producing circularly (alloy) or linearly (diamond) polarised bremsstrahlung photons. As photon beam polarisation is not used to extract P_y^n , equal flux from the two linear/circular polarisation settings were combined to increase the unpolarised yield. The photons were energytagged ($\Delta E \sim 2 \text{ MeV}$) by the Glasgow-Mainz Tagger [23] and impinged on a 10 cm long liquid deuterium target cell. Reaction products were detected by the Crystal Ball (CB) [24], a highly segmented NaI(Tl) photon calorimeter covering nearly 96% of 4π steradians. For this experiment, a new bespoke 24 element, 7 cm diameter and 30 cm long plastic scintillator barrel (PID-POL) [25] surrounded the target, with a smaller diameter than the earlier PID detector [25], but provided similar particle identification capabilities. A 2.6 cm thick cylinder of analysing material (graphite) for nucleon polarimetry was placed around PID-POL, covering polar angles $12^{\circ} < \theta < 150^{\circ}$ and occupying the space between PID-POL and the Multi Wire Proportional Chamber (MWPC) [26]. The MWPC provided charged particle tracking for particles passing out of the graphite into the CB. At forward angles, an additional 2.6 cm thick graphite disc covered the range $2 < \theta < 12^{\circ}$ [25, 28].

The $d(\gamma, p\vec{n})$ events of interest consist of a primary proton track and a reconstructed neutron, which undergoes a (n, p) charge-exchange reaction in the graphite to produce a secondary proton which gives signals in the MWPC and CB. The primary proton was identified using the correlation between the energy deposits in the PID and CB using $\Delta E - E$ analysis [25] along with an associated charged track in the MWPC. The intercept of the primary proton track with the photon beamline allowed determination of the production vertex, and hence permitted the yield originating from the target cell windows to be removed. Neutron ${}^{12}C(n,p)$ charge exchange candidates required an absence of a PID-POL signal on the reconstructed neutron path, while having an associated track in the MWPC and signal in the CB from the scattered secondary proton. The incident neutron angle (θ_n) was determined using E_{γ} and the production vertex coordinates. A distance of closest approach condition was imposed to ensure a crossing of the (reconstructed) neutron track and the secondary proton candidate track (measured with MWPC and CB). Once candidate proton and neutron tracks were identified, a kinematic fit was employed to increase the sample purity and improve the determination of the reaction kinematics [38], exploiting the fact that the disintegration can be constrained with measurements of two kinematic quantities while three $(\theta_p, T_p \text{ and } \theta_n)$ are measured in the experiment. A 10%

cut on the probability function was used to select only events from the observed uniform probability region [35].

III. DETERMINATION OF NEUTRON POLARISATION

The neutron polarisation was determined through analysis of the neutron-spin dependent $^{12}C(n,p)$ reactions occurring in the graphite polarimeter. The spin-orbit component of the nucleon-nucleon interaction results in a ϕ -anisotropy in the produced yield of secondary protons. For a fixed nucleon energy, the secondary proton yield as a function of polar (Θ) and azimuthal (ϕ) scattering angle can be expressed as

$$N(\Theta, \phi)^{pol} = N(\Theta, \phi)^{unpol} \cdot (1 + P_n \cdot A_y(\Theta)\cos(\phi)), (1)$$

where P_n is the neutron polarisation and A_y is the analysing power. A_y for free n-p scattering is established for the appropriate energy range in the SAID parameterisation [29]. Differences in the analysing power between the free (n,p) process and the in-medium $^{12}C(n,p)X$ process were established by a direct measurement of A_y for $^{12}C(n,p)X$ by JEDI@Juelich [27]. Above $T_n=300$ MeV the measured A_y agreed with the SAID (n,p) parameterisation to within a few %. For lower energies, the influence of coherent nuclear processes, such as $^{12}C(n,p)^{12}N$ resulted in an increased magnitude (around a factor of 2) but exhibiting a similar Θ dependence to the free reaction [28]. The (n,p) analysing power from SAID was corrected [39] by the function:

$$A_y(n^{12}C)/A_y(np) = 1 + e^{(1.82 - 0.014E_n[MeV])}$$
 (2)

To reduce systematic dependencies in the simulation of the polarimeter, the events were only retained if $A_y(np)$ was above 0.1, the proton scattering angle (Θ) was in the range $\Theta_p^{scat} \in 15-45^\circ$ and $\Theta_n - \Theta_p^{scat} > 27^\circ$ where Θ_p^{scat} is the polar angle of scattered proton relative to the direction of the neutron. The latter cut reduced the contribution of secondary protons travelling parallel to the axis of the polarimeter. The scattered yields were corrected for small angle-dependent variations in detection efficiency from the MWPC, established using reconstructed charged particles in the data. The acceptance with the above cuts was determined using a GEANT4 [30] simulation of the apparatus. The yield of scattered events was then corrected for this efficiency and the polarisation extracted according to equation 1.

To quantify systematic errors in the P_y^n extraction, the analysis cuts were relaxed. This involved widening the cuts on the scattered proton angle and minimum energy (both of which change the MWPC efficiency), reducing the minimum analysing power cut, as well as varying the minimum probability in the kinematic fit up to 40% [28]. The systematic errors are extracted from the resulting variations in the extracted P_y^n , so include significant contributions from the achievable measurement statistics.

The main systematic error arose from variations in the ϕ -dependent detector efficiencies for the secondary protons in GEANT4, which had increasing influence for the lower nucleon energies. The extracted systematic error in P_y^n was typically around ± 0.2 and is presented bin-by-bin with the results in the next section.

IV. RESULTS

The extracted P_y^n are presented as a function of photon energy at a fixed $\theta_n^{CM} \sim 90^\circ$ bin in Fig. 1. The P_y^n observable was extracted in both a binned (red filled circles) and an unbinned (black dashed line) ansatz. Both methods gave consistent results within the statistical accuracy of the data. At the lower photon energies, in the region of the Δ resonance, P_y^n is negative in sign, small in magnitude and rather uniform. However, at higher photon energies the P_y^n data exhibits a pronounced and sharp structure reaching ~ -1 around $E_\gamma \sim 550$ MeV. The new data reveals a striking consistency between P_y^n and the previous P_y^p [12] measurements (blue open circles) in the region of the $d^*(2380)$.

The cyan (pink) dashed-dot curves show theoretical calculations of P_y^p (P_y^n) respectively. The model includes meson exchange currents $(\pi, \rho, \eta, \omega)$ and conventional nucleon resonance degrees of freedom [31]. These calculations reproduce the measured P_y^p and P_y^n in the Δ region, but fail to describe the pronounced and narrow structure centred around $E_\gamma \sim 550$ MeV for either observable. At the very highest photon energies the model reproduces the trend indicated in the data, towards smaller magnitudes of P_y^n compared to P_y^p , an effect attributed [31] to the $N^*(1520)$ resonance having opposite sign for photocoupling to the neutron and proton [34]. Clearly, data at higher E_γ would help to confirm this trend and better constrain the role of this resonance.

The blue (red) solid lines show a simple approximation to include an additional contribution to these theoretical predictions from the $d^*(2380)$ hexaquark in P_y^n (P_y^p), taking the established mass and width, and having a magnitude fitted to reproduce the P_y^p data alone. Previous observations of a lack of mixing of the $d^*(2380)$ with nucleon resonance backgrounds in the inverted reaction $\vec{n}p \to d^*$ gives some justification to this approximate ansatz [8, 9].

The main features of the data in the $d^*(2380)$ region, specifically the minima position and width of the dip evident in both P_y^n and P_y^p , appear consistent with a $d^*(2380)$ contribution of a common magnitude for both channels. Such a common magnitude may be expected from a symmetric decay to pn from a particle which does not mix significantly with other (non- $d^*(2380)$) background contributions. Clearly, more detailed theoretical calculations including the $d^*(2380)$ in a consistent framework within the model would be a valuable next step and we hope our new results will encourage such efforts.

The new data set also has sufficient kinematic accep-

tance and statistical accuracy to provide a first measurement of the angular dependence of P_y^n . For a $d^*(2380) \rightarrow pn$ decay, P_y^n would be expected to exhibit the angular behaviour of the associated P_1^3 Legendre function [40], reaching a maximum at $\theta_n^{CM} = 90^\circ$ with zero crossings at $\theta_n^{CM} = 64^\circ$ and 116°. In Fig. 2, P_y^n is presented as a function of θ_n^{CM} for two E_γ bins, one in the Δ region and one in the region of the $d^*(2380)$. The P_y^n from the Δ region show a broadly flat distribution with θ_n^{CM} . In the $d^*(2380)$ region, P_y^n is higher in magnitude and exhibits a distinct angular dependence with a minima of ~ -1 reached at $\sim 90^\circ$. There are no previous angular data on P_y^n in this region. However, the sparse data on P_y^n (open points) appear consistent with the new P_y^n measurements in the Δ region, as predicted by the theoretical model [31].

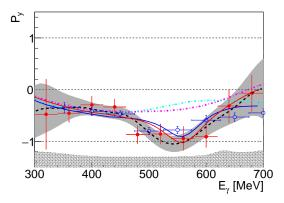


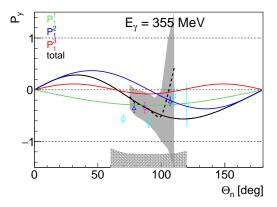
FIG. 1: P_y^n (Red filled circles) and previous P_y^p [12] (blue open circles) for CM angular bins centred on 90° as a function of photon energy. The result of an unbinned analysis of P_y^n is presented as black dashed line with the error bars as a grey band. The dashed-dot lines shows predictions from Ref [31] for P_y^p (cyan) and P_y^n (pink). The solid lines show the result of the fit with an additional $d^*(2380)$ contribution (see text) for P_y^p (blue) and P_y^n (red). Systematic uncertainties for the P_y^n data are shown by the hatched area.

To quantify the dependence of P_y^n on photon energy and polar angle, we performed an expansion of our results into associated Legendre functions.

$$P_y^n = \sum_{l=1}^3 a_l P_1^l. (3)$$

The result of this expansion can be seen in Fig. 2, which shows the fitted contributions from $a_1P_1^1$ (green line), $a_2P_1^2$ (blue line) and $a_3P_1^3$ (red line), and the sum of all contributions (black line). The strongly varying angular behaviour in the $d^*(2380)$ region is consistent with a sizeable P_1^3 contribution [41].

Figure 3 shows the E_{γ} dependence of fitted expansion coefficients. We employ the prescription adopted in Ref. [35] and use two fit methods: (i) a single-energy



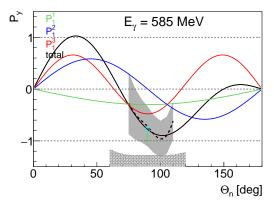
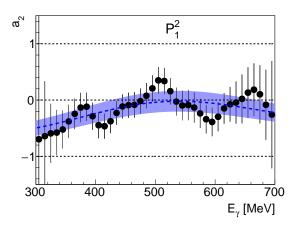


FIG. 2: P_y^n is presented as black dashed line with the error bars as a grey band (unbinned ansatz) as a function of θ_n^{CM} for E_γ bins centred on 355 MeV (upper) and 585 MeV (lower). Existing P_y^p data are shown as open symbols: cyan squares [12], pink circle [32], blue triangles [33] and green circle [13]. The curves are results of the Legendre decomposition (see text): $a_1P_1^1$ (green), $a_2P_1^2$ (blue), $a_3P_1^3$ (red) and their sum (black). Systematic uncertainty is shown as the hatched

procedure in which the fit was performed using data from each photon energy bin in isolation (black data points) and (ii) an energy-dependent procedure where the expansion coefficients, a_l , were assumed to vary smoothly from bin to bin (dotted lines with the errors represented by bands). The a_1 coefficient did not show any particular energy dependent variation, so it was fixed to the value of $a_1 = -0.3$. The extracted coefficients are presented as a function of photon energy in Fig. 3. The energy dependence of the P_1^3 coefficient is consistent with the established mass and width of the $d^*(2380)$ hexaquark ($M = 2380 \pm 10$ MeV and $\Gamma = 70 \pm 10$ MeV), indicating the angular dependence of P_y^n is consistent with a sizable J = 3 contribution having properties consistent with those of the $d^*(2380)$.



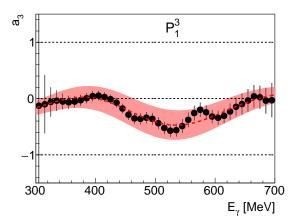


FIG. 3: Legendre polynomials decomposition of neutron polarisation. $P_1^2(\text{top})$ and $P_1^3(\text{bottom})$. The P_1^1 contribution was fixed to constant value -0.3. The black markers correspond to single energy solutions. The dotted lines represents energy-dependent solutions, with fit errors shown by the coloured bands.

V. SUMMARY

The recoil neutron polarisation in deuteron photodisintegration has been measured for $300 < E_{\gamma} < 700$ MeV

and photon-deuteron centre-of-mass breakup angles for the proton of 60-120°, providing the first measurement of this fundamental observable at photon energies where the quark substructure of the deuteron can play a role in the mechanism. At lower photon energies, the data are well described by a reaction model which includes meson exchange currents and the known nucleon resonances. At higher photon energies, a narrow structure centred around $E_{\gamma} \sim 550$ MeV is observed in which the neutrons reach a high polarisation. Such behaviour is not reproduced by the theoretical model and is consistent with the "anomalous" structure observed previously for the recoil proton polarisation [12]. In a simple ansatz the photon energy and angular dependencies of this "anomaly" are consistent with a contribution from the $J^p = 3^+ d^*(2380)$ hexaquark.

VI. ACKNOWLEDGEMENT

We are indebted to M. Zurek for providing us data on $n^{12}C$ analysing powers. This work has been supported by the U.K. STFC (ST/L00478X/1, ST/T002077/1, ST/L005824/1, 57071/1, 50727/1) grants, the Deutsche Forschungsgemeinschaft (SFB443, SFB/TR16, and SFB1044), DFG-RFBR (Grant No. 09-02-91330), Schweizerischer Nationalfonds (Contracts No. 200020-175807, No. 200020-156983, No. 132799, No. 121781, No. 117601), the U.S. Department of Energy (Offices of Science and Nuclear Physics, Awards No. de-sc0014323, DEFG02-99-ER41110, No. DE-FG02-88ER40415, No. DEFG02-01-ER41194) and National Science Foundation (Grants NSF OISE-1358175; PHY-1039130, PHY-1714833, No. IIA-1358175), INFN (Italy), and NSERC of Canada (Grant No. FRN-SAPPJ2015-00023).

^[1] J. Chadwick, M. Goldhaber, Nature **134**, 237, (1934).

^[2] M. Bashkanov et al., Phys. Rev. Lett. 102, 052301, (2009).

^[3] P. Adlarson et al., Phys. Rev. Lett. 106, 242302, (2011).

^[4] P. Adlarson et al., Phys. Lett. B **721**, 229, (2013).

^[5] P. Adlarson et al., Phys. Rev. C 88, 055208, (2013).

^[6] P. Adlarson et al., Phys. Lett. B 743, 325, (2015).

^[7] P. Adlarson et al., Eur. Phys. J. A 52, 147, (2016).

^[8] P. Adlarson *et al.*, Phys. Rev. Lett. **112**, 202301, (2014).

^[9] P. Adlarson et al., Phys. Rev. C 90, 035204, (2014).

^[10] I. Vidaña, M. Bashkanov, D.P. Watts, A. Pastore, Phys.

Lett. B **781**, 112-116, (2018).

^[11] R. Crawford et al. Nucl. Phys. A 603, 303-325, (1996).

^[12] H. Ikeda et al., Phys. Rev. Lett. 42, 1321, (1979).

^[13] K. Wijesooriya et. al Phys. Rev. Lett., 86, 2975, (2001)

^[14] T. Kamae, T. Fujita. Phys. Rev. Lett. 38, 471 (1977).

^[15] M. Bashkanov, H. Clement, T. Skorodko, Eur. Phys. J. A 51, 7, 87, (2015).

^[16] D.E. Frederick Phys. Rev. **130**, 1131, (1963).

^[17] W. Bertozzi et. al Phys. Rev. Lett. 10, 106, (1963).

^[18] M. Hugi, et al. Nucl. Phys. **A472**, 701, (1987).

^[19] J.M. Cameron et al. Nucl. Phys. **A458**, 637-651, (1986).

- [20] D.P. Watts, J.R.M Annand, M. Bashkanov, D.I Glazier, MAMI Proposal Nr. A2/03-09, http://bamboo.pv.infn.it/Mambo/MAMI/prop_2009/ MAMI-A2-03-09.pdf
- [21] M. H. Sikora et al. Phys. Rev. Lett. 112, 022501, (2014).
- [22] K.-H. Kaiser et al., Nucl. Instr. Meth. A 593, 159, (2008).
- [23] J.C. McGeorge et al., Eur. Phys. J. A 37, 129, (2008).
- [24] A. Starostin et al., Phys. Rev. C 64, 055205, (2001).
- [25] S.J.D. Kay, Ph.D. thesis, University of Edinburgh, 2018, https://www.era.lib.ed.ac.uk/handle/1842/31525.
- [26] G. Audit et al. Nucl. Instr. Meth. A 301, 473, (1991).
- [27] http://collaborations.fz-juelich.de/ikp/jedi/
- [28] M. Bashkanov et al. to be published.
- [29] SAID data base http://gwdac.phys.gwu.edu/; R. A. Arndt et al., Phys. Rev. C 76, 025209 (2007).
- [30] S.Agostinelli et al., Physics Research A 506, 250-303, (2003).
- [31] Y. Kang, (1993), Ph.D. thesis Bonn
- [32] A.S. Bratashevski et al. Pisma Zh. Eksp. Teor. Fiz. 31, 295, (1980).
- [33] Liu F. F., Lundquist D. E., and Wiik B. H., Phys. Rev. 165, 1478, (1968).
- [34] J. Babcock and J.L. Rosner, Annals of Physics 96, 19, (1976).

- [35] M. Bashkanov et al., Phys. Lett. B789, 7, (2019).
- [36] M. Bashkanov, H. Clement, T. Skorodko, Nucl. Phys. A958, 129-146, (2017).
- [37] The spin 3 nature of the $d^*(2380)$ requires high partial waves in the decay to a proton-neutron final state [8, 9]. In 90% of cases this is via the 3D_3 partial wave (angular momentum L=2, nucleon spins and L all aligned) or in 10% of cases via the 3G_3 partial wave (angular momentum L=4, nucleon spins aligned, spin and L antialigned).
- [38] with photon energy treated as fixed, primary proton measured, primary neutron unmeasured
- [39] Note that for the nucleon energies analysed in this experiment the potential contribution of inelastic processes in which an additional pion is produced in the final state are negligible
- [40] Such analogous polarisation dependencies have already been exploited in $\vec{n}p$ -elastic scattering but in inverse direction Ref. [8, 9], providing key indications of the existence of $d^*(2380)$ in NN scattering.
- [41] Note the P_1^2 term is exactly zero at 90° so the energy dependence of Fig. 1 corresponds to the sum P_1^1 and P_1^3 only.