"The Human Body is a Black Box": Supporting Clinical Decision-Making with Deep Learning

Mark Sendak¹, Madeleine Elish², Michael Gao¹, Joseph Futoma^{3,4}, William Ratliff¹, Marshall Nichols¹, Armando Bedoya^{5,6}, Suresh Balu^{1,7}, Cara O'Brien⁸

¹Duke Institute for Health Innovation, ²Data & Society Research Institute,

³School of Engineering & Applied Sciences, Harvard University ⁴Dept. of Statistical Science, Duke University ⁵Division of Pulmonary, Allergy, and Critical Care Medicine, Duke University School of Medicine ⁶Duke Health Technology Solutions ⁷Duke University School of Medicine

⁸Department of Medicine, Duke University School of Medicine

Abstract

Machine learning technologies are increasingly developed for use in healthcare. While research communities have focused on creating state-of-the-art models, there has been less focus on real world implementation and the associated challenges to accuracy, fairness, accountability, and transparency that come from actual, situated use. Serious questions remain under examined regarding how to ethically build models, interpret and explain model output, recognize and account for biases, and minimize disruptions to professional expertise and work cultures.

We address this gap in the literature and provide a detailed case study covering the development, implementation, and evaluation of Sepsis Watch, a machine learning-driven tool that assists hospital clinicians in the early diagnosis and treatment of sepsis. Sepsis is a severe infection that can lead to organ failure or death if not treated in time and is the leading cause of inpatient deaths in US hospitals. We, the team that developed and evaluated the tool, discuss our conceptualization of the tool not as a model deployed in the world but instead as a socio-technical system requiring integration into existing social and professional contexts. Rather than focusing on model interpretability to ensure a fair and accountable machine learning, we point toward four key values and practices that should be considered when developing machine learning to support clinical decision-making: rigorously define the problem in context, build relationships with stakeholders, respect professional discretion, and create ongoing feedback loops with stakeholders. Our work has significant implications for future research regarding mechanisms of institutional accountability and considerations for designing machine learning systems. Our work underscores the limits of model interpretability as a solution to ensure transparency, accuracy, and accountability in practice. Instead, our work demonstrates other means and goals to achieve FATML values in design and in practice.

1. Introduction

Machine learning technologies are increasingly developed for use in healthcare. From consumer facing apps to hospital readmission predictors, the healthcare industry includes a rapidly expanding set of use cases for machine learning applications [1]. The machine learning community has focused much research on creating state-of-the-art models, but there has been less focus on real world implementation and the associated challenges to accuracy, fairness, accountability, and transparency that come from actual, situated use. Serious questions remain under examined regarding how to ethically build models, interpret and explain model output, recognize and account for biases, and minimize disruptions to professional expertise and work cultures.

This paper contributes a case study through which to examine how issues of transparency, trust, and accountability are grappled with in practice. We present empirical evidence regarding how a machine learningdriven early detection tool is integrated into routine clinical care. The case study covers the development, implementation, and evaluation of Sepsis Watch, a machine learning-driven tool that assists hospital clinicians in the early diagnosis and treatment of sepsis. Sepsis is an inflammatory response to infection that can lead to organ failure and is the leading cause of inpatient deaths in US hospitals [2]. We, the authors were part of the team developing and evaluating this tool, and our case study is based our practitioner and research experiences.

Some of the unique challenges facing the development of Sepsis Watch were that sepsis is not only hard to predict but also lacks a universally accepted definition. A model to predict sepsis had to articulate a ground truth where in fact there was none. Moreover, when and why sepsis develops is incompletely understood. These aspects contributed to a deprioritization of model interpretability in favor of other ways to establish trust in the accuracy of the model with clinicians, including rigorous documentation and institution-specific validation and evaluation.

At the same time, our interdisciplinary team approached the development of Sepsis Watch as the development of a socio-technical system, not an isolated model. By using the term "socio-technical system," we mean to foreground the interconnected social and technical dimensions of a technology, in which, for instance, the use of a machine learning tool cannot be considered apart from the people and institutions who interact with the tool and the beliefs, contexts, and power hierarchies that shape its development and use. From this perspective, Sepsis Watch is a great deal more than a deep learning model that generates risk scores; it is a complex socio-technical system that combines technical and institutional infrastructures with professionals who are making critical and highly contextual decisions.

In this paper, we present our approach and describe the processes of designing, developing, and implementing Sepsis Watch. We begin by situating our analysis in related work on machine learning healthcare applications and the literature on technology adoption in healthcare institutions. This is followed by an overview of the Sepsis Watch tool and a discussion of our work building trust and mechanisms of accountability at multiple levels of the project, over time and with different stakeholders. We also discuss the complexities of integrating the output of the model into clinical decision-making. Drawing on these experiences and observations, we conclude by presenting four key values and practices that should be considered when developing machine learning to support clinical decision-making: rigorously define the problem in context, build relationships with stakeholders, respect professional discretion, and create ongoing feedback loops with stakeholders.

Our contribution to the growing literature on fair, accountable, and transparent machine learning (FATML) is two-fold. First, we provide a detailed case study of a tool's development and implementation, presenting empirical and socially-situated (as opposed to experimental) evidence of a tool in use and its intersections with existing FATML concerns. Second, we demonstrate the implications for trust, accountability, and transparency when a machine learning implementation is conceptualized not as a model deployed in the world but rather as a socio-technical system that must be integrated into existing social and professional contexts. From this perspective, model interpretability itself does not ensure a fair or accountable technology. Rather, our experience and discussion points toward significant alternative mechanisms to achieve FATML values in design and in practice.

2. Machine Learning for Healthcare

The introduction of machine learning systems is often imagined as a profound disruption, leading to either a transformed system or the demise of human expertise. In healthcare, technology implementation and adoption decisions are made at the leadership level and depend on regulatory and compliance oversight [3, 4]. There is limited literature on the nuances of how machine learning models challenge the ways healthcare organizations function and clinical professionals relate to their work.

Debates around the introduction of new technologies into existing clinical care routines are far from new. There is much to be gained from understanding how previous technologies were introduced into healthcare settings, how they were perceived when they were new, and why some innovations are more successful than others. At the same time, big data and machine learning rightly seem to present unique challenges with consequences for fairness, transparency, and accountability that require new analyses and governance principles [5, 6, 7].

2.1 Is interpretability necessary?

Both researchers and practitioners have highlighted the potential opportunities and perils of machine learning for healthcare. Numerous reviews document the proliferation of machine learning models and the promise of these technologies to address challenges in healthcare [1, 8]. At the same time, concerns have been raised about the role machine learning technologies might play in exacerbating systemic inequities in healthcare, undercutting patient privacy, increasing surveillance of vulnerable populations, and "dehumanizing" medicine [9, 10, 11].

The need for interpretable or explainable machine learning has taken hold in the context of these concerns, as well as in the context of facilitating and regulating adoption. Many experts cite explainable machine learning as the answer to protecting patient safety and ensuring professional accountability [12, 13]. The US National Artificial Intelligence Research and Development Strategic Plan recently stated, "Truly trustworthy AI requires explainable AI... this requires a comprehensive understanding of the AI system by the human user and the human designer" [14]. While "trust" is not synonymous with adoption, in a highly regulated, risk-averse industry such as healthcare, "trust" is often necessary in order for adoption to occur.

Several assumptions underlie the focus on explainability as the primary means by which to address concerns around accountability, transparency, trust, and adoption of machine learning in healthcare. First, professional clinicians are presumed to have substantial technical and quantitative expertise with which to engage with explainable machine learning and "to interrogate, understand, debug and even improve the machine learning system" [15]. A potential byproduct of this engagement often left undiscussed is whether physicians want to be increasingly oriented towards technologies rather than patients. Many clinicians in fact hope for machine learning to level the field of medical knowledge and "lead to a new premium: to find and train doctors who have the highest level of emotional intelligence" [16].

Second, professional clinicians often incorporate information into clinical decisions without a comprehensive understanding of the mechanism by which the information is generated. For example, specialized clinical pathologists analyze laboratory specimens such as blood to generate results that are utilized by non-specialist clinicians. Although non-specialist clinicians understand laboratory test operating characteristics such as sensitivity and specificity, they often lack insight into how exactly laboratory tests function. Regulatory regimes ensure that laboratory tests are reliable and promote trust amongst non-specialist clinicians. In addition, as Atul Gawande warned newly minted physicians: "the volume and complexity of the knowledge that we need to master has grown exponentially beyond our capacity as individuals" [17]. Physicians who share this view prioritize the effective use of information in clinical decision making rather than comprehensive understanding of how information is generated.

Moreover, the application of medical knowledge does not necessarily require the identification of causal relations. The human body is in many ways "a black box," in which the causes and mechanisms of illnesses often elude explanation. In the case of sepsis, as we discuss in further detail below, this is particularly relevant. What should constitute an explainable algorithm in clinical practice when the definition and underlying pathophysiology of sepsis are incompletely understood in the first place?

Finally, there remains a lack of consensus around what should or could constitute "interpretable" or "explainable" AI [18, 19, 20, 21]. Recent work has emphasized that explanations cannot be an end in and of themselves, but must be enacted in the service of specific normative ends within broader social contexts [22, 23].

2.2 Adoption of healthcare innovations

The challenges facing the introduction of machine learning into healthcare settings are an increasing point of discussion both in academic and popular literature. However, most discussions of machine learning adoption fail to place the current challenges in the context of broader innovation adoption theories. The actual mechanisms by which professionals trust, adopt, and use technologies are often an afterthought. Clinicians are rarely directly involved in the development of machine learning technologies [24] or discussions of explainability in healthcare [25]. Too often, the focus has been on the technical properties of the model, and in turn, the potential solutions are intrinsically technical. In contrast, innovation adoption theory focuses on the dimensions of technology use in organizational and professional contexts.

Two features of innovative products that are highlighted across innovation adoption frameworks are perceived benefit and ease of use. The Technology Acceptance Model (TAM) posits that perceived utility and ease of use shape attitudes towards an innovation, which in turn translates into intention to use and actual use [26]. The second framework, modeled after Rogers' "Diffusion of Innovations", extends these two properties to also include alignment with values and experiences of end users, ability to test an innovation, and the ability to watch others try an innovation first [27, 28]. In both frameworks, ease of use is distinct from comprehensive explainability. For example, Intermountain Health Care reduced the rate of pressure sores by 80% by distilling 30-pages of guidelines into 2 simple, high-yield interventions [27]. Explanations may be retrievable, but are not often used in routine clinical practice.

Beyond properties of individual products, two frameworks emphasize the socio-technical dimensions of innovation adoption. John Kotter's "Eight Steps to Leading Change" includes social challenges such as forming a powerful guiding coalition, communicating a vision, empowering broad based action, and changing organizational culture by institutionalizing new approaches [29]. Trish Greenhalgh's "Nonadoption, Abandonment, Scale-up, Spread, and Sustainability" (NASSS) framework consists of 6 domains other than the technology at hand, including the wider political and regulatory system and organizational characteristics such as leadership and readiness for change [30]. Both frameworks emphasize the role of human labor required to integrate rather than deploy learning machine technologies within complex organizations [31].

Although the frameworks described above provide a foundation of important insights into how healthcare innovations are adopted, machine learning technologies present a new set of challenges. Most notably, new mechanisms of trust and accountability must be developed with both hospital leaders and front-line staff to incorporate this new type of information into clinical practice. In addition, regulatory frameworks for machine learning in healthcare are nascent, requiring substantial effort at the local level to build trust and accountability.

3. Case study: Sepsis Watch

In this case study, we begin by providing an overview of sepsis and the Sepsis Watch system, including phases of design, development, and workflow. In the second half of the case study, we articulate how we conceptualized Sepsis Watch as a socio-technical system within a particular institutional context. We draw out the implications of this conceptualization by describing a set of strategies used to build trust and mechanisms of accountability around the tool. We end the case study with a discussion of the unanticipated ways in which Sepsis Watch was integrated into and justified within clinical decision-making.

Described in further detail below, Sepsis Watch is a sepsis detection and management platform developed to

support and improve patient outcomes through increased compliance with recommended treatment guidelines for sepsis. The technical components of Sepsis Watch include a deep learning model, web application, data pipeline and database, and custom web services to extract data in realtime. When a patient arrives and is admitted to the Emergency Department, her personal electronic health record (EHR) data is run through the Sepsis Watch system. If the model predicts that she is at high risk of developing sepsis, her patient information is represented by a "patient card" on the Sepsis Watch iPad application. A nurse, who is responsible for monitoring the devoted iPad on which Sepsis Watch runs, regularly checks the app to review patients at risk of developing sepsis. If a patient is predicted to be septic or at high risk, the nurse calls the Emergency Department physician responsible for the patient's care, and conveys the risk category on the telephone. If the physician agrees the patient requires treatment for sepsis, the patient is further tracked on the iPad application by the nurse until the recommended treatment for sepsis is completed. This overview of the Sepsis Watch system represents only the most basic aspects of the system. Our case study fleshes out all the human components and technical infrastructure that were put in place to effectively integrate Sepsis Watch into clinical practice.

This case study draws on practitioner, clinician, and researcher experiences over the 2.5-year duration of the Sepsis Watch project. A detailed description of clinical implementation is provided elsewhere [32]. The Sepsis Watch team included nurses, physicians across multiple specialties, informaticians, statisticians, data engineers, solution architects and user interface designers. Advisors with expertise in clinical research and healthcare regulation were regularly consulted. An independently-funded anthropologist conducted participant observations and interviews to research the impact of Sepsis Watch on professional relationships, the work environment, and how humans interacted with the technology and collaborated to effectively use the technology.

3.1 Sepsis

Sepsis is an abnormal inflammatory response to infection and is the leading cause of inpatient mortality within hospitals in the United States [2]. In our local setting, about one in five patients admitted to the hospital develop sepsis and about one in ten patients who develop sepsis die during the inpatient stay [33].

While sepsis is universally recognized as a major health concern, there is no one standard way to diagnose sepsis. Different sepsis definitions identify different types of patients, and one expert review concluded that "it is an elusive task to generate a single all-encompassing

¹ Quality assessments are posted publicly at www.medicare.gov/hospitalcompare.

definition" [34]. Most recently, unsupervised machine learning was utilized to identify four sepsis subgroups, resulting in a collection of disease definitions that are not transparent to even expert clinicians [35]. Even when human sepsis experts from across the country were asked to review patient cases, raters often failed to agree on a sepsis diagnosis [36].

Amidst a lack of professional consensus surrounding sepsis diagnosis, there is close regulatory monitoring of sepsis treatment. In 2015, the Centers for Medicare and Medicaid Services (CMS) began requiring US hospitals to report compliance rates with a sepsis treatment protocol, known as SEP-1. CMS assesses the quality of healthcare provided at over 4,000 healthcare systems in the United States and posts the assessments publicly.¹ In addition, every quarter, healthcare systems manually comb through randomly selected charts to document compliance with the SEP-1 sepsis treatment guidelines that have been documented to improve patient outcomes [37, 38]. While some health systems have improved performance and patient outcomes through quality improvement programs [39], other efforts to integrate technology to improve sepsis detection have failed [40, 41]. Treating sepsis according to evidencebased guidelines and improving patient outcomes remains elusive for most hospital systems.

3.2 Project background

In 2016, a team of front-line physicians submitted a pilot proposal to work with a local innovation team to improve detection and treatment of sepsis. Proposals are primarily evaluated based on the importance of the problem and opportunity for improvement rather than the novelty of a technology solution; that is, a problem -- not a technology is the starting point of a project. Health system leaders approved the project for investment and implementation support.

This was not the first time the health system attempted to improve its comparatively low sepsis detection and treatment performance. A prior effort caused front-line staff significant alarm fatigue and failed to improve patient outcomes [41]. Incorporating lessons from this prior implementation, a transdiciplinary team was assembled with the primary objective to improve early detection and treatment for sepsis, as defined by the CMS performance measure.

A guiding principle during the period of defining the problem that Sepsis Watch was trying to solve was to "think beyond detection" in the words of local physician. Clinicians felt that most sepsis treatment failures were due to failure to follow-up rather than failure to detect. SEP-1 compliance requires the successful execution of dozens of steps in the six hours following sepsis detection. The bulk of the Sepsis Watch functionality was designed to continuously monitor patient status and support the tracking of sepsis treatment items to ensure appropriate completion. Clinical stakeholders decided to focus the pilot on early sepsis detection within the emergency department (ED). Analysis of local data revealed that over 40% of sepsis cases emerged in the ED and the average time between admission to the hospital and sepsis was 2.01 hours [42]. Thus, the local context and the local expertise of clinicians shaped the problem definition at the outset of the project.

The first twelve months of the project were dedicated to assembling the team around the problem, curating the data to better characterize the problem, and starting to design a workflow and technology solution. The second twelve months of the project were largely dedicated to developing and validating the ML model, web application, data pipeline, and integration platform which are collectively described as Sepsis Watch. The last six months of the project leading up to launch included technical integration into the electronic health record (EHR) to access real-time data and clinical integration into clinical workflows.

Development of the model and evaluation of Sepsis Watch in clinical practice was approved by the University Health System Institutional Review Board (ProXXXXXXX, ProXXXXXXX). The deep learning model was published and reported according to the Transparent Reporting of a Multivariable Prediction Model for Individual Prognosis or Diagnosis (TRIPOD) guidelines [43]. Clinical impact is being evaluated according to a preregistered clinical trial (ClinicalTrials.gov ID. NCTXXXXXXX).

3.3 Design and development

3.3.1. The datasets. The first challenge was to curate local EHR data to better understand the problem and to build out the relevant data elements to train the machine learning model. Clinicians felt that a model developed using local data would outperform models developed elsewhere and prior research has demonstrated the poor generalizability of machine learning models in health care [44, 45, 46]. Data were curated from the local quarternary academic hospital with over 1,000 beds and over 40,000 inpatient admissions per year. In total, the model development and evaluation dataset contained over 32 million data points.

3.3.2. The model. Machine learning experts explored methods that utilized a broad range of features, including medical history and all repeated vital sign and laboratory measurements. Sepsis is a complex condition that progresses rapidly and results in abnormalities across many data modalities. A model would need to generate accurate predictions starting at the beginning of a hospital encounter and rapidly update as new information became available. Model explainability was not prioritized, because sepsis treatment protocols are agnostic to the cause of sepsis and there is a lack of consensus around sepsis diagnosis.

The model generates risk scores every hour for every adult patient to detect sepsis [47, 48]. The model extended prior work using recurrent neural networks (RNNs) for clinical event detection by coupling a RNN [49, 50] with a multi-task gaussian processes (MGPs). Although there are emerging methods to improve explainability of RNNs, end users cannot contemplate the entire model and cannot reliably understand the relationships between model inputs and outputs [18, 51]. As such, there was not a deliberate effort to explain the MGP-RNN model output.

3.3.3 The workflow. Clinical stakeholders proposed a workflow in which a specialized team of nurses, known as rapid response team (RRT) nurses, were the primary end users of Sepsis Watch. A prior implementation of clinical decision support to improve sepsis detection caused significant alarm fatigue for front-line clinicians -- a pop-up fired over 100 times per day in the electronic health record (EHR) for certain high risk patients and 86% of notifications were canceled [41]. Based on this experience, the team prioritized minimizing alarm fatigue by having a nurse screen alerts and make a phone call. The RRT nurse would call front-line physicians to confirm sepsis diagnoses and there was a clear directive that the nurse could not independently diagnose or treat sepsis. Sepsis Watch was not a diagnostic device and could not drive clinical care. Sepsis Watch identified patients for further evaluation and the attending physician caring for an individual patient made the final diagnostic determination to start treatment for sepsis.

The Sepsis Watch workflow was designed to rapidly identify patients requiring treatment for sepsis. Risk scores are calculated every hour and patients with a high risk score above 60% are displayed in red. At this risk score threshold, the positive predictive value of the model was 20%. Sepsis criteria are evaluated every five minutes and patients who meet sepsis criteria are displayed in black. Patients meeting sepsis criteria and high risk patients are displayed at the top of the Triage page. The RRT nurse is instructed to call the ED attending physician to discuss every high risk or septic patient. If the attending physician confirms that the patient does not require treatment for sepsis, the patient is moved to the Screened page. If the attending physician confirms that the patient does require treatment for sepsis, the patient is moved to the Treatment page. Patients are only moved to the Screened or Treatment pages after a telephone conversation between the RRT nurse and ED attending physician.

3.4 Implementation: Cultivating Trust and Accountability to Integrate a Socio-Technical System

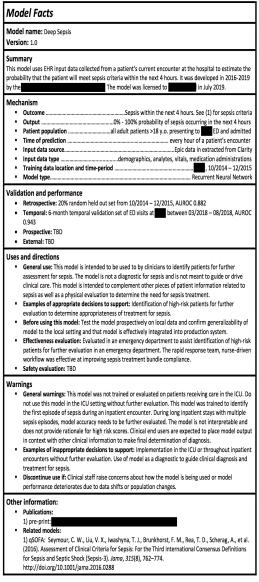
Early on, our team recognized the need to integrate Sepsis Watch into existing social and professional contexts within the local healthcare delivery organization. Prior literature would suggest that model explainability and interpretability are central to cultivating trust and accountability with a machine learning technology [12, 13]. In this section, we highlight actual strategies employed by the Sepsis Watch team to successfully cultivate trust and accountability across stakeholder groups that did not involve model interpretability. We first describe how trust and accountability were cultivated in the team of individuals assembled around Sepsis Watch and then in the approaches to design and develop the technology. We then discuss how Sepsis Watch became trustworthy and accountable at scale and how information technology leaders, hospital leaders, and front-line staff were highly engaged in the design, development, and integration of Sepsis Watch into clinical care.

3.4.1 Team Members Embedded in Existing Social and Professional Networks. The team assembled to design, develop, and integrate Sepsis Watch into routine clinical practice included full-time innovation team implementation experts, machine learning experts, and clinical experts. All members brought years of experience solving local problems across clinical silos during which they built networks and professional credibility that were crucial to the success of the project. For several years leading up to the Sepsis Watch launch, the clinical lead reviewed sepsis cases for CMS and met with clinical stakeholders throughout the hospital to discuss sepsis treatment failures. The machine learning experts had prior experience developing and integrating machine learning models into legacy systems.

3.4.2 Communicating Trustworthiness. In this section, we describe four specific ways in which the Sepsis Watch team cultivated trust and accountability in the technology design and development process.

The first step was to focus on demonstrating progress solving a problem important to local stakeholders, rather than demonstrating progress building a novel technology. As such, local data was curated and the solution needed to work effectively in the local context. To cultivate trust and accountability in how well the technology worked, the sepsis definition and model were peer-reviewed and disseminated in both clinical and technical venues [33, 47, 48]. The MGP-RNN framework was directly compared to both clinical scores and machine learning methods utilized to predict sepsis at other institutions. In retrospective local data, MGP-RNN consistently detected more sepsis events early than any other method.

The second step was to communicate the utility of the innovation in ways that were meaningful to various stakeholders. Aggregate model performance measures included the number of high risk alerts per hour and the number of sepsis cases detected daily by MGP-RNN compared to other methods. Individual patient cases were also visualized to show how MGP-RNN often detected sepsis hours before the clinical diagnosis. A one-page "Model Facts" sheet shown in Figure 1 was designed with clinical professionals to transparently report relevant information to front-line staff. The design builds upon



"Model Cards for Model Reporting" [52] and incorporates concepts from pharmaceutical drug labels.

The third step was to establish mechanisms of public and external accountability. A clinical trial was pre-registered with specified primary and secondary outcomes. During this process, the clinical team set target goals for improvement and had candid conversations about turning off the system if improvements were not achieved. To maintain accountability, an external data safety monitoring board including top clinical researchers and the chief nursing officer was assembled to oversee the safety and efficacy of Sepsis Watch.

The fourth step was to engage front-line clinicians directly in the design and development of the model and user interface. Clinical experts specified and reviewed representations of all data elements used by the model. Once the final model was developed, multiple iterations of chart reviews were completed to finalize the threshold used to classify high risk patients. Two RRT nurses reviewed multiple versions of the user interface and clinical experts Figure 1: A "Model Facts" sheet designed to convey relevant information about the Sepsis Watch model to clinical end users. The sections of the sheet draw inspiration from pharmaceutical drug labels.

reviewed and confirmed patient records retrospectively identified as high risk of sepsis and meeting sepsis criteria. Clinicians specified the most relevant information to accompany the risk level displayed on the Sepsis Watch user interface. This information could provide immediate insight into patient status, but needed to be contextualized and synthesized with other information.

While engaging front-line clinicians, two established practices described above were utilized to promote trust: the ability to test the innovation and the ability to watch others try the innovation first [27]. The first four users given access to Sepsis Watch during the three-month silent period preceding launch were clinical experts who helped design the system. These clinicians engaged directly with the system early on to develop intuition, provide feedback, and build experience that enhanced their ability to train others in the future.

3.4.3 Trust and Accountability at Scale -- Becoming an Enterprise Solution. To impact patient care, Sepsis Watch needed to integrate with an EHR system purchased for \$700 million that supported nearly all aspects of clinical care. It was critical that the Sepsis Watch team partner with the information technology team to enable this integration.

First, the team had to work within the network of established technology supplier relationships. Most clinical decision support is built within the EHR and building a solution outside the EHR requires significant development and integration effort. The Sepsis Watch team joined the health information technology team and EHR vendor on weekly phone calls for six months to identify an optimal path towards technical integration. Together with the EHR vendor, there was consensus that the computational requirements of the Sepsis Watch model were beyond the capabilities of the EHR. The health system invested in building interfaces to provide Sepsis Watch real-time EHR data.

At this point, the innovation team had to establish itself as a supplier of enterprise technology to the health system. Established processes, such as load testing and security reviews, were completed in the months preceding Sepsis Watch launch. Although the innovation team typically transitioned pilot projects to operational stakeholders after 12 months, the team continued to monitor and maintain the Sepsis Watch model and web application. There was agreement that "we built it, we own it". There is also broad recognition that in healthcare concept drift and data drift can change machine learning model behavior and models have to be closely monitored to ensure reliability [53]-[55]. Ultimately, the innovation team set up a 55-inch monitor in the office to display the current state of the application and model risk scores, displayed in Figure 2. Clear lines of accountability were required between organizational stakeholders.

3.4.4 Building Accountable Relationships with Hospital Leadership. The two preceding sections describe how trust and accountability were cultivated to develop and then integrate Sepsis Watch at scale. This trust and accountability was channeled to develop partnerships required for the pilot. For example, when it became clear that the initial focus of the pilot was the ED, team members met with the appropriate leaders to form an implementation partnership. Two ED physicians and the ED nursing director joined the Sepsis Watch team and were closely engaged in workflow and design decisions leading up to the launch. To formalize the RRT nursing workflow, multiple team members met with the Chief Nursing Officer and called a

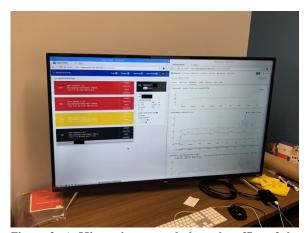


Figure 2: A 55' monitor on a desk at the office of the innovation team. The left hand side displays the Sepsis Watch app and the right hand side displays aggregate measures of model output.

meeting involving nursing leadership from across the hospital. That meeting began a month of close collaboration with multiple nursing stakeholders to develop training material, finalize workflow decisions, and better understand staffing requirements.

To maintain leadership engagement throughout the pilot, a governance committee was established including leadership from ED nursing, ED physicians, hospital medicine, information technology, and innovation. Monthly meetings were held throughout the pilot to review progress, address concerns surfaced by front-line staff, and make decisions about changes to workflow.

3.4.5 Trust and Accountability on the Front Lines of Healthcare. Significant effort was invested to build trust and accountability with RRT nurses, the primary end users of Sepsis Watch. Two nurses were involved in the design and development of the system and provided feedback on training materials developed for the pilot. During the first two weeks of the Sepsis Watch pilot, innovation team staff conducted one-on-one training sessions in the hospital to support RRT nurses during shifts. Sepsis Watch was rolled out to a small group of RRT nurses and formal and informal lines of communication were established between the nurses and clinical experts and innovation team staff. After a month, feedback from this small group of RRT nurses was presented to the governance committee and prompted a handful of workflow changes.

To reach ED attending physicians, the Sepsis Watch team presented at multiple faculty meetings. ED physicians did not directly see the Sepsis Watch interface, so communication focused on the role of the RRT nurse and the incoming phone calls to confirm treatment for sepsis. There was a lack of awareness during the first few weeks of the pilot and additional communication and messaging was promoted by both the ED medical and nursing directors.

Throughout the design and development of Sepsis Watch, RRT nurses and ED physicians were treated as highly regarded and respected clinical professionals. Sepsis Watch was meant to support clinical experts by ensuring that nothing slipped through the cracks. The ways in which professional expertise shaped the impact of Sepsis Watch are discussed in the next section.

3.6 Integration: Unexpected Interactions that Facilitated Use

Despite Sepsis Watch being a technical tool, its purpose was to prompt human interactions around patient care and to improve clinical decision-making. Through observations and feedback, we learned that RRT nurses became integral to the effective use of Sepsis Watch in unanticipated ways. When doctors in the ED were initially skeptical of the value of the tool, the RRT nurses developed strategies and drew upon their clinical expertise to integrate the risk score produced by the tool into existing modes of clinical decision making. For example, RRT nurses worked outside of the app and opened a patient's EHR chart before calling the ED physician. This was not a step articulated by the design team prior to implementation, but rather developed as a skillful ad hoc practice that became normalized. By reading through a patient's chart, the RRT nurse was preparing to present the full clinical picture and do "due diligence" in the words of one interviewee in anticipation of questions received from physicians. This contextualization of the risk score with other relevant clinical information enabled the expert physician to rapidly synthesize information and make a final determination on whether or not a patient required treatment for sepsis.

Recall that if the RRT nurse and ED physician agree that a patient requires treatment for sepsis, the patient is moved to the *Treatment* page. If the RRT nurse and ED physician agree that a patient does not require treatment for sepsis, the patient is moved to the *Screened* page. During the 6 month pilot, there were 1,944 instances in which patients at high risk of sepsis or who met sepsis criteria were moved to either the *Treatment* or *Screened* page.

Based on further analysis of usage patterns over time, we documented two important findings related to how RRT nurses and ED physicians interacted and the outcomes of these interactions. We demonstrate the significant role that professional skills and expertise (both existing and newly developed) played in the integration of Sepsis Watch into clinical care.

First, we found that RRT nurses and ED physicians retained their professional discretion when diagnosing sepsis. About 70% of patients who met sepsis criteria were determined to require treatment for sepsis and patients who met sepsis criteria were 2.21 times more likely to be determined to require treatment for sepsis than patients who were at high risk of sepsis. There was minimal evidence that clinical experts failed to question the output of the state-of-

	High Risk of Sepsis		Meets Sepsis Criteria	
Diagnosis Decision	N = 908	%	N = 1,036	%
Screened Page	618	68.06%	305	29.44%
Treatment Page	290	31.94%	731	70.56%
Totals	908		1036	

Table 1: Table displaying the rate at which patients who are at high risk of sepsis or who meet sepsis criteria are confirmed to require treatment for sepsis (i.e., Treatment page).

the-art machine learning model. Table 1 presents the full results.

Second, we found that early in the pilot the model may have been given too much credence, but clinical professionals re-calibrated over time. This analysis groups results by month during the six-month pilot. The rate at which patients at high risk of sepsis were moved to *Treatment* fell from 38% during the first month of the pilot to 25% during the last month. One the other hand, the rate at which patients who met sepsis criteria were moved to *Treatment* was stable over time. The month-to-month trend lines are shown in Figure 3. From observations and interviews, we learned RRT nurses developed expertise and practices over time to contextualize the information displayed in Sepsis Watch with other related patient information in the EHR.

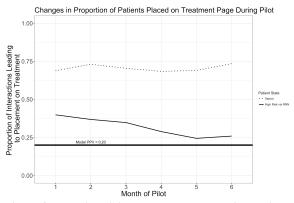


Figure 3: Plot visualizing how the rate at which patients who meet sepsis criteria (dotted line) or who are at high risk of sepsis (solid line) are confirmed to require treatment for sepsis changes over time.

Taken together, these results demonstrate two important findings. First, RRT nurses and ED physicians retained professional discretion to diagnose sepsis. Second, respecting the boundaries of professional practice allowed new sets of expertise to emerge and in fact enhance the use of the machine learning-driven tool.

4. Beyond Interpretability: Alternative strategies to build trust and accountability

With reference to algorithmic fairness, accountability, and transparency, the term "black box" is often used with a negative connotation. A black box is presented as an opaque barrier that inhibits accountability [56]. However, in the healthcare context, the urge to transcend the black box is confounded by the fact that in some cases "the human body is a black box," in the words of one of the Sepsis Watch team members. What can or should constitute opening the "black box" in the context of clinical practice when the causes and mechanisms of illness, especially in the case of sepsis, are poorly understood? The response should not be to abandon the normative values driving the field toward interpretable and explainable AI, but rather should be to re-examine how those values might be achieved by other means.

In the previous section, we presented the mechanisms through which trust and accountability were built into the design, development, and implementation of Sepsis Watch. In this section, we draw out four key values and practices that should be considered when developing machine learning to support clinical decision-making: define the problem in context, build relationships with stakeholders, respect professional discretion, and create ongoing feedback loops with stakeholders.

4.1 Problem definition: From end user to data scientist. As Passi and Barocas have argued, "some of the most important normative implications of data science systems have their roots in the work of problem formulation"

[57]. That is, how, why, and in what context data science problems are formulated as problems to be solved is neither value-neutral nor self-obvious [58]. From this perspective, it is significant that Sepsis Watch was developed to meet a specific problem in a specific hospital as defined by frontline clinicians working in that hospital. This was achieved not only through the project selection priorities and processes, which were put in place to closely align clinical problems and new innovations, but also through the experiences of the team working on the problem. The team members had each been involved in prior attempts, some successful and some not, to implement new technologies at the local health system.

Moreover, the Sepsis Watch model was developed with clinicians from the beginning and on local patient data. Clinicians were involved in selecting the cohort parameters for the population the model was trained on, the data elements included in the model training process, and the design of the model evaluation.

Existing institutional processes matter. Creating a model to improve treatment without taking into account existing care and treatment processes is likely to create not only inaccurate but also harmful health interventions [59]. This underscores the importance of working with front-line clinicians to understand relevant aspects of the care delivery process that must be included in the model as features, which Sepsis Watch did from the start.

In addition, information about the indicated and contraindicated use of the model must be clearly articulated to end users to ensure that the strengths and weaknesses of a given model are clearly understood. The "Model Fact" sheet was designed and developed with front-line clinicians to distill relevant information about the use of the sepsis model.

4.2 Relationship Building: Engage early and often. The multi-stakeholder development process was driven by the belief that trust in the technology required trust in relationships -- not from a particular technical or design approach embodied in the tool itself. Each phase of development included substantive engagement with relevant stakeholders. For instance in the early phases of building and tuning the model, lead clinicians met regularly with the development team to review and validate the model. In the later phases involving front-line integration of the tool, the development team held regular meetings with stakeholders, from the information technology support team responsible for managing and securing EHR data to hospital management responsible for resource allocation and institutional support, to the nurses responsible for using and integrating the tool into clinical practice.

Allocate human resources. Defining the problem and clearly articulating how and why a technical tool addresses that problem has implications for processes around tool planning and development, as well as end-user education. The development of professional education materials around the tool's implementation was a resource-intensive aspect of the tool integration. In a formal acknowledgement of the work and resources required to integrate a tool into clinical practice, a new devoted full-time role was created to work with frontline clinicians and stakeholders. This role worked closely not only with the nursing staff responsible for using Sepsis Watch, but also acted as the liaison with the numerous hospital departments implicated in new clinical workflows, from nursing leadership to professional education modules.

4.3 Respect professional discretion: Support, don't replace. The tool, from its inception, was designed to be a software diagnostic aide, not a stand alone diagnostic device. This approach retained deference to human expertise to make final diagnostic decisions. The implications of relying on technology to inform decision making and diagnosis are complex. In this case, the tool was indeed designed as "an algorithm in the loop" [60]. However, there remain open research questions beyond the scope of this study around the implications for professional skill, training, and certification.

Elevate new expertise. The RRT nurses were integral to the effective integration of Sepsis Watch, as described above. They also became experts at remotely evaluating sepsis. While nurses traditionally assess patients in person, the Sepsis Watch RRT nurses developed significant expertise contextualizing and synthesizing digital patient data. These nurses expanded their professional expertise in order to bridge the gap between digital data gathering, contextualizing, and synthesizing, and clinical decision making.

4.4 Stakeholder feedback loops: Between designers and users. The multi-stakeholder development process was designed to facilitate sustained, multi-directional communication. As much as meetings and information sessions were held to convey information to users and stakeholders, they were used equally as a site to receive information and to hold space for issue-flagging and discussion. For example, a second version of the user interface was launched two months into the pilot based on feedback received during sessions. Additionally, new kinds of feedback loops were established, such as the governance committee, to manage and oversee new issues as they arose.

In addition, Sepsis Watch developers also instantiated mechanisms to enact their commitment to ongoing monitoring of the tool in use. The tool development team embraced the mentality that, in the words of one Sepsis Watch team member, "You build it, you own it". The visual presence of Sepsis Watch in the office, with a monitor displaying the model's behavior, kept the tool from fading into the background even though they were no longer actively working on its development.

Between designers and patient proxies. Although the focus of this paper has been on the clinicians impacted by Sepsis Watch, the tool was developed to improve patient outcomes and patients should not be overlooked as stakeholders in the overall system. There were several key ways in which the interests of the patients were represented. First, Sepsis Watch underwent an ethical research review process through the health system IRB, a process designed to protect ensure the safety of patient subjects. Second, Sepsis Watch was designed to be an overlay on top of existing clinical care routines, and it is within these routines that ED clinicians cultivate trust and accountability with patients. For applications of machine learning in healthcare that more directly impact how patients receive care, additional considerations are required to cultivate trust and build mechanisms of accountability with patients.

5. Conclusion

Our presentation and discussion of the Sepsis Watch tool highlights a set of challenges, and potential opportunities, facing the actual, situated use of machine learning technologies in healthcare. These challenges include how to ethically build models, interpret and explain model output, recognize and account for biases, and minimize disruptions to professional expertise and work cultures. Our work underscores the necessity to conceptualize a machine learning implementation as a *socio-technical system*, composed of both social and technical aspects operating in a specific institutional context, in order to productively navigate the complex ethical dimensions of machine learning-driven healthcare.

At the outset, the goal of the Sepsis Watch tool was to improve patient care and to enhance professional expertise and decision-making. Given the lack of consensus around the clinical definition of sepsis--the ground truth the model was optimized to predict--and the potential performance benefits of a deep learning model, the team developed other mechanisms besides model interpretability to build trust and accountability in the tool's design, development, implementation, and maintenance. In our presentation of the tool, we described some of these processes and strategies, and also discussed some of the ways in which our planning did not account for the complexities of integrating and justifying the output of the model into clinical decisionmaking. From this discussion, we drew out four key values and practices that characterized our approach to support clinical decision-making with a deep learning tool: rigorously define the problem in context, build relationships with stakeholders, respect professional discretion, and create ongoing feedback loops with stakeholders.

Our work has significant implications for future research regarding mechanisms of institutional accountability and considerations for designing machine learning systems. Our work underscores the limits of model interpretability as a solution to ensure transparency, accuracy, and accountability in practice. Instead, by conceptualizing Sepsis Watch as a socio-technical system in an institutional context, our work demonstrates other means and goals to achieve FATML values in design and in practice.

References

- E. J. Topol, "High-performance medicine: the convergence of human and artificial intelligence.," *Nat. Med.*, vol. 25, no. 1, pp. 44– 56, Jan. 2019.
- C. Rhee, R. Dantes, L. Epstein, D. J. Murphy, C. W. Seymour, T. J. Iwashyna, S. S. Kadri, D. C. Angus, R. L. Danner, A. E. Fiore, J. A. Jernigan, G. S. Martin, E. Septimus, D. K. Warren, A. Karcz, C. Chan, J. T. Menchaca, R. Wang, S. Gruber, M. Klompas, CDC Prevention Epicenter Program, "Incidence and Trends of Sepsis in US Hospitals Using Clinical vs Claims Data, 2009-2014.," *JAMA*, vol. 318, no. 13, pp. 1241–1249, Oct. 2017.
- W. N. Price, "Regulating Black-Box Medicine.," *Mich Law Rev*, vol. 116, no. 3, pp. 421–474, 2017.
- [4] C. E. Haupt, "Artificial Professional Advice," Yale Journal of Law Technology.
- [5] Danielle Keats Citron and Frank Pasquale. 2014. The scored society: Due process for automated predictions. Wash. L. Rev. 89 (2014), 1.
- [6] boyd, D, Crawford, K (2012) Critical questions for big data. Information, Communication and Society 15(5): 662–679.
- J. A. Kroll, J. Huey, S. Barocas, E. W. Felten, J. R. Reidenberg, D. G. Robinson, and H. Yu, "Accountable algorithms," *University of Pennsylvania Law Review*, vol. 165, no. 3, pp. 633–705, 2017.
- [8] A. Rajkomar, J. Dean, and I. Kohane, "Machine Learning in Medicine," *N Engl J Med*, vol. 380, no. 14, pp. 1347–1358, Apr. 2019.
- [9] A. Verghese, N. H. Shah, and R. A. Harrington, "What This Computer Needs Is a Physician: Humanism and Artificial Intelligence.," *JAMA*, vol. 319, no. 1, pp. 19–20, Jan. 2018.
- [10] K. Ferryman and M. Pitcan, Fairness in precision medicine. Data & Society. 2018. Data & Society, 2018.
- M. Madden, "Need medical help? Sorry, not until you sign away your privacy," *MIT Technology Review*, 23-Oct-2018. [Online]. Available: https://www.technologyreview.com/s/612282/ne ed-medical-help-sorry-not-until-you-sign-awayyour-privacy/. [Accessed: 23-Aug-2019].
- [12] C. Rudin, "Stop explaining black box machine learning models for high stakes decisions and use interpretable models instead," *Nature Machine Intelligence*, pp. 206–215, May 2019.
- [13] J. He, S. L. Baxter, J. Xu, J. Xu, X. Zhou, and K. Zhang, "The practical implementation of artificial intelligence technologies in medicine," *Nat. Med.*, pp. 1–7, Jan. 2019.
- Select Committee on Artificial Intelligence, "The National Artificial Intelligence Research and Development Strategic Plan: 2019 Update," *National Science Technology Council*, Jun. 2019.

- [15] M. A. Ahmad, C. Eckert, A. Teredesia, and G. McKelvey, "Interpretable Machine Learning in Healthcare," *IEEE Intelligent Informatice Bulletin*, vol. 19, pp. 1–7, Aug. 2018.
- [16] Topol, Eric. Deep Medicine (p. 18). Basic Books. March 2019.
- [17] A. Gawande, "The Velluvial Matrix," *The New Yorker*, Jan. 2010.
- [18] F. Doshi-Valez and B. Kim, "Towards a Rigorous Science of Interpretable Machine Learning," pp. 1–13, Mar. 2017.
- B. Mittelstadt, C. Russell, and S. Wachter, "Explaining Explanations in AI," presented at the FAT* 19: Conference on Fairness, Accountability, and Transparency, New York, New York, USA, 2019, pp. 279–288.
- [20] S. Wachter, B. Mittelstadt, and L. Floridi, "Why a right to explanation of automated decisionmaking does not exist in the general data protection regulation," *International Data Privacy Law*, vol. 7, no. 2, pp. 76–99, May 2017.
- [21] Miller, Tim, "Explanation in artificial intelligence: Insights from the social sciences," vol. 267, pp. 1–38, Jun. 2017.
- [22] D. N. Kluttz, N. Kohli, and D. K. Mulligan, "Shaping Our Tools: Contestability as a Means to Promote Responsible Algorithmic Decision Making in the Professions, in After the Dihital Tornado: Networks, Algorithms, Humanity," *Combridge University Press*, 2020.
- [23] A. D. Selbst and S. Barocas, "The intuitive appeal of explainable machines," *Fordham Law Review*, pp. 1085–1139, 2018.
- [24] M. P. Sendak, M. Gao, M. Nichols, A. Lin, and S. Balu, "Machine Learning in Health Care: A Critical Appraisal of Challenges and Opportunities," *eGEMs Generating Evidence and Methods to Improve Patient Outcomes*, vol. 7, no. 1, pp. 1–4, Jan. 2019.
- [25] Z. C. Lipton, "The Doctor Just Won't Accept That," *Interpretable ML Symposium NeurIPS* 2017, Nov. 2017.
- [26] R. J. Holden and B.-T. Karsh, "The Technology Acceptance Model: Its past and its future in health care," *Journal of Biomedical Informatics*, vol. 43, no. 1, pp. 159–172, Feb. 2010.
- [27] D. M. Berwick, "Disseminating innovations in health care.," *JAMA*, vol. 289, no. 15, pp. 1969– 1975, Apr. 2003.
- [28] Rogers EM. Diffusion of Innovations. 4th ed. New York, NY: Free Press; 1995.
- [29] J. P. Kotter, "Leading Change: Why Transformation Efforts Fail," *Harv Bus Rev*, pp. 59–67, Mar. 1995.
- [30] T. Greenhalgh, J. Wherton, C. Papoutsi, J. Lynch, G. Hughes, C. A'Court, S. Hinder, N. Fahy, R. Procter, and S. Shaw, "Beyond Adoption: A New Framework for Theorizing and Evaluating Nonadoption, Abandonment, and Challenges to the Scale-Up, Spread, and Sustainability of Health and Care

Technologies.," *J Med Internet Res*, vol. 19, no. 11, p. e367, Nov. 2017.

- [31] A. Mateescu and M. C. Elish, "AI in Context: The Labor of Integrating New Technologies," *Data Society*, pp. 1–54, Jan. 2019.
- [32] M. P. Sendak, W. Ratliff, D. Sarro, E. Alderton, J. Futoma, M. Gao, M. Nichols, M. Revoir, F. Yashar, C. Miller, K. Kester, S. Sandhu, K. Corey, N. Brajer, C. Tan, A. Lin, T. Brown, S. Engelbosch, K. Anstrom, M. Elish, K. Heller, R. Donohoe, J. Theiling, E. Poon, S. Balu, A. Bedoya, C. O'Brien. "Sepsis Watch: A Real-World Integration of Deep Learning into Routine Clinical Care," J Med Internet Res Preprints. 26/06/2019:15182 DOI: https://doi.org/10.2196/preprints.15182
- [33] A. L. Lin, M. P. Sendak, A. D. Bedoya, M. E. Clement, J. Futoma, M. Nichols, M. Gao, K. Heller, and C. OBrien, "What Is Sepsis: Investigating the Heterogeneity of Patient Populations Captured by Different Sepsis Definitions," *Am J Respir Crit Care Med*, May 2018.
- [34] D. C. Angus, C. W. Seymour, C. M. Coopersmith, C. S. Deutschman, M. Klompas, M. M. Levy, G. S. Martin, T. M. Osborn, C. Rhee, and R. S. Watson, "A Framework for the Development and Interpretation of Different Sepsis Definitions and Clinical Criteria," *Critical Care Medicine*, vol. 44, no. 3, pp. e113– e121, Mar. 2016.
- [35] C. W. Seymour, J. N. Kennedy, S. Wang, C.-C. H. Chang, C. F. Elliott, Z. Xu, S. Berry, G. Clermont, G. Cooper, H. Gomez, D. T. Huang, J. A. Kellum, Q. Mi, S. M. Opal, V. Talisa, T. van der Poll, S. Visweswaran, Y. Vodovotz, J. C. Weiss, D. M. Yealy, S. Yende, and D. C. Angus, "Derivation, Validation, and Potential Treatment Implications of Novel Clinical Phenotypes for Sepsis," *JAMA*, pp. 1–15, May 2019.
- [36] L. Evans, "A Closer Look at Sepsis-Associated Mortality.," *JAMA Network Open*, vol. 2, no. 2, p. e187565, Feb. 2019.
- [37] C. Rhee, M. R. Filbin, A. F. Massaro, A. L. Bulger, D. McEachern, K. A. Tobin, B. T. Kitch, B. Thurlo-Walsh, A. Kadar, A. Koffman, A. Pande, Y. Hamad, D. K. Warren, T. M. Jones, C. OBrien, D. J. Anderson, R. Wang, and M. Klompas, "Compliance With the National SEP-1 Quality Measure and Association With Sepsis Outcomes," *Critical Care Medicine*, vol. 46, no. 10, pp. 1585–1591, Oct. 2018.
- [38] C. W. Seymour, F. Gesten, H. C. Prescott, M. E. Friedrich, T. J. Iwashyna, G. S. Phillips, S. Lemeshow, T. Osborn, K. M. Terry, and M. M. Levy, "Time to Treatment and Mortality during Mandated Emergency Care for Sepsis," *N Engl J Med*, pp. NEJMoa1703058–10, May 2017.
- [39] M. Afshar, E. Arain, C. Ye, E. Gilbert, M. Xie, J. Lee, M. M. Churpek, R. Durazo-Arvizu, T. Markossian, and C. Joyce, "Patient Outcomes

and Cost-Effectiveness of a Sepsis Care Quality Improvement Program in a Health System.," *Critical Care Medicine*, Jul. 2019.

- [40] N. L. Downing, J. Rolnick, S. F. Poole, E. Hall, A. J. Wessels, P. Heidenreich, and L. Shieh, "Electronic health record-based clinical decision support alert for severe sepsis: a randomised evaluation.," *BMJ Quality & Safety*, pp. bmjqs– 2018–008765–7, Mar. 2019.
- [41] A. D. Bedoya, M. E. Clement, M. Phelan, R. C. Steorts, C. OBrien, and B. A. Goldstein, "Minimal Impact of Implemented Early Warning Score and Best Practice Alert for Patient Deterioration.," *Critical Care Medicine*, vol. 47, no. 1, pp. 49–55, Jan. 2019.
- [42] A. Lin, M. P. Sendak, A. Bedoya, M.
 E. Clement, N. Brajer, J. Futoma, H.
 B. Bosworth, K. A. Heller, C. L. O'Brien.
 "Evaluating sepsis definitions for clinical decision support against a definition for epidemiological disease surveillance," *bioRxiv Preprint 648907*; DOI: https://doi.org/10.1101/6 48907
- [43] G. S. Collins, J. B. Reitsma, D. G. Altman, and K. G. M. Moons, "Transparent Reporting of a multivariable prediction model for Individual Prognosis Or Diagnosis (TRIPOD): The TRIPOD Statement," *Ann Intern Med*, vol. 162, no. 1, pp. 55–11, Jan. 2015.
- [44] J. R. Zech, M. A. Badgeley, M. Liu, A. B. Costa, J. J. Titano, and E. K. Oermann, "Variable generalization performance of a deep learning model to detect pneumonia in chest radiographs: A cross-sectional study," *PLoS Med*, vol. 15, no. 11, pp. e1002683–17, Nov. 2018.
- [45] J. Wiens, J. Guttag, and E. Horvitz, "A study in transfer learning: leveraging data from multiple hospitals to enhance hospital-specific predictions.," *J Am Med Inform Assoc*, vol. 21, no. 4, pp. 699–706, Jul. 2014.
- [46] J. Oh, M. Makar, C. Fusco, R. McCaffrey, K. Rao, E. E. Ryan, L. Washer, L. R. West, V. B. Young, J. Guttag, D. C. Hooper, E. S. Shenoy, and J. Wiens, "A Generalizable, Data-Driven Approach to Predict Daily Risk of Clostridium difficile Infection at Two Large Academic Health Centers," *Infect. Control Hosp. Epidemiol.*, vol. 39, no. 4, pp. 425–433, Mar. 2018.
- [47] J. Futoma, S. Hariharan, and K. Heller, "Learning to Detect Sepsis with a Multitask Gaussian Process RNN Classifier," *International Conference on Machine Learning*, pp. 1–9, Jun. 2017.
- [48] J. Futoma, S. Hariharan, K. Heller, M. P. Sendak, N. Brajer, M. Clement, A. Bedoya, and C. OBrien, "An Improved Multi-Output Gaussian Process RNN with Real-Time Validation for Early Sepsis Detection," *Proceedings of Machine Learning for Healthcare*, Aug. 2017.

- [49] E. Choi, A. Schuetz, W. F. Stewart, and J. Sun, "Using recurrent neural network models for early detection of heart failure onset," *J Am Med Inform Assoc*, vol. 61, no. 4, pp. ocw112–10, Aug. 2016.
- [50] Z. C. Lipton, D. C. Kale, and R. Wetzel, "Modeling missing data in clinical time series with rnns," presented at the Journal of Machine Learning Research, 2016, vol. 56.
- [51] Z. C. Lipton, "The Mythos of Model Interpretability," *ICML Workshop on Human Interpretability*, 2016.
- [52] M. Mitchell, S. Wu, A. Zaldivar, P. Barnes, L. Vasserman, B. Hutchinson, E. Spitzer, I. D. Raji, and T. Gebru, "Model Cards for Model Reporting," presented at the FAT* 19: Conference on Fairness, Accountability, and Transparency, New York, New York, USA, 2019, pp. 220–229.
- [53] B. Nestor, M. B. McDermott, G. Chauhau, T. Naumann, M. C. Hughes, A. Goldenberg, and M. Ghassemi, "Rethinking Clinical Prediction: Why Machine learning Must Consider Year of Care and Feature Aggregation," *Machine Learning for Health MLH Workshop at NeurIPS*, Nov. 2018.
- [54] S. E. Davis, T. A. Lasko, G. Chen, 2017, "Calibration drift in regression and machine learning models for acute kidney injury," *International Data Privacy Law.*
- [55] S. Saria and A. Subbaswamy, "Tutorial: Safe and Reliable Machine Learning," ACM Conference on Fairness, Accountability, and Transparency (FAT* 2019), pp. 1–4, Apr. 2019.
- [56] Burrell, Jenna. 2016. "How the Machine 'Thinks': Understanding Opacity in Machine Learning Algorithms." Big Data & Society 3 (1): 1–13
- [57] S. Passi and S. Barocas, "Problem Formulation and Fairness," presented at the FAT* 19: Conference on Fairness, Accountability, and Transparency, New York, New York, USA, 2019, pp. 39–48.
- [58] G. Neff, A. Tanweer, B. Fiore-Gartland, and L. Osburn, "Critique and Contribute: A Practice-Based Framework for Improving Critical Data Studies and Data Science.," *Big Data*, vol. 5, no. 2, pp. 85–97, Jun. 2017.
- [59] R. Caruana, Y. Lou, J. Gehrke, P. Koch, M. Sturm, and N. Elhadad, "Intelligible Models for HealthCare: Predicting Pneumonia Risk and Hospital 30-day Readmission," presented at the the 21th ACM SIGKDD International Conference, New York, New York, USA, 2015, pp. 1721–1730.
- [60] B. Green and Y. Chen, "Disparate Interactions," presented at the FAT* 19: Conference on Fairness, Accountability, and Transparency, New York, New York, USA, 2019, pp. 90–99.