## Coherent elastic neutrino-nucleus scattering in multi-ton scale dark matter experiments: Classification of vector and scalar interactions new physics signals

D. Aristizabal Sierra,<sup>1,2,\*</sup> Bhaskar Dutta,<sup>3,†</sup> Shu Liao,<sup>3,‡</sup> and Louis E. Strigari<sup>3,§</sup>

<sup>1</sup>Universidad Técnica Federico Santa María - Departamento de Física

Casilla 110-V, Avda. España 1680, Valparaíso, Chile

<sup>2</sup>IFPA, Dep. AGO, Université de Liège, Bat B5, Sart Tilman B-4000 Liège 1, Belgium

<sup>3</sup>Department of Physics and Astronomy, Mitchell Institute for Fundamental Physics and Astronomy,

Texas A&M University, College Station, TX 77843, USA

We classify new physics signals in coherent elastic neutrino-nucleus scattering (CEvNS) processes induced by <sup>8</sup>B solar neutrinos in multi-ton xenon dark matter (DM) detectors. Our analysis focuses on vector and scalar interactions in the effective and light mediator limits after considering the constraints emerging from the recent COHERENT data and neutrino masses. In both cases we identify a region where measurements of the event spectrum alone suffice to establish whether the new physics signal is related with vector or scalar couplings. We identify as well a region where measurements of the recoil spectrum are required so to establish the nature of the new interaction, and categorize the spectral features that enable distinguishing the vector from the scalar case. We demonstrate that measurements of the isospin nature of the new interaction and thereby removal of isospin related degeneracies are possible by combining independent measurements from two different detectors. We also comment on the status of searches for vector and scalar interactions for on-going multi-ton year xenon experiments.

#### I. INTRODUCTION

Next-generation direct detection dark matter (DM) experiments will be challenged by irreducible solar neutrino backgrounds and eventually, as exposure increases, by atmospheric neutrino fluxes as well [1]. With fairly large portions of the WIMP parameter space already explored, further exploration of DM direct detection signals in the near future call for multiton size detectors. Experiments such as XENONnT, LZ and DARWIN [2-4] soon after their operation will start observing neutrino-induced nuclear recoils, thus making the identification of an actual signal a difficult task. For that reason, experimental techniques that enable identifying background signal events from WIMP-induced recoils have been recently discussed. They include identification of WIMP signals by their direction dependencies [5, 6], time dependencies induced by WIMP and solar neutrino annual modulation [7] and multiple target detectors [8].

Although neutrino backgrounds certainly pose a problem for DM searches, they offer as well various physics opportunities, as they can be used as a tool for detailed studies of: (i) The coherent elastic neutrino-nucleus scattering (CEvNS) process, (ii) solar and low-energy atmospheric neutrino fluxes, (iii) solar and supernova physics. Various analyses touching different aspects of these subjects have been already considered in the literature. Measurements of the CEvNS process in DM detectors will provide complementary information to that arising from dedicated CEvNS experiments such as CO-HERENT [9, 10], CONNIE [11], CONUS [12] and v-cleus [13]. That information can be used to test the presence of new physics in the form of e.g. neutrino non-standard interactions (NSI) [14–16], vector or scalar light mediators [17] or neutrino generalized interactions (NGI) [18]. The observation of the CEvNS process will allow a better understanding of solar and atmospheric neutrino fluxes, the latter poorly understood with uncertainties of up to order 50%. Precise measurements of low-energy solar neutrino fluxes will in turn improve upon our understanding of solar physics [19], while a ton-size detector such as XENONnT will be sensitive to a supernova burst up to  $\sim 35$  kpc from earth, thus providing valuable information on supernova properties [20].

The CEvNS and/or the electron-neutrino elastic cross sections are affected by the presence of new physics in different ways. Since neutrino-quark NSI are a parametrization of a four-fermion neutral current process, their effect is just a global rescaling (upwards or downwards) of the SM differential cross section [14, 15, 21]. Light mediators interactions (vector or scalar) change that behavior by introducing an extra momentum transfer dependence, which induces additional spectral features [21–25]. Neutrino electromagnetic couplings can potentially introduce spectral features as well [26–29]. Of particular interest are neutrino magnetic dipole moments which if sufficiently large lead to enhancements of the cross section at low recoil energies. NGI either in the light or effective limits have also different implications and depending on their nature lead to distinctive experimental signatures [18, 21, 25, 30–33]. Given the number of new physics scenarios and possible signatures that one could test through measurements of the CEvNS process, it is desirable to systematically identify signatures that if observed could point towards the new physics responsible for a signal.

In this paper we consider such identification in the case of vector and scalar interactions in the light and effective regimes. For that aim we consider a xenon-based detector and CEvNS induced by <sup>8</sup>B solar neutrinos. We start by writing the interactions we are interested in Sec. II and review the limits to which they are subject to in Sec. II B. In Sec. II B 2

<sup>\*</sup> daristizabal@ulg.ac.be

<sup>&</sup>lt;sup>†</sup> dutta@physics.tamu.edu

<sup>&</sup>lt;sup>‡</sup> ikaros@physics.tamu.edu

<sup>§</sup> strigari@physics.tamu.edu

we derive as well limits from neutrino masses that apply on scalar interactions (regardless of the size of the scalar mediator mass), and that arise through quark condensation contributing to either the Dirac or Majorana mass operators. Taking into account these limits, in particular those arising from COHERENT measurements, we then study the behavior of the signals according to their parameter space dependence in Sec. III. We first identify cases in which vector and scalar interactions can be distinguished by measurements of the event spectrum alone. We then identify cases in which combined measurements of the event and recoil spectrum are required. We evaluate as well the capability of multi-ton scale DM detectors to determine the isospin nature of the new physics signal (using silicon, argon and germanium in addition to xenon) in Sec. IV. We pay special attention to the case of degeneracies in xenon and determine the most suited nuclide for parameter degeneracy breaking in Sec. IV A. Finally in Sec. VI we present our conclusions.

#### II. VECTOR AND SCALAR NEUTRINO GENERALIZED INTERACTIONS

Vector and scalar NGI scenarios are dictated by the following interactions [25]

$$\mathcal{L}^{V} = \overline{\nu}\gamma_{\mu}(f_{V} + if_{A}\gamma_{5})\nu V^{\mu} + \sum_{q=u,d} h_{V}^{q}\overline{q}\gamma_{\mu}qV^{\mu}$$
(1)

and

$$\mathcal{L}_{\text{LNC}}^{S} = \overline{\mathbf{v}}(f_{S} + if_{P}\gamma_{5})\mathbf{v}S + \sum_{q=u,d} h_{S}^{q}\overline{q}qS ,$$
  
$$\mathcal{L}_{\text{LNV}}^{S} = \overline{\mathbf{v}^{c}}(f_{S} + if_{P}\gamma_{5})\mathbf{v}S + \sum_{q=u,d} h_{S}^{q}\overline{q}qS , \qquad (2)$$

where in the scalar case lepton number conserving (LNC) couplings require the presence of right handed neutrinos. Note that the couplings can involve CP violating phases that we do not consider (see Ref. [25] for an analysis including CP violation). The quark sector can involve as well axial and pseudoscalar currents. These couplings lead to nuclear spin-dependent processes which are suppressed compared with those induced by vector and scalar quark currents. The CEvNS cross sections induced by the interactions in (1) and (2) are given by

$$\frac{d\mathbf{\sigma}_V}{dE_r} = \frac{G_F^2}{2\pi} m_N |\boldsymbol{\xi}_V|^2 \left(2 - \frac{E_r m_N}{E_v^2}\right) F^2(q^2) , \qquad (3)$$

$$\frac{d\sigma_S}{dE_r} = \frac{G_F^2}{2\pi} m_N |\xi_S|^2 \frac{E_r m_N}{2E_v^2} F^2(q^2) , \qquad (4)$$

where  $E_r$  refers to nuclear recoil energy  $(E_r^{\text{max}} \simeq 2E_v^2/m_N)$ , with  $E_v$  the ingoing neutrino energy). Note that here we have assumed the same nuclear form factor for protons and neutrons. Such a choice is accurate provided one assumes the root-mean-square (rms) radii of the neutron and proton distributions are equal. Possible deviations from this assumption allowed by uncertainties on the rms radius of the neutron distribution—require the proton and neutron contributions to be weighted by their own from factors [34]. For our analysis we use the Helm form factor [35]. For the rms radii of the proton distributions of xenon, silicon and germanium we use the average  $\langle r_k \rangle = \sum_k X_k r_k$ , where  $r_k$  refers to the rms radius of the *k*-th isotope [36]<sup>1</sup>. The new physics couplings are encoded in  $\xi_V$  and  $\xi_S$  which read

$$\xi_{V} = g_{V} + \frac{C_{V}^{N} F_{V}}{\sqrt{2} G_{F} (2m_{N} E_{r} + m_{V}^{2})} ,$$
  
$$\xi_{S} = \frac{C_{S}^{N} F_{S}}{G_{F} (2m_{N} E_{r} + m_{S}^{2})} ,$$
 (5)

with  $F_V = f_V - if_A$ ,  $F_S = f_S - if_P$ . The neutrino-nucleus vector couplings  $C_V^N$  and  $g_V$  (SM contribution) as well as the neutrino-nucleus scalar parameter are obtained by going from the quark to the nucleus operators. They are written as [18]

$$C_V^N = Z(2h_V^u + h_V^d) + (A - Z)(h_V^u + 2h_V^d) , \qquad (6)$$

$$g_V = Z(2g_V^u + g_V^d) + (A - Z)(g_V^u + 2g_V^d) , \qquad (7)$$

$$C_{S}^{N} = Z \sum_{q=u,d} h_{S}^{q} \frac{m_{p}}{m_{q}} f_{T_{q}}^{p} + (A - Z) \sum_{q=u,d} h_{S}^{q} \frac{m_{n}}{m_{q}} f_{T_{q}}^{n} .$$
(8)

Here  $g_V^u = 1/2 - 4/3 \sin^2 \theta_W$ ,  $g_V^d = -1/2 + 2/3 \sin^2 \theta_W$  and  $\sin^2 \theta_W = 0.231$  [37]. In (8) contributions from the strange and heavy quarks have been neglected. Values for the hadronic form factors  $f_{T_q}^{p,n}$  are derived in chiral perturbation theory from measurements of the  $\pi$ -nucleon sigma term [38–40]. Updated values are given by [39]

$$f_{T_u}^p = (20.8 \pm 1.5) \times 10^{-3} , f_{T_d}^p = (41.1 \pm 2.8) \times 10^{-3} ,$$
  
$$f_{T_u}^n = (18.9 \pm 1.4) \times 10^{-3} , f_{T_d}^n = (45.1 \pm 2.7) \times 10^{-3} .$$
(9)

Note that the new physics couplings in (5) reduce to effective couplings for  $m_X^2 \gg 4E_v^2$  (X = V, S), which for  $E_v \leq$ 100 MeV—as required by coherence of the neutrino-nucleus elastic scattering process—means that for  $m_X \gtrsim 10^3$  MeV CEvNS induced by the interactions in (1) and (2) is well described by the four-point contact interactions studied in Refs. [18, 21, 32] (effective NGI) with

$$\xi_V^{\text{BSM}} \to \frac{C_V^N F_V}{\sqrt{2}G_F m_V^2} , \qquad \xi_S \to \frac{C_S^N F_S}{G_F m_S^2} . \tag{10}$$

More precise numbers are given in the Sec. II B 2.

#### A. Recoil spectrum and event rate

We will consider silicon, argon, germanium and xenon detectors. For silicon, germanium and xenon the event rate

<sup>&</sup>lt;sup>1</sup> Choosing a different value will not sizably affect our results. For <sup>8</sup>B neutrino energies, the form factor approaches 1.

	Silicon		Argon		Germanium				Xenon					
Nuc	<sup>28</sup> Si	$9.22\cdot 10^{-1}$	<sup>36</sup> Ar	$3.37\cdot 10^{-3}$	<sup>70</sup> Ge	$2.04\cdot 10^{-1}$	<sup>72</sup> Ge	$2.73 \cdot 10^{-1}$	<sup>124</sup> Xe	$9.50\cdot 10^{-4}$	<sup>126</sup> Xe	$8.90\cdot 10^{-4}$	<sup>128</sup> Xe	$1.91\cdot 10^{-2}$
	<sup>29</sup> Si	$4.68\cdot 10^{-2}$	<sup>38</sup> Ar	$6.32\cdot 10^{-4}$	<sup>73</sup> Ge	$7.76 \cdot 10^{-2}$	<sup>74</sup> Ge	$3.67\cdot 10^{-1}$	<sup>129</sup> Xe	$2.64 \cdot 10^{-1}$	<sup>130</sup> Xe	$4.07\cdot 10^{-2}$	<sup>131</sup> Xe	$2.12\cdot 10^{-1}$
	<sup>30</sup> Si	$3.09\cdot 10^{-2}$	<sup>40</sup> Ar	$9.96\cdot10^{-1}$	<sup>76</sup> Ge	$7.83\cdot 10^{-2}$		—	<sup>132</sup> Xe	$2.69\cdot 10^{-1}$	<sup>134</sup> Xe	$1.04 \cdot 10^{-1}$	<sup>136</sup> Xe	$8.86\cdot10^{-2}$
$m_N [\text{GeV/c}^2]$	26.16		37.21		67.66				122.29					
$A_N$		28.10 39.98			72.70				131.39					

TABLE I. Silicon, argon, germanium and xenon stable isotopes along with their relative abundances. Nuclear mass and mass numbers are calculated by averaging over the relative abundance of each isotope.

spectrum comprises contributions from all their stable isotopes (see Tab. I). For argon only the effects of <sup>40</sup>Ar are relevant, given that its relative abundance amounts to 99.6%. In our analysis rather than using the contributions from all isotopes we assume a single contribution by fixing the nuclear mass and mass number according to  $\langle m_N \rangle = \sum_i X_i m_i$  and  $\langle A \rangle = \sum_i X_i A_i$ . Here  $m_i$  refers to the mass of the *i*-th isotope in GeV/c<sup>2</sup>,  $A_i$  to its mass number and  $X_i$  to its relative abundance.

The recoil spectrum can then be written as

$$\frac{dR}{dE_r} = \frac{N_A}{\langle A \rangle} \int_{E_\nu^{min}}^{E_\nu^{max}} \Phi(E_\nu) \frac{d\sigma}{dE_r} dE_\nu , \qquad (11)$$

where  $N_A = 6.022 \times 10^{23} \text{ kg}^{-1}$  and  $\Phi(E_v)$  the neutrino flux. The lower integration limit is given by  $E_v^{\min} = \sqrt{\langle m_N \rangle E_r/2}$ , while the upper limit by the kinematic endpoint of the corresponding neutrino spectrum. The total number of events follows from integration of the recoil spectrum

$$N_{\text{events}} = \int_{E_r^{\min}}^{E_r^{\max}} \frac{dR}{dE_r} \mathcal{A}(E_r) dE_r , \qquad (12)$$

where  $\mathcal{A}(E_r)$  refers to the experimental acceptance. For a binned analysis limits of integration are determined by bin width according to  $E_r \pm \Delta E_r$ .

#### B. Constraints on vector and scalar couplings

In this section we first discuss laboratory limits and then constraints from COHERENT. We then discuss bounds for light mediator scenarios arising from astrophysical and cosmological observations, most of them subject to fairly large uncertainties. Particularly useful for our analysis are the bounds arising from COHERENT.

#### 1. Laboratory limits

Laboratory limits include bounds from fixed target and beam dump experiments, rare charged lepton decays, accelerator and neutrino data. They have been recently analyzed in Ref. [41]. Here we briefly summarize them and discuss why for interactions (1) and (2) they can easily be evaded. Apart from accelerator searches, these limits apply only in the case of light mediators due kinematic constraints. Light vector or scalar bosons, if light enough, can be produced in the collision of protons with fixed targets. Production of *V* can proceed via Bremsstrahlung or via pion production and subsequent decay,  $\pi^0 \rightarrow \gamma + V$ , while production of *S* only through Bremsstrahlung. Limits derived from these types of experiments rely on charged lepton decay modes, which the interactions in (1) and (2) generate only at the one-loop order. These limits therefore can be safely ignored.

Limits from rare charged lepton decays proceed from muon and tau decays modes comprising V or S in the final state, such as  $\mu^+ \to e^+ \nu_e \bar{\nu}_{\mu} + X$  (X = S,V). As in the case of fixed target and beam dump experiments, limits derived from these type of processes require the new state to decay to charged leptons and so in our case these bounds can be readily evaded. LHC limits arise from Drell-Yan production, Higgs and D meson decays (ATLAS, CMS and LHCb [42]). At  $e^+e^-$  colliders (KLOE, BaBar and Belle-II [43–45]) through radiative return and heavy meson decays. Relevant to our case is only Drell-Yan production which applies for vector or scalar masses above 12 GeV. Detection is done by looking for oppositecharge lepton pairs [42, 46], and so again these bounds we can safely ignore. Same arguments apply for bounds derived from neutrino data, which include neutrino trident production [47-49], Borexino [50] and Texono [51, 52], and which require couplings of the vector or scalar to charged leptons. In summary, in some cases the interactions in Eqs. (1) and (2) allow the production of the vector or scalar bosons. However since detection relies on charged lepton decay modes, laboratory constraints in our case are loop suppressed.

For heavy states, bounds from muon and tau lepton flavorviolating decay modes ( $\mu - e$  conversion in nuclei,  $\mu \rightarrow e\gamma$  and  $\tau \rightarrow \rho \ell$ ,  $\ell = e, \mu$ ), contact interactions and violation of universality could severely constraint the available parameter space [32, 53]. This however requires couplings to charged leptons and so these bounds in our case can be evaded too.

#### 2. Limits from neutrino scattering: CEvNS

In general neutrino scattering data can be used to search for new physics or otherwise to set limits on new interactions. Sensitivities depend—of course—on the quality of the available data as well as on the uncertainties that the neutrino- $\mathcal{N}$ cross section involves ( $\mathcal{N}$  stands for nucleus or nucleon, depending on the incoming neutrino energy). The CEvNS energy domain is determined by the coherence condition  $q \leq$ 

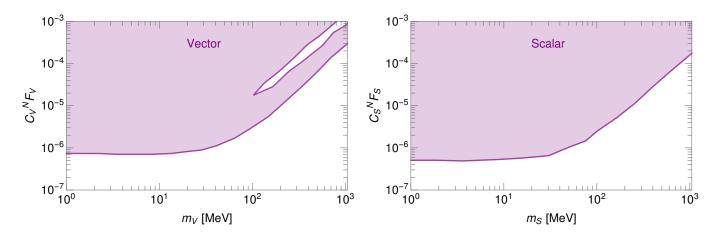


FIG. 1. Left graph: 90% CL limits on vector couplings for light vector mediator scenarios from COHERENT data assuming an energy flat quenching factor [9], using spectral and time information and derived through a likelihood analysis. **Right graph**: Same as left graph but for scalars.

 $R_N^{-1}$ , and depending on the target material it is roughly below 100 MeV. The quality of the COHERENT data combined with a cross section with relatively small nuclear uncertainties <sup>2</sup>, makes CEvNS a rather powerful tool.

Depending on the energy window and on the neutrino energy and mediator mass relative size, other neutrino scattering processes can play a rather important role for  $E_v \ge 0.1$  GeV. For  $E_v \simeq 0.1 - 20$  GeV a number of scattering processes are relevant. They include neutrino quasi-elastic scattering, neutral current elastic scattering, resonant single pion production and coherent pion production. Recent measurements of these processes involve data from MiniBooNE [54–56], NOMAD [57] and MINERvA [58], among others. Constraints on new physics from these processes however are nonexistent. The reason could be related with the fact that these cross sections are subject to relatively large nuclear effects uncertainties.

For  $E_v \simeq 20 - 500$  GeV, the domain of deep inelastic scattering (DIS), the neutrino interacts with a quark in the nucleon. Data comes from CHARM-II [47] and NuTeV [49] and the cross section is subject to relatively small uncertainties, compared to the previous processes. Bounds for vector interactions (NSI) in the limit  $m_V^2 \gg 2E_V m_N xy$  (x refers to the Bjorken variable, y to the inelasticity parameter and  $m_N$  to the nucleon mass), have been derived in [59]. DIS limits are nonexistent for scalar interactions nor for vector interactions in the mass range  $m_V^2 \simeq 2E_V m_N xy$ .

Focusing then on CEvNS, constraints on scalar and vector interactions in the light and effective regimes have been derived in a series of papers using COHERENT data [18, 23, 24, 26]. Recently using the Chicago-3 quenching factor [60] Refs. [27, 61] updated those limits. We, however, recalculated them keeping the original quenching factor, but follow an analyses which includes not only spectral information but temporal information as well [62, 63]. And rather than adopting a chi-square test implement a likelihood statistical analysis (see below). The results are displayed in Fig. 1, which show the 90% CL limits in the  $C_X^N F_X - m_X$  plane. In there one can see that at  $m_X \gtrsim 30$  MeV the effective limit starts kicking in and at  $m_X \simeq 10^3$  MeV CEvNS is already dominated by it.

To derive these results we have used the spectral neutrino functions

$$\mathcal{F}_{\nu_{\mu}}(E_{\nu}) = \frac{2m_{\pi}}{m_{\pi}^2 - m_{\mu}^2} \delta\left(1 - \frac{2E_{\nu}}{m_{\pi}^2 - m_{\mu}^2}\right) ,$$
  
$$\mathcal{F}_{\nu_{e}}(E_{\nu}) = \frac{192}{m_{\mu}} \left(\frac{E_{\nu}}{m_{\nu}}\right)^2 \left(\frac{1}{2} - \frac{E_{\nu}}{m_{\mu}}\right) ,$$
  
$$\mathcal{F}_{\bar{\nu}_{\mu}}(E_{\nu}) = \frac{64}{m_{\mu}} \left(\frac{E_{\nu}}{m_{\nu}}\right)^2 \left(\frac{3}{4} - \frac{E_{\nu}}{m_{\mu}}\right) ,$$
 (13)

which are then normalized to  $\mathcal{N} = rn_{\text{POT}}/(4\pi L^2)$ , with r = 0.08,  $n_{\text{POT}} = 1.76 \times 10^{23}$  and L = 19.3 m. Recoil energy binning is determined by number of photoelectrons  $n_{\text{PE}}$  which are related with  $E_r$  through  $n_{\text{PE}} = 1.17(E_r/\text{keV})$  [9, 10]. For the data analysis we define our likelihood function as:

$$\mathcal{L}(\vec{\theta}|t, E_r) = \mathfrak{N} \prod_{(t, E_r)} \int d\alpha \sum_{N_{\text{bg}}} P(N_{\text{obs}}, \lambda) P(N_{\text{obs,bg}}, N_{\text{bg}}) \\ \times G(\alpha, \sigma_{\alpha}^2) , \qquad (14)$$

where  $P(n,\mathbf{v}) = \mathbf{v}^n e^{-\mathbf{v}}/n!$  refers to a Poisson distribution function, while  $G(x,\sigma^2) = e^{-x^2/2\sigma^2}/\sqrt{2\pi\sigma^2}$  to a Gaussian distribution function with zero mean. The new physics parameters are encoded in the parameter space vector  $\vec{\theta}$ ,  $\mathfrak{N}$  is a normalization factor that assures unit normalization of the likelihood function when integrated over  $\vec{\theta}$ ,  $\lambda(t, E_r) = (1 + \alpha)N(t, E_r, \vec{\theta}) + N_{bg}(t, E_r)$ , is the expected/observed number of events with uncertainty parameter  $\alpha$  accounting for the systematic uncertainties from flux, nuclear form factor, quenching factor and signal acceptance. From our notation in (14)

<sup>&</sup>lt;sup>2</sup> Mainly dominated by the lack of experimental information on the rootmean-square radius of the neutron distribution [34].

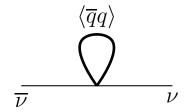


FIG. 2. Contribution to neutrino masses from quark condensates induced by scalar interactions. The contribution can be of Dirac or Majorana type depending on whether the scalar coupling is or not lepton number violating. The loop refers to quark condensates. It is just a diagrammatic representation and so no loop suppression factor is involved.

it is clear that we assume this parameter follows a Gaussian distribution with zero mean and standard deviation  $\sigma_{\alpha} = 0.28$  [9].  $N(t, E_r, \vec{\theta})$  is the number of neutrino-induced recoil events predicted by theory and derived from (12) using Eqs. (3) and (4).  $N_{\text{bg}}(t, E_r)$  is the true background count (not observed by definition), while  $N_{\text{obs,bg}}(t, E_r)$  is the observed background reported by the COHERENT experiment. We therefore integrate over  $N_{\text{bg}}(t, E_r)$  assuming a flat prior distribution. We consider both energy and timing spectra by binning the data with 2 photoelectrons in recoil energy space and  $0.5 \,\mu s$  in time space. Further details of this analysis can be found for the vector case in Ref. [62].

Maximal enhancement of vector and scalar interactions happen for  $m_X = 1$  MeV. For that value the exclusion plots in Figs. 1 fix the nuclear and neutrino couplings to  $C_V^N F_V|_{\text{Exp}} \le 7.4 \times 10^{-7}$  and  $C_S^N F_S|_{\text{Exp}} \le 5.1 \times 10^{-7}$ . The value of the nuclear coupling depends on the nuclear target. For <sup>133</sup>Cs, for which the fit has been done, one has

$$C_V^N F_V = \left(211h_V^d + 188h_V^u\right) F_V,$$
  

$$C_S^N F_S = \left(1154.54h_S^d + 1117.53h_S^u\right) F_S.$$
 (15)

Assuming  $h_X^q = h_X$ , i.e. assuming isospin conserving (violating) vector (scalar) interactions, bounds on the fundamental couplings read  $h_V \times F_V \leq 2.0 \times 10^{-9}$  and  $h_S \times F_S \leq 2.2 \times 10^{-10}$ . Larger values are possible if a certain degree of fine tuning is at work, but we will not consider such possibility. With these numbers it becomes clear that the lighter (heavier) the isotope the less (more) prominent the effects, with the suppression (enhancement) given by  $A/A_{CS}$ .

We calculate the limits in the effective couplings at 90% CL using COHERENT data with both temporal and energy spectrum:

$$\widetilde{\xi}_V = [1.06, 13.01] \oplus [64.81, 74.77] ,$$
  
 $\widetilde{\xi}_S = [-16.08, 16.08] .$  (16)

Notice that the 90%CL for effective couplings does not contains SM ( $\tilde{\xi}_V = 0$ ), this is because including temporal information of the COHERENT data gives signal of non-standard interaction at about  $2\sigma$  level as discovered in Ref. [62].

#### 3. Limits on scalar interactions from neutrino masses

Scalar interactions are subject as well to constraints from neutrino masses. Below  $\Lambda_{QCD} \simeq 200 \text{ MeV}$  quark condensates  $\langle \bar{q}q \rangle$  induce a contribution to neutrino masses as depicted in Fig. 2. Since the neutrino mass operator is calculated at  $m_v = \Sigma(p^2 = 0)$ , the contribution is relevant regardless of the scalar mass. The overall mass scale of the neutrino mass matrix is determined by  $G_F \langle \bar{q}q \rangle$ , whereas the lepton flavor structure by the couplings  $F_S$ . The quark condensate can be evaluated in the Nambu-Jona-Lasinio model which gives  $\langle \bar{q}q \rangle = (8\pi/\sqrt{3})f_{\pi}$  [64], with the value of the pion decay constant given by  $f_{\pi} = 89.8 \text{ MeV}$  as measured from the charged pion decay lifetime [65]. The neutrino mass contribution from the diagram in Fig. 2 can thus be written as

$$m_{\rm v} = \frac{8\pi}{\sqrt{3}} G_F f_{\pi} F_S \sum_q h_S^q \simeq 122.5 \,{\rm eV} \, F_S \sum_q h_S^q \,. \tag{17}$$

At the 95% CL cosmological limits on neutrino masses vary from  $\sum m_v < 0.6 \text{ eV}$  to  $\sum m_v < 0.12 \text{ eV}$  depending on the data sets used. The most stringent bound is obtained by including baryon acoustic oscillation data [66]. This limit combined with (17) implies

$$F_S \times \sum_q h_S^q < 9.79 \times 10^{-4}$$
 (neutrino mass limit). (18)

It can be satisfied with large  $h_S^q$  and suppressed  $F_S$  or vice versa. Large values for  $F_S$  and  $h_S^q$  are possible too, but a delicate cancellation between  $h_S^u$  and  $h_S^d$  is required. As discussed in the previous section, for  $m_S \leq 10^3$  MeV COHERENT constraints are more competitive. Indeed given the values that the couplings can have in that mass window, scalar interactions through quark condensates cannot sizably contribute to  $\sum m_v$ . Thus, if a signal of this type of interactions is observed and one can establish  $m_S \leq 10^3$  MeV, one can be sure that neutrino mass generation should proceed through a different mechanism.

For  $m_S \gtrsim 10^3$  MeV one is already in the effective limit where scalar interactions are controlled by the scalar parameter in (10). In terms of the quark couplings this parameter is maximized in the limit  $h_S^u \rightarrow h_S^d \rightarrow h_S$  for which, using the central values of the hadron form factors in (9),  $C_S^N$  can be written as

$$C_S^N = h_S \left[ 16.54(A - Z) - 16.58Z \right] \,. \tag{19}$$

Thus, combined with the neutrino mass limit the strength of the scalar interaction compared with the SM contribution is bounded as follows

$$\begin{aligned} \operatorname{Xe} : \xi_{S} \lesssim \left(\frac{302.2}{m_{S}/\text{GeV}}\right)^{2} , \quad \operatorname{Ge} : \xi_{S} \lesssim \left(\frac{224.8}{m_{S}/\text{GeV}}\right)^{2} , \\ \operatorname{Ar} : \xi_{S} \lesssim \left(\frac{166.6}{m_{S}/\text{GeV}}\right)^{2} , \quad \operatorname{Si} : \xi_{S} \lesssim \left(\frac{139.8}{m_{S}/\text{GeV}}\right)^{2} . \end{aligned}$$

As expected from (19) the limit is isotope dependent, but the differences between heavy (xenon), intermediate (germanium) and light (silicon and argon) nuclides is at most a factor ~ 2. The result in (20) demonstrates that only for  $m_S \gtrsim 300 \text{ GeV}$  neutrino mass limits lead to suppressed scalar couplings. Indeed, they show that if one takes into account only that constraint the scalar interaction can be way larger than the SM contribution when  $m_S \lesssim 300 \text{ GeV}$ .

#### 4. Astrophysical limits

Scalar interactions are subject to further constraints that apply on either quark or neutrino couplings or both simultaneously. They were recently discussed in Ref. [23] and below we summarize them. These limits can be sorted in three different groups depending on how they affect neutrino properties within the supernova (SN) inner core. Since neutrinos are trapped in the SN core they can only escape by diffusion, with the diffusion time determined by  $t_{\rm diff} \simeq R_{\rm SN}^2 / \lambda$  ( $R_{\rm SN}$  is the SN core radius and  $\lambda$  the neutrino mean free path). Regardless of whether the interaction is or not lepton number violating its presence can reduce  $t_{\text{diff}}$  by increasing  $\lambda$ . Assuring that neutrino trapping is not strongly disrupted, i.e. that  $t_{diff}$ does not decreases below  $\sim 10$  secs, translates into an upper bound on scalar couplings that depends on the scalar mass,  $C_S^N F_S \lesssim 1.2 \times 10^{-7}$  for  $m_S = 1$  MeV and about an order of magnitude larger for  $m_S = 100$  MeV.

In the LNC case, more stringent bounds follow from SN cooling and sterile neutrino trapping, with the strongest bound arising from the former. Since sterile neutrinos are not subject to electroweak interactions, once they are produced they can escape the SN core, thus leading to fast energy loss if the active-sterile neutrino rate conversion is high enough. In the LNV case, instead, the new interaction can modify the electron neutrino chemical potential for sufficiently large couplings, thus affecting the SN equation of state; something that can be understood fully in terms of the electron neutrino chemical potential. In the absence of new interactions an electron neutrino asymmetry is present ( $\mu_{v_e} \neq 0$ , with  $\mu_{v_e}$ the electron neutrino chemical potential). If the LNV interaction attains thermal equilibrium it will enforce  $4\mu_{V_e} = \mu_S$ , which implies  $n_{v_e} = n_{\bar{v}_e}$  given that  $\mu_S = 0^{-3}$ . In other words, if the new couplings are large enough the interaction will tend

to equilibrate  $n_{V_e}$  and  $n_{\bar{v}_e}$ , affecting the SN equation of state. The limits derived from these arguments depend on the scalar mass. For  $m_S = 1$  MeV in the LNC case the most stringent limit reads  $C_S^N F_S \lesssim 3.3 \times 10^{-9}$ , while for LNV interactions  $C_S^N F_S \lesssim 2.6 \times 10^{-10}$ .

Light vectors are subject to limits from stellar cooling and SN arguments as well. Since the temperature of the helium core in horizontal branch stars is of order  $10^8 \text{ K} \simeq 10^{-2} \text{ MeV}$ , vector bosons with masses up to 0.1 MeV can be produced through <sup>4</sup>He Compton scattering processes (this value possible from the energy tail of the distribution). Avoiding energy loss through these processes implies  $h_V^{p,n} \leq 4 \times 10^{-11}$  [67, 68]. Constraints from disruption of the neutrino diffusion time in SN apply as well [69].

There is however few caveats on these bounds that one should bear in mind. First of all, uncertainties on corecollapse SN are still large. Limits derived from SN arguments therefore should be understood as order of magnitude estimations [70]. For vectors, stellar cooling arguments ignore plasma mixing effects, considering them results in different bounds [71]. And finally, these limits can be avoided if the new states couple to scalars that condensate inside the star or the SN core. In that case the mass of the new states is proportional to the medium mass density, and so their production is no longer possible [72, 73]. In our analysis therefore we will not consider them.

#### III. VECTOR AND SCALAR SIGNALS

In this section we discuss features of both, number of events and recoil spectrum that can be used to differentiate vector from scalar interactions signals. The discussion is split in light and effective interactions. For the former we go into the "deep" light regime, which from Figs. 1 it can be seen corresponds to  $m_X \leq 10$  MeV. For the latter, instead, we assume  $m_X \gtrsim 10^3$  MeV. As for the bounds, in the light mediator case we use limits from Figs. 1 while in the effective case we rather use bounds in (16). In both cases we use the <sup>8</sup>B solar neutrino flux and xenon as target material. This choice is well motivated by xenon-based experiments such as XENONnT, LZ and DARWIN which will be subject to <sup>8</sup>B neutrino backgrounds [2–4]. In order to be the less experiment dependent, we assume a ton-year exposure and 100% efficiency. For a given parameter choice results are expressed in terms of

$$R \equiv \frac{N_{\rm SM+X}}{N_{\rm SM}} , \qquad (21)$$

where  $N_{\text{SM}}$  refers to the number of events as expected in the SM and depending on the case X = V, S.

#### A. Light mediators

For the light vector mediator case  $C_V^N F_V \le 7.4 \times 10^{-7}$ , while for scalar  $C_S^N F_S \le 5.1 \times 10^{-7}$ . Assuming universal quark couplings these bounds can be translated into bounds

<sup>&</sup>lt;sup>3</sup> The generation of an asymmetry in *S* (a chemical potential) requires  $S \neq S^*$ , departure from thermal equilibrium and a CP-violating interaction.

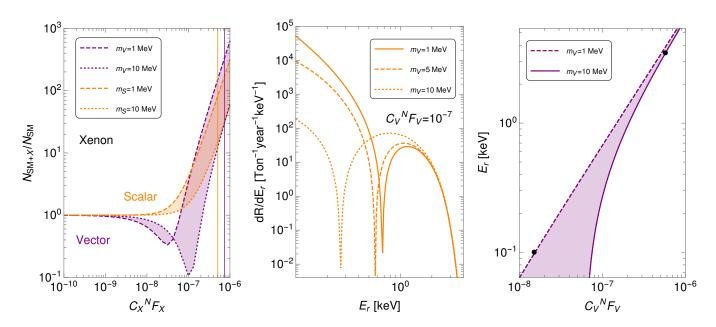


FIG. 3. Left graph: Number of expected events normalized to the SM expectation for light vector (purple) and scalar (orange) mediators in a xenon detector assuming a one ton-year exposure and 100% detector efficiency. The result was obtained assuming a  $10^{-1}$  keV energy recoil threshold, X = V, S. The vertical orange and purple lines indicate COHERENT upper limits for scalar and vector couplings, respectively. Middle graph: Recoil spectrum for different light vector mediator masses as a function of recoil energy. This result demonstrates the presence of dips in the vector spectrum, in contrast to the scalar case. **Right graph**: Energy recoil region where dips are found in the light vector mediator case. The black dots located at  $(C_V^N F_V, E_r) = (1.5 \times 10^{-8}, 10^{-1} \text{ keV})$  and  $(C_V^N F_V, E_r) = (5.8 \times 10^{-7}, 3.5)$  keV fix the boundaries where dips, though present, are no longer observable in the recoil spectrum. See text (Sec. III A) for further details.

in xenon just by scaling by  $A_{\rm Xe}/A_{\rm Cs} \simeq 0.99$ . For the calculation of the recoil spectrum we vary  $E_r$  from  $10^{-1}$  keV up to the recoil energy allowed by the neutrino energy tail of the <sup>8</sup>B neutrino spectrum,  $E_{\rm V} = 16.56$  MeV [74]. For the calculation of the event spectrum  $N_{\rm events}$  we use a  $10^{-1}$  keV threshold and integrate up to  $E_r = 97$  keV. With that choice we get  $N_{\rm events}^{\rm SM} = 760.25$ .

The expected number of events (normalized to the SM expectation) as a function of  $C_X F_X$  is shown in the left graph in Fig. 3. In there one can see that for small coupling,  $C_X^N F_X \lesssim 10^{-9}$ , the new interactions do not generate any sizable deviation above or below the SM expectation. Right after that value vector interactions start depleting the SM contribution, while effects of the scalar (which can only produce enhancements of the signal) start being visible only above  $10^{-8}$ . From that point on up to about an order of magnitude  $(7 \times 10^{-8})$  vector and scalar interactions behave rather differently, producing event rate spectra which have no overlapping at all. Thus in that coupling range, no matter the mediator mass as far as it is light, measurements can differentiate between them both. From that value and up to the value allowed by COHERENT constraints (vertical orange and purple lines for scalar and vector, respectively), three regions can be distinguished: Region I where  $R = N_{\text{SM}+X}/N_{\text{SM}} \gtrsim 84$ , region II with  $R \subseteq (1, 84]$  and region III where R < 1. Regions I and III are covered only by vector interactions, therefore a signal featuring such values will favor a light vector mediator over the scalar. Region II is problematic in the sense that in there using only measurements of R one cannot tell the nature of the new contribution. There is however an interesting way through which measurements of R combined with measurements of the recoil spectrum can provide a conclusive answer in almost all parameter space. Let us discuss this in more detail.

In contrast to scalar interactions vector can produce depletions below the SM expectation. And at the recoil spectrum level can lead to dips in the spectrum, as exemplified in the middle graph in Fig. 3 which shows the recoil spectrum for  $m_V = 1,5,10$  MeV calculated for  $C_V F_V = 10^{-7}$ . For a given coupling  $C_V^N F_V$  and vector boson mass  $m_V$  the location of such dip is determined by the condition [25]

$$E_r = \frac{C_V^N F_V - \sqrt{2}G_F |g_V| m_V^2}{2\sqrt{2}G_F |g_V| m_N} \,. \tag{22}$$

For the parameters that define region II and within the "deep" light vector mediator window we are considering this implies that those dips are located within the recoil energy interval [0.46, 4.9] keV, with the left boundary of the interval obtained for  $(C_V^N F_V, m_V) = (7 \times 10^{-8}, 1 \text{ MeV})$  and the right for  $(C_V^N F_V, m_V) = (7.4 \times 10^{-7}, 4 \text{ MeV})$ . Bearing in mind that the observable recoil energy window is defined by  $[10^{-1}, 3.5]$  keV (the value to the left determined by rather optimistic future thresholds, while the value to the right by the kinematic endpoint energy of the <sup>8</sup>B neutrino spectrum) <sup>4</sup>, this means that

<sup>&</sup>lt;sup>4</sup> Note that choosing a less optimistic threshold, which very likely will be

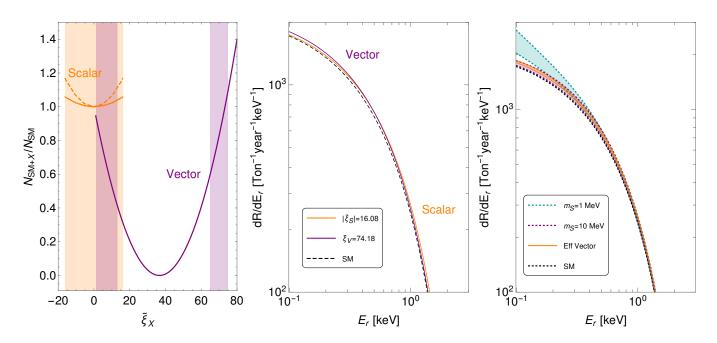


FIG. 4. Left graph: Expected number of events in the presence of vector and scalar effective interactions ( $m_X \gtrsim 10^3$  MeV) normalized to the SM expectation as a function of the effective parameter  $\tilde{\xi}_X$  (X = V, S). The calculation is done assuming a  $10^{-1}$  keV threshold, a 1 ton-year exposure, 100% detector efficiency and xenon as target material. Included as well is the result for scalar interactions obtained by taking a 1 keV threshold (dashed orange curve). The shadowed stripes indicate the 90% CL limits from COHERENT data. Middle graph: Recoil spectra for which effective vector and scalar interactions cannot be differentiated by only measurements of  $R \equiv N_{\text{SM+X}}/N_{\text{SM}} \subset (1.0, 1.05]$ . This result demonstrates that measurements of R combined with measurements of the recoil spectrum can be used to tell whether the signal is due to vector or scalar effective couplings. **Right graph**: Comparison of recoil spectra for light scalar mediators and effective vector interactions. Integration of these recoil spectra lead to  $R \subset [1.05, 1.08]$  in both cases. Combined measurements of R and the recoil spectrum can then be used to distinguish the interaction responsible for the signal. See text (Sec. III B) for further details.

some dips are not observable. This happens for parameters in the range  $C_V^N F_V \leq 1.5 \times 10^{-8}$  and  $C_V^N F_V \geq 5.8 \times 10^{-7}$ , determined by the points where the boundaries  $10^{-1}$  keV and 3.5 keV intercept the isocontours  $m_V = 1$  MeV and  $m_V =$ 10 MeV in the right graph in Fig. 3, indicated by the black points. For  $C_V^N F_V \leq 1.5 \times 10^{-8}$  the expected number of events barely exceeds the SM expectation, and so in that regard that region basically does not differ from the region for which  $C_V^N F_V \leq 10^{-9}$ . For  $C_V^N F_V \gtrsim 5.8 \times 10^{-7}$ , once is already in a region where COHERENT bounds on scalar interactions rules out the possibility of a signal from scalar couplings; and so differentiation is possible. In conclusion, combined measurements of *R* and of the recoil spectrum will suffice in principle—to determine the nature of the new physics in region II as well.

### B. Effective interactions

For the effective vector mediator analysis we drop the  $q^2$  dependence in (5) and write the coupling according to  $\xi_V =$ 

 $g_V + \tilde{\xi}_V$ , with  $\tilde{\xi}_V$  subject to the constraints in (16). For the effective scalar calculation we drop as well the  $q^2$  dependence in  $\xi_S$  in (5) and treat  $\xi_S$  as a free parameter subject to the limits in (16). By comparing the SM+vector and SM differential cross sections, Eqs. (3), one can see that in the effective vector case deviations in the CEvNS process are entirely controlled by the ratio  $\xi_V^2/g_V^2$  [15]. In contrast scalar interactions have a different energy dependence, and so a full calculation of the recoil spectrum and its integration according to Eq. (12) are required.

The left graph in Fig. 4 shows the expected number of events (normalized to the SM expectation) as a function of the effective couplings  $\xi_X$  (X = V, S). The shadowed vertical stripes indicate the 90% CL limits on  $\xi_V$  (purple) and  $\xi_S$  (orange). In terms of R two regions can be identified. A region entirely dominated by the vector interaction where  $R \leq 0.94$  (the new vector interaction destructively interferes with the SM contribution) and a second region where R > 1. In the latter two subregions can be identified: (i) One where R exceeds 1.05 but never above 1.08, (ii) a second where R goes above the SM expectation but does not exceed 1.05. Measurements yielding  $R \leq 0.94$  or  $R \subset [1.05, 1.08]$  will point to a vector interaction as responsible for the signal. In contrast, for measurements resulting in  $R \subset (1, 1.05]$ , R alone cannot be used to disentangle whether the signal is related with a vector or a

the case, does not change our conclusion: observation of a dip will discard scalar interactions as being responsible for the signal.

scalar interaction.

To break such "degeneracy" one can check the recoil energy spectrum and see whether vector and scalar interactions lead to different spectral features. The key observation here is that the differential cross sections for scalar and vector interactions have different recoil energy dependencies. As a consequence the effect of vector interactions is just an overall rescaling of the SM expectation, while for the scalar coupling energy dependent differences are found. This can be seen in the middle graph in Fig. 4 which shows the vector and scalar recoil spectra evaluated for couplings in that region:  $\xi_V = 74.18$  and  $|\xi_{S}| = 16.08$ . One can see that scalar interactions produce recoil spectra that at small recoil energies tend to overlap with the SM expectation and to departure from it at higher  $E_r$ . This is not the case for vector-induced spectra which follow the SM spectrum up to a multiplicative factor. Disentanglement of vector and scalar interactions in the region  $R \subseteq (1.0, 1.05]$ can then be done-in principle-combining information on R and on the recoil spectrum, provided the new physics couplings have values such that sizable departures from the SM prediction are observed and the detector has a good spectral resolution.

Regarding the effective interactions analysis there is however a caveat on some of our conclusions. Measurements yielding  $R \subseteq [1.05, 1.08]$  can be obtained as well in the light scalar mediator case, as shown in the left graph in Fig. 3. So although such measurements cannot result from effective scalar interactions, they can if the scalar mediator is light. For a light scalar,  $R \subseteq [1.05, 1.08]$  results from  $C_S^N F_S \subset [1.2, 2.6] \times 10^{-8}$  for  $m_V = 1$  MeV or  $C_S^N F_S \subset [1.5, 3.7] \times 10^{-8}$ for  $m_V = 10$  MeV. This ambiguity can be—in principle removed with the aid of the recoil spectrum. As shown in the right graph in Fig. 4, whether this is the case depends on  $m_S$ . For values of  $m_S$  close to 1 MeV the recoil spectrum is rather peaked at low energies and largely differs from the recoil spectra induced by effective vector interactions. As  $m_S$  increases towards values close to 10 MeV a strong overlapping between light and effective spectra is instead found. Thus the question of whether one can disentangle vector (effective) and scalar (light) interactions in the region  $R \subseteq [1.05, 1.08]$  depends to a large extent on  $m_S$ .

#### IV. ISOSPIN CONSERVING VERSUS ISOSPIN VIOLATING INTERACTIONS

In what follows we discuss the capability of ton-size DM detectors to identify the isospin nature of the new interaction. From Eqs. (6) and (8) one can see that the conditions

$$h_V^u = h_V^d$$
,  $h_S^u = 11.9 h_S^d$ , (23)

assure isospin conserving interactions (for the scalar case we are using the hadronic form factors central values, see Eq. (9)). Deviations from these relations lead to isospin violation, of which one can distinguish three (extreme) particular cases. Protophobic and neutrophobic interactions and degeneracies. The latter defined as a region in parameter space for which the new physics signal exactly vanishes in a given detector (for a given nuclide). The relations between the fundamental quark couplings that define each case depend—of course—on whether the interaction is vector or scalar (regardless of the size of the mediator mass). Starting with the vector case one finds (degeneracy in a  $(A_1, Z_1)$  nucleus):

Protophobic : 
$$h_V^u = -h_V^d/2$$
,  
Neutrophobic :  $h_V^u = -2h_V^d$ ,  
Degeneracy :  $h_V^u = -\frac{2A_1 - Z_1}{A_1 + Z_1}h_V^d$ . (24)

For scalar interactions instead the relations can be written as

Protophobic : 
$$h_{S}^{u} = -\frac{m_{u}}{m_{d}} \frac{f_{T_{d}}^{p}}{f_{T_{u}}^{p}} h_{S}^{d} = -0.92h_{S}^{d}$$
,  
Neutrophobic :  $h_{S}^{u} = -\frac{m_{u}}{m_{d}} \frac{f_{T_{d}}^{n}}{f_{T_{u}}^{n}} h_{S}^{d} = -1.11h_{S}^{d}$ ,  
Degeneracy :  $h_{S}^{u} = -\frac{m_{u}}{m_{d}} \frac{Z_{1}m_{p}f_{T_{d}}^{p} + N_{1}m_{n}f_{T_{d}}^{n}}{Z_{1}m_{p}f_{T_{u}}^{p} + N_{1}m_{n}f_{T_{u}}^{n}} h_{S}^{d}$   
 $= -\frac{9.01A_{1} - 0.81Z_{1}}{8.07A_{1} + 0.79Z_{1}} h_{S}^{d}$ . (25)

Experimentally establishing isospin conservation or these isospin-violating scenarios (or any other intermediate isospinviolating case) cannot be done on the basis of a single measurement. In the case of degeneracies is rather obvious that at least two independent measurements are required. One in which no deviation from the SM is observed and one where degeneracy is broken, at least partially. In the protophobic and neutrophobic cases the reason as well is rather simple. The new physics is controlled by  $C_X^N F_X$  which can be "reparametrized" according to

$$F_V C_V^N = F_V h_V^p \left[ Z + r_V (A - Z) \right] , \qquad (26)$$

$$F_{S}C_{S}^{N} = F_{S}h_{S}^{p}\left[Z + r_{S}(A - Z)\right] .$$
(27)

These quantities involve the overall factor and the ratio  $r_X = h_X^n/h_X^p$ , which a single measurement cannot fix without ambiguity. Two measurements in different detectors instead will enable pinning down their values, at least in the effective case.

To demonstrate how this can be done we focus on the effective vector case and assume that out of the two different measurements one is done in a xenon-based detector. This means that a deviation in the SM prediction has been observed and that using the arguments of the previous section the effective vector nature of the new interaction has been established. Therefore measurement of *R* in the xenon detector fixes  $\tilde{\xi}_V = \tilde{\xi}|_{Xe}$ . This information can be used to fix the overall factor  $F_V h_V^p$  to  $F_V h_V^p = \tilde{\xi}|_{Xe}/(Z_{Xe} + N_{Xe}r_V)$ . With that information as an input one can then calculate the number of events in a second detector (D2) as a function of  $r_V$ . The value of  $r_V$  for which  $N_{\text{theory}}^{D2} = N_{\text{Exp}}^{D2}$  will tell whether the new interaction is isospin conserving or violating:  $r_V = 1$  will establish isospin conservation, while any other case will prove otherwise. Note that the protophobic and neutrophic scenarios will be favored by  $r_V \ll 1$  and  $r_V \gg 1$ , respectively.

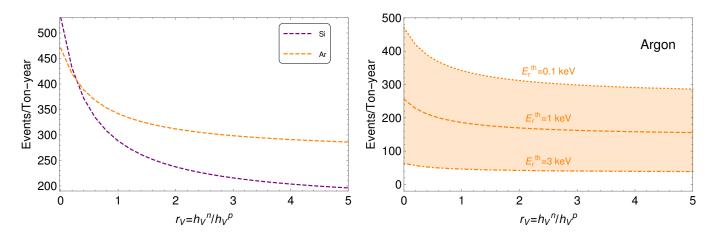


FIG. 5. Left graph: Expected number of events in silicon and argon detectors as a function of  $r_V = h_V^n / h_V^p$  ( $h_V^n$  and  $h_V^p$  refer to the couplings of the new "heavy" vector to neutrons and protons respectively). The result was obtained assuming a xenon detector has measured R = 1.08(i.e.  $N_{\text{events}}^{\text{Xe}} = 821$  events/ton-year) and an effective vector interaction has been established as responsible for the signal (see sec. III B). For this particular benchmark case, measurements  $N_{\text{events}}^{\text{Si}} \simeq 288$  and  $N_{\text{events}}^{\text{Ar}} \simeq 342$  will favor an isospin conserving interaction ( $r_V = 1$ ), deviations from these values will instead favor isospin violation. **Right graph**: Number of events/ton-year in an argon detector for various recoil energy thresholds. For  $E_r^{\text{th}} > 3$  keV, the lack of statistics will make the isospin test analysis hard. In that case exposures above 1 ton-year will be required [75].

To show the performance of different detectors we take the parameter space point for which R = 1.08, obtained for  $\tilde{\xi}_V|_{Xe} = 74.77$  (see left graph in Fig. 4). With the overall factor in (26) fixed according to this number, we then calculate the expected number of events in argon and silicon detectors as a function of  $r_V$ . The result is displayed in the left graph in Fig. 5, which shows the number of events in each detector as a function of  $r_V$ . Although done for a particular point in parameter space, this result allows to capture the general picture. Light isotopes have a stronger  $r_V$  dependence, so are better suited to determine the isospin character of the new interaction. For silicon and for  $r_V$  varying as shown in Fig. 5 (left graph), Nevents decreases about 63% while for argon about 39% (we checked for germanium as well and in that case the variation is smaller). Note that this conclusion is inline with analysis done in the context of isospin violating DM [76]. The number of events increases in the neutrophobic case and decreases in protophobic scenarios. Such behavior can therefore be used to identify the scenario to which the new physics belongs. The results displayed in the left graph in Fig. 5 are derived by assuming a 0.1 keV threshold. If one takes instead more realistic (experimentally) values, the number of events can drastically decrease as shown in the right graph in Fig. 5. In such a case larger exposures will be required so to determine the isospin nature of the new interaction, something feasibale at e.g. the Argo detector of the Global Argon Dark Matter Collaboration [75].

A second measurement then fixes  $r_V$ —of course within experimental uncertainties—and that information can be used to partially reconstruct the parameter space  $h_V^{u,d}$  of the model responsible for the signal. If it turns out that the model is protophobic or neutrophobic partial reconstruction can be done right away with the aid of Eqs. (24). It is worth pointing out that the procedure outlined here applies in the same manner

to the effective scalar case. It applies as well in light mediator scenarios but in those cases  $r_X$  is determined within a range, as we now explain. Measurement in the xenon detector provides  $R = R|_{Xe}$  and fixes the nature of the new interaction to, say, light scalar mediator. This value for R is obtained not for a single value of  $F_S C_S^N$ , but within the interval  $I = [F_S C_S^N|_{\min}, F_S C_S^N|_{\max}]$  (see left graph in Fig. 3). For the overall factor in Eq. (27) this translates into  $F_S h_S^P = I/(Z_{Xe} + N_{Xe}r_S)$ , thus leading to an spread in the calculation of  $N_{\text{theory}}^{D2}$  in terms of  $r_s$ .

#### A. The case of degeneracies

We now turn to the discussion of parameter space degeneracies. For that aim we will assume that degeneracy happens in a xenon detector and will determine which among the silicon, argon and germanium detectors performs better at breaking the degeneracy. For such choice and according to Eqs. (24) and (25) the proton and scalar couplings can be entirely expressed in terms of  $h_X^d$ 

Vector: 
$$h_V^p = -1.252 h_V^d$$
,  $h_V^n = 0.874 h_V^d$ ,  
Scalar:  $h_S^p = -0.964 h_S^d$ ,  $h_S^n = 0.672 h_S^d$ . (28)

With these results one can evaluate the nuclear coupling in silicon, argon and germanium in terms only of  $h_X^d$ 

$$C_V^N|_{\rm Si} = -5.2h_V^d , \ C_V^N|_{\rm Ar} = -3.3h_V^d , \ C_V^N|_{\rm Ge} = -4.5h_V^d , C_S^N|_{\rm Si} = -4.0h_S^d , \ C_S^N|_{\rm Ar} = -2.5h_S^d , \ C_S^N|_{\rm Ge} = -3.5h_S^d .$$
(29)

For the calculation of the number of events in the different detectors and for the effective case we then vary  $F_V h_V^d$  within the interval [-1,0] to assure  $\xi_V > 0$ , as required by (16).  $F_S h_S^d$  we

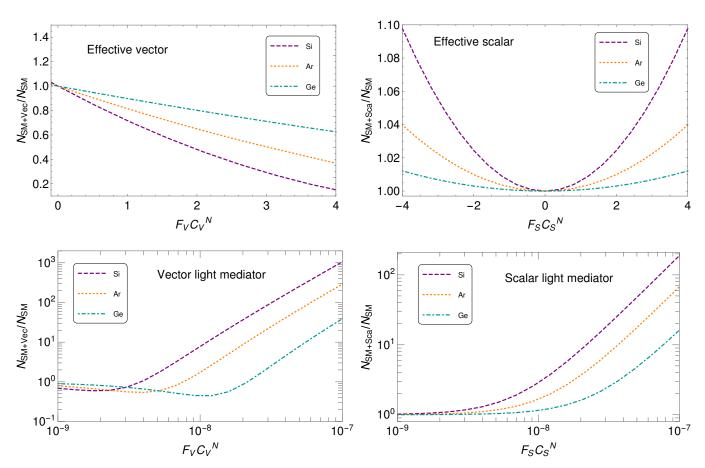


FIG. 6. **Top-left graph**: Number of events normalized to the SM expectation in silicon, argon and germanium detectors assuming parameter space degeneracy in a xenon detector  $C_X^N|_{Xe} = 0$ . The result was obtained assuming  $E_r^{th} = 0.1$  keV and an effective vector interaction. **Top-right graph** Same as in the top-left graph but for effective scalar interactions. Both results demonstrate that the silicon detector performs better for degeneracy removal and allow to distinguish in almost all parameter space vector from scalar signals. **Bottom-left graph**: Same as in the top-left graph but for vector light mediators. As in the effective case—in general—silicon performs better. However in contrast to the effective case the signal is more degraded (below the SM) in germanium, so whether silicon or germanium are more suited for breaking xenon degeneracies depends on where the values of the parameters fall in. **Bottom-right graph**: Same as in the top-left graph but for scalar light mediators. For light mediators scenarios the calculation has been done fixing  $m_X = 1$  MeV, value for which effects are maximized (within the mass range we are considering).

instead vary within [-1,1]. For light mediators we vary  $h_X^d$  within  $[10^{-9}, 10^{-7}]$ , to—again—guarantee constraints from COHERENT are satisfied. We calculate as well the SM expectation for each isotope:

$$N_{\text{Event}}^{\text{SM}}|_{\text{Si}} = 136.5 , N_{\text{Event}}^{\text{SM}}|_{\text{Ar}} = 234.5 , N_{\text{Event}}^{\text{SM}}|_{\text{Ge}} = 417.8 .$$
(30)

The results are shown in Fig. 6. From the graphs on top, which correspond to the effective vector (left) and scalar (right) cases, one can see that silicon performs better than argon and germanium. The vector interaction depletes  $N_{\text{Event}}$  below the SM expectation. For silicon the depletion amounts to about  $0.1 \times N_{\text{Event}}^{\text{SM}}|_{\text{Si}}$ . For scalar interactions deviations from the SM prediction are somehow more modest, in silicon they amount at most to 10%. Thus, breaking scalar degeneracies in xenon will require a silicon detector with a high event rate resolution. All in all, among the isotopes we are considering, study of degeneracies in xenon generated by effective interactions should be—ideally—done combining measurements in xenon

and silicon detectors.

From the graphs on top one can see as well that identification of vector and scalar interactions can be done in all the parameter space we are considering just by measurements of R. Depletions below the SM expectation will establish vector interactions as responsible for the signal. Enhancements, instead, will favor scalar interactions. Measurements in a silicon detector will therefore not only remove the parameter space degeneracy but will also establish the nature of the new physics.

In the case of light mediators silicon performs—in general—better than argon and germanium. However, as shown in the bottom-left graph, for vectors germanium is more sensitive to depletions than what silicon and argon are. The question of xenon degeneracy breaking thus depends to a large extent on the window where the parameters happen to fall in. For germanium, in the range  $F_V C_V^N \gtrsim [0.5, 3.0] \times 10^{-8}$  the signal is depleted below the SM expectation with values as

12

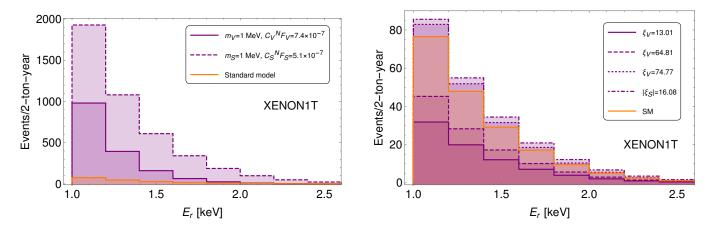


FIG. 7. Left graph: Expected event rate spectrum for vector and scalar light mediators at XENON1T assuming a 2 ton-year exposure. Parameters are chosen to maximize the new physics event rate. Any other choice will therefore lead to events below these values. **Right graph**: Expected event rate spectrum for vector and scalar effective interactions. Results for LZ (10 ton-year) can be directly derived by rescaling these event rate spectrum by a factor 5. For comparison the SM expectation is also shown (orange histogram). These results demonstrate that low recoil threshold measurements will provide sufficient statistics with which precise studies of new interactions can be done.

small as  $0.4 N_{\text{Event}}^{\text{SM}}|_{\text{SM}} \simeq 167.1$ . For values  $F_V C_V^N \gtrsim 3.0 \times 10^{-8}$  the signal gets enhanced, with those enhancements leading to signals that can exceed the SM prediction by three orders of magnitude in silicon. For light scalars, values of the couplings at  $10^{-8}$  lead to enhancements of order 3, as shown in the bottom-right graph. Above those values the signal can exceed the SM expectation by more than a factor  $10^2$ , in silicon as well.

After measurements in silicon are carried out they can be used as well to distinguish vector from scalar interactions, at least in certain regions of parameter space. Comparing the bottom-left and bottom-right graphs in Fig. 6 one can see that vectors produce enhancements that scalars cannot reach. Thus measuring *R* above ~ 200 will provide an experimental prove that a new light vector boson is at work. As we discussed in sec. III, observation of depletions below the SM prediction will favor vector interactions over scalar, and that applies in this case too. In the region  $R \subseteq [1.1, 200]$ , one finds the same situation discussed in sec. III: A counting experiment alone cannot distinguish vector and scalar signals. In that case information of the recoil spectrum is required to gain information on the nature of the new interaction.

We close this section by stressing that measurements of CEvNS in xenon detectors matching the SM prediction not necessarily rule out the presence of new physics. In that case our results encourage measurements in any of the target materials we have considered, but ideally in silicon.

# V. CEVNS AND NEW INTERACTIONS IN XENON1T AND LZ

We now quantify the modifications that the interactions in (1) and (2) introduce on the CEvNS event rate spectrum for on-going and future Xenon-based experiments [3, 77]. Since for both cases we use a simplified acceptance function  $\mathcal{A}(E_r/\text{keV}) = H(1 - E_r/\text{keV})$ , the differences between the spectra arises only from exposure. For XENON1T we take  $\mathcal{E}_{\text{Xe1T}} = 2$  ton-year while for LZ  $\mathcal{E}_{\text{LZ}} = 10$  ton-year. We therefore present only results for XENON1T, results for LZ are obtained by a factor 5 rescaling.

With this detector specifications we then calculate the event rate spectrum first for light mediator scenarios and then for effective interactions. To do so we chose parameters that maximize enhancements/depletions above/below the SM expectaction (see Secs. III A and III B). The results are displayed in Fig. 7. For light mediators (left graph) one can see that in both cases the number of CEvNS events can readily exceed by far the SM expectation, provided thresholds are pushed below 2 keV or so. For the parameter combinations that maximizes the event rate we find  $N_{\text{Events}}^{\text{Vec}} \simeq 1643$  and  $N_{\text{Events}}^{\text{Sca}} \simeq 4340$ , to be compared with the SM expectation  $N_{\text{Events}}^{\text{SM}} \simeq 189$ . It is worth stressing that lower thresholds, e.g 0.1 keV as has been used for the analyses in Sec. III, tend to diminsh the scalar-induced event rate compared to the vector. This can be easily understood from the vector and scalar differential cross sections in Eqs. (3) and (4). The scalar being proportional to  $E_r$  gets depleted at low thresholds, something that does not happen with the vector. Thus, measuments at, say, 0.1 keV somehow favor detection of vector interaction signals, on the contrary at 1 keV detection of scalar signals is favored instead. The same conclusion is found in the effective limits as well.

For effective interactions (right graph) results are rather different as a consequence of the possible (maximum/minimum) values the effective vector and scalar couplings can have, resulting in deviations from the SM expectation not as pronounced as they are in the light mediator case. Vector interactions can yield up to  $N_{\text{Events}}^{\text{Vec}} \simeq 205$ , with that number diminished down to  $N_{\text{Events}}^{\text{Vec}} \simeq 112$  or  $N_{\text{Events}}^{\text{Vec}} \simeq 79$  depending on parameter choice. Note that depletions below the SM expectation are found as well in the vector light mediator case (see left graph in Fig. 3), so observation of event rates below those of the SM will be a sufficient criteria to establish the vector nature of the new interaction. For the scalar coupling case we find  $N_{\text{Events}}^{\text{Sca}} \simeq 221$ , as expected always exceeding the SM prediction. In summary, in both cases (vector and scalar) the number of events exceeds (or goes below) the SM expectation with an statistics that might be sufficient to identify the new interaction as well as to eventually reconstruct its "morphology".

#### VI. CONCLUSIONS

In this paper we studied the sensitivity of multi-ton DM experiments to distinguish vector and scalar new physics signals, through measurements of CEvNS processes induced by <sup>8</sup>B neutrinos. We addressed the question of whether given a signal not matching the SM expectation those measurements can identify the nature of the new interaction (assuming the CEVNS signal can be differentiated from a DM signal). We considered the case of light mediators as well as the effective case. The former taken deep inside the light mediator window [1,10] MeV, while the latter valid for  $m_X \gtrsim 10^3$  MeV. We used the recent COHERENT timing and energy data and neutrino mass scales to apply constraints on both scalar and vector interactions for light and heavy mediators before we investigate them at the DM detectors. Using a xenon-based DM detector we identified cases where measurements of the event spectrum alone suffices to establish whether the signal is due to vector or scalar couplings. For light mediators, measurements yielding  $R = N_{\text{SM+Vec}}/N_{\text{SM}} \gtrsim 84$  or  $R \lesssim 1$  will demonstrate the presence of a new light gauge boson, while discarding a dominant light scalar contribution. In the effective case, instead, measurements resulting in  $R \gtrsim 1.05$  or  $R \lesssim 1$  will demonstrate that a "heavy" vector mediator is at work.

We identified as well a region of degeneracy where a deviation above the SM prediction can be accounted for by either the vector or the scalar interaction. In the light mediator case we found that for measurements resulting in  $R \subseteq (1, 84]$ , disentanglement of the vector and scalar contributions cannot be done only by measurements of the event spectrum. In the effective case we found that such region exist as well for  $R \subseteq (1, 1.05]$ . We showed that such vector-scalar signal degeneracy can be broken by combined measurements of the event and recoil spectra. In the light mediator case identification of vector interactions is possible because there is always a dip in their recoil spectrum for recoil energies between 0.1 - 3.5 keV, whereas for scalars this is never the case. In the effective case, scalar interactions lead to recoil spectra that fall more steeply than vector recoil spectra do. Combined measurements of number of events and recoil spectra can then be used to identify the origin of the new physics signal.

We considered as well the capability of multi-ton DM detectors to measure the couplings of the new mediator to protons and neutrons, or in other words to determine whether the new physics is or not isospin conserving. For that aim we considered xenon, silicon, argon and germanium detectors and focused on three extreme scenarios: protophobia, neutrophobia and degeneracies. The latter defined as a scenario in which the new physics exactly cancels in a particular nuclide. We showed that in the effective case two independent measurements of the event spectrum are sufficient to pin down the value of the neutron-to-proton couplings ratio, and so to establish whether the new physics conserves or breaks isospin. We demonstrated that to establish the isospin nature of the new interaction, given a first measurement in xenon, silicon is the most suited nuclide among those we considered. We stressed that in contrast to measurements of these type for DM, in this case statistics is—in principle—not an issue and so implementation of such detector complementarity should be feasible.

We studied the case of parameter space degeneracies assuming the new physics signal exactly vanishes in xenon. We showed that degeneracy breaking can be done in any of the detectors considered, but silicon performs way better in both cases, light and effective limits. The exception being only a particular region in parameter space for light vector mediators, where depletions in germanium are more pronounced than in argon and silicon. We pointed out that if measurements in xenon match the SM expectation, efforts towards measuring CEvNS in other ton-size detectors using silicon should be carried out to test whether new physics is hidden in measurements involving xenon.

Finally, we found that the new vector and scalar interactions can be investigated with  $\sim 210 - 4000$  events (for parameters that maximize the event rate) with a 2 ton-year experiment (e.g. XENON1T), or five times those values for a 10 ton-year exposure (e.g. XENONnT and LZ), if the nuclear recoil energy threshold is reduced down to 1 keV. Depletions below the SM expectation can be expected too. With still sufficient statistics,  $\sim 80 - 110$ , they will demonstrate that the origin of the new signal arises from a new vector force. Note that the current thresholds  $\sim$  5 keV (XENON1T) and 4.4 keV (LZ) would not apply any constraints on scalar and vector interactions in the <sup>8</sup>B solar neutrinos. We also stress that the results presented here apply as well to other CEvNS-related experiments such as CONNIE [11], CONUS [12] and v-cleus [13]. Interpretation of data from these experiments in terms of new physics should take into account the results we have presented in this paper.

#### ACKNOWLEDGMENTS

DAS is supported by the grant "Unraveling new physics in the high-intensity and high-energy frontiers", Fondecyt No 1171136. He would like to thank Nicolas Rojas for useful conversations. The work of BD, SL and LS are supported in part by the DOE Grant No. de-sc0010813. DAS would like to thank the University of Texas A&M Mitchell Institute for Fundamental Physics for its hospitality.

- J. Billard, L. Strigari, and E. Figueroa-Feliciano, Phys. Rev. D89, 023524 (2014), 1307.5458.
- [2] E. Aprile et al. (XENON), JCAP **1604**, 027 (2016), 1512.07501.
- [3] D. S. Akerib et al. (LUX-ZEPLIN) (2018), 1802.06039.
- [4] J. Aalbers et al. (DARWIN), JCAP 1611, 017 (2016), 1606.07001.
- [5] P. Grothaus, M. Fairbairn, and J. Monroe, Phys. Rev. D90, 055018 (2014), 1406.5047.
- [6] C. A. J. O'Hare, A. M. Green, J. Billard, E. Figueroa-Feliciano, and L. E. Strigari, Phys. Rev. D92, 063518 (2015), 1505.08061.
   [7] I. H. D. J. ICAD 1502, 012 (2015), 1412 1475.
- [7] J. H. Davis, JCAP 1503, 012 (2015), 1412.1475.
- [8] F. Ruppin, J. Billard, E. Figueroa-Feliciano, and L. Strigari, Phys. Rev. D90, 083510 (2014), 1408.3581.
- [9] D. Akimov et al. (COHERENT), Science (2017), 1708.01294.
- [10] D. Akimov et al. (COHERENT) (2018), 1804.09459.
- [11] A. Aguilar-Arevalo et al. (CONNIE) (2019), 1906.02200.
- [12] The CONUS Experiment, https://indico.cern.ch/event/ 606690/contributions/2591545/attachments/1499330/ 2336272/Taup2017\_CONUS\_talk\_JHakenmueller.pdf.
- [13] R. Strauss et al., Eur. Phys. J. C77, 506 (2017), 1704.04320.
- [14] B. Dutta, S. Liao, L. E. Strigari, and J. W. Walker, Phys. Lett. B773, 242 (2017), 1705.00661.
- [15] D. Aristizabal Sierra, N. Rojas, and M. H. G. Tytgat, JHEP 03, 197 (2018), 1712.09667.
- [16] M. C. Gonzalez-Garcia, M. Maltoni, Y. F. Perez-Gonzalez, and R. Zukanovich Funchal, JHEP 07, 019 (2018), 1803.03650.
- [17] D. G. Cerdeño, M. Fairbairn, T. Jubb, P. A. N. Machado, A. C. Vincent, and C. Boehm, JHEP 05, 118 (2016), [Erratum: JHEP09,048(2016)], 1604.01025.
- [18] D. Aristizabal Sierra, V. De Romeri, and N. Rojas, Phys. Rev. D98, 075018 (2018), 1806.07424.
- [19] J. L. Newstead, L. E. Strigari, and R. F. Lang, Phys. Rev. D99, 043006 (2019), 1807.07169.
- [20] R. F. Lang, C. McCabe, S. Reichard, M. Selvi, and I. Tamborra, Phys. Rev. D94, 103009 (2016), 1606.09243.
- [21] M. Lindner, W. Rodejohann, and X.-J. Xu, JHEP 03, 097 (2017), 1612.04150.
- [22] J. B. Dent, B. Dutta, J. L. Newstead, and L. E. Strigari, Phys. Rev. D95, 051701 (2017), 1607.01468.
- [23] Y. Farzan, M. Lindner, W. Rodejohann, and X.-J. Xu, JHEP 05, 066 (2018), 1802.05171.
- [24] J. Liao and D. Marfatia, Phys. Lett. B775, 54 (2017), 1708.04255.
- [25] D. Aristizabal Sierra, V. De Romeri, and N. Rojas, JHEP 09, 069 (2019), 1906.01156.
- [26] D. K. Papoulias and T. S. Kosmas, Phys. Rev. D97, 033003 (2018), 1711.09773.
- [27] D. K. Papoulias (2019), 1907.11644.
- [28] O. G. Miranda, D. K. Papoulias, M. Tórtola, and J. W. F. Valle, JHEP 07, 103 (2019), 1905.03750.
- [29] O. G. Miranda, G. Sanchez Garcia, and O. Sanders, Adv. High Energy Phys. 2019, 3902819 (2019), 1902.09036.
- [30] X.-J. Xu, Phys. Rev. **D99**, 075003 (2019), 1901.00482.
- [31] I. Bischer and W. Rodejohann, Phys. Rev. D99, 036006 (2019), 1810.02220.
- [32] I. Bischer and W. Rodejohann, Nucl. Phys. B947, 114746 (2019), 1905.08699.
- [33] A. N. Khan, W. Rodejohann, and X.-J. Xu (2019), 1906.12102.
- [34] D. Aristizabal Sierra, J. Liao, and D. Marfatia, JHEP 06, 141 (2019), 1902.07398.

- [35] R. H. Helm, Phys. Rev. 104, 1466 (1956).
- [36] I. Angeli and K. P. Marinova, Atom. Data Nucl. Data Tabl. 99, 69 (2013).
- [37] C. Patrignani and P. D. Group, Chinese Physics C 40, 100001 (2016), URL http://stacks.iop.org/1674-1137/40/i= 10/a=100001.
- [38] A. Crivellin, M. Hoferichter, and M. Procura, Phys. Rev. D89, 054021 (2014), 1312.4951.
- [39] M. Hoferichter, J. Ruiz de Elvira, B. Kubis, and U.-G. Meiner, Phys. Rev. Lett. 115, 092301 (2015), 1506.04142.
- [40] J. Ellis, N. Nagata, and K. A. Olive, Eur. Phys. J. C78, 569 (2018), 1805.09795.
- [41] M. Bauer, P. Foldenauer, and J. Jaeckel, JHEP 07, 094 (2018), 1803.05466.
- [42] R. Aaij et al. (LHCb), Phys. Rev. Lett. 120, 061801 (2018), 1710.02867.
- [43] A. Anastasi et al. (KLOE-2), Phys. Lett. B757, 356 (2016), 1603.06086.
- [44] J. P. Lees et al. (BaBar), Phys. Rev. Lett. 113, 201801 (2014), 1406.2980.
- [45] G. Inguglia, PoS DIS2016, 263 (2016), 1607.02089.
- [46] D. Curtin, R. Essig, S. Gori, and J. Shelton, JHEP 02, 157 (2015), 1412.0018.
- [47] J. Dorenbosch et al. (CHARM), Phys. Lett. B180, 303 (1986).
- [48] S. R. Mishra et al. (CCFR), Phys. Rev. Lett. 66, 3117 (1991).
- [49] G. P. Zeller et al. (NuTeV), Phys. Rev. Lett. 88, 091802 (2002),
   [Erratum: Phys. Rev. Lett.90,239902(2003)], hep-ex/0110059.
- [50] Y. Kaneta and T. Shimomura, PTEP 2017, 053B04 (2017), 1701.00156.
- [51] S. Bilmis, I. Turan, T. M. Aliev, M. Deniz, L. Singh, and H. T. Wong, Phys. Rev. **D92**, 033009 (2015), 1502.07763.
- [52] M. Lindner, F. S. Queiroz, W. Rodejohann, and X.-J. Xu, JHEP 05, 098 (2018), 1803.00060.
- [53] M. B. Wise and Y. Zhang, Phys. Rev. D90, 053005 (2014), 1404.4663.
- [54] A. A. Aguilar-Arevalo et al. (MiniBooNE), Phys. Rev. D81, 092005 (2010), 1002.2680.
- [55] A. A. Aguilar-Arevalo et al. (MiniBooNE), Phys. Rev. D88, 032001 (2013), 1301.7067.
- [56] A. A. Aguilar-Arevalo et al. (MiniBooNE), Phys. Rev. D82, 092005 (2010), 1007.4730.
- [57] C. T. Kullenberg et al. (NOMAD), Phys. Lett. B682, 177 (2009), 0910.0062.
- [58] G. A. Fiorentini et al. (MINERvA), Phys. Rev. Lett. 111, 022502 (2013), 1305.2243.
- [59] P. Coloma, P. B. Denton, M. C. Gonzalez-Garcia, M. Maltoni, and T. Schwetz, JHEP 04, 116 (2017), 1701.04828.
- [60] J. I. Collar, A. R. L. Kavner, and C. M. Lewis (2019), 1907.04828.
- [61] A. N. Khan and W. Rodejohann (2019), 1907.12444.
- [62] B. Dutta, S. Liao, S. Sinha, and L. E. Strigari, Phys. Rev. Lett. 123, 061801 (2019), 1903.10666.
- [63] C. Giunti (2019), 1909.00466.
- [64] Y. Nambu and G. Jona-Lasinio, Phys. Rev. 122, 345 (1961), [,127(1961)].
- [65] A. M. Bernstein and B. R. Holstein, Rev. Mod. Phys. 85, 49 (2013), 1112.4809.
- [66] N. Aghanim et al. (Planck) (2018), 1807.06209.
- [67] J. A. Grifols and E. Masso, Phys. Lett. **B173**, 237 (1986).
- [68] J. A. Grifols, E. Masso, and S. Peris, Mod. Phys. Lett. A4, 311 (1989).

- [69] J. H. Chang, R. Essig, and S. D. McDermott, JHEP 01, 107 (2017), 1611.03864.
- [70] B. Müller, Publ. Astron. Soc. Austral. 33, e048 (2016), 1608.03274.
- [71] E. Hardy and R. Lasenby, JHEP **02**, 033 (2017), 1611.05852.
- [72] A. E. Nelson and J. Walsh, Phys. Rev. D77, 033001 (2008), 0711.1363.
- [73] A. E. Nelson and J. Walsh, Phys. Rev. D77, 095006 (2008), 0802.0762.
- [74] J. N. Bahcall, A. M. Serenelli, and S. Basu, Astrophys. J. 621, L85 (2005), astro-ph/0412440.
- [75] C. E. Aalseth et al., Eur. Phys. J. Plus 133, 131 (2018), 1707.08145.
- [76] C. Kelso, J. Kumar, D. Marfatia, and P. Sandick, Phys. Rev. D97, 056004 (2018), 1711.01644.
- [77] E. Aprile et al. (XENON), Phys. Rev. D100, 052014 (2019), 1906.04717.