Complex organic molecules in comets from remote-sensing observations at millimeter wavelengths

Nicolas Biver* and Dominique Bockelée-Morvan*

LESIA, Observatoire de Paris, PSL Research University, CNRS, Sorbonne Université, Univ. de Paris, Sorbonne Paris Cité, 5 place Jules Janssen, F-92195 Meudon, France

E-mail: nicolas.biver@obspm.fr; dominique.bockelee@obspm.fr

Phone: +33 1 45 07 78 09

Abstract

Remote observations of comets, especially using high spectral resolution millimeter spectroscopy, have enabled the detection of over 25 molecules in comets for the last twenty years. Among the molecules identified at radio wavelengths, complex organic molecules (COMs) such as acetaldehyde, ethylene-glycol, formamide, methyl-formate or ethanol have been observed in several comets and their abundances relative to water and methanol precisely determined. Significant upper limits on the abundance of several other COMs have been determined and put constraints on the dominant isomer for three of them. The abundances measured in comets are generally of comparable order of magnitude as those measured in star-forming regions, suggesting that comets contain preserved material from the presolar cloud from which the solar system was born.

Keywords

Comets, millimeter spectroscopy, complex organic molecules, composition, abundances, upper limits

1 Introduction

The presence of numerous complex organic molecules (COMs; defined as those containing 6 or more atoms) around protostars shows that star formation is accompanied by an increase of molecular complexity. These COMs may be part of the material from which planetesimals and ultimately planets formed.¹ Comets are the most pristine remnants of the formation of the Solar System. They sample some of the oldest and most primitive material in the solar system, including ices, and are thus our best window into the volatile composition of the solar proto-planetary disk. Comets may also have played a role in the delivery of water and organic material to the early Earth. Their composition has been studied both remotely and in-situ using mass spectroscopy aboard spacecraft such as the Rosetta Orbiter Spectrometer for Ion and Neutral Analysis (ROSINA) which identified over 60 molecules in the coma of comet 67P/Churyumov-Gerasimenko in 2014-2016.^{2–8} The recent years have also seen significant improvement in the sensitivity and spectral coverage of infrared to millimetre telescopes. Ground-based and remote observations have enable the detection of over 25 molecular species in many comets and showed that their relative abundances are diverse.^{9–11} Figure 1 provides an overview of the molecules detected in comets by remote techniques and the range of measured abundances relative to water.

In this paper we include data on both recently observed comets and previously published papers^{10–14} and further analysis of the comet C/2014 Q2 (Lovejoy) dataset¹³ on upper limits on complex molecules. Some of the previous results obtained for comet C/1995 O1 (Hale-Bopp)¹⁵ have also been updated with up-to-date models and molecular parameters.^{16,17} We also include some of the results of the observations of comet 46P/Wirtanen conducted with

the IRAM-30m telescope in december 2018.¹⁸ These represent the most sensitive remote molecular survey of a Jupiter Family comet to date.

2 Millimeter observation of comets

Excepted for the molecules that lack a permament dipole moment, having significant (vibrational) transitions only in the infrared, the most efficient technique of detecting remotely complex molecules is via radio spectroscopy of their rotational lines. Provided that the molecular spectra are well known, the millimeter to submillimeter technique can unambiguously distinguish molecules and their isomers thanks to its high spectral resolution capability $(\Delta\nu/\nu \leq 10^{-6})$ and owing to the narrow cometary lines ($\approx 2 \text{km s}^{-1}$). The very high spectral resolution of the radio technique also enables to resolve the velocity profiles of the lines and measure outflow speeds. Today about 200 molecules have been detected in the interstellar medium or circumstellar shells, for which laboratory spectra have been established with sufficient accuracy for unambiguous spectral identification.^{16,17}

3 Complex organic molecules detected in comets

Methanol was first identified in the ISM in sources Sgr A and B2 in 1970.¹⁹ It was the first COM (as defined) identified in comets and has now been detected both in the infrared and in the radio in over 40 comets.^{9,10} Since the apparitions of the bright comets C/1996 B2 (Hyaku-take) and C/1995 O1 (Hale-Bopp) which resulted in the first identification of many COMs in comets, several have been identified in comets over the past twenty years.^{12,13,15,20,21} The abundance of a molecule in cometary comae tends to decrease¹⁵ with increasing molecular complexity. In addition, the rotational energy of the molecule is spread over an increasing number of levels when the number of atoms increases and the individual rotational lines tend to be fainter and fainter. However, thanks to the improved sensitivity and wavelength coverage of the millimeter receivers and spectrometers the detection of COMs in comets

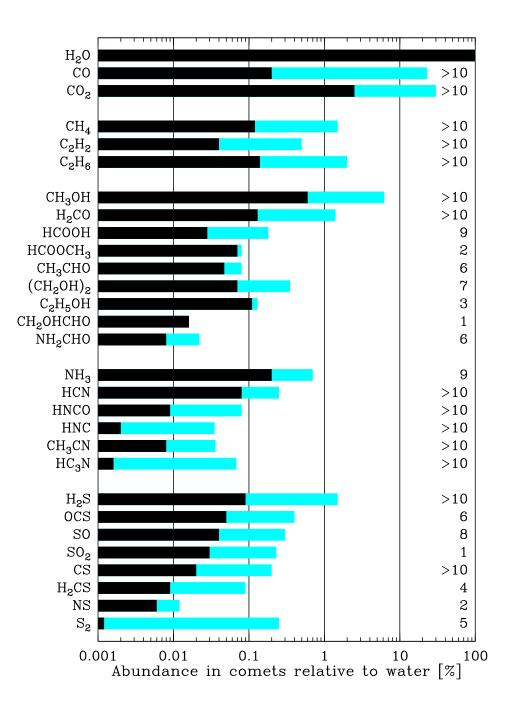


Figure 1: Relative abundance of molecules detected in comets remotely - updated from,¹¹ with data on comets recently observed.

less active than, e.g. Hale-Bopp, is now possible.^{12,13} Table 1 provides an overview of the abundances of the complex organic molecules detected to date in comets by remote sensing observations.

Abundances for comet C/1995 O1 (Hale-Bopp) in Tables 1 and 2, are significantly revised from the 2000-2004 publications:^{15,20,21}

- Production rates are computed with a code taking into account radiative decay, opacity of the lines and a gaussian beam with pointing offset, which was not the case in older publications;^{15,20}
- Pumping of the vibrational bands by solar infrared radiation is taken into account for CO, H₂CO, CH₃OH and CH₃CN;
- For all other COMs, excepted (CH₂OH)₂ and CH₂OHCHO, molecular data^{16,17} have been revised since the 2000-2004 papers have been published, affecting the retrieved abundances by up to a factor of two (e.g. C₂H₅OH¹³);
- In addition, for CH₂CO and c-C₂H₄O the original abundances¹⁵ were off by a factor 2 and 0.1 respectively, due to a mistake in the calculations;

Nevertheless, future updates of the molecular abundances are still possible as more accurate molecular parameters and photodissociation lifetimes get available. A more in-depth analysis of the archive data may also provide somewhat different values. Sample spectra of recent detections of COMS are presented in Fig. 2. New detections in comets 46P and C/2013 US₁₀ are shown and from archive spectra a $4 - \sigma$ detection of ethanol in comet C/2013 R1 is obtained with an abundance comparable to that in comets C/2014 Q2 and 46P (Table 1).

Fig. 3 shows the histogram distribution of the abundance relative to water of several COMS detected in more than 6 comets. As the sample of comets increases, the range of measured abundances relative to water broadens to reach one order of magnitude variation. Short-period (Jupiter family) comets (JFC) are poorly sampled due to their limited intrinsic

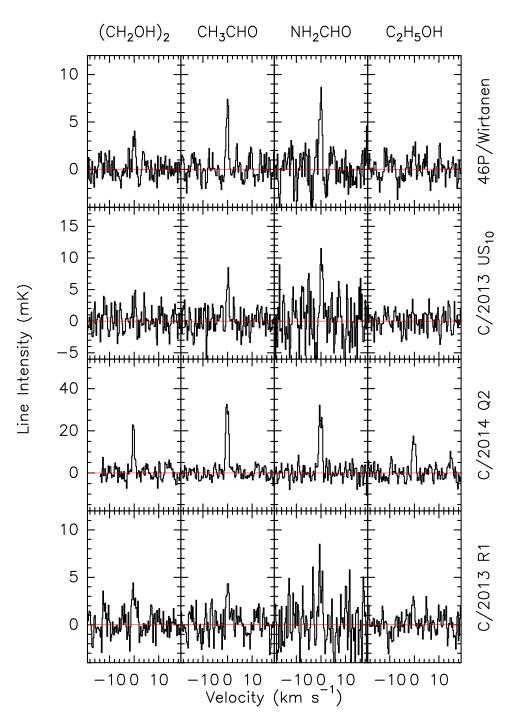


Figure 2: Sample spectra of COMs recently observed in comets. Spectra of comet C/2014 Q2 are from.¹³ All spectra are the average of several millimeter lines expected to be of similar intensity.¹² The lines were observed with the IRAM-30m radio telescope between 210 and 272 GHz. For comets C/2013 R1, C/2013 US₁₀ and 46P, the (CH₂OH)₂ and C₂H₅OH lines are the average of ≈ 80 transitions, ≈ 65 transitions for CH₃CHO and ≈ 18 transitions for NH₂CHO.

activity, but do not show significant differences with Oort cloud comets (OCC) regarding to COMs abundances. Only the very volatile species CO seems on average less abundant in JFCs (Table 1).

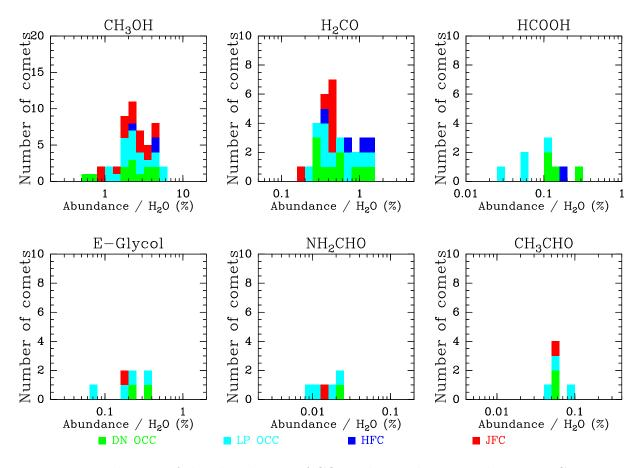


Figure 3: Distribution of the abundances of COMs detected in several comets. Comets are color-coded according to their dynamical category: Dynamically New Oort Cloud Comets (DN OCC, green), Long-Period OCC (light blue), Halley Family Comets (dark blue, originating also from the Oort cloud) and Jupiter Family (ecliptic) Comets (red).

4 Upper limits on undetected species

Besides the detection of 25 molecules in comets,¹³ the radio observations enabled to derive significant upper limits on the abundance of other complex molecules.¹⁵ Most of these molecules have been already detected in the ISM.^{22,23} Table 2 provides the most significant upper limits (or marginal detection).

Molecule	Name	Abundance relative to water in $\%$				
		C/1995 O1	C/2014 Q2	in Other	in JFCs	
		(Hale-Bopp)	(Lovejoy)	OCCs		
CO^a	Carbon Monoxide	23 ± 5	1.8 ± 0.2	0.4-22	0.3-4	
H_2CO	Formaldehyde	1.1 ± 0.3	0.32 ± 0.03	0.24-1.4	0.16 - 0.40	
CH_3OH	Methanol	2.4 ± 0.3	2.4 ± 0.1	0.7 - 6.1	0.8 - 5.0	
HCOOH	Formic Acid	0.05 ± 0.01	0.028 ± 0.003	0.05 - 0.3	< 0.036	
CH_3CHO	Acetaldehyde	0.08 ± 0.01	0.047 ± 0.002	0.05 - 0.06	0.06 ± 0.01	
$(CH_2OH)_2$	Ethylene Glycol	0.19 ± 0.01	0.075 ± 0.008	0.24 - 0.35	0.19 ± 0.03	
HCOOCH_3	Methyl Formate	0.065 ± 0.009	0.080 ± 0.011	< 0.16	< 0.14	
CH_2OHCHO	Glycolaldehyde	< 0.04	0.016 ± 0.003	< 0.07	< 0.04	
C_2H_5OH	Ethanol	< 0.20	0.124 ± 0.011	0.13 ± 0.03	≤ 0.11	
$\rm NH_2CHO$	Formamide	0.012 ± 0.001	0.008 ± 0.001	0.016 - 0.022	0.015 ± 0.002	
$\rm CH_3CN$	Methyl Cyanide	0.020 ± 0.004	0.014 ± 0.001	0.008 - 0.054	0.017 - 0.036	

Table 1: Abundance of organic molecules detected in comets

Note: ^a: Including values obtained from infrared surveys.⁹ All other abundances are based on radio observations. For single measurements, the uncertainty on the retrieved

abundance is provided, taking into account variation with time for the three first molecules.

Molecule	Name	Abundance relative to water in $\%$		
		C/1995 O1	C/2014 Q2	in Other
		(Hale-Bopp)	(Lovejoy)	comets
CH_2CO	Ketene	< 0.12	0.0078 ± 0.0025	< 0.034
CH_3COCH_3	Acetone		0.011 ± 0.003	< 0.04
CH_3OCH_3	Dimethyl Ether	< 0.10	< 0.025	< 0.13
$c-C_2H_4O$	Ethylene Oxide	$< 0.023^{a}$	< 0.006	< 0.029
CH_3NH_2	Methyl Amine		< 0.055	< 0.13
C_2H_3CN	Acrylonitrile		< 0.0027	< 0.013
C_2H_5CN	Ethyl Cyanide	< 0.01	< 0.0036	< 0.014
$\rm NH_2CH_2COOH~I$	Glycine I	< 0.5	< 0.15	< 0.5

Table 2: Upper limits on the abundance of Molecules searched for in comets

Note: ^{*a*}: corrected value from previous reference¹⁵ (see text).

Of interest are the relative abundances of isomers: in the case of C_2H_4O , the most abundant isomer in comets is acetaldehyde (CH₃CHO), which has been detected in several comets while significant upper limits on ethylene oxide (c-C₂H₄O) have been obtained. The upper limit on the c-C₂H₄O/CH₃CHO ranges from 0.13 to 0.5 (Tables 1,2) showing that acetaldehyde is the main C₂H₄O isomer in comets, as observed also in the interstellar medium (ISM).²² Concerning C₂H₆O, dimethyl ether (CH₃OCH₃) is also not a major isomer, compared to ethanol which is at least five times more abundant in comet C/2014 Q2 (Lovejoy). The last comparison that can be done is between methyl formate (HCOOCH₃) and glycolaldehyde (CH₂OHCHO), the first one being the most abundant isomer of C₂H₄O₂ in comets Hale-Bopp and Lovejoy¹³ (Table 1).

5 Discussion

Diversity in chemical composition is present in the comet population, but with few exceptions²⁴ or in extreme cases (e.g. observations far from the Sun where the volatility of the molecules can modify significantly the relative abundances in the coma in comparison to what is measured within 2 AU from the Sun), relative abundances are the same in all comets within one order of magnitude (excepted for the most volatiles like CO and N₂). Abundances of COMs in the ISM can vary more significantly, depending on the type of sources investigated. Since comets are remnants of the proto-planetary disk of our solar system, comparison to the composition of protostars and molecular clouds is instructive. Fig. 4 shows the comparison between the range of abundances relative to methanol observed in comets and low-mass, high-mass protostars and SgrB2(N) molecular cloud. Similar abundances are observed and the scatter between the various ISM sources can often be larger than within the comet population. However some molecules like ethylene glycol and acetaldehyde seem more systematically enriched in comets while ketene, marginally present in comet C/2014 Q2 (Lovejoy), looks depleted at least in this comet (other upper limits are

compatible with ISM values).

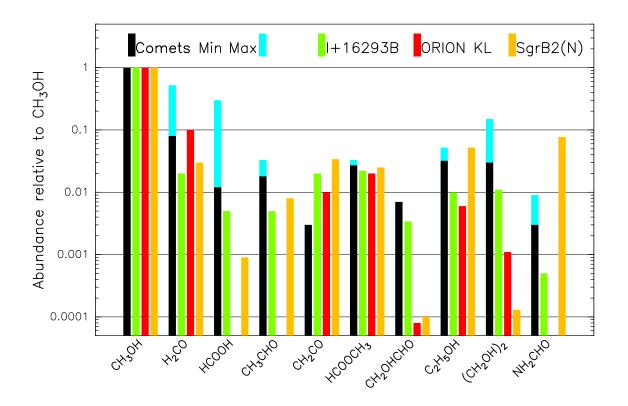


Figure 4: Abundances relative to methanol of organic and complex organic molecules in comets and protostars. The light blue bar gives the range of values measured in comets with the black one setting the minimum value. The column density ratios in low-mass protostar IRAS 16293-2422(B) are in green,^{23,25,26} those for the high-mass protostar Orion-KL in red (where available)^{27,28} and abundances in Sagittarius B2 North source in orange.²²

6 Conclusion

Since the last thirty years several organic and complex organic molecules have been detected in comets. The scatter in abundances (relative to water or methanol) of the COMs is less than one order of magnitude and the abundances do not seem to depend on the dynamical family (OCC or JFC) of the comet. Similar abundances are observed within different ISM sources, especially protostars, sustaining the hypothesis that comets inherited material from the solar system presolar cloud or formed in the outer protoplanetary disk in similar physical conditions. However some of the molecules, like e.g. glycolaldehyde, have been only observed in one or very few comets and further observations of COMs in comets are needed to confirm the trends noticed here.

Acknowledgement

A large part of this work was based on observations carried out with the IRAM 30-m telescope. IRAM is supported by INSU/CNRS (France), MPG (Germany) and IGN (Spain). This research has been supported by the Programme national de planétologie de l'Institut des sciences de l'univers (INSU).

References

- Herbst, E., van Dishoeck, E. F., Complex Organic Interstellar Molecules, Ann. Rev. Astron. Astrophys. 2009, 47, 427–480
- (2) Altwegg, K., Balsiger, H., Berthelier, J. J., et al., Organics in comet 67P a first comparative analysis of mass spectra from ROSINA-DFMS, COSAC and Ptolemy, *M.N.R.A.S.* 2017, 469, S130
- (3) Le Roy, L., Altwegg, K., Balsiger, H. et al., Inventory of the volatiles on comet 67P/Churyumov-Gerasimenko from Rosetta/ROSINA, Astron. Astrophys. 2015, 583, L1
- (4) Bieler, A., Altwegg, K., Balsiger, H., et al., Abundant molecular oxygen in the coma of comet 67P/Churyumov-Gerasimenko, *Nature* 2015, 526, 678–681
- (5) Rubin, M., Altwegg, K., Balsiger, H., et al., Molecular nitrogen in comet 67P/Churyumov-Gerasimenko indicates a low formation temperature, *Science* 2015, 348, 232–235

- (6) Altwegg, K., Balsiger, H., Bar-Nun, A., et al., Prebiotic chemicals-amino acid and phosphorus-in the coma of comet 67P/Churyumov-Gerasimenko, *Science Advances* 2016, 2, e1600285
- (7) Calmonte, U., Altwegg, K., Balsiger, H., et al., Sulphur-bearing species in the coma of comet 67P/Churyumov-Gerasimenko, M.N.R.A.S. 2016, 462, S253
- (8) Rubin, M., Altwegg, K., Balsiger, H., et al., Krypton isotopes and noble gas abundances in the coma of comet 67P/Churyumov-Gerasimenko, *Science Advances* 2018, 4, eaar6297
- (9) Dello Russo, N., Kawakita, H., Vervack Jr., R.J., Weaver, H.A., Emerging trends and a comet taxonomy based on the volatile chemistry measured in thirty comets with highresolution infrared spectroscopy between 1997 and 2013, *Icarus* 2016, 278, 301–332
- (10) Biver, N., Bockelée-Morvan, D., Chemical diversity in the comet population, Astronomy in Focus, IAU XXIX General Assembly, 2015. Proceedings of the IAU, 29A, 2016, 228– 232
- (11) Bockelée-Morvan, D., Biver, N., The composition of cometary ices, *Philosophical Trans*actions of the Royal Society A 2017, 375, id.20160252
- (12) Biver, N., Bockelée-Morvan, D., Debout, V., et al., Complex organic molecules in comets C/2012 F6 (Lemmon) and C/2013 R1 (Lovejoy): detection of ethylene glycol and formamide, Astron. Astrophys. 2014, 566, L5
- (13) Biver, N., Bockelée-Morvan, D., Moreno, R., et al. Ethyl alcohol and sugar in comet
 C/2014 Q2 (Lovejoy), Science Advances 2015, 1, e1500863
- (14) Biver, N., Moreno, R., Bockelée-Morvan, D., et al. Isotopic ratios of H, C, N, O, and S in comets C/2012 F6 (Lemmon) and C/2014 Q2 (Lovejoy), Astron. Astrophys. 2016, 589, A78

- (15) Crovisier, J., Bockelée-Morvan, D., Colom, P., et al., The composition of ices in comet C/1995 O1 (Hale-Bopp) from radio spectroscopy. Further results and upper limits on undetected species, Astron. Astrophys. 2004, 418, 1141–1157
- (16) Müller, H. S. P., Schlöder, F., Stutzki J. & Winnewisser, G., The Cologne Database for Molecular Spectroscopy, CDMS: a useful tool for astronomers and spectroscopists, J. Mol. Struct. 2005, 742, 215–227 (https://cdms.astro.uni-koeln.de/)
- (17) Pickett, H.M., Poynter, R.L., Cohen, E.A., et al., Submillimeter, millimeter and microwave spectral line catalog. J. Quant. Spectrosc. & Rad. Transfer 1998, 60, 883–890 (http://spec.jpl.nasa.gov/)
- (18) Biver, N., Bockelée-Morvan, D., Crovisier, J., et al., Molecular composition of comet
 46P/Wirtanen, EPSC-DPS Joint Meeting 2019 2019, Abstract#116, Session SB9
- (19) Ball, J. A., Gottlieb, C. A., Lilley, A. E., Radford, H. E. Detection of Methyl Alcohol in Sagittarius Astrophys. J. 1970, 162, L203–L210
- (20) Crovisier, J., Bockelée-Morvan, D., Biver, N., et al., Ethylene glycol in comet C/1995
 O1 (Hale-Bopp), Astron. Astrophys. 2004, 418, L35–L38
- (21) Bockelée-Morvan, D., Lis, D.C., Wink, J.E., et al., New molecules found in comet C/1995 O1 (Hale-Bopp). Investigating the link between cometary and interstellar material, Astron. Astrophys. 2000, 353, 1101–1114
- (22) Belloche, A., Müller, H. S. P., Menten, K. M., Schilke, P. and Comito, C., Complex organic molecules in the interstellar medium: IRAM 30 m line survey of Sagittarius B2(N) and (M) Astron. Astrophys. 2013, 559, A47
- (23) Jørgensen, J. K., van der Wiel, M. H. D., Coutens, A., et al., The ALMA Protostellar Interferometric Line Survey (PILS). First results from an unbiased submillimeter

wavelength line survey of the Class 0 protostellar binary IRAS 16293-2422 with ALMA, Astron. Astrophys. 2016, 595, A117

- (24) Biver, N., Bockelée-Morvan, D., Paubert, G., et al. The extraordinary composition of the blue comet C/2016 R2 (PanSTARRS), Astron. Astrophys. 2018, 619, A127
- (25) Bisschop, S. E., Jrgensen, J. K., Bourke, T. L., Bottinelli, S., van Dishoeck, E. F., An interferometric study of the low-mass protostar IRAS 16293-2422: small scale organic chemistry Astron. Astrophys. 2008, 488, 959–968
- (26) Jørgensen, J. K., Favre, C., Bisschop, S. E., et al., Detection of the Simplest Sugar, Glycolaldehyde, in a Solar-type Protostar with ALMA, Astrophys. J. 2012, 757, L4
- (27) Brouillet, N., Despois, D., Baudry, A. et al., CH3OCH3 in Orion-KL: a striking similarity with HCOOCH3, Astron. Astrophys. 2013, 550, A46
- (28) Brouillet, N., Despois, D., Lu, X.-H., et al., Antifreeze in the hot core of Orion. First detection of ethylene glycol in Orion-KL, Astron. Astrophys. 2015, 576, A129




Figure 5: Table Of Content Graphic