## Non-minimal dark sector physics and cosmological tensions

Eleonora Di Valentino, <sup>1,\*</sup> Alessandro Melchiorri, <sup>2,†</sup> Olga Mena, <sup>3,‡</sup> and Sunny Vagnozzi<sup>4,§</sup>

<sup>1</sup> Jodrell Bank Center for Astrophysics, School of Physics and Astronomy,
University of Manchester, Oxford Road, Manchester M13 9PL, United Kingdom

<sup>2</sup> Department of Physics and Istituto Nazionale di Fisica Nucleare (INFN),
University of Rome "La Sapienza", Piazzale Aldo Moro 2, 00185 Rome, Italy

<sup>3</sup> Instituto de Física Corpuscular (IFIC), University of Valencia-CSIC, E-46980, Valencia, Spain

<sup>4</sup> Kavli Institute for Cosmology (KICC) and Institute of Astronomy,
University of Cambridge, Madingley Road, Cambridge CB3 0HA, United Kingdom

(Dated: February 14, 2020)

We explore whether non-standard dark sector physics might be required to solve the existing cosmological tensions. The properties we consider in combination are: (a) an interaction between the dark matter and dark energy components, and (b) a dark energy equation of state w different from that of the canonical cosmological constant w = -1. In principle, these two parameters are independent. In practice, to avoid early-time, superhorizon instabilities, their allowed parameter spaces are correlated. Moreover, a clear degeneracy exists between these two parameters in the case of Cosmic Microwave Background (CMB) data. We analyze three classes of extended interacting dark energy models in light of the 2019 Planck CMB results and Cepheid-calibrated local distance ladder  $H_0$  measurements of Riess et al. (R19), as well as recent Baryon Acoustic Oscillation (BAO) and Type Ia Supernovae (SNeIa) distance data. We find that in quintessence coupled dark energy models, where w > -1, the evidence for a non-zero coupling between the two dark sectors can surpass the  $5\sigma$  significance. Moreover, for both Planck+BAO or Planck+SNeIa, we found a preference for w > -1 at about three standard deviations. Quintessence models are, therefore, in excellent agreement with current data when an interaction is considered. On the other hand, in phantom coupled dark energy models, there is no such preference for a non-zero dark sector coupling. All the models we consider significantly raise the value of the Hubble constant easing the  $H_0$  tension. In the interacting scenario, the disagreement between Planck+BAO and R19 is considerably reduced from  $4.3\sigma$  in the case of  $\Lambda \text{CDM}$  to about  $2.5\sigma$ . The addition of low-redshift BAO and SNeIa measurements leaves, therefore, some residual tension with R19 but at a level that could be justified by a statistical fluctuation. Bayesian evidence considerations mildly disfavour both the coupled quintessence and phantom models, while mildly favouring a coupled vacuum scenario, even when late-time datasets are considered. We conclude that non-minimal dark energy cosmologies, such as coupled quintessence, phantom, or vacuum models, are still an interesting route towards softening existing cosmological tensions, even when low-redshift datasets and Bayesian evidence considerations are taken into account.

## I. INTRODUCTION

The canonical  $\Lambda$ CDM scenario has proven to provide an excellent match to observations at high and low redshift, see for instance [1–10]. Despite its enormous success, there are some tensions among the values of cosmological parameters inferred from independent datasets [11–13]. The most famous and persisting one is that related to the value of the Hubble constant  $H_0$  as measured from Planck Cosmic Microwave Background (CMB) data ( $h = (0.6737 \pm 0.0054)$  [10]) versus the value extracted from Cepheid-calibrated local distance ladder measurements (R19,  $h = (0.7403 \pm 0.0142)$  [14]), referred to as the  $H_0$  tension, with  $h = H_0/(100 \,\mathrm{km \, s^{-1} \, Mpc^{-1}})^{1}$ . This tension now reaches the  $4.4\sigma$  level.

Two main avenues have been followed to solve the  $H_0$  tension. The first one is based on the possibility that Planck and/or the local distance ladder measurement of  $H_0$  suffer from unaccounted systematics  $^2$ . The second more intriguing possibility is that the  $H_0$  tension might be the first sign for physics beyond the concordance  $\Lambda$ CDM model. The most economical possibilities in this direction involve phantom dark energy (i.e. a dark energy component with equation of state w < -1) or some form of dark radiation (so as to raise  $N_{\rm eff}$  beyond its canonical value of 3.046) [42–44]. However, in recent years, a number of other exotic scenarios attempting to address the  $H_0$  tension have been examined, including (but not limited to) decaying dark matter (DM), interactions between DM and dark radiation, a small spatial

<sup>\*</sup> eleonora.divalentino@manchester.ac.uk

 $<sup>^{\</sup>dagger}~alessandro.melchiorri@roma1.infn.it$ 

<sup>&</sup>lt;sup>‡</sup> omena@ific.uv.es

 $<sup>\</sup>S$  sunny.vagnozzi@ast.cam.ac.uk

<sup>&</sup>lt;sup>1</sup> In Ref. [15, 16] the reader can find complete reviews comparing the CMB and local determinations of  $H_0$ .

<sup>&</sup>lt;sup>2</sup> See e.g. [17–21] for studies of possible systematics in the context of *Planck* and e.g. [22–26] in the context of the local distance ladder measurement. Local measurements other than the R19 one exist, but most of them appear to consistently point towards values of  $H_0$  significantly higher than the CMB one (see e.g. [27–41]).

curvature, an early component of dark energy (DE), and modifications to gravity (see e.g. [45–119] for an incomplete list of recent papers). <sup>3</sup>

From the theoretical perspective, interactions between DM and DE beyond the purely gravitational ones are not forbidden by any fundamental symmetry in nature [136–141] and could help addressing the so called coincidence or why now? problem [142–146], see e.g. [147–194] and Ref. [195] for a recent comprehensive review on interacting dark sector models, motivated by the idea of coupled quintessence [196–204]. <sup>4</sup> These models may also be an interesting key towards solving some existing cosmological tensions [188, 210–224].

We have recently shown that one particular and wellstudied interacting DE model is still a viable solution to the  $H_0$  tension in light of the 2019 *Planck* CMB and local measurement of  $H_0$  [225]. However, our study in [225] considered a minimal dark energy scenario, where the interacting DE component is essentially a cosmological constant (see [226] for a recent review on dark energy models). In this work, we allow for more freedom in the DE sector, considering a more generic DE component with an equation of state w not necessarily equal to -1. We here study in more detail the properties of DE required to solve the  $H_0$  tension, analyzing the suitable values of the coupling  $(\xi)$  and the equation of state (w)for the DE component which can ameliorate the Hubble tension. While these two parameters are, in principle, independent, the potential presence of early-time superhorizon instabilities results in their viable parameter spaces being correlated.

The rest of this paper is then organized as follows. Section II reviews the basic equations governing the cosmology of extended interacting dark energy models, briefly discussing their stability and initial conditions. The methodology and datasets adopted in our numerical studies are presented in Sec. III, whereas in Sec. IV we present our results. We conclude in Sec. V.

# II. EXTENDED INTERACTING DARK ENERGY MODELS

Interacting dark energy models (IDE in what follows) are characterized by a modification to the usual conser-

vation equations of the DM and DE energy-momentum tensors  $T_c^{\mu\nu}$  and  $T_x^{\mu\nu}$  (which would usually read  $\nabla_{\nu}T_c^{\mu\nu} = \nabla_{\nu}T_x^{\mu\nu} = 0$ ), which now read [151, 152]:

$$\nabla_{\nu} T_c^{\mu\nu} = \frac{Q u^{\mu}}{a} \,, \tag{1}$$

$$\nabla_{\nu} T_x^{\mu\nu} = -\frac{Q u^{\mu}}{a} \,, \tag{2}$$

where a is the scale factor and the DM-DE interaction rate is given by Q:

$$Q = \xi \mathcal{H} \rho_x \,, \tag{3}$$

with  $\xi$  is a dimensionless number quantifying the strength of the DM-DE coupling. From now on, we shall refer to  $\xi$  as the DM-DE coupling. Notice that Q>0 and Q<0 indicate, respectively, energy transfer from DE to DM and viceversa, or a possible decay of DE into DM and viceversa, depending on the details of the underlying model.

At the background level, for a pressureless cold DM component and a DE component with equation of state (EoS) w, the evolution of the background DM and DE energy densities are [152]:

$$\rho_c = \frac{\rho_c^0}{a^3} + \frac{\rho_x^0}{a^3} \left[ \frac{\xi}{3w + \xi} \left( 1 - a^{-3w - \xi} \right) \right] , \qquad (4)$$

$$\rho_x = \frac{\rho_x^0}{a^{3(1+w)+\xi}} \,, \tag{5}$$

where  $\rho_c^0$  and  $\rho_x^0$  are the DM and DE energy densities today, respectively. At the linear perturbation level, and setting the DE speed of sound  $c_{s,x}^2 = 1$ , the evolution of the DM and DE density perturbations  $(\delta_c, \delta_x)$  and velocities  $(\theta_c, \theta_x)$  are given by:

$$\dot{\delta}_c = -\theta_c - \frac{1}{2}\dot{h} + \xi \mathcal{H} \frac{\rho_x}{\rho_c} (\delta_x - \delta_c) + \xi \frac{\rho_x}{\rho_c} \left( \frac{kv_T}{3} + \frac{\dot{h}}{6} \right) , (6)$$

$$\dot{\theta}_c = -\mathcal{H}\theta_c \,, \tag{7}$$

$$\dot{\delta}_x = -(1+w)\left(\theta_x + \frac{\dot{h}}{2}\right) - \xi\left(\frac{kv_T}{3} + \frac{\dot{h}}{6}\right)$$

$$-3\mathcal{H}(1-w)\left[\delta_x + \frac{\mathcal{H}\theta_x}{k^2}\left(3(1+w) + \xi\right)\right], \tag{8}$$

$$\dot{\theta}_x = 2\mathcal{H}\theta_x + \frac{k^2}{1+w}\delta_x + 2\mathcal{H}\frac{\xi}{1+w}\theta_x - \xi\mathcal{H}\frac{\theta_c}{1+w}, \qquad (9)$$

where h is the usual synchronous gauge metric perturbation. In addition,  $v_T$  is the center of mass velocity for the total fluid, whose presence is required by gauge invariance considerations [227]:

$$v_T = \frac{\sum_i \rho_i q_i}{\sum_i (\rho_i + P_i)}, \qquad (10)$$

where the index i runs over the various species (whose energy densities and pressures are  $\rho_i$  and  $P_i$ ), and  $q_i$  is the heat flux of species i, given by:

$$q_i = \frac{(\rho_i + P_i)\,\theta_i}{kP_i}\,. (11)$$

<sup>&</sup>lt;sup>3</sup> Other scenarios worth mentioning include the possibility that properly accounting for cosmic variance (due to the fact that a limited sample of the Hubble flow is observed) enlarges the uncertainty of the locally determined  $H_0$  to the point that the tension is alleviated [120–124], or that local measurements might be biased by the presence of a local void [125–129] (see however e.g. [130, 131] for criticisms on both these possibilities). From the theoretical side models of running vacuum, motivated by QFT corrections in curved spacetime, are instead among the most theoretically well-motivated solutions to the  $H_0$  tension (see for example [132–135]).

<sup>&</sup>lt;sup>4</sup> See also [205–209] for examples of models of unified interacting DM-DE.

The initial conditions for the DE perturbations  $\delta_x$  and  $\theta_x$  also need to be modified to the following [227]:

$$\delta_x^{\text{in}}(\eta) = \frac{1 + w + \xi/3}{12w^2 - 2w - 3w\xi + 7\xi - 14} \delta_\gamma^{\text{in}}(\eta)$$

$$\times \frac{3}{2} (2\xi - 1 - w), \qquad (12)$$

$$\theta_x^{\text{in}}(x) = \frac{3}{2} \frac{\eta(1 + w + \xi/3)}{2w + 3w\xi + 14 - 12w^2 - 7\xi} \delta_\gamma^{\text{in}}(\eta), \quad (13)$$

$$\theta_x^{\text{in}}(x) = \frac{3}{2} \frac{\eta(1+w+\xi/3)}{2w+3w\xi+14-12w^2-7\xi} \delta_\gamma^{\text{in}}(\eta) , \quad (13)$$

where  $\eta = k\tau$ .

Finally, besides affecting the evolution of the background and the perturbation evolution, as well as requiring suitable initial conditions, the presence of a DM-DE coupling may affect the stability of the interacting system. Apart from the gravitational instabilities present when w = -1 [151, 228], there may also be early-time instabilities [151, 152, 157, 227–229], and avoiding them leads to imposing stability conditions on w and  $\xi$ . Therefore, within the model in question, even though in principle the two parameters  $\xi$  and w describing the dark energy physics sector are independent, it turns out that only two distinct classes of models remain possible: essentially, the signs of  $\xi$  and 1+w have to be opposite. In one class of models  $\xi > 0$  and w < -1 (and thus energy flows from DE to DM), and in the second one  $\xi < 0$ and w > -1 (thus energy transfer occurs from DM to DE). <sup>5</sup> Also, as it is clear from Eq. (4), even when the aforementioned instability-free prescriptions are considered, one needs to ensure that the DM energy density remains positive by requiring  $\xi < -3w$ . This is not a problem when  $\xi < 0$  and w > -1, since accelerated expansion requires w < -1/3, and therefore w cannot take positive values, meaning that  $\xi < 0$  automatically implies  $\xi < -3w$ . For the  $\xi > 0$  and w < -1 case, the condition  $\xi < -3w$  is not automatically satisfied, and it needs to be imposed as an extra constraint on the allowed parameter spaces.

#### MODELS AND DATASETS

The parameter space of the IDE model we consider is described by the usual six cosmological parameters of ΛCDM, complemented by one or two additional parameters depending on whether we allow the dark energy equation of state w to vary freely. We recall that the six parameters of the  $\Lambda$ CDM model are the baryon and cold DM physical density parameters  $\Omega_b h^2$  and  $\Omega_c h^2$ , the angular size of the sound horizon at decoupling  $\theta_s$  (given by the ratio between the sound horizon to the angular diameter distance at decoupling), the optical depth to reionization  $\tau$ , and the amplitude and tilt of the primordial power spectrum of scalar fluctuations  $A_s$  and  $n_s$ . To these 6 cosmological parameters, we add the DM-DE coupling  $\xi$  and the DE EoS w.

The stability issue discussed in Sec. II will influence the choice of priors on the cosmological parameters. Ideally, we would want to consider two types of cosmological models:  $\Lambda \text{CDM} + \xi$  (seven parameters) and  $\Lambda \text{CDM} + \xi + w$ (eight parameters). Technically speaking, within the baseline  $\Lambda$ CDM model, the DE EoS would be fixed to w=-1. However, as we discussed in Sec. II, in the case of IDE models, this leads to gravitational instabilities, which undermine the viability of the model. Therefore, naïvely considering a baseline  $\Lambda \text{CDM} + \xi$  model would not work and we fix the DE EoS to w = -0.999 instead, an approach already adopted in [159, 225]. Indeed, for  $\Delta w \equiv 1 + w$  sufficiently small, Eqs. (8,9) are essentially only capturing the effect of the DM-DE coupling  $\xi$ , while at the same time the absence of gravitational instabilities is guaranteed. To avoid early-time instabilities, we also require  $\xi < 0$ . We refer to this model as  $\xi \Lambda CDM$  or coupled vacuum scenario.

We then extend the baseline coupled vacuum  $\xi\Lambda$ CDM model by allowing the DE EoS w to vary. To satisfy the stability conditions, see Sec. II, we consider two different cases: one where  $\xi > 0$  and w < -1 (which we refer to as  $\xi p$ CDM model, where the "p" reflects the fact that the DE EoS lies in the phantom regime), and one where  $\xi < 0$  and w > -1 (which we refer to as  $\xi q$ CDM model, where the "q" reflects the fact that the DE EoS lies in the quintessence regime). <sup>6</sup> The three interacting dark energy models we consider in this work, and in particular the values of w and  $\xi$  allowed by stability conditions therein, are summarized in Tab. I.

Model	DE EoS	DM-DE coupling	Energy flow
$\xi\Lambda \mathrm{CDM}$	w = -0.999	$\xi < 0$	$_{\mathrm{DM}\rightarrow\mathrm{DE}}$
$\xi p \text{CDM}$	w < -1	$\xi > 0$ , $\xi < -3w$	$DE \rightarrow DM$
$\xi q \text{CDM}$	w > -1	$\xi < 0$	$_{\mathrm{DM} \rightarrow \mathrm{DE}}$

TABLE I. Summary of the three interacting dark energy models considered in this work. For all three cases, we report the values allowed for the DE EoS w and the DM-DE coupling  $\xi$  ensuring that gravitational instabilities, early-time instabilities, and unphysical values for the DM energy density are avoided, as well as the direction of energy flow (DE→DM or DM 

DE). For all models, we vary the six usual parameters of the  $\Lambda$ CDM model.

<sup>&</sup>lt;sup>5</sup> Other possibilities considered in the literature to address these two types of instabilities include an extension of the parametrized post-Friedmann approach to the IDE case [230–235], as well as considering phenomenological coupling functions Q depending on the DE EoS w [214, 217, 236, 237].

<sup>&</sup>lt;sup>6</sup> See e.g. [238, 239] for concrete examples of construction and dynamical system analyses of coupled quintessence and coupled phantom models.

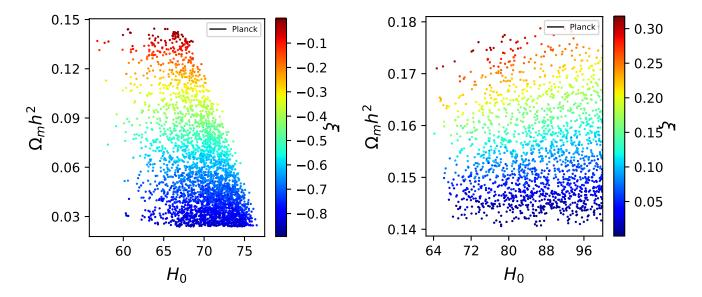


FIG. 1. Left (right) panel: Samples from Planck chains in the  $(H_0, \Omega_m h^2)$  plane for the  $\xi q \text{CDM}$  ( $\xi p \text{CDM}$ ) model, color-coded by  $\xi$ .

Having described the three models we consider in this work, we now proceed to describe the datasets we adopt. We first consider measurements of CMB temperature and polarization anisotropies, as well as their cross-correlations. This dataset is called Planck TT,TE,EE+lowE in [10], whereas we refer to it as *Planck*. We then include the lensing reconstruction power spectrum obtained from the CMB trispectrum analysis [240], which we refer to as *lensing*.

In addition to CMB data, we also consider Baryon Acoustic Oscillation (BAO) measurements from the 6dFGS [241, 242], SDSS-MGS [243, 244], and BOSS DR12 [8] surveys, and we shall refer to the combination of these BAO measurements as BAO. Supernovae Type Ia (SNeIa) distance moduli data from the Pantheon sample [24], the largest spectroscopically confirmed SNeIa sample consistent of distance moduli for 1048 SNeIa, are also included in our numerical analyses, and we refer to this dataset as Pantheon. We also consider a Gaussian prior on the Hubble constant  $H_0 = 74.03 \pm 1.42$  km/s/Mpc, as measured by the SH0ES collaboration in [14], and we refer to it as R19.

Finally, we consider a case where we combine all the aforementioned datasets (Planck, lensing, BAO, Pantheon, and R19). We refer to this dataset combination as All19.

We modify the Boltzmann solver CAMB [245] to incorporate the effect of the DM-DE coupling as in Eqs. (6-9). We sample the posterior distribution of the cosmological parameters by making use of Markov Chain Monte Carlo (MCMC) methods, through a suitably modified version of the publicly available MCMC sampler CosmoMC [246, 247]. We monitor the convergence of the

generated MCMC chains through the Gelman-Rubin parameter R-1 [248], requiring R-1 < 0.01 for our MCMC chains to be considered converged.

In addition to performing parameter estimation, we also perform a model comparison analysis. In particular, we use our MCMC chains to compute the Bayesian evidence for the three interacting dark energy models  $(\xi \Lambda CDM, \xi qCDM)$ , and  $\xi pCDM)$ , given various dataset combinations, using the MCEvidence code [249]. We then compute the natural logarithm of the Bayes factor with respect to  $\Lambda$ CDM, which we refer to as  $\ln B$ . With this definition, a value  $\ln B > 0$  [respectively  $\ln B < 0$ ] indicates that the interacting model is preferred [respectively disfavoured over  $\Lambda$ CDM. We qualify the strength of the obtained values of  $\ln B$  using the modified version of the Jeffreys scale provided in [250]. In particular, the preference for the model with higher  $\ln B$  is weak for  $0 \le |\ln B| < 1$ , positive for  $1 \le |\ln B| < 3$ , strong for  $3 \le |\ln B| < 5$ , and very strong for  $|\ln B| \ge 5$ .

## IV. RESULTS

We now discuss the results obtained using the methods and datasets described in Sec. III. We begin by considering the baseline coupled vacuum  $\xi\Lambda {\rm CDM}$  model, wherein the DE EoS is fixed to w=-0.999 (as a surrogate for the cosmological constant  $\Lambda$  for which one has w=-1) and  $\xi<0$ . Then we will describe the  $\xi q{\rm CDM}$  model, where  $\xi<0$  and w>-1, and finally the  $\xi p{\rm CDM}$  model where  $\xi>0$  and w<-1.

## A. Coupled vacuum: $\xi \Lambda CDM$ model

In this section we explore the same model as in Ref. [225] but in light of different datasets, notably including also the BAO and Pantheon measurements of the late-time expansion history. These results are summarized in Tab. II.

Notice that with Planck CMB data alone, the value of the Hubble constant is much larger than that obtained in the absence of a DM-DE coupling ( $H_0 = 67.27 \pm 0.60$ ) km/s/Mpc) and therefore the  $H_0$  tension is strongly alleviated. When combining Planck with R19 measurements, the statistical preference for a non-zero coupling  $\xi$  is more significant than  $5\sigma$ . These results agree with the ones obtained in [225]. The reason for this preference is given by the fact that in the coupled vacuum  $\xi\Lambda$ CDM model the energy flows from DM to DE, and then the amount of DM today is smaller. To match the position of the acoustic peaks in the CMB the quantity  $\Omega_c h^2$  should not decrease dramatically, which automatically implies a larger value of h, i.e.  $H_0$ .

An important thing to point out is that  $\Omega_c h^2$  is the physical density of cold DM today. In the interacting models considered in this work, deviations from  $\Lambda \text{CDM}$  are almost exclusively occurring at late times, which is why the addition of late-time datasets such as BAO or Pantheon is important. As one can see from Eqs. (4,5), for the region of parameter space considered, the cold DM energy density at the time of last-scattering in the interacting models is essentially the same as that in  $\Lambda \text{CDM}$ , explaining why these models are still able to fit the Planck dataset well, as they leave the relative height of the acoustic peaks unchanged.

The addition of low-redshift measurements, as BAO or Supernovae Ia Pantheon Pantheon data, still hints to the presence of a coupling, albeit at a lower statistical significance. Also for these two data sets the Hubble constant values are larger than those obtained in the case of a pure  $\Lambda {\rm CDM \ scenario} \ (H_0 = 67.66 \pm 0.42 \ {\rm km/s/Mpc} \ (67.48 \pm$ 0.50 km/s/Mpc) for Planck+BAO (+Pantheon)). While in this case the central values of the inferred Hubble parameter are not as high as for the previously discussed case considering CMB data alone (for Planck+BAO we find 69.4<sup>+0.9</sup><sub>-1.5</sub> km/s/Mpc), this value is large enough to bring the  $H_0$  tension well below the  $3\sigma$  level. In other words, the tension between Planck+BAO and R19 could be due to a statistical fluctuation in the case of an interacting scenario. Finally, when combining all datasets together (the All19 combination), we find  $H_0 = 69.9 \pm$ 0.8 km/s/Mpc, so that the tension with R19 is reduced to slightly more than  $2.5\sigma$ .

With regards to the BAO dataset, it is important to remind the reader that BAO data is extracted under the assumption of  $\Lambda$ CDM, and the modified scenario of interacting dark energy could affect the result. However, the residual tension also clearly confirms earlier findings based on the inverse distance ladder approach (e.g. [43, 251–253]) that finding late-time solutions to the

 $H_0$  tension which satisfactorily fit BAO and SNe data is challenging (albeit not impossible).

Finally, we compute  $\ln B$  for all the 6 dataset combinations reported in Tab. II. We confirm the findings of [225] that the preference for the coupled vacuum  $\xi\Lambda$ CDM model is positive when considering the *Planck* dataset alone ( $\ln B = 1.3$ ), and very strong when considering the Planck+R19 dataset combination (ln B=10.0). The preference decreases to weak when considering the Planck+lensing dataset combination (ln B=0.9). On the other hand, including late-time datasets through the Planck+BAO and Planck+Pantheon dataset combinations leads to the baseline  $\Lambda$ CDM model being preferred by Bayesian evidence considerations, with  $\ln B = -0.6$ (weak preference) and  $\ln B = -1.5$  (positive preference) respectively. Finally, considering the joint All19 dataset combination we find  $\ln B = 1.4$ , and hence an overall positive preference for the  $\xi\Lambda$ CDM model. Although such a positive preference is mostly driven by the R19 dataset, we still find it intriguing given that the late-time BAO and Pantheon datasets (which strongly constrain latetime deviations from  $\Lambda$ CDM) were also included, and the resulting value of  $H_0$  is such that the  $H_0$  tension could be due to a statistical fluctuation in the case of the  $\xi\Lambda$ CDM model.

#### B. Coupled quintessence: $\xi q CDM$ model

The constraints on the *quintessence* coupled model  $(\xi q \text{CDM})$  are summarized in Tab. III.

In these models, the energy flows from the DM to the DE sector and the amount of the DM mass-energy density today is considerably reduced as the values of the coupling  $\xi$  are increased, see Eq. (4) and the left panel of Fig. 1. This explains why the Planck, Planck+R19, and Planck+lensing dataset combinations prefer a non-zero value of the coupling at a rather high significance level (>  $3\sigma$ ), as a value  $\xi$  < 0 can accommodate the smaller amount of DM required when w > -1. Also in this case, as for the  $\xi\Lambda$ CDM model, the cold DM energy density as last-scattering is essentially unchanged with respect to  $\Lambda$ CDM, which is why the model can fit Planck data well.

Concerning the  $H_0$  tension, even if the value of the Hubble constant  $69.8^{+4.0}_{-2.5}$  km/s/Mpc obtained for Planck data only is larger than in the baseline  $\Lambda$ CDM model, it is still not as large as in the case of the  $\xi\Lambda$ CDM model discussed above. This is due to the strong anti-correlation between w and  $H_0$ , see the left panel of Fig. 2. This well-known anti-correlation reflects the competing effects of  $H_0$  and w on the comoving distance to last-scattering and is dominating the impact of  $\xi$ , which would instead push  $H_0$  to even larger values as we saw earlier.

When combining CMB with the low-redshift BAO and Pantheon datasets, intriguingly a significant preference for a large negative value of  $\xi$  persists, contrarily to the

Parameters	Planck	Planck	Planck	Planck	Planck	All19
		+R19	+lensing	+BAO	+ Pantheon	
$\Omega_b h^2$	$0.0224 \pm 0.0002$	$0.0224 \pm 0.0002$	$0.0224 \pm 0.0002$	$0.0224 \pm 0.0001$	$0.0224 \pm 0.0002$	$0.0224 \pm 0.0001$
$\Omega_c h^2$	< 0.105	$0.031^{+0.013}_{-0.023}$	< 0.108	$0.095^{+0.022}_{-0.008}$	$0.103^{+0.013}_{-0.007}$	$0.092^{+0.011}_{-0.009}$
ξ	$-0.54^{+0.12}_{-0.28}$	$-0.66^{+0.09}_{-0.13}$	$-0.51^{+0.12}_{-0.29}$	$-0.22^{+0.21}_{-0.05}$	$-0.15_{-0.06}^{+0.12}$	$-0.24^{+0.09}_{-0.08}$
$H_0[{ m km/s/Mpc}]$	$72.8^{+3.0}_{+1.5}$	$74.0^{+1.2}_{-1.0}$	$72.8^{+3.0}_{+1.6}$	$69.4^{+0.9}_{-1.5}$	$68.6^{+0.8}_{-1.0}$	$69.9 \pm 0.8$
$\sigma_8$	$2.27^{+0.40}_{-1.40}$	$2.71^{+0.47}_{-1.30}$	$2.16^{+0.35}_{-1.40}$	$1.05^{+0.03}_{-0.24}$	$0.95^{+0.04}_{-0.12}$	$1.04^{+0.08}_{-0.13}$
$S_8$	$1.30^{+0.17}_{-0.44}$	$1.44^{+0.17}_{-0.34}$	$1.30_{-0.42}^{+0.15}$	$0.93^{+0.03}_{-0.10}$	$0.89^{+0.03}_{-0.05}$	$0.92^{+0.04}_{-0.06}$
$\ln B$	1.3	10.0	0.9	-0.6	-1.5	1.4
Strength	Positive ( $\xi\Lambda \text{CDM}$ )	Very strong $(\xi \Lambda CDM)$	Weak ( $\xi\Lambda$ CDM)	Weak ( $\Lambda$ CDM)	Positive ( $\Lambda$ CDM)	Positive ( $\xi\Lambda$ CDM)

TABLE II. Constraints on selected cosmological parameters of the  $\xi\Lambda\text{CDM}$  model. Constraints are reported as 68% CL intervals, unless they are quoted as upper/lower limits, in which case they represent 95% CL upper/lower limits. The horizontal lines separating the final three parameters ( $H_0$ ,  $\sigma_8$ , and  $S_8$ ) from the above ones highlight the fact that these three parameters are derived. The second-last row, separated from the above ones by a thicker line, reports  $\ln B$ , the natural logarithm of the Bayes factor computed with respect to  $\Lambda\text{CDM}$  for each of the datasets in question. A positive [respectively negative] value of  $\ln B$  indicates that the  $\xi\Lambda\text{CDM}$  [respectively  $\Lambda\text{CDM}$ ] model is preferred. The final row quantifies the strength of the preference for either the  $\xi\Lambda\text{CDM}$  model or the  $\Lambda\text{CDM}$  model (as appropriate given the sign of  $\ln B$ , and indicated in brackets) using the modified Jeffreys scale discussed in the text.

 $\xi\Lambda$ CDM scenario. Such a preference is driven by the fact that a non-zero coupling  $\xi$  will reduce the large value of  $\Omega_m$  required if the DE EoS is allowed to vary in the w > -1 region. As we saw earlier for the  $\xi \Lambda CDM$  model, adding low-redshift data decreases the central value of  $H_0$ , but it also reduces the significance of the Hubble tension between Planck+BAO and R19. Interestingly, we see that in case of Planck+ BAO and Planck+Pantheon there is also a preference for w > -1 at about three standard deviations. This preference is also suggested by the Planck+R19 dataset. As a matter of fact, in the case of interacting dark energy, quintessence models agree with observations and also reduce the significance of the Hubble tension. When considering the All19 dataset combination, we find  $H_0 = 69.8 \pm 0.8 \text{ km/s/Mpc}$ , and again as in the case of the  $\xi\Lambda$ CDM model the  $H_0$  tension is reduced to slightly more than  $2.5\sigma$ .

Bayesian evidence considerations, however, overall disfavour the  $\xi q {\rm CDM}$  model compared to  $\Lambda {\rm CDM}$ . The extra parameter, w, is what is penalizing the  $\xi q {\rm CDM}$  model. While the improvement in fit within the  $\xi \Lambda {\rm CDM}$  model was sufficient to justify the extra parameter  $\xi$ , this is no longer the case in this model when taking into account the two extra parameters  $\xi$  and w. In fact, except for the Planck+R19 dataset combination, all other dataset combinations (including Planck alone) favour  $\Lambda {\rm CDM}$ , with strength ranging from weak (Planck and All19) to positive (Planck+lensing, Planck+BAO, and Planck+Pantheon), with the largest negative value of  $\ln B$  being  $\ln B = -2.6$  for the Planck+Pantheon dataset combination.

#### C. Coupled phantom: $\xi p$ CDM model

The last model explored here is the one in which the DE EoS varies within the phantom region, w < -1. Therefore, to avoid instabilities, the coupling  $\xi$  must be positive. The constraints on this model are shown in Tab. IV.

Notice from the right panels of Fig. 1 and Fig. 2 that (i) the current amount of  $\Omega_m h^2$  is slightly larger than within the  $\Lambda$ CDM case [see also Eq. (4)]; and (ii) the value of the Hubble constant is also always much larger than in the canonical  $\Lambda$ CDM. This is due to the well-known fact that when w is allowed to vary in the phantom region, the parameter  $H_0$  must be increased to not to affect the location of the CMB acoustic peaks. Consequently, we always obtain an upper bound on  $\xi$  rather than a preferred region, as the presence of a non-zero coupling  $\xi$ drives the value of  $\Omega_m h^2$  to values even larger than those obtained when w is not constant and is allowed to vary within the w < -1 region freely. Also in this case, as for the  $\xi\Lambda$ CDM and  $\xi q$ CDM models, the cold DM energy density as last-scattering is essentially unchanged with respect to  $\Lambda$ CDM, which is why the model can fit *Planck* data well.

Parameters	Planck	Planck	Planck	Planck	Planck	All19
		+R19	+lensing	+BAO	+ Pantheon	
$\Omega_b h^2$	$0.0224 \pm 0.0002$	$0.0224 \pm 0.0002$	$0.0224 \pm 0.0001$	$0.0224 \pm 0.0001$	$0.0224 \pm 0.0002$	$0.0224 \pm 0.0001$
$\Omega_c h^2$	< 0.099	< 0.045	< 0.091	< 0.099	< 0.099	< 0.087
ξ	$-0.63^{+0.06}_{-0.22}$	$-0.73^{+0.05}_{-0.10}$	$-0.61^{+0.08}_{-0.22}$	$-0.59^{+0.09}_{-0.25}$	$-0.58^{+0.10}_{-0.26}$	$-0.59^{+0.10}_{-0.23}$
w	< -0.69	$-0.95^{+0.01}_{-0.05}$	< -0.71	$-0.84^{+0.09}_{-0.07}$	$-0.84^{+0.09}_{-0.05}$	$-0.87^{+0.08}_{-0.05}$
$H_0 [{ m km/s/Mpc}]$	$69.8^{+4.0}_{-2.5}$	$73.3^{+1.2}_{-1.0}$	$69.9^{+3.7}_{-2.5}$	$68.6 \pm 1.4$	$68.3 \pm 1.0$	$69.8 \pm 0.7$
$\sigma_8$	$2.61^{+0.69}_{-1.70}$	$3.43^{+0.94}_{-1.30}$	$2.48^{+0.63}_{-1.60}$	$2.31_{-1.40}^{+0.56}$	$2.21_{-1.30}^{+0.46}$	$2.3_{-1.3}^{+0.5}$
$S_8$	$1.43^{+0.29}_{-0.46}$	$1.63^{+0.31}_{-0.26}$	$1.39^{+0.23}_{-0.44}$	$1.35^{+0.24}_{-0.45}$	$1.33^{+0.20}_{-0.44}$	$1.34_{-0.42}^{+0.19}$
$\ln B$	-0.8	7.4	-1.3	-1.8	-2.6	-0.3
Strength	Weak ( $\Lambda$ CDM)	Very strong $(\xi q CDM)$	Positive ( $\Lambda$ CDM)	Positive ( $\Lambda$ CDM)	Positive ( $\Lambda$ CDM)	Weak ( $\Lambda$ CDM)

TABLE III. As in Tab. II, for the  $\xi q$ CDM model.

itself.

When including low-redshift BAO and Pantheon measurements, the net effect is to bring the mean value of the DE EoS w very close to -1. Consequently, the value of  $H_0$  also gets closer to its standard mean value within the  $\Lambda$ CDM case, albeit remaining larger than the latter. In any case, we confirm that the  $H_0$  tension is reduced with non-minimal dark energy physics also when low-redshift data are included. When considering the All19 dataset combination, we find  $H_0 = 69.8 \pm 0.7$  km/s/Mpc, and again as in the case of the  $\xi\Lambda$ CDM and  $\xi q$ CDM models the  $H_0$  tension is reduced to slightly more than  $2.5\sigma$ .

As we saw previously with the  $\xi q$ CDM model, Bayesian evidence considerations overall disfavour the  $\xi p$ CDM model compared to  $\Lambda$ CDM, even more so than they did for the  $\xi q$ CDM model. With the exception of the Planck+R19 dataset combination, all other dataset combinations favour  $\Lambda$ CDM, with strength ranging from positive (Planck, Planck+lensing, All19), to strong (Planck+BAO), to very strong (Planck+Pantheon), with the largest negative value of  $\ln B$  being  $\ln B = -5.2$  for the Planck+Pantheon dataset combination.

For the sake of comparison, in In Tab. V we report constraints on selected parameters of the three interacting dark energy models we have considered and compare them to the constraints instead obtained assuming  $\Lambda$ CDM. We do this only for the *Planck* dataset.

Finally, using the full non-Gaussian posterior on  $H_0$ , we compute the tension with the local measurement of R19, quoted in terms of number of  $\sigma$ s, for all possible combinations of the three interacting dark energy models and six dataset combinations studied in the paper. These numbers are reported in Tab. VI. As we see, the tension is at a level larger than  $3\sigma$  only for the Planck+Pantheon dataset combination for all three models (even for the Planck+BAO dataset combination the tension always remains below the  $2.9\sigma$  level). On the other hand, when considering the All19 dataset combination, the tension

reaches at most the  $2.7\sigma$  level, confirming our earlier claim that the residual tension in most cases could almost be justified by a statistical fluctuation.

### V. CONCLUSIONS

In this work, we have re-examined the hotly debated  $H_0$  tension in light of the state-of-the-art high- and low-redshift cosmological datasets, within the context of extended dark energy models. In particular, we have considered interacting dark energy scenarios, featuring interactions between dark matter (DM) and dark energy (DE), allowing for more freedom in the dark energy sector compared to our earlier work [225], by not restricting the dark energy equation of state to being that of a cosmological constant. Early-time superhorizon instability considerations impose stability conditions on the DM-DE coupling  $\xi$  and the DE EoS w, which we have carefully taken into account.

The most important outcome of our studies is the fact that within these non-minimal DE cosmologies, the long-standing  $H_0$  tension is alleviated to some extent. For most of the models and dataset combinations considered, we find indications for a non-zero DM-DE coupling, with a significance that varies depending on whether or not we include low-redshift BAO and SNeIa data. When we allow the DE EoS w to change, we find that the  $H_0$ -w degeneracy strongly dominates over the  $H_0$ - $\xi$  one. This implies that the  $H_0$  tension is more efficiently solved in the coupled phantom  $\xi p$ CDM model with  $\xi > 0$  and w < -1 rather than in the coupled quintessence  $\xi q$ CDM model

Parameters	Planck	Planck	Planck	Planck	Planck	All19
		+R19	+lensing	+BAO	+ Pantheon	
$\Omega_b h^2$	$0.0224 \pm 0.0002$	$0.0224 \pm 0.0002$	$0.0224 \pm 0.0002$	$0.0224 \pm 0.0001$	$0.0224 \pm 0.00012$	$0.0224 \pm 0.0001$
$\Omega_c h^2$	$0.132^{+0.005}_{-0.012}$	$0.133^{+0.006}_{-0.012}$	$0.133^{+0.006}_{-0.012}$	$0.134^{+0.007}_{-0.012}$	$0.134^{+0.006}_{-0.012}$	$0.132^{+0.006}_{-0.012}$
ξ	< 0.248	< 0.277	< 0.258	< 0.295	< 0.295	< 0.288
w	$-1.59^{+0.18}_{-0.33}$	$-1.26 \pm 0.06$	$-1.57^{+0.19}_{-0.32}$	$-1.10^{+0.07}_{-0.04}$	$-1.08^{+0.05}_{-0.04}$	$-1.12^{+0.05}_{-0.04}$
$H_0[{ m km/s/Mpc}]$	> 70.4	$74.1 \pm 1.4$	$85.0^{+10.0}_{-5.0}$	$68.8^{+1.1}_{-1.5}$	$68.3 \pm 1.0$	$69.8 \pm 0.7$
$\sigma_8$	$0.88 \pm 0.08$	$0.80^{+0.06}_{-0.04}$	$0.87 \pm 0.08$	$0.75 \pm 0.05$	$0.76^{+0.05}_{-0.04}$	$0.76^{+0.06}_{-0.04}$
$S_8$	$0.74 \pm 0.04$	$0.78 \pm 0.03$	$0.74 \pm 0.04$	$0.79 \pm 0.03$	$0.80 \pm 0.03$	$0.79^{+0.03}_{-0.02}$
$\ln B$	-1.3	5.6	-1.6	-4.5	-5.2	-2.7
Strength	Positive ( $\Lambda \text{CDM}$ )	Very strong $(\xi p CDM)$	Positive ( $\Lambda$ CDM)	Strong ( $\Lambda$ CDM)	Very strong ( $\Lambda$ CDM)	Positive ( $\Lambda$ CDM)

TABLE IV. As in Tab. II, for the  $\xi p$ CDM model.

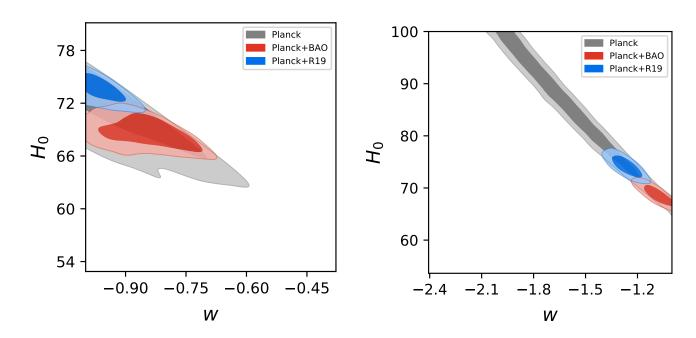


FIG. 2. Left (right) panel: 68% and 95% CL allowed regions in the  $(w, H_0)$  plane for the  $\xi q$ CDM ( $\xi p$ CDM) model For Planck alone, Planck+BAO, and Planck+R19. Note the marginal overlap between the Planck+BAO and Planck+R19 confidence regions indicating an easing of the Hubble tension.

with  $\xi < 0$  and w > -1, due to the phantom character of the DE rather than due to the presence of the DM-DE interaction.

The inclusion of low-redshift BAO and SNe data (whose results the reader can find in the two rightmost columns of Tab. II, Tab. III, and Tab. IV) somewhat mildens all the previous findings, although it is worth remarking that the  $H_0$  tension is still alleviated even in these cases. It is also intriguing to see that within the coupled quintessence  $\xi q$ CDM model with  $\xi < 0$  and w > -1, the indication for a non-zero DM-DE coupling

persists even when low-redshift data is included. Interestingly, evidence for w>-1 at three standard deviations is present when BAO or SNeIa data are included.

Bayesian evidence considerations overall appear to disfavour the interacting models considered, although these conclusions depend very much on which of the three models and six dataset combinations one considers. For instance, the  $\xi\Lambda {\rm CDM}$  model with 7 parameters appears to fare rather well when compared to  $\Lambda {\rm CDM}$ , being favoured against  $\Lambda {\rm CDM}$  for all dataset combinations except Planck+BAO and Planck+Pantheon. In partic-

Parameters	$\Lambda \mathrm{CDM}$	$\xi\Lambda { m CDM}$	$\xi q {\rm CDM}$	$\xi p \mathrm{CDM}$
$\Omega_b h^2$	$0.0224 \pm 0.0002$	$0.0224 \pm 0.0002$	$0.0224 \pm 0.0002$	$0.0224 \pm 0.0002$
$\Omega_c h^2$	$0.120 \pm 0.001$	< 0.105	< 0.099	$0.132^{+0.005}_{-0.012}$
ξ	0	$-0.54^{+0.12}_{-0.28}$	$-0.63^{+0.06}_{-0.22}$	< 0.248
w	-1	-0.999	< -0.69	$-1.59^{+0.18}_{-0.33}$
$H_0[{ m km/s/Mpc}]$	$67.3 \pm 0.6$	$72.8^{+3.0}_{-1.5}$	$69.8_{-2.5}^{+4.0}$	> 70.4
$\sigma_8$	$0.81 \pm 0.01$	$2.27^{+0.40}_{-1.40}$	$2.61^{+0.69}_{-1.70}$	$0.88 \pm 0.08$
$S_8$	$0.83 \pm 0.02$	$1.30^{+0.17}_{-0.44}$	$1.43^{+0.29}_{-0.46}$	$0.74 \pm 0.04$

TABLE V. Constraints on selected parameters of the  $\Lambda$ CDM,  $\xi$  $\Lambda$ CDM,  $\xi$  $\eta$ CDM, and  $\xi$  $\eta$ CDM models, using the *Planck* dataset alone. Constraints are reported as 68% CL intervals, unless they are quoted as upper/lower limits, in which case they represent 95% CL upper/lower limits.

Dataset	$\xi\Lambda \mathrm{CDM}$	$\xi q \text{CDM}$	$\xi p \text{CDM}$
Planck	$0.4\sigma$	$1.0\sigma$	$0.5\sigma$
Planck + R19	$< 0.1\sigma$	$0.4\sigma$	$< 0.1\sigma$
Planck + lensing	$0.4\sigma$	$1.0\sigma$	$2.1\sigma$
$Planck\!+\!BAO$	$2.7\sigma$	$2.7\sigma$	$2.9\sigma$
Planck + Pantheon	$3.3\sigma$	$3.3\sigma$	$3.3\sigma$
All19	$2.5\sigma$	$2.7\sigma$	$2.7\sigma$

TABLE VI. Level of tension between the inferred value of  $H_0$  and the R19 local measurements, quoted in terms of number of  $\sigma$ s, for all possible combinations of the three interacting dark energy models and six dataset combinations studied in the paper.

ular, when combining all datasets together (the All19 combination), we find an overall positive preference for the  $\xi\Lambda\text{CDM}$  model over  $\Lambda\text{CDM}$ . The situation is much less favourable for the coupled quintessence and coupled phantom models with 8 parameters, which are always disfavoured (even rather strongly) against  $\Lambda\text{CDM}$  (the only exception being when considering the Planck+R19 dataset combination). Overall, we conclude that the  $\xi\Lambda\text{CDM}$  model can still be considered an interesting solution to the  $H_0$  tension even when low-redshift datasets and Bayesian evidence considerations are taken into account. This is the main result of our paper.

As a word of caution, the full procedure which leads to the BAO constraints carried out by the different collaborations might be not necessarily valid in extended DE models such as the ones explored here. For instance, the BOSS collaboration, in Ref. [254], advises caution when using their BAO measurements (both the pre- and post-reconstruction measurements) in more exotic dark energy cosmologies (see also [255] for related work exploring similar biases). Hence, BAO constraints themselves might need to be revised in a non-trivial manner when applied to constrain extended dark energy cosmologies. We plan to explore these and related issues in future work.

Overall, our results suggest that non-minimal modifications to the dark energy sector, such as those considered in our work, are still an intriguing route towards addressing the  $H_0$  tension. As it is likely that such tension will persist in the near future, we believe that further investigations along this line are worthwhile and warranted.

#### ACKNOWLEDGMENTS

E.D.V. acknowledges support from the European Research Council in the form of a Consolidator Grant with number 681431. A.M. is supported by TASP, iniziativa specifica INFN. O.M. is supported by the Spanish grants FPA2017-85985-P and SEV-2014-0398 of the MINECO and the European Union's Horizon 2020 research and innovation program under the grant agreements No.690575 and 67489. S.V. is supported by the Isaac Newton Trust and the Kavli Foundation through a Newton-Kavli fellowship, and acknowledges a College Research Associateship at Homerton College, University of Cambridge. This work is based on observations obtained with Planck (www.esa.int/Planck), an ESA science mission with instruments and contributions directly funded by ESA Member States, NASA, and Canada. We acknowledge use of the Planck Legacy Archive.

#### **APPENDIX**

Because there are strong correlations between certain parameters in all three interacting dark energy models studied, triangular plots showing the joint posteriors between these parameters might be more informative than the tables we presented. The most correlated parameters are  $\Omega_c h^2$ ,  $\xi$ , w (where applicable), as well as the derived parameters  $H_0$  and  $\Omega_m$ . Here, we show triangular plots of the joint posteriors of these parameters within the three models studied, which clearly highlight the strong correlations at play.

- SUPERNOVA SEARCH TEAM collaboration, A. G. Riess et al., Observational evidence from supernovae for an accelerating universe and a cosmological constant, Astron. J. 116 (1998) 1009–1038, [astro-ph/9805201].
- [2] SUPERNOVA COSMOLOGY PROJECT collaboration, S. Perlmutter et al., Measurements of Omega and Lambda from 42 high redshift supernovae, Astrophys. J. 517 (1999) 565-586, [astro-ph/9812133].
- [3] J. Dunkley et al., The Atacama Cosmology Telescope: Cosmological Parameters from the 2008 Power Spectra, Astrophys. J. 739 (2011) 52, [1009.0866].
- [4] WMAP collaboration, G. Hinshaw et al., Nine-Year Wilkinson Microwave Anisotropy Probe (WMAP) Observations: Cosmological Parameter Results, Astrophys. J. Suppl. 208 (2013) 19, [1212.5226].
- [5] Planck collaboration, P. A. R. Ade et al., Planck 2013 results. XVI. Cosmological parameters, Astron. Astrophys. 571 (2014) A16, [1303.5076].
- [6] SPT collaboration, K. T. Story et al., A Measurement of the Cosmic Microwave Background Gravitational Lensing Potential from 100 Square Degrees of SPTpol Data, Astrophys. J. 810 (2015) 50, [1412.4760].
- [7] PLANCK collaboration, P. A. R. Ade et al., Planck 2015 results. XIII. Cosmological parameters, Astron. Astrophys. 594 (2016) A13, [1502.01589].
- [8] BOSS collaboration, S. Alam et al., The clustering of galaxies in the completed SDSS-III Baryon Oscillation Spectroscopic Survey: cosmological analysis of the DR12 galaxy sample, Mon. Not. Roy. Astron. Soc. 470 (2017) 2617–2652, [1607.03155].
- [9] DES collaboration, M. A. Troxel et al., Dark Energy Survey Year 1 results: Cosmological constraints from cosmic shear, Phys. Rev. D98 (2018) 043528, [1708.01538].
- [10] PLANCK collaboration, N. Aghanim et al., Planck 2018 results. VI. Cosmological parameters, 1807.06209.
- [11] W. L. Freedman, Cosmology at a Crossroads, Nat. Astron. 1 (2017) 0121, [1706.02739].
- [12] E. Di Valentino, Crack in the cosmological paradigm, Nat. Astron. 1 (2017) 569–570, [1709.04046].
- [13] E. Di Valentino and S. Bridle, Exploring the Tension between Current Cosmic Microwave Background and Cosmic Shear Data, Symmetry 10 (2018) 585.
- [14] A. G. Riess, S. Casertano, W. Yuan, L. M. Macri and D. Scolnic, Large Magellanic Cloud Cepheid Standards Provide a 1% Foundation for the Determination of the Hubble Constant and Stronger Evidence for Physics Beyond LambdaCDM, 1903.07603.
- [15] N. Jackson, The Hubble Constant, Living Rev. Rel. 10 (2007) 4, [0709.3924].
- [16] L. Verde, T. Treu and A. G. Riess, Tensions between the Early and the Late Universe, 2019, 1907.10625.

- [17] D. N. Spergel, R. Flauger and R. Hložek, *Planck Data Reconsidered*, *Phys. Rev.* **D91** (2015) 023518, [1312.3313].
- [18] G. E. Addison, Y. Huang, D. J. Watts, C. L. Bennett, M. Halpern, G. Hinshaw et al., Quantifying discordance in the 2015 Planck CMB spectrum, Astrophys. J. 818 (2016) 132, [1511.00055].
- [19] Planck collaboration, N. Aghanim et al., Planck intermediate results. LI. Features in the cosmic microwave background temperature power spectrum and shifts in cosmological parameters, Astron. Astrophys. 607 (2017) A95, [1608.02487].
- [20] M. Lattanzi, C. Burigana, M. Gerbino, A. Gruppuso, N. Mandolesi, P. Natoli et al., On the impact of large angle CMB polarization data on cosmological parameters, JCAP 1702 (2017) 041, [1611.01123].
- [21] Y. Huang, G. E. Addison, J. L. Weiland and C. L. Bennett, Assessing Consistency Between WMAP 9-year and Planck 2015 Temperature Power Spectra, Astrophys. J. 869 (2018) 38, [1804.05428].
- [22] Nearby Supernova factory collaboration, M. Rigault et al., Evidence of Environmental Dependencies of Type Ia Supernovae from the Nearby Supernova Factory indicated by Local Hα, Astron. Astrophys. 560 (2013) A66, [1309.1182].
- [23] M. Rigault et al., Confirmation of a Star Formation Bias in Type Ia Supernova Distances and its Effect on Measurement of the Hubble Constant, Astrophys. J. 802 (2015) 20, [1412.6501].
- [24] D. M. Scolnic et al., The Complete Light-curve Sample of Spectroscopically Confirmed SNe Ia from Pan-STARRS1 and Cosmological Constraints from the Combined Pantheon Sample, Astrophys. J. 859 (2018) 101, [1710.00845].
- [25] D. O. Jones et al., Should Type Ia Supernova Distances be Corrected for their Local Environments?, Astrophys. J. 867 (2018) 108, [1805.05911].
- [26] NEARBY SUPERNOVA FACTORY collaboration, M. Rigault et al., Strong Dependence of Type Ia Supernova Standardization on the Local Specific Star Formation Rate, 1806.03849.
- [27] G. Efstathiou, H0 Revisited, Mon. Not. Roy. Astron. Soc. 440 (2014) 1138–1152, [1311.3461].
- [28] W. Cardona, M. Kunz and V. Pettorino, Determining H<sub>0</sub> with Bayesian hyper-parameters, JCAP 1703 (2017) 056, [1611.06088].
- [29] S. M. Feeney, D. J. Mortlock and N. Dalmasso, Clarifying the Hubble constant tension with a Bayesian hierarchical model of the local distance ladder, Mon. Not. Roy. Astron. Soc. 476 (2018) 3861–3882, [1707.00007].

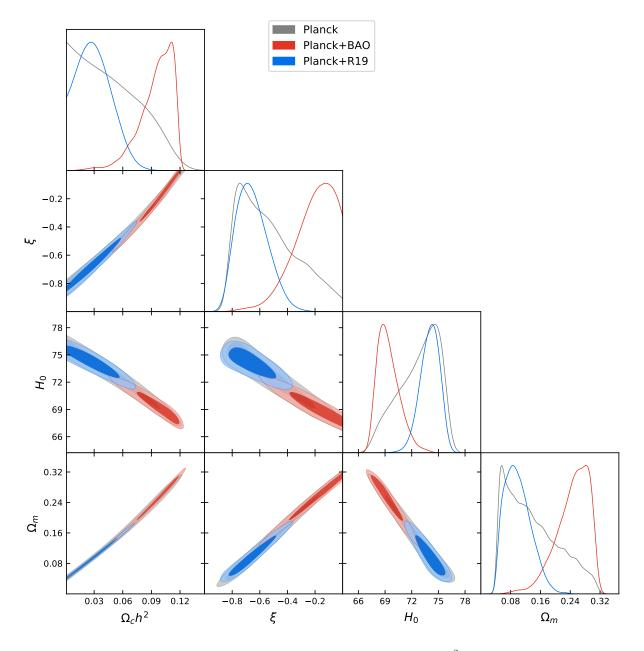


FIG. 3. Triangular plot showing the 2D joint and 1D marginalized posteriors of  $\Omega_c h^2$ ,  $\xi$ ,  $H_0$ , and  $\Omega_m$ , obtained assuming the coupled vacuum  $\xi\Lambda$ CDM model, for the Planck (grey contours), Planck+BAO (red contours), and Planck+R19 (blue contours) dataset combinations. The plot clearly highlights the strong correlations between these parameters.

- [30] S. Dhawan, S. W. Jha and B. Leibundgut, Measuring the Hubble constant with Type Ia supernovae as near-infrared standard candles, Astron. Astrophys. 609 (2018) A72, [1707.00715].
- [31] B. Follin and L. Knox, Insensitivity of the distance ladder Hubble constant determination to Cepheid calibration modelling choices, Mon. Not. Roy. Astron. Soc. 477 (2018) 4534–4542, [1707.01175].
- [32] A. Gómez-Valent and L. Amendola, H<sub>0</sub> from cosmic chronometers and Type Ia supernovae, with Gaussian Processes and the novel Weighted Polynomial Regression method, JCAP 1804 (2018) 051, [1802.01505].
- [33] S. Birrer et al., H0LiCOW IX. Cosmographic analysis of the doubly imaged quasar SDSS 1206+4332 and a new measurement of the Hubble constant, Mon. Not. Roy. Astron. Soc. 484 (2019) 4726, [1809.01274].
- [34] CSP collaboration, C. R. Burns et al., The Carnegie Supernova Project: Absolute Calibration and the Hubble Constant, Astrophys. J. 869 (2018) 56, [1809.06381].
- [35] R. Jimenez, A. Cimatti, L. Verde, M. Moresco and B. Wandelt, The local and distant Universe: stellar ages and H<sub>0</sub>, JCAP 1903 (2019) 043, [1902.07081].
- [36] T. Collett, F. Montanari and S. Rasanen, Model-independent determination of  $H_0$  and  $\Omega_{K0}$  from

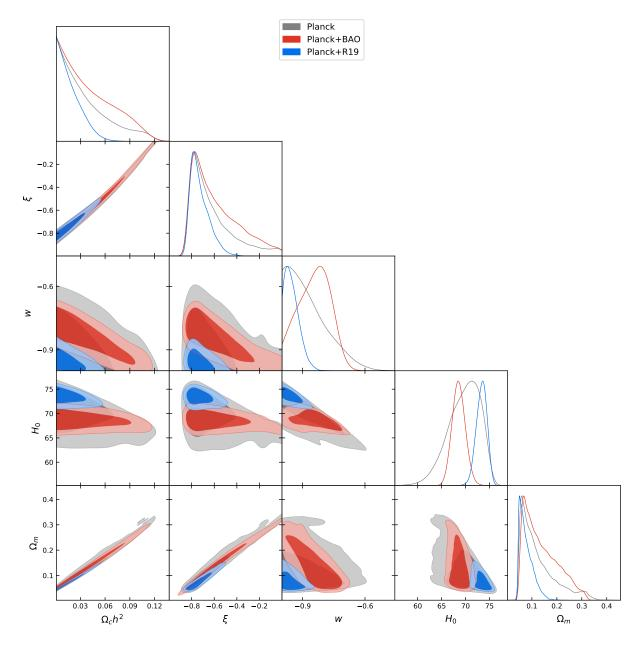


FIG. 4. Triangular plot showing the 2D joint and 1D marginalized posteriors of  $\Omega_c h^2$ ,  $\xi$ , w  $H_0$ , and  $\Omega_m$ , obtained assuming the coupled quintessence  $\xi q$ CDM model, for the Planck (grey contours), Planck+BAO (red contours), and Planck+R19 (blue contours) dataset combinations. The plot clearly highlights the strong correlations between these parameters.

- strong lensing and type Ia supernovae, 1905.09781.
  [37] K. C. Wong et al., H0LiCOW XIII. A 2.4%
  measurement of H<sub>0</sub> from lensed quasars: 5.3σ tension
  between early and late-Universe probes, 1907.04869.
- [38] W. L. Freedman et al., The Carnegie-Chicago Hubble Program. VIII. An Independent Determination of the Hubble Constant Based on the Tip of the Red Giant Branch, 1907.05922.
- [39] K. Liao, A. Shafieloo, R. E. Keeley and E. V. Linder, A model-independent determination of the Hubble constant from lensed quasars and supernovae using Gaussian process, 1908.04967.
- [40] M. J. Reid, D. W. Pesce and A. G. Riess, An Improved Distance to NGC 4258 and its Implications for the Hubble Constant, 1908.05625.
- [41] I. Jee, S. Suyu, E. Komatsu, C. D. Fassnacht, S. Hilbert and L. V. E. Koopmans, A measurement of the Hubble constant from angular diameter distances to two gravitational lenses, 1909.06712.
- [42] E. Di Valentino, A. Melchiorri and J. Silk, Reconciling Planck with the local value of H<sub>0</sub> in extended parameter space, Phys. Lett. B761 (2016) 242–246, [1606.00634].
- [43] J. L. Bernal, L. Verde and A. G. Riess, *The trouble with H\_0, JCAP* **1610** (2016) 019, [1607.05617].

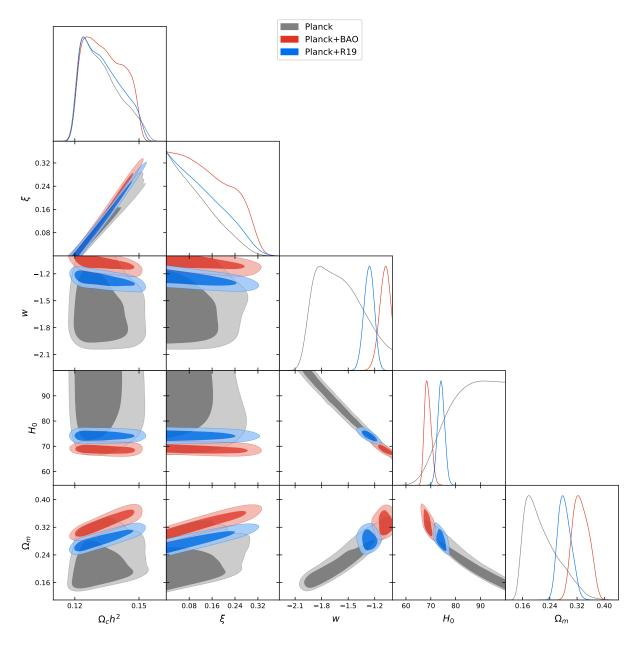


FIG. 5. Triangular plot showing the 2D joint and 1D marginalized posteriors of  $\Omega_c h^2$ ,  $\xi$ , w,  $H_0$ , and  $\Omega_m$ , obtained assuming the coupled phantom  $\xi p$ CDM model, for the *Planck* (grey contours), *Planck+BAO* (red contours), and *Planck+R19* (blue contours) dataset combinations. The plot clearly highlights the strong correlations between these parameters.

- [44] S. Vagnozzi, New physics in light of the H<sub>0</sub> tension: an alternative view, 1907.07569.
- [45] U. Alam, S. Bag and V. Sahni, Constraining the Cosmology of the Phantom Brane using Distance Measures, Phys. Rev. D95 (2017) 023524, [1605.04707].
- [46] Q.-G. Huang and K. Wang, How the dark energy can reconcile Planck with local determination of the Hubble constant, Eur. Phys. J. C76 (2016) 506, [1606.05965].
- [47] P. Ko and Y. Tang, Light dark photon and fermionic dark radiation for the Hubble constant and the structure formation, Phys. Lett. B762 (2016) 462–466, [1608.01083].
- [48] T. Karwal and M. Kamionkowski, Dark energy at early times, the Hubble parameter, and the string axiverse, Phys. Rev. D94 (2016) 103523, [1608.01309].
- [49] Z. Chacko, Y. Cui, S. Hong, T. Okui and Y. Tsai, Partially Acoustic Dark Matter, Interacting Dark Radiation, and Large Scale Structure, JHEP 12 (2016) 108, [1609.03569].
- [50] G.-B. Zhao et al., Dynamical dark energy in light of the latest observations, Nat. Astron. 1 (2017) 627–632, [1701.08165].
- [51] S. Vagnozzi, E. Giusarma, O. Mena, K. Freese, M. Gerbino, S. Ho et al., Unveiling ν secrets with cosmological data: neutrino masses and mass

- hierarchy, Phys. Rev. **D96** (2017) 123503, [1701.08172].
- [52] P. Agrawal, F.-Y. Cyr-Racine, L. Randall and J. Scholtz, *Dark Catalysis*, *JCAP* **1708** (2017) 021, [1702.05482].
- [53] M. Benetti, L. L. Graef and J. S. Alcaniz, Do joint CMB and HST data support a scale invariant spectrum?, JCAP 1704 (2017) 003, [1702.06509].
- [54] L. Feng, J.-F. Zhang and X. Zhang, A search for sterile neutrinos with the latest cosmological observations, Eur. Phys. J. C77 (2017) 418, [1703.04884].
- [55] M.-M. Zhao, D.-Z. He, J.-F. Zhang and X. Zhang, Search for sterile neutrinos in holographic dark energy cosmology: Reconciling Planck observation with the local measurement of the Hubble constant, Phys. Rev. D96 (2017) 043520, [1703.08456].
- [56] E. Di Valentino, A. Melchiorri, E. V. Linder and J. Silk, Constraining Dark Energy Dynamics in Extended Parameter Space, Phys. Rev. D96 (2017) 023523, [1704.00762].
- [57] S. Gariazzo, M. Escudero, R. Diamanti and O. Mena, Cosmological searches for a noncold dark matter component, Phys. Rev. D96 (2017) 043501, [1704.02991].
- [58] Y. Dirian, Changing the Bayesian prior: Absolute neutrino mass constraints in nonlocal gravity, Phys. Rev. D96 (2017) 083513, [1704.04075].
- [59] L. Feng, J.-F. Zhang and X. Zhang, Searching for sterile neutrinos in dynamical dark energy cosmologies, Sci. China Phys. Mech. Astron. 61 (2018) 050411, [1706.06913].
- [60] J. Renk, M. Zumalacárregui, F. Montanari and A. Barreira, Galileon gravity in light of ISW, CMB, BAO and H<sub>0</sub> data, JCAP 1710 (2017) 020, [1707.02263].
- [61] W. Yang, S. Pan and A. Paliathanasis, Latest astronomical constraints on some non-linear parametric dark energy models, Mon. Not. Roy. Astron. Soc. 475 (2018) 2605–2613, [1708.01717].
- [62] M. A. Buen-Abad, M. Schmaltz, J. Lesgourgues and T. Brinckmann, *Interacting Dark Sector and Precision Cosmology*, JCAP 1801 (2018) 008, [1708.09406].
- [63] M. Raveri, W. Hu, T. Hoffman and L.-T. Wang, Partially Acoustic Dark Matter Cosmology and Cosmological Constraints, Phys. Rev. D96 (2017) 103501, [1709.04877].
- [64] E. Di Valentino, E. V. Linder and A. Melchiorri, Vacuum phase transition solves the H<sub>0</sub> tension, Phys. Rev. D97 (2018) 043528, [1710.02153].
- [65] E. Di Valentino, C. Bøehm, E. Hivon and F. R. Bouchet, Reducing the  $H_0$  and  $\sigma_8$  tensions with Dark Matter-neutrino interactions, Phys. Rev. **D97** (2018) 043513, [1710.02559].
- [66] N. Khosravi, S. Baghram, N. Afshordi and N. Altamirano, H<sub>0</sub> tension as a hint for a transition in gravitational theory, Phys. Rev. **D99** (2019) 103526, [1710.09366].
- [67] S. Peirone, N. Frusciante, B. Hu, M. Raveri and A. Silvestri, Do current cosmological observations rule out all Covariant Galileons?, Phys. Rev. D97 (2018) 063518, [1711.04760].
- [68] M. Benetti, L. L. Graef and J. S. Alcaniz, The  $H_0$  and  $\sigma_8$  tensions and the scale invariant spectrum, JCAP **1807** (2018) 066, [1712.00677].

- [69] E. Mörtsell and S. Dhawan, Does the Hubble constant tension call for new physics?, JCAP 1809 (2018) 025, [1801.07260].
- [70] S. Vagnozzi, S. Dhawan, M. Gerbino, K. Freese, A. Goobar and O. Mena, Constraints on the sum of the neutrino masses in dynamical dark energy models with  $w(z) \geq -1$  are tighter than those obtained in  $\Lambda$  CDM, Phys. Rev. **D98** (2018) 083501, [1801.08553]
- [71] R. C. Nunes, Structure formation in f(T) gravity and a solution for H<sub>0</sub> tension, JCAP **1805** (2018) 052, [1802.02281].
- [72] V. Poulin, K. K. Boddy, S. Bird and M. Kamionkowski, Implications of an extended dark energy cosmology with massive neutrinos for cosmological tensions, Phys. Rev. D97 (2018) 123504, [1803.02474].
- [73] S. Kumar, R. C. Nunes and S. K. Yadav, Cosmological bounds on dark matter-photon coupling, Phys. Rev. D98 (2018) 043521, [1803.10229].
- [74] A. Banihashemi, N. Khosravi and A. H. Shirazi, Ups and Downs in Dark Energy: phase transition in dark sector as a proposal to lessen cosmological tensions, 1808.02472.
- [75] F. D'Eramo, R. Z. Ferreira, A. Notari and J. L. Bernal, Hot Axions and the H<sub>0</sub> tension, JCAP 1811 (2018) 014, [1808.07430].
- [76] R.-Y. Guo, J.-F. Zhang and X. Zhang, Can the H<sub>0</sub> tension be resolved in extensions to ΛCDM cosmology?, JCAP 1902 (2019) 054, [1809.02340].
- [77] L. L. Graef, M. Benetti and J. S. Alcaniz, Primordial gravitational waves and the H0-tension problem, Phys. Rev. D99 (2019) 043519, [1809.04501].
- [78] W. Yang, S. Pan, E. Di Valentino, E. N. Saridakis and S. Chakraborty, Observational constraints on one-parameter dynamical dark-energy parametrizations and the H<sub>0</sub> tension, Phys. Rev. D99 (2019) 043543, [1810.05141].
- [79] A. Banihashemi, N. Khosravi and A. H. Shirazi, Ginzburg-Landau Theory of Dark Energy: A Framework to Study Both Temporal and Spatial Cosmological Tensions Simultaneously, Phys. Rev. D99 (2019) 083509, [1810.11007].
- [80] K. Aylor, M. Joy, L. Knox, M. Millea, S. Raghunathan and W. L. K. Wu, Sounds Discordant: Classical Distance Ladder & ΛCDM -based Determinations of the Cosmological Sound Horizon, Astrophys. J. 874 (2019) 4, [1811.00537].
- [81] V. Poulin, T. L. Smith, T. Karwal and M. Kamionkowski, Early Dark Energy Can Resolve The Hubble Tension, 1811.04083.
- [82] C. D. Kreisch, F.-Y. Cyr-Racine and O. Doré, The Neutrino Puzzle: Anomalies, Interactions, and Cosmological Tensions, 1902.00534.
- [83] K. L. Pandey, T. Karwal and S. Das, Alleviating the  $H_0$  and  $\sigma_8$  anomalies with a decaying dark matter model, 1902.10636.
- [84] K. Vattis, S. M. Koushiappas and A. Loeb, Late universe decaying dark matter can relieve the  $H_0$  tension, 1903.06220.
- [85] E. O. Colgain, Recasting H<sub>0</sub> tension as Ω<sub>m</sub> tension at low z, 1903.11743.
- [86] P. Agrawal, F.-Y. Cyr-Racine, D. Pinner and L. Randall, Rock 'n' Roll Solutions to the Hubble Tension, 1904.01016.

- [87] X.-L. Li, A. Shafieloo, V. Sahni and A. A. Starobinsky, Revisiting Metastable Dark Energy and Tensions in the Estimation of Cosmological Parameters, 1904.03790.
- [88] W. Yang, S. Pan, A. Paliathanasis, S. Ghosh and Y. Wu, Observational constraints of a new unified dark fluid and the H<sub>0</sub> tension, 1904.10436.
- [89] E. O. Colgain and H. Yavartanoo, Testing the Swampland:  $H_0$  tension, 1905.02555.
- [90] R. E. Keeley, S. Joudaki, M. Kaplinghat and D. Kirkby, *Implications of a transition in the dark* energy equation of state for the H<sub>0</sub> and σ<sub>8</sub> tensions, 1905.10198.
- [91] X. Li and A. Shafieloo, Phenomenologically Emergent Dark Energy and Ruling Out Cosmological Constant, 1906, 08275.
- [92] E. Di Valentino, R. Z. Ferreira, L. Visinelli and U. Danielsson, Late time transitions in the quintessence field and the H<sub>0</sub> tension, 1906.11255.
- [93] M. Archidiacono, D. C. Hooper, R. Murgia, S. Bohr, J. Lesgourgues and M. Viel, Constraining Dark Matter – Dark Radiation interactions with CMB, BAO, and Lyman-α, 1907.01496.
- [94] H. Desmond, B. Jain and J. Sakstein, A local resolution of the Hubble tension: The impact of screened fifth forces on the cosmic distance ladder, 1907.03778.
- [95] W. Yang, S. Pan, S. Vagnozzi, E. Di Valentino, D. F. Mota and S. Capozziello, Dawn of the dark: unified dark sectors and the EDGES Cosmic Dawn 21-cm signal, 1907.05344.
- [96] S. Nesseris, D. Sapone and S. Sypsas, Evaporating primordial black holes as varying dark energy, 1907.05608.
- [97] L. Visinelli, S. Vagnozzi and U. Danielsson, Revisiting a negative cosmological constant in light of low-redshift data. 1907.07953.
- [98] Y.-F. Cai, M. Khurshudyan and E. N. Saridakis, Model-independent reconstruction of f(T) gravity from Gaussian Processes and alleviation of the H<sub>0</sub> tension, 1907.10813.
- [99] N. Schöneberg, J. Lesgourgues and D. C. Hooper, The BAO+BBN take on the Hubble tension, 1907.11594.
- [100] S. Pan, W. Yang, E. Di Valentino, A. Shafieloo and S. Chakraborty, Reconciling H<sub>0</sub> tension in a six parameter space?, 1907.12551.
- [101] E. Di Valentino, A. Melchiorri and J. Silk, Cosmological constraints in extended parameter space from the Planck 2018 Legacy release, 1908.01391.
- [102] L. Xiao, L. Zhang, R. An, C. Feng and B. Wang, Fractional Dark Matter decay: cosmological imprints and observational constraints, 1908.02668.
- [103] S. Panpanich, P. Burikham, S. Ponglertsakul and L. Tannukij, Resolving Hubble Tension with Quintom Dark Energy Model, 1908.03324.
- [104] L. Knox and M. Millea, The Hubble Hunter's Guide, 1908.03663.
- [105] S. Ghosh, R. Khatri and T. S. Roy, Dark Neutrino interactions phase out the Hubble tension, 1908.09843.
- [106] M. Escudero and S. J. Witte, A CMB Search for the Neutrino Mass Mechanism and its Relation to the H<sub>0</sub> Tension, 1909.04044.
- [107] S.-F. Yan, P. Zhang, J.-W. Chen, X.-Z. Zhang, Y.-F. Cai and E. N. Saridakis, Interpreting cosmological tensions from the effective field theory of torsional gravity, 1909.06388.

- [108] S. Banerjee, D. Benisty and E. I. Guendelman, Running Vacuum from Dynamical Spacetime Cosmology, 1910.03933.
- [109] W. Yang, S. Pan, R. C. Nunes and D. F. Mota, Dark calling Dark: Interaction in the dark sector in presence of neutrino properties after Planck CMB final release, 1910.08821.
- [110] G. Cheng, Y. Ma, F. Wu, J. Zhang and X. Chen, Testing interacting dark matter and dark energy model with cosmological data, 1911.04520.
- [111] J. Sakstein and M. Trodden, Early dark energy from massive neutrinos – a natural resolution of the Hubble tension, 1911.11760.
- [112] M. Liu, Z. Huang, X. Luo, H. Miao, N. K. Singh and L. Huang, Can Non-standard Recombination Resolve the Hubble Tension?, 1912.00190.
- [113] L. A. Anchordoqui, I. Antoniadis, D. Lüst, J. F. Soriano and T. R. Taylor, H<sub>0</sub> tension and the String Swampland, 1912.00242.
- [114] K. Wang and Q.-G. Huang, Implications for cosmology from Ground-based Cosmic Microwave Background observations, 1912.05491.
- [115] B. Y. D. V. Mazo and A. E. Romano, Combining gravitational and electromagnetic waves observations to investigate the Hubble tension, 1912.12465.
- [116] S. Pan, G. S. Sharov and W. Yang, Field theoretic interpretations of interacting dark energy scenarios and recent observations, 2001.03120.
- [117] W. Yang, E. Di Valentino, S. Pan, S. Basilakos and A. Paliathanasis, Metastable dark energy models in light of Planck 2018: Alleviating the H<sub>0</sub> tension, 2001.04307.
- [118] M.-Z. Lyu, B. S. Haridasu, M. Viel and J.-Q. Xia, H<sub>0</sub> Reconstruction with Type Ia Supernovae, Baryon Acoustic Oscillation and Gravitational Lensing Time-Delay, 2001.08713.
- [119] W. Yang, E. Di Valentino, O. Mena, S. Pan and R. C. Nunes, All-inclusive interacting dark sector cosmologies, 2001.10852.
- [120] V. Marra, L. Amendola, I. Sawicki and W. Valkenburg, Cosmic variance and the measurement of the local Hubble parameter, Phys. Rev. Lett. 110 (2013) 241305, [1303.3121].
- [121] R. Wojtak, A. Knebe, W. A. Watson, I. T. Iliev, S. Heß, D. Rapetti et al., Cosmic variance of the local Hubble flow in large-scale cosmological simulations, Mon. Not. Roy. Astron. Soc. 438 (2014) 1805–1812, [1312.0276].
- [122] H.-Y. Wu and D. Huterer, Sample variance in the local measurements of the Hubble constant, Mon. Not. Roy. Astron. Soc. 471 (2017) 4946–4955, [1706.09723].
- [123] D. Camarena and V. Marra, Impact of the cosmic variance on H<sub>0</sub> on cosmological analyses, Phys. Rev. D98 (2018) 023537, [1805.09900].
- [124] C. A. P. Bengaly, U. Andrade and J. S. Alcaniz, How does an incomplete sky coverage affect the Hubble Constant variance?, 1810.04966.
- [125] R. C. Keenan, A. J. Barger and L. L. Cowie, Evidence for a 300 Megaparsec Scale Under-density in the Local Galaxy Distribution, Astrophys. J. 775 (2013) 62, [1304.2884].
- [126] A. E. Romano, Hubble trouble or Hubble bubble?, Int. J. Mod. Phys. **D27** (2018) 1850102, [1609.04081].

- [127] P. Fleury, C. Clarkson and R. Maartens, How does the cosmic large-scale structure bias the Hubble diagram?, JCAP 1703 (2017) 062, [1612.03726].
- [128] B. L. Hoscheit and A. J. Barger, The KBC Void: Consistency with Supernovae Type Ia and the Kinematic SZ Effect in a ΛLTB Model, Astrophys. J. 854 (2018) 46, [1801.01890].
- [129] T. Shanks, L. Hogarth and N. Metcalfe, Gaia Cepheid parallaxes and 'Local Hole' relieve H<sub>0</sub> tension, Mon. Not. Roy. Astron. Soc. 484 (2019) L64–L68, [1810.02595].
- [130] I. Odderskov, S. Hannestad and T. Haugbølle, On the local variation of the Hubble constant, JCAP 1410 (2014) 028, [1407.7364].
- [131] W. D. Kenworthy, D. Scolnic and A. Riess, The Local Perspective on the Hubble Tension: Local Structure Does Not Impact Measurement of the Hubble Constant, Astrophys. J. 875 (2019) 145, [1901.08681].
- [132] J. Solà, A. Gómez-Valent and J. de Cruz Pérez, The H<sub>0</sub> tension in light of vacuum dynamics in the Universe, Phys. Lett. B774 (2017) 317–324, [1705.06723].
- [133] A. Gómez-Valent and J. Solà Peracaula, Density perturbations for running vacuum: a successful approach to structure formation and to the  $\sigma_8$ -tension, Mon. Not. Roy. Astron. Soc. 478 (2018) 126–145, [1801.08501].
- [134] M. Rezaei, M. Malekjani and J. Sola, Can dark energy be expressed as a power series of the Hubble parameter?, Phys. Rev. D100 (2019) 023539, [1905.00100].
- [135] J. Sola, A. Gomez-Valent, J. d. C. Perez and C. Moreno-Pulido, Brans-Dicke gravity with a cosmological constant smoothes out  $\Lambda$ CDM tensions, 1909.02554.
- [136] L. Amendola, M. Baldi and C. Wetterich, Quintessence cosmologies with a growing matter component, Phys. Rev. D78 (2008) 023015, [0706.3064].
- [137] S. Micheletti, E. Abdalla and B. Wang, A Field Theory Model for Dark Matter and Dark Energy in Interaction, Phys. Rev. D79 (2009) 123506, [0902.0318].
- [138] A. B. Pavan, E. G. M. Ferreira, S. Micheletti, J. C. C. de Souza and E. Abdalla, Exact cosmological solutions of models with an interacting dark sector, Phys. Rev. D86 (2012) 103521, [1111.6526].
- [139] Yu. L. Bolotin, A. Kostenko, O. A. Lemets and D. A. Yerokhin, Cosmological Evolution With Interaction Between Dark Energy And Dark Matter, Int. J. Mod. Phys. D24 (2014) 1530007, [1310.0085].
- [140] A. A. Costa, L. C. Olivari and E. Abdalla, Quintessence with Yukawa Interaction, Phys. Rev. D92 (2015) 103501, [1411.3660].
- [141] K. J. Ludwick, Minimal Gravitational Coupling Between Dark Matter and Dark Energy, 1909.10890.
- [142] B. Hu and Y. Ling, Interacting dark energy, holographic principle and coincidence problem, Phys. Rev. D73 (2006) 123510, [hep-th/0601093].
- [143] H. M. Sadjadi and M. Alimohammadi, Cosmological coincidence problem in interactive dark energy models, Phys. Rev. D74 (2006) 103007, [gr-qc/0610080].
- [144] S. del Campo, R. Herrera and D. Pavon, Interacting models may be key to solve the cosmic coincidence problem, JCAP 0901 (2009) 020, [0812.2210].

- [145] J. Dutta, W. Khyllep and N. Tamanini, Scalar-Fluid interacting dark energy: cosmological dynamics beyond the exponential potential, Phys. Rev. D95 (2017) 023515, [1701.00744].
- [146] J. Dutta, W. Khyllep, E. N. Saridakis, N. Tamanini and S. Vagnozzi, Cosmological dynamics of mimetic gravity, JCAP 1802 (2018) 041, [1711.07290].
- [147] G. R. Farrar and P. J. E. Peebles, Interacting dark matter and dark energy, Astrophys. J. 604 (2004) 1-11, [astro-ph/0307316].
- [148] J. D. Barrow and T. Clifton, Cosmologies with energy exchange, Phys. Rev. D73 (2006) 103520, [gr-qc/0604063].
- [149] L. Amendola, G. Camargo Campos and R. Rosenfeld, Consequences of dark matter-dark energy interaction on cosmological parameters derived from SNIa data, Phys. Rev. D75 (2007) 083506, [astro-ph/0610806].
- [150] J.-H. He and B. Wang, Effects of the interaction between dark energy and dark matter on cosmological parameters, JCAP 0806 (2008) 010, [0801.4233].
- [151] J. Valiviita, E. Majerotto and R. Maartens, Instability in interacting dark energy and dark matter fluids, JCAP 0807 (2008) 020, [0804.0232].
- [152] M. B. Gavela, D. Hernández, L. Lopez Honorez,
   O. Mena and S. Rigolin, *Dark coupling*, *JCAP* **0907** (2009) 034, [0901.1611].
- [153] G. Caldera-Cabral, R. Maartens and B. M. Schaefer, The Growth of Structure in Interacting Dark Energy Models, JCAP 0907 (2009) 027, [0905.0492].
- [154] E. Majerotto, J. Valiviita and R. Maartens, Adiabatic initial conditions for perturbations in interacting dark energy models, Mon. Not. Roy. Astron. Soc. 402 (2010) 2344–2354, [0907.4981].
- [155] E. Abdalla, L. R. Abramo and J. C. C. de Souza, Signature of the interaction between dark energy and dark matter in observations, Phys. Rev. D82 (2010) 023508, [0910.5236].
- [156] L. Lopez Honorez, B. A. Reid, O. Mena, L. Verde and R. Jimenez, Coupled dark matter-dark energy in light of near Universe observations, JCAP 1009 (2010) 029, [1006.0877].
- [157] T. Clemson, K. Koyama, G.-B. Zhao, R. Maartens and J. Valiviita, Interacting Dark Energy – constraints and degeneracies, Phys. Rev. D85 (2012) 043007, [1109.6234].
- [158] S. Pan, S. Bhattacharya and S. Chakraborty, An analytic model for interacting dark energy and its observational constraints, Mon. Not. Roy. Astron. Soc. 452 (2015) 3038–3046, [1210.0396].
- [159] V. Salvatelli, A. Marchini, L. Lopez-Honorez and O. Mena, New constraints on Coupled Dark Energy from the Planck satellite experiment, Phys. Rev. D88 (2013) 023531, [1304.7119].
- [160] W. Yang and L. Xu, Testing coupled dark energy with large scale structure observation, JCAP 1408 (2014) 034, [1401.5177].
- [161] W. Yang and L. Xu, Cosmological constraints on interacting dark energy with redshift-space distortion after Planck data, Phys. Rev. D89 (2014) 083517, [1401.1286].
- [162] R. C. Nunes and E. M. Barboza, Dark matter-dark energy interaction for a time-dependent EoS parameter, Gen. Rel. Grav. 46 (2014) 1820, [1404.1620].

- [163] V. Faraoni, J. B. Dent and E. N. Saridakis, Covariantizing the interaction between dark energy and dark matter, Phys. Rev. D90 (2014) 063510, [1405.7288].
- [164] S. Pan and S. Chakraborty, A cosmographic analysis of holographic dark energy models, Int. J. Mod. Phys. D23 (2014) 1450092, [1410.8281].
- [165] E. G. M. Ferreira, J. Quintin, A. A. Costa, E. Abdalla and B. Wang, Evidence for interacting dark energy from BOSS, Phys. Rev. D95 (2017) 043520, [1412.2777].
- [166] N. Tamanini, Phenomenological models of dark energy interacting with dark matter, Phys. Rev. D92 (2015) 043524, [1504.07397].
- [167] Y.-H. Li, J.-F. Zhang and X. Zhang, Testing models of vacuum energy interacting with cold dark matter, Phys. Rev. D93 (2016) 023002, [1506.06349].
- [168] R. Murgia, S. Gariazzo and N. Fornengo, Constraints on the Coupling between Dark Energy and Dark Matter from CMB data, JCAP 1604 (2016) 014, [1602.01765].
- [169] R. C. Nunes, S. Pan and E. N. Saridakis, New constraints on interacting dark energy from cosmic chronometers, Phys. Rev. D94 (2016) 023508, [1605.01712].
- [170] W. Yang, H. Li, Y. Wu and J. Lu, Cosmological constraints on coupled dark energy, JCAP 1610 (2016) 007, [1608.07039].
- [171] S. Pan and G. S. Sharov, A model with interaction of dark components and recent observational data, Mon. Not. Roy. Astron. Soc. 472 (2017) 4736–4749, [1609.02287].
- [172] G. S. Sharov, S. Bhattacharya, S. Pan, R. C. Nunes and S. Chakraborty, A new interacting two fluid model and its consequences, Mon. Not. Roy. Astron. Soc. 466 (2017) 3497–3506, [1701.00780].
- [173] R. An, C. Feng and B. Wang, Constraints on the dark matter and dark energy interactions from weak lensing bispectrum tomography, JCAP 1710 (2017) 049, [1706.02845].
- [174] L. Santos, W. Zhao, E. G. M. Ferreira and J. Quintin, Constraining interacting dark energy with CMB and BAO future surveys, Phys. Rev. D96 (2017) 103529, [1707.06827].
- [175] J. Mifsud and C. Van De Bruck, Probing the imprints of generalized interacting dark energy on the growth of perturbations, JCAP 1711 (2017) 001, [1707.07667].
- [176] S. Kumar and R. C. Nunes, Observational constraints on dark matter-dark energy scattering cross section, Eur. Phys. J. C77 (2017) 734, [1709.02384].
- [177] J.-J. Guo, J.-F. Zhang, Y.-H. Li, D.-Z. He and X. Zhang, Probing the sign-changeable interaction between dark energy and dark matter with current observations, Sci. China Phys. Mech. Astron. 61 (2018) 030011, [1710.03068].
- [178] S. Pan, A. Mukherjee and N. Banerjee, Astronomical bounds on a cosmological model allowing a general interaction in the dark sector, Mon. Not. Roy. Astron. Soc. 477 (2018) 1189–1205, [1710.03725].
- [179] R. An, C. Feng and B. Wang, Relieving the Tension between Weak Lensing and Cosmic Microwave Background with Interacting Dark Matter and Dark Energy Models, JCAP 1802 (2018) 038, [1711.06799].

- [180] A. A. Costa, R. C. G. Landim, B. Wang and E. Abdalla, Interacting Dark Energy: Possible Explanation for 21-cm Absorption at Cosmic Dawn, Eur. Phys. J. C78 (2018) 746, [1803.06944].
- [181] Y. Wang and G.-B. Zhao, Constraining the dark matter-vacuum energy interaction using the EDGES 21-cm absorption signal, Astrophys. J. 869 (2018) 26, [1805.11210].
- [182] R. von Marttens, L. Casarini, D. F. Mota and W. Zimdahl, Cosmological constraints on parametrized interacting dark energy, Phys. Dark Univ. 23 (2019) 100248, [1807.11380].
- [183] W. Yang, N. Banerjee, A. Paliathanasis and S. Pan, Reconstructing the dark matter and dark energy interaction scenarios from observations, 1812.06854.
- [184] M. Martinelli, N. B. Hogg, S. Peirone, M. Bruni and D. Wands, Constraints on the interacting vacuum geodesic CDM scenario, 1902.10694.
- [185] C. Li, X. Ren, M. Khurshudyan and Y.-F. Cai, Implications of the possible 21-cm line excess at cosmic dawn on dynamics of interacting dark energy, 1904.02458.
- [186] W. Yang, S. Vagnozzi, E. Di Valentino, R. C. Nunes, S. Pan and D. F. Mota, Listening to the sound of dark sector interactions with gravitational wave standard sirens, 1905.08286.
- [187] R. R. A. Bachega, E. Abdalla and K. S. F. Fornazier, Forecasting the Interaction in Dark Matter-Dark Energy Models with Standard Sirens From the Einstein Telescope, 1906.08909.
- [188] W. Yang, O. Mena, S. Pan and E. Di Valentino, Dark sectors with dynamical coupling, 1906.11697.
- [189] H.-L. Li, D.-Z. He, J.-F. Zhang and X. Zhang, Quantifying the impacts of future gravitational-wave data on constraining interacting dark energy, 1908.03098.
- [190] U. Mukhopadhyay, A. Paul and D. Majumdar, Probing Pseudo Nambu Goldstone Boson Dark Energy Models with Dark Matter – Dark Energy Interaction, 1909.03925.
- [191] S. Carneiro, H. A. Borges, R. von Marttens, J. S. Alcaniz and W. Zimdahl, *Unphysical properties in a class of interacting dark energy models*, 1909.10336.
- [192] R. Kase and S. Tsujikawa, Scalar-field dark energy nonminimally and kinetically coupled to dark matter, 1910.02699.
- [193] N. Yamanaka, H. Iida, A. Nakamura and M. Wakayama, Dark matter scattering cross section in Yang-Mills theory, 1910.01440.
- [194] N. Yamanaka, H. Iida, A. Nakamura and M. Wakayama, Glueball scattering cross section in lattice SU(2) Yang-Mills theory, 1910.07756.
- [195] B. Wang, E. Abdalla, F. Atrio-Barandela and D. Pavon, Dark Matter and Dark Energy Interactions: Theoretical Challenges, Cosmological Implications and Observational Signatures, Rept. Prog. Phys. 79 (2016) 096901, [1603.08299].
- [196] C. Wetterich, The Cosmon model for an asymptotically vanishing time dependent cosmological 'constant', Astron. Astrophys. 301 (1995) 321–328, [hep-th/9408025].
- [197] L. Amendola, Perturbations in a coupled scalar field cosmology, Mon. Not. Roy. Astron. Soc. 312 (2000) 521, [astro-ph/9906073].

- [198] L. Amendola, Coupled quintessence, Phys. Rev. D62 (2000) 043511, [astro-ph/9908023].
- [199] G. Mangano, G. Miele and V. Pettorino, Coupled quintessence and the coincidence problem, Mod. Phys. Lett. A18 (2003) 831-842, [astro-ph/0212518].
- [200] X. Zhang, Coupled quintessence in a power-law case and the cosmic coincidence problem, Mod. Phys. Lett. A20 (2005) 2575, [astro-ph/0503072].
- [201] E. N. Saridakis and S. V. Sushkov, Quintessence and phantom cosmology with non-minimal derivative coupling, Phys. Rev. D81 (2010) 083510, [1002.3478].
- [202] B. J. Barros, L. Amendola, T. Barreiro and N. J. Nunes, Coupled quintessence with a  $\Lambda$ CDM background: removing the  $\sigma_8$  tension, JCAP 1901 (2019) 007, [1802.09216].
- [203] G. D'Amico, N. Kaloper and A. Lawrence, Strongly Coupled Quintessence, 1809.05109.
- [204] X.-W. Liu, C. Heneka and L. Amendola, Constraining coupled quintessence with the 21cm signal, 1910.02763.
- [205] D. Benisty and E. I. Guendelman, Interacting Diffusive Unified Dark Energy and Dark Matter from Scalar Fields, Eur. Phys. J. C77 (2017) 396, [1701.08667].
- [206] D. Benisty and E. I. Guendelman, Unified dark energy and dark matter from dynamical spacetime, Phys. Rev. D98 (2018) 023506, [1802.07981].
- [207] D. Benisty, E. Guendelman and Z. Haba, Unification of dark energy and dark matter from diffusive cosmology, Phys. Rev. D99 (2019) 123521, [1812.06151].
- [208] F. K. Anagnostopoulos, D. Benisty, S. Basilakos and E. I. Guendelman, Dark energy and dark matter unification from dynamical space time: observational constraints and cosmological implications, JCAP 1906 (2019) 003, [1904.05762].
- [209] D. Benisty, E. I. Guendelman, E. N. Saridakis, H. Stoecker, J. Struckmeier and D. Vasak, *Inflation from fermions with curvature-dependent mass*, *Phys. Rev.* D100 (2019) 043523, [1905.03731].
- [210] V. Salvatelli, N. Said, M. Bruni, A. Melchiorri and D. Wands, *Indications of a late-time interaction in the* dark sector, Phys. Rev. Lett. 113 (2014) 181301, [1406.7297].
- [211] S. Kumar and R. C. Nunes, Probing the interaction between dark matter and dark energy in the presence of massive neutrinos, Phys. Rev. D94 (2016) 123511, [1608.02454].
- [212] D.-M. Xia and S. Wang, Constraining interacting dark energy models with latest cosmological observations, Mon. Not. Roy. Astron. Soc. 463 (2016) 952–956, [1608.04545].
- [213] S. Kumar and R. C. Nunes, Echo of interactions in the dark sector, Phys. Rev. D96 (2017) 103511, [1702.02143].
- [214] W. Yang, S. Pan and D. F. Mota, Novel approach toward the large-scale stable interacting dark-energy models and their astronomical bounds, Phys. Rev. D96 (2017) 123508, [1709.00006].
- [215] L. Feng, J.-F. Zhang and X. Zhang, Search for sterile neutrinos in a universe of vacuum energy interacting with cold dark matter, Phys. Dark Univ. (2017) 100261, [1712.03148].
- [216] W. Yang, S. Pan, L. Xu and D. F. Mota, Effects of anisotropic stress in interacting dark matter – dark energy scenarios, Mon. Not. Roy. Astron. Soc. 482 (2019) 1858–1871, [1804.08455].

- [217] W. Yang, S. Pan, R. Herrera and S. Chakraborty, Large-scale (in) stability analysis of an exactly solved coupled dark-energy model, Phys. Rev. D98 (2018) 043517, [1808.01669].
- [218] W. Yang, A. Mukherjee, E. Di Valentino and S. Pan, Interacting dark energy with time varying equation of state and the H<sub>0</sub> tension, Phys. Rev. D98 (2018) 123527, [1809.06883].
- [219] H.-L. Li, L. Feng, J.-F. Zhang and X. Zhang, Models of vacuum energy interacting with cold dark matter: Constraints and comparison, 1812.00319.
- [220] S. Kumar, R. C. Nunes and S. K. Yadav, Dark sector interaction: a remedy of the tensions between CMB and LSS data, 1903.04865.
- [221] S. Pan, W. Yang, C. Singha and E. N. Saridakis, Observational constraints on sign-changeable interaction models and alleviation of the H<sub>0</sub> tension, 1903.10969.
- [222] E. Di Valentino, A. Melchiorri and O. Mena, Can interacting dark energy solve the H<sub>0</sub> tension?, Phys. Rev. D96 (2017) 043503, [1704.08342].
- [223] S. Pan, W. Yang, E. Di Valentino, E. N. Saridakis and S. Chakraborty, Interacting scenarios with dynamical dark energy: observational constraints and alleviation of the H<sub>0</sub> tension, 1907.07540.
- [224] M. Benetti, W. Miranda, H. A. Borges, C. Pigozzo, S. Carneiro and J. S. Alcaniz, Looking for interactions in the cosmological dark sector, 1908.07213.
- [225] E. Di Valentino, A. Melchiorri, O. Mena and S. Vagnozzi, Interacting dark energy after the latest Planck, DES, and H<sub>0</sub> measurements: an excellent solution to the H<sub>0</sub> and cosmic shear tensions, 1908.04281.
- [226] K. Bamba, S. Capozziello, S. Nojiri and S. D. Odintsov, Dark energy cosmology: the equivalent description via different theoretical models and cosmography tests, Astrophys. Space Sci. 342 (2012) 155–228, [1205.3421].
- [227] M. B. Gavela, L. Lopez Honorez, O. Mena and S. Rigolin, *Dark Coupling and Gauge Invariance*, *JCAP* 1011 (2010) 044, [1005.0295].
- [228] J.-H. He, B. Wang and E. Abdalla, Stability of the curvature perturbation in dark sectors' mutual interacting models, Phys. Lett. B671 (2009) 139–145, [0807.3471].
- [229] B. M. Jackson, A. Taylor and A. Berera, On the large-scale instability in interacting dark energy and dark matter fluids, Phys. Rev. D79 (2009) 043526, [0901.3272].
- [230] Y.-H. Li, J.-F. Zhang and X. Zhang, Parametrized Post-Friedmann Framework for Interacting Dark Energy, Phys. Rev. D90 (2014) 063005, [1404.5220].
- [231] Y.-H. Li, J.-F. Zhang and X. Zhang, Exploring the full parameter space for an interacting dark energy model with recent observations including redshift-space distortions: Application of the parametrized post-Friedmann approach, Phys. Rev. D90 (2014) 123007, [1409.7205].
- [232] R.-Y. Guo, Y.-H. Li, J.-F. Zhang and X. Zhang, Weighing neutrinos in the scenario of vacuum energy interacting with cold dark matter: application of the parameterized post-Friedmann approach, JCAP 1705 (2017) 040, [1702.04189].

- [233] X. Zhang, Probing the interaction between dark energy and dark matter with the parametrized post-Friedmann approach, Sci. China Phys. Mech. Astron. 60 (2017) 050431, [1702.04564].
- [234] R.-Y. Guo, J.-F. Zhang and X. Zhang, Exploring neutrino mass and mass hierarchy in the scenario of vacuum energy interacting with cold dark matte, Chin. Phys. C42 (2018) 095103, [1803.06910].
- [235] J.-P. Dai and J. Xia, Revisiting the Instability Problem of Interacting Dark Energy Model in the Parametrized Post-Friedmann Framework, Astrophys. J. 876 (2019) 125, [1904.04149].
- [236] W. Yang, S. Pan and J. D. Barrow, Large-scale Stability and Astronomical Constraints for Coupled Dark-Energy Models, Phys. Rev. D97 (2018) 043529, [1706.04953].
- [237] W. Yang, S. Pan, E. Di Valentino, R. C. Nunes, S. Vagnozzi and D. F. Mota, Tale of stable interacting dark energy, observational signatures, and the H<sub>0</sub> tension, JCAP 1809 (2018) 019, [1805.08252].
- [238] M. Shahalam, S. D. Pathak, M. M. Verma, M. Yu. Khlopov and R. Myrzakulov, *Dynamics of interacting quintessence*, Eur. Phys. J. C75 (2015) 395, [1503.08712].
- [239] M. Shahalam, S. D. Pathak, S. Li, R. Myrzakulov and A. Wang, Dynamics of coupled phantom and tachyon fields, Eur. Phys. J. C77 (2017) 686, [1702.04720].
- [240] Planck collaboration, N. Aghanim et al., *Planck 2018 results. VIII. Gravitational lensing*, 1807.06210.
- [241] D. H. Jones et al., The 6dF Galaxy Survey: Final Redshift Release (DR3) and Southern Large-Scale Structures, Mon. Not. Roy. Astron. Soc. 399 (2009) 683, [0903.5451].
- [242] F. Beutler, C. Blake, M. Colless, D. H. Jones, L. Staveley-Smith, L. Campbell et al., The 6dF Galaxy Survey: Baryon Acoustic Oscillations and the Local Hubble Constant, Mon. Not. Roy. Astron. Soc. 416 (2011) 3017–3032, [1106.3366].
- [243] SDSS collaboration, D. G. York et al., The Sloan Digital Sky Survey: Technical Summary, Astron. J. 120 (2000) 1579–1587, [astro-ph/0006396].
- [244] A. J. Ross, L. Samushia, C. Howlett, W. J. Percival, A. Burden and M. Manera, The clustering of the SDSS DR7 main Galaxy sample – I. A 4 per cent distance measure at z = 0.15, Mon. Not. Roy. Astron. Soc. 449 (2015) 835–847, [1409.3242].
- [245] A. Lewis, A. Challinor and A. Lasenby, Efficient computation of CMB anisotropies in closed FRW models, Astrophys. J. 538 (2000) 473–476, [astro-ph/9911177].
- [246] A. Lewis and S. Bridle, Cosmological parameters from CMB and other data: A Monte Carlo approach, Phys. Rev. D66 (2002) 103511, [astro-ph/0205436].
- [247] A. Lewis, Efficient sampling of fast and slow cosmological parameters, Phys. Rev. D87 (2013) 103529, [1304.4473].
- [248] A. Gelman and D. B. Rubin, Inference from Iterative Simulation Using Multiple Sequences, Statist. Sci. 7 (1992) 457–472.
- [249] A. Heavens, Y. Fantaye, A. Mootoovaloo, H. Eggers, Z. Hosenie, S. Kroon et al., Marginal Likelihoods from Monte Carlo Markov Chains, 1704.03472.
- [250] R. E. Kass and A. E. Raftery, Bayes Factors, J. Am. Statist. Assoc. 90 (1995) 773-795.

- [251] S. M. Feeney, H. V. Peiris, A. R. Williamson, S. M. Nissanke, D. J. Mortlock, J. Alsing et al., Prospects for resolving the Hubble constant tension with standard sirens, Phys. Rev. Lett. 122 (2019) 061105, [1802.03404].
- [252] P. Lemos, E. Lee, G. Efstathiou and S. Gratton, Model independent H(z) reconstruction using the cosmic inverse distance ladder, Mon. Not. Roy. Astron. Soc. 483 (2019) 4803–4810, [1806.06781].
- [253] S. Taubenberger, S. H. Suyu, E. Komatsu, I. Jee, S. Birrer, V. Bonvin et al., The Hubble Constant determined through an inverse distance ladder including quasar time delays and Type Ia supernovae, Astron. Astrophys. 628 (2019) L7, [1905.12496].
- [254] BOSS collaboration, L. Anderson et al., The clustering of galaxies in the SDSS-III Baryon Oscillation Spectroscopic Survey: baryon acoustic oscillations in the Data Releases 10 and 11 Galaxy samples, Mon. Not. Roy. Astron. Soc. 441 (2014) 24-62, [1312.4877].
- [255] X. Xu, N. Padmanabhan, D. J. Eisenstein, K. T. Mehta and A. J. Cuesta, A 2% Distance to z=0.35 by Reconstructing Baryon Acoustic Oscillations - II: Fitting Techniques, Mon. Not. Roy. Astron. Soc. 427 (2012) 2146, [1202.0091].