

Matrix Means and a Novel High-Dimensional Shrinkage Phenomenon

Asad Lodhia, Keith Levin and Elizaveta Levina
 Department of Statistics, University of Michigan

June 11, 2022

Abstract

Many statistical settings call for estimating a population parameter, most typically the population mean, from a sample of matrices. The most natural estimate of the population mean is the arithmetic mean, but there are many other matrix means that may behave differently, especially in high dimensions. Here we consider the matrix harmonic mean as an alternative to the arithmetic matrix mean. We show that in certain high-dimensional regimes, the harmonic mean yields an improvement over the arithmetic mean in estimation error as measured by the operator norm. Counter-intuitively, studying the asymptotic behavior of these two matrix means in a spiked covariance estimation problem, we find that this improvement in operator norm error does not imply better recovery of the leading eigenvector. We also show that a Rao-Blackwellized version of the harmonic mean is equivalent to a linear shrinkage estimator that has been studied previously in the high-dimensional covariance estimation literature. Simulations complement the theoretical results, illustrating the conditions under which the harmonic matrix mean yields an empirically better estimate.

1 Introduction

Matrix estimation problems arise in statistics in a number of areas, most prominently in covariance estimation, but also in network analysis, low-rank recovery and time series analysis. Typically, the focus is on estimating a matrix based on a single noisy realization of that matrix. For example, the problem of covariance estimation [24] focuses on estimating a population covariance matrix based on a sample of vectors, which are usually combined to form a sample covariance matrix or another estimate of the population covariance. In network analysis and matrix completion problems, the goal is typically to estimate the expectation of a matrix-valued random variable based on a single observation under suitable structural assumptions (see, e.g., [18] and citations therein). A related setting that has received less attention is when we observe a sample of matrices and aim to estimate an underlying population mean or other parameter. This arises frequently in neuroimaging data analysis, where each matrix represents connectivity within a particular subject's brain and the goal is to estimate a population brain connectivity pattern [10, 47].

The most direct approach to estimating the underlying population mean from a sample of matrices is to take the arithmetic (sample) mean, perhaps with some regularization to ensure the stability of the resulting estimate. The arithmetic matrix mean is the mean with respect to Euclidean geometry on the space of matrices, which is often not the most suitable geometry for a matrix model. A simple example can be found in our recent work [35], where we showed that in

the problem of estimating a low-rank expectation of a collection of independent random matrices with different variances, a weighted average improves upon the naïve arithmetic matrix mean. Somewhat surprisingly in light of the rich geometry of matrices, fairly little attention has been paid in the literature to the use of other matrix geometries and their associated means. An exception is work by Schwartzman [45], who argued for using the intrinsic geometry of the positive definite cone [7] in the problem of covariance estimation, since the covariance matrix has to be positive (semi-)definite, and showed that a mean with respect to this different matrix geometry can, under certain models, yield an appreciably better estimate. Recent work has considered Fréchet means in the context of multiple-network analysis [37]. Continuing in this vein, the goal of the current work is to better understand the sampling distribution of matrix means other than the arithmetic mean under different matrix geometries.

The subject of computing means with respect to different geometries has been studied at some length in the signal processing and computer vision communities, mostly in the context of the Grassmann and Stiefel manifolds [1, 22, 38]. See [46] for a good discussion of how taking intrinsic geometry into account leads to estimators other than the arithmetic mean. Recent work has considered similar geometric concerns in the context of network data [30, 37]. Kolaczyk and coauthors [30] considered the problem of averaging multiple networks on the same number of vertices, developed a novel geometry for this setting and derived a Fréchet mean for that geometry. Recent work by Lunagómez, Olhede and Wolfe [37] considered a similar network averaging problem, and presented a framework for both specifying distributions of networks and deriving corresponding sample means.

Unfortunately, most of these matrix means are not amenable to the currently available tools from random matrix theory. Instead, in this paper we consider the behavior of the harmonic mean of a collection of random matrices, as an example of a matrix mean that arises from a markedly different notion of matrix geometry compared to the matrix arithmetic mean. The harmonic mean turns out to be well-suited to analysis using techniques in random matrix theory, and it is our hope that results established here may be extended to other related matrix means in the future. Building on random matrix results by the first author [36], we show how the harmonic matrix mean can, in certain regimes, yield a better estimate of the population mean matrix in spectral norm compared to the arithmetic mean, but not necessarily in recovering the top eigenvector in a spiked covariance model, making an important distinction between two measures of successful performance which are often assumed to behave similarly. We characterize the settings in which the harmonic matrix mean improves upon the more naïve arithmetic matrix mean as well as the settings in which it does not, and show the implications of these results for covariance estimation.

In the rest of this section, we briefly review the literature on covariance matrix estimation, since we focus on estimating the mean of a collection of Wishart matrices, which can be thought of as sample covariance matrices. There is an extensive literature on estimating a population covariance matrix on p variables from n observations. The sample covariance matrix is the maximum likelihood estimator for Gaussian data, and when the dimension p is fixed, there are classical results that fully describe its behavior [40, 2]. When p is allowed to grow with n , the sample covariance matrix is not well-behaved, and in particular becomes singular as soon as $p \geq n$. There has been extensive work on understanding this phenomenon in random matrix theory, starting from the pioneering work of [39] and many more recent results, especially focusing on estimating the spectrum [50, 23]. Much work in random matrix theory has focused on the spiked model, in which the population covariance is the sum of the identity matrix and a low-rank signal matrix [28, 6, 12, 25].

The recent literature on covariance estimation in high dimensions (see [24] for a review) focused on addressing the shortcomings of the sample covariance, mainly by applying regularization. James-Stein type shrinkage was considered in early Bayesian approaches [20] and in the Ledoit-Wolf estimator [33], which shrinks the sample covariance matrix towards the identity matrix using coefficients optimized with respect to a Frobenius norm loss. Subsequent papers presented variants with different estimates of the optimal coefficients and different choices of the shrinkage target matrix for normal data [19, 26], as well as for the more general case of finite fourth moments [48]. Follow-up work presented a nonlinear regularization scheme [34], motivated by the fact that linear shrinkage of the sample covariance fails to account for the nonlinear dispersion of the sample eigenvalues.

An alternative approach to regularization of the sample covariance matrix is to impose structural constraints. This class of methods includes banding or tapering of the covariance matrix, suitable when the variables have a natural ordering [49, 8, 44], and thresholding when the variables are not ordered [9, 44, 11]. Minimax rates for many structured covariance estimation problems are now known [14, 16, 15]; see [13] for a good overview of these results.

The remainder of this paper is laid out as follows. In Section 2 we establish notation and introduce the random matrix models under study in the present paper. In Section 3, we establish the asymptotic behavior of the harmonic matrix mean under these models. In Section 4 we compute a Rao-Blackwellized version of the harmonic mean of two random covariance matrices. In Section 5, we analyze a spiked covariance model and compute the limit of the inner product of the top eigenvector of the harmonic mean with the top eigenvector of the population covariance. Finally, Section 6 briefly presents numerical simulations highlighting the settings in which the harmonic matrix mean succeeds and fails in covariance estimation. Section 7 concludes with discussion.

2 Problem Setup

We begin by establishing notation. We denote the identity matrix by \mathbb{I} , with its dimension clear from context. For a $p \times p$ matrix M , $\|M\|$ denotes its operator norm and $\|M\|_F$ denotes its Frobenius norm. For a set A , let $\mathbf{1}_A(x) = 1$ if $x \in A$ and $\mathbf{1}_A(x) = 0$ otherwise. We denote by $\mathcal{S}_p(\mathbb{R})$ and $\mathcal{S}_p(\mathbb{C})$ the spaces of $p \times p$ symmetric and Hermitian positive definite matrices, respectively. For a $p \times p$ symmetric or Hermitian matrix M , the eigenvalues of M are denoted $\lambda_1(M) \geq \lambda_2(M) \geq \dots \geq \lambda_p(M)$ and their corresponding eigenvectors are denoted $v_1(M), \dots, v_p(M)$. We use \preceq for the positive semidefinite ordering, so that $M_1 \preceq M_2$ if and only if $M_2 - M_1$ is positive semidefinite.

Suppose that we wish to estimate the population mean Σ of a collection of N independent identically distributed self-adjoint positive definite p -by- p random matrices. The most commonly used model for positive (semi)definite random matrices is the Wishart distribution, which arises in covariance estimation and is well-studied in the random matrix theory literature.

Definition 1 (Wishart Random Matrix: Real Observation Model). Let X be a random $p \times n$ matrix with columns drawn i.i.d. from a centered normal with covariance $\Sigma \in \mathbb{R}^{p \times p}$. Then

$$W = \frac{XX^*}{n}$$

is a real-valued random Wishart matrix with parameters Σ and n .

Some of our results are more straightforwardly stated and proved for the complex-valued version of the Wishart distribution, which we define here for the special case of identity covariance.

Definition 2 (Wishart Random Matrix: Complex Observation Model). Let X be a random $p \times n$ matrix with i.i.d. complex standard Gaussian random entries, i.e., entries of the form

$$\frac{Z_1 + \sqrt{-1}Z_2}{\sqrt{2}},$$

where Z_1 and Z_2 are independent standard real Gaussian random variables. Then $W = XX^*/n$ is a random matrix following the complex Wishart distribution with parameters \mathbb{I} and n .

Let $\{X_i\}_{i=1}^N$ be a sequence of independent identically distributed $p \times n$ matrices with columns drawn i.i.d. from a centered normal with covariance Σ . Then for each $i = 1, 2, \dots, N$,

$$W_i := \frac{X_i X_i^*}{n} \tag{1}$$

is the sample covariance matrix, which follows the real-valued Wishart distribution with parameters Σ and n . Most previous approaches to covariance estimation and other related matrix estimation problems have focused on bounding the error between an estimator and Σ . This error is most commonly measured in Frobenius norm or operator norm, the latter of which is more relevant in some applications since, by the Davis-Kahan theorem [21], small operator norm error implies that one can recover the leading eigenvectors of Σ . This is of particular interest in covariance estimation when the task at hand is principal component analysis (see Section 5), but is also relevant in other problems when Σ is low-rank. For example, in the case of network analysis [35], the eigenvectors of Σ encode community structure.

Even in the modestly high-dimensional regime of $p/n \rightarrow \gamma \in (0, 1)$, estimating Σ is more challenging. When $\Sigma = \mathbb{I}$, the spectral measure of each W_i satisfies the Marčenko-Pastur law with parameter γ in the large- n limit. In fact, we have the stronger result (see Proposition 1 below) that

$$\|W_i - \mathbb{I}\| \rightarrow \gamma + 2\sqrt{\gamma} \quad \text{a.s.}$$

A straightforward estimator of Σ in this setting is the arithmetic mean of the N matrices,

$$\mathbf{A} := \frac{\sum_{i=1}^N W_i}{N},$$

which can be equivalently expressed as

$$\mathbf{A} = \frac{[X_1, \dots, X_N][X_1, \dots, X_N]^*}{Nn}.$$

The arithmetic mean is a sample covariance based on a total of $T = nN$ observations in this case, since we center by the known rather than estimated observation mean, and every covariance matrix is based on the same number of observations. Note that in the present work we assume that the observed data are mean-0, and thus there is no need to center the observations about a sample mean. This assumption comes with minimal loss of generality, since the centered sample covariance matrix of a collection of normal random variables is Wishart distributed with parameter $n - 1$ in place of n , which has no effect on the asymptotic analyses below.

Remark 1. In practical applications, there are situations where pooling observations is not appropriate, and the arithmetic mean may be ill-suited to estimating Σ as a result. For example,

in resting state fMRI data, pooling observations from different subjects at a given brain region is infeasible, as the response signals at a particular brain location are not time-aligned across subjects. Nonetheless, combining sample covariance or correlation matrices across subjects via some other procedure may still be valid for estimating the population covariance or correlation matrix.

Keeping the number of observed matrices N fixed and letting p and n grow, for the case $\Sigma = \mathbb{I}$, defining $\Gamma = \lim p/T = \gamma/N$, (see Proposition 1)

$$\|\mathbf{A} - \mathbb{I}\| \rightarrow \Gamma + 2\sqrt{\Gamma} \quad \text{a.s.}$$

Throughout this paper, T will denote the total number of observations of points in p -dimensional space. The regime of interest is that in which $p/T \rightarrow \Gamma$, and we will consider $T = nN$ where N is a fixed number of matrices, and n will be tending to infinity with p . It will be convenient to define $\gamma = \lim p/n$, which has the relationship $\Gamma = \gamma/N$.

In past work [36], the first author analyzed the behavior of the harmonic mean of a collection of independent Wishart random matrices in the regime $p/n \rightarrow \gamma \in (0, 1)$. The matrix harmonic mean is defined as

$$\mathbf{H} := N \left(\sum_{i=1}^N W_i^{-1} \right)^{-1}, \quad (2)$$

provided that $n > p$ (so that the W_i are invertible almost surely). While the harmonic mean is also inconsistent as an estimator for Σ , we will show that its operator-norm bias is, under certain conditions, is smaller than the arithmetic mean.

3 Improved Operator Norm Error of the Harmonic Mean

When the W_i are drawn from the same underlying population, the harmonic mean can be a better estimate of the population mean Σ in operator norm than the arithmetic mean [36]. This improvement is best understood as a data splitting result, in which we partition a sample of p -dimensional observations, and compute the harmonic mean of the covariance estimates computed from each part. This is certainly counter-intuitive, but we remind the reader that our intuitions are often wrong in the high-dimensional regime.

Let D be a set of T points in \mathbb{R}^p , Let \mathcal{P} be a partition of D into $N \geq 2$ disjoint subsets D_i ,

$$\mathcal{P} := \{D_i\}_{i=1}^N \quad \text{such that} \quad D = \bigcup_{i=1}^N D_i.$$

Define the Wishart random matrix associated with each D_i as

$$W(D_i) := \frac{1}{|D_i|} \sum_{x \in D_i} xx^*,$$

and the arithmetic and harmonic means associated with \mathcal{P} as, respectively,

$$\mathbf{A}(\mathcal{P}) := \frac{1}{N} \sum_{D_i \in \mathcal{P}} W(D_i) \quad \text{and} \quad \mathbf{H}(\mathcal{P}) := N \left(\sum_{D_i \in \mathcal{P}} W(D_i)^{-1} \right)^{-1},$$

provided that $W(D_i)$ is invertible for all i .

If the sets making up the partition \mathcal{P} are all of the same size, then $\mathbf{A}(\mathcal{P})$ is in fact simply the sample covariance of the vectors in D and does not depend on \mathcal{P} . The convergence of the spectrum of $\mathbf{A}(\mathcal{P})$ is classical [39]. The statement given here can be found in the modern reference [3, Theorems 3.6–7 and Theorems 5.9–10].

Proposition 1 (Marčenko-Pastur law). *Suppose D is a collection of T i.i.d. p -dimensional complex Gaussians with zero mean and covariance \mathbb{I} , with p and T tending to infinity in such a way that $p/T \rightarrow \Gamma \in (0, 1/2)$, and let \mathcal{P} be a deterministic sequence of partitions of D such that $|D_i|$ are equal for all $D_i \in \mathcal{P}$. The spectral measure of $\mathbf{A}(\mathcal{P})$ converges weakly almost surely to the measure with density*

$$\frac{1}{2\pi\Gamma x} \sqrt{(S_+ - x)(x - S_-)} \mathbf{1}_{[S_-, S_+]}(x),$$

where

$$S_{\pm} = (1 \pm \sqrt{\Gamma})^2. \quad (3)$$

Further, we have the convergence

$$\|\mathbf{A}(\mathcal{P}) - \mathbb{I}\| \rightarrow \Gamma + 2\sqrt{\Gamma} \quad \text{a.s.}$$

The following result describes the limiting behaviour of $\mathbf{H}(\mathcal{P})$ under similar conditions.

Proposition 2. *Let D be a collection of T i.i.d. p -dimensional complex Gaussians with zero mean and covariance \mathbb{I} , with p and T tending to infinity in such a way that*

$$\left| \frac{p}{T} - \Gamma \right| \leq \frac{K}{p^2}$$

where $K > 0$ is a constant and $\Gamma \in (0, 1/2)$. Let $N \geq 2$ be fixed with T divisible by N , and let \mathcal{P} be a deterministic sequence of partitions of D of size $N \leq \lfloor \Gamma^{-1} \rfloor$ such that $|D_i|$ are equal for all $D_i \in \mathcal{P}$. The spectral measure of $\mathbf{H}(\mathcal{P})$ converges weakly almost surely to the measure with density

$$\frac{1}{2\pi\Gamma x} \sqrt{(E_+ - x)(x - E_-)} \mathbf{1}_{[E_-, E_+]}(x),$$

where

$$E_{\pm} := 1 - (N - 2)\Gamma \pm 2\sqrt{\Gamma} \sqrt{1 - (N - 1)\Gamma}. \quad (4)$$

Further, we have the convergence

$$\|\mathbf{H}(\mathcal{P}) - \mathbb{I}\| \rightarrow (N - 2)\Gamma + 2\sqrt{\Gamma} \sqrt{1 - (N - 1)\Gamma} \quad \text{a.s.}$$

The above result is a restatement of the results of [36, Theorem 2.1], since if the D_1, D_2, \dots, D_N are disjoint and equal sized, then $W(D_i)$ are a collection of N growing Wishart matrices of the same dimension p and shared parameter n , with $p/n \rightarrow \gamma = N\Gamma$. The case where $|D_i|$ is permitted to vary in i , while still feasibly handled by the tools of this paper, is more complicated. The limiting spectrum of the harmonic mean in this setting depends on the roots of a high-degree polynomial, with the result that comparison of the harmonic and arithmetic mean requires a more subtle analysis. In contrast, when the cells of the partition are of equal size, the limiting spectral measure of the harmonic mean is characterized by the roots of a quadratic and thus admits an explicit solution. For the sake of concreteness and simplicity, we will assume that \mathcal{P} is a partition with cells of equal size for the remainder of the paper.

With the interpretation of $\mathbf{H}(\mathcal{P})$ as a mean formed by splitting D into equal parts, we have the following Theorem.

Theorem 1. *Under the assumptions of Proposition 2, the operator norm $\|\mathbf{H}(\mathcal{P}) - \mathbb{I}\|$ is minimized for a partition \mathcal{P} of size $N = 2$. Further, for such a partition,*

$$\lim_{p, T \rightarrow \infty} \|\mathbf{H}(\mathcal{P}) - \mathbb{I}\| = 2\sqrt{\Gamma}\sqrt{1-\Gamma} < \lim_{p, T \rightarrow \infty} \|\mathbf{A}(\mathcal{P}) - \mathbb{I}\| = \Gamma + 2\sqrt{\Gamma}.$$

Proof. The function

$$f(x) = (x-2)\sqrt{\Gamma} + 2\sqrt{\Gamma}\sqrt{1-(x-1)\Gamma}, \quad x < 1 + \frac{1}{\Gamma}$$

has derivative

$$f'(x) = \sqrt{\Gamma} - \frac{\Gamma\sqrt{\Gamma}}{\sqrt{1+(x-1)\Gamma}}$$

which is greater than 0 whenever

$$x > 1 + \Gamma - \frac{1}{\Gamma}.$$

For $\Gamma \in (0, 1/2)$, this region includes the point $x = 2$ so that the minimizer of $f(x)$ on the interval $[2, \infty)$ is 2. \square

The above result suggests that given a collection D of $T \geq 2p$ observations, it is better asymptotically (as measured in operator norm error) to estimate the covariance by splitting D into two equal parts D_1 and D_2 and computing the harmonic mean of $W(D_1)$ and $W(D_2)$ than it is to directly compute the sample covariance matrix of D . We note that for $N = 2$, $E_+ = 1 + 2\sqrt{\Gamma}\sqrt{1-\Gamma} < S_+$, so that E_+ is closer to 1. This in turn implies that, in the case where the true covariance matrix is the identity, the harmonic mean is shrunk toward the true population covariance when compared with the arithmetic mean. As we will see below in Section 4, Rao-Blackwellizing the harmonic mean yields yet another shrinkage estimator, one that has appeared elsewhere in the literature.

There are two main drawbacks to using the complex Gaussian model from Definition 2. The first is the requirement that the random vectors be complex-valued Gaussians, which is not the case for most datasets. The second is the requirement that the true covariance be equal to the identity. The need for complex Gaussian matrices arises in the proof of Theorem 2.1 in [36], which relies on a result in free probability [17], and the remainder of the argument extends immediately to real-valued data with sub-Gaussian entries [36, Remark 3]. This is not unusual: many applications of random matrix theory to statistics have first been established for complex random matrices, for technical reasons. For example, the celebrated Ben Arous, Baik and Peché transition for spiked covariance models was first established for complex Gaussian random vectors [4] and the Tracy-Widom Law for the largest eigenvalue of a general sample covariance was first established for complex Gaussians [29]. We believe these results can be made to apply to real random variables, and empirical simulations with multivariate real-valued Gaussians support this claim.

The requirement that the vectors have identity covariance is partially addressed by [36, Corollary 2.1.1], which we restate here.

Proposition 3. *Under the same assumptions as Proposition 2, let $N = 2$ and suppose Σ is a positive definite matrix such that*

$$\limsup_{p, T \rightarrow \infty} \frac{\|\Sigma\| \|\Sigma^{-1}\| \|\mathbf{H}(\mathcal{P}) - \mathbb{I}\|}{\|\mathbf{A}(\mathcal{P}) - \mathbb{I}\|} < 1 \text{ a.s.}$$

Then

$$\limsup_{p,T \rightarrow \infty} \frac{\|\sqrt{\Sigma} \mathbf{H}(\mathcal{P}) \sqrt{\Sigma} - \Sigma\|}{\|\sqrt{\Sigma} \mathbf{A}(\mathcal{P}) \sqrt{\Sigma} - \Sigma\|} < 1 \text{ a.s.}$$

Since multiplying $\mathbf{H}(\mathcal{P})$ by $\sqrt{\Sigma}$ on both sides gives a complex Wishart model with population covariance Σ (see Remark 3 below), the bound in Proposition 3 holds so long as the condition number of Σ lies in a certain range. See [36, Remark 2] for further discussion.

The harmonic mean has an interesting additional property with respect to the Frobenius norm. The arithmetic matrix mean is usually motivated as minimizing the squared Frobenius norm error. A similar objective motivates many existing shrinkage estimators for the covariance matrix [33, 26]. Under the setting considered above, the harmonic matrix mean, despite not being optimized for this loss, *matches* the Frobenius norm error of the arithmetic mean asymptotically.

Lemma 1. *Under the conditions of Proposition 2, when $N = 2$ we have*

$$\lim_{p,T \rightarrow \infty} \frac{1}{p} \|\mathbf{H}(\mathcal{P}) - \mathbb{I}\|_F^2 = \lim_{p,T \rightarrow \infty} \frac{1}{p} \|\mathbf{A}(\mathcal{P}) - \mathbb{I}\|_F^2 = \Gamma \text{ a.s.}$$

Proof. Since $\mathbf{H}(\mathcal{P}) - \mathbb{I}$ is symmetric, by the almost sure weak convergence of $\mathbf{H}(\mathcal{P})$, it suffices to show

$$\lim_{p,T \rightarrow \infty} \frac{1}{p} \text{Tr} [(\mathbf{H}(\mathcal{P}) - \mathbb{I})^2] \rightarrow \int_{E_-}^{E_+} (x-1)^2 \frac{\sqrt{(E_+ - x)(x - E_-)}}{2\pi\Gamma x} dx,$$

where E_{\pm} are defined in Equation (4), and compare with

$$\lim_{p,T \rightarrow \infty} \frac{1}{p} \text{Tr} [(\mathbf{A}(\mathcal{P}) - \mathbb{I})^2] \rightarrow \int_{S_-}^{S_+} (x-1)^2 \frac{\sqrt{(S_+ - x)(x - S_-)}}{2\pi\Gamma x} dx,$$

where S_{\pm} are defined in Equation (3). Note that

$$\frac{E_+ - E_-}{E_+ + E_-} = 2\sqrt{\Gamma}\sqrt{1 - \Gamma}, \quad \frac{E_+ + E_-}{2} = 1$$

and

$$\frac{S_+ - S_-}{S_+ + S_-} = \frac{2\sqrt{\Gamma}}{1 + \Gamma}, \quad \frac{S_+ + S_-}{2} = 1 + \Gamma.$$

Using Lemma 3 in the Appendix,

$$\int_{E_-}^{E_+} (x^2 - 2x + 1) \frac{\sqrt{(E_+ - x)(x - E_-)}}{2\pi\Gamma x} dx = 1 - \Gamma - 2(1 - \Gamma) + 1 = \Gamma,$$

while

$$\int_{S_-}^{S_+} (x^2 - 2x + 1) \frac{\sqrt{(S_+ - x)(x - S_-)}}{2\pi\Gamma x} dx = 1 + \Gamma - 2 + 1 = \Gamma. \quad \square$$

4 Rao-Blackwell Improvement of the Harmonic Mean

The results in Section 3 are somewhat unexpected, and raise the question of whether other matrix means have similar properties. Analyzing other means such as the geometric or the more complicated Frechét means [7, 45] under the high-dimensional regime poses a significant challenge since these operations currently fall outside the scope of known free probability theory. Random matrix techniques do, however, allow us to extend our analysis of the harmonic mean by computing its expectation conditioned on the arithmetic mean. By the Rao-Blackwell theorem, using this conditional expectation as an estimator yields an expected spectral norm error no worse than the unconditioned harmonic mean.

In this section we restrict ourselves to the model of Definition 1, so as to ensure the availability of explicit integrals for our quantities of interest. We expect the same results can be established for the complex model in Definition 2, but doing so would require reworking the results of [31] (restated in the Appendix for ease of reference) for the complex Wishart Ensemble, which is outside the scope of the present article. Further, we restrict our attention to $T = 2n \geq p$ to facilitate comparison with the $N = 2$ case studied in the previous section. To this end, let $\mathcal{P} = D_1 \cup D_2$ where D_1 and D_2 are disjoint, and

$$W_1 := W(D_1) = \frac{1}{|D_1|} \sum_{x \in D_1} xx^* = \frac{1}{n} \sum_{x \in D_1} xx^*,$$

$$W_2 := W(D_2) = \frac{1}{|D_2|} \sum_{x \in D_2} xx^* = \frac{1}{n} \sum_{x \in D_2} xx^*.$$

The matrices W_1 and W_2 have densities [2, Theorem 7.2.2]

$$f_{W_i}(w_i) = C_{n,p} \det(w_i)^{\frac{1}{2}(n-p-1)} \exp\left(-\frac{n}{2} \text{Tr} \Sigma^{-1} w_i\right),$$

where

$$C_{n,p} = \frac{n^{\frac{pn}{2}}}{2^{\frac{1}{2}np} \det(\Sigma)^{\frac{n}{2}} \Gamma_p\left(\frac{n}{2}\right)}, \quad \Gamma_p(x) = \pi^{\frac{p(p-1)}{4}} \prod_{i=1}^p \Gamma\left(x - \frac{i-1}{2}\right).$$

These densities are supported on the space $\mathcal{S}_p(\mathbb{R})$ of all $p \times p$ symmetric positive definite real matrices. As before, define

$$\mathbf{A} = \frac{W_1 + W_2}{2}, \tag{5}$$

$$\mathbf{H} = 2(W_1^{-1} + W_2^{-1})^{-1} \tag{6}$$

and note that

$$\mathbf{A} = \frac{1}{2n} \sum_{x \in D} xx^*$$

is a Wishart random matrix with parameter Σ and $2n$, and thus

$$f_{\mathbf{A}}(a) := C_{2n,p} \det(a)^{\frac{1}{2}(2n-p-1)} \exp(-n \text{Tr} \Sigma^{-1} a), \tag{7}$$

where a takes values in all of $\mathcal{S}_p(\mathbb{R})$.

Recall that the matrix \mathbf{A} is a sufficient statistic for the covariance matrix Σ , and note that the loss function

$$\ell(M, \Sigma) := \|M - \Sigma\|,$$

is convex in the variable M . By the Rao-Blackwell Theorem [43, 5a.2 (ii)], we have

$$\mathbb{E}\{\ell(\mathbb{E}[\mathbf{H}|\mathbf{A}], \Sigma)\} \leq \mathbb{E}\{\ell(\mathbf{H}, \Sigma)\},$$

which is to say that as an estimator, \mathbf{H} is outperformed by the conditional expectation $\mathbb{E}[\mathbf{H}|\mathbf{A}]$, which we now compute.

Observe that the harmonic mean satisfies [7, Section 4.1]

$$\mathbf{H} = 2W_1 - W_1\mathbf{A}^{-1}W_1,$$

$$\mathbf{H} = 2W_2 - W_2\mathbf{A}^{-1}W_2.$$

Averaging these two equations gives

$$\mathbf{H} = 2\mathbf{A} - \frac{1}{2}W_1\mathbf{A}^{-1}W_1 - \frac{1}{2}W_2\mathbf{A}^{-1}W_2,$$

and taking the conditional expectation yields

$$\mathbb{E}[\mathbf{H}|\mathbf{A}] = 2\mathbf{A} - \frac{1}{2}\mathbb{E}[W_1\mathbf{A}^{-1}W_1|\mathbf{A}] - \frac{1}{2}\mathbb{E}[W_2\mathbf{A}^{-1}W_2|\mathbf{A}].$$

To compute the matrix-valued integrals

$$\mathbb{E}[W_1\mathbf{A}^{-1}W_1|\mathbf{A}] \quad \text{and} \quad \mathbb{E}[W_2\mathbf{A}^{-1}W_2|\mathbf{A}],$$

we proceed by directly computing the conditional density of W_i given \mathbf{A} .

We begin with the joint density of W_1 and W_2 :

$$f_{W_1}(w_1)f_{W_2}(w_2) = C_{n,p}^2 \det(w_1)^{\frac{1}{2}(n-p-1)} \det(w_2)^{\frac{1}{2}(n-p-1)} \exp\left[-\frac{n}{2} \text{Tr}\{\Sigma^{-1}(w_1 + w_2)\}\right].$$

We will use this formula to obtain an expression for the joint density of W_1 and \mathbf{A} . For a symmetric matrix M with entries $m_{i,j}$, let $dm_{i,j}$ denote Lebesgue measure over that entry and define

$$(dM) := \bigwedge_{1 \leq i \leq j \leq p} dm_{i,j},$$

that is (dM) is the volume form of the matrix M . The “shear” transformation

$$(w_1, w_2) \mapsto (w_1, a), \quad a := \frac{w_1 + w_2}{2},$$

maps the domain $\mathcal{S}_p(\mathbb{R}) \times \mathcal{S}_p(\mathbb{R})$ to the region

$$\{M \in \mathcal{S}_p(\mathbb{R}) : 0 \preceq M \preceq 2a\} \times \mathcal{S}_p(\mathbb{R}),$$

where we remind the reader that \preceq denotes the positive semidefinite ordering. The Jacobian of this mapping is

$$(dw_1) \wedge (dw_2) = 2^{\frac{p(p+1)}{2}} (dw_1) \wedge (da),$$

hence the joint density is

$$f_{W_1, \mathbf{A}}(w_1, a) = C_{n,p}^2 2^{\frac{p(p+1)}{2}} \det(w_1)^{\frac{1}{2}(n-p-1)} \det(2a - w_1)^{\frac{1}{2}(n-p-1)} \exp[-n \operatorname{Tr} \Sigma^{-1} a].$$

To obtain the conditional distribution, we divide by (7), yielding

$$f_{W_1|\mathbf{A}}(w_1|a) = \frac{C_{n,p}^2 \det(w_1)^{\frac{n-p-1}{2}} \det(2a - w_1)^{\frac{n-p-1}{2}}}{C_{2n,p} \det(2a)^{n-\frac{p+1}{2}}}, \quad (8)$$

where w_1 is supported on the region

$$\mathcal{D}(a) := \{m \in \mathcal{S}_p(\mathbb{R}) : 0 \preceq m \preceq 2a\}.$$

Evaluating this density at $a = \mathbf{A}$, for $w_1 \in \mathcal{D}(\mathbf{A})$,

$$f_{W_1|\mathbf{A}}(w_1|\mathbf{A}) := \frac{C_{n,p}^2 \det(w_1)^{\frac{n-p-1}{2}} \det(2\mathbf{A} - w_1)^{\frac{n-p-1}{2}}}{C_{2n,p} \det(2\mathbf{A})^{\frac{2n-p-1}{2}}}$$

gives a multivariate Beta distribution $B(p; n, n; 2\mathbf{A})$ (see Definition 4 in the Appendix). With this notation, we have

$$\mathbb{E}[W_1 \mathbf{A}^{-1} W_1 | \mathbf{A}] = \int_{\mathcal{D}(\mathbf{A})} w_1 \mathbf{A}^{-1} w_1 f_{W_1|\mathbf{A}}(w_1|\mathbf{A}) (dw_1)$$

the integration over w_1 can be done using Theorem 5 in the Appendix, with $n_1 = n$, $n_2 = n$, and setting $\Delta = 2\mathbf{A}$ yields the following Lemma.

Lemma 2. *For any F that is a function of \mathbf{A} taking value in the space of $p \times p$ matrices,*

$$\mathbb{E}[W_1 F W_1 | \mathbf{A}] = \frac{\{n(2n+1) - 2\} \mathbf{A} F \mathbf{A} + n \{(\mathbf{A} F \mathbf{A})^\top + \operatorname{Tr}(\mathbf{A} F) \mathbf{A}\}}{(2n-1)(n+1)}.$$

Setting $F = \mathbf{A}^{-1}$ yields

$$\mathbb{E}[W_1 \mathbf{A}^{-1} W_1 | \mathbf{A}] = \frac{2n(n+1) - 2 + pn}{(2n-1)(n+1)} \mathbf{A}.$$

The same calculation can be carried out for $\mathbb{E}[W_2 \mathbf{A}^{-1} W_2 | \mathbf{A}]$ to give

$$\mathbb{E}[\mathbf{H} | \mathbf{A}] = 2\mathbf{A} - \left\{ \frac{2n(n+1) - 2 + pn}{(2n-1)(n+1)} \right\} \mathbf{A} = \frac{n(2n-p)}{(2n-1)(n+1)} \mathbf{A},$$

which is simply a rescaling of \mathbf{A} by a deterministic constant. We summarize this result as a theorem.

Theorem 2. *Let $T = 2n$ and D be as in Definition 1. If \mathcal{P} is a partition of size 2 with $|D_1| = |D_2| = n$, then*

$$\mathbb{E}[\mathbf{H}(\mathcal{P}) | \mathbf{A}(\mathcal{P})] = \frac{n(2n-p)}{(2n-1)(n+1)} \mathbf{A}(\mathcal{P}).$$

Note that as $p/T = p/(2n) \rightarrow \Gamma \in (0, 1/2)$, the limiting spectral measure of the above conditional expectation converges to

$$(1 - \Gamma)Z,$$

where Z is a random variable distributed according to the limiting spectral distribution of \mathbf{A} .

The above calculations can be further extended by making a few adjustments to the matrices W_1, W_2 . A number of matrix estimators take the form

$$\tilde{\mathbf{A}} := c(\mathbf{A} + d\hat{\Lambda}),$$

where c, d are positive scalars and $\hat{\Lambda}$ is a positive semidefinite matrix, all depending only on \mathbf{A} . Estimators of this form have been extensively studied in the covariance estimation literature [33, 26, 32]. One could take the extra step of applying the same regularization procedure to the matrices W_1 and W_2 before computing their (Rao-Blackwellized) harmonic mean. Suppose we replace W_1 and W_2 with

$$\tilde{W}_1 := c(W_1 + d\hat{\Lambda}) \quad \text{and} \quad \tilde{W}_2 := c(W_2 + d\hat{\Lambda}),$$

respectively. Letting $\tilde{\mathbf{H}}$ be the harmonic mean of \tilde{W}_1 and \tilde{W}_2 , we can compute a Rao-Blackwell improvement of $\tilde{\mathbf{H}}$ in much the same way that we did for \mathbf{H} above. Indeed, we still have

$$\tilde{\mathbf{H}} = 2\tilde{\mathbf{A}} - \frac{\tilde{W}_1\tilde{\mathbf{A}}^{-1}\tilde{W}_1}{2} - \frac{\tilde{W}_2\tilde{\mathbf{A}}^{-1}\tilde{W}_2}{2}.$$

We can compute the conditional expectation with respect to \mathbf{A} as follows

$$\begin{aligned} \mathbb{E}[\tilde{\mathbf{H}}|\mathbf{A}] &= 2\tilde{\mathbf{A}} - \frac{c^2}{2} (\mathbb{E}[W_1\tilde{\mathbf{A}}^{-1}W_1|\mathbf{A}] + \mathbb{E}[W_2\tilde{\mathbf{A}}^{-1}W_2|\mathbf{A}]) \\ &\quad - c^2 d(\mathbf{A}\tilde{\mathbf{A}}^{-1}\hat{\Lambda} + \hat{\Lambda}\tilde{\mathbf{A}}^{-1}\mathbf{A}) - (cd)^2\hat{\Lambda}\tilde{\mathbf{A}}^{-1}\hat{\Lambda}. \end{aligned} \quad (9)$$

Using Lemma 2, we have

$$\frac{c^2}{2} (\mathbb{E}[W_1\tilde{\mathbf{A}}^{-1}W_1|\mathbf{A}] + \mathbb{E}[W_2\tilde{\mathbf{A}}^{-1}W_2|\mathbf{A}]) = c^2 \left[\frac{\{2n(n+1) - 2\}\mathbf{A}\tilde{\mathbf{A}}^{-1}\mathbf{A} + n \text{Tr}(\mathbf{A}\tilde{\mathbf{A}}^{-1})\mathbf{A}}{(2n-1)(n+1)} \right]. \quad (10)$$

Combining Equations (9) and (10), we have

$$\begin{aligned} \mathbb{E}[\tilde{\mathbf{H}}|\mathbf{A}] &= 2\tilde{\mathbf{A}} - c^2 \left[\frac{\{2n(n+1) - 2\}\mathbf{A}\tilde{\mathbf{A}}^{-1}\mathbf{A} + n \text{Tr}(\mathbf{A}\tilde{\mathbf{A}}^{-1})\mathbf{A}}{(2n-1)(n+1)} \right] \\ &\quad - c^2 d(\mathbf{A}\tilde{\mathbf{A}}^{-1}\hat{\Lambda} + \hat{\Lambda}\tilde{\mathbf{A}}^{-1}\mathbf{A}) - (cd)^2\hat{\Lambda}\tilde{\mathbf{A}}^{-1}\hat{\Lambda}, \end{aligned}$$

which we can write solely in terms of $\tilde{\mathbf{A}}$ and $\hat{\Lambda}$ by substituting $c\mathbf{A}$ with $\tilde{\mathbf{A}} - cd\hat{\Lambda}$, obtaining

$$\begin{aligned} \mathbb{E}[\tilde{\mathbf{H}}|\mathbf{A}] &= 2\tilde{\mathbf{A}} - \frac{[2n(n+1) - 2][\tilde{\mathbf{A}} - 2cd\hat{\Lambda} + (cd\hat{\Lambda})\tilde{\mathbf{A}}^{-1}(cd\hat{\Lambda})]}{(2n-1)(n+1)} \\ &\quad - \frac{[np - ncd \text{Tr}(\hat{\Lambda}\tilde{\mathbf{A}}^{-1})](\tilde{\mathbf{A}} - cd\hat{\Lambda})}{(2n-1)(n+1)} - 2cd\hat{\Lambda} + (cd\hat{\Lambda})\tilde{\mathbf{A}}^{-1}(cd\hat{\Lambda}). \end{aligned}$$

We summarize the above results in the following Theorem.

Theorem 3. *The Rao-Blackwell improvement of $\tilde{\mathbf{H}}$, the harmonic mean of the matrices $c(W_1 + d\hat{\Lambda})$ and $c(W_2 + d\hat{\Lambda})$, where c and d are positive constants that only depend on \mathbf{A} and $\hat{\Lambda}$ is a positive definite matrix that only depends on \mathbf{A} given by*

$$\begin{aligned} \mathbb{E}[\tilde{\mathbf{H}}|\mathbf{A}] &= n \left[\frac{2n - p + cd \text{Tr}(\hat{\Lambda} \tilde{\mathbf{A}}^{-1})}{(2n - 1)(n + 1)} \right] \tilde{\mathbf{A}} + \left[\frac{-n + 1}{(2n - 1)(n + 1)} \right] (cd\hat{\Lambda}) \tilde{\mathbf{A}}^{-1} (cd\hat{\Lambda}) \\ &\quad + \left[\frac{2n + np - 2 - ncd \text{Tr}(\hat{\Lambda} \tilde{\mathbf{A}}^{-1})}{(2n - 1)(n + 1)} \right] cd\hat{\Lambda}. \end{aligned}$$

Remark 2. For linear shrinkage estimators of the form

$$\tilde{\mathbf{A}} = (1 - \lambda)\mathbf{A} + \lambda\mathbb{I},$$

as in [33], setting $\hat{\Lambda} = \mathbb{I}$, $c = (1 - \lambda)$, and $cd = \lambda$ in our formula gives

$$\begin{aligned} \mathbb{E}[\tilde{\mathbf{H}}|\mathbf{A}] &= n \left[\frac{2n - p + \lambda \text{Tr}(\tilde{\mathbf{A}}^{-1})}{(2n - 1)(n + 1)} \right] \tilde{\mathbf{A}} + \left[\frac{-n + 1}{(2n - 1)(n + 1)} \right] \lambda^2 \tilde{\mathbf{A}}^{-1} \\ &\quad + \left[\frac{2n + np - 2 - n\lambda \text{Tr}(\tilde{\mathbf{A}}^{-1})}{(2n - 1)(n + 1)} \right] \lambda\mathbb{I}. \end{aligned} \tag{11}$$

The results outlined above are unexpected, and somewhat odd. The implication of Theorem 2 is that the Rao-Blackwellization of $\mathbf{H}(\mathcal{P})$ is a deterministic constant multiple of $\mathbf{A}(\mathcal{P})$. This suggests that the expense of computing $\mathbf{H}(\mathcal{P})$ is not warranted, since while $\mathbf{H}(\mathcal{P})$ may improve upon $\mathbf{A}(\mathcal{P})$ as an estimator, a scalar multiple of $\mathbf{A}(\mathcal{P})$ improves still further upon $\mathbf{H}(\mathcal{P})$. Figure 4 in Section 6 explores this point empirically in the finite-sample regime. On the other hand, the form of the Rao-Blackwellized estimator in Equation (11), obtained from Theorem 3, bears noting. In contrast to the Rao-Blackwellized version of \mathbf{H} considered in Theorem 2, this estimator involves a linear combination of $\tilde{\mathbf{A}}$, $\tilde{\mathbf{A}}^{-1}$ and \mathbb{I} . The form of this estimator is fundamentally different from the class of linear shrinkage estimators considered elsewhere in the literature [33, 26, 48], and warrants further study.

5 Eigenvector Recovery

A major motivation for working with the operator norm is to obtain guarantees on convergence of eigenvectors, which are often the main object of interest in covariance estimation, as in when the covariance is used for principal component analysis. This is done via the Davis-Kahan theorem, which bounds the distance between the leading eigenvectors $v_1(\hat{\Sigma})$ and $v_1(\Sigma)$ in terms of $\|\hat{\Sigma} - \Sigma\|$. For example, it can be shown [51, Corollary 1] that

$$\|v_1(\hat{\Sigma}) - v_1(\Sigma)\| \leq \frac{2^{\frac{3}{2}} \|\hat{\Sigma} - \Sigma\|}{\lambda_1(\Sigma) - \lambda_2(\Sigma)} \quad \text{if } \langle v_1(\hat{\Sigma}), v_1(\Sigma) \rangle > 0 \tag{12}$$

In this section, we show that under a spiked covariance model, the leading eigenvector of $\mathbf{H}(\mathcal{P})$ carries information about the leading eigenvector of the population covariance matrix Σ in the regime $p/T \rightarrow \Gamma \in (0, 1/2)$, and compare with the leading eigenvector of $\mathbf{A}(\mathcal{P})$. We return to the complex case once more due to our reliance on Proposition 2, but as alluded to previously, we expect the resulting asymptotic formula to hold for the real case without any adjustment.

Definition 3. Let $D \subset \mathbb{C}^p$ be a set of T i.i.d. p -dimensional centered multivariate complex Gaussians with population covariance matrix

$$\Sigma = \mathbb{I} + \theta vv^*, \quad (13)$$

where $\theta > 0$ and $v \in \mathbb{C}^p$ has norm one. As in Proposition 2 assume that

$$\left| \frac{p}{T} - \Gamma \right| \leq \frac{K}{p^2},$$

where $K > 0$ is a constant that does not depend on p or T and $\Gamma \in (0, 1/2)$.

Remark 3. Let D^0 be a collection of multivariate complex Gaussians with zero mean and covariance \mathbb{I} . If we define

$$D = \{\sqrt{\Sigma}x : x \in D^0\} =: \sqrt{\Sigma}D^0,$$

where Σ is given in Definition 3, then D has the same distribution as the model in Equation 13. Moreover, by this same transformation, we may take a partition \mathcal{P}^0 of D^0 and generate a partition \mathcal{P} of D by replacing each D_i^0 in \mathcal{P}^0 by $D_i := \sqrt{\Sigma}D_i^0$. With this definition we have the equality

$$\mathbf{H}(\mathcal{P}) = \sqrt{\Sigma}\mathbf{H}(\mathcal{P}^0)\sqrt{\Sigma} \quad \text{and} \quad \mathbf{A}(\mathcal{P}) = \sqrt{\Sigma}\mathbf{A}(\mathcal{P}^0)\sqrt{\Sigma}.$$

The Theorem below follows from well-established results in the literature and can be generalized without any change to higher rank perturbations of the identity. We focus on the simple case of one spike in order to get more explicit insight into the performance of $\mathbf{H}(\mathcal{P})$.

Theorem 4. Let D be a spiked model as in Definition 3, and suppose \mathcal{P} is a partition satisfying the conditions of Proposition 2, with $N = 2$. Then we have the almost sure convergence

$$\lambda_1\{\mathbf{H}(\mathcal{P})\} \rightarrow \begin{cases} 1 + \frac{\Gamma}{\theta} + (1 - \Gamma)\theta & \text{if } \theta > \sqrt{\frac{\Gamma}{1-\Gamma}} \\ 1 + 2\sqrt{\Gamma}\sqrt{1-\Gamma} & \text{otherwise,} \end{cases}$$

and

$$\left| \langle v_1\{\mathbf{H}(\mathcal{P})\}, v \rangle \right|^2 \rightarrow \begin{cases} \frac{\theta+1}{\theta} \frac{\theta^2(1-\Gamma)-\Gamma}{\theta^2(1-\Gamma)+\theta+\Gamma} & \text{if } \theta > \sqrt{\frac{\Gamma}{1-\Gamma}}, \\ 0 & \text{otherwise.} \end{cases}$$

Proof. To prove this result we will use the general framework [5], which considers multiplicative spikes of the form

$$\tilde{M} := \sqrt{\mathbb{I} + \theta vv^*} M \sqrt{\mathbb{I} + \theta vv^*}.$$

Here θ and v are as in Definition 3 and M is a Hermitian matrix whose eigenvalue distribution converges weakly to a spectral measure ν almost surely, and ν is supported on the interval $[a, b]$. Assume further that the convergence of the largest (smallest) eigenvalue of M is the right (left) edge of the support of ν and that the distribution of M is invariant under unitary conjugation; recall this implies the matrix of eigenvectors of M is Haar distributed on the unitary group. Define for $z \in \mathbb{C} \setminus [a, b]$

$$m_\nu(z) := \int_{\mathbb{R}} \frac{\nu(dx)}{z - x},$$

$$t_\nu(z) := \int_{\mathbb{R}} \frac{x\nu(dx)}{z - x} = -1 + zm_\nu(z),$$

and let $t_\nu^{-1}(z)$ be the functional inverse of t_ν . By [5, Theorem 2.7] we have the almost sure convergence

$$\lambda_1(\tilde{M}) \rightarrow \begin{cases} t_\nu^{-1}\left(\frac{1}{\theta}\right) & \theta > \frac{1}{t_\nu(b^+)}, \\ b & \text{otherwise.} \end{cases}$$

Here $t_\nu(b^+)$ is the limit as $z \rightarrow b$ of $t_\nu(z)$, well defined when ν has a density with square root decay near b [5, Proposition 2.10]. Furthermore, by [5, Remark 2.11] we have the almost sure convergence

$$|\langle v_1(\tilde{M}), v \rangle|^2 \rightarrow \begin{cases} -\frac{\theta+1}{\theta^2 \rho t'_\nu(\rho)} & \text{if } \theta > 1/t_\nu(b), \\ 0 & \text{otherwise,} \end{cases}$$

where

$$\rho := t_\nu^{-1}\left(\frac{1}{\theta}\right).$$

Applying these results using Remark 3 and taking $M = \mathbf{H}(\mathcal{P}^0)$ where \mathcal{P}^0 is the partition of a data set D^0 with population covariance \mathbb{I} , we see that M satisfies the required convergence properties by Proposition 2 and is unitarily invariant. Letting ν equal to the limiting spectral measure of $\mathbf{H}(\mathcal{P}^0)$, and noting for $N = 2$

$$E_\pm = 1 \pm 2\sqrt{\Gamma}\sqrt{1-\Gamma},$$

the proof now proceeds by calculation. From the results of [36, Equation (18)], $m_\nu(z)$ satisfies the fixed point equation

$$\Gamma z m_\nu(z)^2 + (1 - 2\Gamma - z)m_\nu(z) + 1 = 0.$$

Inserting the definition of $t_\nu(z)$ and simplifying yields

$$\Gamma t_\nu(z)^2 + (1 - z)t_\nu(z) + 1 - \Gamma = 0.$$

Taking the limit as z goes to E_+ and utilizing the square root decay of ν at E_+ yields

$$\left(t_\nu(E_+) - \sqrt{\frac{1-\Gamma}{\Gamma}}\right)^2 = 0 \implies t_\nu(E_+) = \sqrt{\frac{1-\Gamma}{\Gamma}}.$$

Hence, a phase transition in the largest eigenvalue of $\mathbf{H}(\mathcal{P})$ occurs for $\theta > \sqrt{\Gamma/(1-\Gamma)}$. We can solve for the inverse of $t_\nu(z)$ by substituting $z = t_\nu^{-1}(w)$ into the polynomial fixed point equation for $t_\nu(z)$,

$$t_\nu^{-1}(w) = 1 + \Gamma w + \frac{1-\Gamma}{w}.$$

Assuming $\theta > \sqrt{\Gamma/(1-\Gamma)}$ and inserting $w = 1/\theta$ gives the location of the spiked eigenvalue of $\mathbf{H}(\mathcal{P})$,

$$\rho = t_\nu^{-1}\left(\frac{1}{\theta}\right) = 1 + \frac{\Gamma}{\theta} + (1-\Gamma)\theta.$$

Differentiating the fixed point equation of $t_\nu(z)$ gives the following fixed point equation for $t'_\nu(z)$

$$(2\Gamma t_\nu(z) + 1 - z)t'_\nu(z) - t_\nu(z) = 0.$$

Substituting ρ yields

$$t'_\nu(\rho) = \frac{1}{2\Gamma + \theta(1 - \rho)} = \frac{1}{\Gamma - \theta^2(1 - \Gamma)},$$

and hence

$$-\frac{\theta + 1}{\theta^2 \rho t'_\nu(\rho)} = \frac{\theta + 1}{\theta^2} \frac{\theta^2(1 - \Gamma) - \Gamma}{1 + \frac{\Gamma}{\theta} + (1 - \Gamma)\theta},$$

which concludes the proof. \square

Remark 4. The same analysis has been performed on $\mathbf{A}(\mathcal{P})$ [4, 42, 27, 41]. Under this setting, we have the almost sure convergence [5, Section 3.2]

$$\lambda_1\{\mathbf{A}(\mathcal{P})\} \rightarrow \begin{cases} (\theta + 1)(1 + \frac{\Gamma}{\theta}) & \text{if } \theta > \sqrt{\Gamma}, \\ (1 + \sqrt{\Gamma})^2 & \text{otherwise,} \end{cases}$$

and

$$\left| \langle v_1\{\mathbf{A}(\mathcal{P})\}, v \rangle \right|^2 \rightarrow \begin{cases} \frac{1 - \frac{\Gamma}{\theta^2}}{1 + \frac{\Gamma}{\theta}} & \text{if } \theta > \sqrt{\Gamma}, \\ 0 & \text{otherwise.} \end{cases}$$

When $0 < \Gamma < \frac{1}{2}$, we have $\sqrt{\Gamma/(1 - \Gamma)} > \sqrt{\Gamma}$, and it is possible to choose θ such that

$$\sqrt{\Gamma} < \theta \leq \sqrt{\frac{\Gamma}{1 - \Gamma}}. \quad (14)$$

Comparing the phase transition for the harmonic mean given in Theorem 4 and that for the arithmetic mean given in Remark 4, we see that when θ satisfies Equation (14), Theorem 4 and Remark 4 imply the almost sure convergence

$$\begin{aligned} \left| \langle v_1\{\mathbf{H}(\mathcal{P})\}, v \rangle \right|^2 &\rightarrow 0, \\ \left| \langle v_1\{\mathbf{A}(\mathcal{P})\}, v \rangle \right|^2 &\rightarrow \frac{1 - \frac{\Gamma}{\theta^2}}{1 + \frac{\Gamma}{\theta}}. \end{aligned}$$

This means that for low signal strength θ , $v_1\{\mathbf{H}(\mathcal{P})\}$ fails to have any relationship with v .

On the other hand, when $\theta > \sqrt{\Gamma/(1 - \Gamma)}$ the leading eigenvectors of both $\mathbf{H}(\mathcal{P})$ and $\mathbf{A}(\mathcal{P})$ have some relationship with v in the limit as $p/T \rightarrow \Gamma$. We observe that

$$\begin{aligned} &\lim_{p, T \rightarrow \infty} \left(\left| \langle v_1\{\mathbf{A}(\mathcal{P})\}, v \rangle \right|^2 - \left| \langle v_1\{\mathbf{H}(\mathcal{P})\}, v \rangle \right|^2 \right) \\ &= \frac{1 - \frac{\Gamma}{\theta^2}}{1 + \frac{\Gamma}{\theta}} - \frac{\theta + 1}{\theta} \frac{\theta^2(1 - \Gamma) - \Gamma}{\theta^2(1 - \Gamma) + \theta + \Gamma} = \frac{\Gamma^2(1 + \theta)^2}{(1 + \frac{\Gamma}{\theta})\theta\{\theta^2(1 - \Gamma) + \theta + \Gamma\}} > 0, \end{aligned}$$

so that the leading eigenvector of $\mathbf{A}(\mathcal{P})$ functions as a better estimator, asymptotically, for all possible choices of θ .

Compare this result with the bound predicted by solely analyzing the upper bounds obtained from the Davis-Kahan Theorem. That is, taking $\lambda_1(\Sigma) - \lambda_2(\Sigma) = \theta$ in Equation (12), we have

$$\begin{aligned} \left\| v_1\{\mathbf{H}(\mathcal{P})\} - v \right\| &\leq \frac{2^{\frac{3}{2}} \|\mathbf{H}(\mathcal{P}) - \Sigma\|}{\theta} \quad \text{when } \langle v_1\{\mathbf{H}(\mathcal{P})\}, v \rangle > 0, \text{ and} \\ \left\| v_1\{\mathbf{A}(\mathcal{P})\} - v \right\| &\leq \frac{2^{\frac{3}{2}} \|\mathbf{A}(\mathcal{P}) - \Sigma\|}{\theta} \quad \text{when } \langle v_1\{\mathbf{A}(\mathcal{P})\}, v \rangle > 0. \end{aligned}$$

Since the condition number of Σ is $1 + \theta$, by Proposition 3 we have

$$\limsup_{p, T \rightarrow \infty} \frac{\|\mathbf{H}(\mathcal{P}) - \Sigma\|}{\|\mathbf{A}(\mathcal{P}) - \Sigma\|} < 1 \text{ whenever } \theta < \frac{2 + \sqrt{\Gamma}}{2\sqrt{1 - \Gamma}} - 1.$$

In order for $|\langle v_1\{\mathbf{A}(\mathcal{P})\}, v \rangle|^2 \not\rightarrow 0$, we would need $\theta > \sqrt{\Gamma}$. Notice that as $\Gamma \rightarrow 1/2$,

$$\lim_{\Gamma \rightarrow \frac{1}{2}} \frac{2 + \sqrt{\Gamma}}{2\sqrt{1 - \Gamma}} - 1 = \sqrt{2} - \frac{1}{2} > \lim_{\Gamma \rightarrow \frac{1}{2}} \sqrt{\Gamma} = \frac{1}{\sqrt{2}}.$$

It follows that there exist values of θ and Γ for which the Davis-Kahan theorem predicts that the harmonic mean yields better eigenvector recovery than the arithmetic mean, even though $v_1\{\mathbf{H}(\mathcal{P})\}$ has no asymptotic relationship to v while $v_1\{\mathbf{A}(\mathcal{P})\}$ does.

6 Experiments

Our theoretical results presented above are asymptotic, so we complement them here with a brief investigation of the empirical finite-sample performance of the harmonic and arithmetic matrix means and related estimators.

We begin by comparing the operator norm error of the arithmetic and harmonic matrix means in recovering the true covariance matrix. We generate a random covariance matrix $\Sigma = UDU^T \in \mathbb{R}^{p \times p}$ by choosing $U \in \mathbb{R}^{p \times p}$ according to Haar measure on the orthogonal matrices and populating the entries of the diagonal matrix D with i.i.d. draws from the uniform distribution on the interval $[1, b]$. The parameter $b \geq 1$ serves as a proxy for the condition number of Σ (e.g., $b = 1$ corresponds to $\Sigma = \mathbb{I}$). We then draw $T = 4p$ independent mean 0 normal random vectors with covariance matrix Σ . Splitting these T random vectors into two equal size samples of size $n = T/2$, we compute the harmonic mean of the two resulting sample covariances. We compare the performance of this estimator to the sample covariance matrix of the full sample (i.e., the arithmetic mean of the two splits). We also include, for the sake of comparison, the shrinkage estimator proposed by Fisher and Sun [26] specifically for normal data in the high-dimensional setting, which should improve on the sample covariance matrix. Similar to the scheme originally proposed by Ledoit and Wolf [33], this estimator is a convex combination of the sample covariance matrix and a target matrix, which we take here to be the identity $\mathbb{I} \in \mathbb{R}^{p \times p}$.

Figures 1 and 2 display, for various choices of the dimension p and the condition number b , the operator norm relative error in recovering Σ for these three estimators. Over a wide range of condition numbers, the harmonic mean yields a better estimate of the population covariance Σ than does the arithmetic mean, but does not manage to match the performance of the Fisher-Sun regularized estimator. Unsurprisingly, when the regularization target matrix is close to the truth,

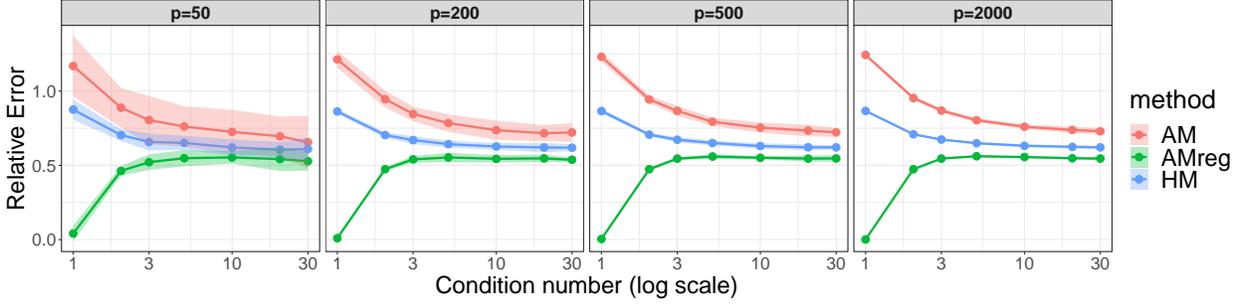


Figure 1: Operator norm relative error $\|\hat{\Sigma} - \Sigma\|/\|\Sigma\|$ as a function of the condition number parameter b for different choices of the data dimension p . The plot compares the arithmetic matrix mean (red), the Fisher-Sun estimator (green) and the harmonic matrix mean (blue). Each point is the mean of 20 independent trials, with the shaded regions indicating two standard deviations.

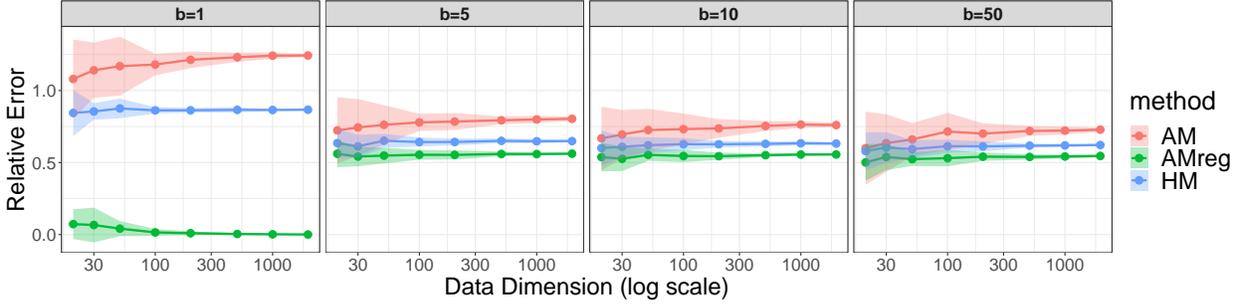


Figure 2: Operator norm relative error in recovering the true covariance matrix Σ as a function of the data dimension for different choices of condition number parameter b for the arithmetic mean (red), Fisher-Sun regularized sample covariance (green) and harmonic mean (blue). Each point is the mean of 20 independent trials, with the shaded regions indicating two standard deviations.

as is the case when the condition number b is close to 1, regularization yields an especially large improvement in estimation error, but the gap between the harmonic mean and the Fisher-Sun estimator narrows substantially as soon as the condition number becomes even moderately large, corresponding to the population covariance matrix being far from the identity. In keeping with Proposition 3, which suggests that we should only expect the harmonic mean to yield improvement over the arithmetic mean for suitably small condition numbers, the size of the improvement of harmonic mean over the (unregularized) arithmetic mean does appear to shrink as the condition number increases. Note that performance stabilizes as b and p increase because we are assessing the estimators according to relative error, not because the problem is necessarily becoming easier for larger values of these parameters.

It is natural to ask how these estimators compare as the number of observations vary. Toward that end, consider the same experimental setup discussed above, but taking $\lceil 2qp \rceil$ samples, with $q > 1$ to ensure that splitting the observations into two samples yields two invertible sample covariances. Larger values of q correspond, roughly, to better-conditioned sample covariance matrices. Figure 3 shows how the three estimators of the population matrix mean compare as a function of this parameter q for different choices of the dimension p and condition number b . We see that as the number of samples increases (i.e., as q increases), the improvement of the harmonic mean over the arithmetic mean decreases. This is in keeping with Proposition 2 as well as the intuition that as

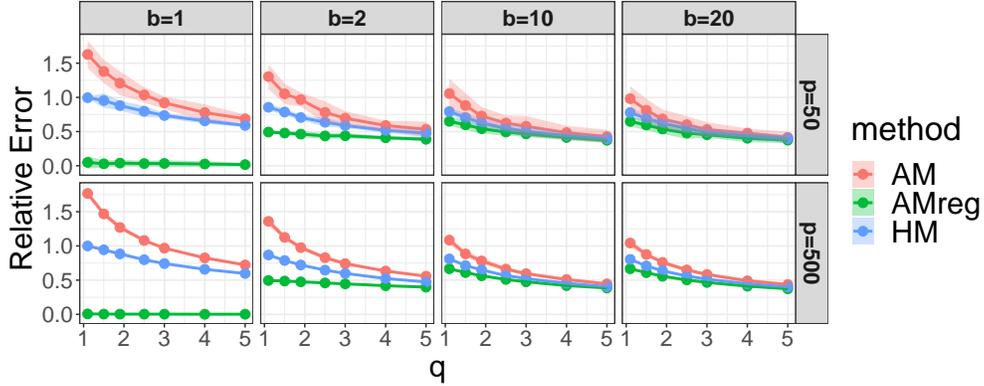


Figure 3: Operator norm error in recovering the true covariance matrix Σ as a function of the number of normal samples, parameterized by q , for different choices of the data dimension p and the condition number b . for the arithmetic mean (orange-red) and harmonic mean (teal). Each point is the mean of 20 independent trials, with the shaded regions indicating two standard deviations.

the number of samples increases, the sample covariance becomes a more stable (though still not consistent) estimate of the population covariance.

In Section 4, we saw that in the $N = 2$ case, the matrix harmonic mean \mathbf{H} could be further improved by Rao-Blackwellization. Thus, we have four possible estimates of the population covariance: the arithmetic mean, the Fisher-Sun regularization of the arithmetic mean, the harmonic mean and the Rao-Blackwellization of the harmonic mean. Figure 4 compares these four different estimators, under the same experimental setup as the one described above. The plot shows that Rao-Blackwellizing the harmonic mean does little to change its behavior. Indeed, the performance of the harmonic mean and its Rao-Blackwellization are so similar that their lines overlap in the plot. As in the plots above, the arithmetic mean performs more poorly as an estimator compared to the harmonic mean, but regularization using the method of Fisher and Sun improves its performance over that of the harmonic mean, if only slightly.

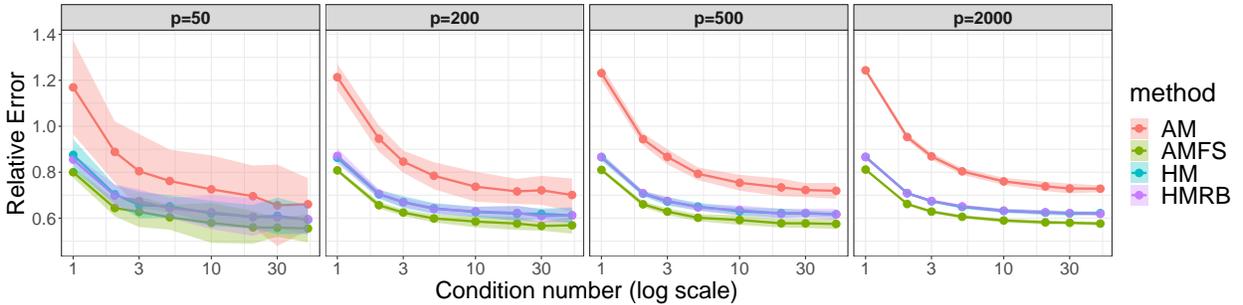


Figure 4: Operator norm relative error in recovering the true covariance matrix Σ as a function of the condition number b for different choices of the data dimension p for the arithmetic mean (red), Fisher-Sun regularization of the arithmetic mean (green), harmonic mean (blue) and Rao-Blackwellized harmonic mean (purple). Each point is the mean of 20 independent trials, with the shaded regions indicating two standard deviations. Note that the lines corresponding to the harmonic mean and its Rao-Blackwellization overlap.

7 Discussion

The results presented here seem to contradict our intuitions about matrix estimation under various matrix norms. It is common in the literature to measure the quality of an estimator $\hat{\Sigma}$ by the limit of the Frobenius norm error $\|\hat{\Sigma} - \Sigma\|_F$, and shrinkage estimators such as [33] are designed to minimize this quantity. Since the operator norm is bounded above by the Frobenius norm, controlling the Frobenius norm error is sufficient to control the operator norm. However, in the high-dimensional regime, these arguments become more subtle. One must often normalize the Frobenius norm by the matrix dimension to ensure convergence and obtain a sensible asymptotic analysis. Typically, this normalization takes the form $p^{-\frac{1}{2}}\|\hat{\Sigma} - \Sigma\|_F$. The analogous operator norm quantity, $p^{-\frac{1}{2}}\|\hat{\Sigma} - \Sigma\|$, converges to zero in many common settings, rendering the upper bound in terms of $p^{-\frac{1}{2}}\|\hat{\Sigma} - \Sigma\|_F$ (asymptotically) trivial. For example, when $\hat{\Sigma}$ is Wishart-distributed (as happens when $\hat{\Sigma}$ is a sample covariance), $\|\hat{\Sigma} - \Sigma\| = O(1)$. Thus, obtaining non-trivial bounds on $\|\hat{\Sigma} - \Sigma\|$ requires direct analysis rather than a Frobenius norm bound.

Ultimately, the choice to analyze the operator norm error as opposed to the Frobenius norm error or some other matrix norm is guided by the inference task at hand, and the available information about the population covariance Σ that one wishes to capture in the estimator $\hat{\Sigma}$. For the task of recovering the leading eigenvector(s) of Σ , the operator norm takes a more prominent role due to the Davis-Kahan inequality, but here again the resulting bound need not be tight, and the resulting bound on eigenvector recovery may be trivial.

In summary, our results highlight the ways in which the harmonic mean $\mathbf{H}(\mathcal{P})$ may out-perform the arithmetic mean $\mathbf{A}(\mathcal{P})$ as an estimator of the population covariance Σ :

- Under certain conditions on Σ , the operator norm error of $\mathbf{H}(\mathcal{P})$ is *better than* that of $\mathbf{A}(\mathcal{P})$. In particular, when $\Sigma = \mathbb{I}$, the normalized Frobenius norm error of $\mathbf{H}(\mathcal{P})$ *matches* that of $\mathbf{A}(\mathcal{P})$, despite $\mathbf{H}(\mathcal{P})$ not being optimized for the Frobenius norm loss. We have observed similar behavior empirically when Σ is close but not equal to the identity.
- For a spiked model $\Sigma = \mathbb{I} + \theta vv^*$, there is a range of values of θ for which the eigenvector recovery using $\mathbf{H}(\mathcal{P})$ is always *worse than* that obtained using $\mathbf{A}(\mathcal{P})$, even though $\mathbf{H}(\mathcal{P})$ provides a *better* operator norm error than $\mathbf{A}(\mathcal{P})$.

We are not aware of any other estimators with these two properties, let alone of one that has the interpretation of being a mean with respect to a different geometry. Moreover, the fact that $\mathbf{H}(\mathcal{P})$ can be interpreted as the result of a data-splitting procedure suggests the possibility of other procedures with similar interpretations that improve over classical estimators in the high-dimensional regime. The Rao-Blackwellization of $\mathbf{H}(\mathcal{P})$ shows that, for the purpose of covariance estimation, a similar or better improvement over $\mathbf{A}(\mathcal{P})$ can also be achieved by a suitably-chosen scalar multiple of $\mathbf{A}(\mathcal{P})$. While this shows that $\mathbf{H}(\mathcal{P})$ has better-performing alternatives in practice, our results shed light on the behavior of different means in high dimensions, opening the door to future work and a better understanding other measures of matrix estimation error.

Our original reason for investigating other matrix means was the problem of misaligned observations, as happens in brain imaging data. In such settings, pooling the raw data is not feasible, (e.g., the underlying time series of resting state fMRI imaging), since observations cannot be aligned across samples. We initially believed that $\mathbf{H}(\mathcal{P})$ outperforming $\mathbf{A}(\mathcal{P})$ empirically was a consequence of this setting, but surprisingly found it to be the case even in the classic covariance estimation problem with no misalignment. The results presented here are only a partial explanation of this

phenomenon, and a better understanding of the various matrix means in both the aligned and the misaligned settings in high dimension warrants further study.

Acknowledgements

K. Levin and A. Lodhia are supported by a NSF DMS Research Training Grant 1646108. E. Levina's research is partially supported by NSF DMS grants 1521551 and 1916222.

References

- [1] P.-A. Absil, R., Mahony, and R. Sepulchre. Riemannian geometry of Grassmann manifolds with a view on algorithmic computation. *Acta Applicandae Mathematicae*, 80(2):199–220, 2004.
- [2] T. W. Anderson. *An introduction to multivariate statistical analysis*. Wiley Series in Probability and Statistics. Wiley-Interscience [John Wiley & Sons], Hoboken, NJ, third edition, 2003.
- [3] Z. Bai and J. W. Silverstein. *Spectral analysis of large dimensional random matrices*. Springer Series in Statistics. Springer, New York, second edition, 2010.
- [4] J. Baik, G. Ben Arous, and S. Péché. Phase transition of the largest eigenvalue for nonnull complex sample covariance matrices. *The Annals of Probability*, 33(5):1643–1697, 2005.
- [5] F. Benaych-Georges and R. R. Nadakuditi. The eigenvalues and eigenvectors of finite, low rank perturbations of large random matrices. *Advances in Mathematics*, 227(1):494–521, 2011.
- [6] Q. Berthet and P. Rigollet. Optimal detection of sparse principal components in high dimension. *The Annals of Statistics*, 41(4):1780–1815, 2013.
- [7] R. Bhatia. *Positive definite matrices*. Princeton Series in Applied Mathematics. Princeton University Press, Princeton, NJ, 2007.
- [8] P. J. Bickel and E. Levina. Covariance regularization by thresholding. *The Annals of Statistics*, 36(6):2577–2604, 2008.
- [9] P. J. Bickel and E. Levina. Regularized estimation of large covariance matrices. *The Annals of Statistics*, 36(1):199–227, 2008.
- [10] E. Bullmore and O. Sporns. Complex brain networks: Graph theoretical analysis of structural and functional systems. *Nature Reviews Neuroscience*, 10:186–198, 2009.
- [11] T. T. Cai and W. Liu. Adaptive thresholding for sparse covariance matrix estimation. *Journal of the American Statistical Association*, 106(494):672–684, 2011.
- [12] T. T. Cai, Z. Ma, and Y. Wu. Optimal estimation and rank detection for sparse spiked covariance matrices. *Probability Theory and Related Fields*, 161(3-4):781–815, 2015.

- [13] T. T. Cai, Z. Ren, and H. H. Zhou. Estimating structured high-dimensional covariance and precision matrices: optimal rates and adaptive estimation. *Electronic Journal of Statistics*, 10(1):1–59, 2016.
- [14] T. T. Cai, C.-H. Zhang, and H. H. Zhou. Optimal rates of convergence for covariance matrix estimation. *The Annals of Statistics*, 38(4):2118–2144, 2010.
- [15] T. T. Cai and H. H. Zhou. Minimax estimation of large covariance matrices under ℓ_1 -norm. *Statistica Sinica*, 22(4):1319–1349, 2012.
- [16] T. T. Cai and H. H. Zhou. Optimal rates of convergence for sparse covariance matrix estimation. *The Annals of Statistics*, 40(5):2389–2420, 2012.
- [17] M. Capitaine and C. Donati-Martin. Strong asymptotic freeness for Wigner and Wishart matrices. *Indiana University Mathematics Journal*, 56(2):767–803, 2007.
- [18] S. Chatterjee. Matrix estimation by universal singular value thresholding. *The Annals of Statistics*, 43(1):177–214, 2015.
- [19] Y. Chen, A. Wiesel, Y. C. Eldar, and A. O. Hero. Shrinkage algorithms for MMSE covariance estimation. *IEEE Trans. Signal Process.*, 58(10):5016–5029, 2010.
- [20] M. J. Daniels and R. E. Kass. Shrinkage estimators for covariance matrices. *Biometrics*, 57(4):1173–1184, 2001.
- [21] C. Davis and W. M. Kahan. The rotation of eigenvectors by a perturbation. *SIAM J. Numerical Analysis*, 7(1), March 1970.
- [22] A. Edelman, T. A. Arias, and S. T. Smith. The geometry of algorithms with orthogonality constraints. *SIAM Journal on Matrix Analysis and Applications*, 20(2):303–353, 1999.
- [23] N. El Karoui. Spectrum estimation for large dimensional covariance matrices using random matrix theory. *The Annals of Statistics*, 36(6):2757–2790, 2008.
- [24] J. Fan, Y. Liao, and H. Liu. An overview of the estimation of large covariance and precision matrices. *The Econometrics Journal*, 19(1):C1–C32, 2016.
- [25] Z. Fan, I. M. Johnstone, and Y. Sun. Spiked covariances and principal components analysis in high-dimensional random effects models, 2018.
- [26] T. J. Fisher and X. Sun. Improved Stein-type shrinkage estimators for the high-dimensional multivariate normal covariance matrix. *Computational Statistics & Data Analysis*, 55(5):1909–1918, 2011.
- [27] D. C. Hoyle and M. Rattay. Statistical mechanics of learning multiple orthogonal signals: asymptotic theory and fluctuation effects. *Physical Review E. Statistical, Nonlinear, and Soft Matter Physics*, 75(1):016101, 13, 2007.
- [28] I. M. Johnstone and A. Y. Lu. On consistency and sparsity for principal components analysis in high dimensions. *Journal of the American Statistical Association*, 104(486):682–693, 2009.

- [29] N. El Karoui. Tracy-Widom limit for the largest eigenvalue of a large class of complex sample covariance matrices. *The Annals of Probability*, 35(2):663–714, 2007.
- [30] E. Kolaczyk, L. Lin, S. Rosenberg, J. Xu, and J. Walters. Averages of unlabeled networks: Geometric characterization and asymptotic behavior. *arXiv:1709.02793*, 2017.
- [31] Y. Konno. Exact moments of the multivariate F and beta distributions. *Journal of the Japan Statistical Society (Nihon Tōkei Gakkai Kaihō)*, 18(2):123–130, 1988.
- [32] T. Kubokawa and A. Inoue. Estimation of covariance and precision matrices under scale-invariant quadratic loss in high dimension. *Electronic Journal of Statistics*, 8(1):130–158, 2014.
- [33] O. Ledoit and M. Wolf. A well-conditioned estimator for large-dimensional covariance matrices. *Journal of Multivariate Analysis*, 88(2):365–411, 2004.
- [34] O. Ledoit and M. Wolf. Nonlinear shrinkage estimation of large-dimensional covariance matrices. *The Annals of Statistics*, 40(2):1024–1060, 2012.
- [35] K. Levin, A. Lodhia, and E. Levina. Recovering low-rank structure from multiple networks with unknown edge distributions. *arXiv:1906.07265*, 2019.
- [36] A. Lodhia. Harmonic means of Wishart random matrices. *arXiv:1905.02357*, 2019.
- [37] S. Lunagómez, S. C. Olhede, and P. J. Wolfe. Modeling network populations via graph distances. *1904.07367*, 2019.
- [38] T. Marrinan, J. R. Beveridge, B. Draper, M. Kirby, and C. Peterson. Finding the subspace mean or median to fit your need. In *Proceedings of the IEEE Conference on Computer Vision and Pattern Recognition*, pages 1082–1089, 2014.
- [39] V. A. Marčenko and L. A. Pastur. Distribution of eigenvalues in certain sets of random matrices. *Matematicheskii Sbornik*, 72 (114):507–536, 1967.
- [40] R. J. Muirhead. *Aspects of multivariate statistical theory*. John Wiley & Sons, Inc., New York, 1982. Wiley Series in Probability and Mathematical Statistics.
- [41] B. Nadler. Finite sample approximation results for principal component analysis: a matrix perturbation approach. *The Annals of Statistics*, 36(6):2791–2817, 2008.
- [42] D. Paul. Asymptotics of sample eigenstructure for a large dimensional spiked covariance model. *Statistica Sinica*, 17(4):1617–1642, 2007.
- [43] C. R. Rao. *Linear statistical inference and its applications*. John Wiley & Sons, New York-London-Sydney, second edition, 1973. Wiley Series in Probability and Mathematical Statistics.
- [44] A. J. Rothman, E. Levina, and J. Zhu. Generalized thresholding of large covariance matrices. *Journal of the American Statistical Association*, 104(485):177–186, 2009.
- [45] A. Schwartzman. Lognormal distributions and geometric averages of symmetric positive definite matrices. *International Statistical Review*, 84(3):456–486, 2016.

- [46] S. T. Smith. Covariance, subspace, and intrinsic Cramér-Rao bounds. *IEEE Transactions on Signal Processing*, 53(5):1610–1630, 2005.
- [47] O. Sporns. *Discovering the Human Connectome*. MIT Press, 2012.
- [48] A. Touloumis. Nonparametric Stein-type shrinkage covariance matrix estimators in high-dimensional settings. *Computational Statistics & Data Analysis*, 83:251–261, 2015.
- [49] W. B. Wu and M. Pourahmadi. Nonparametric estimation of large covariance matrices of longitudinal data. *Biometrika*, 90(4):831–844, 2003.
- [50] J. Yao, S. Zheng, and Z. Bai. *Large sample covariance matrices and high-dimensional data analysis*, volume 39 of *Cambridge Series in Statistical and Probabilistic Mathematics*. Cambridge University Press, New York, 2015.
- [51] Y. Yu, T. Wang, and R. J. Samworth. A useful variant of the Davis-Kahan theorem for statisticians. *Biometrika*, 102:315–323, 2015.

A Technical Results

Lemma 3. For every $0 < a < b$ and $k \geq 1$,

$$\int_a^b x^{k-1} \sqrt{(b-x)(x-a)} dx = \frac{\pi}{2} \left(\frac{a+b}{2}\right)^{k+1} \sum_{j=0}^{\lfloor \frac{k-1}{2} \rfloor} \frac{1}{j+1} \binom{k-1}{2j} \binom{2j}{j} \left(\frac{b-a}{b+a}\right)^{2j+2} \frac{1}{2^{2j}}.$$

Proof. The change of variables

$$u = \frac{2}{b-a} \left(x - \frac{a+b}{2}\right)$$

makes the above integral equal to

$$\left(\frac{b-a}{2}\right)^2 \int_{-1}^1 \left\{ \left(\frac{b-a}{2}\right)u + \left(\frac{a+b}{2}\right) \right\}^{k-1} \sqrt{1-u^2} du,$$

and expanding, this is equal to

$$\sum_{j=0}^{k-1} \binom{k-1}{j} \left(\frac{b-a}{2}\right)^{j+2} \left(\frac{a+b}{2}\right)^{k-1-j} \int_{-1}^1 u^j \sqrt{1-u^2} du.$$

Each odd j vanishes by symmetry, yielding

$$\sum_{j=0}^{\lfloor \frac{k-1}{2} \rfloor} \binom{k-1}{2j} \left(\frac{b-a}{2}\right)^{2j+2} \left(\frac{a+b}{2}\right)^{k-1-2j} \int_{-1}^1 u^{2j} \sqrt{1-u^2} du.$$

This integral with respect to u is well-known and can be evaluated either through trigonometric substitution $u = \sin \theta$ and repeatedly integrating by parts, or by using evenness, changing variables to $u = \sqrt{v}$ and relating the resulting integral to the Beta function. We obtain

$$\int_{-1}^1 u^{2j} \sqrt{1-u^2} du = \frac{\pi}{2^{2j+1}} \binom{2j}{j} \frac{1}{j+1}.$$

Inserting this into the previous expression, the quantity of interest becomes

$$\frac{\pi}{2} \sum_{j=0}^{\lfloor \frac{k-1}{2} \rfloor} \binom{k-1}{2j} \left(\frac{b-a}{2}\right)^{2j+2} \left(\frac{a+b}{2}\right)^{k-1-2j} \binom{2j}{j} \frac{1}{j+1} \frac{1}{2^{2j}}. \quad \square$$

The following are results from [31]. Let Δ be a fixed $p \times p$ positive definite matrix.

Definition 4 (Multivariate Beta). A random $p \times p$ positive definite random matrix L is said to follow a multivariate Beta distribution with parameters p , n_1 , n_2 and Δ if its density obeys

$$\begin{aligned} f_L(\ell) &:= K_{n_1, n_2} \frac{\det(\ell)^{\frac{n_1-p-1}{2}} \det(\Delta - \ell)^{\frac{n_2-p-1}{2}}}{\det(\Delta)^{\frac{(N-p-1)}{2}}}, \quad 0 \preceq \ell \preceq \Delta, \\ K_{n_1, n_2} &:= \frac{\Gamma_p\left(\frac{N}{2}\right)}{\Gamma_p\left(\frac{n_1}{2}\right)\Gamma_p\left(\frac{n_2}{2}\right)}, \\ \Gamma_p(x) &:= \pi^{\frac{p(p-1)}{4}} \prod_{i=1}^p \Gamma\left(x - \frac{i-1}{2}\right), \\ N &:= n_1 + n_2, \end{aligned} \quad (15)$$

we denote this distribution as $B(p; n_1, n_2; \Delta)$.

The following result appears as Corollary 3.3 (ii) in [31]. We restate it here for ease of reference.

Theorem 5. *Let T be an arbitrary $p \times p$ deterministic matrix. Suppose the matrix L is distributed as $B(p; n_1, n_2; \Delta)$ then*

$$\mathbb{E}[LTL] = \frac{n_1}{N(N-1)(N+2)} \left[\{n_1(N+1) - 2\} \Delta T \Delta + n_2 \{(\Delta T \Delta)^\top + \text{Tr}(\Delta T) \Delta\} \right], \quad (16)$$

where $N = n_1 + n_2$.