# An Accurate Measurement System Comprising of Wireless Thermometers for Neonate Body Temperature Monitoring

Javadpour Abdollah¹, Rahimi A.²\*, Javadpour Amir³, Vazini H.⁴, Farhadi Z.⁵, Baghdadpour Gh. H.⁶, Mardani Korani Z.⁵

#### ABSTRACT

This paper addresses the design and implemen—tation of a real-time monitoring system consisting of wireless thermometers (wireless temperature sensor node) for continuous recording of neonate body temperature in intensive care unit (ICU). Each wireless thermometer incorporates an accurate semiconductor temperature sensor, a transceiver operating on ISM frequency band (i.e., 915 MHz) as well as a microcontroller which is used to control the thermometers functionalities including wireless medium access (e.g., free space or body channel), transmission and reception. A voltage regulator and a low-pass filter were also used for removing spurious signals and environmental noise from the thermometer feed line. In order to distinguish the reading of each thermometer from measurements performed by other thermometers, the I-wire protocol was used. This protocol can securely tag the temperature value by incorporating a unique ID (provided by the manufacturer) into the packet sent wirelessly. An array of two thermometers was implemented and successfully tested in different scenarios, namely free-space, water (immersed thermometers) and on a volunteer's wrist. Moreover, an in-house developed computer software was used in order to visualize the readings in addition to alerting rapid increase and high body temperature. The software also compares the measurement results with actual values. The agreement between the experimental data and real temperature values is reasonably acceptable and that of the on-body testing is significant.

## **Keywords**

Temperature measurement, Wireless thermometer, Temperature sensors, Wireless sensor networks, Wireless communication, Monitoring, Protocols, Time measurement

#### Introduction

Tireless technology has been the enabling domain in revolutionizing healthcare system in conjunction with information technology (IT). Technologies such as m-health, ubiquitous monitoring as well as telemedicine have recently become popular and attracted the attention of researchers [1]. Continuous and real-time monitoring are the backbone of many of these technologies which are currently being utilized in healthcare systems [2,3]. Wireless sensor network (WSN), as its name reveals, is an array of sensors (e.g., blood pressure, glucose, ECG) which is networked together wirelessly. These types of networks have found many applications in environ—mental monitoring,

<sup>1</sup>Health Research Center, Bagiyatallah University of medical sciences, Tehran, Iran <sup>2</sup>Health Research Center. Bagiyatallah University of medical sciences. Tehran, Iran 3Faculty of New Sciences & Technologies, University of Tehran, Tehran, Iran <sup>4</sup>Department of Nursing, Hamedan Branch, Islamic Azad University, Hamadan, Iran 5Nursing and Midwifery educational office, Babol University of Medical Sciences, Babol, Iran <sup>6</sup>Department of puter Electronic ITMC, Applied Science Shiraz University, Shiraz, Iran <sup>7</sup>Department of Computer Engineering, Khorasgan (Isfahan) Branch, Islamic Azad University, Isfahan, Iran

\*Corresponding author: A. Rahimi Health Research Center, Baqiyatallah University of medical sciences, Teh-

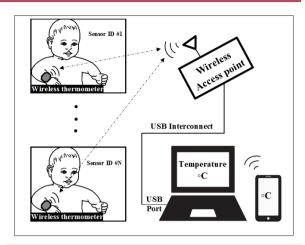
E-mail: Fazel123@ya-hoo.com

Received: 18 April 2016 Accepted: 8 August 2016

ran, Iran

security, sport, tracking and healthcare; the latter is growing rapidly [4] in the past decade. Wireless body sensor networks (WBSNs)specific-purpose WSNs used in healthcare, have received considerable attention and now support a wide range of applications, among which fall [1,5] electrocardiography (ECG) (i.e., wireless ECG), respiration [6–8] as well as temperature monitoring [5], [9] are listed. Normal human body temperature is approximately 37°C at which all the human organs can effectively function. Unbounded increase of body temperature, particularly in neonates, can cause severe health concerns, and it can adversely affect their normal life sometimes permanently [9]. Long medication process will also be needed if the health concern is severe. Contrary to adults, neonates are subject to increased levels of high body temperature (i.e., fever) side effects.

Usually in hospitals, patients' vital signs (physiological signs) are recorded and supervised by clinical staff during several referrals. Human error, lack of adequate skills, tiredness and inefficient staff in additional to lack of sufficient accuracy (due to wrong interpretation) can deteriorate health of many neonates, especially when the number of hospitalized neonates exceeds. Therefore, considering the aforementioned reasons, the design and implementation of a real-time temperature monitoring system (Figure 1) is found to be essential particularly in ICUs where neonates are placed in case of emergency [10]. In this paper, the design and implementation of a real-¬time monitoring system for the human (e.g., neonates) body temperature is addressed [11]. The system comprises of a number of wireless thermometer and a communication infrastructure for handling data transmission and reception. In comparison to ex-isting temperature monitoring systems [11-13], the proposed system consists of a built-in identification mechanism. The identification mechanism can distinguish sensor-specific data sent by a wireless thermometer among other measure-



**Figure 1:** Schematic depicting the proposed temperature monitoring system.

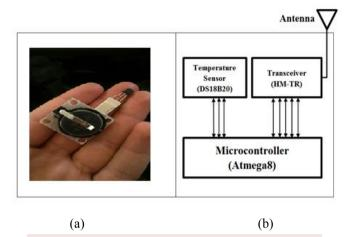
ments. Also, the computer software developed in-house for handling and visualizing the measurement results is presented.

#### Wireless Thermometer

Figure 2 demonstrates the realized wireless thermometer and the schematic of its internal circuitry. Similar to typical wireless sensor nodes, the proposed thermometer consists of three main parts, namely a transceiver (HM-TR) [14], a microcontroller (Atmega8) [15] and a temperature sensor (DSI8B20) [16]. These parts were fabricated on two separate boards and are connected by using a flat 6-pin interconnect as shown in Figure 2. The microcontroller and the sensor were implemented together on a board. The transceiver in addition to an SMA connector for plugging the antenna (i.e., Monopole antenna) were situated on an individual board, which is com-mercially available on the market. This configuration made it possible to fabricate the thermometer with reduced size, which is to be worn on neonate's wrist (Figure 1).

#### Communication Infrastructure

In order to visualize the temperature values for making necessary alerts and decisions, the thermometers require to wirelessly communicate the readings to a PC or a PDA (Personal Digital Assistant) via an access point



**Figure 2:** Wireless thermometer (Wireless temperature sensor node); (a) Picture of the realized thermometer, (b) schematic of the thermometer and the building parts.

which is directly connected to it, as shown in Figure 3(a). The access point composes of a transceiver tuned to operate at 915 MHz, and a R232 to USB port convertor since the transceiver sends out the data (i.e., received temperature value) as sets serial sequence (Figure 3(b)).

# Wireless Medium Access Control (MAC) - TDMA

A number of media access control (MAC) protocols have been proposed for medical

sensor networks [5,17-20] Main requirements of a MAC protocol are reliability, flexible transmission mechanism, high channel efficiency and a low end-to-end delay time. Mainly three classes of MAC protocols have been considered for wireless medical applications. They are TDMA (time division multiple access), polling and the contention-based protocols also known as the random access protocols[21-23]. Since more than one thermometer is used in the proposed monitoring system and the sensor nodes need to transmit the data to the access point via a shared wireless medium, a mechanism should be used to control the timing and also to ensure safe access of thermometers to the access point. Otherwise, untethered communication will result in data collision and seemingly loss of information. To do this, a time-based MAC protocol which is called Time division multiple access, was used. The TDMA executes a procedure in which each node first actives a built-in RSSI (Received Signal Strength Indictor) device to estimate the power level in the channel (i.e., shared medium) before deciding to send the data. Once the medium is free, i.e. no communication in progress, the wireless thermometer sends the readings to the access point. TDMA works with principle of dividing time frame

(b)

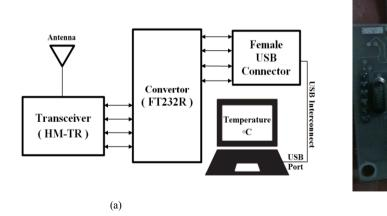


Figure 3: Communication architecture of the receiving part (access point) (a), the transceiver and an RS232 to USB convertor (b).

in dedicated time slots, each node sends data in rapid succession one after the other in its own time slot. Synchronization is one of the key factors while applying TDMA. It uses full channel width, dividing it into two alternating time slots. TDMA uses less energy than others due to less collision and no idle listening. TDMA protocols are more power- efficient than other multiple access protocols because nodes transmit only in allocated time slots and all other time in inactive state. A packet generated by node suffer three types of delays as it reaches receiver [20]. Figure 4 shows a flow chart for TDMA. In TDMA, first of all each node is assigned a particular time slot for its

transmission. Synchronization is done between source node and destination node. Node checks for its particular time slot and transmits data packets in its relevant time slot otherwise it waits for its relevant time slot. If packets are not available for transmission, communication terminates. Otherwise node checks for availability of slot and this process repeats until communication terminates.

#### Thermometers Evaluation

The proposed temperature monitoring system comprising of the wireless thermometers and the wireless adaptor (i.e., access point) as well as a personal computer were tested in different scenarios in order to evaluate the performance of the thermometers and also to validate the accuracy of the measurements. In the first

experiment, one thermometer was deployed to measure the volunteer's body temperature for 60 sec. with the period of 1 msec. Therefore, the number of measurements recorded by the monitoring system is 60 points. Figure 4 represents the measurement results and as it can be seen, temperature values fluctuate between two upper and lower bands, 30 °C and 26 °C, respectively. For comparison purpose, 2-node wireless thermometer temperature was also measured. The temperature values obtained from the 2 Nodes wireless thermometers are shown in Figure 5. In order to evaluate the MAC protocol and the identification mechanism utilized for distinguishing the readings by the thermometers, two wireless thermometers were set to measure temperature values of two separate objects (Figure 5(a)). The readings of the sensors were collected and visualized by a computer software as shown in Figure 5(b).

# System Delay

In this section, the node delay implementation of the state discussed are examined. Delay of each section is listed in Table 1. The total delay is the total time wasted as obtained, which is shown in Equation (1).

The total delay is the total time wasted as shown in equation (1) is obtained. T(1) delay is the processing of data in the microcontroller. Due to the fact that the microcontroller used in this project is Atmga8, each clock latency from is given by equation (2). The value off is

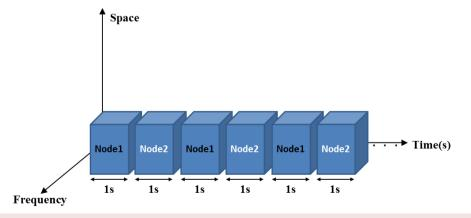
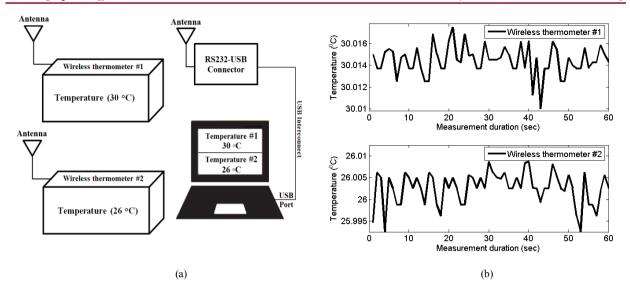


Figure 4: Timing diagram of TDMA



**Figure 5:** (a). Schematic illustrating the setup used for testing the array of two wireless thermometers. (b). The temperature values of two separate object measured by the realized wireless thermometer.

Table 1: Delay of each section.

System L	Delay
----------	-------

T1	Data preparation microcontroller delay
T2	Delay module from the transmitter to the receiver
T3	The air delay
T4	Delays in receiving data by the central node module
T5	Delay module from the transmitter to the receiver
T6	R232 to USB delay
T7	The temperature sensor delay
T8	USB Wire delay

the operating frequency of the microcontroller.

$$T(Delay)=T1+T2+T3+T4+T5+T6+T7+T8$$
 (1)

$$T(\text{microcontroller Clock}) = \frac{1}{8000}$$
 (2)

Microcontroller is needed to calculate the number of clock delays. For calculated delay adding the number of clock to run any command given microcontroller Datasheet, latency is calculated. According to the source, the number of assembly instructions written for TDMA protocols for each sensor is equal to

316 clocks. Microcontroller delay is shown in equation (3).

$$T(1) = \frac{1}{8000} \times 316 \tag{3}$$

Switching delay from the sender to the receiver module, according to Datasheet is 130 microseconds. Equation (4) shows delayed arrival transmitted bits between the sender and the receiver.

$$T(4) = \frac{\text{The number of bits transmitted}}{\text{Air data rate module}}$$
 (4)

Up data rate of air HMTR module is 19200 bits per second. 256 bits is the number of bits sent. Bit delayed in reaching the air, the transmitting node to the central node receiving data as shown in Equation (5).

$$T(5) = \frac{256}{19200} = 0.013 \text{ms} \tag{5}$$

To calculate the delay R232 to USB, the number of bits transmitted is divided by the FT232 data. By summing up all of the time delay, the total delay a packet to reach its des-

tination is characterized. The amount of time needed to convert the digital temperature value is 750 milliseconds. Figure 6 shows delay by increasing the distance and the transmission of bits.

Figure 7 represents the delay by increasing the number of bits as a repeat count. Experiments done nodes within the central node receiving data rate of 10 meter is considered. As shown in Figure 7, the Payload Module transceiver for sending 256 bits, the different amount of delay in the number of Payload bit different.

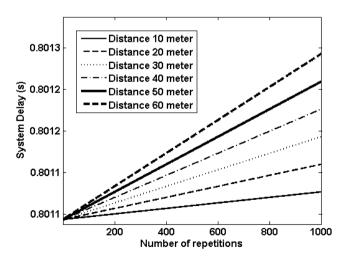
# Node Energy Consumption

To calculate the energy consumption node, the amount of energy in HMTR module to send, receive and idle power consumption values depend on the microcontroller and sensor DS18B20. Energy can be calculated from Equation (6).

$$E=P\times t$$
 (6)

$$P=V\times i$$
 (7)

In Equation (7), P as the primary power battery, i amounts consumption during transmission mode and t represents the time to send



**Figure 6:** Delay by increase the distance and the transmission of bits.

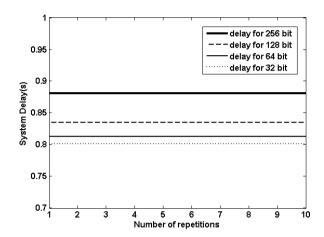


Figure 7: Delay by increasing the number of bits.

specified number of bits in packet. Table 2 showing current consumption values of the nodes sender.

Figure 8 shows Energy consumption in state transmitted, Received, Idle with HMTR transmitter module. As seen in Figure 8 increasing bits with repetitions, energy consumption is increasing.

### Conclusion

The design and implementation of a temperature monitoring system were presented. The monitoring system consists of a number of ID-based thermometers, each comprising of a wireless transceiver unit operating at 915

**Table 2:** Current consumption values of the nodes.

Device	Parameters	Unit	Value
Battery	Primary Power Battery	Watt	500
Battery	primary voltage battery	Volt	9
Battery	Initial current battery	Amp	0.016
HMTR	i(transmit)	Amp	0.016
HMTR	i(receive)	Amp	0.036
HMTR	i(Idle)	Amp	0.000001
DS18B20	i(Active)	Amp	0.009
DS18B20	i(Idle)	Amp	0.000000008
Atmega8	i(Active)	Amp	0.0036
Atmega8	i(Idle)	Amp	0.001

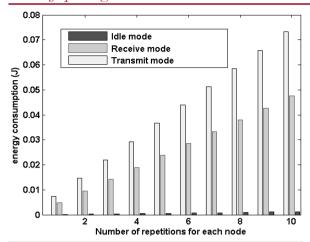


Figure 8: Energy consumption (transmitted, Received, Idle).

MHz as well as a temperature sensor which is controlled by a microcontroller.

# Acknowledgment

This research has been supported by the Health Research Center, Baqiyatallah University of Medical Sciences, Tehran, Iran. There is no actual or potential conflict of interest regarding this article.

# **Conflict of Interest**

None

#### References

- Viani F, Donelli M, Oliveri G, Massa A, Trinchero D, editors. A WSN-based system for real-time electromagnetic monitoring. Antennas and Propagation (APSURSI), 2011 IEEE International Symposium on; 2011: IEEE.
- 2. Bai J, Hu B, Zhang Y, Ye D. A communication server for telemedicine applications. *IEEE Transactions on Information Technology in Biomedicine*. 1997;**1**:205-9. doi.org/10.1109/4233.654863.
- 3. Furtado H, Trobec R, editors. Applications of wireless sensors in medicine. MIPRO, 2011 Proceedings of the 34th International Convention; 2011: IEEE.
- Chang DTT, Guo LL, Yang KC, Tsai Y-S, editors. Study of Wireless Sensor Network (WSN) using for slope stability monitoring. Electric Technology and Civil Engineering (ICETCE), 2011 International Conference on; 2011: IEEE.
- 5. Olivares A, Olivares G, Mula F, Górriz J, Ramírez

- J. Wagyromag: Wireless sensor network for monitoring and processing human body movement in healthcare applications. *Journal of systems architecture.* 2011;57:905-15. doi.org/10.1016/j.sysarc.2011.04.001.
- Yuce MR. Implementation of wireless body area networks for healthcare systems. Sensors and Actuators A: Physical. 2010;162:116-29. doi. org/10.1016/j.sna.2010.06.004.
- Bal G, Daldal N, editors. Design and implementation of microcontroller based temperature measurement and control system using powerline communication. Power Engineering, Energy and Electrical Drives (POWERENG), 2013 Fourth International Conference on; 2013: IEEE.
- Ni S, Su J, Nie L, Qu S, editors. Design of multipoint wireless temperature measuring system. Modelling, Identification & Control (ICMIC), 2012 Proceedings of International Conference on; 2012: IFFE.
- In: Hope RF. HM-TR Series UHF Wireless Transparent Data Transceiver: HM-TR v2.2. Available from: http://www.dragonwake.com/download/RF/ HM-TR EN.pdf.
- In: Kanda.com. Atmel AVR ATmega8 Microcontroller DIP. Available from:https://www.kanda.com/products /Atmel/ATmega8.html.
- Jovanov E, Milenkovic A, Otto C, de Groen PC. A wireless body area network of intelligent motion sensors for computer assisted physical rehabilitation. *J Neuroeng Rehabil*. 2005;2:6. doi. org/10.1186/1743-0003-2-6. PubMed PMID: 15740621. PubMed PMCID: 552302.
- 12. Chan C, Poon C, Wong RC, Zhang Y, editors. A hybrid body sensor network for continuous and long-term measurement of arterial blood pressure. 2007 4th IEEE/EMBS International Summer School and Symposium on Medical Devices and Biosensors; 2007: IEEE.
- Keong HC, Yuce MR. Low data rate ultra wideband ECG monitoring system. Conf Proc IEEE Eng Med Biol Soc. 2008;2008:3413-6. PubMed PMID: 19163442.
- Javaid N, Israr I, Khan M, Javaid A, Bouk SH, Khan Z. Analyzing medium access techniques in wireless body area networks. arXiv preprint arXiv:1304.1047. 2013."
- 15. Baskaran K. A survey on futuristic health care system: WBANs. *Procedia Engineering*. 2012;**30**:889-96. doi.org/10.1016/j.proeng.2012.01.942.
- Doudou M, Djenouri D, Badache N, Bouabdallah A. Synchronous contention-based MAC protocols for delay-sensitive wireless sensor networks: A review

Javadpour Amir et al www.jbpe.org

and taxonomy. *Journal of Network and Computer Applications*. 2014;**38**:172-84. doi.org/10.1016/j. jnca.2013.03.012.

- 17. Sneiderman CA, Ackerman MJ. Cellular radio telecommunication for health care: benefits and risks. *J Am Med Inform Assoc.* 2004;**11**:479-81. doi.org/10.1197/jamia.M1532. PubMed PMID: 15298996. PubMed PMCID: 524627.
- 18. Javadpour A, Memarzadeh-Tehran H, editors. A wearable medical sensor for provisional healthcare. Physics and Technology of Sensors (ISPTS), 2015 2nd International Symposium on; 2015: IEEE.
- Javadpour A, Memarzadeh-Tehran H, Saghafi F, editors. A temperature monitoring system incorporating an array of precision wireless thermometers. Smart Sensors and Application (ICSSA), 2015 International Conference on; 2015: IEEE.
- 20. Keong HC, Yuce MR, editors. Low data rate ultra wideband ECG monitoring system. Engineering in

- Medicine and Biology Society, 2008. EMBS 2008. 30th Annual International Conference of the IEEE; 2008: IEEE.
- 21. GK R, Baskaran K. A survey on futuristic health care system: WBANs. *Procedia Engineering*. 2012;**30**:889-96. doi.org/10.1016/j.proeng.2012.01.942.
- 22. Doudou M, Djenouri D, Badache N, Bouabdallah A. Synchronous contention-based MAC protocols for delay-sensitive wireless sensor networks: A review and taxonomy. *Journal of Network and Computer Applications*. 2014;**38**:172-84. doi.org/10.1016/j. jnca.2013.03.012.
- 23. Sneiderman CA, Ackerman MJ. Cellular radio telecommunication for health care: benefits and risks. *J Am Med Inform Assoc.* 2004;**11**(6):479-81. PubMed PMID: 15298996. PubMed PMCID: 524627. doi.org/10.1197/jamia.M1532.

 $\overline{\text{VIII}}$