

On the Edge-Length Ratio of Planar Graphs

Manuel Borrazzo and Fabrizio Frati

University Roma Tre, Italy – {borrazzo,frati}@dia.uniroma3.it

Abstract. The edge-length ratio of a straight-line drawing of a graph is the ratio between the lengths of the longest and of the shortest edge in the drawing. The planar edge-length ratio of a planar graph is the minimum edge-length ratio of any planar straight-line drawing of the graph.

In this paper, we study the planar edge-length ratio of planar graphs. We prove that there exist n -vertex planar graphs whose planar edge-length ratio is in $\Omega(n)$; this bound is tight. We also prove upper bounds on the planar edge-length ratio of several families of planar graphs, including series-parallel graphs and bipartite planar graphs.

1 Introduction

The reference book for the graph drawing research field “Graph Drawing: Algorithms for the Visualization of Graphs”, by Di Battista, Eades, Tamassia, and Tollis [5], mentions that the minimization of the maximum edge length, provided that the minimum edge length is a fixed value, is among the most important aesthetic criteria that one should aim to satisfy in order to guarantee the readability of a graph drawing. A measure that naturally captures this concept is the *edge-length ratio* of a drawing; this is defined as the ratio between the lengths of the longest and shortest edge in the drawing.

In this paper we are interested in the construction of planar straight-line drawings with small edge-length ratio. From an algorithmic point of view, it has long been known that deciding whether a graph admits a planar straight-line drawing with edge-length ratio equal to 1 is an NP-hard problem. This was first proved by Eades and Wormald [6] for biconnected planar graphs and then by Cabello et al. [2] for triconnected planar graphs. From a combinatorial point of view, the study of planar straight-line drawings with small edge-length ratio started only recently, when Lazard, Lenhart, and Liotta [10] proved that every outerplanar graph admits a planar straight-line drawing with edge-length ratio smaller than 2 and that, for every fixed $\epsilon > 0$, there exist outerplanar graphs whose every planar straight-line drawing has edge-length ratio larger than $2 - \epsilon$.

Adopting the notation and the definitions from [9,10], we denote by $\rho(\Gamma)$ the edge-length ratio of a straight-line drawing Γ of a graph G , i.e., $\rho(\Gamma) = \max_{e_1, e_2 \in E(G)} \frac{\ell_\Gamma(e_1)}{\ell_\Gamma(e_2)}$, where $\ell_\Gamma(e)$ denotes the length of the segment representing an edge e in Γ . The *planar edge-length ratio* $\rho(G)$ of G is the minimum edge-length ratio of any planar straight-line drawing of G . We prove the following results.

First, we prove that there exist n -vertex planar graphs whose planar edge-length ratio is in $\Omega(n)$. This bound is asymptotically tight, as every planar

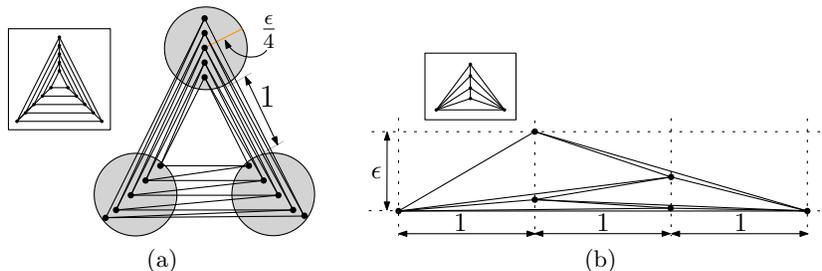


Fig. 1: (a) A drawing with edge-length ratio less than $1 + \varepsilon$ of the nested-triangle graph. (b) A drawing with edge-length ratio less than 3 of the plane 3-tree obtained as the join of a path with an edge.

graph admits a planar straight-line drawing on an $O(n) \times O(n)$ grid [4,12]; such a drawing has edge-length ratio in $O(n)$. While our lower bound is not surprising, it was unexpectedly challenging to prove it. Some classes of graphs which are often used in order to prove lower bounds for graph drawing problems turn out to have constant planar edge-length ratio; see Figure 1.

Second, we provide upper bounds for the planar edge-length ratio of several families of planar graphs. Namely, we prove that plane 3-trees have planar edge-length ratio bounded by their “depth” and that, for every fixed $\varepsilon > 0$, bipartite planar graphs have planar edge-length ratio smaller than $1 + \varepsilon$. Most interestingly, we prove that every n -vertex graph with treewidth at most two, including 2-trees and series-parallel graphs, has sub-linear planar edge-length ratio; our upper bound is $O(n^{\log_2 \phi}) \subseteq O(n^{0.695})$, where $\phi = \frac{1+\sqrt{5}}{2}$ is the golden ratio. Lazard et al. [10] asked whether the planar edge-length ratio of 2-trees is bounded by a constant; recently, at the 14th Bertinoro Workshop on Graph Drawing, Fiala announced a negative answer to the above question. Thus, our upper bound provides a significant counterpart to Fiala’s result; further, our result sharply contrasts with the fact that there exist n -vertex 2-trees whose every planar straight-line *grid* drawing requires an edge to have length in $\Omega(n)$ [8].

The paper is organized as follows. In Sect. 2, we introduce some definitions; in Sect. 3, we prove a lower bound for the planar edge-length ratio of planar graphs; in Sect. 4, we prove upper bounds for the planar edge-length ratio of families of planar graphs; finally, in Sect. 5, we conclude and present some open problems. The proofs marked (*) are deferred to the full version of the paper.

2 Definitions and preliminaries

A *drawing* of a graph represents each vertex as a point in the plane and each edge as an open curve between its end-vertices. A drawing is *straight-line* if each edge is represented by a straight-line segment. A drawing is *planar* if no two edges intersect, except at common end-vertices. A planar drawing of a graph defines connected regions of the plane, called *faces*. The only unbounded face

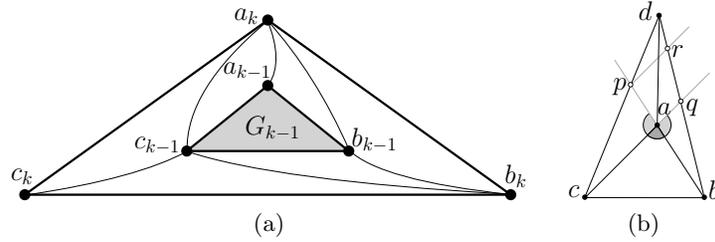


Fig. 2: (a) Construction of the graph G_k from the graph G_{k-1} . (b) Illustration for the proofs of Lemmata 2 and 3.

is the *outer face*, while the other faces are *internal*. Two planar drawings of a (connected) graph are *equivalent* if: (i) the clockwise order of the edges incident to each vertex is the same in both drawings; and (ii) the clockwise order of the edges along the boundary of the outer face is the same in both drawings. A *plane embedding* is an equivalence class of planar drawings and a *plane graph* is a graph with a prescribed plane embedding. Throughout the paper, whenever we talk about a planar drawing of a plane graph G , we always assume, even when not explicitly stated, that it respects the plane embedding associated to G .

For any two distinct points a and b in the plane, we denote by \overline{ab} the straight-line segment between a and b and by $\|\overline{ab}\|$ the Euclidean length of such a segment. For any three distinct and non-collinear points a, b , and c in the plane, we denote by abc the triangle whose vertices are a, b , and c . Further, for a triangle Δ , we denote by $p(\Delta)$ its perimeter and by $\angle_a(\Delta)$ the angle at a vertex a of Δ .

We will use the following lemma more than once.

Lemma 1. (*) *For a planar graph G and a subgraph G' of G , we have $\rho(G') \leq \rho(G)$.*

3 A Lower Bound for Planar Graphs

In this section we prove the following result.

Theorem 1. *For every $n = 3k$ with $k \in \mathbb{N}_{>0}$, there exists an n -vertex planar graph whose planar edge-length ratio is in $\Omega(n)$.*

We start by defining the class of planar graphs that we use in order to prove the theorem. For a 3-cycle \mathcal{C} in a plane graph G , we denote by abc the clockwise order in which the vertices a, b , and c of \mathcal{C} occur along \mathcal{C} . For any integer $k \geq 1$, we define a $3k$ -vertex plane graph G_k as follows; refer to Fig. 2(a). Let G_1 coincide with a 3-cycle $\mathcal{C}_1 = a_1 b_1 c_1$. Now suppose that, for some integer $k \geq 2$, a plane graph G_{k-1} has been defined so that its outer face is delimited by a 3-cycle $\mathcal{C}_{k-1} = a_{k-1} b_{k-1} c_{k-1}$. Let G_k consist of (i) a 3-cycle $\mathcal{C}_k = a_k b_k c_k$, (ii) the plane graph G_{k-1} , embedded inside \mathcal{C}_k , and (iii) the edges $a_k a_{k-1}, a_{k-1} b_{k-1}, a_k b_{k-1}, b_k b_{k-1}, b_k c_{k-1}, c_k c_{k-1}$. Note that G_k has $3k$ vertices.

We first prove a lower bound for the edge-length ratio $\rho(\Gamma)$ of any planar straight-line drawing Γ of G_k in which the outer face is delimited by \mathcal{C}_k . Assume,

without loss of generality up to a scaling of Γ , that the length of the shortest edge is 1. We prove that, for $i = 1, 2, \dots, k$, the perimeter $p(\Delta_i)$ of the triangle Δ_i representing \mathcal{C}_i in Γ is at least $\gamma \cdot i$, for a constant γ to be determined later. This implies that $p(\Delta_k) \in \Omega(k)$, hence the longest of the three segments composing Δ_k has length in $\Omega(k)$, and the edge-length ratio $\rho(\Gamma)$ of Γ is in $\Omega(k)$.

The perimeter $p(\Delta_1)$ of Δ_1 is at least 3, given that each of the three segments composing Δ_1 has length greater than or equal to 1. Now assume that $p(\Delta_{i-1}) \geq \gamma \cdot (i-1)$, for some integer $i \geq 2$ and some constant $\gamma \leq 3$. We prove that $p(\Delta_i) \geq p(\Delta_{i-1}) + \gamma$, which implies that $p(\Delta_i) \geq \gamma \cdot i$.

We introduce two geometric lemmata; refer to Fig. 2(b). Let $\Delta = abc$ be a triangle and let d be a point outside Δ such that a either lies inside the triangle $\Delta' = bcd$, or it lies in the interior of \overline{bd} , or it lies in the interior of \overline{cd} .

Lemma 2. (*) $p(\Delta') > p(\Delta)$.

Lemma 3. *If $\|\overline{ad}\| \geq 1$ and $\angle_a(\Delta) \leq 90^\circ$, then $p(\Delta') > p(\Delta) + 1$.*

Proof: Suppose first that a lies in the interior of \overline{cd} . Since $\angle_a(\Delta) \leq 90^\circ$, we have that $\angle_a(bad) \geq 90^\circ$, hence $\|\overline{bd}\| > \|\overline{ba}\|$. It follows that $p(\Delta') - p(\Delta) = \|\overline{bd}\| + \|\overline{ad}\| - \|\overline{ba}\| > 1$. The case in which a lies in the interior of \overline{bd} is analogous.

Suppose next that a lies inside Δ' . Let p (q) be the intersection point of the straight line through a and b (through a and c) with \overline{cd} (with \overline{bd}). Since $\angle_a(\Delta) \leq 90^\circ$, we have that $\angle_a(cap) = \angle_a(baq) \geq 90^\circ$, hence $\|\overline{cp}\| > \|\overline{ca}\|$ and $\|\overline{bq}\| > \|\overline{ba}\|$. It follows that $p(\Delta') - p(\Delta) > \|\overline{dp}\| + \|\overline{dq}\|$.

We claim that $\|\overline{dp}\| > \|\overline{aq}\|$. Let r be the intersection point between \overline{bd} and the line passing through p that is parallel to the line through a and c . The triangles baq and bpr are similar, hence $\angle_p(bpr) = \angle_a(baq) \geq 90^\circ$. Thus, $\angle_r(bpr) < 90^\circ$ and $\angle_r(dpr) > 90^\circ$. It follows that $\|\overline{dp}\| > \|\overline{pr}\|$; further, $\|\overline{pr}\| > \|\overline{aq}\|$, again by the similarity of the triangles baq and bpr . This proves the claim. It can be analogously proved that $\|\overline{dq}\| > \|\overline{ap}\|$.

By the triangular inequality, we have $\|\overline{ap}\| + \|\overline{dp}\| > \|\overline{ad}\|$ and $\|\overline{aq}\| + \|\overline{dq}\| > \|\overline{ad}\|$, hence $\|\overline{ap}\| + \|\overline{dp}\| + \|\overline{aq}\| + \|\overline{dq}\| > 2\|\overline{ad}\| \geq 2$. Since $\|\overline{dp}\| > \|\overline{aq}\|$ and $\|\overline{dq}\| > \|\overline{ap}\|$, it follows that $\|\overline{dp}\| + \|\overline{dq}\| > 1$. \square

We now return the proof that $p(\Delta_i) \geq p(\Delta_{i-1}) + \gamma$; refer to Fig. 3. Assume, w.l.o.g. that $\overline{b_{i-1}c_{i-1}}$ is horizontal, with b_{i-1} to the right of c_{i-1} and with a_{i-1} above them. Let Δ'_{i-1} and Δ''_{i-1} be the triangles $a_i b_{i-1} c_{i-1}$ and $a_i b_i c_{i-1}$ in Γ , respectively. By Lemma 2, we have $p(\Delta_i) > p(\Delta''_{i-1}) > p(\Delta'_{i-1}) > p(\Delta_{i-1})$. If $\angle_{a_{i-1}}(\Delta_{i-1}) \leq 90^\circ$, then by Lemma 3 we have $p(\Delta'_{i-1}) > p(\Delta_{i-1}) + 1$, thus $p(\Delta_i) > p(\Delta_{i-1}) + 1$ and we are done, as long as $\gamma \leq 1$. Assume hence that $\angle_{a_{i-1}}(\Delta_{i-1}) > 90^\circ$; this implies that a_{i-1} is to the left of the vertical line ℓ_b through b_{i-1} . Further, if $\angle_{b_{i-1}}(\Delta'_{i-1}) \leq 90^\circ$, then by Lemma 3 we have $p(\Delta''_{i-1}) > p(\Delta'_{i-1}) + 1$, thus $p(\Delta_i) > p(\Delta_{i-1}) + 1$ and we are done, as long as $\gamma \leq 1$. Assume hence that $\angle_{b_{i-1}}(\Delta'_{i-1}) > 90^\circ$; this implies that a_i is to the right of ℓ_b .

Let p_i (q_i) be the intersection point of the straight line through a_{i-1} and b_{i-1} (through a_{i-1} and c_{i-1}) with $\overline{c_{i-1}a_i}$ (with $\overline{b_{i-1}a_i}$).

Assume first that $\|\overline{a_i q_i}\| \geq 0.4$. By Lemma 2, we have that $p(b_{i-1}c_{i-1}q_i) > p(\Delta_{i-1})$; further, since $\angle_{q_i}(c_{i-1}q_i a_i) > \angle_{b_{i-1}}(c_{i-1}b_{i-1}a_i) > 90^\circ$, we have that

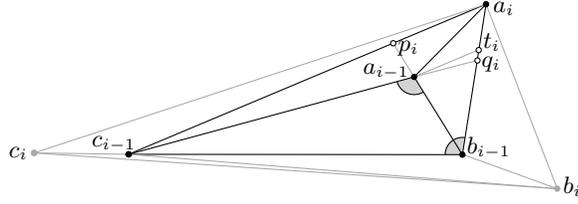


Fig. 3: Illustration for the proof that $p(\Delta_i) \geq p(\Delta_{i-1}) + \gamma$.

$\|\overline{c_{i-1}a_i}\| > \|\overline{c_{i-1}q_i}\|$, hence $p(\Delta'_{i-1}) = p(b_{i-1}c_{i-1}q_i) + \|\overline{c_{i-1}a_i}\| + \|\overline{a_iq_i}\| - \|\overline{c_{i-1}q_i}\| > p(\Delta_{i-1}) + 0.4$ and we are done, as long as $\gamma \leq 0.4$.

Assume next that $\|\overline{a_iq_i}\| < 0.4$. We show that this implies that $\|\overline{a_i p_i}\| \geq 0.4$. Suppose, for a contradiction, that $\|\overline{a_i p_i}\| < 0.4$. Consider the intersection point t_i of $b_{i-1}a_i$ with the line through a_{i-1} parallel to the line through c_{i-1} and a_i . Since $\angle_{q_i}(a_{i-1}q_i t_i) = \angle_{q_i}(c_{i-1}q_i a_i) > 90^\circ$, we have $\|\overline{a_{i-1}q_i}\| < \|\overline{a_{i-1}t_i}\|$. Further, by the similarity of the triangles $b_{i-1}a_i p_i$ and $b_{i-1}t_i a_{i-1}$, we have $\|\overline{a_{i-1}t_i}\| < \|\overline{a_i p_i}\|$. Hence, $\|\overline{a_{i-1}q_i}\| < 0.4$. Then the triangular inequality implies that $\|\overline{a_{i-1}a_i}\| < \|\overline{a_{i-1}q_i}\| + \|\overline{a_iq_i}\| < 0.8$, while $\|\overline{a_{i-1}a_i}\| \geq 1$, given that $a_{i-1}a_i$ is an edge of G_i , a contradiction. We can hence assume that $\|\overline{a_i p_i}\| \geq 0.4$. In order to conclude our argument, we are going to use the following.

Lemma 4. (*) *Let T be a triangle with vertices u, v , and w , where $\angle_u uvw < 90^\circ$. Then $\|\overline{vw}\| < \sqrt{\|\overline{uv}\|^2 + \|\overline{uw}\|^2}$.*

Let $x = \|\overline{b_{i-1}a_i}\|$, $y = \|\overline{a_i p_i}\|$, and $z = \|\overline{b_{i-1}p_i}\|$. By Lemma 2, we have $p(b_{i-1}c_{i-1}p_i) > p(\Delta_{i-1})$, hence $p(\Delta'_{i-1}) - p(\Delta_{i-1}) > x + y - z$. Note that $x \geq 1$, since $b_{i-1}a_i$ is an edge of G_i , and $y \geq 0.4$, by assumption. By Lemma 4, we have that $z < \sqrt{x^2 + y^2}$, hence $p(\Delta'_{i-1}) - p(\Delta_{i-1}) > x + y - \sqrt{x^2 + y^2}$. The derivative $\frac{\partial(x+y-\sqrt{x^2+y^2})}{\partial x} = \frac{\sqrt{x^2+y^2}-x}{\sqrt{x^2+y^2}}$ is positive for every value of x and y ;

the same is true for the derivative $\frac{\partial(x+y-\sqrt{x^2+y^2})}{\partial y}$. Hence, the minimum value of $x + y - \sqrt{x^2 + y^2}$ is achieved when x and y are minimum, that is, when $x = 1$ and $y = 0.4$. With such values we get $x + y - \sqrt{x^2 + y^2} > 0.32$. Hence, $p(\Delta'_{i-1}) > p(\Delta_{i-1}) + 0.32$ and we are done, as long as $\gamma \leq 0.32$.

By picking $\gamma = 0.3$, we conclude the proof that $p(\Delta_i) \geq p(\Delta_{i-1}) + \gamma$, which implies that $p(\Delta_k) \in \Omega(k)$ and hence that $\rho(\Gamma) \in \Omega(k)$.

Finally, we remove the assumption that the outer face of Γ is delimited by \mathcal{C}_k . This is done as follows. Consider the complete graph K_4 on four vertices, say a, b, c , and d ; further, consider two copies G'_k and G''_k of G_k , where \mathcal{C}'_k and \mathcal{C}''_k denote the copies of the cycle \mathcal{C}_k in G'_k and G''_k , respectively. Glue G'_k and G''_k with K_4 by identifying the 3-cycle abc with \mathcal{C}'_k and the 3-cycle abd with \mathcal{C}''_k . Denote by G the resulting n -vertex planar graph. In any planar drawing Γ of G , the planar drawing of G'_k has its outer face delimited by \mathcal{C}'_k or the planar drawing of G''_k has its outer face delimited by \mathcal{C}''_k , hence $\rho(\Gamma) \in \Omega(k)$. The proof of Theorem 1 is concluded by observing that $k \in \Omega(n)$.

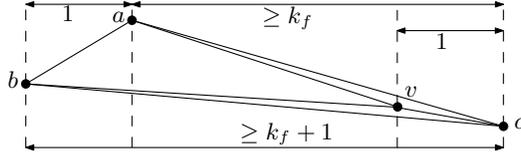


Fig. 4: Inserting a vertex v of G in a face f of G' .

4 Upper Bounds for Planar Graph Classes

In this section we prove upper bounds for the planar edge-length ratio of various families of planar graphs.

4.1 Plane 3-Trees

A *plane 3-tree* is a maximal plane graph that can be constructed as follows. The only plane 3-tree with 3 vertices is a plane 3-cycle. For $n \geq 4$, an n -vertex plane 3-tree G is obtained from an $(n - 1)$ -vertex plane 3-tree G' by inserting a vertex v inside an internal face f of G' and by connecting v to the three vertices of G' incident to f . An n -vertex plane 3-tree G is naturally associated with a rooted ternary tree T_G whose internal nodes represent the internal vertices of G and whose leaves represent the internal faces of G (T_G is called *representative tree* of G in [11]). Formally, T_G is defined as follows. If $n = 3$, then T_G is a single node, representing the unique internal face of G . If $n > 3$, then G can be obtained by inserting a vertex v inside an internal face f of a plane 3-tree G' and by connecting v to the three vertices of G' incident to f . Let t_f be the leaf representing f in $T_{G'}$. Then T_G is obtained from $T_{G'}$ by inserting three new leaves as children of t_f . In T_G , t_f represents v and its children represent the faces of G incident to v . The *depth* of T_G is the maximum number of nodes in any root-to-leaf path in T_G . The *depth* of G is the depth of T_G . We have the following.

Theorem 2. *Every plane 3-tree with depth k has planar edge-length ratio in $O(k)$.*

Proof: Let G be any plane 3-tree with depth k . Fix any constant $\epsilon > 0$ and represent the 3-cycle \mathcal{C} delimiting the outer face of G as any triangle Δ whose y -extension is ϵ and whose three sides have x -extension equal to 1, k , and $k + 1$.

Now assume that we have constructed a drawing Γ' of a plane 3-tree G' which is a subgraph of G that includes \mathcal{C} . Assume that Γ' satisfies the following invariant: every internal face f of G' is delimited by a triangle whose three sides have x -extension equal to 1, greater than or equal to k_f , and greater than or equal to $k_f + 1$, where k_f is the depth of the subtree of T_G rooted at the node corresponding to f . Initially, this is the case with $G' = \mathcal{C}$ and $\Gamma' = \Delta$; note that the only internal face of G' corresponds to the root of T_G , which has depth k .

Let t_f be any leaf of $T_{G'}$ which is not a leaf of T_G . Let f be the internal face of G' represented by t_f in $T_{G'}$, let Δ_f be the triangle representing f in Γ' , let abc be the 3-cycle delimiting f in G , and let v be the internal vertex of G

represented by t_f in T_G ; see Figure 4. By the invariant, we can assume that the x -extensions of \overline{ab} , \overline{ac} , and \overline{bc} are equal to 1, greater than or equal to k_f , and greater than or equal to $k_f + 1$, respectively. Place v inside f in Γ' so that the x -extension of \overline{vc} is equal to 1 and draw the edges va , vb , and vc as straight-line segments. This results in a planar straight-line drawing Γ'' of a plane 3-tree G'' which is a subgraph of G and which has one more vertex than G' . The invariant is satisfied by Γ'' ; in particular, \overline{av} and \overline{bv} have x -extension greater than or equal to $k_f - 1$ and greater than or equal to k_f , respectively, hence each face f' of G'' incident to v is delimited by a triangle whose sides have the desired x -extension, since the subtree of T_G rooted at the node corresponding to f' has depth $k_f - 1$.

Eventually, we get a planar straight-line drawing of G such that every edge has length at least 1, given that it has x -extension greater than or equal to 1, and at most $k + 1 + \epsilon \in O(k)$, given that it has x -extension smaller than or equal to $k + 1$ and y -extension smaller than or equal to ϵ . \square

The bound in Theorem 2 is tight, as Theorem 1 shows that a plane 3-tree with depth k might have planar edge-length ratio in $\Omega(k)$. Further, Theorem 2 implies that any *balanced* n -vertex plane 3-tree, i.e., a plane 3-tree G such that T_G is a balanced tree, has planar edge-length ratio in $O(\log n)$.

4.2 2-Trees

For any integer $n \geq 2$, an n -vertex 2-tree G is a graph whose vertex set has an ordering v_1, v_2, \dots, v_n such that v_1v_2 is an edge of G , called *root* of G , and, for $i = 3, \dots, n$, the vertex v_i has exactly two neighbors $p(v_i)$ and $q(v_i)$ in $\{v_1, v_2, \dots, v_{i-1}\}$, where $p(v_i)$ and $q(v_i)$ are adjacent in G . The vertices v_3, v_4, \dots, v_n , i.e., the vertices of G not in its root are called *internal*. For an edge v_iv_j of G , an *apex* of v_iv_j is a vertex v_k , with $k > i$ and $k > j$, such that $p(v_k) = v_i$ and $q(v_k) = v_j$; further, the *side edges* of v_iv_j are all the edges v_iv_k and v_jv_k such that v_k is an apex of v_iv_j ; finally, an edge v_iv_j is *trivial* if it has no apex, otherwise it is *non-trivial*. In this section we prove the following theorem.

Theorem 3. *Every n -vertex 2-tree has planar edge-length ratio in $O(n^{\log_2 \phi}) \subseteq O(n^{0.695})$, where $\phi = \frac{1+\sqrt{5}}{2}$ is the golden ratio.*

In the following, we first define a family of 2-trees, which we call *linear 2-trees*, and show that they admit drawings with constant edge-length ratio. We will later show how to find, in any 2-tree G , a subgraph which is a linear 2-tree and whose removal splits G into “small” components. This decomposition, together with the drawing algorithm for linear 2-trees, will be used in order to construct a planar straight-line drawing of G with sub-linear edge-length ratio.

A *linear 2-tree* is a 2-tree such that every edge has at most one non-trivial side edge; see Figure 5(a). We now classify the vertices of a linear 2-tree H into vertices of class 1, class 2, and class 3, so that every edge of H has its end-vertices in different classes. First, v_1 and v_2 are vertices of class 1 and class 2, respectively, where v_1v_2 is the root of H . Now we repeatedly consider an edge uv of H such that u and v have been already classified and the apexes of uv

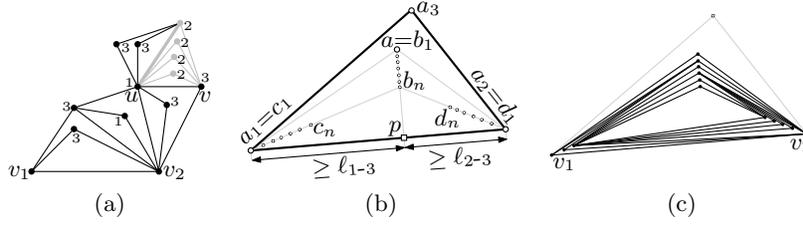


Fig. 5: (a) A linear 2-tree H . The apexes and the side edges of the edge uv are gray; the only non-trivial side edge of uv is thicker. The numbers show the classes of the vertices. (b) The points $b_1, b_2, \dots, b_n, c_1, c_2, \dots, c_n, d_1, d_2, \dots, d_n$ inside $a_1a_2a_3$ (for the sake of readability, there are fewer points than there should be). (c) The drawing of H constructed by the algorithm L2T-drawer.

have not been classified yet. We let every apex be in the unique class different from the classes of u and v . Based on the classification of the vertices of H , we also classify the edges of H into edges of class 1-2, class 1-3, and class 2-3, where an edge is of class a - b if its end-vertices are of classes a and b .

We now show an algorithm, called **L2T-drawer**, that constructs a planar straight-line drawing Γ_H of a linear 2-tree H . The algorithm L2T-drawer receives in input a triangle $a_1a_2a_3$ and three real values $\ell_{1-2}, \ell_{1-3}, \ell_{2-3} \geq 1$ such that $\ell_{1-3} + \ell_{2-3} \leq \|\overline{a_1a_2}\|$ and $\ell_{1-2} < \|\overline{a_1a_2}\|$. The algorithm constructs a planar straight-line drawing Γ_H of H with the following properties: (L1) for $i = 1, 2$, the vertex v_i lies at a_i ; (L2) every internal vertex of H lies inside $a_1a_2a_3$; and (L3) the length of every edge of class x - y is at least ℓ_{x-y} , for each x - $y \in \{1-2, 1-3, 2-3\}$.

Refer to Figure 5(b). Let a be a point inside $a_1a_2a_3$ such that the line through a orthogonal to $\overline{a_1a_2}$ intersects $\overline{a_1a_2}$ in a point p with $\|\overline{a_1p}\| \geq \ell_{1-3}$ and $\|\overline{a_2p}\| \geq \ell_{2-3}$; this exists since $\ell_{1-3} + \ell_{2-3} \leq \|\overline{a_1a_2}\|$. Let $\epsilon = \min\{\|\overline{aa_1}\| - \ell_{1-3}, \|\overline{aa_2}\| - \ell_{2-3}, \|\overline{aa_1}\| - \ell_{1-2}\}$ and note that $\epsilon > 0$. Let b_1, b_2, \dots, b_n be n points on \overline{ap} , in this order from a to p , with $\|\overline{ab_n}\| \leq \frac{\epsilon}{3}$. Further, let $c_1 = a_1, c_2, \dots, c_n$ be n points on $\overline{a_1b_n}$, in this order from a_1 to b_n , with $\|\overline{a_1c_n}\| \leq \frac{\epsilon}{3}$, and let $d_1 = a_2, d_2, \dots, d_n$ be n points on $\overline{a_2b_n}$, in this order from a_2 to b_n , with $\|\overline{a_2d_n}\| \leq \frac{\epsilon}{3}$.

The algorithm L2T-drawer is as follows. Refer to Figure 5(c). We initialize Γ_H by drawing the root v_1v_2 of H as the straight-line segment $\overline{a_1a_2}$, where a_i represents v_i , for $i = 1, 2$. Now L2T-drawer proceeds in steps. During one step, all the apexes and side edges of a single non-trivial edge of H are drawn. The algorithm maintains the invariant that, before each step, Γ_H is a planar straight-line drawing of an m -vertex subgraph H_m of H such that the following properties are satisfied for some integers j, k, l with $m = j + k + l$: (i) the vertices of H_m of classes 1, 2, and 3 are drawn at the points c_1, \dots, c_k , at the points d_1, \dots, d_l , and at the points b_1, \dots, b_j , respectively; further, if H_m does not coincide with H , then (ii) there is exactly one edge e_m that is a non-trivial edge of H , that is in H_m , and whose apexes are not in H_m , and (iii) the end-vertices of e_m lie at b_j and c_k , or at c_k and d_l , or at b_j and d_l . The invariant is indeed satisfied after the initialization of Γ_H to a drawing of v_1v_2 , with $m = 2$, $k = l = 1$, and $j = 0$.

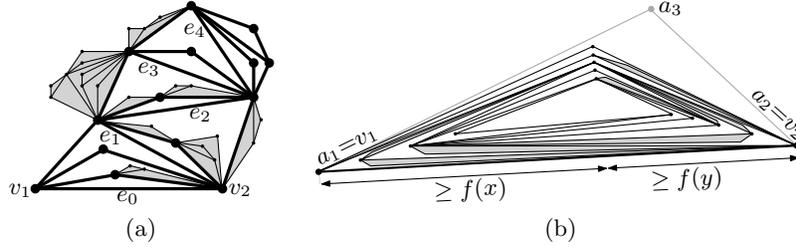


Fig. 6: (a) A 2-tree G and a subgraph H of G which is a linear 2-tree; the vertices and edges of H are represented by larger disks and thicker lines, respectively. The H -components of G are shown within shaded regions. (b) The planar straight-line drawing Γ of G constructed by the algorithm in the proof of Theorem 3.

We now perform one step. Assume that e_m is a 1-2 edge, hence its end-vertices lie at c_k and d_l ; the other cases are analogous. Draw the $x \geq 1$ apexes of e_m , which are vertices of class 3, at the points b_{j+1}, \dots, b_{j+x} , so that the only non-trivial side edge e_{m+x} of e_m , if any, is incident to the apex drawn at b_{j+x} . Draw the side edges of e_m as straight-line segments. After this step, Γ_H is a planar straight-line drawing of an $(m+x)$ -vertex subgraph H_{m+x} of H satisfying the invariant; in particular, at most one side edge e_{m+x} of e_m is non-trivial in H , given that H is a linear 2-tree; this implies property (ii).

Eventually, the algorithm constructs a planar straight-line drawing Γ_H of H . By construction, the vertices v_1 and v_2 are placed at a_1 and a_2 , respectively, hence Γ_H satisfies property (L1). Further, the internal vertices of H are placed at the points $b_1, b_2, \dots, b_n, c_2, c_3, \dots, c_n, d_2, d_3, \dots, d_n$, which are inside $a_1 a_2 a_3$, by construction, hence Γ_H satisfies property (L2). Finally, consider any edge of class 1-3, which is represented by a straight-line segment $\overline{c_k b_j}$. By the triangular inequality we have $\|\overline{c_k b_j}\| \geq \|\overline{a a_1}\| - \|\overline{a_1 c_k}\| - \|\overline{a b_j}\| \geq \ell_{1-3} + \epsilon - \frac{2\epsilon}{3} > \ell_{1-3}$. Analogously, any edge of class 2-3 has length larger than ℓ_{2-3} and any edge of class 1-2 has length larger than ℓ_{1-2} in Γ_H ; hence Γ_H satisfies property (L3).

We now deal with general 2-trees. Let G be a 2-tree with root $v_1 v_2$. Let H be any subgraph of G that is a linear 2-tree and that has $v_1 v_2$ as its root. For any edge uv of H we define an H -component G_{uv} of G as follows. Remove from G the vertices of H and their incident edges; this splits G into connected components and we let G_{uv} be the 2-tree which is the subgraph of G induced by u , by v , and by the vertex sets of the connected components containing a vertex adjacent to both u and v ; see Figure 6(a). The edge uv is the root of G_{uv} . An H -component of G is of class 1-2, 1-3, or 2-3 if its root is of class 1-2, 1-3, or 2-3, respectively.

For technical reasons, we let n be the number of vertices of G minus one. The plan is: (1) to find a subgraph H of G that is a linear 2-tree with root $v_1 v_2$ such that every H -component of G has “few” internal vertices; (2) to construct a planar straight-line drawing Γ_H of H by means of the algorithm L2T-drawer; and (3) to recursively draw each H -component, plugging such drawings into Γ_H , thus obtaining a drawing of G . We start with the following lemma, which draws inspiration from a technique for decomposing binary trees proposed by Chan [3].

Lemma 5. (*) *There exists a subgraph H of G that is a linear 2-tree, that has v_1v_2 as its root, and that satisfies the following property. Let x , y , and z be the maximum number of vertices of an H -component of G of class 1-3, 2-3, and 1-2, respectively, minus one. Then $z \leq \frac{n}{2}$; further (i) $x \leq \frac{n}{2}$ and $y \leq \frac{n-x}{2}$, or (ii) $y \leq \frac{n}{2}$ and $x \leq \frac{n-y}{2}$, or (iii) $x + y \leq \frac{2n}{3}$.*

We now show an algorithm to construct a planar straight-line drawing Γ of G . Let $f(n) = n^{\log_2 \phi}$, where $\phi = \frac{1+\sqrt{5}}{2}$. The algorithm receives in input a triangle $a_1a_2a_3$, whose hypotenuse $\overline{a_1a_2}$ is such that $\|\overline{a_1a_2}\| \geq f(n)$, and constructs a planar straight-line drawing Γ of G satisfying the following properties: (T0) the length of every edge is at least 1 and at most $\|\overline{a_1a_2}\|$; (T1) for $i = 1, 2$, the vertex v_i lies at a_i ; and (T2) every internal vertex of G lies inside $a_1a_2a_3$.

If $n = 1$, that is, G coincides with the edge v_1v_2 , then Γ is the straight-line segment $\overline{a_1a_2}$. Then property (T1) is trivially satisfied, property (T2) is vacuous, and property (T0) is satisfied since $\|\overline{a_1a_2}\| \geq n^{\log_2 \phi} = 1$.

Assume next that $n > 1$; refer to Figure 6(b). Let H be a subgraph of G satisfying the properties of Lemma 5; in particular (i) $x \leq \frac{n}{2}$ and $y \leq \frac{n-x}{2}$, or (ii) $y \leq \frac{n}{2}$ and $x \leq \frac{n-y}{2}$, or (iii) $x + y \leq \frac{2n}{3}$, where x and y are the maximum number of vertices of an H -component of G of class 1-3 and 2-3, respectively, minus one. We construct a planar straight-line drawing Γ_H of H by applying the algorithm L2T drawer with input the triangle $a_1a_2a_3$ and the real values $\ell_{1-3} = f(x)$, $\ell_{2-3} = f(y)$, and $\ell_{1-2} = f(z)$; note that $\ell_{1-2} = f(z) < f(n) \leq \|\overline{a_1a_2}\|$, as $z < n$; we will prove later that $f(n) \geq f(x) + f(y)$, which implies that $\|\overline{a_1a_2}\| \geq \ell_{1-3} + \ell_{2-3}$.

Let G_1, \dots, G_k be the H -components of G ; for $i = 1, \dots, k$, let $u_i v_i$ be the root of G_i . Note that $u_i v_i$ is an edge of H , hence it is represented by a straight-line segment $\overline{u_i v_i}$ in Γ_H . For $i = 1, \dots, k$, let w_i be a point such that the triangle $\Delta_i = u_i v_i w_i$ lies inside $a_1a_2a_3$, does not intersect Γ_H other than at $\overline{u_i v_i}$, and does not intersect any distinct triangle Δ_j , except at common vertices. Since Γ_H is planar, choosing w_i sufficiently close to $\overline{u_i v_i}$ suffices to accomplish these objectives. For $i = 1, \dots, k$, we recursively draw G_i so that u_i and v_i lie at the same points as in Γ_H and so that every internal vertex of G_i lies inside Δ_i . This concludes the construction of a planar straight-line drawing Γ of G .

We prove that Γ satisfies properties (T0)–(T2). Property (T1) is satisfied since Γ_H satisfies property (L1); further, property (T2) is satisfied since Γ_H satisfies property (L2), since the internal vertices of G_i lie inside the triangle Δ_i , and since Δ_i lies inside $a_1a_2a_3$, by construction. We now deal with property (T0). The length of every edge of H in Γ is at least $\min\{f(x), f(y), f(z)\}$ by property (L3) of Γ_H ; further, $f(x) = x^{\log_2 \phi} \geq 1$, $f(y) = y^{\log_2 \phi} \geq 1$, and $f(z) = z^{\log_2 \phi} \geq 1$, given that $x, y, z \geq 1$. The length of every edge of H in Γ is at most $\|\overline{a_1a_2}\|$, given that every vertex of H lies inside or on the boundary of $a_1a_2a_3$, by properties (L1) and (L2) of Γ_H , and given that $\overline{a_1a_2}$ is the hypotenuse of $a_1a_2a_3$. The length of every edge of G not in H is at least 1 and at most $\|\overline{a_1a_2}\|$ by induction and since every triangle Δ_i lies inside $a_1a_2a_3$.

We now prove that $f(n) \geq f(x) + f(y)$. In the case in which (i) $x \leq \frac{n}{2}$ and $y \leq \frac{n-x}{2}$, or (ii) $y \leq \frac{n}{2}$ and $x \leq \frac{n-y}{2}$, the inequality $f(n) \geq f(x) + f(y)$ has been already proved by Chan [3]. Assume hence that (iii) $x + y \leq \frac{2n}{3}$.

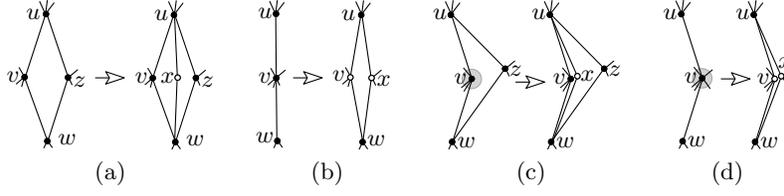


Fig. 7: (a) The operation P_0 . (b) The operation P_1 . (c) and (d) show how to transform G' into G by applying P_0 or P_1 , respectively. The gray disk is D .

We use Hölder's inequality, that is, $\sum_{i=1}^k r_i s_i \leq (\sum_{i=1}^k r_i^p)^{\frac{1}{p}} (\sum_{i=1}^k s_i^q)^{\frac{1}{q}}$, for every real $p, q > 1$ with $\frac{1}{p} + \frac{1}{q} = 1$ and every vectors $(r_1, \dots, r_k), (s_1, \dots, s_k) \in \mathbb{R}^k$.

By employing the values $\frac{1}{p} = \log_2 \phi$, $\frac{1}{q} = 1 - \log_2 \phi$, $r_1 = x^{\log_2 \phi}$, $r_2 = y^{\log_2 \phi}$, and $s_1 = s_2 = 1$, we get $f(x) + f(y) = x^{\log_2 \phi} + y^{\log_2 \phi} \leq (x + y)^{\log_2 \phi} \cdot 2^{(1 - \log_2 \phi)} \leq (\frac{2n}{3})^{\log_2 \phi} \cdot \frac{2}{2^{\log_2 \phi}} = \frac{2}{3^{\log_2 \phi}} n^{\log_2 \phi} < 0.933 \cdot n^{\log_2 \phi} < n^{\log_2 \phi} = f(n)$.

Applying the described algorithm with a triangle $a_1 a_2 a_3$ whose hypotenuse has length $\|\overline{a_1 a_2}\| = f(n)$ results in a planar straight-line drawing of G with edge-length ratio at most $f(n) = n^{\log_2 \phi}$. This concludes the proof of Theorem 3.

We remark that $f(n) = n^{\log_2 \phi}$ is the smallest possible function when using the decomposition of Lemma 5, as an example in which $x = \frac{n}{2}$ and $y = \frac{n}{4}$ shows.

We also remark that a graph has treewidth at most 2 if and only if it is a subgraph of a 2-tree; hence, Lemma 1 and Theorem 3 imply the following.

Corollary 1. *Every graph with treewidth at most 2 has planar edge-length ratio in $O(n^{\log_2 \phi}) \subseteq O(n^{0.695})$, where $\phi = \frac{1 + \sqrt{5}}{2}$ is the golden ratio.*

The bound on the treewidth in the above result is the best possible, as the proof of Theorem 1 shows that an n -vertex planar graph with treewidth 3 might have planar edge-length ratio in $\Omega(n)$. Observe that graphs with treewidth 1, i.e., trees, have planar edge-length ratio equal to 1.

4.3 Bipartite Planar Graphs

In this section we deal with bipartite planar graphs.

Theorem 4. *For every $\epsilon > 0$, every n -vertex bipartite planar graph has planar edge-length ratio smaller than $1 + \epsilon$.*

Proof: First, by Lemma 1 and since any bipartite planar graph can be augmented to maximal by adding edges to it, it suffices to prove the statement for maximal bipartite planar graphs. Second, Brinkmann et al. [1] proved that every n -vertex maximal bipartite plane graph G is either a plane 4-cycle, or can be obtained from an $(n - 1)$ -vertex maximal bipartite plane graph G' by applying either the operation P_0 shown in Figure 7(a), in which a path uxw is inserted in a face f of G' delimited by a 4-cycle $uvwz$, or the operation P_1 shown in Figure 7(b), in which a path uvw of G' is transformed into a 4-cycle $uvwz$.

We now prove that, for every $\epsilon > 0$, any n -vertex maximal bipartite plane graph G admits a planar straight-line drawing Γ in which every edge has length larger than 1 and smaller than $1 + \epsilon$. The proof is by induction on n . If $n = 4$, then G is a 4-cycle embedded in the plane, and the desired drawing Γ of G is any square with side length equal to $1 + \delta$, with $0 < \delta < \epsilon$.

If $n > 4$, then let G' be an $(n - 1)$ -vertex maximal bipartite plane graph such that G can be obtained from G' by applying either the operation P_0 or the operation P_1 . Fix any δ such that $0 < \delta < \epsilon$; inductively construct a planar straight-line drawing Γ' of G' in which every edge has length larger than 1 and smaller than $1 + \delta$. Let $\ell_1 = \min_e \{\ell_{\Gamma'}(e) - 1\}$, $\ell_2 = \min_e \{1 + \epsilon - \ell_{\Gamma'}(e)\}$, and $\ell = \min\{\ell_1, \ell_2\}$. Let D be a disk with radius ℓ centered at v in Γ' .

Both the operations P_0 and P_1 correspond to the *expansion* of a vertex v into an edge vx , followed by the removal of vx . Hence, by standard continuity arguments (see, e.g., the proof of Fáry's theorem [7]), a planar straight-line drawing Γ of G can be obtained from Γ' by suitably replacing the vertex v with the edge vx , so that the position of v in Γ is the same as in Γ' , and so that x is arbitrarily close to v . Thus, both if P_0 or if P_1 transforms G' into G , we can obtain a planar straight-line drawing Γ of G in which every vertex other than x is at the same position as in Γ' , and in which x is inside the disk D ; see Figures 7(c) and 7(d). Note that, for every edge e of G that is not incident to x , we have $1 < \ell_{\Gamma}(e) < 1 + \epsilon$, given that $1 < \ell_{\Gamma'}(e) < 1 + \delta$. Further, consider any edge $e = tx$ of G and note that $e' = tv$ is an edge of G' . By the triangular inequality we have $\|\overline{tx}\| < \|\overline{tv}\| + \|\overline{vx}\| < \ell_{\Gamma'}(e') + \ell \leq \ell_{\Gamma'}(e') + (1 + \epsilon - \ell_{\Gamma'}(e')) = 1 + \epsilon$, and $\|\overline{tx}\| > \|\overline{tv}\| - \|\overline{vx}\| > \ell_{\Gamma'}(e') - \ell \geq \ell_{\Gamma'}(e') - (\ell_{\Gamma'}(e') - 1) = 1$. This concludes the induction and hence the proof of the theorem. \square

Note that the bound in Theorem 4 is the best possible, as there exist bipartite planar graphs (for example any complete bipartite graph $K_{2,m}$ with $m \geq 3$) that admit no planar straight-line drawing with edge-length ratio equal to 1.

5 Conclusions and Open Problems

In this paper we have proved that there exist n -vertex planar graphs whose planar edge-length ratio is in $\Omega(n)$; that is, in any planar straight-line drawing of one of such graphs, the ratio between the length of the longest edge and the length of the shortest edge is in $\Omega(n)$. Further, we have proved upper bounds for the planar edge-length ratio of several graph classes, most notably an $O(n^{0.695})$ upper bound for the planar edge-length ratio of 2-trees.

Several problems remain open; we mention some of them. First, what is the asymptotic behavior of the planar edge-length ratio of 2-trees? In particular, we wonder whether our geometric construction can lead to a better upper bound if coupled with a decomposition technique better than the one in Lemma 5. Second, is the planar edge-length ratio of cubic planar graphs sub-linear? The proof of Theorem 1 shows that this question has a negative answer when extended to all bounded-degree planar graphs. Finally, is the planar edge-length ratio of k -outerplanar graphs bounded by some function of k ? The results from [10] show that this is indeed the case for $k = 1$.

References

1. Brinkmann, G., Greenberg, S., Greenhill, C.S., McKay, B.D., Thomas, R., Wollan, P.: Generation of simple quadrangulations of the sphere. *Discrete Mathematics* 305(1-3), 33–54 (2005)
2. Cabello, S., Demaine, E.D., Rote, G.: Planar embeddings of graphs with specified edge lengths. *J. Graph Algorithms Appl.* 11(1), 259–276 (2007)
3. Chan, T.M.: A near-linear area bound for drawing binary trees. *Algorithmica* 34(1), 1–13 (2002)
4. de Fraysseix, H., Pach, J., Pollack, R.: How to draw a planar graph on a grid. *Combinatorica* 10(1), 41–51 (1990)
5. Di Battista, G., Eades, P., Tamassia, R., Tollis, I.G.: *Graph Drawing: Algorithms for the Visualization of Graphs*. Prentice-Hall (1999)
6. Eades, P., Wormald, N.C.: Fixed edge-length graph drawing is NP-hard. *Discrete Applied Mathematics* 28(2), 111–134 (1990)
7. Fáry, I.: On straight line representations of planar graphs. *Acta Sci. Math. (Szeged)* 11, 229–233 (1948)
8. Frati, F.: Lower bounds on the area requirements of series-parallel graphs. *Discrete Mathematics & Theoretical Computer Science* 12(5), 139–174 (2010)
9. Lazard, S., Lenhart, W., Liotta, G.: On the edge-length ratio of outerplanar graphs. In: Frati, F., Ma, K. (eds.) *25th International Symposium on Graph Drawing and Network Visualization (GD 2017)*. LNCS, vol. 10692, pp. 17–23. Springer (2017)
10. Lazard, S., Lenhart, W.J., Liotta, G.: On the edge-length ratio of outerplanar graphs. *Theor. Comput. Sci.* 770, 88–94 (2019)
11. Mondal, D., Nishat, R.I., Rahman, M.S., Alam, M.J.: Minimum-area drawings of plane 3-trees. *J. Graph Algorithms Appl.* 15(2), 177–204 (2011)
12. Schnyder, W.: Embedding planar graphs on the grid. In: Johnson, D.S. (ed.) *ACM-SIAM Symposium on Discrete Algorithms (SODA '90)*. pp. 138–148 (1990)