Evidence for a Vast Prograde Stellar Stream in the Solar Vicinity

Lina Necib,^{1, *} Bryan Ostdiek,² Mariangela Lisanti,³ Timothy Cohen,² Marat Freytsis,^{4, 5}

Shea Garrison-Kimmel,⁶ Philip F. Hopkins,⁶ Andrew Wetzel,⁷ and Robyn Sanderson^{8,9}

¹Walter Burke Institute for Theoretical Physics, California Institute of Technology, Pasadena, CA 91125, USA

²Institute of Theoretical Science, Department of Physics, University of Oregon, Eugene, OR 97403, USA

³Department of Physics, Princeton University, Princeton, NJ 08544, USA

⁴Raymond and Beverly Sackler School of Physics and Astronomy, Tel-Aviv University, Tel-Aviv 69978, Israel

⁵School of Natural Sciences, Institute for Advanced Study, Princeton, NJ 08540, USA

⁶TAPIR, California Institute of Technology, Pasadena, CA 91125, USA

⁷Department of Physics, University of California, Davis, CA 95616, USA

⁸Department of Physics and Astronomy, University of Pennsylvania, Philadelphia, PA 19104, USA

⁹Center for Computational Astrophysics, Flatiron Institute, New York, NY 10010, USA

Massive dwarf galaxies that merge with the Milky Way on prograde orbits can be dragged into the disk plane before being completely disrupted. Such mergers can contribute to an accreted stellar disk and a dark matter disk. We present Nyx, a vast new stellar stream in the vicinity of the Sun, which provides the first indication that such an event occurred in the Milky Way. We identify about 90 stars that have coherent radial and prograde motion in this stream using a catalog of accreted stars built by applying deep learning methods to the *Gaia* data. Taken together with chemical abundance and orbital information, these results strongly favor the interpretation that Nyx is the remnant of a disrupted dwarf galaxy. Further justified by the FIRE hydrodynamic simulations, we demonstrate that prograde streams like Nyx can be found in the disk plane of galaxies and identified using our methods.

In the ACDM paradigm, galaxies grow through the accretion of smaller satellites [1]. Accreted material from these mergers plays an important role in building the Milky Way's stellar halo [2], as demonstrated by the discovery of numerous tidal streams crisscrossing the sky (see [3] for a review). In certain cases, an infalling satellite can interact dynamically with the stellar disk and be preferentially dragged into the Galactic plane [4, 5], leaving behind tidal debris that rotates with the disk. In this work, we present evidence for a new prograde stellar stream in the vicinity of the Sun, whose interpretation provides the first hint that such a merger occurred in our Galaxy.

A massive satellite falling towards the Milky Way's disk experiences increased tidal friction that slows its orbit and eventually leads to its complete dissolution in the disk plane [4]. Feeling the pull of the satellite's mass, disk stars lying ahead of the satellite lose angular momentum and fall into more central or "lower" orbits. In contrast, disk stars behind the satellite gain angular momentum and move into "higher" orbits. The net result is an overdensity of disk stars trailing behind the satellite that result in frictional drag. Such "disk dragging" is most pronounced for massive satellites ($\sim 1:10$ mergers) moving on prograde orbits. Observations of the Milky Way's disk stars do allow for such an encounter [6–9]. The fact that accreted stellar and dark disks form from such mergers was first demonstrated using N-body simulations [4–6, 9], and has since been reproduced in cosmological simulations with baryons [8, 10–12].

The primary difficulty in identifying accreted stellar

debris near the Galactic midplane is distinguishing it from *in situ* stars born in the disk. This challenge is amplified when the tidal debris corotates with the disk. Indeed, standard selection methods for accreted stars conservatively ignore all stars with speeds $|v - v_{\rm lsr}| \lesssim$ 220 km/s, where $v_{\rm lsr}$ is the velocity of the local standard of rest. Chemo-dynamical template methods were used to search for an accreted stellar disk, but the analysis was not optimized for prograde structures with similar metallicities to the thick disk [13]. This motivates the use of techniques that can separate accreted stars from the *in situ* stellar background without significantly compromising statistics.

To address these issues, we used deep neural networks in Ostdiek et al. 2019 [14] to build a catalog of accreted stars from the second data release (DR2) of *Gaia* [15]. The network was trained on a combination of simulations and data. The first round of training used the m12i galaxy from the *Ananke* mock catalogs [16], based on the *Latte* suite [17] of Milky Way-like galaxies from the FIRE simulations [18, 19]. We used the star's formation history as defined by [20] to label a star as accreted if it was previously associated with a halo other than the host, and as *in situ* otherwise. Transfer learning was then performed with Milky Way stars, using the RAVE DR5– *Gaia* DR2 cross match [21] to label the most metal-poor stars ([Fe/H] < -1.5) at vertical distances |z| > 1.5 kpc as accreted for the training.

The network takes as inputs the 5D kinematics of each star (two angular coordinates, two proper motions, and parallax) and then outputs a score associated with the

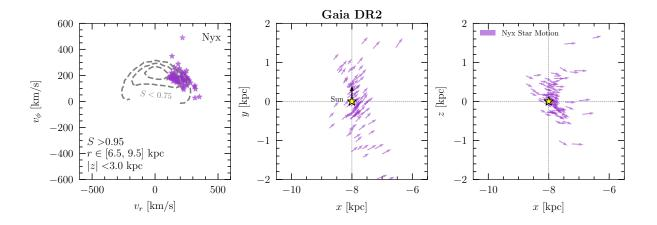


FIG. 1: Dynamics of the Nyx stars. (Left) Velocities of the 94 Nyx stars in Galactocentric spherical coordinates $v_r - v_{\phi}$ in the ROI defined as $r \in [6.5, 9.5]$ kpc and |z| < 3 kpc. Here, v_{ϕ} rotates with the disk of the Milky Way, and positive v_r points towards the Galactic Center. We also show 1, 2, and 3σ contours in dashed gray for all stars with network scores S < 0.75. These are a proxy for *in situ* stars, though they also include accreted stars that the network finds more difficult to classify. (Middle/Right) Velocity of Nyx stars in the Galactic x - y and x - z plane, where z is orthogonal to the disk. The Galactic Center is located at (x, y, z) = (0, 0, 0) kpc while the Sun (indicated by the yellow star moving in the direction of the black arrow) is located at (x, y, z) = (-8, 0, 0) kpc. The Nyx stream is prograde and passes near the Solar position. Its kinematics are distinct from the stellar disk, with a rotation speed that lags by ~ 90 km/s and a significant radial velocity. Here, we only show Nyx stars with the highest network scores (S > 0.95). As argued in the text, more stars are associated with the stream, but have lower network scores and so are not included here. Supplementary Fig. 2 shows the corresponding plot for all stars with S > 0.85, where we find another potentially related stream, Nyx-2. Supplementary Fig. 3 shows the corresponding plot, but colored by the score of each star.

probability that the star is accreted. When the network returns a score of S = 0 (S = 1), this implies that the algorithm has maximal confidence that the star is *in situ* (accreted). We assign all stars with S > 0.75 to the catalog; this cut is intended to maximize the purity of the sample while minimally biasing the resulting kinematic distributions, and is justified by extensive testing performed on mock catalogs of simulated galaxies [14]. The network is optimized for and applied to the subset of *Gaia* DR2 stars with parallax $\varpi > 0$ and fractional error $\delta \varpi / \varpi < 0.10$.

In this work, we focus on the subset of *Gaia* DR2 stars with radial velocity measurements that fall in the region of interest (ROI) defined by spherical Galactocentric radii $r \in [6.5, 9.5]$ kpc and vertical distances |z| < 3 kpc. We perform a Gaussian mixture analysis on the 3D velocities of all stars with a neural network score S > 0.95. This sample consists of the stars that the network is most confident are accreted; focusing on this subset reduces the potential for disk contamination, although at the expense of possibly biasing the kinematic distributions [14]. A complete description of the mixture analysis, as well as other structures identified in the catalog, is provided in Necib et al. 2019, hereafter Paper I [22]. Here, we present evidence for a new stream discovered in this ROI, which comprises nearly 9% of the stars in the sample with S > 0.95. We call this stream "Nyx," after the Greek goddess of the night. We have verified that Nyx does not match any previously catalogued stream in [23–27].

The left panel of Fig. 1 shows the Nyx stars in the Galactocentric spherical $v_r - v_{\phi}$ plane. The dashed gray lines denote the 1, 2, and 3σ contours enclosing the stars with scores S < 0.75. This subset is dominated by the *in situ* stars, but also has contributions from accreted stars that are more difficult for the network to classify. From Fig. 1, we see that the distribution is concentrated at $v_{\phi} \sim 220 \text{ km/s}$ and $v_r \sim 0 \text{ km/s}$. The 2 and 3σ contours drop down to $v_{\phi} \sim 0 \text{ km/s}$ and non-zero v_r . This effect is likely due to stars that belong to accreted structures with highly radial velocities (see Paper I) that the network does not score as highly. Nyx stars lie at the tail of the thick-disk distribution, but extend much farther out into the kinematic region associated with the stellar halo.

The Nyx velocities are shown as arrows on a spatial projection of their locations in Fig. 1 (middle and right panels). In the following, we quote results in Galactocentric spherical coordinates. This choice is made to be consistent with the modeling of *Gaia* Enceladus in [33]. Since this analysis is performed close to the disk plane, cylindrical and spherical coordinates are similar ($v_R \sim v_r$ and $v_z \sim v_{\theta}$). For Nyx, the means of the best-fit multivariate normal velocity distribution are { $\overline{v}_r, \overline{v}_{\phi}, \overline{v}_{\theta}$ } = { $134.0^{+3.1}_{-3.7}, 130.0^{+2.4}_{-2.3}, 53.0^{+3.5}_{-3.6}$ } km/s, with dispersions { $\sigma_r, \sigma_{\phi}, \sigma_{\theta}$ } = { $67.2^{+2.4}_{-2.5}, 45.8^{+1.8}_{-1.7}, 66.3^{+3.3}_{-3.0}$ } km/s. Nyx has a significant non-zero radial velocity that causes its stars to move at an angle in the x - y plane. It is clearly

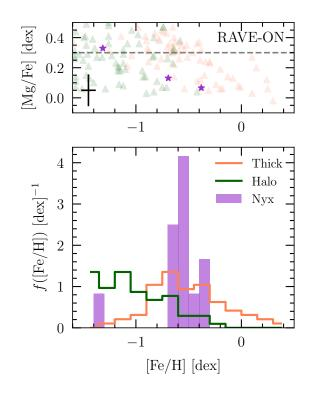


FIG. 2: Chemical abundances of the Nyx stars. (Top) RAVE-ON abundances for the 3 Nyx stars with both [Mg/Fe] and [Fe/H] measurements. The black cross shows the average measurement uncertainty. (Bottom) Histogram of the 12 Nyx stars with RAVE-ON metallicities. The chemical abundances of this small subset of Nyx stars suggest that it is relatively metal-rich and has [Mg/Fe] ≤ 0.3 (indicated by the gray dashed line). Overlaid are the distributions of the Milky Way halo and thick-disk stars from [28]; we caution that these stars are classified using a kinematic cut that would attribute Nyx to the thick disk. The Nyx distributions are consistent with both a dwarf galaxy or thick-disk origin. The tight clustering in chemical abundance space, if validated with further spectroscopic observations, would suggest a single progenitor origin.

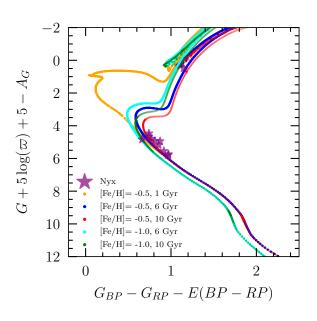


FIG. 3: Color-Magnitude Diagram of the Nyx stars. As a reference, we show isochrones from [29, 30], with [Fe/H] = -0.5, [Fe/H] = -1 and ages 1, 6, and 10 Gyr. The *x*-axis corresponds to the *Gaia* colors $G_{BP} - G_{RP}$, dereddened by E(BP - RP). The *y*-axis is the absolute magnitude in the *G* band, corrected by the extinction A_G [31]. We only show the 11 Nyx stars that pass the photometric cuts: phot_bp_rp_excess_factor < 1.3 + 0.06 $(G_{BP} - G_{RP})^2$ and E(B - V) < 0.015 [32].

prograde, moving with the Galactic disk, but lagging in velocity by ~ 90 km/s. The 94 most likely stars to belong to Nyx are coherent in velocity, with total average speed 282 km/s and dispersion of 32 km/s. For reference, we provide a Toomre diagram of the Nyx stars in Supplementary Fig. 1. They are predominantly clustered within ± 1 kpc of the midplane, passing through the Solar neighborhood, but they also extend up to $\pm 2 \,\mathrm{kpc}$. Nyx stars can be found through roughly the full radial range studied. From Fig. 1, it appears that we are missing stars at $x \sim -9, y < 0$ kpc and $x \sim -7, y > 0$ kpc. We find that Nyx extends further in this direction when the neural network score cut is lowered to S > 0.85 (see Supplementary Figs. 2 and 3). Lowering the cut to S > 0.85 does not entirely fill in this region, however. It is likely that we are not capturing the entirety of the Nyx stream for a few reasons: the *Gaia* selection function, the network mis-labeling Nyx stars with low scores, and the use of a Gaussian clustering algorithm to identify stars belonging to (what is likely an) inherently non-Gaussian structure. Additionally, stars in this region have velocities pointing predominantly along the line-of-sight, a direction our machine learning algorithm is insensitive to having only been trained on parallax, positions, and proper motions [14].

Few Nyx stars have accompanying spectroscopic mea-

surements (see Supplementary Fig. 4). Cross-matching with RAVE-ON [34] and applying a cut that the signalto-noise ratio $SNR \ge 20$, we find 12 stars that have measured [Fe/H] abundances, 3 of which also have [Mg/Fe] measurements. As shown in Fig. 2, the average value of [Fe/H] ([Mg/Fe]) is $-0.55^{+0.03}_{-0.04}$ (0.18^{+0.10}), with respective dispersion of $0.13^{+0.03}_{-0.04}$ (0.06^{+0.09}). The errors quoted here are obtained by generating 100 iterations of abundances of each star, sampling over the errors in each measurement, then calculating the means and dispersions. (The same figure using RAVE and GALAH data instead of RAVE-ON is shown as Supplementary Fig. 5.) For context, the average RAVE-ON measurement uncertainty on [Fe/H] ([Mg/Fe]) is 0.08 (0.11). For the small subset for which we have data. Nyx stars have abundances that are comparable with both the thick disk (see Fig. 2) as well as with dwarf galaxies [28, 35, 36]. However, the small dispersion in the chemical abundances for Nyx does suggest a single progenitor origin, especially given the coherence in velocity space. Given the small subset of Nyx stars with abundances, and the large measurement uncertainties from RAVE-ON, further spectroscopic follow-ups (for example from APOGEE-2, 4MOST, and WEAVE) are needed to validate these conclusions.

In Fig. 3, we show the Nvx stars in the Hertzsprung-Russell (HR) diagram, in the Gaia bands $G_{BP}-G_{RP}$ and absolute magnitude $G + 5\log(\varpi) + 5$. We corrected for the reddening E(BP - RP) and extinction A_G using the associated Gaia values from [31]. Due to possible contamination from the backgrounds, we choose stars with phot_bp_rp_excess_factor $< 1.3 + 0.06 (G_{BP} - G_{RP})^2$, and only select low-extinction stars with E(B-V) <0.015 [32]. Only 11 Nyx stars pass these photometric cuts. For reference, we overlay three isochrones with metallicities [Fe/H] = -0.5, -1, and stellar ages 1, 6, and 10 Gyr from the MIST project [29, 30]. The few Nyx stars that pass these photometric cuts are consistent with the older isochrones. This strengthens the case that Nyx originated from a disrupted satellite galaxy, because disk stars span a larger range of metallicities and ages and tend to be younger (see e.q. [37]).

We now turn to estimating the orbital parameters of Nyx stars. To do so, we use the **gala** package [38] and assume the Milky Way potential of [39]. Running the orbits of the stars backwards in time by 1 Gyr, we find that the mean eccentricity is 0.60 (dispersion of 0.12), mean pericenter is 3.9 kpc, mean apocenter is 16 kpc, and mean $z_{\rm max}$ is 1.7 kpc (see Supplementary Figs. 6 and 7). These orbital properties are distinct from what is expected for the thin disk, which has eccentricities close to circular. The orbits are also more eccentric than expected of the thick disk, which has eccentricities peaked at $e \sim 0.3$ and concentrated below $e \sim 0.5$ [40]. In Supplementary Fig. 7, we show the orbits traced by the Nyx stars integrated back by 1 Gyr; the prograde and highly eccentric

motion of the Nyx stars is evident. Coupling this observation with the fact that Nyx lags behind the disk by $\sim 90 \,\mathrm{km/s}$ and has a significant radial velocity component makes a strong case that it is the result of a satellite merger.

Stellar "moving groups" can arise from resonances in stellar orbits that are perturbed by the Galactic bar [41, 42] or density waves caused by the spiral arms [43, 44]. However, simulations of bar and spiral arm perturbations typically result in coherent velocity structures that lag the Galactic disk by only $\sim 20-50 \,\mathrm{km/s}$ [23]. It is in principle conceivable that a stronger perturbation to the disk could have been indirectly induced by the passage of a satellite galaxy through the disk, without necessarily leaving many stars behind: the dynamical "kick" caused by such a passage can result in density waves moving in the same direction as the Sun at velocities comparable to what we find for Nyx [45, 46]. However, such perturbations generically result in a specific shape ("arches") in the cylindrical $v_R - v_{\phi}$ plane. This effect has been observed in Gaia DR2 [47], and does not resemble the kinematics of Nyx. Indeed, as will be discussed later, there are hints for additional members of the Nyx stream that may fall along constant eccentricity surfaces [48], as expected of a satellite merger, rather than constant energy surfaces, as expected for a disk perturbation [46].

Taking this evidence together, we argue that Nyx is a remnant of a dwarf galaxy. Its characteristics are largely consistent with previous studies of accreted stellar disks [6, 8, 9, 12]. Namely, it is corotating with a lag speed that falls in the range motivated by simulations. Additionally, its mean metallicity of $[Fe/H] \sim -0.55$ is consistent with a galaxy of stellar mass in the range $[4 \times 10^9, 8 \times 10^9] M_{\odot}$, as estimated using the massmetallicity relation of [49]. Note that we account for both the theory and RAVE-ON measurement uncertainties in this estimate. The range quoted is bracketed by the 16 and 84 percentiles. The lower end of this range is compatible with the mass scale of the satellites studied in [6, 8, 9, 12] that led to viable accreted stellar and dark disks. In general, disk dragging of satellites is most efficient for such massive systems. However, we do caution that this is a simple estimate, and does not account for the potential metallicity gradients that would be expected as various layers of stars are tidally stripped from the satellite progenitor. Dedicated simulations of different merging scenarios will establish the feasibility of Nyx, either as an accreted satellite or a thick disk perturbation.

To demonstrate that such metal-rich prograde streams can exist in galaxies like our own — and that our analysis procedure correctly identifies them if they do — we repeat our study on the mock catalog of the FIRE simulation m12f, focusing on the region within 2.3 kpc of LSR1 [16]. The general properties and merger history of the m12f galaxy are described in [20, 50]. Proceeding in a

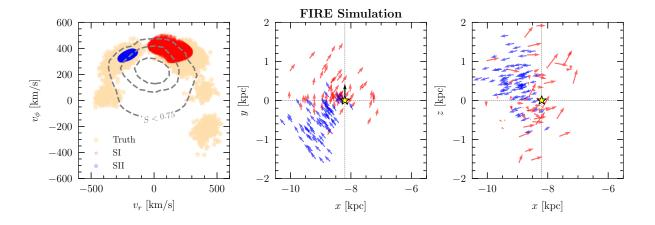


FIG. 4: Example prograde stellar stream in a simulated Milky Way galaxy. This figure is similar to Fig. 1, but for a simulated Milky Way-mass galaxy from FIRE and focusing on stars within $r_{\odot} < 2.3$ kpc of the sun. In this case, the neural network training proceeds as before, except using the m12f galaxy as opposed to the actual Milky Way data. (Left) Velocities of stars with S > 0.95 that belong to the m12f merger which leaves the most significant amount of stellar debris at the LSR (orange points). The red and blue points show the two subsets of stars that are identified by the Extreme Deconvolution clustering algorithm — we refer to these as streams SI and SII, respectively. See the main text for a discussion justifying why only a part of the stream is selected using this procedure. (Middle/Right) Velocity distributions in the x - y and x - z planes for the stars that are associated with SI and SII. These streams are concentrated in the Galactic plane and are prograde, similar to Nyx.

parallel manner to our *Gaia* study, we train the network on the m12i galaxy, then apply transfer learning on m12f stars. It is important to note that m12i and m12f are completely different (but both Milky Way-mass) galaxies from different regions in a cosmological volume. Their merger histories, in particular, are quite distinctive: the evolution of m12f is more active up to redshift ~ 1 , while m12i is more quiescent at late redshifts [19].

To identify individual populations in velocity space, we run the Extreme Deconvolution mixture analysis on the subset of m12f stars with network scores S > 0.95 using four Gaussian distributions. Note that this is different from the method used to identify Nyx (see Paper I). It is computationally faster, but does not yield uncertainties on the best-fit parameters, which we do not need for this case. Two Gaussians (shown in blue and red on the left panel of Fig. 4) are matched with the largest stream of m12f, which was labeled as Merger I in [20]. We refer to these as SI and SII, respectively. The progenitor is a massive satellite that merged at redshift ~ 0.12 -0.39, with a peak dark matter halo mass of $1.5 \times 10^{11} M_{\odot}$, and a total stellar mass right before merger of $1.8 \times 10^9 M_{\odot}$. Its tidal debris has an average stellar metallicity of $[Fe/H] \sim$ -0.88 [20], alpha abundance $\left[\alpha/\text{Fe}\right] = 0.26$, and stellar age of 9.6 Gyr.

The right two panels of Fig. 4 show the spatial distribution of the velocities for SI and SII as red and blue arrows, respectively. Similarly to Nyx, both streams corotate with the disk and are concentrated within a few kpc of the midplane. Both SI and SII are highly radial, but move in opposite directions towards/away from the galac-

tic center. This suggests that they correspond to two passages of the stream near the solar position in m12f. The total velocity of SI (SII) is 440 (419) km/s with a dispersion of 29 (11) km/s. Future studies of the simulations will unveil the different possible stream velocities and dispersions expected from such mergers, which will enable us to better understand the origin of Nyx.

We can also check if there are other stars in the S > 0.95 sample that originated from the same progenitor as SI and SII, but that are not identified by the mixture analysis. These stars are shown in pale orange in the left panel of Fig. 4. Notably, SI and SII comprise only a fraction of the stream in the S > 0.95 sample, likely because the mixture analysis separates the individual populations assuming Gaussian velocity distributions, and the stream distribution is inherently non-Gaussian. SI and SII comprise an even smaller fraction of the *total* stream, because demanding a score cut of S > 0.95 significantly reduces the number of stream stars in the sample; only 19% of the m12f stream stars pass this cut. This fraction increases to 41% when reducing the cut on the network score to S > 0.85, though at the expense of introducing more disk contamination to the sample. Looking at the purity of the system (defined as the fraction of stars passing the score cut that are truly accreted), we find that it is 53% for S > 0.95 but drops to 43% for S > 0.85.

The example from the m12f simulated galaxy serves as a proof-of-principle that not only a prograde stream can comprise a non-trivial fraction of the accreted stars near the Solar neighborhood, but also that accreted stars from the disk can be identified using this method. This test case also suggests that additional remnants of the Nyx stream may exist that are not captured in the S > 0.95sample, or by the mixture model analysis. To test the first hypothesis, we repeat our study using the S > 0.85sample of accreted stars (see Paper I for details). We find a population of stars with properties consistent with Nvx, as well as an additional stream (referred to as Nyx-2) with similar prograde motion and chemical abundances, but opposite radial velocity. This suggests that Nyx-2 is related to Nyx and might actually be debris from a separate passage of the same satellite, similar to the m12f example above (see Supplementary Fig. 2). Dedicated simulations will be important in unveiling the origin of Nyx, to identify the mass and infall time of the progenitor if it is a merging object, and its subsequent effect on the disk.

Follow-up spectroscopic studies will play a crucial role in establishing the origin of the Nyx stream by providing a larger set of chemical abundances. This will help either confirm the kinematic arguments above that suggest that Nyx is the remnant of a dwarf galaxy, or that it is a perturbation of the Milky Way disk. Additionally, if Nyx-2 and Nyx have similar elemental abundances, it would substantiate their relation to each other. Our study of a simulated Milky Way-like galaxy demonstrates that infalling dwarf galaxies can leave signatures very similar to what we observe for Nyx. If Nyx is indeed the result of such a merger, then it would provide evidence for accreted prograde stars, and potentially, an accompanying dark matter component [20] in a stream or disk. The presence of such a dark matter component would substantially alter our current understanding of the local dark matter phase-space distribution, and have important ramifications for terrestrial searches for the dark matter particle.

Data Availability

The accreted star catalog used for this analysis is available at https://doi.org/10.5281/zenodo.3579379. The simulation m12f is available at https://fire. northwestern.edu/ananke/. The IDs of Nyx stars are available as part of the Supplemental Material of this work.

Code Availability

This analysis makes use of *emcee* and Extreme Deconvolution for the Gaussian Mixture model. The Python Markov chain Monte Carlo code emcee is freely available and documented at http://dfm.io/emcee/current/. Extreme Deconvolution is freely available at https://github.com/jobovy/extreme-deconvolution. Details

regarding the application of these two public codes are provided in [22].

Author Contribution

All authors discussed the results and commented on the manuscript. ML and TC conceived the project. LN built the data analysis pipeline. BO, TC, and MF conceptualized the machine learning algorithms. BO built the deep neural network and produced the accreted stellar catalog. Interpretation of the results and writing of the original manuscript were done by LN and ML. The FIRE-2 simulation code was built by PFH, and run by PFH, SGK, and AW. SGK and AW ran the halo finding algorithm on the simulation, and LN identified the mergers as a function of redshift. RS built the mock catalogs used in the training of the neural network.

Corresponding Author

Correspondence	to	Lina	Necib
(lnecib@caltech.edu).			

Acknowledgments

We thank A. Helmi, J. Johnson, E. Kirby, N. Laracy, J. Read, N. Shipp, and J. Wojno for helpful discussions. This work was performed in part at Aspen Center for Physics, which is supported by National Science Foundation grant PHY-1607611. This research was supported by the Munich Institute for Astro- and Particle Physics (MIAPP) of the DFG cluster of excellence "Origin and Structure of the Universe." This research was supported in part by the National Science Foundation under Grant No. NSF PHY-1748958.

LN is supported by the DOE under Award Number DESC0011632, and the Sherman Fairchild fellow-ML is supported by the DOE under contract ship. DESC0007968 and the Cottrell Scholar Program through the Research Corporation for Science Advancement. BO and TC are supported by the US Department of Energy under grant number DESC0011640. MF is supported by the Zuckerman STEM Leadership Program and in part by the DOE under grant number DE-SC0011640. SGK and PFH are supported by an Alfred P. Sloan Research Fellowship, NSF Collaborative Research Grant #1715847 and CAREER grant #1455342, and NASA grants NNX15AT06G, JPL 1589742, 17-ATP17-0214. AW is supported by NASA, through ATP grant 80NSSC18K1097 and HST grants GO-14734 and AR-15057 from STScI, and a Hellman Fellowship from UC Davis. This work utilized the University of Oregon Talapas high performance computing cluster. Numerical simulations were run on the Caltech compute cluster "Wheeler," allocations from XSEDE TG-AST130039 and PRAC NSF.1713353 supported by the NSF, and NASA HEC SMD-16-7592.

RES thanks Nick Carriero, Ian Fisk, and Dylan Simon of the Scientific Computing Core at the Flatiron Institute for their support of the infrastructure housing the synthetic surveys and simulations used for this work.

This work has made use of data from the European Space Agency (ESA) mission Gaia (http://www.cosmos.esa.int/gaia), processed by the Gaia Data Processing and Analysis Consortium (DPAC, http://www.cosmos.esa.int/web/gaia/dpac/consortium). Funding for the DPAC has been provided by national institutions, in particular the institutions participating in the Gaia Multilateral Agreement.

Funding for RAVE has been provided by: the Australian Astronomical Observatory; the Leibniz-Institut fuer Astrophysik Potsdam (AIP); the Australian National University; the Australian Research Council; the French National Research Agency; the German Research Foundation (SPP 1177 and SFB 881); the European Research Council (ERC-StG 240271 Galactica); the Istituto Nazionale di Astrofisica at Padova; The Johns Hopkins University; the National Science Foundation of the USA (AST-0908326); the W. M. Keck foundation; the Macquarie University; the Netherlands Research School for Astronomy; the Natural Sciences and Engineering Research Council of Canada; the Slovenian Research Agency; the Swiss National Science Foundation; the Science & Technology Facilities Council of the UK; Opticon; Strasbourg Observatory; and the Universities of Groningen, Heidelberg and Sydney. The RAVE web site is at https://www.rave-survey.org.

METHODS

A detailed presentation of the analysis methods is provided in two companion papers. For a discussion of the machine learning methods, including critical validation tests, see [14]. For a discussion of the clustering methods and further interpretation of the results when applied to the accreted star catalog, see [22].

* Electronic address: lnecib@caltech.edu

- White, S. D. M. & Rees, M. J. Core condensation in heavy halos: a two-stage theory for galaxy formation and clustering. *Mon. Not. R. Astron. Soc.* 183, 341–358 (1978).
- [2] Johnston, K. V., Hernquist, L. & Bolte, M. Fossil signatures of ancient accretion events in the halo. Astrophys. J. 465, 278 (1996).
- [3] Grillmair, C. J. & Carlin, J. L. Stellar Streams and Clouds in the Galactic Halo. In Newberg, H. J. & Carlin, J. L. (eds.) *Tidal Streams in the Local Group and Beyond*, vol. 420 of Astrophysics and Space Science Library, 87 (2016).

- [4] Quinn, P. J. & Goodman, J. Sinking Satellites of Spiral Systems. Astrophys. J. 309, 472 (1986).
- [5] Walker, I. R., Mihos, J. C. & Hernquist, L. Quantifying the Fragility of Galactic Disks in Minor Mergers. *Astro*phys. J. 460, 121 (1996).
- [6] Read, J. I., Lake, G., Agertz, O. & Debattista, V. P. Thin, thick and dark discs in ΛCDM. Mon. Not. R. Astron. Soc. 389, 1041–1057 (2008).
- [7] Hopkins, P. F., Cox, T. J., Younger, J. D. & Hernquist,
 L. How do Disks Survive Mergers? Astrophys. J. 691, 1168–1201 (2009).
- [8] Read, J. I., Mayer, L., Brooks, A. M., Governato, F. & Lake, G. A dark matter disc in three cosmological simulations of Milky Way mass galaxies. *Mon. Not. R. Astron. Soc.* **397**, 44–51 (2009).
- [9] Purcell, C. W., Bullock, J. S. & Kaplinghat, M. The Dark Disk of the Milky Way. Astrophys. J. 703, 2275–2284 (2009).
- [10] Ling, F. S., Nezri, E., Athanassoula, E. & Teyssier, R. Dark matter direct detection signals inferred from a cosmological N-body simulation with baryons. *Jour*nal of Cosmology and Astroparticle Physics **2010**, 012 (2010).
- [11] Pillepich, A., Kuhlen, M., Guedes, J. & Madau, P. The Distribution of Dark Matter in the Milky Way's Disk. *Astrophys. J.* **784**, 161 (2014).
- [12] Gómez, F. A. et al. Lessons from the Auriga discs: the hunt for the Milky Way's ex situ disc is not yet over. Mon. Not. R. Astron. Soc. 472, 3722–3733 (2017).
- [13] Ruchti, G. R. et al. The Gaia-ESO Survey: a quiescent Milky Way with no significant dark/stellar accreted disc. Mon. Not. Roy. Astron. Soc. 450, 2874–2887 (2015).
- [14] Ostdiek, B. et al. Cataloging accreted stars within gaia dr2 using deep learning. Astronomy & Astrophysics 636, A75 (2020).
- [15] Gaia Collaboration *et al.* Gaia Data Release 2. Summary of the contents and survey properties. *Astron. Astrophys.* 616, A1 (2018).
- [16] Sanderson, R. E. et al. Synthetic Gaia Surveys from the FIRE Cosmological Simulations of Milky Way-mass Galaxies. Astrophys. J. Supp. 246, 6 (2020).
- [17] Wetzel, A. R. et al. Reconciling dwarf galaxies with ACDM cosmology: Simulating a realistic population of satellites around a Milky Way-mass galaxy. Astrophys. J. 827, L23 (2016).
- [18] Hopkins, P. F., Narayanan, D. & Murray, N. The Meaning and Consequences of Star Formation Criteria in Galaxy Models with Resolved Stellar Feedback. *Mon. Not. Roy. Astron. Soc.* 4, 432 (2013).
- [19] Hopkins, P. F. et al. FIRE-2 simulations: physics versus numerics in galaxy formation. Mon. Not. R. Astron. Soc. 480, 800–863 (2018).
- [20] Necib, L. et al. Under the FIRElight: Stellar Tracers of the Local Dark Matter Velocity Distribution in the Milky Way. Astrophys. J. 883, 27 (2019).
- [21] Kunder, A. *et al.* The Radial Velocity Experiment (RAVE): Fifth Data Release. *Astron. J.* **153**, 75 (2017).
- [22] Ostdiek, B. et al. Cataloging accreted stars within Gaia DR2 using deep learning. Astron. Astrophys. 636, A75 (2020). 1907.06652.
- [23] Antoja, T., Figueras, F., Torra, J., Valenzuela, O. & Pichardo, B. The Origin of Stellar Moving Groups. *Lecture Notes and Essays in Astrophysics* 4, 13–31 (2010).
- [24] Newberg, H. J. & Carlin, J. L. (eds.). Tidal Streams in

the Local Group and Beyond, vol. 420 of Astrophysics and Space Science Library (2016).

- [25] Mateu, C., Read, J. I. & Kawata, D. Fourteen candidate RR Lyrae star streams in the inner Galaxy. *Mon. Not. R. Astron. Soc.* 474, 4112–4129 (2018).
- [26] Myeong, G. C., Evans, N. W., Belokurov, V., Amorisco, N. C. & Koposov, S. E. Halo substructure in the SDSS-Gaia catalogue: streams and clumps. *Mon. Not. R. Astron. Soc.* 475, 1537–1548 (2018).
- [27] Koppelman, H., Helmi, A. & Veljanoski, J. One Large Blob and Many Streams Frosting the nearby Stellar Halo in Gaia DR2. Astrophys. J. 860, L11 (2018).
- [28] Venn, K. A. *et al.* Stellar Chemical Signatures and Hierarchical Galaxy Formation. *Astron. J.* **128**, 1177–1195 (2004).
- [29] Dotter, A. MESA Isochrones and Stellar Tracks (MIST)
 0: Methods for the Construction of Stellar Isochrones. Astrophys. J. Supp. 222, 8 (2016).
- [30] Choi, J. et al. Mesa Isochrones and Stellar Tracks (MIST). I. Solar-scaled Models. Astrophys. J. 823, 102 (2016).
- [31] Andrae, R. et al. Gaia Data Release 2. First stellar parameters from Apsis. Astron. Astrophys. 616, A8 (2018).
- [32] Babusiaux, C. et al. Gaia Data Release 2. Observational Hertzsprung-Russell diagrams. Astron. Astrophys. 616, A10 (2018).
- [33] Necib, L., Lisanti, M. & Belokurov, V. Inferred Evidence for Dark Matter Kinematic Substructure with SDSS-Gaia. Astrophys. J. 874, 3 (2019).
- [34] Casey, A. R. et al. The RAVE-on Catalog of Stellar Atmospheric Parameters and Chemical Abundances for Chemo-dynamic Studies in the Gaia Era. Astrophys. J. 840, 59 (2017).
- [35] Tolstoy, E., Hill, V. & Tosi, M. Star-Formation Histories, Abundances, and Kinematics of Dwarf Galaxies in the Local Group. Annu. Rev. Astron. Astrophys. 47, 371– 425 (2009).
- [36] Ruchti, G. R., Read, J. I., Feltzing, S., Pipino, A. & Bensby, T. The hunt for the Milky Way's accreted disc. *Mon. Not. R. Astron. Soc.* 444, 515–526 (2014).
- [37] Martig, M., Minchev, I., Ness, M., Fouesneau, M. & Rix, H.-W. A radial age gradient in the geometrically thick disk of the milky way. *The Astrophysical Journal* 831, 139 (2016).
- [38] Price-Whelan, A. M. Gala: A python package for galactic dynamics. *The Journal of Open Source Software* 2 (2017).
- [39] Bovy, J. galpy: A python Library for Galactic Dynamics.

Astrophys. J. Supp. 216, 29 (2015).

- [40] Li, C. & Zhao, G. The Evolution of the Galactic Thick Disk with the LAMOST Survey. Astrophys. J. 850, 25 (2017).
- [41] Dehnen, W. The effect of the outer lindblad resonance of the galactic bar on the local stellar velocity distribution. *The Astronomical Journal* **119**, 800–812 (2000).
- [42] Fux, R. Order and chaos in the local disc stellar kinematics induced by the galactic bar. Astron. Astrophys. 373, 511–535 (2001).
- [43] De Simone, R., Wu, X. & Tremaine, S. The stellar velocity distribution in the solar neighbourhood. *Mon. Not. R. Astron. Soc.* **350**, 627–643 (2004).
- [44] Quillen, A. C. & Minchev, I. The Effect of spiral structure on the stellar velocity distribution in the solar neighborhood. Astron. J. 130, 576–585 (2005).
- [45] Minchev, I. et al. Is the Milky Way ringing? The hunt for high-velocity streams. Mon. Not. R. Astron. Soc. 396, L56–L60 (2009).
- [46] Quillen, A. C., Minchev, I., Bland-Hawthorn, J. & Haywood, M. Radial mixing in the outer Milky Way disc caused by an orbiting satellite. *Mon. Not. R. Astron. Soc.* 397, 1599–1606 (2009).
- [47] Katz, D. et al. Gaia Data Release 2. Mapping the Milky Way disc kinematics. Astron. Astrophys. 616, A11 (2018).
- [48] Helmi, A. et al. Pieces of the puzzle: Ancient substructure in the Galactic Disk. Mon. Not. Roy. Astron. Soc. 365, 1309–1323 (2006).
- [49] Kirby, E. N. *et al.* The Universal Stellar Mass-Stellar Metallicity Relation for Dwarf Galaxies. *Astrophys. J.* 779, 102 (2013).
- [50] Sanderson, R. E. et al. Reconciling Observed and Simulated Stellar Halo Masses. Astrophys. J. 869, 12 (2018).
- [51] Foreman-Mackey, D., Hogg, D. W., Lang, D. & Goodman, J. emcee: The MCMC Hammer. *Publications of* the Astron. Soc. Pacific **125**, 306 (2013).
- [52] Bovy Jo, Hogg, D. W. & Roweis, S. T. Extreme deconvolution: Inferring complete distribution functions from noisy, heterogeneous and incomplete observations. *Annals of Applied Statistics* 5, 1657–1677 (2011).
- [53] Sanders, J. L. & Das, P. Isochrone ages for 3 million stars with the second Gaia data release. Mon. Not. R. Astron. Soc. 481, 4093–4110 (2018).
- [54] Buder, S. *et al.* The GALAH Survey: second data release. *Mon. Not. R. Astron. Soc.* **478**, 4513–4552 (2018).

Supplemental Material

9

This analysis makes use of *emcee* [51] and Extreme Deconvolution [52] for the Gaussian Mixture model.

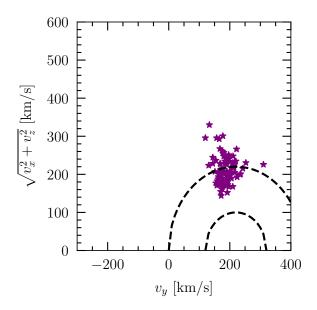


FIG. S1: Toomre diagram for Nyx stars. For reference, the black dashed lines correspond to velocity contours of 100 and 220 km/s in the local frame.

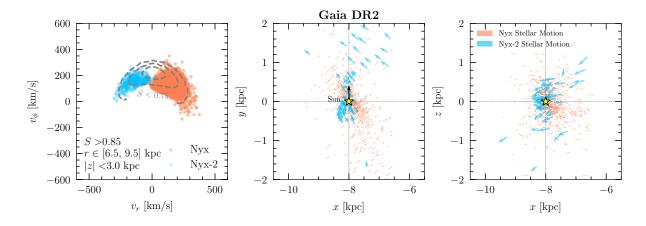


FIG. S2: Dynamics of the Nyx and Nyx-2 stars. This figure is similar to Fig. 1, but for stars satisfying a network score cut of S > 0.85. In this case, we identify an additional group of stars, labeled Nyx-2, that may be related to the Nyx stream. Details of the clustering algorithm used to find Nyx and Nyx-2 are provided in Paper I. (Left) Plot of the velocities of Nyx and Nyx-2 stars, in the Galactocentric spherical $v_r - v_{\phi}$ plane. (Middle/Right) Velocity of Nyx and Nyx-2 stars in the x - y and x - z planes, where x - y is the disk plane, and z is perpendicular to the disk. Like Nyx, Nyx-2 is prograde and radial. Its stars move away from the Galactic Center, rather than towards, suggesting that it may be debris from a separate passage of the same satellite galaxy.

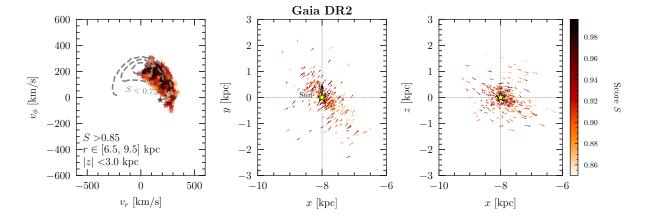


FIG. S3: Network score dependence of the Nyx stars. This figure is similar to Fig. 1, but for the Nyx stars in the S > 0.85 sample. Stars are colored by their neural network score.

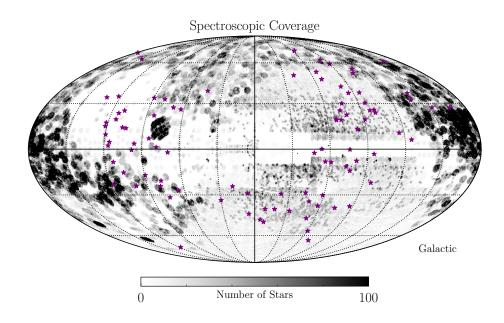


FIG. S4: Skymap of the Nyx stars. This figure compares Nyx (purple stars) to the footprint of current spectroscopic surveys (gray) using data from [53]. The colorbar indicates the number of stars, which we saturate at 100 for clarity. Nyx has the greatest overlap with the RAVE-ON catalog [34].

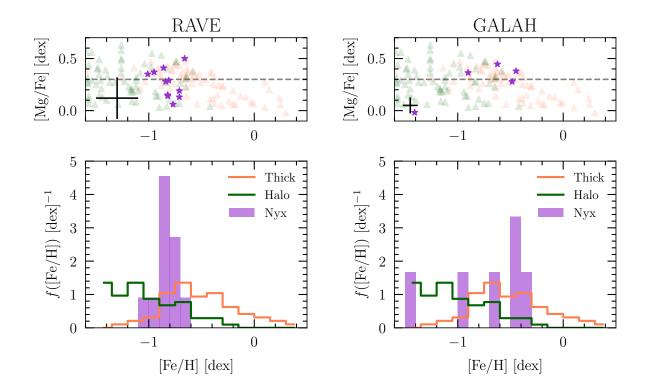


FIG. S5: Chemical abundance of the Nyx stars. This figure is similar to Fig. 2, but with abundances from RAVE [21] (left) and GALAH [54] (right), rather than RAVE-ON. The error bars are the 1-sigma uncertainties of the surveys.

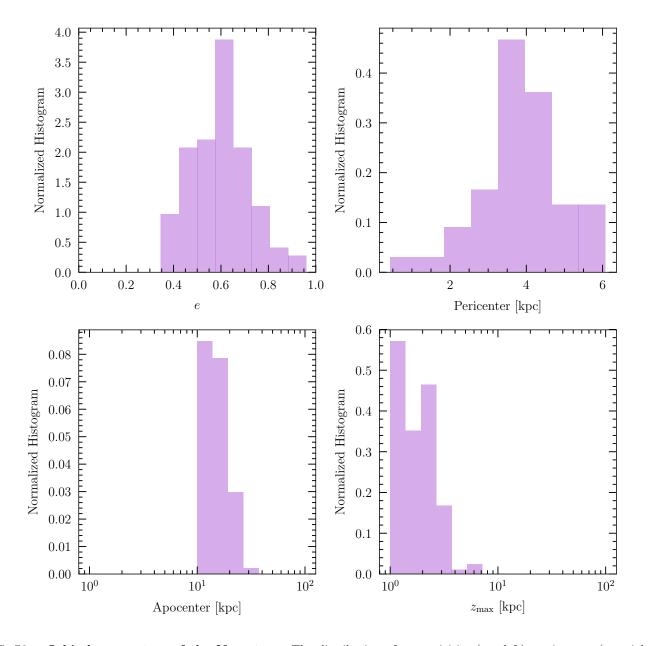


FIG. S6: **Orbital parameters of the Nyx stars.** The distribution of eccentricities (top left), pericenters (top right), apocenters (bottom left), and maximum vertical distance, z_{max} , from the Galactic plane (bottom right) for the Nyx stars. These parameters were obtained running the orbits of Nyx stars backwards in time over a period of 1 Gyr using the gala package [38] and the Milky Way potential of [39].

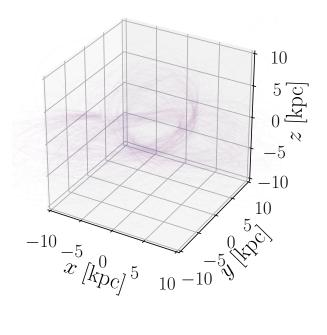


FIG. S7: The orbits of the Nyx stars. These are obtained by integrating back by 1 Gyr using the gala package [38] and assuming the Milky Way potential of [39].