Final Release of the OGLE Collection of Cepheids and RR Lyrae Stars in the Magellanic System. The Outer Regions*

I. Soszyński¹, A. Udalski¹, M. K. Szymański¹, P. Pietrukowicz¹,
J. Skowron¹, D. Skowron¹, R. Poleski², S. Kozłowski¹,
P. Mróz¹, K. Ulaczyk³, K. Rybicki¹, P. Iwanek¹ and M. Wrona¹

¹ Warsaw University Observatory, Al. Ujazdowskie 4, 00-478 Warszawa, Poland e-mail: soszynsk@astrouw.edu.pl

² Department of Astronomy, Ohio State University, 140 W. 18th Ave., Columbus, OH 43210, USA

³ Department of Physics, University of Warwick, Gibbet Hill Road, Coventry, CV4 7AL, UK

Received June 21, 2019

ABSTRACT

We present the final release of the OGLE collection of classical pulsators (Cepheids and RR Lyr stars) in the Large and Small Magellanic Clouds. The sky coverage has been increased from 670 to 765 square degrees compared to the previous edition of the collection. We also add some Cepheids and RR Lyr stars found by the Gaia team and reclassify three Cepheids. Ultimately, our collection consists of 9650 classical Cepheids, 343 type II Cepheids, 278 anomalous Cepheids, and 47828 RR Lyr stars inside and toward the Magellanic System.

Key words: *Stars: variables: Cepheids – Stars: variables: RR Lyrae – Stars: oscillations (including pulsations) – Magellanic Clouds – Catalogs*

1. Introduction

Cepheids and RR Lyr stars (collectively referred to as classical pulsators) play a key role in determining the cosmic distance scale, tracing young (classical Cepheids) and old (RR Lyr stars) stellar populations, and testing stellar models. The Optical Gravitational Lensing Experiment (OGLE) has discovered an unprecedentedly large sample of classical pulsators in the Magellanic System. The OGLE-II catalogs of Cepheids in the Magellanic Clouds were published 20 years ago (*e.g.*, Udalski *et al.* 1999ab). At that time, the OGLE fields covered only central regions of both galaxies, less than 7 square degrees in total. The survey footprint was

^{*}Based on observations obtained with the 1.3-m Warsaw telescope at the Las Campanas Observatory of the Carnegie Institution for Science.

increased to 54 square degrees in the OGLE-III catalogs of Cepheids and RR Lyr stars in the Large Magellanic Cloud (LMC) and Small Magellanic Cloud (SMC, *e.g.*, Soszyński *et al.* 2008, 2009, 2010). The most recent edition of the OGLE Collection of Variable Stars (OCVS, *e.g.*, Soszyński *et al.* 2017, 2018) contains over 10 000 classical, type II, and anomalous Cepheids and over 46 000 RR Lyr variables in the area of 670 square degrees covering both Magellanic Clouds and the Magellanic Bridge.

These nearly complete samples of classical pulsators in the Magellanic System have been subject to extensive theoretical and empirical investigations. The Cepheid period-luminosity (PL) and period-Wesenheit index (PW) relations, their linearity and metallicity sensitivity in various passbands have been studied by García-Varela et al. (2016), Groenewegen and Jurkovic (2017b), Wielgórski et al. (2017), and Gieren et al. (2018), mentioning only the most recent publications. The PL and PW relations for classical pulsators have been used to measure distances to the Magellanic Clouds (e.g., Das et al. 2018, Gieren et al. 2018) and to explore the three-dimensional structure of these galaxies (e.g., Inno et al. 2016, Jacyszyn-Dobrzeniecka et al. 2016, 2017, 2019, Ripepi et al. 2017, Deb et al. 2018, Muraveva et al. 2018, Prudil et al. 2018). The OGLE light curves have been examined in detail to reveal physical properties of Cepheids and RR Lyr stars (e.g., Skowron et al. 2016, Smolec and Śniegowska 2016, Bhardwaj et al. 2017, Marconi et al. 2017, Smolec 2017, Das et al. 2018, Süveges and Anderson 2018ab). The evolutionary status of type II and anomalous Cepheids in the Magellanic Clouds was discussed by Gautschy and Saio (2017), Groenewegen and Jurkovic (2017a), and Iwanek et al. (2018). Among 75 million stars observed by OGLE in the Magellanic System, we discovered new subtypes of classical pulsators: peculiar W Vir stars (Soszyński et al. 2008), anomalous double-mode RR Lyr stars (Soszyński et al. 2016b), first-overtone type II Cepheids (Soszyński et al. 2019), and a number of Cepheids in eclipsing binary systems (Udalski et al. 2015b, Pilecki et al. 2018 and references therein).

In this paper, we extend the OGLE sky coverage of the Magellanic System to about 765 square degrees by including fields in the outskirts of the LMC and regions to the south of the Magellanic Bridge. We find about ten new Cepheids and over 1100 RR Lyr stars in this extended area. We also reclassify a few previously published Cepheids and we add 232 classical pulsators (mostly RR Lyr variables) included in the Gaia DR2 catalog (Clementini *et al.* 2019) and located in the previously analyzed region.

This paper is structured as follows. In Section 2, we discuss the OGLE observations and data reduction. Section 3 describes methods used to select and classify classical pulsators. In Section 4, we present our collection itself and its cross-correlation with the International Variable Star Index and Gaia DR2 Catalog of Cepheids and RR Lyr stars. We discuss and summarize our results in Sections 5 and 6.

2. Observations and Data Reduction

Our study uses the *I*- and *V*-band photometric time-series data collected during the OGLE-IV project (Udalski *et al.* 2015a). Observations were conducted using the 1.3-m Warsaw telescope at Las Campanas Observatory (operated by the Carnegie Institution for Science) in Chile. The telescope is equipped with a mosaic camera composed of 32 CCDs, each with 2048 by 4096 pixels, providing a field of view of 1.4 square degrees on the sky.

The area in the outskirts of the LMC (56 fields located from 6 to 13 degrees from the LMC center) and regions in the southern ends of the Magellanic System (27 fields with declination $-83^{\circ} \le \delta \le -80^{\circ}$), hereafter outer fields, were observed between August 2017 and April 2019. From about 100 to 150 epochs per star in the Cousins *I*-band and from 10 to 25 observations in the Johnson *V*-band have been secured during that period. The total OGLE sky coverage of the Magellanic System has increased to 765 square degrees. Detailed description of the instrumentation, photometric reductions and astrometric calibrations of the OGLE data is provided in Udalski *et al.* (2015a).

3. Identification and Classification of Classical Pulsators

Compared to the previous editions of the OGLE collection of Cepheids and RR Lyr stars in the Magellanic Clouds (*e.g.*, Soszyński *et al.* 2017, 2018), we made some improvements to the procedure of the variable stars selection. As before, we performed a period search for all sources observed in the *I*-band in the extended OGLE fields. We used the FNPEAKS code[†] by Z. Kołaczkowski.

In the first stage of our variability selection and classification process, we visually inspected light curves with the strongest periodic signal. Through this process non-variable and artificial objects were filtered out from our sample. Objects that passed our criteria were tagged as pulsators, eclipsing binaries and other variable stars.

In the second stage, we applied a template fitting method to all other light curves. The algorithm was the same as we adopted to select over 450 000 eclipsing and ellipsoidal binary systems in the Galactic bulge (Soszyński *et al.* 2016c), but in this case we used template light curves of classical pulsators. These templates were obtained from 118 *I*-band light curves of bright, single-mode classical, type II, anomalous Cepheids, and RR Lyr stars observed by OGLE in the Galactic bulge and LMC. We selected the best sampled light curves representing a wide range of shapes. The Julian Dates of the individual observations were transformed to the pulsation phases and averaged in 1000 bins. The magnitudes were normalized in such a way that the maximum brightness of every template was zero and the amplitude was equal to 1. Examples of our template light curves are shown in Fig. 1.

[†]http://helas.astro.uni.wroc.pl/deliverables.php?lang=en&active=fnpeaks

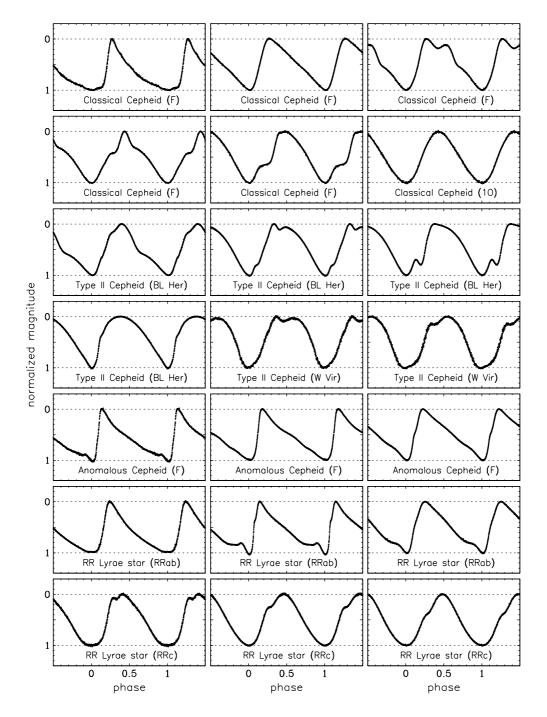


Fig. 1. Examples of template light curves of classical pulsators. The templates were obtained from the *I*-band light curves of bright, well-sampled variables detected in the Galactic bulge and LMC. Types and subtypes of individual classical pulsators are provided in panels.

The template fitting was carried out for all stars observed in the outer regions of the Magellanic System, but also for the photometry collected in previously analyzed OGLE-IV fields in the Magellanic Systems. We visually verified each star automatically classified through this method. This approach allowed us to improve the completeness of the OGLE collection of Cepheids and RR Lyr stars.

The vast majority of the identified classical pulsators turned out to be RR Lyr variables. Our classification primarily relies on the light curve morphology quantitatively described by the Fourier coefficients ϕ_{21} and ϕ_{31} plotted against the logarithm of the period. The secondary classification criterion was based on the position of a star on the PL and PW diagrams, and, in the case of double-mode pulsators, on the position in the period vs. period ratio (Petersen) diagram. As a result, we found 1157 RR Lyr stars, two classical Cepheids, six anomalous Cepheids, and three type II Cepheids in the outer fields of the Magellanic System. Additionally, the light curve template fitting and cross-identification with the Gaia DR2 catalog of classical pulsators (Clementini et al. 2019, see Section 4) increased the number of RR Lyr variables in the central regions of the Magellanic Clouds by 229, classical Cepheids by two, and anomalous Cepheids by one object. We also reclassified three variables located in the Magellanic Bridge from classical Cepheids into anomalous Cepheids (one of them located in the Milky Way halo). The old and new identifiers of these objects are listed in Table 1. The new and reclassified variables have already been used in the studies of the Magellanic Bridge by Jacyszyn-Dobrzeniecka et al. (2019).

Т	a	b	1	e	1	
-	~	~	-	•	-	

Variables reclassified from classical to anomalous Cepheids

Old identifier	New identifier		
OGLE-SMC-CEP-4954	OGLE-SMC-ACEP-122		
OGLE-SMC-CEP-4957	OGLE-LMC-ACEP-146		
OGLE-LMC-CEP-3376	OGLE-GAL-ACEP-028		

4. Collection of Cepheids and RR Lyr Stars in the Magellanic System

The complete OGLE collection of variable stars in the Magellanic System currently consists of 9650 classical Cepheids, 343 type II Cepheids, 278 anomalous Cepheids (including 10 Galactic variables in front of the Magellanic System), and 47 828 RR Lyr stars. The new variables, their basic parameters (coordinates, periods, mean brightness, amplitudes, Fourier coefficients), time-series *VI* photometry, and finding charts have been added to the FTP and WWW sites:

> ftp://ftp.astrouw.edu.pl/ogle/ogle4/OCVS/ http://ogle.astrouw.edu.pl

We tested the completeness of our collection of classical pulsators by crossmatching it with the International Variable Star Index (VSX, Watson *et al.* 2006) and with the Gaia Data Release 2 catalog of Cepheids and RR Lyr stars (Clementini *et al.* 2019). Currently, the VSX database contains the most complete compilation of variable stars discovered by various surveys. In the VSX database we successfully identified 112 variable stars out of 1403 the newly detected classical pulsators. Most of these stars were discovered by the Catalina Sky Survey (Drake *et al.* 2017) and by the ASAS-SN project (Jayasinghe *et al.* 2018). We also investigated the OGLE light curves of stars classified in VSX as Cepheids or RR Lyr stars which are absent in the OCVS and we found no new classical pulsators.

Gaia Data Release 2 catalog contains 9575 variables classified as Cepheids (of all types) and 140784 as RR Lyr stars distributed throughout the sky (Clementini *et al.* 2019). In the region of the Magellanic Clouds, we successfully extracted OGLE light curves for 7595 Gaia Cepheids and 34 046 Gaia RR Lyr stars, the vast majority of which (7512 Cepheids and 32 080 RR Lyr stars) have already been published in the OCVS, although some confusion between variability types exists between Gaia and OGLE catalogs. Further three Cepheids and 837 RR Lyr stars discovered by the Gaia team are located in the outer fields and are included in this upgrade of the OCVS.

We carefully analyzed the OGLE light curves of the remaining 80 Gaia candidates for Cepheids and 1129 candidates for RR Lyr stars which have not yet been detected in the OGLE data. This analysis has yielded three additional Cepheids (two classical and one anomalous Cepheid) and 229 RR Lyr stars in the central regions of the Magellanic Systems. Some of these variables have been independently noticed by our template-fitting method. Two of the three previously overlooked Cepheids have pulsation periods very close to 1 d, which prevented the correct determination of the period from the ground-based observations due to daily aliasing. The third missed Cepheid has a very poorly sampled OGLE light curve (only 12 points in the *I*-band), because it is located at the very edge of the OGLE field. The overlooked RR Lyr stars have been omitted in the previous editions of the OCVS because of sparse photometry, or noisy light curves, or true periods equal to 1/2 or 2/3 of a day. All the positively identified classical pulsators have been added to the OCVS, yet increasing the high completeness level of our sample: above 99% for Cepheids and about 96% for RR Lyr stars.

5. Discussion

5.1. Classical Cepheids

Classical Cepheids serve as precise standard candles and tracers of the young stellar population. Recently, the OGLE project published a virtually complete list of classical Cepheids in the Magellanic System (Soszyński *et al.* 2017) containing

9649 objects. In this investigation, we slightly modify this list by reclassifying three objects from classical to anomalous Cepheids and by adding four new detections, two found in the Gaia DR2 catalog and two in the outer fields.

We identified one fundamental-mode and one first-overtone classical Cepheid in the outer fields, both on the eastern outskirts of the LMC. Fig. 2 shows the sky distribution of classical Cepheids in the Magellanic System. The classification of the first-overtone pulsator is somewhat uncertain, because its light curve is affected by poor phase coverage due to the period of 0.499 d. In turn, the classification of the fundamental-mode Cepheid is reliable, taking into account their Fourier coefficient and positions on the PL diagram. The presence of the young stars so far away from the LMC center is intriguing, but not unusual. The OCVS contains more classical Cepheids located at far peripheries of both Magellanic Clouds, not only in the area of the Magellanic Bridge (Jacyszyn-Dobrzeniecka *et al.* 2019). The origin of these objects is unknown.

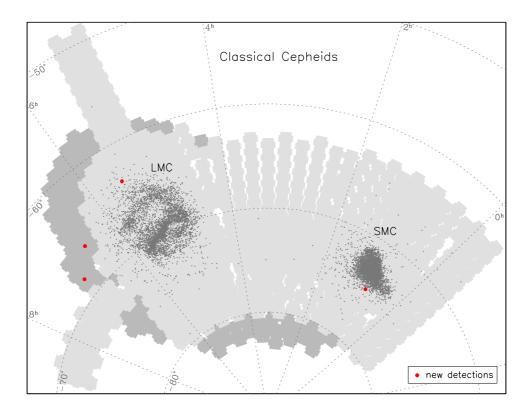


Fig. 2. Sky distribution of classical Cepheids in the Magellanic System. Gray dots mark objects included in the previous edition of the OCVS, while red dots indicate newly detected Cepheids. The gray area shows the sky coverage of the OGLE-IV fields (the outer fields are marked with a darker shade).

5.2. Type II Cepheid

The previous edition of the OCVS contained 340 type II Cepheids in the Magellanic System (Soszyński *et al.* 2018) categorized to four classes: BL Her, W Vir, peculiar W Vir, and RV Tau stars. Recently, the first two cases of type II Cepheids (BL Her stars) pulsating solely in the first-overtone mode have been discovered in the LMC and added to the OCVS (Soszyński *et al.* 2019). Here, we complement the OCVS with three newly detected type II Cepheids in the outer fields, but only two of them are members of the LMC.

OGLE-LMC-T2CEP-292 – a BL Her star located far southwest of the LMC center – is about 1.6 mag brighter than other LMC BL Her stars with the same periods. The classification of OGLE-LMC-T2CEP-292 as a BL Her variable is rather certain, because its light curve shows characteristic features of this class. It is unlikely that OGLE-LMC-T2CEP-292 is blended with another unresolved star, because the amplitude of the light curve ($A_I = 0.67$ mag) is not reduced, as it would be expected from a heavily blended star. The conclusion is that this BL Her star belongs to the Milky Way halo and it is located about 24 kpc from the Sun.

On the eastern side of the LMC, we detected two type II Cepheids which probably are associated with this galaxy. OGLE-LMC-T2CEP-293 was categorized as

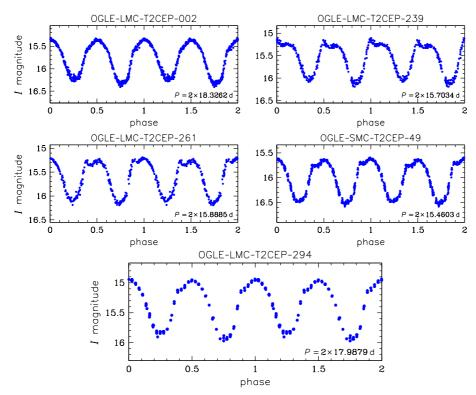


Fig. 3. *I*-band light curves of W Vir stars showing alternations of deeper and shallower minima (period doubling). *Bottom panel* shows the light curve of the newly detected OGLE-LMC-T2CEP-294.

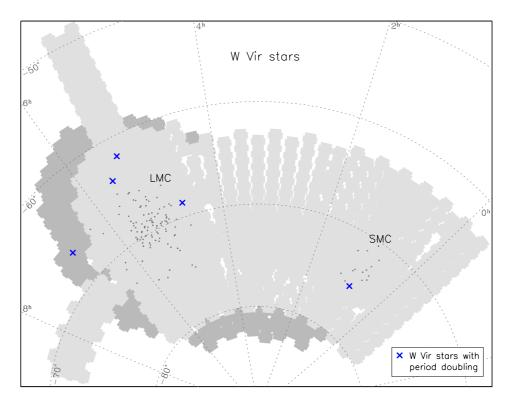


Fig. 4. Sky distribution of W Vir stars in the Magellanic System. Gray dots indicate "regular" variables (with no period doubling), while blue crosses mark W Vir stars showing alternations of deeper and shallower minima (the same stars as shown in Fig. 3). The gray area shows the sky coverage of the OGLE-IV fields (the outer fields are marked with a darker shade).

a peculiar W Vir star – a subclass of type II Cepheids isolated for the first time by Soszyński *et al.* (2008). Again, our classification was based on the light curve shape. OGLE-LMC-T2CEP-293 is brighter than "regular" W Vir stars in the LMC, but this is one of the characteristics of the peculiar W Vir stars.

The third new type II Cepheid in the OCVS – OGLE-LMC-T2CEP-294 – fits well to the PL relation of type II Cepheids, which proves that it is a member of the LMC. Since the pulsation period of OGLE-LMC-T2CEP-294 is shorter than 20 d (P = 17.99 d), we classify this object as a W Vir star, however it belongs to a small group of W Vir stars exhibiting alternations of deeper and shallower minima – a feature typical for RV Tau stars. There are several similar W Vir stars in the Magellanic System (Fig. 3), and most of them are located rather far from the LMC and SMC centers (Fig. 4), at the edge of the sky distribution of "regular" W Vir stars. It is worth noting that W Vir stars generally are more concentrated toward the centers of the LMC and SMC than other subclasses of type II Cepheids (Iwanek *et al.* 2018). The larger spatial dispersion of period-doubling W Vir variables may indicate that they belong to an older stellar population than the "regular" W Vir stars.

5.3. Anomalous Cepheid

OGLE detected the first *bona fide* anomalous Cepheids in the Magellanic Clouds (Soszyński *et al.* 2008). The latest edition of the OCVS (Soszyński *et al.* 2017) includes 261^{\ddagger} fundamental-mode and first-overtone pulsators of that type. Such a large sample of anomalous Cepheids allowed us to develop a method of distinguishing between different types of classical pulsators based on their light curve morphology and to detect the first certain anomalous Cepheids in the Milky Way halo. So far, seven Galactic anomalous Cepheids have been discovered in the foreground of the Magellanic Clouds (Soszyński *et al.* 2017) and further 45 in the Galactic bulge and disk (Udalski *et al.* 2018).

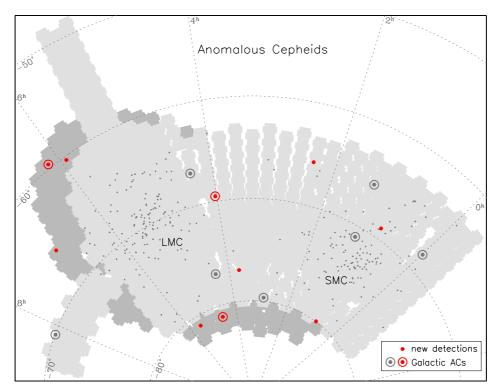


Fig. 5. Sky distribution of anomalous Cepheids in the Magellanic System. Gray symbols mark objects included in the previous edition of the OCVS, while red symbols indicate newly detected and reclassified Cepheids. Large circles show positions of Galactic anomalous Cepheids in the foreground of the Magellanic Clouds. The gray area shows the sky coverage of the OGLE-IV fields (the outer fields are marked with a darker shade).

Here, we supplement the OCVS with 10 new anomalous Cepheids (seven belonging to the Magellanic Clouds and three to the halo of our Galaxy), three of which are reclassified classical Cepheids. Six new anomalous Cepheids have been detected in the outer fields. The sky distribution of the previously known and new

[‡]One object was reclassified by Soszyński et al. (2019) as a first-overtone type II Cepheid.

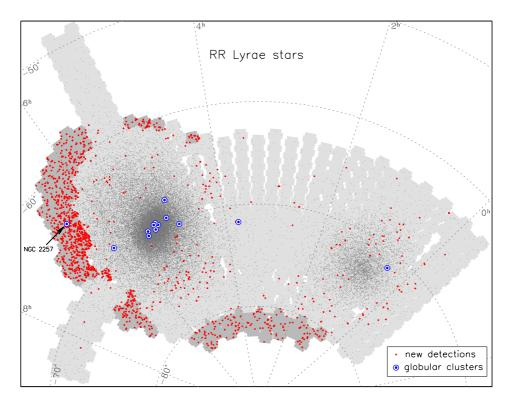


Fig. 6. Sky distribution of RR Lyr stars in the Magellanic System. Gray dots mark objects included in the previous edition of the OCVS, while red dots indicate newly detected variables. Blue circles show positions of globular clusters hosting RR Lyr stars. The gray area shows the sky coverage of the OGLE-IV fields (the outer fields are marked with a darker shade).

anomalous Cepheids toward the Magellanic System is shown in Fig. 5. A relatively large number of anomalous Cepheids at the far peripheries of the Magellanic Clouds proves that they form a vast halo around both galaxies, so they belong to a very old stellar population (Iwanek *et al.* 2018). This in turn indicates that anomalous Cepheids are remnants of close-binary interactions, probably products of the coalescence of binary components (*e.g.*, Gautschy and Saio 2017).

5.4. RR Lyrae Stars

RR Lyr stars – the tracers of the old stellar population – are the most numerous group of classical pulsators. So far, the OCVS (Soszyński *et al.* 2016a, 2017) contained in total 46 442 RR Lyr variables inside and in front of the Magellanic System (Fig. 6). With the current upgrade, we increase this number by 1386 objects (1157 in the outer fields), to 47 828. 191 of 1386 (14%) new RR Lyr stars are brighter than I = 18 mag which indicates that they belong to the Milky Way halo.

In the previous edition of the OCVS (Soszyński *et al.* 2016a) we listed 12 globular clusters containing RR Lyr stars. In the current investigation we extend this list by NGC 2257 – a globular cluster located on the eastern side of the LMC. The vari-

able star content of NGC 2257 has been studied for decades (*e.g.*, Alexander 1960, Nemec *et al.* 1985, 2009). According to the most recent inventory of variable stars by Nemec *et al.* (2009), NGC 2257 contains 46 RR Lyr stars, 23 of which pulsate in the fundamental mode (RRab stars), 20 pulsate in the first-overtone (RRc stars), and three have both modes excited (RRd stars). We independently detected 44 of these variables. An RRc star V15 was missed in our search, because it fell into a gap between CCD chips of the OGLE mosaic camera. Another RRc star, V50, was rejected because of a very small apparent amplitude ($A_I = 0.03$ mag) and red color (V - I = 1.09 mag). However, Nemec *et al.* (2009) analyzed the HST photometry of NGC 2257 and found that V50 is an RRc variable blended by a red giant star. Thus, we included this object in our collection.

6. Conclusions

In this paper, we provide a final release of the OGLE Collection of Cepheids and RR Lyr stars in the Magellanic System. Compared to the previous edition of the OCVS, the sky coverage has been increased from about 670 to 765 square degrees by adding 83 OGLE-IV fields in the outskirts of the Magellanic System. In this region we found 11 Cepheids of different types and 1157 RR Lyr stars. Additionally, we supplement the OCVS with classical pulsators identified by the Gaia project in the central regions of the Magellanic Clouds. The extended OGLE Collection of classical pulsators is an indispensable tool for the characterization of the outer halos of the Magellanic Clouds to trace the history of their interactions between each other and between Magellanic System and the Milky Way.

Acknowledgements. We thank Z. Kołaczkowski and A. Schwarzenberg-Czerny for providing software used in this study.

This work has been supported by the National Science Centre, Poland, grant MA-ESTRO no. 2016/22/A/ST9/00009. The OGLE project has received funding from the Polish National Science Centre grant MAESTRO no. 2014/14/A/ST9/00121.

REFERENCES

Alexander, J.B. 1960, MNRAS, 121, 97. 1960MNRAS.121...97A

- Bhardwaj, A., Kanbur, S.M., Marconi, M., Rejkuba, M., Singh, H.P., and Ngeow, C.-C. 2017, *MNRAS*, **466**, 2805.
- Clementini, G., et al. 2019, A&A, 622, A60.
- Das, S., Bhardwaj, A., Kanbur, S.M., Singh, H.P., and Marconi, M. 2018, MNRAS, 481, 2000.
- Deb, S., Ngeow, C.-C., Kanbur, S.M., Singh, H.P., Wysocki, D., and Kumar, S. 2018, *MNRAS*, **478**, 2526.
- Drake, A.J., et al. 2017, MNRAS, 469, 3688.
- García-Varela, A., Muñoz, J.R., Sabogal, B.E., Vargas Domínguez, S., and Martínez, J. 2016, *ApJ*, **824**, 74.
- Gautschy, A. and Saio, H. 2017, MNRAS, 468, 4419.

- 12
- Gieren, W., et al. 2018, A&A, 620, A99.
- Groenewegen, M.A.T. and Jurkovic, M.I. 2017a, A&A, 603, A70.
- Groenewegen, M.A.T. and Jurkovic, M.I. 2017b, A&A, 604, A29.
- Inno, L., et al. 2016, ApJ, 832, 176.
- Iwanek, P., et al. 2018, Acta Astron., 68, 213.
- Jacyszyn-Dobrzeniecka, A.M., et al. 2016, Acta Astron., 66, 149.
- Jacyszyn-Dobrzeniecka, A.M., et al. 2017, Acta Astron., 67, 1.
- Jacyszyn-Dobrzeniecka, A.M., et al. 2019, arXiv:1904.08220.
- Jayasinghe, T., et al. 2018, MNRAS, 477, 3145.
- Marconi, M., et al. 2017, MNRAS, 466, 3206.
- Muraveva, T., et al. 2018, MNRAS, 473, 3131.
- Nemec, J.M., Hesser, J.E., and Ugarte, P.P. 1985, ApJS, 57, 287.
- Nemec, J.M., Walker, A., Jeon, Y.-B. 2009, AJ, 138, 1310.
- Pilecki, B., et al. 2018, ApJ, 862, 43.
- Prudil, Z., Grebel, E.K., Dékány, I., and Smolec, R. 2018, MNRAS, 480, 669.
- Ripepi, V., et al. 2017, MNRAS, 472, 808.
- Skowron, D.M., et al. 2016, Acta Astron., 66, 269.
- Smolec, R. and Śniegowska, M. 2016, *MNRAS*, **458**, 3561.
- Smolec, R. 2017, MNRAS, 468, 4299.
- Soszyński, I., et al. 2008, Acta Astron., 58, 293.
- Soszyński, I., et al. 2009, Acta Astron., 59, 1.
- Soszyński, I., et al. 2010, Acta Astron., 60, 17.
- Soszyński, I., et al. 2016a, Acta Astron., 66, 131.
- Soszyński, I., et al. 2016b, MNRAS, 463, 1332.
- Soszyński, I., et al. 2016c, Acta Astron., 66, 405.
- Soszyński, I., et al. 2017, Acta Astron., 67, 297.
- Soszyński, I., et al. 2018, Acta Astron., 68, 89.
- Soszyński, I., Smolec, R., Udalski, A., and Pietrukowicz, P. 2019, ApJ, 873, 43.
- Süveges, M., and Anderson, R.I. 2018a, A&A, 610, A86.
- Süveges, M., and Anderson, R.I. 2018b, MNRAS, 478, 1425.
- Udalski, A., Soszyński, I., Szymański, M., Kubiak, M., Pietrzyński, G., Woźniak, P., and Żebruń, K. 1999a, *Acta Astron.*, **49**, 223.
- Udalski, A., Soszyński, I., Szymański, M., Kubiak, M., Pietrzyński, G., Woźniak, P., and Żebruń, K. 1999b, *Acta Astron.*, **49**, 437.
- Udalski, A., Szymański, M.K., and Szymański, G. 2015a, Acta Astron., 65, 1.
- Udalski, A., et al. 2015b, Acta Astron., 65, 341.
- Udalski, A., et al. 2018, Acta Astron., 68, 315.
- Watson, C.L., Henden, A.A., and Price, A. 2006, Soc. Astron. Sci. Annu. Symp., 25, 47.
- Wielgórski, P., et al. 2017, ApJ, 842, 116.