Modulation instability of obliquely propagating ion acoustic waves in a collisionless magnetized plasma consisting of nonthermal and isothermal electrons

S. Dalui¹ and A. Bandyopadhyay^{1,*}

¹ Department of Mathematics, Jadavpur University, Kolkata - 700 032, India. * e-mail: abandyopadhyay1965@qmail.com

Abstract - We have studied the modulation instability of obliquely propagating ion acoustic waves in a collisionless magnetized warm plasma consisting of warm adiabatic ions and two different species of electrons at different temperatures. We have derived a nonlinear Schrödinger equation using the standard reductive perturbation method to describe the nonlinear amplitude modulation of ion acoustic wave satisfying the dispersion relation of ion acoustic wave propagating at an arbitrary angle to the direction of the external uniform static magnetic field. We have investigated the correspondence between two nonlinear Schrödinger equations - one describes the amplitude modulation of ion acoustic waves propagating along any arbitrary direction to the direction of the magnetic field and other describes the amplitude modulation of ion acoustic waves propagating along the direction of the magnetic field. We have derived the instability condition and the maximum growth rate of instability of the modulated ion acoustic wave. We have seen that the region of existence of maximum growth rate of instability decreases with increasing values of the magnetic field intensity whereas the region of existence of the maximum growth rate of instability increases with increasing $\cos \theta$, where θ is the angle of propagation of the ion acoustic wave with the external uniform static magnetic field. Again, the maximum growth rate of instability increases with increasing $\cos\theta$ and also this maximum growth rate of instability increases with increasing β_e up to a critical value of the wave number, where β_e is the parameter associated with the nonthermal distribution of hotter electron species.

1 INTRODUCTION

The observations of electric field structures by the Freja Satellite [1] in the auroral zone, Viking Satellite [2, 3] and FAST satellite in the auroral region [4-8], indicate the presence of the fast energetic electrons along with the isothermal electrons. The fast energetic electrons can be modeled by the nonthermal distribution of Cairns et al. [9]. Although there is no general procedure for the formation of the fast energetic electrons in the space plasma. So, the cooler electron species follows Maxwell-Boltzmann distribution and the hotter electron species can be taken as the nonthermal distribution of Cairns et al. [9]. Again, Yu & Luo [10] reported that for phenomena on long time scales, one can consider electrons into two different species if the electrons are physically separated in space/time domain of interest. So, Maxwell - Boltzmann distributed electrons and Cairns [9] distributed nonthermal electrons can be considered as two different electron species only when those electron species are physically separated in the phase space by external or self - consistent fields. On the basis of this assumption, several authors [11-19] considered two populations of electrons

at different temperatures. Several authors [16, 20-23] considered different multi-species plasmas containing two different electron species at different temperatures, where the cooler electron species follows the Maxwell-Boltzmann distribution whereas the hotter electron species is modeled by the nonthermal distribution as prescribed by Cairns et al. [9]. In the present paper, we have investigated modulation instability (MI) of ion acoustic (IA) waves propagating along any arbitrary direction to the direction of the external uniform static magnetic field in a collisionless magnetized electronion plasma consisting of warm adiabatic ions and a superposition of two distinct populations of electrons at different temperatures.

Several authors [23-29] investigated MI of IA waves in different magnetized plasma systems. But, in the above mentioned papers, the direction of propagation of the IA wave is taken parallel to the direction of the magnetic field. Murtaza & Salahuddin [30] studied the MI of obliquely propagating IA waves in a collisionless magnetized electron-ion plasma consisting of isothermal electrons. Jehan et al. [31] have investigated MI of low-frequency electrostatic ion waves in magnetized electronpositron-ion plasma. In both the papers [30, 31], authors have used Krylov-Bogoliubov-Mitropolsky (KBM) method [32] to derive the nonlinear Schrödinger equation (NLSE). Recently, Ghosh and Banerjee [33] derived a NLSE using the multiple scale perturbation method to describe the MI of obliquely propagating IA waves in a collisionless magnetized electron-positron-ion plasma.

Recently, Dalui et al. [23] have derived a three dimensional nonlinear Schrödinger equation to describe the MI of IA waves propagating along the direction of the magnetic field in a collisionless magnetized warm plasma consisting of nonthermal [9] and isothermal electrons. In the present paper, for the first time, we have investigated MI of IA waves propagating at an arbitrary angle to the direction of the external uniform static magnetic field in the same plasma system of Dalui et al. [23]. So, the present paper is an extension of the earlier paper of Dalui et al. [23] in the following directions:

- 1. Starting from the appropriate basic equations, our aim is to make a systematic development to derive an appropriate nonlinear Schrödinger equation (NLSE) which can effectively describe the MI of IA waves propagating along any arbitrary direction with respect to the direction of the external uniform static magnetic field.
- 2. Our aim is to make a correspondence between the NLSE describing the amplitude modulation of IA waves propagating along the direction of the magnetic field and the NLSE describing the amplitude modulation of IA waves propagating along any arbitrary direction to the direction of the magnetic field. In fact, we have seen the following points:
 - The linearized dispersion relation of the IA wave obtained in the present paper is exactly same as that of Dalui et al. [23] if we put $\theta = 0$, where θ is the angle between the direction of propagation of IA wave and the direction of the external uniform static magnetic field.
 - The expression of the group velocity of the IA wave obtained in the present paper is exactly same as that of Dalui et al. [23] if we put $\theta = 0$.

- The NLSE obtained in the present paper for describing the amplitude modulation of IA waves propagating along any arbitrary direction to the direction of the magnetic field is exactly same as that of Dalui et al. [23] if we put $\theta = 0$ and if we ignore the perpendicular dispersive terms of the NLSE equation of Dalui et al. [23], i.e., if we ignore the weak dependence of the spatial coordinates perpendicular to the direction of the magnetic field.
- 3. Using the NLSE, our aim is to find the instability condition of the modulated IA waves propagating along any arbitrary direction.
- 4. Our aim is to present a through analysis of the instability condition with respect to $n_2 (= \cos \theta)$.
- 5. We want to analyze the characteristics of the growth rate of instability and the maximum growth rate of instability with respect to $n_2(=\cos\theta)$.
- 6. We want to analyze the existence region of n_2 with respect to k for instability of the modulated IA wave, where k is the wave number of IA wave.

2 FORMULATION OF THE PROBLEM

In the present paper, we have investigated the MI of obliquely propagating IA waves in a collisionless magnetized plasma consisting of nonthermal and isothermal electrons, whereas Dalui et al. [23] have investigated the MI of IA waves propagating along the direction of the magnetic field in the same plasma system. So, here the IA wave is propagating along a direction making an angle θ with the external uniform static magnetic field, whereas in Dalui et al. [23], the value of θ is equal to 0.

So, we have used the equations (1) - (14) of Dalui et al. [23] and consequently without repeating all those equations, we want to mention the final form of the equation of continuity of ions, equation of motions along x, y and z axis, and the Poisson equation of Dalui et al. [23] for easy readability of the present paper.

$$\frac{dn}{dt} + n\left(\frac{\partial u}{\partial x} + \frac{\partial v}{\partial y} + \frac{\partial w}{\partial z}\right) = 0,\tag{1}$$

$$\frac{du}{dt} = -\frac{\partial H}{\partial x} + \omega_c v,\tag{2}$$

$$\frac{dv}{dt} = -\frac{\partial H}{\partial y} - \omega_c u,\tag{3}$$

$$\frac{dw}{dt} = -\frac{\partial H}{\partial z},\tag{4}$$

$$\nabla^2 \phi = h_0 + h_1 \phi + h_2 \phi^2 + h_3 \phi^3 - n, \tag{5}$$

where

$$H = \phi + \frac{\sigma \gamma n^{\gamma - 1}}{\gamma - 1},\tag{6}$$

$$\frac{d}{dt} = \frac{\partial}{\partial t} + u\frac{\partial}{\partial x} + v\frac{\partial}{\partial y} + w\frac{\partial}{\partial z},\tag{7}$$

$$\nabla^2 = \frac{\partial^2}{\partial x^2} + \frac{\partial^2}{\partial y^2} + \frac{\partial^2}{\partial z^2}.$$
(8)

Here, $h_0 = 1$, $h_1 = (1 - \beta_e \bar{n}_{c0} \sigma_c)$, $h_2 = \frac{1}{2} [\bar{n}_{s0} \sigma_s^2 + \bar{n}_{c0} \sigma_c^2]$, $h_3 = \frac{1}{6} [\bar{n}_{s0} \sigma_s^3 + \bar{n}_{c0} (1 + 3\beta_e) \sigma_c^3]$ with $\bar{n}_{s0} = \frac{n_{s0}}{n_0}$, $\bar{n}_{c0} = \frac{n_{c0}}{n_0}$, $\sigma_c = \frac{T_{ef}}{T_{ce}}$, $\sigma_s = \frac{T_{ef}}{T_{se}}$, and T_{ef} is given by the following equation:

$$\frac{n_{c0} + n_{s0}}{T_{ef}} = \frac{n_{c0}}{T_{ce}} + \frac{n_{s0}}{T_{se}},\tag{9}$$

where n_0 , n_{c0} , n_{s0} , T_{ce} and T_{se} are unperturbed ion number density, unperturbed nonthermal electron number density, unperturbed isothermal electron number density, average temperature of nonthermal electrons and average temperature of isothermal electrons respectively and β_e is the parameter associated with the nonthermal distribution function of Cairns et al. [9] and the physically admissible bounds of β_e is given by $0 \le \beta_e \le \frac{4}{7} \approx 0.6$.

We have used the notations n, n_{ce} , n_{se} , ω_c , $\mathbf{u} = (u, v, w)$, ϕ , (x, y, z) and t for the ion number density, the nonthermal electron number density, the isothermal electron number density, the ion cyclotron frequency, the ion fluid velocity vector, the electrostatic potential, the spatial variables and time, respectively. Here n, n_{ce} , n_{se} , ω_c , $\mathbf{u} = (u, v, w)$, ϕ , (x, y, z) and t are normalized variables and these quantities have been normalized by n_0 , n_0 , n_0 , $\omega_{pi} (= \sqrt{4\pi n_0 e^2/m})$, c_s $(= \sqrt{K_B T_{ef}/m})$, $K_B T_{ef}/e$, λ_{Df} $(= \sqrt{K_B T_{ef}/4\pi n_0 e^2})$ and ω_{pi}^{-1} , where $\sigma = T_i/T_{ef}$ and $\gamma(=\frac{5}{3})$ is the ratio of two specific heats. Again, K_B is the Boltzmann constant, m is the mass of an ion, -e is the charge of an electron, T_i is the average ion temperature. Again, the basic parameters of the present plasma system are as follows: γ , σ , $\sigma_{sc} = \frac{T_{se}}{T_{ce}}$, $n_{sc} = \frac{n_{s0}}{n_c0}$, β_e and ω_c . With respect to the basic parameters σ_{sc} and n_{sc} , the expressions of $\bar{n}_{s0} = \frac{n_{s0}}{n_0}$, $\bar{n}_{c0} = \frac{n_{c0}}{n_0}$, σ_s and σ_c can be written as follows:

$$\left(\bar{n}_{s0}, \bar{n}_{c0}\right) = \left(\frac{n_{sc}}{1+n_{sc}}, \frac{1}{1+n_{sc}}\right),$$
 (10)

$$\left(\sigma_{s}, \sigma_{c}\right) = \left(\frac{1+n_{sc}}{\sigma_{sc}+n_{sc}}, \sigma_{sc}\frac{1+n_{sc}}{\sigma_{sc}+n_{sc}}\right),\tag{11}$$

where we have used the charge neutrality condition: $n_{c0} + n_{s0} = n_0$, equation (9) to find the expressions \bar{n}_{s0} , \bar{n}_{c0} , σ_s and σ_c .

Dalui et al. [23] have discussed the MI of IA waves propagating along the direction of the magnetic field ($\mathbf{B} = B_0 \hat{\mathbf{z}}$) in a collisionless magnetized plasma. The linear dispersion relation of the IA wave propagating along the direction of the magnetic field ($\mathbf{B} = B_0 \hat{\mathbf{z}}$) can be written as

$$\frac{k_{\parallel}^2}{\omega^2} = \frac{k_{\parallel}^2 + h_1}{1 + \sigma \gamma (k_{\parallel}^2 + h_1)},\tag{12}$$

where ω is the wave frequency and k_{\parallel} is the wave number. This dispersion relation can be easily obtained by linearizing the equations (1), (2), (3), (4) and (5) with respect to the perturbed dependent variables, and finally, assuming space-time dependence of the perturbed dependent variables to be of the form $\exp[i(k_{\parallel}z - \omega t)]$. The dispersion relation (12) is exactly same as the dispersion relation (15) of Dalui et al. [23] with slight modification in notations only. The dispersion relation (12) or the dispersion relation (15) of Dalui et al. [23] is free from the effect of magnetic field.

To get the effect of the magnetic field in the linear dispersion relation of the IA wave, it is essential to consider the oblique propagation of IA waves with the external uniform static magnetic field ($\mathbf{B} = B_0 \hat{\mathbf{z}}$). Considering the IA waves propagating along a direction having direction cosines (l_2, m_2, n_2) and assuming space-time dependence of the perturbed dependent variables to be of the form $\exp[i\{k(l_2x + m_2y + n_2z) - \omega t\}]$, the linear dispersion relation of the IA wave can be written as

$$\frac{k_{\perp}^2}{\omega^2 - \omega_c^2} + \frac{k_{\parallel}^2}{\omega^2} = \frac{k^2 + h_1}{1 + \sigma\gamma(k^2 + h_1)},\tag{13}$$

where $k_{\perp}^2 = k^2 (l_2^2 + m_2^2)$, $k_{\parallel}^2 = k^2 n_2^2$ and $l_2^2 + m_2^2 + n_2^2 = 1$.

Here, ω and ω_c both are normalized by ω_{pi} and consequently for ion acoustic wave we have the following inequality: $\omega \ll \omega_c$. Using this inequality ($\omega \ll \omega_c$), the dispersion relation (13) can be written as

$$\omega = k_{\parallel} \left[\frac{k_{\perp}^2}{\omega_c^2} + \frac{k^2 + h_1}{1 + \sigma \gamma (k^2 + h_1)} \right]^{-\frac{1}{2}},\tag{14}$$

or

$$\frac{\omega}{k} = n_2 \left[\frac{k^2 (1 - n_2^2)}{\omega_c^2} + \frac{k^2 + h_1}{1 + \sigma \gamma (k^2 + h_1)} \right]^{-\frac{1}{2}}.$$
(15)

Now, the presence of ω_c in the dispersion relation $\omega = \omega(k)$ as given in the equation (14) or the equation (15) shows that the IA wave is not free from the effect of magnetic field. Therefore, in order to investigate the MI of IA waves propagating along a direction having direction cosines (l_2, m_2, n_2) in a collisionless magnetized plasma, we consider the following transformation:

$$X = l_2 x + m_2 y + n_2 z. (16)$$

Under the above transformation of the spatial variables, the equations (1) - (5) assume the following form:

$$\frac{\partial n}{\partial t} + \Psi \frac{\partial n}{\partial X} + n \frac{\partial \Psi}{\partial X} = 0, \tag{17}$$

$$\frac{\partial u}{\partial t} + \Psi \frac{\partial u}{\partial X} + l_2 \frac{\partial H}{\partial X} - \omega_c v = 0, \tag{18}$$

$$\frac{\partial v}{\partial t} + \Psi \frac{\partial v}{\partial X} + m_2 \frac{\partial H}{\partial X} + \omega_c u = 0, \tag{19}$$

$$\frac{\partial w}{\partial t} + \Psi \frac{\partial w}{\partial X} + n_2 \frac{\partial H}{\partial X} = 0, \qquad (20)$$

$$\frac{\partial^2 \phi}{\partial X^2} = (h_0 - n) + h_1 \phi + h_2 \phi^2 + h_3 \phi^3, \tag{21}$$

where

$$\Psi = l_2 u + m_2 v + n_2 w. \tag{22}$$

If the direction of propagation of the IA wave makes an angle θ with the direction of the external uniform static magnetic field, then

$$n_2 = \cos \theta \,, \, l_2^2 + m_2^2 = \sin^2 \theta.$$
 (23)

If we put $\theta = 0$, i.e., $n_2 = 1$ ($\Leftrightarrow l_2^2 + m_2^2 = 0 \Leftrightarrow l_2 = m_2 = 0$) then the dispersion relation (14) or (15) reduces to the dispersion relation (12), which describes the dispersion relation of IA waves propagating along the direction of the external uniform static magnetic field.

So, the equations (17) - (22) along with the equation (6) are the basic equations to investigate the MI of IA waves propagating along any arbitrary direction.

3 DERIVATION OF THE NLSE

In order to study the MI of IA waves propagating along X-axis in a collisionless magnetized plasma, we have used the following stretchings of the spatial coordinate and time:

$$\xi = \epsilon (X - V_g t), \tau = \epsilon^2 t, \tag{24}$$

where ϵ is a small parameter, V_g is a constant and we have used exactly the same method as discussed in section III of the earlier paper of Dalui et al. [23] to find the stretched spatial variables ξ and stretched time τ as given in the equation (24) of the present paper.

To make a balance between the nonlinear and dispersive terms, we take the following perturbation of the dependent field quantities:

$$f = f^{(0)} + \sum_{l=1}^{\infty} \epsilon^{l} \sum_{a=-\infty}^{\infty} f_{a}^{(l)}(\xi,\tau) \exp{[ia\psi]},$$
(25)

where $\psi = kX - \omega t$, k is the wave number, ω is the wave frequency, $f = n, u, v, w, \phi$ with $n^{(0)} = 1$, $u^{(0)} = v^{(0)} = w^{(0)} = 0$, $\phi^{(0)} = 0$. Here we have also used the terminology: $f_{-a}^{(l)} = \bar{f}_{a}^{(l)}$, where 'bar' indicates the conjugate of a complex number. Following the same analysis of Dalui et al. [23], we can take $\bar{f}_0^{(l)} = 0$ for any admissible value of l along with the following consistency conditions:

(i)
$$n_0^{(1)} = u_0^{(1)} = v_0^{(1)} = w_0^{(1)} = \phi_0^{(1)} = 0,$$
 (26)

(*ii*)
$$n_a^{(l)} = 0, u_a^{(l)} = v_a^{(l)} = w_a^{(l)} = 0, \phi_a^{(l)} = 0 \text{ for } l < |a|.$$
 (27)

Substituting the perturbation expansions for n, u, v, w and ϕ , according to the law as given in (25), into the equations (17) - (21) and collecting the terms of different powers of ϵ , we get a sequence of equations of different orders. From each equation of a particular order, one can generate another sequence of equations for different harmonics by changing the values of a.

3.1 First Order : $O(\epsilon) = 1$

It is simple to check that the zeroth harmonic (a = 0) equations for the continuity equation of ions, the equations describing the motion of ion fluid and the Poisson equation are identically satisfied due to the consistency condition (26). So, at this order, we shall first of all consider the equations of first harmonic (a = 1). Solving the first harmonic (a = 1) equations of the continuity equation of ions and the equation of motion of ions for the unknowns $n_1^{(1)}$, $u_1^{(1)}$, $v_1^{(1)}$ and $w_1^{(1)}$, we get

$$n_1^{(1)} = \frac{\Lambda}{1 - \sigma \gamma \Lambda} \phi_1^{(1)},$$
(28)

$$u_1^{(1)} = \frac{\omega k l_2 + i \omega_c k m_2}{\omega^2 - \omega_c^2} \frac{1}{1 - \sigma \gamma \Lambda} \phi_1^{(1)}, \tag{29}$$

$$v_1^{(1)} = \frac{\omega k m_2 - i\omega_c k l_2}{\omega^2 - \omega_c^2} \frac{1}{1 - \sigma \gamma \Lambda} \phi_1^{(1)}, \tag{30}$$

$$w_1^{(1)} = \frac{kn_2}{\omega} \frac{1}{1 - \sigma\gamma\Lambda} \phi_1^{(1)}, \tag{31}$$

where

$$\Lambda = \frac{k^2(\omega^2 - n_2^2\omega_c^2)}{\omega^2(\omega^2 - \omega_c^2)}.$$
(32)

From the Poisson equation at the first harmonic (a = 1), we get

$$n_1^{(1)} = (k^2 + h_1)\phi_1^{(1)}.$$
(33)

Therefore, from equations (28) and (33), we get the following dispersion relation

$$\frac{k_{\perp}^2}{\omega^2 - \omega_c^2} + \frac{k_{\parallel}^2}{\omega^2} = \frac{k^2 + h_1}{1 + \sigma\gamma(k^2 + h_1)},\tag{34}$$

where we have used the expression of Λ as given in (32) to get the equation (34). The equation (34) is exactly same as the dispersion relation (13) and this equation will assume the dispersion relation (14) or equivalently the equation (15) if we use the condition $\omega \ll \omega_c$ for the ion acoustic mode.

3.2 Second Order : $O(\epsilon) = 2$

3.2.1 First Harmonic (a = 1)

:

Solving the first harmonic (a = 1) equations of the continuity equation of ions and the equations describing the motion of ion fluid for the unknowns $n_1^{(2)}$, $u_1^{(2)}$, $v_1^{(2)}$ and $w_1^{(2)}$, we get

$$n_{1}^{(2)} = \frac{\Lambda}{1 - \sigma \gamma \Lambda} \phi_{1}^{(2)} + 2ik \left[\frac{V_{g}k\{\omega^{4} - n_{2}^{2}\omega_{c}^{2}(2\omega^{2} - \omega_{c}^{2})\}}{\omega^{3}(\omega^{2} - \omega_{c}^{2})^{2}(1 - \sigma \gamma \Lambda)^{2}} - \frac{(\omega^{2} - n_{2}^{2}\omega_{c}^{2})}{\omega^{2}(\omega^{2} - \omega_{c}^{2})(1 - \sigma \gamma \Lambda)^{2}} \right] \frac{\partial \phi_{1}^{(1)}}{\partial \xi}, \quad (35)$$

$$u_{1}^{(2)} = \frac{\omega k l_{2} + i \omega_{c} k m_{2}}{\omega^{2} - \omega_{c}^{2}} [\phi_{1}^{(2)} + \sigma \gamma n_{1}^{(2)}] + \left[\frac{V_{g} k \{ i (\omega^{2} + \omega_{c}^{2}) l_{2} - 2 \omega \omega_{c} m_{2} \}}{(\omega^{2} - \omega_{c}^{2})^{2} (1 - \sigma \gamma \Lambda)} - \frac{(i \omega l_{2} - \omega_{c} m_{2})}{(\omega^{2} - \omega_{c}^{2}) (1 - \sigma \gamma \Lambda)} \right] \frac{\partial \phi_{1}^{(1)}}{\partial \xi},$$
(36)

$$v_{1}^{(2)} = \frac{\omega k m_{2} - i \omega_{c} k l_{2}}{\omega^{2} - \omega_{c}^{2}} [\phi_{1}^{(2)} + \sigma \gamma n_{1}^{(2)}] + \left[\frac{V_{g} k \{ i (\omega^{2} + \omega_{c}^{2}) m_{2} + 2 \omega \omega_{c} l_{2} \}}{(\omega^{2} - \omega_{c}^{2})^{2} (1 - \sigma \gamma \Lambda)} - \frac{(i \omega m_{2} + \omega_{c} l_{2})}{(\omega^{2} - \omega_{c}^{2}) (1 - \sigma \gamma \Lambda)} \right] \frac{\partial \phi_{1}^{(1)}}{\partial \xi},$$
(37)

$$w_1^{(2)} = \frac{kn_2}{\omega} [\phi_1^{(2)} + \sigma \gamma n_1^{(2)}] + \frac{i(V_g k - \omega)n_2}{\omega^2 (1 - \sigma \gamma \Lambda)} \frac{\partial \phi_1^{(1)}}{\partial \xi}.$$
(38)

From of the Poisson equation the first harmonic (a = 1) equation, we get

$$n_1^{(2)} = (k^2 + h_1)\phi_1^{(2)} - 2ik\frac{\partial\phi_1^{(1)}}{\partial\xi}.$$
(39)

From equations (35) and (39), we get

$$\left[\frac{\Lambda}{1-\sigma\gamma\Lambda} - (k^2+h_1)\right]\phi_1^{(2)} + iA\left[V_g - \frac{\omega(\omega^2 - \omega_c^2)(\omega^2 - n_2^2\omega_c^2)}{k\{\omega^4 - n_2^2\omega_c^2(2\omega^2 - \omega_c^2)\}} + \frac{\omega^3(\omega^2 - \omega_c^2)^2(1-\sigma\gamma\Lambda)^2}{k\{\omega^4 - n_2^2\omega_c^2(2\omega^2 - \omega_c^2)\}}\right]\frac{\partial\phi_1^{(1)}}{\partial\xi} = 0,$$
(40)

where

$$A = \frac{2k^2}{\omega^3} \left[\frac{\omega^4 - n_2^2 \omega_c^2 (2\omega^2 - \omega_c^2)}{(\omega^2 - \omega_c^2)^2 (1 - \sigma \gamma \Lambda)^2} \right].$$
 (41)

The first term of the equation (40) is equal to zero due to the dispersion relation (34) of IA waves, and the second term of the same equation can be made equal to zero if

$$V_g = \frac{\omega}{k} \left[\frac{(\omega^2 - \omega_c^2)(\omega^2 - n_2^2 \omega_c^2)}{\{\omega^4 - n_2^2 \omega_c^2(2\omega^2 - \omega_c^2)\}} - \frac{\omega^2 (\omega^2 - \omega_c^2)^2 (1 - \sigma \gamma \Lambda)^2}{\omega^4 - n_2^2 \omega_c^2(2\omega^2 - \omega_c^2)} \right].$$
 (42)

Again, differentiating the dispersion relation (34) with respect to k and using the relation (32), we get

$$\frac{\partial\omega}{\partial k} = \frac{\omega}{k} \left[\frac{(\omega^2 - \omega_c^2)(\omega^2 - n_2^2 \omega_c^2)}{\{\omega^4 - n_2^2 \omega_c^2(2\omega^2 - \omega_c^2)\}} - \frac{\omega^2(\omega^2 - \omega_c^2)^2(1 - \sigma\gamma\Lambda)^2}{\omega^4 - n_2^2 \omega_c^2(2\omega^2 - \omega_c^2)} \right].$$
(43)

Therefore, $V_g = \frac{\partial \omega}{\partial k}$ and consequently, equation (40) is identically satisfied if V_g is the group velocity of the IA wave.

Again, it is simple to check that the expression of V_g as given in equation (42) is exactly same as the expression of V_g as given in equation (32) of Dalui et al. [23] if we put $\theta = 0$, i.e., $n_2 = 1$ $(\Leftrightarrow l_2^2 + m_2^2 = 0 \Leftrightarrow l_2 = m_2 = 0)$.

3.2.2 Second Harmonic (a = 2)

Solving the second harmonic (a = 2) equations of the continuity equation of ions, the equations describing the motion of ion fluid and the Poisson equation for the unknowns $\phi_2^{(2)}$, $n_2^{(2)}$, $u_2^{(2)}$, $v_2^{(2)}$ and $w_2^{(2)}$, we get

$$\left(\phi_2^{(2)}, \ n_2^{(2)}, \ u_2^{(2)}, \ v_2^{(2)}, \ w_2^{(2)}\right) = \left(C_{\phi}, \ C_n, \ C_u, \ C_v, \ C_w\right) [\phi_1^{(1)}]^2, \tag{44}$$

where

$$C_{\phi} = \frac{2h_2(1 - \sigma\gamma\chi)(1 - \sigma\gamma\Lambda)^2 - C_1\Lambda^2}{2C_2},\tag{45}$$

$$C_n = (4k^2 + h_1)C_\phi + h_2, \tag{46}$$

$$C_u = \omega l_2 C_c + i \omega_c m_2 C_s, \tag{47}$$

$$C_v = \omega m_2 C_c - i \omega_c l_2 C_s, \tag{48}$$

$$C_w = \frac{kn_2}{\omega} \Big[C_\phi + \sigma \gamma C_n + \frac{\Lambda + \sigma \gamma (\gamma - 2)\Lambda^2}{2(1 - \sigma \gamma \Lambda)^2} \Big], \tag{49}$$

$$C_1 = 2 + \sigma \gamma (\gamma - 2) \chi + \frac{2\omega^2 (2\omega^2 + \omega_c^2) - n_2^2 \omega_c^2 (7\omega^2 - \omega_c^2)}{(4\omega^2 - \omega_c^2)(\omega^2 - n_2^2 \omega_c^2)},$$
(50)

$$C_2 = (1 - \sigma \gamma \Lambda)^2 \{ \chi - (1 - \sigma \gamma \chi) (4k^2 + h_1) \},$$
(51)

$$C_c = \frac{k}{4\omega^2 - \omega_c^2} \left[\frac{\Lambda (2\omega^2 + \omega_c^2)}{(\omega^2 - \omega_c^2)(1 - \sigma\gamma\Lambda)^2} + \frac{2\sigma\gamma(\gamma - 2)\Lambda^2}{(1 - \sigma\gamma\Lambda)^2} + 4(C_\phi + \sigma\gamma C_n) \right],\tag{52}$$

$$C_s = \frac{k}{4\omega^2 - \omega_c^2} \left[\frac{3\omega^2 \Lambda}{(\omega^2 - \omega_c^2)(1 - \sigma\gamma\Lambda)^2} + \frac{\sigma\gamma(\gamma - 2)\Lambda^2}{(1 - \sigma\gamma\Lambda)^2} + 2(C_\phi + \sigma\gamma C_n) \right],\tag{53}$$

$$\chi = \frac{k^2 (4\omega^2 - n_2^2 \omega_c^2)}{\omega^2 (4\omega^2 - \omega_c^2)}.$$
(54)

3.2.3 Zeroth Harmonic (a = 0)

Solving the zeroth harmonic (a = 0) equations of the continuity equation of ions, the equations describing the motion of ion fluid and the Poisson equation for the unknowns $\phi_0^{(2)}$, $n_0^{(2)}$, $u_0^{(2)}$, $v_0^{(2)}$ and $w_0^{(2)}$, we get

$$\left(\phi_0^{(2)}, \ n_0^{(2)}, \ u_0^{(2)}, \ v_0^{(2)}, \ w_0^{(2)}\right) = \left(D_\phi, \ D_n, \ D_u, \ D_v, \ D_w\right) |\phi_1^{(1)}|^2, \tag{55}$$

where

$$D_{\phi} = \frac{D_1}{D_2},\tag{56}$$

$$D_n = h_1 D_\phi + 2h_2, (57)$$

$$D_u = \frac{-2\Lambda\omega kl_2}{(\omega^2 - \omega_c^2)(1 - \sigma\gamma\Lambda)^2},\tag{58}$$

$$D_v = \frac{-2\Lambda\omega km_2}{(\omega^2 - \omega_c^2)(1 - \sigma\gamma\Lambda)^2},\tag{59}$$

$$D_w = \frac{n_2}{V_g} \Big[D_\phi + \sigma \gamma D_n - 2k^2 + \frac{\left(\sigma \gamma (\gamma - 2)\Lambda + 3 - \frac{2V_g k}{\omega}\right)\Lambda}{(1 - \sigma \gamma \Lambda)^2} \Big],\tag{60}$$

$$D_1 = \frac{\{\sigma\gamma(\gamma - 2)\Lambda + 3\}\Lambda n_2^2}{(1 - \sigma\gamma\Lambda)^2} - 2k^2n_2^2 - 2h_2(V_g^2 - \sigma\gamma n_2^2),\tag{61}$$

$$D_2 = h_1 (V_g^2 - \sigma \gamma n_2^2) - n_2^2.$$
(62)

3.3 Third Order $(O(\epsilon)=3)$: First Harmonic (a = 1)

Solving the continuity equation of ions and the equations describing the motion of ion fluid for the unknowns $n_1^{(3)}$, $u_1^{(3)}$, $v_1^{(3)}$ and $w_1^{(3)}$, $w_1^{(3)}$, $w_1^{(3)}$, $u_1^{(3)}$, $v_1^{(3)}$ and $w_1^{(3)}$ as a function of $\phi_1^{(1)}$, $\phi_1^{(2)}$ and $\phi_1^{(3)}$ along with their different derivatives with respect to ξ and τ . In particular, $n_1^{(3)}$ can be expressed as

$$n_{1}^{(3)} = \frac{\Lambda}{1 - \sigma \gamma \Lambda} \phi_{1}^{(3)} - iA \frac{\partial \phi_{1}^{(1)}}{\partial \tau} + iA \left[V_{g} - \frac{\omega \{ (\omega^{2} - \omega_{c}^{2}) (\omega^{2} - n_{2}^{2} \omega_{c}^{2}) \}}{k \{ \omega^{4} - n_{2}^{2} \omega_{c}^{2} (2\omega^{2} - \omega_{c}^{2}) \}} \right] \frac{\partial \phi_{1}^{(2)}}{\partial \xi} + Q_{1} |\phi_{1}^{(1)}|^{2} \phi_{1}^{(1)} - \left[\frac{P_{1} P_{2} + P_{3} + P_{4} + P_{5}}{1 - \sigma \gamma \Lambda} \right] \frac{\partial^{2} \phi_{1}^{(1)}}{\partial \xi^{2}},$$
(63)

where

$$P_1 = \frac{V_g k \omega}{\omega^2 - \omega_c^2} + \frac{V_g k - \omega}{\omega} - \sigma \gamma \Lambda + \frac{\sigma \gamma V_g k^3 \omega_c^2 \{\omega^2 - n_2^2 (2\omega^2 - \omega_c^2)\}}{\omega^3 (\omega^2 - \omega_c^2)^2},\tag{64}$$

$$P_2 = \frac{2V_g k \{\omega^4 - n_2^2 \omega_c^2 (2\omega^2 - \omega_c^2)\}}{\omega^3 (\omega^2 - \omega_c^2)^2 (1 - \sigma \gamma \Lambda)^2} - \frac{2(\omega^2 - n_2^2 \omega_c^2)}{\omega^2 (\omega^2 - \omega_c^2) (1 - \sigma \gamma \Lambda)^2},$$
(65)

$$P_{3} = \frac{V_{g}^{2}k^{2}\omega_{c}^{2}\{2\omega^{4} - n_{2}^{2}(3\omega^{4} - 2\omega^{2}\omega_{c}^{2} + \omega_{c}^{4})\}}{\omega^{4}(\omega^{2} - \omega_{c}^{2})^{3}(1 - \sigma\gamma\Lambda)} - \frac{V_{g}k\omega_{c}^{2}\{\omega^{2} - n_{2}^{2}(2\omega^{2} - \omega_{c}^{2})\}}{\omega^{3}(\omega^{2} - \omega_{c}^{2})^{2}(1 - \sigma\gamma\Lambda)},$$
(66)

$$P_4 = \frac{(V_g k - \omega)(\omega^2 - n_2^2 \omega_c^2)}{\omega^3 (\omega^2 - \omega_c^2)(1 - \sigma \gamma \Lambda)},\tag{67}$$

$$P_{5} = -\frac{V_{g}k(V_{g}k - \omega)(\omega^{2} - n_{2}^{2}\omega_{c}^{2})}{\omega^{2}(\omega^{2} - \omega_{c}^{2})^{2}(1 - \sigma\gamma\Lambda)},$$
(68)

$$Q_{1} = \frac{\Lambda}{(1 - \sigma\gamma\Lambda)^{2}} \left[\frac{\sigma\gamma(\gamma - 2)(\gamma - 3)\Lambda^{3}}{2(1 - \sigma\gamma\Lambda)^{2}} + \{1 + \sigma\gamma(\gamma - 2)\Lambda\}(C_{n} + D_{n}) + \frac{2kn_{2}C_{w}}{\omega} + \frac{2k\{(\omega^{2}C_{c} + \omega_{c}^{2}C_{s})(l_{2}^{2} + m_{2}^{2})\}}{(\omega^{2} - \omega_{c}^{2})} + \left\{ \frac{2k\{\omega^{4} - (2\omega^{2} - \omega_{c}^{2})n_{2}^{2}\omega_{c}^{2}\}}{\omega(\omega^{2} - \omega_{c}^{2})(\omega^{2} - n_{2}^{2}\omega_{c}^{2})} \times (l_{2}D_{u} + m_{2}D_{v} + n_{2}D_{w}) \right\} \right].$$
(69)

Again, from the Poisson equation, we get

$$n_1^{(3)} = (k^2 + h_1)\phi_1^{(3)} - 2ik\frac{\partial\phi_1^{(2)}}{\partial\xi} - \frac{\partial^2\phi_1^{(1)}}{\partial\xi^2} + \left[2h_2(C_\phi + D_\phi) + 3h_3\right]|\phi_1^{(1)}|^2\phi_1^{(1)}.$$
 (70)

Now, eliminating $n_1^{(3)}$ from the equations (63) and (70), we get

$$i\frac{\partial\phi_1^{(1)}}{\partial\tau} + P\frac{\partial^2\phi_1^{(1)}}{\partial\xi^2} + Q|\phi_1^{(1)}|^2\phi_1^{(1)} = 0,$$
(71)

where

$$P = -\frac{1}{A} \Big[1 - \frac{P_1 P_2 + P_3 + P_4 + P_5}{1 - \sigma \gamma \Lambda} \Big], \tag{72}$$

$$Q = -\frac{1}{A} \Big[Q_1 - 3h_3 - 2h_2(C_{\phi} + D_{\phi}) \Big].$$
(73)

Here we have removed the terms $\phi_1^{(3)}$ and $\frac{\partial \phi_1^{(2)}}{\partial \xi}$ using the dispersion relation (34) and the compatibility condition (42) respectively to simplify the equation (71).

From the expressions of P and Q, it is simple to check that P and Q are the functions of γ , σ , β_e , n_{sc} , σ_{sc} , ω_c and n_2 only, where we have used the relation $l_2^2 + m_2^2 = 1 - n_2^2$ to remove $l_2^2 + m_2^2$ from the resulting expressions of P and Q.

It is simple to check that the expressions of P and Q as given in equations (72) and (73) are, respectively, same as the expressions of P and Q as given in equations (45) and (46) of Dalui et al. [23] if we put $\theta = 0$, i.e., $n_2 = 1$ ($\Rightarrow l_2^2 + m_2^2 = 0 \Rightarrow l_2 = m_2 = 0$). Therefore, the NLSE (71) of the present paper is exactly same as the NLSE (44) of Dalui et al. [23] if we remove the fourth term of equation (44) of Dalui et al. [23]. In fact, the fourth term of equation (44) of Dalui et al. [23] is responsible for the weak dependence of the spatial coordinates perpendicular to the direction of propagation of the wave as described by the first and second equations of (18) of Dalui et al. [23].

4 MODULATIONAL INSTABILITY

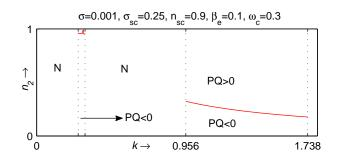


Figure 1: n_2 is plotted against k when PQ = 0. This figure shows the regions in $k - n_2$ plane described by the inequalities PQ < 0 and PQ > 0.

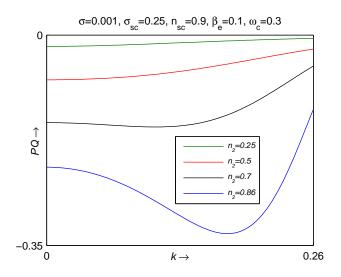


Figure 2: PQ is plotted against k for different values of n_2 .

Following the same method as discussed in section IV of the paper of Dalui et al. [22, 23], we have the following expression of Ω^2 :

$$\Omega^2 = [PK^2]^2 \left(1 - \frac{2Q|\phi_0|^2}{PK^2}\right),\tag{74}$$

where Ω and K are, respectively, the wave frequency and wave number of the modulated IA wave.

From this expression of Ω^2 , we can conclude the following points regarding the stability of the modulated IA waves:

- If PQ < 0, then Ω^2 is strictly positive and consequently the IA wave is always modulationally stable.
- If PQ > 0, then $\Omega^2 \ge 0$ or $\Omega^2 < 0$ according to whether $K \ge K_c$ or $K < K_c$, where

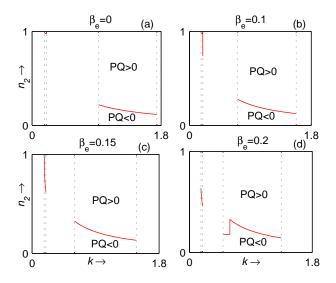


Figure 3: n_2 is plotted against k when PQ = 0 for different values of β_e with $\gamma = 5/3$, $\sigma = 0.001$, $\sigma_{sc} = 0.25$, $n_{sc} = 0.25$ and $\omega_c = 0.2$. These figures show the regions in $k - n_2$ plane described by the inequalities PQ < 0 and PQ > 0 for different values of β_e . For PQ < 0, the modulated IA wave is stable whereas for PQ > 0, the modulated IA wave is stable or unstable according to whether $K \ge K_c$ or $K < K_c$.

 $K_c = \sqrt{\frac{2Q|\phi_0|^2}{P}}$. Therefore, if PQ > 0, the IA wave is modulationally stable or unstable according to whether $K \ge K_c$ or $K < K_c$.

• If the IA wave is modulationally unstable, the growth rate of instability Γ (= $Im(\Omega)$) is given by the following equation:

$$\Gamma^2 = [PK^2]^2 \left(\frac{2Q|\phi_0|^2}{PK^2} - 1\right).$$
(75)

- If the IA wave is modulationally unstable, Γ attains its maximum value Γ_{max} at $K = \frac{K_c}{\sqrt{2}} = \sqrt{\frac{Q|\phi_0|^2}{P}}$, where $\Gamma_{max} = |Q||\phi_0|^2$.
- Although, $\Omega^2 = [PK^2]^2$ for Q = 0 shows that the modulated IA wave is stable but the analysis is erroneous because for Q = 0 and it is not possible to study the MI of IA waves with the help of the present NLSE. For Q = 0, the equation (71) loses its nonlinearity and consequently, a modified NLSE is necessary to study the MI of IA waves.

5 SUMMARY AND DISCUSSIONS

For obliquely propagating IA waves in a magnetized plasma, we have $\omega \ll \omega_c$, and consequently the dispersion relation of IA wave is given by the equation (15). Using the equation (15), it is simple to check that for any set of values of the parameters involved in the system, the phase velocity $(\frac{\omega}{k})$

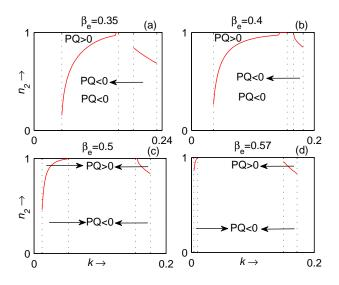


Figure 4: n_2 is plotted against k when PQ = 0 for different values of β_e with $\gamma = 5/3$, $\sigma = 0.001$, $\sigma_{sc} = 0.25$, $n_{sc} = 0.25$ and $\omega_c = 0.2$. These figures show the regions in $k - n_2$ plane described by the inequalities PQ < 0 and PQ > 0 for different values of β_e .

and the group velocity (V_g) are decreasing functions of k. Now, as it is observed that the phase velocity and the group velocity of the modulated IA wave takes a very small numerical value at k = 2, the value of k is restricted by the inequality 0 < k < 2.

The MI of obliquely propagating IA waves depends on the coefficients of dispersive and nonlinear terms of the present NLSE (71) and we have the following three conditions regarding the stability of the modulated IA waves: (i) modulated IA wave is stable if PQ < 0, (ii) modulated IA wave is stable if $K \ge K_c$ whenever PQ > 0 and (iii) modulated IA wave is unstable if $K < K_c$ whenever PQ > 0.

It is easy to check that PQ is a function of σ , γ , k, β_e , n_{sc} , σ_{sc} , ω_c and n_2 . Therefore, PQ can be taken as a function of k and n_2 for fixed values of the other parameters σ , γ , β_e , n_{sc} , σ_{sc} and ω_c . Consequently, PQ = 0 gives a functional relationship between k and n_2 . This functional relation between k and n_2 is plotted in figure 1 for fixed values of the other parameters. From figure 1, we see that within the intervals $0 \le k \le 0.266$ and $0.31 \le k \le 0.956$, there is no functional relation between k and n_2 for which PQ = 0. Here, we have used the terminology N to indicate that we are unable to determine the functional relationship between k and n_2 for which PQ = 0 for the entire indicated rectangular regions enclosed by $0 \le k \le 0.266$ and $0 \le n_2 \le 1$, and $0.31 \le k \le 0.956$ and $0 \le n_2 \le 1$. In particular, in the rectangular region ($0 \le k \le 0.266$, $0 \le n_2 \le 1$), the function PQ is strictly negative, i.e., PQ < 0. Therefore, within that region, there is no functional relation between k and n_2 for which PQ = 0. To confirm our analysis, we draw figure 2 to explain the behaviour of PQ within the rectangular region of $k - n_2$ plane defined by $0 \le k \le 0.266$ and $0 \le n_2 \le 1$. In figure 2, PQ is plotted against k for different values of n_2 with $\sigma = 0.001$, $\gamma = 5/3$, $\beta_e = 0.1$,

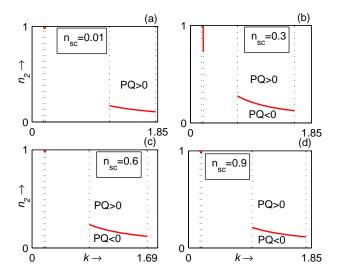


Figure 5: n_2 is plotted against k when PQ = 0 for different values of n_{sc} with $\gamma = 5/3$, $\sigma = 0.001$, $\sigma_{sc} = 0.25$ and $\beta_e = 0.1$. These figures show the regions in $k - n_2$ plane described by the inequalities PQ < 0 and PQ > 0 for different values of n_{sc} .

 $n_{sc} = 0.9$, $\sigma_{sc} = 0.25$ and $\omega_c = 0.3$. From figure 2, we see that PQ < 0 for all $0 \le k \le 0.266$ with $n_2 = 0.25$, $n_2 = 0.5$, $n_2 = 0.7$ and $n_2 = 0.86$. So, in the interval $0 \le k \le 0.266$, PQ < 0 for any physically admissible value of n_2 and for this reason there is no functional relationship between k and n_2 when PQ = 0 within the interval $0 \le k \le 0.266$. Finally, from figures 1 and 2, we see that there exists a region (an interval or union of more than one interval) of k such that PQ < 0 for any set of given values of the parameters and consequently, MI of the obliquely propagating IA waves are stable for any value of k lying in that region of k.

In figures 3 and 4, n_2 is plotted against k when PQ = 0 for different values of β_e with $\gamma = 5/3$, $\sigma = 0.001$, $\sigma_{sc} = 0.25$, $n_{sc} = 0.25$ and $\omega_c = 0.2$. In fact, in figure 3, n_2 is plotted against k when PQ = 0 for (a) $\beta_e = 0$, (b) $\beta_e = 0.1$, (c) $\beta_e = 0.15$ and (d) $\beta_e = 0.2$ whereas in figure 4, n_2 is plotted against k when PQ = 0 for (a) $\beta_e = 0.1$, (b) $\beta_e = 0.35$, (c) $\beta_e = 0.4$, (c) $\beta_e = 0.5$ and (d) $\beta_e = 0.57$. From figure 3, we see that the interval of k for the existence of the curve described by the relation PQ = 0 in $k - n_2$ plane increases with increasing β_e and it is simple to check that there exists a critical value $\beta_e^{(c)} = 0.2296$ (approximately) of β_e such that the interval of k for the existence of the curve described by PQ = 0 in $k - n_2$ plane increases with increasing β_e for $0 \leq \beta_e < \beta_e^{(c)}$. Also, from figure 3, we can conclude that the stable region of modulated IA waves described by the inequality PQ < 0 increases with increasing β_e for $0 \leq \beta_e < \beta_e^{(c)}$. From figure 4, we see that the interval of k for the existence of the curve obtained from the relation PQ = 0 decreases with increasing β_e for $\beta_e^{(c)} < \beta_e < 4 \frac{2}{7}$. Also, from figure 4, we see that both the regions PQ < 0 and PQ > 0 decreases with increasing β_e for $\beta_e^{(c)} < \beta_e < \frac{4}{7}$. So, we can conclude

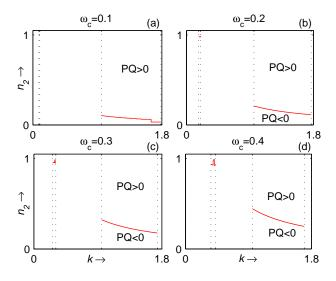


Figure 6: n_2 is plotted against k when PQ = 0 for different values of ω_c with $\gamma = 5/3$, $\sigma = 0.001$, $\beta_e = 0.1$, $n_{sc} = 0.9$ and $\sigma_{sc} = 0.25$. These figures show the regions in $k - n_2$ plane described by the inequalities PQ < 0 and PQ > 0 for different values of ω_c .

that the stable region of modulated IA wave described by the inequality PQ < 0 decreases with increasing β_e for $\beta_e^{(c)} < \beta_e < \frac{4}{7}$. But for both the figures (figures 3 - 4), for any point (k, n_2) lying within the region described by the inequality PQ > 0, the modulated IA wave is stable or unstable according to whether $K \ge K_c$ or $K < K_c$.

In figure 5, n_2 is plotted against k when PQ = 0 for different values of n_{sc} : (a) $n_{sc} = 0.01$, (b) $n_{sc} = 0.3$, (c) $n_{sc} = 0.6$ and (d) $n_{sc} = 0.9$ when $\gamma = 5/3$, $\sigma = 0.001$, $\sigma_{sc} = 0.25$, $\omega_c = 0.2$ and $\beta_e = 0.1$. From figure 5, we see that the curve in $k - n_2$ plane obtained from the relation PQ = 0 is not a continuous curve, there exist at least two discontinuities. In figure 5(a), we have seen that the curve PQ = 0 exist within the intervals 0.168 < k < 0.192 and 1.138 < k < 1.818. In figure 5(b), we have seen that the curve PQ = 0 exist within the intervals 0.172 < k < 0.198 and 0.718 < k < 1.59. In figure 5(c), we have seen that the curve PQ = 0 exist within the intervals 0.174 < k < 0.2 and 0.84 < k < 1.694. And finally in figure 5(d), we have seen that the curve PQ = 0 exist within the intervals 0.174 < k < 0.2 and 0.956 < k < 1.768. Therefore, figure 5 shows that the modulated IA wave is stable for any point (k, n_2) lying within the region defined by PQ > 0, modulated IA wave is stable or unstable according to whether $K \ge K_c$ or $K < K_c$.

In figure 6, n_2 is plotted against k when PQ = 0 for different values of ω_c : (a) $\omega_c = 0.1$, (b) $\omega_c = 0.2$, (c) $\omega_c = 0.3$ and (d) $\omega_c = 0.4$ when $\gamma = 5/3$, $\sigma = 0.001$, $\sigma_{sc} = 0.25$, $n_{sc} = 0.9$ and $\beta_e = 0.1$. From this figure, we can conclude that the interval of k for the existence of the curve defined by the relation PQ = 0 in $k - n_2$ plane decreases with increasing ω_c . We also observe that the stable region of modulated IA waves defined by the inequality PQ < 0 increases with increasing

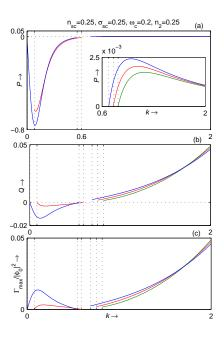


Figure 7: P, Q and $\Gamma_{max}/|\phi_0|^2$ are plotted in (a), (b) and (c) respectively, against k for different values of β_e . Green, red and blue curves of each figure correspond to $\beta_e = 0$, $\beta_e = 0.3$ and $\beta_e = 0.57$ respectively.

 ω_c whereas the region in $k - n_2$ plane described by PQ > 0 decreases with increasing ω_c and for any point (k, n_2) lying within the region defined by PQ > 0, modulated IA wave is stable or unstable according to whether $K \ge K_c$ or $K < K_c$.

Analytically we have studied the instability condition and the maximum growth rate of instability (Γ_{max}) in the section 4. We have also investigated the maximum growth rate of instability (Γ_{max}) with the help of figures 7, 8, 9 and 10 to show the effect of different parameters on Γ_{max} .

In figure 7, P, Q and $\Gamma_{max}/|\phi_0|^2$ are plotted in 7(a), 7(b) and 7(c), respectively, against k for different values of β_e and for $\gamma = 5/3$, $\sigma = 0.001$, $n_{sc} = 0.25$, $\sigma_{sc} = 0.25$, $\omega_c = 0.2$ and $n_2 = 0.25$. In figure 7(a) there is a zoomed region of the figure 7(a) within the rectangle: $0.6 \le k \le 2$, $0 \le P \le 0.0025$. From figure 7, we see that the maximum growth rate of instability of the modulated IA wave increases with increasing β_e . There are two different types of curves: Type-I and Type-II. Type-I looks like green curve whereas red and blue curves are of Type-II. In fact, there exists a certain value $\beta_e^{(c)} = 0.1286$ (approximately) of β_e such that if $\beta_e < \beta_e^{(c)}$ then the curve is of Type-I and if $\beta_e > \beta_e^{(c)}$ then the curve is of Type-II. In this figure, we see that the green curve exists within the interval $0.816 < k \le 2$ only and consequently, for k lying within the interval 0 < k < 0.816, PQ < 0, and consequently, modulated IA wave is stable. Again, for k lying within the intervals 0 < k < 0.08 and 0.594 < k < 0.752, the red curve does not exist because within these intervals of k (0 < k < 0.08 & 0.594 < k < 0.752), PQ < 0, and consequently, modulated IA wave is stable. Also, for k lying within the intervals 0 < k < 0.004 and 0.546 < k < 0.69, the blue curve

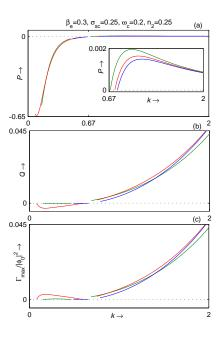


Figure 8: P, Q and $\Gamma_{max}/|\phi_0|^2$ are plotted in (a), (b) and (c) respectively, against k for different values of n_{sc} . Green, red and blue curves of each figure correspond to $n_{sc} = 0.01$, $n_{sc} = 0.25$ and $n_{sc} = 0.9$ respectively.

does not exist because within these intervals of k (0 < k < 0.004 & 0.546 < k < 0.69), PQ < 0, i.e., the modulated IA wave is stable. From this figure, we see that there exists a critical value k_c of k such that for any fixed k lying within the interval $0 < k \le k_c$, the maximum growth rate of instability of the modulated IA wave (if exists) increases with increasing values of β_e . Again, for any fixed β_e , the maximum growth rate of instability of the modulated IA wave (if exists) increases with increasing k.

In figure 8, P, Q and $\Gamma_{max}/|\phi_0|^2$ are plotted in 8(a), 8(b) and 8(c), respectively, against k for different values of n_{sc} with $\sigma = 0.001$, $\beta_e = 0.3$, $\sigma_{sc} = 0.25$, $\omega_c = 0.2$ and $n_2 = 0.25$. In figure 8(a) there is a zoomed region of the figure 8(a) within the rectangle: $0.67 \le k \le 2$, $0 \le P \le 0.002$. From this figure, we see that the green curve does not exists within the intervals 0 < k < 0.15and 0.468 < k < 0.688 and consequently, for k lying within the intervals 0 < k < 0.15 and 0.468 < k < 0.688, we have PQ < 0, and consequently the modulated IA wave is stable. Again, for k lying within the intervals 0 < k < 0.08 and 0.594 < k < 0.752, the red curve does not exist because within these intervals of k, PQ < 0, and consequently the modulated IA wave is stable. Again, for the blue curve, for k lying within the intervals 0 < k < 0.752, the red curve does not exist because is stable. From this figure, we see that for any fixed n_{sc} , the maximum growth rate of instability of the modulated IA wave (if exists) increases with increasing k.

For $\beta_e = 0$, i.e., when both the electron species are isothermally distributed then for this case, in figure 9, P, Q and $\Gamma_{max}/|\phi_0|^2$ are plotted in (a), (b) and (c), respectively, against k for

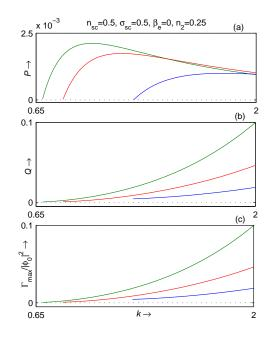


Figure 9: P, Q and $\Gamma_{max}/|\phi_0|^2$ are plotted in (a), (b) and (c) respectively, against k for different values of ω_c . Green, red and blue curves of each figure correspond to $\omega_c = 0.17$, $\omega_c = 0.2$ and $\omega_c = 0.3$ respectively.

different values of ω_c . From this figure, we see that the region of existence of maximum growth rate of instability decreases with increasing ω_c , i.e., the maximum growth rate of instability of the modulated wave decreases with increasing ω_c . There exists a critical value $\omega_c^{(c)} = 0.4595$ (approximately) of ω_c such that the maximum growth rate of instability disappears from the system for $\omega_c > \omega_c^{(c)}$. From this figure, we see that for any fixed ω_c , the maximum growth rate of instability of the modulated IA wave (if exists) increases with increasing k whereas for any fixed k, the maximum growth rate of instability of the modulated IA wave (if exists) decreases with increasing ω_c .

In figure 10, P, Q and $\Gamma_{max}/|\phi_0|^2$ are plotted in (a), (b) and (c), respectively, against k for different values of n_2 with $\sigma = 0.001$, $\beta_e = 0.1$, $\sigma_{sc} = 0.25$, $\omega_c = 0.2$ and $n_{sc} = 0.25$. From this figure 10, we see that the green curve exists within the intervals 0.427 < k < 0.507 and $0.662 < k \le 2$ as PQ > 0 for all values of k lying within the interval 0.427 < k < 0.507 or $0.662 < k \le 2$. For all values of k lying within the interval 0.507 < k < 0.662, PQ < 0, and consequently, the modulated IA wave is stable for 0.507 < k < 0.662. From figure 10, for any fixed value of k, the maximum growth rate of instability of modulated IA wave (if exists) increases with increasing n_2 whereas for any fixed value of n_2 , the maximum growth rate of instability increases with increasing k.

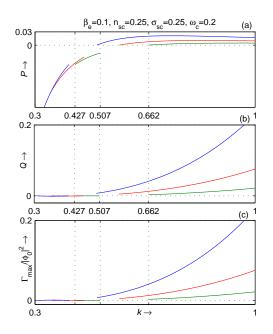


Figure 10: P, Q and $\Gamma_{max}/|\phi_0|^2$ are plotted in (a), (b) and (c) respectively, against k for different values of n_2 . Green, red and blue curves of each figure correspond to $n_2 = 0.3$, $n_2 = 0.35$ and $n_2 = 0.4$ respectively.

6 CONCLUSIONS

In this paper, we have studied the MI of obliquely propagating IA waves in a magnetized collisionless plasma consisting of adiabatic warm ions and two species of electrons at different temperatures, a cooler one with a Boltzmann distribution and a hotter one with a nonthermal Cairns [9] distribution, immersed in a uniform static magnetic field directed along z-axis.

We have made a systematic analysis to derive a NLSE by using the Reductive Perturbation Method (RPM) [34, 35]. We have seen that the dispersion relation of the IA wave propagating at an arbitrary angle to the direction of the magnetic field is exactly same as that of the IA wave propagating parallel to the direction of the magnetic field if $\theta = 0$, where θ is the angle between the direction of propagation of the IA wave and the direction of the magnetic field. We have seen that the group velocity of the IA wave propagating at an arbitrary angle to the direction of the magnetic field is exactly same as that of the IA wave propagating parallel to the direction of the magnetic field if $\theta = 0$. Finally, it is possible to make a correspondence between the MI of IA wave propagating at an arbitrary angle to the direction of the magnetic field and the MI of IA wave propagating parallel to the direction of the magnetic field.

It is observed that the region of existence of maximum growth rate of instability decreases with increasing values of the magnetic field intensity whereas the region of existence of the maximum growth rate of instability increases with increasing $\cos \theta$. Again, the maximum growth rate of instability increases with increasing $\cos \theta$ and also this maximum growth rate of instability increases

with increasing β_e up to a critical value of the wave number, where β_e is the parameter associated with the nonthermal distribution of hotter electron species.

REFERENCES

1. P. O. Dovner, A. I. Eriksson, R. Boström, and B. Holback, Geophys. Res. Lett. **21**, 1827 (1994).

 R. Boström, G. Gustafsson, B. Holback, G. Holmgren, H. Koskinen, and P. Kintner, Phys. Rev. Lett. 61, 82 (1988).

3. R. Boström, IEEE Trans. Plasma Sci. 20, 756 (1992).

4. R. E. Ergun, C. W. Carlson, J. P. McFadden, F. S. Mozer, G. T. Delory, W. Peria, C. C. Chaston, M. Temerin, R. Elphic, R. Strangeway, et al., Geophys. Res. Lett. **25**, 2025 (1998).

5. R. E. Ergun, C. W. Carlson, J. P. McFadden, F. S. Mozer, G. T. Delory, W. Peria, C. C. Chaston, M. Temerin, R. Elphic, R. Strangeway, et al., Geophys. Res. Lett. **25**, 2061 (1998).

6. G. T. Delory, R. E. Ergun, C. W. Carlson, L. Muschietti, C. C. Chaston, W. Peria, J. P. McFadden, and R. Strangeway, Geophys. Res. Lett. **25**, 2069 (1998).

7. R. Pottelette, R. E. Ergun, R. A. Treumann, M. Berthomier, C. W. Carlson, J. P. McFadden, and I. Roth, Geophys. Res. Lett. **26**, 2629 (1999).

8. J. P. McFadden, C. W. Carlson, R. E. Ergun, F. S. Mozer, L. Muschietti, I. Roth, and E. Moebius, J. Geophys. Res. **108**, 8018 (2003).

 R. A. Cairns, A. A. Mamum, R. Bingham, R. Boström, R. O. Dendy, C. M. C. Nairn, and P. K. Shukla, Geophys. Res. Lett. 22, 2709 (1995).

10. M. Y. Yu and H. Luo, Phys. Plasmas 15, 024504 (2008).

11. H. R. Pakzad and M. Tribeche, Astrophys. Space Sci. 334, 45 (2011).

12. H. G. Abdelwahed, Astrophys. Space Sci. 341, 491 (2012).

13. M. S. Alam, M. M. Masud, and A. A. Mamun, Chin. Phys. B 22, 115202 (2013).

14. S. S. Ghosh and A. N. Sekar Iyengar, Phys. Plasmas 21, 082104 (2014).

15. I. Tasnim, M. M. Masud, and A. A. Mamun, Plasma Phys. Rep. 40, 723 (2014).

16. S. V. Singh and G. S. Lakhina, Commun. Nonlinear Sci. Numer. Simul. 23, 274 (2015).

17. Y. W. Hou, M. X. Chen, M. Y. Yu, and B. Wu, Plasma Phys. Rep. 42, 900 (2016).

18. M. A. Hossen and A. A. Mamun, IEEE Trans. Plasma Sci. 44, 643 (2016).

19. D. N. Gao, J. Zhang, Y. Yang, and W. S. Duan, Plasma Phys. Rep. 43, 833 (2017).

20. S. Islam, A. Bandyopadhyay, and K. P. Das, J. Plasma Phys. 74, 765 (2008).

21. O. R. Rufai, R. Bharuthram, S. V. Singh, and G. S. Lakhina, Phys. Plasmas **21**, 082304 (2014).

- 22. S. Dalui, A. Bandyopadhyay, and K. P. Das, Phys. Plasmas 24, 042305 (2017).
- 23. S. Dalui, A. Bandyopadhyay, and K. P. Das, Phys. Plasmas 24, 102310 (2017).
- 24. R. Sabry, W. Moslem, and P. Shukla, Plasma Phys. Control. Fusion 54, 035010 (2012).
- 25. S. A. El-Tantawy, A. M. Wazwaz, and A. Rahman, Phys. Plasmas 24, 022126 (2017).
- 26. E. Parkes, J. Phys. A: Math. Gen. 20, 3653 (1987).

- 27. M. K. Alam and A. R. Chowdhury, Aust. J. Phys. 53, 289 (2000).
- 28. A. P. Misra and C. Bhowmik, Phys. Plasmas 14, 012309 (2007).
- 29. A. Bains, A. Misra, N. Saini, and T. Gill, Phys. Plasmas 17, 012103 (2010).
- 30. G. Murtaza and M. Salahuddin, Plasma Phys. 24, 451 (1982).
- 31. N. Jehan, M. Salahuddin, H. Saleem, and A. M. Mirza, Phys. Plasmas 15, 092301 (2008).
- 32. T. Kakutani and N. Sugimoto, Phys. Fluids 17, 1617 (1974).
- 33. B. Ghosh and S. Banerjee, Turk. J. Phys. 40, 1 (2016).
- 34. T. Taniuti and N. Yajima, J. Math. Phys. 10, 1369 (1969).
- 35. N. Asano, T. Taniuti, and N. Yajima, J. Math. Phys. 10, 2020 (1969).